End-to-End O-RAN Security Architecture, Threat Surface, Coverage, and the Case of the Open Fronthaul

Aly Sabri Abdalla and Vuk Marojevic

Dept. Electrical and Computer Engineering, Mississippi State University, Mississippi State, MS, USA asa298@msstate.edu, vuk.marojevic@msstate.edu

Abstract-O-RAN establishes an advanced radio access network (RAN) architecture that supports inter-operable, multivendor, and artificial intelligence (AI) controlled wireless access networks. The unique components, interfaces, and technologies of O-RAN differentiate it from the 3GPP RAN. Because O-RAN supports 3GPP protocols, currently 4G and 5G, while offering additional network interfaces and controllers, it has a larger attack surface. The O-RAN security requirements, vulnerabilities, threats, and countermeasures must be carefully assessed for it to become a platform for 5G Advanced and future 6G wireless. This article presents the ongoing standardization activities of the O-RAN Alliance for modeling the potential threats to the network and to the open fronthaul interface, in particular. We identify end-to-end security threats and discuss those on the open fronthaul in more detail. We then provide recommendations for countermeasures to tackle the identified security risks and encourage industry to establish standards and best practices for safe and secure implementations of the open fronthaul interface.

Index Terms—3GPP, open fronthaul, O-RAN, security, standardization.

I. INTRODUCTION

Recent advances in wireless communications are expected to enable a fully mobile and connected society in the future, which will be characterized by the tremendous growth in connectivity, traffic volume, and a much broader range of services. Besides the market requirements, the mobile communication society also requires a sustainable development of the ecosystem which produces the need for further improved system efficiencies, including spectrum efficiency, energy efficiency, operational efficiency, and cost efficiency.

As the preparation of the fourth release of 5G—5G Advanced—is underway, the companies and partner organizations identify various technical topics that need to be researched in Release 18 and future releases. Unlike Releases 16 and 17, which helped extend 5G to new verticals, the objective of Release 18 is covering more demanding applications, such as truly mobile extended reality services, network intelligence, and enhanced support for new use cases. Therefore, new technologies and paradigm shifts are expected for supporting the critical aspects of next-generation wireless communication networks as part of 5G Advanced and 6G standardization efforts.

The current 5G architecture has been designed on the basis of network virtualization, Cloud technology, and softwaredefined networks (SDNs) to enable agile and self-adapting network solutions. 5G considers edge computing and other critical architectural refinements over previous network generations [1]; however, the deployment follows the trend of previous generations and may lead to 5G becoming a by and large monolithic and inflexible infrastructure with vendor lockin. Next-generation network innovation requires the transformation to a flexible, agile and disaggregated architecture to support service heterogeneity, coordination among multiple technologies, and rapid on-demand deployments. Such transformations are enabled by the emerging open radio access network (O-RAN).

1

O-RAN is an industry-driven architecture that is maintained by the O-RAN Alliance. *Openness* and *intelligence* are among the main characteristics of the O-RAN architecture that enables multi-vendor, inter-operable, artificial intelligence (AI) empowered hierarchical networks [2]. Network disaggregation is one of the O-RAN architectural features that has been elevated by decoupling network functions and harnessing SDN/NFV principles [3]. The unique components, interfaces, and technologies of O-RAN differentiate it from those of 3GPP, while leveraging the 3GPP framework and protocols. The security challenges and resultant risks of O-RAN will therefore be different from those of legacy 3GPP networks and must be carefully studied to reduce risks, vulnerabilities, and exposures to attacks and misconfigurations.

The O-RAN Alliance defines study items that are currently organized into eleven technical workgroups (WGs) and four focus groups (FGs). One of the WGs is the security WG (SWG) which is committed to developing the security requirements, designs, and solutions that enable an open, interoperable, and secure O-RAN system. The SWG established itself in the second quarter of 2021 and has since developed initial work items specifying initial O-RAN security threat models and security protocols to be addressed when building a secure end-to-end O-RAN system [4], [5]. Academics have started to evaluate the security of O-RAN. The work presented in [6] has demonstrated a security evaluation of the O-RAN architecture with a threat analysis for different domains. Reference [7] shows a security vulnerability case study revealing the missing authentication and authorization of O-RAN interfaces and components.

This paper compiles the threat vectors against the major O-RAN components: the open fronthaul, the near and nonreal time RAN intelligent controllers (RICs), the service management and orchestration (SMO), the O-RAN Cloud, and the machine learning (ML)/AI employed by xApps and rApps. We then focus our detailed threat analysis on O-RAN's open

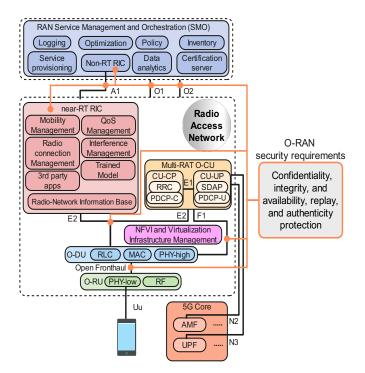


Fig. 1: The O-RAN architecture with security requirements.

fronthaul interface and services, and introduce the security countermeasures to tackle the identified security risks. Our initial research provides recommendations and guidelines for consideration and further evaluation, leading to standards and best practices for safe and secure O-RAN implementation and operation.

The rest of the paper is organized as follows: Section II presents the O-RAN architecture, including its components and interfaces, with focus on security threats and principles. Section III discusses the O-RAN open fronthaul threats. Section IV introduces the security countermeasures to preserve the security requirements of the open fronthaul given the previously identified threats. Section V provides the concluding remarks.

II. END-TO-END O-RAN SECURITY ARCHITECTURE, THREATS, AND SECURITY COVERAGE

This section introduces the O-RAN security requirements. Fig. 1 presents the O-RAN architecture and identifies the general security needs. The O-RAN architecture is divided into two main subsystems. These are the RAN and the SMO. The logical components of the RAN subsystem include the O-RAN central unit (O-CU), the O-RAN distributed unit (O-DU), and the O-RAN radio unit (O-RU). In addition, there are two RAN Intelligent Controllers (RICs) that cover different timescales: the near-real time RIC (near-RT RIC), which is part of the RAN subsystem, and the non-RT RIC, which is part of the SMO. O-RAN micro-services called xApps and rApps implement near-RT and non-RT control services as part of the near-RT and non-RT RICs, respectively [8].

O-RAN defines open interfaces to handle the data and control flows between the O-RAN components, which may be implemented as virtual machines and execute on a single compute nodes or on networked nodes. The open fronthaul establishes the interface between the O-RU and the O-DU [9]. The F1 interface connects the O-CU to the O-DUs. The E1 interface enable coordination between the O-CU control and user planes. The E2 interface forwards the measurements from the O-DU and O-CU to the near-RT RIC and the configuration commands to the O-CU and O-DU. User or RAN-specific data can be fed to the xApps for data processing employing AI. The O1 interface is accountable for collecting the data from all of the connections for operations & administration functions. Policy guidance can be transmitted via the A1 interface to xApps implementing AI models that may support RAN applications such as network slicing, quality of service (QoS) and resource management, and mobility management [10].

End-to-end security is a mandatory feature and must be maintained and managed across all components and interfaces of the O-RAN architecture. However, the openness, disaggregation of network functionalities, and intelligence are the unique properties of O-RAN and facilitate the integration of new functions, protocols, components, and interfaces. This openness expands the threat surface and makes O-RAN prone to additional security risks beyond those of the 3GPP architecture. Table I presents the major O-RAN security risks and threats that have been identified by the SWG [4], [5]. Table I also identifies the affected components and the main security principles that should be taken into consideration while defining security requirements, recommendations, and countermeasures in future standardization efforts.

With the expanded threat surface of O-RAN, different security features across the O-RAN architecture need to be identified to protect the critical assets and maintain the integrity, availability, confidentiality, replay protection, and authenticity. In continuation, we introduce the security features as defined for the main O-RAN components [4], [5].

- Fronthaul interface domain security: A set of features and mechanisms that enable a secure flow of critical control, user, management, and synchronization plane data, such as timing configuration, troubleshooting and trace logs, and user data, that are transported over the fronthaul, interconnecting multiple O-RUs and O-DUs.
- Near-RT RIC domain security: A set of features and mechanisms that safeguard data transported toward the near-RT RIC which then optimizes the overall RAN performance over the following interfaces: ① the policies applicable to UEs and cells and A1 enrichment information delivered over the A1 interface and ② the persistent configuration used by the near-RT RIC to control the RAN, xApp-related messages, near-RT RIC services messages and policies used to monitor, suspend/stop, override or control the behavior of the E2 node delivered over the O1 and E2 interfaces.
- Non-RT RIC domain security: A set of features and mechanisms that ensure 1 secure creation, modification, and management of A1 policies and A1 enrichment information that is collected or derived at the SMO/non-RT RIC and 2 authentication and authorization of the discovery and request of A1 enrichment information from the near-RT RIC.

O-RAN	Component	Threat	Affected Components	Security Principles
Front- haul	Fronthaul	 An attacker penetrates O-DU and beyond through O-RU Unauthorized access to the open fronthaul Ethernet L1 physical layer interface 	rApps, xApps, O-RU, O-DU, O-CU, Near- RT RIC, Non-RT RIC	Mutual authentication, access control, cryptography, key management, pub- lic key infrastructure (PKI), trusted communication, and security assur- ance
	M-Plane	- An attacker attempts to intercept the fronthaul (man in the middle—MITM—attack) over the M-Plane	rApps, xApps, O-RU, O-DU, O-CU, Near- RT RIC, Non-RT RIC	
	S-Plane	 Denial of service (DoS) attack against a master clock Impersonation of a master clock (spoofing) within a precision time protocol (PTP) network with a fake ANNOUNCE message Rogue PTP instance claiming the role of a grand master clock Selective interception and removal of PTP timing packets Packet delay manipulation attack 	O-DU, O-RU	
	C-Plane U-Plane	 Spoofing of downlink (DL) C-plane messages - Spoofing of uplink (UL) C-plane messages An attacker attempts to intercept the fronthaul (MITM) 	O-DU, O-RU O-DU, O-RU	
	U-Plane	over U-plane	0-D0, 0-K0	
Near- RT RIC	Near-RT RIC	- Malicious apps can exploit UE identification, track UE location and change UE priority	Near-RT RIC, UE, xApps	Secure boot and self-configuration, security management of open source software, privacy assurance, continu- ous logging, monitoring and vulner- ability handling, robust isolation, se- cure Cloud computing and virtualiza- tion
	хАрр	 An attacker exploits xApps vulnerabilities and misconfiguration Conflicting xApps unintentionally or maliciously impact O-RAN system functions to degrade performance or trigger DoS An attacker compromises xApp isolation 	O-CU, Near-RT RIC, xApps	Mutual authentication, access control, cryptography, key management, PKI, robust isolation, secure Cloud com- puting and virtualization, recoverabil- ity & backup
Non- RT RIC	Non-RT RIC	 An attacker penetrates the non-RT RIC to cause DoS or degrade the performance UE sniffing in the Non-RT RIC 	Non-RT RIC, rApps, UE	Mutual authentication, access control, cryptography, key management, PKI, privacy assurance, security manage- ment of open source software, secure Cloud computing and virtualization, secure boot and self-configuration
	гАрр	 An attacker exploits rApps vulnerabilities and misconfiguration An attacker bypasses authentication and authorization An attacker compromises rApp isolation Conflicting rApps unintentionally or maliciously impact O-RAN system functions to degrade performance or trigger DoS 	rApps, UE, Non-RT RIC, Near-RT RIC, xApps	Mutual authentication, access con- trol, cryptography, key management, PKI, privacy assurance, secure boot and self-configuration, robust isola- tion, secure Cloud computing and vir- tualization, continuous logging, mon- itoring and vulnerability handling.
SMO		 An attacker can exploit the improper/missing authentica- tion of SMO functions Overload DoS attack 	SMO components	Mutual authentication, access control, privacy assurance, recoverability & backup, privacy assurance, continuous logging, monitoring and vulnerability handling, secure update
O-Cloud		 An attacker compromises VNF/CNF images and embedded secrets An attacker exploits weak orchestrator configuration, access control and isolation Misuse of a virtual machine (VM) or container (CN) to attack other VM/CN, hypervisor/container engine, other hosts (memory, network, storage), etc. Spoofing of and eavesdropping on network traffic An attacker compromises auxiliary/supporting network and security services 	O-Cloud components	Mutual authentication, access control, privacy assurance, recoverability & backup, privacy assurance, continuous logging, monitoring and vulnerability handling, secure update, secure boot and self-configuration, robust isola- tion, secure storage
ML/AI		 Poisoning the ML training data (data poisoning attack) An attacker exploits weak orchestrator configuration, access control and isolation ML model alteration (system manipulation and compromise ML data confidentiality and privacy) Spoofing of and eavesdropping on network traffic Transfer learning attack 	Near-RT RIC, Non- RT RIC, xApps, rApps	Mutual authentication, access control, continuous logging, monitoring and vulnerability handling, recoverability & backup, privacy assurance, secure boot and self-configuration, secure update, secure Cloud computing and virtualization

TABLE I: O-RAN threats and coverage security principles [4], [5].

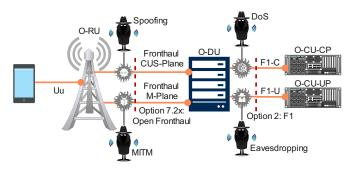


Fig. 2: The O-RAN fronthaul.

- **xApp and rApp domain security:** A set of features and mechanisms for protecting ① the training or test data, ② the trained ML model, and ③ the expected prediction outcomes. The data sets may be collected externally or internally to the near-RT RIC, O-CU, O-DU, and O-RU and passed to the ML training hosts to be applied by an xApp or rApp. The trained ML model may include intellectual property information, numerous hyperparameters and millions of learned parameters. The expected prediction outcomes of the ML model and the behavior of the ML system include tasks for data collection, data wrangling, pipeline management, model retraining, and model deployment.
- **O-RU domain security:** A set of features and mechanisms that facilitate the secure exchange of reference signals, synchronization signals, and data and control channels in the downlink and uplink between the O-RUs and UEs.
- O-CU and O-DU domain security: A set of features and mechanisms that maintain the integrity of the 3GPP application-related data such as subscription data, session data, call control and inter and intra-slice UE priority related information.
- O-Cloud domain security: A set of features and mechanisms that need to be provisioned to minimize risk exposure affecting telemetry information of O-Cloud deployments, O-Cloud provisioning information, and O-Cloud software management information.

III. OPEN FRONTHAUL SECURITY THREATS

In this section we examine the potential threats targeting the open fronthaul interface and the management, control, user, and synchronization data planes transmitted over the open fronthual interface within the O-RAN architecture and provide a risk analysis associated with each threat.

A. Threats against the fronthaul interface

The first threat category is related to attack exploit vulnerabilities of the open fronthaul interface. Functional splits were introduced in 3GPP Release 15 to allow splitting the base station functionalities into the CU and the DU, implementing the higher and lower layers of the RAN protocol stack, respectively. Although 3GPP defines many split options, vendors use proprietary implementations and interfaces which has led to single vendor network solutions. O-RAN adopts functional O-RAN employs a modified version of the common public radio interface (CPRI), the enhanced CPRI (eCPRI), for the fronthaul [11]. The eCPRI interface allows for the separation of the radio unit and the baseband unit, and enables the use of off-the-shelf networking equipment, which can reduce the costs and increase the scalability of the network. This facilitates having different vendors for the O-RUs and the O-DUs, which need to be managed as different entities that may have heterogeneous security levels. The O-DU will have to bridge the control and other data traffic between the management O-CU and the O-RU as shown in Fig. 1. Hence the possibilities to reach and penetrate the northbound systems (O-CU, near-RT RIC, and SMO) beyond the O-DU through the open fronthaul interface becomes a possible vulnerability in this split architecture that can be exploited by an attacker.

Another threat is the unauthorized access to the physical layer, or layer 1 (L1), of the open fronthaul by comprising one or more coaxial cables, twisted pairs, RF links, or optical fibers. Each end of the physical interface encompasses a physical connection (an Ethernet port) to physical O-RAN network elements, the O-DU and the O-RU. An attacker who gains physical access to the fronthaul interface can launch attacks that can compromise the availability, integrity, and confidentiality of the interface. Specifically, an unauthorized device on the fronthaul interface can

- Flood the L1 interface with network traffic causing disruption or degradation of authorized network elements on the fronthaul interface,
- Transmit L2 packets to authorized network devices causing disruption or degradation of the fronthaul interface performance,
- Deny services by disabling a physical connection to a network element either by removing an Ethernet port connection or cutting the physical interface, and
- Access and manipulate the management, synchronization, control, and user plane traffic.

B. Threats against the management, synchronization, control, and user planes

According to the O-RAN fronthaul specifications, there are four types of planes that support the various functionalities of the O-RAN fronthaul: management plane (M-plane), synchronization plane (S-plane), user plane (U-plane), and control plane (C-plane).

(1) The M-plane provides a variety of management functions to set O-RU parameters as required by the C/U-plane and Splane, manage the O-RU software, perform fault management, and so forth. The O-RAN fronthaul specifications for the M-plane provide various parameters for fault, configuration, accounting, performance, and security (FCAPS) functions. The 7.2x functional split requires high bit rate transmissions with strict bandwidth, latency, and transport link performance requirements. This limits the options for employing extensive security measures within the O-RAN system because of the the processing delay that they would incur. As a result, the O-RAN security risks increase, specifically for the M-plane, where an attacker may be capable of launching man-in-themiddle (MITM), passive wiretapping, or denial of service (DoS) attacks over the fronthaul interface to intercept the M-plane messaging after gaining unauthorized access to the operations and maintenance (OAM).

(II) The S-plane is responsible for the timing and synchronization of messages between the O-DU and O-RU. Through the S-plane, the O-RAN fronthaul specifications support protocols such as precision time protocol (PTP) and synchronous Ethernet (SyncE) to achieve high-accuracy synchronization between the O-RU and the O-DU, which supplies the the master clock. The S-plane must be protected against DoS attacks targeting the master clock of the timing network used by the fronthaul to maintain availability and accuracy of the O-RAN system. An attacker can attack the master clock by sending an excessive number of time protocol packets. Such an attack may result in a situation where the clock service is interrupted or the timing protocol is operational but slaves are being provided inaccurate timing information due to the degraded performance of the master clock. An attacker within the PTP network may also impersonate the grand-master (GM) clock's identity and announce itself as a GM candidate by either modifying the in-flight protocol packets or by injecting fake ANNOUNCE messages.

A GM impersonation attack can result in the PTP remaining operational and all clocks synchronized, but inaccurate timing information being intentionally distributed. The attacker may be residing either within the attacked network as an insider or on an external network connected to the network under attack. An attacker can also position itself in such way to allow intercepting and removing valid synchronization packets. This could lead to clock synchronization errors of all clocks downstream or trigger the free-running mode. Attacks may be launched close to the GM by tapping the egress traffic of an active GM clock to effect a larger set of slaves who depend on this GM for time synchronization. Attacks may also target one or more slaves by tapping the ingress traffic of a particular slave. Alternatively, an MITM attack may be launched from an intermediate node such as a transparent clock (TC), router, or switch. This implies that the attacker has obtained physical access to a node in the PTP network or has gained full control of one device in the network. Selective interception and removal can impact timing packets and cause clock degradation of the attacked nodes. Removing all packets or random packets may trigger the free running mode [4], [5].

Another threat on the S-plane is the packet delay manipulation that may disrupt the symmetric delays between the GM clock and the slaves. An attacker would launch this attack by either tapping the transmission network or by taking control of intermediate nodes such as routers, switches, or TCs and provide intentionally inaccurate timing information to slaves. Clock service disruption or time accuracy degradation would occur and may cause DoS to applications that rely on accurate time or potentially bringing down an entire cell. A cell outage caused by misaligned timing may further impact performance of neighboring cells.

(III) The U-plane is responsible for the efficient user data transfer of in-phase and quadrature (IQ) samples within the strict time limits of the 5G numerology. For the transported U-plane data, an attacker may launch eavesdropping and DoS attacks after breaking the packet data convergence protocol (PDCP) security prior to any content access. 3GPP defines U-plane integrity protection algorithms in their specifications, but many of the OEMs may not implement them because they are resource demanding and may impact the user experience, specifically the download and upload data rates. Enabling U-plane integrity protection requires considerable computing resources and adds overhead that directly impacts the maximum throughput that can be measured on the user device. The integrity protection is enabled on the C-plane messages but that still leaves the user's data traffic vulnerable because the C-plane and U-plane are segregated. For example, the lack of uplink integrity could enable a rogue base station to manipulate the user data messages and redirect a user to a malicious website.

(IV) C-plane messages pass from the O-DU to O-RUs and carry information about the scheduling, the coordination required for data transfer, beamforming, mixed numerology, and PRACH handling parameters to be employed when transmitting and receiving IQ sample sequences included in the U-plane message.

A downlink C-plane message covering multiple symbols must arrive at the O-RU before the end of the downlink Uplane receive window. The lack of authentication could allow an adversary to inject fake downlink C-plane messages that falsely claim to be from the associated O-DU. This could result in blocking the O-RU from processing the corresponding Uplane packets, leading to temporary DoS.

A uplink C-plane message includes multiple symbols that must be delivered to the O-RU prior to the reception of the earliest air interface uplink U-plane signal sample. Uplink Cplane messages from the O-RU to the O-DU are only defined for LTE licensed assisted access (3GPP TR 36.889) and New Radio-Unlicensed (3GPP TR 38.889) operations; otherwise, there should be no C-plane messages originating at the O-RU. The lack of authentication may result in an adversary injecting fake uplink C-plane messages into O-RUs. This may lead to reduced cell performance or even DoS encompassing all O-RUs that are associated with the mimicked O-DU.

IV. FRONTHAUL SECURITY COVERAGE

This section discusses the possible set of security features and mechanisms that are of critical importance to be implemented within the O-RAN system for tackling potential threats to the fronthaul interface and the corresponding management, control, user, and synchronization data planes. The provided security solutions in this section are expected to initiate further analysis and refinement for devising security requirements, recommendations, and potential countermeasures as part of future O-RAN architectural revisions. In what follows, we identify different mutual authentication solutions that need to be established for the O-RAN system of Fig. 3 to be able to verify who does what as a means to detect fake base stations,

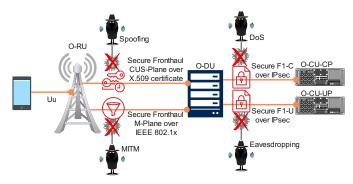


Fig. 3: Secured O-RAN fronthaul interface.

unauthorized or malicious components, applications, users and administrators. Mutual authentication that is capable of filtering unauthorized/unexpected traffic flowing through O-RAN components and interfaces, can restrict access to component configurations and provide legitimate access to the hardware and software to maintain the trust chain. In continuation we elaborate on certificate-based authentication, port-based authentication, and IP security-based authentication.

• Certificate-Based Authentication: In order to authenticate each network component, a unique identifier and one or more credentials that need to be securely stored are needed. A candidate approach is the mutual O-RAN component authentication based on client/ server certificates, such as X.509 certificates [12]. The X.509 is a public key infrastructure (PKI) standard that is based on a strict hierarchical organization of the certificate authorities (CAs) in which the trust can only flow downwards. The CA acts as an effortlessly reachable trust anchor to all the components and interfaces within the O-RAN security architecture so that they can acquire the certificates during the secure socket layer/ transport layer security (SSL/ TLS) handshake. After a X.509 certificate is issued and signed by a trusted CA, the user can be confident that the certificate owner or host name/ domain has been validated. An additional benefit of this certificate-based authentication approach is scalability. The PKI architecture is scalable in that it can secure huge amounts of exchanged messages by different components and interfaces within the O-RAN network and across the Internet. What enables this is that public keys can be distributed widely and openly without malicious actors being able to discover the private key required to decrypt the message.

The X.509 certificate fields contain information about the identity that the certificate is issued to as well as the identity of the issuing CA. The standard fields include: version, serial number, algorithm information, issuer distinguished name, validity period of the certificate, subject distinguished name, and subject public key information. The O-RAN security specifications need to specify which identity fields in the X.509 certificate should be checked during authentication, how these fields are formatted, and what the fields should be checked against to enable mutual authentication in an interoperable manner. The au-

thenticated information is then used for authorization and policy control. O-RAN should make the profiling of the non-cryptographic identity fields in the X.509 certificate stricter to enable interoperability among vendors. Fig. 4 presents an example of using mutual authentication based on X.509 certificates to authenticate the session between the PTP client and the authentication server in the O-RAN system.

• **Port-Based Authentication:** The openness, multi-vendor support, and the 7.2x split require that various clients access the northbound components and interfaces of O-RAN. Therefore, it is mandatory to enable harmonious authentication, authorization, and cryptographic key agreement mechanisms to support secure communication and network access in a point-to-point local area network (LAN) for the different client segments across the open fronthaul. The IEEE 802.1x port-based access control mechanism is a candidate authentication scheme that can be implemented to rectify access by handling the transmission and reception of unidentified or unauthorized entities over the O-RAN fronthaul interface at the MAC layer and thus avoid consequent network disruption, such as service or data loss.

IEEE 802.1x is a framework on top of which different authentication techniques, such as certificate-based one-time passwords and smartcard readers [13] can be employed. It implements the extensible authentication protocol (EAP) for transporting the authentication information and the verification of various authentication mechanisms through challenge-response. One of the main benefits of IEEE 802.1x is that most of the processing happens on the side of the clients that need access. The main components of IEEE 802.1x are the supplicant, authentication server, and authenticator. The supplicant is the new user or client who wants to be authenticated, the authentication server is the server that validates the credentials transferred by the supplicant for determining its access, typically a RADIUS server, and the authenticator is the intermediate node that controls the communication between the supplicant and authentication server. Fig. 5 shows the corresponding message exchanges between the supplicant, O-RAN fronthaul authenticator, and the O-RAN authentication server for establishing secure MAC connectivity.

• **IP** Security-Based Authentication: O-RAN facilitates having different components, such as the O-RU and O-DU, supplied and managed by independent vendors that may implement different security mechanisms. Such heterogeneous security measures can introduce system vulnerabilities. However, it is not practical to maintain such a network within O-RAN taking into consideration the challenges of managing the complex infrastructure across multiple vendors over geographically dispersed areas. Alternatively, Internet Protocol security (IPsec) can be implemented over the fronthaul interface of O-RAN at the IP layer for securing host-to-host IP packets and all other higher-layer protocols. IPsec is used for securing non-3GPP access to the 5G core network [14]. IPsec

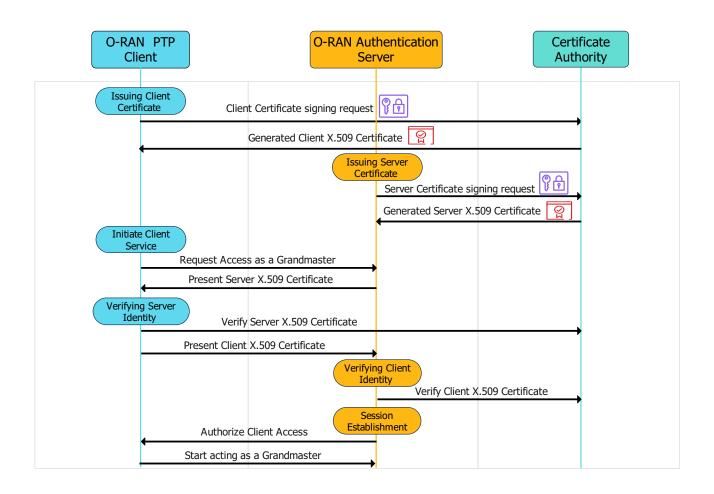


Fig. 4: Mutual authentication between the O-RAN PTP client and the O-RAN authentication server via X.509 certificates

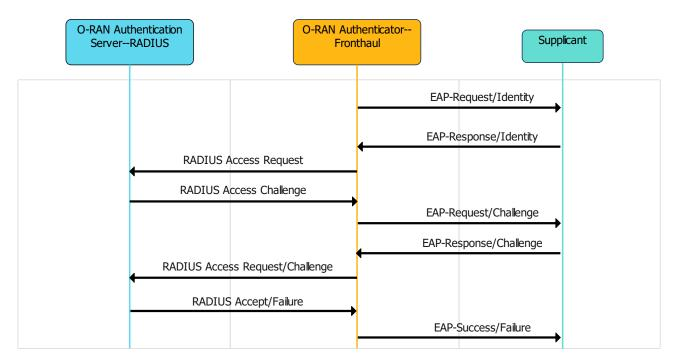


Fig. 5: The IEEE 802.1x authentication procedures for secure MAC connectivity (b).

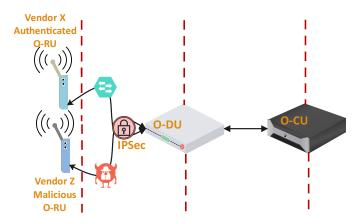


Fig. 6: Packet Tracer IPsec simulation scenario

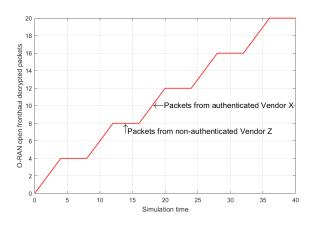


Fig. 7: The number of decrypted packets at the open fronthaul network termination for authenticated and malicious O-RU traffic over time.

is designed based on an authentication header (AH), encapsulating security payload (ESP), and Internet key exchange (IKE) transport-level protocols to provide authentication for the source and content of IP packets and, optionally, cipher the payload data. These three protocols empower IPsec to provide authentication; specifically, proof of data source, data integrity, and replay protection. In order to validate the benefits of IPsec, we have set up an O-RAN emulation platform. Fig. 6 shows the network topology that we consider. We assume that there are two O-RUs coming from different vendors, Vendor X and Vendor Z, where the O-RU from Vendor X is authenticated and the O-RU from Vendor Z is not in the authenticated O-RU list. Both the authenticated O-RU and the non-authenticated and potentially malicious O-RU aim to connect to the O-CU via an O-DU through the open fronthaul. We implement the IPsec tunnel that allows traffic coming from authenticated sources while blocking any traffic coming from unauthenticated entities. Without loss of generality, we assume time division multiple access for multiplexing the two O-RU transmissions.

8

Each transmission phase is a simulation time unit that is characterized by four packet transmissions. Fig. 7 plots the decrypted packets by the O-RAN fronthaul termination at the O-DU over time. It shows that the implemented IPsec mechanism at the open fronthaul blocks packets coming from the non-authenticated/ malicious O-RU and lets packets through from the authenticated radio.

V. CONCLUSIONS

The new RAN technologies and paradigm shift toward open, disaggregated, interoperable, multi-vendor, and AI empowered hierarchical networks expand the attack surface, introducing new security challenges and resultant risks. This article surveys the security vulnerabilities and threats targeting the O-RAN components with a focused study on the open fronthaul interface and the associated management, synchronization, control and data planes. Based on the identified threats, we discuss countermeasures to improve the security related to the open fronthaul in a multi vendor O-RU/O-DU context. This paper is expected to spur research and encourage industry to establish guidelines, standards, and best practices for safe and secure implementations of O-RAN's open fronthaul interface.

ACKNOWLEDGEMENT

This work was supported in part by the National Science Foundation under grant number 2120442.

REFERENCES

- [1] S. Niknam et al., "Intelligent O-RAN for beyond 5G and 6G wireless networks," arXiv preprint arXiv:2005.08374, 2020
- [2] P. S. Upadhyaya, A. S. Abdalla, V. Marojevic, J. H. Reed, and V. K. Shah, "Prototyping Next-Generation O-RAN Research Testbeds with SDRs," 2022.
- [3] A. S. Abdalla, A. Yingst, K. Powell, A. Gelonch-Bosch, and V. Marojevic, "Open source software radio platform for research on cellular networked UAVs: It works!" IEEE Communications Magazine, vol. 60, no. 2, pp. 60-66, 2022.
- [4] O-RAN, "O-RAN Security Threat Modeling and Remediation Analysis," O-RAN Alliance, Technical Report Version 02.01, March 2022.
- [5] O-RAN, "O-RAN Security Requirements Specifications," O-RAN Alliance, Technical Report Version 02.00, March 2022,
- [6] D. Mimran et al., "Evaluating the security of open radio access networks," arXiv preprint arXiv:2201.06080, 2022.
- C. Shen et al., "Security threat analysis and treatment strategy for [7] ORAN," in 2022 24th International Conference on Advanced Communication Technology (ICACT), 2022, pp. 417-422.
- [8] M. Kouchaki and V. Marojevic, "Actor-critic network for o-ran resource allocation: xapp design, deployment, and analysis," in 2022 IEEE Globecom Workshops (GC Wkshps), 2022, pp. 968-973.
- [9] O-RAN, "O-RAN Control, User and Synchronization Plane Specification," O-RAN Alliance, Technical Report Version 10.0, October 2022.
- [10] A. S. Abdalla, P. S. Upadhyaya, V. K. Shah, and V. Marojevic, "Toward Next Generation Open Radio Access Networks-What O-RAN Can and Cannot Do!" IEEE Network, pp. 1-8, 2022.
- [11] A. Umesh, T. Yajima, T. Uchino, and S. Okuyam, "Overview of O-RAN fronthaul specifications," in NTT DOCOMO Technical Journal, vol. 21, no. 01, 2019, pp. 46-59.
- [12] T. Mononen, T. Kause, S. Farrell, and D. C. Adams, "Internet X.509 Public Key Infrastructure Certificate Management Protocol (CMP)," RFC 4210, Sep. 2005. [Online]. Available: https://www.rfc-editor.org/ info/rfc4210
- [13] IEEE, "IEEE Standard for Local and Metropolitan Area Networks-Port-Based Network Access Control," IEEE Std 802.1X-2020 (Revision of IEEE Std 802.1X-2010 Incorporating IEEE Std 802.1Xbx-2014 and IEEE Std 802.1Xck-2018), pp. 1-289, 2020.
- [14] 3GPP, "Security Architecture and Procedures for 5G System," Technical Specification (TS) 33.501, Version 15.2.0, October 2018.

BIOGRAPHIES

Aly Sabri Abdalla (asa298@msstate.edu) is a PhD candidate in the Department of Electrical and Computer Engineering at Mississippi State University, Starkville, MS, USA. His research interests are on scheduling, congestion control and wireless security for vehicular adhoc and UAV networks.

Vuk Marojevic (vuk.marojevic@msstate.edu) is an associate professor in electrical and computer engineering at Mississippi State University, Starkville, MS, USA. His research interests include resource management, vehicle-to-everything communications and wireless security with application to cellular communications, mission-critical networks, and unmanned aircraft systems.