flap: A Deterministic Parser with Fused Lexing

Extended version of a paper published at PLDI 2023

JEREMY YALLOP, University of Cambridge, UK NINGNING XIE, University of Toronto, Canada NEEL KRISHNASWAMI, University of Cambridge, UK

Lexers and parsers are typically defined separately and connected by a token stream. This separate definition is important for modularity and reduces the potential for parsing ambiguity. However, materializing tokens as data structures and case-switching on tokens comes with a cost.

We show how to *fuse* separately-defined lexers and parsers, drastically improving performance without compromising modularity or increasing ambiguity. We propose a deterministic variant of Greibach Normal Form that ensures deterministic parsing with a single token of lookahead and makes fusion strikingly simple, and prove that normalizing context free expressions into the deterministic normal form is semantics-preserving. Our staged parser combinator library, flap, provides a standard interface, but generates specialized token-free code that runs two to six times faster than ocamlyacc on a range of benchmarks.

 $\label{eq:ccs} \text{CCS Concepts: } \bullet \textbf{Software and its engineering} \rightarrow \textbf{Parsers; Software performance; } \bullet \textbf{Theory of computation} \rightarrow \textbf{Parsing}.$

Additional Key Words and Phrases: parsing, lexing, multi-stage programming, optimization, fusion

1 INTRODUCTION

Software systems are easiest to understand when their components have clear interfaces that hide internal details. For example, a typical compiler uses a separate lexer and parser to reduce parsing ambiguity [Aho et al. 2007], and connects the two components via a token stream.

Unfortunately, hiding internal details can also reduce optimization opportunities. For parsers, the token stream interface isolates parser definitions from character syntax details like whitespace, but it also carries overheads that reduce parsing speed. Parsers built for efficiency avoid backtracking and typically need only one token at any time. However, even in this case, materializing tokens as data structures and case-switching on tokens comes with a cost.

In this paper, we present the following contributions:

- We present a transformation that significantly improves parsing performance by fusing together a separately-defined lexer and a parser, entirely eliminating tokens.
 - (1) We propose *DGNF*, a *Deterministic* variant of *Greibach Normal Form* [Greibach 1965] that ensures deterministic parsing with a single token of lookahead, allowing tokens to be discarded immediately after inspection (§2.5).
 - (2) We formalize a *normalization* process that elaborates context-free expressions into DGNF, and prove that the elaboration is well-defined and preserves semantics (§3).
 - (3) We present *lexer-parser fusion*, which transforms a separately-defined lexer and *normalized* parser into a single piece of code that is specialized for calling contexts, avoids materializing tokens, and branches only on individual characters, not intermediate structures (§4).

Authors' addresses: Jeremy Yallop, University of Cambridge, UK, jeremy.yallop@cl.cam.ac.uk; Ningning Xie, University of Toronto, Canada, ningningxie@cs.toronto.edu; Neel Krishnaswami, University of Cambridge, UK, Neel.Krishnaswami@cl. cam.ac.uk.

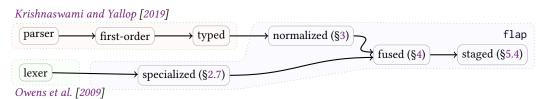


Fig. 1. Architecture of flap

- We implement the transformation in a parser combinator library, flap (*fused lexing and parsing*) (§5). The lexer and parser are built using standard tools: derivative-based lexers by Owens et al. [2009]) and typed parser combinators by Krishnaswami and Yallop [2019].
- We demonstrate the effect of our transformation: flap produces efficient code that runs several times faster than code produced by standard tools such as ocamllex and menhir (§6).

We survey related work in §7 and set out some directions for further development in §8.

Fig. 1 presents the novel code generation architecture of flap. The reader is advised to refer back to this figure while reading the rest of the article, as what it depicts will gradually come to make sense. The appendix includes proofs for the lemmas in the paper.

2 OVERVIEW

2.1 Background: Parser Combinators and Typed Context-Free Expressions

Parser combinators, introduced almost four decades ago by Wadler [1985], provide an elegant way to define parsers using functions. A parser combinator library provides functions denoting token-matching, sequencing, recursion, and so on, allowing the library user to describe a parser by combining these functions in a way that reflects the structure of the corresponding grammar. Here is a partial interface for constructing parsers (type pa) in this way:

The parameterization of pa allows parsers to construct and return suitably-typed syntax trees.

The earliest parser combinator libraries represented nondeterministic parsers, with support for arbitrary backtracking and multiple results. However, although they enjoyed various pleasant properties (such as a rich equational theory), they suffered from potentially disastrous performance. In a recent departure from the nondeterministic tradition, Krishnaswami and Yallop [2019] define *typed context-free expressions*, whose types track properties of languages. Their design provides the standard set of parser combinators (as defined above), but adds an additional type-checking step to preclude nondeterminism and ensure linear-time parsing using a single token of lookahead.

Fig. 2 shows the typing rules from Krishnaswami and Yallop [2019], and we direct the reader to the original paper for more detailed explanations. The definition for context-free expressions (*CFE*) g is standard: \bot for the empty language, ϵ for the language containing only the empty string, t for the language containing only the single-token string t, variables α , sequences $g_1 \cdot g_2$, unions $g_1 \vee g_2$, and the least fixed point operator $\mu\alpha$: $\tau.g$. A type is a triple recording Nullability, the First set, and the FLAst set. Intuitively, a type is an *overapproximation* of the properties of a language. That is, a language L satisfies a type τ , if the following is true: (1) when the empty string is in L, τ .Null

```
Context-free expression
                                                                                                                                                                                                                                                                                                                                                                            g ::= \epsilon \mid t \mid \perp \mid \alpha \mid g_1 \cdot g_2 \mid g_1 \vee g_2 \mid \mu\alpha : \tau. g
                                                                                                                                                                                                                                                                                                                                                   \tau \in
                                                                                                                                                                                                                                                                                                                                                                                                                                                                       \{Null : 2; First : \mathcal{P}(\Sigma); FLast : \mathcal{P}(\Sigma)\}
                                                                                                                                                                                                                                                Contexts \Gamma, \Delta := \bullet \mid \Gamma, \alpha : \tau
                                                                                                                                  \{Null = true; First = \emptyset; FLast = \emptyset\}
 \tau_{\epsilon}
                                                                                         = \{\text{Null} = \text{false}; \text{ First} = \{t\}; \text{ FLast} = \emptyset\}
 \tau_t
                                                                                                                                \{Null = false; First = \emptyset; FLast = \emptyset\}
 \tau_{\perp}
                                                                                                                                                                                                                                         = \tau_1.Null \wedge \tau_2.Null
                                                                                                                                                           FIRST = \tau_1.FIRST \cup \tau_1.NULL? \tau_2.FIRST \Gamma; \Delta \vdash \bot : \tau_\bot \Gamma; \Delta \vdash \Gamma; \Delta \vdash
                                                                                                                                                          \begin{array}{lll} \text{Null} & = & \tau_1.\text{Null} \lor \tau_2.\text{Null} \\ \text{First} & = & \tau_1.\text{First} \cup \tau_2.\text{First} \\ \text{FLast} & = & \tau_1.\text{FLast} \cup \tau_2.\text{FLast} \\ \end{array} 
                                                                                                                                                                                                                                                                                                                                                                                                                                                                                                                                                                                                                                                                                                               \Gamma; \Delta \vdash \mu\alpha : \tau . q : \tau
                                                                                                                                                                                                                                                                                                                                                                                                                                                                                                                                                                                                                                \Gamma; \Delta \vdash g_1 : \tau_1 \quad \Gamma, \Delta; \bullet \vdash g_2 : \tau_2 \quad \tau_1 \circledast \tau_2
                                                                                                                                                                                                                                                                                                                                                                                                                                                                                                                                                                                                                                                                                                                 \Gamma; \Delta \vdash q_1 \cdot q_2 : \tau_1 \cdot \tau_2
                                                                                    \stackrel{\text{def}}{=} \quad \tau_1.\text{FLast} \cap \tau_2.\text{First} = \emptyset \land \neg \tau_1.\text{Null}
                                                                                                                                                                                                                                                                                                                                                                                                                                                                                                                                                                                                                                \Gamma; \Delta \vdash g_1 : \tau_1 \quad \Gamma; \Delta \vdash g_2 : \tau_2 \quad \tau_1 \# \tau_2
\tau_1 \circledast \tau_2
                                                                                     \stackrel{\mathrm{def}}{=} \quad (\tau_1.\mathrm{First} \cap \tau_2.\mathrm{First} = \emptyset) \land \neg (\tau_1.\mathrm{Null} \land \tau_2.\mathrm{Null})
                                                                                                                                                                                                                                                                                                                                                                                                                                                                                                                                                                                                                                                                                              \Gamma; \Delta \vdash q_1 \lor q_2 : \tau_1 \lor \tau_2
 \tau_1 \# \tau_2
                                                                                     \stackrel{\text{def}}{=} if b then S else \emptyset
 b?S
```

Fig. 2. Krishnaswami and Yallop's type system for context-free expressions

is true; (2) the set of tokens that can start any string in L is a subset of τ .FIRST; (3) the set of tokens which can follow the last token of a string in L is a subset of τ .FLAST¹.

There is one typing rule for each combinator, whose types are constructed using corresponding combinators (e.g. $\tau_1 \cdot \tau_2$). The two contexts Γ and Δ restrict where variables can occur, disallowing left recursion. Specifically, when typing $\mu\alpha:\tau$. g, the variable α is added to Δ . But a variable α is well-typed only if $(\alpha:\tau) \in \Gamma$. The trick is that when typing $g_1 \cdot g_2$, Δ is appended to Γ , where the *separability* side condition $\tau_1 \otimes \tau_2$ ensures that g_1 cannot be empty, so that g_2 can now use α . Additionally, $\tau_1 \otimes \tau_2$ also says that τ_1 .FLAST is disjoint with τ_2 .FIRST, ensuring strings matched by sequenced parsers have a unique decomposition. Moreover, the side condition *apartness* $\tau_1 \# \tau_2$ on the rule for $g_1 \vee g_2$ ensures that languages matched by alternated parsers do not overlap.

2.2 Overhead of Separate Lexing and Parsing

These typing rules ensure that well-typed expressions have good asymptotic performance, supporting linear-time parsing with a single token of lookahead. However, even linear-time parsers can be inefficient, using significant resources at each parsing step. Some parsing algorithms examine state dispatch tables to determine what actions to take; similarly, Krishnaswami and Yallop's system examines the types of context-free expressions to select branches. To avoid this overhead, Krishnaswami and Yallop apply *multi-stage programming* to eliminate dispatch on type information, generating type-specialized parsing code that has performance competitive with ocamlyacc.

However, even with these improvements, parsing still caries considerable overhead. The main source of inefficiency is the interface between the lexer and the parser. In a typical system, a lexer materializes each token it recognizes, then the parser branches on that token to select an action. This approach is clearly inefficient: information about which token has been recognized was available at the point that the token was created, then discarded and recovered via branching. Just

¹FLAST sets, originally introduced by Brüggemann-Klein and Wood [1992], are used as a alternative to the Follow set traditionally used in LL(1) parsing. FLAST is *compositional*, so Krishnaswami and Yallop [2019] can calculate larger types from smaller ones. In contrast, Follow is the set of tokens following a particular nonterminal, and so is a property of a grammar rather than of a language. In practice, the typed parser combinators accept languages very close to LL(1); there are some differences that only seem to show up in contrived examples.

how inefficient it is becomes apparent when we eliminate the materialization of tokens. §6 shows that flap's fused lexer and parser, in which tokens are not materialized, outperforms the unfused implementation by 2 to 7 times — that is, the overhead of token materialization and associated branching accounts for the majority of parsing time.

2.3 Our Proposal: A Deterministic Parser with Fused Lexing

In this work, we take a systematic approach to fusing a lexer and a *deterministic* parser. We demonstrate our approach with flap, a parser combinator library that fuses

- (1) a lexer based on derivatives of regular expressions (regexes) [Owens et al. 2009], and
- (2) parser combinators for typed context free expressions (§2.1) [Krishnaswami and Yallop 2019].

Lexer-parser fusion is not inherently limited to this particular combination; it extends to other lexers for regexes and other deterministic parsers. In this paper, flap is restricted to LL(1) grammars, and we leave it as future work to apply flap to real programming languages (e.g. Python), and to adapt the fusion strategy to other grammars such as LR and other practical programming languages.

For flap, the characteristic properties of derivatives and typed CFEs make our implementation straightforward. First, derivatives make it straightforward to build compact deterministic automata that implement regex matchers. Specifically, the *derivative* [Brzozowski 1964] of a regex r with respect to a character c is another regex $\partial_c r$ that matches s exactly when r matches $c \cdot s$. Therefore, one way to construct an automaton is to take regexes r as states, with a transition from r_i to r_j via character c whenever $\partial_c r_i = r_j$. As Owens et al. [2009] show, lexers based on derivatives provide a practical basis for real-world lexing tools such as ml-ulex and the PLT Scheme scanner generator. We direct the reader to their work for the details about derivative-based lexers that we omit here.

Second, the types in typed context-free expressions correspond to syntactic constraints in a normal form, DGNF (§3), that serves as a basis for lexer-parser fusion. Since every well-typed context free expression normalizes to DGNF, we can provide the same parser combinator interface as Krishnaswami and Yallop, but with a significantly more efficient implementation (§6).

The running example. The following sections illustrate flap's key ideas through a running example shown in Fig. 3. Fig. 3a presents the grammars that will be introduced and used throughout this section, with colors to help distinguish different grammars for better clarify.

2.4 Example: The Lexer and Parser for S-Expressions

Consider defining a lexer and a parser for *s-expressions* (sexps) representing tree-structured data. Sexps are either (1) atoms, or (2) a possibly-empty lists of sexps enclosed in parentheses '(' sexps ')'.

Lexer. We start with the lexer. Fig. 3a defines the syntax for regexes r and lexers L. Regexes r include \bot for nothing, ϵ for the empty string, characters c, sequencing $r \cdot s$, alternation $r \mid s$, Kleene star r*, intersection $r \, \& \, s$, and negation $\neg r$. A lexer L is a mapping from regexes to *actions*, where an action might return a token ($r \Rightarrow \text{Return } t$), invoke the lexer recursively to skip over some input $r \Rightarrow \text{Skip}$, or raise an error otherwise. Our example sexp lexer (Fig. 3b) has four actions: three return tokens ATOM, LPAR and RPAR, and one skips whitespace.

Parser. Fig. 3a repeats the definition of CFE from §2.1. Fig. 3c gives a well-typed sexp grammar that matches sequences of tokens. For simplicity, we often omit τ in $\mu\alpha$: τ . q.

The bottom of Fig. 3c shows the BNF form of the grammar to help understanding. Intuitively, sexp stands for s-expressions, and sexps stands for lists of s-expressions. That is, sexp is either a LPAR token followed by a list of s-expressions sexps and a RPAR token, or an ATOM token; and sexps is either empty (ϵ) , or a sexp followed by another list of s-expressions (sexp sexps).

²We canonicalize lexers (§4) so there is no overlap between rules.

```
regular expression r := \bot | \epsilon | c | r \cdot s | (r | s) | r* | (r \& s) | \neg r lexer L := \{r \Rightarrow \text{Return } t\} \cup \{r \Rightarrow \text{Skip}\} context-free expression g := \bot | \epsilon | t | \alpha | g_1 \cdot g_2 | g_1 \lor g_2 | \mu\alpha : \tau.g DGNF grammar D := \{n \to t \, \overline{n}\} \cup \{n \to \epsilon\} fused grammar F := \{n \to r \, \overline{n}\} \cup \{n \to ?r\} (a) Syntax of lexers, forms, and grammars in flap
```

```
id \Rightarrow Return ATOM

space \Rightarrow Skip id \stackrel{\text{def}}{=} [a-z]+ (b) \stackrel{\text{fusing (e)}}{=} (c) \stackrel{\text{fusing (e)}}{=} (b) A s-expression lexer (2.4)

\mu sexp. (LPAR · (\mu sexps. \epsilon ∨ (sexp·sexps)) · RPAR) ∨ ATOM
```

sexp ::= LPAR sexps RPAR ① sexps ::= sexp sexps ③

(c) A well-typed s-expression grammar (top), and its BNF form (bottom) (2.1 & 2.4)

(d) An s-expression DGNF grammar, written in BNF form (2.5 & 2.6)

```
id > Return ATOM-
            Return Atom
                                                                          Return Atom
   id
            Skip
                                                                          Skip
space
            Return LPAR
                                                                          Return LPAR
                                         /Returu/x/x/A//~
                                          Return RPAR
            Return rear
                                                                          Return repar.
                              rpar ::=
                                                                          ( sexps rpar sexps
sexp ::=
            ( sexps rpar
                                          space rpar
                                                                          id sexps
                                                                          space sexps
            space sexp
                                                                          ?\neg(id \mid space \mid ()
```

(e) Fusing drops lexing rules that return non-matchable tokens (top); the fused s-expr grammar (bottom) (2.7)

Fig. 3. flap running example: s-expression lexing and parsing. Grammars are written in BNF form.

The rest of this section will show how to fuse the lexer and parser. First, however, we need to present DGNF grammars.

2.5 Deterministic Parsing with DGNF

To motivate DGNF, we consider how to parse with the s-expression grammar in Fig. 3c. Linear time, one-token-lookahead, deterministic parsing requires committing to a particular branch after

examining each token. However the grammar in Fig. 3c does not make it clear how to select branches by examining a single token.

For example, when parsing sexps when the first token matches LPAR, it is not immediately clear from the productions for sexps whether to pursue production ③ or production ④. Deterministic parsing systems improve this situation by analysing the grammar beforehand to calculate the branches that correspond to particular input tokens. In Krishnaswami and Yallop's case, the analysis takes the form of type inference. Each CFE is annotated with a type whose First set indicates which tokens can appear at the beginning of the strings in the corresponding language. Their parsing algorithm then examines First sets to select branches. Using multi-stage programming, they then improve efficiency by ensuring that First sets are only examined during analysis, not during parsing itself.

In this work we take a different approach, transforming the grammar into a form in which the branch to take at each point is syntactically manifest. We call this form *Deterministic Greibach Normal Form* (DGNF), since it is a deterministic variant of GNF [Greibach 1965]. Fig. 3a shows the syntax for *DGNF grammars*. A DGNF grammar D is a set of productions that map nonterminals to normal forms, where all productions are either of form $n \to t \, \overline{n}$ or $n \to \epsilon$, where n is a nonterminal, t is a terminal, and \overline{n} denotes $n_1 n_2 \dots n_k (k \ge 0)$. Moreover, a DGNF grammar must also satisfy the following constraints (the formal definition of DGNF is given later in §3.2). First, for any pair of a nonterminal n and a terminal t, there is at most one production beginning $n \to t n_1 n_2 \dots n_k$. Second, the ϵ -production may only be used when no terminal symbol in the non- ϵ productions matches the input string.

Intuitively speaking, the constraints on the DGNF grammar are a syntactic analogue of the constraints enforced by the types in the typed CFEs. The constraints have a simple practical motivation in parsers. That is, each $n \to t n_1 n_2 \cdots n_k$ production represents one branch that matches a distinct terminal t, and ϵ -productions represent an else branch that is taken if none of the active productive branches matches the input. With those constraints, it is evident that DGNF ensures deterministic parsing with a single token of lookahead, and branching (except for ϵ -productions) always consumes tokens immediately.

Examples. We consider a few examples. For readability, we write the grammar in BNF form, e.g. $n := An_1n_2 \mid B$ corresponds to $n \to An_1n_2$ and $n \to B$.

Here (1) is in DGNF, while (2) (3) (4) are not. The reasons why (2) (3) are not are obvious: In (2), n starts with two terminals; in (3), n has two productions starting with A.

(4) is the most subtle case. Consider matching n with AC. First, n expands to An_1n_2 . But should n_1 then expand to c or c? In a general nondeterministic grammar, it is impossible to tell simply by looking ahead at the next token c: we may first consider $n_1 \to c$ and, finding that n_2 fails to match, backtrack to the other branch to consider $n_1 \to c$ and $n_2 \to c$ and succeed. However, the second constraint on DGNF grammars eliminates this choice: only $n_1 \to c$ applies, and so the grammar does *not* match AC. As we will see, the formal definition of DGNF (§3.2) rules out (4) as a DGNF grammar, ensuring that parsing is deterministic. As the examples demonstrate, DGNF ensures that there is never any ambiguity about whether a production rule applies during parsing.

Fig. 3c is obviously not a DGNF grammar. So next, we discuss a normalization algorithm that normalizes a context-free expression into a DGNF grammar.

2.6 Normalizing Context-Free Expressions to DGNF Grammars

We formalize a normalization algorithm (§3) which takes a context-free expression, traverses its structure and turns it into a DGNF grammar. As an example, Fig. 3d presents the DGNF grammar of normalizing the s-expression grammar in 3c. This example illustrates several points.

First, the normalized DGNF presentation addresses the problem of repeated branching discussed in the last section. In particular, parsing sexps involves reading the next token and branching to the first, second or third branch depending on whether the token is LPAR, ATOM or something else. In the first two cases the token is consumed immediately, and parsing moves on to the next token in the input. Only in the last case is the token examined more than once: after selecting the ϵ branch that does not consume it, the token is retained until it selects a non- ϵ branch that does.

Second, while in this case it seems straightforward to check that the normalized grammar (3d) represents exactly the same language as the original context-free expression (3c), establishing correctness properties for normalization is generally difficult. A particularly challenging case is when normalizing a fixed point $\mu\alpha$. g. In such case, although we do not yet know the normalized grammar for α , we must proceed with normalizing g regardless. Therefore, it is necessary to "tie the knot" when the result of normalizing g becomes available, which requires us to introduce an intermediate non-DGNF grammar form $n \to \alpha \overline{n}$, causing extra complication and subtleties during normalization. We detail the normalization process and its correctness proofs in §3.

Lastly, in what cases do we know that normalization will produce DGNF grammars? For example, it'd be difficult (if not impossible) to normalize an ambiguous grammar. Fortunately, typed context-free expressions give us enough guarantee: we prove that if a context free expression is well-typed, then the normalization will always produce a DGNF grammar. This is done by showing that DGNF indeed captures the constraints enforced by types in the typed context free expressions system.

2.7 Lexer-Parser Fusion

Now that we have the lexer, and the normalized parser, we can apply the lexer-parser fusion. Fig. 3a defines the syntax of fused grammars. The fused grammar F is a set of productions, where each production maps a nonterminal to either a regex followed by a list of nonterminals $n \to r \overline{n}$, or a single-token lookahead $n \to ?r$ that matches but not consumes tokens by r.

Fusion acts on a lexer and a normalized parser, connected via tokens, and produces a grammar that is entirely token-free, in which the only branches involve inspecting individual characters. Fig. 3e fuses the s-expression lexer (3b) and the normalized parser (3d), following the steps:

- (1) As the first step, fusion implicitly specializes the lexer to each nonterminal *n* in the normalized grammar, and lexing rules that return tokens not in productions for the nonterminal *n* are discarded, except for skip rules, since skipped characters can precede any token. *Example (3e top)*: rpar has only a single production, which begins with the terminal RPAR. We look at the lexing rules, and discard those rules that do not return RPAR, but keep the skip rule.
- (2) Then, the algorithm fuses the lexing rules and the parsing rules, by substituting the tokens in the parsing rules by regexes in the lexing rules that return corresponding tokens. Moreover, skip rules generate extra productions that match an arbitrary number of skipped characters. *Example (3e bottom)*: the fused rpar has two branches. The first branch fuses lexing and parsing, by having the original token RPAR replaced with the regex). The second branch corresponds to the skip rule in the lexer, allowing rpar to match an arbitrary number of spaces. Observe how rpar now directly matches on characters, without referring to any tokens.
- (3) For each ϵ -production, fusion generates a lookahead rule consisting of the complement of the regexes that appear at the start of the right hand side of the other productions.

Example (3e bottom): when fusing sexps, the ϵ -production sexps $\rightarrow \epsilon$ has been replaced with a lookahead rule sexp \rightarrow ? \neg (id | space | ().

Fig. 3e presents the complete result of fusing the s-expression lexer and normalized grammar following the fusion steps described above.

Crucially, note how the representation of DGNF grammar allows fusion to be defined so concisely – it would be more difficult to fuse the original CFE (3c) with the lexer. With DGNF grammars, the constraints on the positions of terminals make it straightforward to fuse the lexing rules into the grammar without disrupting its structure. Additionally, the fused grammar inherits the properties of DGNF: the productions of a nonterminal start with distinct regexes, and an optional lookahead rule may only be used when no regexes in other productions match the input string.

2.8 Staging

In the last step, flap uses MetaOCaml's staging facilities to generate code for the fused grammar. Parsing with staging is very common, and various systems use some form of staging; for example, ocamlyacc computes parsing tables once in advance, not repeatedly during parsing.

The staging step in flap generates one function for each parser state (i.e. for each pair of a nonterminal and a regex vector), following a parsing algorithm with fused grammars, but eliminating information that is statically known, such as the nullability and derivatives of the regexes associated with each state. The DGNF representation used in flap also makes staging comparatively straightforward: flap does not involve sophisticated optimization techniques such as the binding-time improvements, Furthermore, flap does not rely on compiler optimizations to further simplify the code it generates; instead, it directly generates efficient code, containing no indirect calls, no higher-order functions and no allocation, except where these elements are inserted by the user of flap in semantic actions. §5 presents the algorithm underlying flap's staged parsing implementation in more detail.

3 NORMALIZING CONTEXT-FREE EXPRESSIONS

This section presents a normalization algorithm that transforms context-free expressions into DGNF grammars. The normalization sets the basis for follow-up optimizations of fusion and staging.

3.1 Normalization to DGNF

Fig. 4 presents the syntax for normal forms and the normalization algorithm.

The normal form grammar G maps nonterminals to the normal forms. Note the difference from the DGNF grammar D: G includes an extra non-DGNF form $n \to \alpha \overline{n}$, which makes G a superset of D. As discussed in §2.6, this non-DGNF form is necessary for normalizing fixpoints, where α is interpreted as a special kind of nonterminal. As a nonterminal, α itself may appear as part of a $t \overline{n}$ (e.g. $t \alpha$). We show later that $\alpha \overline{n}$ is an intermediate form that is entirely eliminated in the final result, turning the grammar into DGNF. We will mostly use G in this section.

The key to normalization is the normalization function $\mathcal{N}[\![g]\!]$ that normalizes g and yields $n\Rightarrow G$, with a distinguished start nonterminal n and a normalized grammar G. There are seven cases for the seven context-free expression constructors, and each case involves allocating a fresh nonterminal (n or α) to use as the start symbol. The cases with sub-expressions ($g_1 \cdot g_2, g_1 \vee g_2$ and $\mu\alpha$. g) are defined compositionally in terms of the normalization of those sub-expressions. Since normalization simply merges together all the production sets resulting from sub-expressions, the situation frequently arises where some productions are not reachable from the start symbol; the definition here ignores this issue, since it is easy to trim unreachable productions in the implementation.

 $\mathcal{N}[\![g]\!]$ returns $n \Rightarrow G$, with a grammar G and the start nonterminal n. Each rule allocates a fresh nonterminal n, except for rule (fix), which allocates a fresh α

Rules (*epsilon*), (*token*), and (*bot*) are straightforward. For each of ϵ and t, normalization produces a grammar with a single production whose right-hand side is ϵ or t respectively. For \bot , normalization produces an empty grammar, with a start symbol and no productions.

Normalization of $g_1 \cdot g_2$ (rule (*seq*)) is defined compositionally in terms of the normalization of g_1 and g_2 , which produces start symbols n_1 and n_2 respectively. We then want $n \to n_1$ n_2 , i.e.:

(seq1)
$$\mathcal{N}[g_1 \cdot g_2] = n \Rightarrow \{n \rightarrow n_1 \ n_2\} \cup G_1 \cup G_2$$
 where $\mathcal{N}[g_i] = n_i \Rightarrow G_i, i = 1, 2$

However, while this is semantically correct, $n \to n_1$ n_2 is not in normal form. Therefore, rule (*seq*) instead copies each production N_1 of n_1 , appending to each the start symbol n_2 , producing N_1 n_2 . Rule (*alt*) is similar, with normalization merging the productions for the start symbols n_1 of g_1 and n_2 of g_2 into the productions for the new start symbol n_2 .

Finally, rules (fix) and (var) deal with the binding fixed point operator $\mu\alpha$. g and with bound variables α . In rule (fix), we assume we can always rename bound variables to avoid clashes. Normalizing $\mu\alpha$. g takes place in two stages. First, the body g is normalized, yielding a start symbol n. Then, according to the semantics of fixed point, we should proceed to tie the knot by producing $\alpha \to n$ and return α as the start symbol. That is:

(fix1)
$$\mathcal{N}[\![\mu\alpha, q]\!] = \alpha \Rightarrow \{\alpha \to n\} \cup G$$
 where $\mathcal{N}[\![q]\!] = n \Rightarrow G$

However, $\alpha \to n$ is not in normal form so, as with (*seq*), we instead copy the productions for n into the rules for α :

(fix2)
$$N[\![\mu\alpha, g]\!] = \alpha \Rightarrow \{\alpha \to N \mid n \to N \in G\} \cup G$$
 where $N[\![g]\!] = n \Rightarrow G$

But there is some extra work. In particular, productions in G might start with α (e.g. $n' \to \alpha \overline{n}'$). While such form is allowed by the syntax of N, our ultimate goal is to get rid of it and turn the

Fig. 5. Normalizing s-expression $g = \mu$ s .(LPAR \cdot (μ ss . ϵ \lor s \cdot ss) \cdot RPAR) \lor ATOM

productions into DGNF. Now that we learn the rules of α , we can look up and substitute in G all productions that start with α . For example, if $\alpha \to B$ and $n' \to \alpha \overline{n}$, then after substitution we have $n' \to B \overline{n}$. Note that α , as a special kind of nonterminal, may still appear in the middle of a production; for example, $n' \to t \alpha$ won't get substituted. Performing the substitution would not be correct: if $\alpha \to B$, then after substitution $n' \to tB$ is not in DGNF.

Rule (fix) in Fig. 4 presents the final form of normalizing a fixed point. ① first copies the productions for n into the rules for α , then ② substitutes in G all productions that start with α , and ③ finally adds back all productions in G that do not start with α . As we will see, rule (fix) effectively guarantees that normalizing closed context-free expressions produces DGNF.

Lastly, rule (var) creates the singleton production $n \to \alpha$. Combining (fix) with (var), normalization treats α as a placeholder for the productions denoted by the fixed point. Once α is known, it is replaced with its productions if necessary (as in rule (fix)). It is tempting to return $\alpha \Rightarrow \emptyset$ with α as a start symbol and no productions, but that is incorrect: $\alpha \Rightarrow \emptyset$ means an empty grammar.

Example. Fig. 5 presents a simplified normalization derivation for the grammar in Fig. 3c:

```
q = \mu \text{ s.}(\text{LPAR} \cdot (\mu \text{ ss.} \epsilon \vee \text{ s. ss.}) \cdot \text{RPAR}) \vee \text{Atom}
```

For space reasons, we write s for sexp, and ss for sexps. We highlight new productions generated during derivation in light gray, and omit some details via \cdots for space reasons and also since normalizing tokens is straightforward; the complete derivation tree is given in the appendix. Of particular interest is the last step, which normalizes a fixed point. In this case, s is used as the variable bound by the fixed point, and we have a non-DGNF production $ss \rightarrow sss$. First, s copies all productions from n_3 . Then, since $ss \rightarrow sss$ starts with s, it expands to two productions where s is replaced by its two normal forms respectively.

3.2 Semantics of DGNF

Recall that §2.5 gave a high-level description of DGNF. This section defines the formal semantics of DGNF. We start with the expansion relation:

DEFINITION 1 (EXPANSION $(G \vdash \sim)$). Given a grammar G, we define the expansion relation by (1) (Base) $G \vdash n \rightsquigarrow n$; (2) (Step) if $G \vdash n \rightsquigarrow \overline{t} \ n_1 \ \overline{n}$ and $(n_1 \to N \in G)$, then $G \vdash n \rightsquigarrow \overline{t} \ N \ \overline{n}$. We write $G \vdash n \rightsquigarrow w$ when n expands to a complete word w.

The expansion relation essentially captures what a nonterminal can expand to. For example, if $n \to B$ $n_1 \in G$ and $n_1 \to C \in G$, then $G \vdash n \to BC$. We enforce a left-to-right expansion order for clarity and to stay close to the parsing behavior, but that is not necessary: it is easy to imagine an arbitrary order expansion, but any order leads to the same set of words.

With the notion of expansion, we define what it means for a grammar to be in DGNF precisely.

DEFINITION 2 (DETERMINISTIC GREIBACH NORMAL FORM). A grammar G is in DGNF (i.e. it is a D grammar), if all productions are either of form $n \to t \overline{n}$ or $n \to \epsilon$, and moreover,

- (Determinism) for any pair of a nonterminal n and a terminal t, if there are two distinct productions $(n \to t_1 \ \overline{n}_1) \in G$ and $(n \to t_2 \ \overline{n}_2) \in G$, we have $t_1 \neq t_2$;
- (Guarded ϵ -productions) if $G \vdash n \rightsquigarrow \overline{t} n_1 n_2 \overline{n}$ and $(n_1 \rightarrow \epsilon) \in G$, then for any t, either $(n_1 \rightarrow t \overline{n_1}) \notin G$ or $(n_2 \rightarrow t \overline{n_2}) \notin G$ for any $\overline{n_1}, \overline{n_2}$.

The Determinism condition is straightforward, while the Guarded ϵ -productions condition needs more explanation. In §2.5, we mentioned that the ϵ -production may only be used when no terminal symbol in other productions matches the input string. Consider that the next token to match is c. The case when both the ϵ -production $n_1 \to \epsilon$ and a production $n_1 \to c$ can match raises when n_1 's follow-up nonterminal n_2 can also match c, making it possible to use the ϵ -production while $n_1 \to c$ also matches. Definition 2 captures such cases, requiring that n_1 and n_2 cannot match the same terminal if n_1 has an ϵ -production, and thus rules out example (4) in §2.5.

Now we can formally define the important property of DGNF that makes it practically useful.

THEOREM 3.1 (DETERMINISTIC PARSING). If G is a DGNF grammar, then for any expansion $G \vdash n \rightsquigarrow w$, there is a unique derivation for this expansion.

3.3 Well-definedness and Correctness

Since normalization serves as the basis for the parsing algorithm, establishing its correctness is crucial for flap. In this section, we prove three key properties of normalization: normalization always succeeds for well-typed expressions (§3.3.1); the normalization result does not include the internal form $\alpha \bar{n}$ (§3.3.2); and the result of normalization is a DGNF grammar (§3.3.3).

3.3.1 Normalization is well-defined. To understand what well-definedness means, consider normalizing $g_1 \cdot g_2$. Rule (seq) returns N_1 n_2 with $n_1 \to N_1$ from g_1 , and n_2 from g_2 . However, in order for N_1 n_2 to be well-formed, we must ensure that N_1 is not ϵ , or otherwise ϵ n_2 is ill-formed. The case for sequencing is one of several places the typing information is useful. In particular, if $g_1 \cdot g_2$ is well-typed, then the typing rule for sequencing (Fig. 2) guarantees $\tau_1 \otimes \tau_2$, which says $\neg \tau_1$. Null. We then prove below that if an expression is not nullable, its normalization cannot have an ϵ -production. Thus N_1 cannot be ϵ , ensuring that the normalization result is in normal form.

LEMMA 3.2 (PRODUCTIONS OF NULL). Given Γ ; $\Delta \vdash g : \tau$ and $\mathcal{N}[\![g]\!]$ returns $n \Rightarrow G$, we have $\tau.Null$ = true if and only if (1) $n \rightarrow \epsilon \in G$; or (2) $n \rightarrow \alpha \in G$ where $(\alpha : \tau') \in \Gamma$ and $\tau'.Null$ = true. In other words, if $\tau.Null$ = false, then $n \rightarrow \epsilon \notin G$.

With Lemma 3.2 and similar reasoning about typing for other constructs (such as alternations), we prove that normalization is well-defined for well-typed expressions.

```
THEOREM 3.3 (WELL-DEFINEDNESS). If \Gamma; \Delta \vdash g : \tau, then N \llbracket g \rrbracket returns n \Rightarrow G for some G and n.
```

3.3.2 Normalizing closed expressions produces no α \overline{n} form. Theorem 3.3 says that if an expression is well-typed then normalizing it returns a grammar G. However, G may include $n \to \alpha$ \overline{n} , which is not valid DGNF. In this part, we prove that normalizing closed well-typed expressions will not generate α \overline{n} productions. To do so, we need to reason about the occurrences of α . The following lemma says that every α returned as the head of a production must be in the typing context.

```
LEMMA 3.4 (INTERNAL NORMAL FORM). Given \Gamma; \Delta \vdash q : \tau and \mathcal{N}[\![q]\!] returns n \Rightarrow G,
```

- $if(n \to \alpha \overline{n}) \in G$, then $\alpha \in dom(\Gamma)$;
- if $(n' \to \alpha \overline{n}) \in G$ for any n', then $\alpha \in \text{fv}(q)$, and thus $\alpha \in \text{dom}(\Gamma, \Delta)$.

Note that the first result applies only to the start symbol n, and its proof relies on the typing rule where α is well-typed only if $\alpha \in \Gamma$ (Fig. 2). The second result applies to any n', and the most tricky

case in the proof is when normalizing $\mu\alpha$. g, where we need to prove that the productions of the start symbol of g cannot start with α , or otherwise normalizing $\mu\alpha$. g would copy all productions from g for α which would result in (e.g.) $\alpha \to \alpha$ that fails the lemma as we are getting out of the scope of α . Fortunately, that is exactly what the first result tells us: when typing $\mu\alpha$. g, we add α to Δ (Fig. 2), and thus normalizing g cannot have α at the head of a production for its start symbol.

Our goal then follows as a corollary of Lemma 3.4, which says that normalizing any closed well-typed expression produces only the desired normal forms.

COROLLARY 3.5 (NORMALIZING WITHOUT INTERNAL NORMAL FORM). Given \bullet ; $\bullet \vdash g : \tau$, if $\mathcal{N}[\![g]\!]$ returns $n' \Rightarrow G$, then any production in G is either $n \to \epsilon$ or $n \to t$ \overline{n} for some n, t and \overline{n} .

- *3.3.3 Normalization returns DGNF grammars.* Finally, we prove that normalization returns DGNF grammars. That requires productions to satisfy the conditions given in Definition 2.
- (1) *Determinism*: We prove that all $n \to t \bar{n}$ for the same n start with different t. To this end, we establish the relation between starting terminals in productions and the First set of types.

LEMMA 3.6 (TERMINALS IN FIRST). Given Γ ; $\Delta \vdash g : \tau$ and N[g] returns $n \Rightarrow G$, we have $t \in \tau$. First if and only if (1) $(n \rightarrow t \overline{n}) \in G$; or (2) $(n \rightarrow \alpha \overline{n}) \in G$ where $(\alpha : \tau') \in \Gamma$ and $t \in \tau'$. First.

This lemma is particularly important when proving the case for normalizing $g_1 \vee g_2$, where the typing condition $\tau_1 \# \tau_2$ ensures that g_1 and g_2 have disjoint First, which in turn ensures that rule (alt) only copies distinct head terminals from g_1 and g_2 .

(2) Guarded ϵ -productions: The proof is more involved, as it essentially requires us to show that during expansion $G \vdash n \leadsto \overline{t} \; n_1 \; n_2 \; \overline{n}$, the First set of n_1 is disjoint with the First set of n_2 , if n_1 is nullable. The proof relies on showing that "expansion preserves typing". More concretely, think from the well-typed context free expressions' point of view: if $(g_1 \lor g_2) \cdot g_3$ is well-typed, then $g_1 \cdot g_3$ (and $g_2 \cdot g_3$) must also be well-typed, and going from $(g_1 \lor g_2) \cdot g_3$ to $g_1 \cdot g_3$ is one step of branching, similar to one step of expansion. We refer the reader to the appendix for more details. With all the conditions proved, we conclude our goal.

THEOREM 3.7 ($\mathcal{N}[g]$ PRODUCES DGNF). If \bullet ; $\bullet \vdash g : \tau$, then $\mathcal{N}[g]$ returns $n \Rightarrow D$ for some n, D.

3.4 Normalization Soundness

Our final piece of normalization metatheory establishes that normalization is sound with respect to the denotational semantics of typed context-free expressions. The denotational semantics $[g]_{\gamma}$ interprets g as a language (i.e. a set of strings matched by g), where γ interprets free variables in g:

Most cases are straightforward: ϵ denotes the singleton set containing the empty string, t the singleton containing the one-token string t, \bot the empty language, and $g_1 \lor g_2$ a union of sets. The interpretation of $g_1 \cdot g_2$ appends a string from g_1 to a string from g_2 . Variables α draw interpretations from the environment γ , and $\mu\alpha$. q denotes the least fixed point of q with respect to α .

To prove that our normalization is sound, we show that the normalized DGNF denotes exactly the same language as the denotation semantics of an expression. Recall that we have defined the expansion relation in Definition 1, where $G \vdash n \leadsto w$ denotes that n expands to a complete string

```
fused grammar F ::= \{n \to r\overline{n}\} \cup \{n \to ?r\}
\mathcal{F}[\![L,G]\!] = \mathcal{F}_1 \cup \mathcal{F}_2 \cup \mathcal{F}_3
where \mathcal{F}_1 = \{n \to r\overline{n} \mid r \Rightarrow \text{Return } t \in L \land n \to t \ \overline{n} \in G\} (inline the lexer)
\mathcal{F}_2 = \{n \to rn \mid r \Rightarrow \text{Skip} \in L \land n \in G\} (whitespace)
\mathcal{F}_3 = \{n \to ?\neg r \mid n \to \epsilon \in G \land r = \bigvee \{r \mid n \to r\overline{n} \in \mathcal{F}_1 \cup \mathcal{F}_2\}\} (epsilon productions)
Fig. 6. Lexer-parser fusion
```

w, where all non-terminals have been expanded. We prove the normalized grammar can expand to a string *if and only if* the string is included in the denotational semantics of the expression. The proof is done by induction first on the length of w and then on the structure of q.

Theorem 3.8 (Soundness). Given \bullet ; $\bullet \vdash g : \tau$ and $\mathcal{N}[\![g]\!]$ returns $n \Rightarrow G$, we have $w \in [\![g]\!]_{\bullet}$ if and only if $G \vdash n \rightsquigarrow w$ for any w.

3.5 Implementation

The compositionality of the normalization algorithm simplifies the implementation of normalization in flap. For example, if g and g' are flap parsers in normal form, then g >>> g' is also a parser in normal form, built from g and g' using the rules in Fig. 4.

Unsurprisingly, the most intricate part of the algorithm — dealing with fixed points — is also the subtlest part of the implementation. The implementation follows the formal algorithm closely, inserting placeholders (α s) that are tracked using an environment and resolved later. This kind of "backpatching" mirrors the way in which recursion is commonly implemented in eager functional languages such as OCaml [Reynaud et al. 2021]; if flap were instead implemented in a lazy language then it would be possible to implement fixed point normalization with less fuss.

4 FUSION

This section shows how flap fuses a separately-defined lexer and normalized parser, eliminating tokens from generated code altogether.

Canonicalizing lexer. We use canonicalized lexers: we assume that rules are disjoint on the left (i.e. there is no string that is matched by more than one regular expression in a set of rules), and on the right (i.e. there is exactly one Skip rule, and no token appears in more than one Return rule). Negation and intersection make it easy to transform a lexer that does not obey these constraints into an equivalent lexer that does, so there is no need to restrict the interface exposed to the user.

The fusion algorithm. Fig. 6 formally defines the fusion algorithm. $\mathcal{F}[\![L,G]\!]$, which operates on a canonicalized lexer L and a normalized grammar G, yielding a fused grammar F.

The fused result consists of three parts. First, we replace each production $n \to t \, \overline{n}$ with a new production $n \to r \, \overline{n}$, retrieving the regex r that is associated with the token t in the lexer L (\mathcal{F}_1). This is where the fusion function implicitly specializes the lexer to each nonterminal in the normalized grammar, and discards lexing rules that return tokens not in productions for the nonterminal. Canonicalizing the lexer to enforce disjointness simplifies this discarding of rules.

Then, we add an additional production $n \to r n$ for the **skip** regex r (which may be \bot) for each nonterminal, allowing each nonterminal to match an arbitrary number of the skip regex (\mathcal{F}_2) .

Finally, for nonterminals with an ϵ -production, the discarded regexes, along with the skip regex, are incorporated into a lookahead regex (\mathcal{F}_3). That is, we add a lookahead production $n \to ? \neg r$ for the regex that is the complement of the regexes that appear in other productions for n.

```
\mathcal{L}(L', k, rs, []) = \mathcal{M}(k, rs)
                                                                                                               \mathcal{M}(\text{NO}, rs)
\mathcal{L}(L', k, rs, c::cs) = \text{if } L'_c \stackrel{?}{=} \emptyset \text{ then } \mathcal{M}(k, rs)
                                                                                                               \mathcal{M}(Skip, [])
                                                                                                                                                   = []
                                     else case K of \emptyset \mapsto \mathcal{L}(L'_c, k, rs, cs)
                                                                                                               \mathcal{M}(Skip, c::cs)
                                                                                                                                                   = \mathcal{L}(L, NO, [], c::cs)
                                                          \{k'\} \mapsto \mathcal{L}(L'_c, k', cs, cs)
                                                                                                               \mathcal{M}(\text{Return } t, []) = [t]
  where L'_c = \{\partial_c(r) \Rightarrow k \mid r \Rightarrow k \in L' \land \partial_c(r) \neq \bot\}
                                                                                                               \mathcal{M}(\text{Return } t, c::cs) = t :: \mathcal{L}(L, \text{NO}, [], c :: cs)
               K = \{k \mid r \Rightarrow k \in L'_c \land v(r)\}
                                                                          Fig. 7. Lexing algorithm
\mathcal{P}arse(n \Rightarrow G, s) = \mathcal{P}(n, s)
\mathcal{P}(n, []) = \text{if } n \to \epsilon \in G \text{ then } [] \text{ else fail}
                                                                                                               Q([],ts) = ts
\mathcal{P}(n, t::ts) = \text{if } n \to t\overline{n} \in G \text{ then } Q(\overline{n}, ts)
                                                                                                               Q(n::ns,ts) = Q(ns,\mathcal{P}(n,ts))
                        else if n \to \epsilon \in G then t::ts else FAIL
                                                      Fig. 8. Parsing algorithm for DGNF grammars
\mathcal{FP}arse(n \Rightarrow F, s) = \mathcal{G}([n], s)
\mathcal{F}(F_n, k, rs, s) =
                                                                                                                \mathcal{G}([],s) = s
      case s of [] \mapsto Step(k, rs)
                                                                                                                G(n::ns,s) = G(ns,\mathcal{F}(F_n,k,s,s))
                      c::cs \mapsto \text{if } F'_n \stackrel{?}{=} \emptyset \text{ then } Step(k,rs)
else case K of \emptyset \mapsto \mathcal{F}(F'_n,k,rs,cs)
                                                                                                                 where F_n = \{\langle r, \overline{n} \rangle \mid n \to r\overline{n} \in F\}
                                                                                                                               k = \text{if } n \rightarrow ?r \in F \text{ then back else no}
                                                          \{ns\} \mapsto \mathcal{F}(F'_n, \text{ on } ns, cs, cs)
                                                                                                                Step(BACK, s) = s
 where F'_n = \{ \langle \partial_c(r), k \rangle \mid \langle r, k \rangle \in F_n \wedge \partial_c(r) \neq \bot \}
                                                                                                               Step(on ns, s) = G(ns, s)
               K = \{k \mid \langle r, k \rangle \in F'_n \land v(r)\}
                                                       Fig. 9. Parsing algorithm for fused grammars
SParse_{n \Rightarrow F}(s) = \mathcal{T}([n], s)
S_{F,k}(rs,s) =
                                                                                                                \mathcal{T}([], s) = s
     case s of [] \mapsto Step(k, rs)
                                                                                                               \mathcal{T}(n::ns, s) = \mathcal{T}(ns, S_{F_n,k}(s,s))
                                                                                                                where F_n = \{\langle r, \overline{n} \rangle \mid n \to r\overline{n} \in F\}

k = \text{if } n \to ?r \in F \text{ then back else no}
                    c_i::cs \mapsto \text{if } F'_{n,i} \stackrel{?}{=} \emptyset \text{ then } Step(k, rs)
                                    else case K_i of \emptyset \mapsto \mathcal{S}_{F'_{n,i},k}(rs,cs)
                                                                                                               Step(BACK, s) = s
                                                        \{ns\} \mapsto \mathcal{S}_{F'_{n,i},\text{ON } ns}(cs,cs)
                                                                                                                Step(on ns, s) = \mathcal{T}(ns, s)
                                                                                                               Step(NO, s) = FAIL
where F'_{n,i} = \{ \langle \partial_{c_i}(r), k \rangle \mid \langle r, k \rangle \in F_n \land \partial_{c_i}(r) \neq \bot \}

K_i = \{ k \mid \langle r, k \rangle \in F'_{n,i} \land \nu(r) \}
```

Fusion with normalized grammars is strikingly simple; it would be much more involved to directly fuse context-free expressions with the lexing rules. As with normalized grammars, an expansion relation for fused grammars would guarantee that every expansion has a unique derivation.

Fig. 10. Staged parsing algorithm

5 IMPLEMENTATION OF PARSING

 $\mathcal{L}ex(L,s) = \mathcal{L}(L, NO, [], s)$

This section describes the lexing and parsing algorithms, shows how to stage the parsing algorithm to improve performance, and explains details of the implementation of the algorithms in flap.

5.1 The lexing algorithm

Fig. 7 presents the lexing algorithm. The algorithm has conventional *longest-match* semantics: each token returned corresponds to the rule matching the longest possible prefix of the input. This behaviour is implemented by repeatedly updating the best match seen *so far* until no rule matches.

The top-level function $\mathcal{L}ex$ takes lexing rules L and input string s. For simplicity, we assume utility functions \mathcal{L} and \mathcal{M} can freely access L. At a high level, \mathcal{L} reads a single token from a prefix of a string, pairs the token action with the remainder of the string, and passes it to \mathcal{M} . \mathcal{M} constructs a sequence of tokens, updating the sequence according to the action passed from \mathcal{L} .

 \mathcal{L} has four arguments: the lexing rules L'; a token action k representing the best match so far; the remainder string rs for the best match; the input string s. For empty input the best match information k and rs is passed to \mathcal{M} . For non-empty input c::cs, the result depends on L'_c , the lexing rules updated to use the non-empty derivatives with respect to c of the string. If L' is empty, lexing cannot advance, so \mathcal{L} transfers control to \mathcal{M} . Otherwise, the result depends on the rule $r \Rightarrow a$ that matches the string up to this point including c (i.e. the rule that accepts ϵ after consuming c). If there is no such rule, then lexing continues with k. If there is such a rule, it is unique (since lexing rules are disjoint (§4)), and lexing continues with the new longest match k'.

The \mathcal{M} function has two arguments: an action k, and a remainder string rs. The sentinel No indicates that lexing has failed. For Skip, lexing continues if the remainder rs is non-empty. For Return t, t is added to the output sequence, and lexing continues if the remainder rs is non-empty. In the cases where lexing continues, it commences by supplying NO for the best-match-so-far, so that reading the next token only succeeds if \mathcal{L} matches a non-empty prefix of the remaining input.

5.2 The DGNF parsing algorithm

Fig. 8 presents the parsing algorithm for DGNF grammars. Deterministic parsing makes the algorithm simple, since there is no need for backtracking.

 \mathcal{P} arse is the top-level parsing algorithm which takes the parsing grammar $n \Rightarrow G$ and a sequence of tokens s. There are two key functions: \mathcal{P} parses using a single nonterminal n, and \mathbf{Q} parses using a sequence of nonterminals ns. Again, we assume \mathcal{P} and \mathbf{Q} can freely access \mathbf{G} .

 \mathcal{P} takes the nonterminal n and a sequence of tokens and returns the remainder of the sequence after parsing. For empty sequences parsing succeeds only if the grammar has a rule $n \to \epsilon$. For non-empty sequences t::ts, if the grammar has a rule $n \to t\overline{n}$, \mathcal{P} consumes t and parses ts with Q. Otherwise, parsing succeeds (consuming nothing) only if the grammar has a rule $n \to \epsilon$.

Q takes a sequence of nonterminals *ns* and a sequence of tokens *ts* and parses successive prefixes of *s* with each nonterminal in *ns*.

5.3 The parsing algorithm for fused grammars

In practice, flap does not use separately-defined lexing and DGNF parsing algorithms, since it fuses lexing and parsing. We presented those algorithms to allow a direct comparison with the algorithm for fused grammars.

Fig. 9 shows an algorithm for parsing with fused grammars. The algorithm combines the features of the lexing algorithm (Fig. 7) and the parsing algorithm (Fig. 8): like the lexing algorithm it maintains a set of derivatives and an action and remainder string for the current *best match*; like the parsing algorithm, it keeps track of the current non-terminal.

 \mathcal{FP} arse takes the fused grammar $n \Rightarrow F$ and an input string s, with two key functions: \mathcal{F} parses using a single nonterminal n, and \mathcal{G} parses using a sequence of nonterminals ns using F.

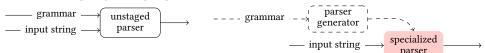
 \mathcal{F} takes four arguments: F_n , a set of pairs representing non-epsilon productions for n; k, an action; rs, a remainder string; and s, an input string. For empty input strings the best match information k

and rs is passed to \mathcal{G} (via the auxiliary function Step). For non-empty input strings c::cs, the result depends on F'_n , the production pairs for n updated to use the non-empty derivatives with respect to c (§2.3) of the string. If F'_n is empty, parsing cannot proceed any further, and so \mathcal{F} transfers control to \mathcal{G} (via Step), passing the best match information. Otherwise, the result depends on the production pair $\langle r, \overline{n} \rangle$ for which r matches the string up to this point including c (i.e. the rule that accepts e after consuming e). If there is no such rule, then parsing continues with e. If there is such a rule, it is unique (since the regexes for a particular nonterminal are disjoint), and it represents a new longest-match \overline{ns} , and parsing continues, updating the best match information to on \overline{ns} . Here on \overline{ns} represents one of three continuation types, and indicates that parsing should continue using the nonterminal sequence \overline{ns} ; the others are BACK, indicating that parsing with e should succeed, consuming no input, and NO, indicating that parsing with e should fail. The e function matches these three cases, and takes an action appropriate to each continuation.

The \mathcal{G} function takes a sequence of nonterminals ns and a sequence of characters s and parses successive prefixes of s with each nonterminal in ns by calling \mathcal{F} . The value of \mathcal{F} 's k argument depends on whether there is an epsilon rule for n in the fused grammar: if so, then a parsing failure with n should backtrack, consuming no input; if not, then parsing returns FAIL.

We draw attention to two salient features of the fused parsing algorithm: first, it consists of elements from the lexing and parsing algorithms of Sections 5.1 and 5.2; second, it does not materialize the tokens produced by the lexing algorithm, instead operating directly on the character string. The final algorithm in the next section makes this even more apparent.

5.4 The staged parsing algorithm



The parsing algorithm for fused grammars described in $\S5.3$ is practically inefficient. For each character of the input, the algorithm computes derivatives and checks emptiness and nullability for sets of regexes. However, since the regexes and other information about the grammar are known in advance of parsing, the inefficient algorithm can be staged [Taha 1999] to produce an efficient algorithm. The idea of staging is to identify those parts of the algorithm that do depend only on static information — i.e. on the grammar — and execute them first, leaving only the parts that depend on dynamic information — i.e. on the input string — for later. The result of staging, as illustrated in Fig. 10, is to transform the unstaged parser into a parser generator that produces as output a parser specialized to the input grammar.

Fig. 10 shows a staged version of the fused parsing algorithm. The structure of the algorithm is very close to the fused grammar parsing algorithm of §5.3: $\mathcal S$ corresponds to $\mathcal F$ and $\mathcal T$ corresponds to $\mathcal G$. However, there are three key differences.

First, those parts of the algorithm that depend on the input string are marked as *dynamic*, indicated with red highlighting. These dynamic elements are not executed immediately; instead they become part of the generated specialized parser produced by the first stage of execution.

Second, in the function S, F_n and k have become indexes rather than arguments. Consequently, rather than being passed to the function at run-time, those arguments serve to distinguish generated functions: each instantiation of F_n and k generate a distinct function S in the specialized parser.

Finally, the case match in S is expanded to include a distinct case for each character c_i , c_j , etc. This expansion resolves a tension in the distinction between static and dynamic data: the static computation of derivatives $\partial_c(r)$ in the first stage depends on the value of c, which is only available dynamically. In the expanded case match the value of c_i is known on the right-hand side of the

corresponding case, making it possible to compute derivatives valid within that program context. This scrutiny of a statically-unknown expression using a case match over its statically-known set of possible values is known as "The Trick" in the partial evaluation literature [Danvy et al. 1996].

The evaluation of the staged parsing algorithm is largely standard: the unhighlighted (static) expressions are executed first, producing the highlighted (dynamic) expressions as output. Each call to a dynamic indexed function $S_{F_n,k}$ triggers the generation of a dynamic function whose body consists of the result of executing the right-hand side of $S_{F_n,k}$ in Fig. 10. To ensure that the generation process terminates, the generation of these indexed functions is memoized: there is at most one generated function $S_{F_n,k}$ for any particular F_n and k. The result of the algorithm is a set of mutually recursive functions that operate only on strings, not on components of the grammar:

```
S_{n \to r\overline{n}, \dots, \text{BACK}}(r, s) = \text{case } s \text{ of } \text{'a'} :: cs \mapsto S_{n \to r_a\overline{n}, \text{BACK}}(r, cs)
\text{'b'} :: cs \mapsto S_{n \to r_a\overline{n}, \text{on } \overline{ns}}(cs, cs)
...
S_{n \to r\overline{n}, \dots, \text{on } \overline{ns}}(r, s) = \dots
```

5.5 Implementing the staged parsing algorithm

flap generates code for fused grammars using MetaOCaml's staging facilities together with Yallop and Kiselyov's [2019] *letrec insertion* library for creating the indexed mutually-recursive functions produced by the staged parsing algorithm (§5.4).

There are three key differences between the pseudocode algorithm in Fig. 10 and flap's implementation. First, while the pseudocode presents a recognizer that either consumes input or fails, flap supports $semantic\ actions$ — i.e. constructing and returning ASTs or other values when parsing succeeds — as described in §2.1.

Second, while the input to the pseudocode is a character linked list, flap operates on OCaml's flat array representation of strings, using indexes to keep track of string positions as parsing proceeds. Relatedly, flap also optimizes the end of input test by using the fact that OCaml's strings are null-terminated, like C's. This representation allows the end of input check to be incorporated into the per-character branch in the generated code: a null character '\000' indicates a possible end of input, which can subsequently be confirmed by checking the string length.

Third, while the pseudocode generates a case in each branch for each possible character in the input, flap generates a smaller number of cases by grouping characters with equivalent behaviour into classes, as described in detail by Owens et al. [2009]. Branching on these character classes rather than treating characters individually leads to a substantial reduction in code size.

Here is an excerpt of the code generated by flap for the s-expression parser:

```
and parse<sub>5</sub> r i len s = match s.[i] with  | ' '|' \land ' \rightarrow \mathsf{parse}_6 \ \mathsf{r} \ (i + 1) \ \mathsf{len} \ \mathsf{s} \\ | '(' \rightarrow \mathsf{parse}_9 \ \mathsf{r} \ (i + 1) \ \mathsf{len} \ \mathsf{s} \\ | 'a'...'z' \rightarrow \mathsf{parse}_3 \ \mathsf{r} \ (i + 1) \ \mathsf{len} \ \mathsf{s} \\ | ' \land 000' \rightarrow \mathsf{if} \ i = \mathsf{len} \ \mathsf{then} \ [] \ \mathsf{else} \ \mathsf{failwith} \ "unexpected" \\ | \_ \rightarrow []
```

This excerpt shows the code generated for a single indexed function $S_{F_n,k}$. There are four arguments, representing the beginning of the current token r (to support backtracking in the lookahead transition), the current index i, the input length len, and the input string s.

The subscripts 5, 6, etc. attached to the parse functions correspond to the indexes F_n , k in the pseudocode algorithm; the letrec insertion library assigns a fresh subscript to each distinct index.

The character range pattern 'a'...'z' illustrates the character class optimization described above, without which each of the characters from 'a' to 'z' would have a separate case in the match.

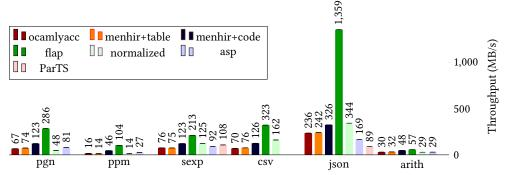


Fig. 11. Parser throughput: ocamlyacc, menhir, flap, asp and ParTS

The check i = 1en determines whether '\000' indicates end of input or a null in the input string. The value [] corresponds to a semantic action: it is the empty list returned when an empty sequence of s-expressions is parsed. It appears twice in the generated code, since (as Fig. 10 shows), parsing for a particular nonterminal can end in two ways: when it encounters the end of input, and when it encounters a non-matching character.

OCaml compiles tail calls to known functions such as parse₆ to unconditional jumps. As §6 shows, the resulting code is extremely fast.

6 EVALUATION

This section evaluates the performance of flap, and shows that lexer-parser fusion drastically improves performance. Many parser combinator libraries suffer from poor performance, but the experiments described here show that combinator parsing does not need to be slow.

In part, flap's speed is a consequence of the linear-time guarantee provided by the type system of §2.1 and by the application of staging to eliminate the overhead arising from parsing abstractions. This section shows that lexer-parser fusion provides a substantial further performance improvement by eliminating the overhead that arises from defining lexers and parsers separately, which accounts for most of the remaining running time.

Benchmarks. We compare seven implementations. All seven guarantee deterministic, linear-time parsing, and use staging, generating code specialized to a given grammar. Our aim is to evaluate whether flap is faster than other asymptotically-efficient systems, so it is not possible to make meaningful comparisons with systems with different complexity (e.g. GLR or backtracking recursive-descent):

The parser implementations are:

- (a) ocamlyacc (b) menhir in table-generation mode
- (c) menhir in code-generation mode (d) flag
- (e) asp [Krishnaswami and Yallop 2019] (f) ParTS [Casinghino and Roux 2020]
- (g) Parsing with normalized but unfused grammars

Implementations (a)–(c) are widely-used parser-generation tools. Implementation (d) is described in this paper. Implementations (e) and (f) are existing parser combinator libraries that guaranteee deterministic, linear-time parsing. Implementation (g) is a variant of (d) in which the grammars used for parsing are normalized by flap and lexers are implemented using flap, but parsers and lexers are connected via OCaml's Stream type (as in asp) rather than fused together (as in flap).

For lexing we use ocamllex for (a)–(c), and the combinators supplied by each library for (d)–(g). Implementations (a)–(c) use identically structured grammars (since menhir [Pottier and Régis-Gianas [n. d.]] accepts ocamlyacc files as input) and lexers based on ocamllex. Implementations

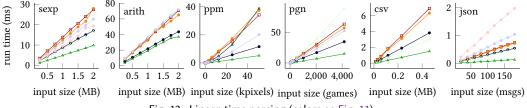


Fig. 12. Linear-time parsing (colors as Fig. 11)

(d)–(g) also use identically structured grammars based on the standard parser combinator interface (§2.1). However, (d)–(g) use differently-structured lexers: (e) and (f) reuse the deterministic parser combinators for lexing, while flap and the normalized but unfused parser use the more conventional lexing interface from Fig. 3a.

The benchmarks are largely taken from Krishnaswami and Yallop [2019] (using the same test corpora), except for the CSV benchmark (which uses a set of files of various sizes and dimensions, using a random variety of textual and numeric data). They are:

- (1) (pgn) Parse 6759 Portable Game Notation chess game descriptions, and extract game results.
- (2) (ppm) Parse and check semantic properties (e.g. pixel count, color range) of Netpbm files.
- (3) (sexp) Parse S-expressions with alphanumeric atoms, returning the atom count.
- (4) (csv) Parse CSV files (Shafranovich [2005], with mandatory terminating CRLF), checking row lengths. This benchmark has no asp implementation, because distinguishing escaped double-quotes "" from unescaped quotes " in the lexer needs multiple characters of lookahead.
- (5) (json) Parse JSON using the grammar by Jonnalagedda et al. [2014], returning the object count.
- (6) (arith) Parse and evaluate terms in a mini language (arithmetic/comparison/binding/branching).

The benchmarks were compiled with BER MetaOCaml N111 with flambda optimizations enabled and run on a single Intel i9-12900K core with 1GB memory running Debian Linux, using the Core_bench micro-benchmarking library [Hardin and James 2013].

Running time. Fig. 11 shows the throughput of the seven implementations using the benchmark grammars. Fig. 12 illustrates that all seven produce parsers with running time linear in input length.

As Fig. 11 shows, our experiments confirm the results reported by Krishnaswami and Yallop: the staged implementation of typed CFEs in asp generally outperforms ocamlyacc. The addition of lexer-parser fusion makes flap considerably faster than both asp and ocamlyacc, reaching around 1.4GB/s (a little over 2.3 cycles per byte) on the json benchmark. The throughput ratios of flap to asp $(\frac{286}{81} = 3.5 \times, \frac{104}{27} = 3.9 \times, \frac{213}{92} = 2.3 \times, \frac{1359}{169} = 8.0 \times, \frac{57}{29} = 2.0 \times)$ indicate the additional performance benefit provided by the combination of fusion and staging over staging alone. The throughput ratios of flap to the normalized but unfused implementation $(\frac{286}{48} = 6.0 \times, \frac{104}{14} = 7.4 \times, \frac{213}{125} = 1.7 \times, \frac{1359}{344} = 4.0 \times, \frac{57}{29} = 2.0 \times)$ show that the normalization step in flap is not sufficient to account for flap's superior performance: performing lexer-parser fusion after grammar normalization provides a substantial additional speedup.

Code size. A second important measure of usefulness for parsing: if parsing tools are to be usable in practice, it is essential that they do not generate unreasonably large code.

There are several reasons to be apprehensive about the size of code generated by flap. First, conversion to Greibach Normal Form is known to substantially increase grammar size; for example, in the procedure given by Blum and Koch [1999] the result of converting a grammar G has size $O(|G|^3)$. Second, fusion is inherently duplicative, repeatedly copying lexer rules into grammar productions. Finally, experience in the multi-stage programming community shows that it is easy to inadvertently generate large programs, since antiquotation makes it easy to duplicate terms.

	Input		Normalized		Fused	Output
Grammar	Lex rules	CFEs	NTs	Prods	Prods	Functions
pgn	13	95	38	53	91	203
ppm	6	10	5	6	16	55
sexp	4	11	3	6	9	11
csv	3	14	5	7	7	17
json	12	42	9	33	42	93
arith	14	143	28	55	83	209

Table 1.	Sizes of inputs,	intermediate	forms, and	generated	code

Compilation time
(ms)
212
3.60
0.331
0.499
28.5
460

Table 2. Compilation time (type-checking, normalization, fusion, code generation)

However, measurements largely dispel these concerns. Table 1 lists parser representation sizes at various stages in flap's pipeline. The leftmost columns show the size of the input parsers, measured as the number of lexer rules (both **Return** and **Skip**) and the number of CFE nodes, as described in Fig. 3a. The central columns show the number of nonterminals and productions after conversion to DGNF using the procedure in §3; they show that normalization for typed CFEs does not produce the drastic increases in size that occur in the more general conversion to GNF. The next column to the right shows the grammar size after fusion (§4). Fusion does not alter the number of nonterminals, but can add productions; for example, the **Skip** rules in the sexp lexer add additional productions to each nonterminal. Finally, the rightmost column shows the number of function bindings in the code generated by flap. Comparing this generated function count with the number of CFEs in the input reveals an unalarming relationship: with one exception (ppm), their ratio barely exceeds 2.

Sharing. The entries for *pgn* and *arith* hint at opportunities for further improvement. In both cases, the number of CFEs in the grammar (95 and 143) is surprisingly high, since both languages are fairly simple. Inspecting the grammar implementations reveals the cause: in several places, the combinators that construct the grammar duplicate subexpressions. For example, here is the implementation of a Kleene plus operator used in *pgn*:

```
let oneormore e = (e >>> star e) ...
```

Normalization turns these two occurrences of e into multiple entries in the normalized form, and ultimately to multiple functions in the generated code.

The core problem is that the parser combinator interface (§2.1) provides no way to express sharing of subgrammars. Since duplication of this sort is common, it is likely that extending flap with facilities to express and maintain sharing could substantially reduce generated code size.

Compilation time. A final measure of practicality is the time taken to perform the fusion transformation. Slow compilation times can have a significant effect on usability; as Nielsen [1993] notes, software that takes more than ten seconds to respond can cause a user to lose focus.

Table 2 shows the compilation time for the benchmark grammars. For each, the total time taken to type-check and normalize the grammar, fuse the grammar and lexer and generate code is below half a second. Measurements indicate that the compilation time of the OCaml code generated by flap is also fairly low, at approximately 20ms/function, and linear in the size of the generated code.

7 RELATED WORK

Deterministic Greibach Normal Form. There are several longstanding results related to deterministic variants of Greibach Normal Form. For example, Geller et al. [1976] show that every strict deterministic language can be given a strict deterministic grammar in Greibach Normal Form, and Nijholt [1979] gives a translation into Greibach Normal Form that preserves strict deterministicness. The distinctive contributions of this paper are the new normal form that is well suited to fusion,

and the compositional normalization procedure from typed context-free expressions, allowing deterministic GNF to be used in the implementation of parser combinators.

Combining lexers and parsers. The work most closely related to ours, by Casinghino and Roux [2020] investigates the application of traditional stream fusion techniques to parser combinators in the ParTS system. We have included their two published benchmarks in the evaluation of §6 and found that, as they report, when the flambda compiler optimizations are applied to their code, its performance is similar to the results achieved by Krishnaswami and Yallop [2019]. A major difference between their work and ours is that they approach fusion as a traditional optimization problem, in which transformations are applied to code that satisfies certain heuristics, and are not applied in more complex cases. In contrast, we treat fusion as a sequence of total transformations guaranteed to convert every parser into a form with good performance. More concretely, in Fig. 11, flap achieves two and ten times the throughputs of ParTS on the sexp and json benchmarks.

Another line of work, on *Scannerless GLR parsing* [Economopoulos et al. 2009; van den Brand et al. 2002], also aims to eliminate the boundary between lexers and parsers, but in the interface (not just in the implementation, as in flap). The principal aim is a principled way to handle lexical ambiguity. Scannerless parsing carries considerable cost, often running orders of magnitude slower than flap according to the figures given by Economopoulos et al. [2009].

Similarly, ANTLR 4 [Parr et al. 2014] supports scannerless parsing based on a top-down algorithm, ALL(*), that performs grammar analysis dynamically, during parsing. Like Scannerless GLR, it has superlinear (here $O(n^4)$) complexity in theory, but often enjoys linear performance in practice.

The *packrat* algorithm [Ford 2002] also supports a form of scannerless parsing; in contrast to Scannerless GLR and ALL(*), it is restricted to deterministic grammars. Packrat parsers are structured like backtracking recursive-descent parsers, but use lazy evaluation to construct and memoize intermediate results during parsing, reducing needless recomputation and guaranteeing linear time complexity. However, packrat has some sigificant performance limitations. Since it retains all intermediate structures, it uses space linear in the input size; further, its reported throughput (around 25 kb/second) is orders of magnitude slower than flap.

Unlike scannerless systems, flap does not provide a more powerful parsing interface to eliminate the need for a separate lexer. In flap parsers are defined using a traditional parser combinator interface and lexers are defined separately: it is only in the code generated by flap, not in the interface, that tokens are statically eliminated.

Context-aware scanning, introduced by Van Wyk and Schwerdfeger [2007] is another variant on the parser-lexer interface focused on disambiguation; it passes contextual information from parser to lexer about the set of valid tokens at a particular point, in a similar way to the lexer specialization in §2.7 of this paper. However, Van Wyk and Schwerdfeger's framework goes further, and allows the automatic selection of a lexer (not just a subset of lexing rules) based on parsing context.

Fusion. The notion of fusion, in the sense of merging computations to eliminate intermediate structures, has been applied in several domains, including query engines [Shaikhha et al. 2018], GPU kernels [Filipovic et al. 2015] and tree traversals [Sakka et al. 2019].

Perhaps the most widespread is stream fusion, which originated with Wadler's deforestation [Wadler 1990], and has been applied as both a traditional compiler optimization [Coutts et al. 2007] and a staged library [Kiselyov et al. 2017] with guarantees similar to flap's.

Parser optimization. Finally, in contrast to the constant-time speedups resulting from lexer-parser fusion, we note an intriguing piece of work by Klyuchnikov [2010] that applies two-level-supercompilation to parser optimization, leading to asymptotic improvements.

8 FUTURE WORK

There are a number of promising avenues for future work. First, extending flap's rather minimal lexer and parser interfaces to support common needs such as left-recursive grammars, lexers and parsers with multiple entry points, mechanisms for maintaining state during parsing, and more expressive lexer semantic action could make the library substantially more usable in practice.

Second, applying the fusion techniques to more powerful parsing algorithms (e.g. LR(1)) in a traditional parser generator could make lexer-parser fusion available to many more programmers.

Finally, it may be that fusion can be extended to longer pipelines than the lexer-parser interface that we investigate here. Might it be possible to fuse together (e.g.) decompression, unicode decoding, lexing and parsing into a single computation that does not materialize intermediate values?

ACKNOWLEDGMENTS

We thank Paul Gazzillo for shepherding the paper, the anonymous reviewers for their helpful comments, and members of IFIP WG 2.11 for feedback on a presentation of this work.

This work was supported in part by a European Research Council (ERC) Consolidator Grant for the project "TypeFoundry", funded under the European Union's Horizon 2020 Framework Programme (grant agreement no. 101002277), and in part by a grant from the Isaac Newton Trust (grant no. G101121).

ARTIFACT

We have made available an artifact and accompanying instructions that allow the interested reader to reproduce the claims in this paper [Yallop et al. 2023a].

REFERENCES

Alfred V Aho, Ravi Sethi, and Jeffrey D Ullman. 2007. Compilers: principles, techniques, and tools. Vol. 2. Addison-wesley Reading.

Norbert Blum and Robert Koch. 1999. Greibach Normal Form Transformation Revisited. *Information and Computation* 150, 1 (1999), 112–118. https://doi.org/10.1006/inco.1998.2772

Anne Brüggemann-Klein and Derick Wood. 1992. Deterministic regular languages. In STACS 92, Alain Finkel and Matthias Jantzen (Eds.). Springer Berlin Heidelberg, Berlin, Heidelberg, 173–184.

Janusz A. Brzozowski. 1964. Derivatives of Regular Expressions. J. ACM 11, 4 (Oct. 1964), 481–494. https://doi.org/10.1145/321239.321249

Chris Casinghino and Cody Roux. 2020. ParTS: Final Report. HR001120C0016 - Final Report.

Duncan Coutts, Roman Leshchinskiy, and Don Stewart. 2007. Stream fusion: from lists to streams to nothing at all. In *Proceedings of the 12th ACM SIGPLAN International Conference on Functional Programming, ICFP 2007, Freiburg, Germany, October 1-3, 2007*, Ralf Hinze and Norman Ramsey (Eds.). ACM, 315–326. https://doi.org/10.1145/1291151.1291199

Olivier Danvy, Karoline Malmkjær, and Jens Palsberg. 1996. Eta-Expansion Does The Trick. ACM Trans. Program. Lang. Syst. 18, 6 (1996), 730–751. https://doi.org/10.1145/236114.236119

Giorgios Economopoulos, Paul Klint, and Jurgen J. Vinju. 2009. Faster Scannerless GLR Parsing. In Compiler Construction, 18th International Conference, CC 2009, Held as Part of the Joint European Conferences on Theory and Practice of Software, ETAPS 2009, York, UK, March 22-29, 2009. Proceedings (Lecture Notes in Computer Science, Vol. 5501), Oege de Moor and Michael I. Schwartzbach (Eds.). Springer, 126–141. https://doi.org/10.1007/978-3-642-00722-4_10

Jiri Filipovic, Matus Madzin, Jan Fousek, and Ludek Matyska. 2015. Optimizing CUDA code by kernel fusion: application on BLAS. 7. Supercomput. 71, 10 (2015), 3934–3957. https://doi.org/10.1007/s11227-015-1483-z

Bryan Ford. 2002. Packrat parsing: : simple, powerful, lazy, linear time, functional pearl. In *Proceedings of the Seventh ACM SIGPLAN International Conference on Functional Programming (ICFP '02), Pittsburgh, Pennsylvania, USA, October 4-6, 2002,* Mitchell Wand and Simon L. Peyton Jones (Eds.). ACM, 36–47. https://doi.org/10.1145/581478.581483

Matthew M. Geller, Michael A. Harrison, and Ivan M. Havel. 1976. Normal forms of deterministic grammars. *Discret. Math.* 16, 4 (1976), 313–321. https://doi.org/10.1016/S0012-365X(76)80004-0

Sheila A. Greibach. 1965. A New Normal-Form Theorem for Context-Free Phrase Structure Grammars. J. ACM 12, 1 (Jan. 1965), 42–52. https://doi.org/10.1145/321250.321254

Christopher S. Hardin and Roshan P. James. 2013. Core_bench: Micro-Benchmarking for OCaml. OCaml Workshop.

- Manohar Jonnalagedda, Thierry Coppey, Sandro Stucki, Tiark Rompf, and Martin Odersky. 2014. Staged Parser Combinators for Efficient Data Processing. In *Proceedings of the 2014 ACM International Conference on Object Oriented Programming Systems Languages & Applications* (Portland, Oregon, USA) (OOPSLA '14). ACM, New York, NY, USA, 637–653. https://doi.org/10.1145/2660193.2660241
- Oleg Kiselyov, Aggelos Biboudis, Nick Palladinos, and Yannis Smaragdakis. 2017. Stream fusion, to completeness. In Proceedings of the 44th ACM SIGPLAN Symposium on Principles of Programming Languages, POPL 2017, Paris, France, January 18-20, 2017, Giuseppe Castagna and Andrew D. Gordon (Eds.). ACM, 285–299. https://doi.org/10.1145/3009837
- Ilya Klyuchnikov. 2010. Towards effective two-level supercompilation. Preprint 81. Keldysh Institute of Applied Mathematics, Moscow.
- Neelakantan R. Krishnaswami and Jeremy Yallop. 2019. A typed, algebraic approach to parsing, See [McKinley and Fisher 2019], 379–393. https://doi.org/10.1145/3314221.3314625
- Kathryn S. McKinley and Kathleen Fisher (Eds.). 2019. *Proceedings of the 40th ACM SIGPLAN Conference on Programming Language Design and Implementation*, PLDI 2019, Phoenix, AZ, USA, June 22-26, 2019. ACM. https://doi.org/10.1145/3314221 Jakob Nielsen. 1993. *Usability Engineering*. Morgan Kaufmann Publishers Inc., San Francisco, CA, USA.
- Anton Nijholt. 1979. Strict Deterministic Grammars and Greibach Normal Form. J. Inf. Process. Cybern. 15, 8/9 (1979), 395–401.
- Scott Owens, John H. Reppy, and Aaron Turon. 2009. Regular-expression derivatives re-examined. J. Funct. Program. 19, 2 (2009), 173–190. https://doi.org/10.1017/S0956796808007090
- Terence Parr, Sam Harwell, and Kathleen Fisher. 2014. Adaptive LL(*) parsing: the power of dynamic analysis. In *Proceedings* of the 2014 ACM International Conference on Object Oriented Programming Systems Languages & Applications, OOPSLA 2014, part of SPLASH 2014, Portland, OR, USA, October 20-24, 2014, Andrew P. Black and Todd D. Millstein (Eds.). ACM, 579–598. https://doi.org/10.1145/2660193.2660202
- François Pottier and Yann Régis-Gianas. [n. d.]. The Menhir parser generator. http://gallium.inria.fr/~fpottier/menhir/.
- Alban Reynaud, Gabriel Scherer, and Jeremy Yallop. 2021. A practical mode system for recursive definitions. *Proc. ACM Program. Lang.* 5, POPL (2021), 1–29. https://doi.org/10.1145/3434326
- Laith Sakka, Kirshanthan Sundararajah, Ryan R. Newton, and Milind Kulkarni. 2019. Sound, fine-grained traversal fusion for heterogeneous trees, See [McKinley and Fisher 2019], 830–844. https://doi.org/10.1145/3314221.3314626
- Yakov Shafranovich. 2005. Common Format and MIME Type for Comma-Separated Values (CSV) Files. RFC 4180. https://doi.org/10.17487/RFC4180
- Amir Shaikhha, Mohammad Dashti, and Christoph Koch. 2018. Push versus pull-based loop fusion in query engines. J. Funct. Program. 28 (2018), e10. https://doi.org/10.1017/S0956796818000102
- Walid Taha. 1999. Multi-Stage Programming: Its Theory and Applications. Technical Report.
- Mark van den Brand, Jeroen Scheerder, Jurgen J. Vinju, and Eelco Visser. 2002. Disambiguation Filters for Scannerless Generalized LR Parsers. In Compiler Construction, 11th International Conference, CC 2002, Held as Part of the Joint European Conferences on Theory and Practice of Software, ETAPS 2002, Grenoble, France, April 8-12, 2002, Proceedings (Lecture Notes in Computer Science, Vol. 2304), R. Nigel Horspool (Ed.). Springer, 143–158. https://doi.org/10.1007/3-540-45937-5 12
- Eric R. Van Wyk and August C. Schwerdfeger. 2007. Context-aware Scanning for Parsing Extensible Languages. In *Proceedings* of the 6th International Conference on Generative Programming and Component Engineering (Salzburg, Austria) (GPCE '07). ACM, New York, NY, USA, 63–72. https://doi.org/10.1145/1289971.1289983
- Philip Wadler. 1985. How to Replace Failure by a List of Successes. In *Proc. of a Conference on Functional Programming Languages and Computer Architecture* (Nancy, France). Springer-Verlag, Berlin, Heidelberg, 113–128.
- Philip Wadler. 1990. Deforestation: transforming programs to eliminate trees. *Theoretical Computer Science* 73, 2 (1990), 231–248. https://doi.org/10.1016/0304-3975(90)90147-A
- Jeremy Yallop and Oleg Kiselyov. 2019. Generating Mutually Recursive Definitions. In *Proceedings of the 2019 ACM SIGPLAN Workshop on Partial Evaluation and Program Manipulation* (Cascais, Portugal) (*PEPM 2019*). ACM, New York, NY, USA, 75–81. https://doi.org/10.1145/3294032.3294078
- Jeremy Yallop, Neel Krishnaswami, and Ningning Xie. 2023a. flap: A Deterministic Parser with Fused Lexing (artifact). (April 2023). https://doi.org/10.5281/zenodo.7712770
- Jeremy Yallop, Ningning Xie, and Neel Krishnaswami. 2023b. flap: A Deterministic Parser with Fused Lexing. arXiv:2304.05276 [cs.PL]

A COMPLETE DERIVATION

This section presents the complete derivation for normalizing

$$g = \mu \operatorname{sexp} \cdot (\operatorname{LPAR} \cdot (\mu \operatorname{sexps} \cdot \epsilon \vee \operatorname{sexp} \cdot \operatorname{sexps}) \vee \operatorname{RPAR}) \vee \operatorname{ATOM}$$

We automatically remove unreachable productions in the result

$$\frac{N[\![\![\![} \sec y]\!]\!] = n_2 \to \{n_2 \to \exp\} \} \qquad N[\![\![\![\![\![\!]\!]\!]\!] + n_3 \to \{n_3 \to \exp s\} \}]}{N[\![\![\![\!]\!]\!]\!] + n_1 \to \{n_1 \to \exp s + n_2 \to \exp s\} \}}$$

$$\frac{N[\![\![\![\![\!]\!]\!]\!] + n_2 \to \{n_1 \to \exp s + n_2 \to \exp s + n_3 \to \exp s + n_3 \to \exp s \} \}}{N[\![\![\!]\!]\!] + n_2 \to \exp s + n_3 \to$$

 $\mathcal{N}[Atom] = n_9 \Rightarrow \{n_9 \to Atom\}$ $\sqrt{\|(\text{Lpar}\cdot(\mu\text{ sexps}\cdot\epsilon\vee\text{ sexp})\cdot\text{repar}) \vee \text{Atom}\|} = n_{10} \Rightarrow \{n_{10} \to \text{Lpar} \text{ sexps} \to \text{atom}, \text{ sexps} \to \epsilon, \text{ sexps} \to \text{sexp} n_3, n_3 \to \epsilon, n_3 \to \text{ sexp} n_3, \text{ tpan} \to \text{Rpar} \}$ $\sqrt{[\text{LPAR} \cdot (\mu \text{ sexps} \cdot \epsilon \vee \text{ sexp }) \cdot \text{repar}]} = n_8 \Rightarrow \{n_8 \to \text{LPAR sexps rpar}, \text{sexps} \to \epsilon, \text{sexps} \to \text{sexp } n_3, n_3 \to \epsilon, n_3 \to \text{sexp } n_3, n_3 \to \epsilon, n_3 \to \text{sexp } n_3, n_3 \to \epsilon, n_$ $\mathcal{N}[\text{RPAR}] = \text{rpar} \Rightarrow \{ \text{ rpar} \rightarrow \text{RPAR} \}$

 $\mathcal{N}[[g]] = \operatorname{sexp} \Rightarrow \{\operatorname{sexp} \Rightarrow \operatorname{LPAR} \operatorname{sexps} \rightarrow \operatorname{LPAR} \operatorname{sexps} \rightarrow \operatorname{ATOM}, \operatorname{sexps} \rightarrow \operatorname{LPAR} \operatorname{sexps} \operatorname{rpar} n_3, \operatorname{sexps} \rightarrow \operatorname{ATOM} n_3, n_3 \rightarrow \operatorname{C} n_3 \rightarrow \operatorname{LPAR} \operatorname{sexps} \operatorname{rpar} n_3, n_3 \rightarrow \operatorname{ATOM} n_3, \operatorname{rpar} \rightarrow \operatorname{ATOM$

of tokens; second, when normalizing sexps we produce a nonterminal n_3 with a production $n_3 \rightarrow \text{sexps}$. That means n_3 is equivalent to sexps. Comparing the simplified derivation in §3.1 with the complete derivation, we note the following simplification: first, we omit the derivation However, this n_3 is retained in the final result, making the final grammar a big larger. It's easy to check that the grammar is equivalent to the one given in the paper.

It is easy to consider an optimization process that gets rid of n_3 in the middle of the derivation. For example, for the result for n_5 , instead of

$$n_5 \Rightarrow n_5 \rightarrow \epsilon, n_5 \rightarrow \operatorname{sexp} n_3, n_3 \rightarrow \operatorname{sexps}$$

We can have

$$n_5 \Rightarrow n_5 \rightarrow \epsilon, n_5 \rightarrow \text{sexp sexps}$$

Then the normalization result would be exactly the same as the one in the paper.

B DETERMINISTIC PARSING

THEOREM 3.1 (DETERMINISTIC PARSING). If G is a DGNF grammar, then for any expansion $G \vdash n \rightsquigarrow w$, there is a unique derivation for this expansion.

PROOF. By straightforward induction on $G \vdash n \rightsquigarrow w$.

C WELL-TYPED NORMALIZATION

This section presents well-typed normalization, which shows how normalization captures the type information, and then proves its properties that are important for later proofs.

First, we note that during normalization (Fig. 4), we create one fresh nonterminal exactly for one context-free expression. Therefore, we can attach to each nonterminal its type information. That is, instead of n, we have n_{τ} , where τ indicates the type of n. We also write α_{τ} where τ is the type of α as in $\mu\alpha$: τ . q.

Refining the normalization, we have:

 $\mathcal{N}[\![g]\!]$ returns $n_{\tau} \Rightarrow G$, with a grammar G and the start nonterminal n of type τ (with n fresh)

(seq)
$$\mathcal{N}[\![g_1 \cdot g_2]\!] = n_{\tau_1 \cdot \tau_2} \Rightarrow \{n_{\tau_1 \cdot \tau_2} \to N_1 \ n_{2\tau_2} \mid n_{1\tau_1} \to N_1 \in G_1\} \cup G_1 \cup G_2$$

where $\mathcal{N}[\![g_1]\!] = n_{1\tau_1} \Rightarrow G_1 \land \mathcal{N}[\![g_2]\!] = n_{2\tau_2} \Rightarrow G_2$

(alt)
$$\mathcal{N}[\![g_1 \lor g_2]\!] = n_{\tau_1 \lor \tau_2} \Rightarrow \{n_{\tau_1 \lor \tau_2} \to N_1 \mid n_{1\tau_1} \to N_1 \in G_1\} \cup \{n_{\tau_1 \lor \tau_2} \to N_2 \mid n_{2\tau_2} \to N_2 \in G_2\} \cup G_1 \cup G_2$$
 where $\mathcal{N}[\![g_1]\!] = n_{1\tau_1} \Rightarrow G_1 \land \mathcal{N}[\![g_2]\!] = n_{2\tau_2} \Rightarrow G_2$

$$(fix) \qquad \mathcal{N}[\![\mu\alpha:\tau.g]\!] = \alpha_{\tau} \Rightarrow \{\alpha_{\tau} \to N \mid n_{\tau} \to N \in G\} \cup \{n'_{\tau'} \to N \ \overline{n}' \mid n'_{\tau'} \to \alpha_{\tau} \ \overline{n}' \in G \land n_{\tau} \to N \in G\} \\ \cup G \setminus_{n'_{\tau'} \to \alpha_{\tau} \ \overline{n}'} \text{ where } \mathcal{N}[\![g]\!] = n_{\tau} \Rightarrow G \\ G \setminus_{n'_{\tau'} \to \alpha_{\tau} \ \overline{n}'} \text{ is } G \text{ with all } n'_{\tau'} \to \alpha_{\tau} \ \overline{n}' \text{ removed for any } n', \tau' \text{ and } \overline{n}'$$

$$(var) \qquad \mathcal{N}[\![\alpha_{\tau}]\!] \qquad = n_{\tau} \Rightarrow \{n_{\tau} \rightarrow \alpha_{\tau}\}$$

We also add to typing that

$$\Gamma; \Delta \vdash n_{\tau} : \tau$$

With that, we can type-check any N according to the typing rules, by treating t as constants, n_{τ} as nonterminal of type τ , and lists as sequences (e.g. $n_{1\tau_1}$ $n_{2\tau_2}$ as $n_{1\tau_1} \cdot n_{2\tau_2}$).

Now we can prove properties about the well-typed normalization. While those lemmas are proved in the typed normalization, they naturally hold for the untyped normalization as the two are the same process.

LEMMA C.1. Given Γ ; $\Delta \vdash g : \tau$, and $\mathcal{N}[\![g]\!]$ returns $n_{\tau'} \Rightarrow G$, then $\tau = \tau'$.

PROOF. By a straightforward induction on Γ ; $\Delta \vdash g : \tau$.

LEMMA C.2. Given Γ ; $\Delta \vdash g : \tau'$, and N[g] returns $\longrightarrow G$, then for any $n_{\tau} \in G$, if $N_1, ..., N_i$ are all productions of n. we have

- $\tau = \tau_1 \vee \tau_2 \vee \cdots \vee \tau_i$, where
- $(n_{\tau} \to N_1 \in G \land \Gamma; \Delta \vdash N_1 : \tau_1)$ and $(n_{\tau} \to N_2 \in G \land \Gamma; \Delta \vdash N_2 : \tau_2)$ and \cdots and $(n_{\tau} \to N_i \in G \land \Gamma; \Delta \vdash N_i : \tau_i)$; and

• $\tau_1 \# \tau_2 \cdots \# \tau_i$, i.e. all $\tau_1, \tau_2, \cdots, \tau_i$ are apart from each other.

PROOF. By induction on Γ ; $\Delta \vdash q : \tau$.

- The cases for ϵ , t, \perp and α follow trivially.
- The case for $q_1 \cdot q_2$.

$$\mathcal{N}[\![g_1 \cdot g_2]\!] = n_{\tau_1 \cdot \tau_2} \Rightarrow \{n_{\tau_1 \cdot \tau_2} \to N_1 \ n_{2\tau_2} \mid n_{1\tau_1} \to N_1 \in G_1\} \cup G_1 \cup G_2
\mathcal{N}[\![g_1]\!] = n_{1\tau_1} \Rightarrow G_1 \land \mathcal{N}[\![g_2]\!] = n_{2\tau_2} \Rightarrow G_2$$

By I.H., we know that for each N_1 , we have Γ ; $\Delta \vdash N_1 : \tau_1'$ for some τ_1' , and τ_1 is the \vee of all τ_1' , and all τ_1' is apart (#) from each other.

According to well-typedness, we know that $\tau_1 \otimes \tau_2$, which says that τ_1 .FLAST $\cap \tau_2$.FIRST $= \emptyset$, and $\neg \tau_1$.NULL.

Since τ_1 is the \vee of all τ_1' , we know τ_1' . Null = false, and τ_1' . FLAST $\cap \tau_2$. FIRST = \emptyset , and thus $\tau_1' \circledast \tau_2$.

So
$$\Gamma$$
; $\Delta \vdash N_1 \; n_{2\tau_2} : \tau'_1 \cdot \tau_2$

Moreover, since τ_1' . Null = false, we have $\tau_1' \cdot \tau_2$. First = τ_1' . First and $\tau_1' \cdot \tau_2$. Null = false. Given that all τ_1' apart from each other, we can derive that all $\tau_1' \cdot \tau_2$ apart from each other.

• The case for

$$\mathcal{N}[\![g_1 \vee g_2]\!] = n_{\tau_1 \vee \tau_2} \Rightarrow \{n_{\tau_1 \vee \tau_2} \rightarrow N_1 \mid n_{1\tau_1} \rightarrow N_1 \in G_1\} \cup \{n_{\tau_1 \vee \tau_2} \rightarrow N_2 \mid n_{2\tau_2} \rightarrow N_2 \in G_2\} \\
\cup G_1 \cup G_2$$

$$\mathcal{N}[\![g_1]\!] = n_{1\tau_1} \Rightarrow G_1 \wedge \mathcal{N}[\![g_2]\!] = n_{2\tau_2} \Rightarrow G_2$$

By I.H., we know that for each N_1 , we have Γ ; $\Delta \vdash N_1 : \tau_1'$ for some τ_1' , and τ_1 is the \vee of all τ_1' , and all τ_1' is apart (#) from each other. Moreover, for each N_2 , we have Γ ; $\Delta \vdash N_2 : \tau_2'$ for some τ_2' , and τ_2 is the \vee of all τ_2' , and all τ_2' is apart (#) from each other.

It's easy to see that $\tau_1 \vee \tau_2$ is the \vee of all τ'_1 and τ'_2 .

According to well-typedness, we know that $\tau_1 \# \tau_2$. That is τ_1 .First $\cap \tau_2$.First $= \emptyset$, and $\neg(\tau_1.\text{Null} \land \tau_2.\text{Null})$. From the former, we can derive that τ_1' .First $\cap \tau_2'$.First $= \emptyset$. From the latter, we know that at least one of τ_1 and τ_2 has Null = false, so at least one of τ_1' and τ_2' has Null = false. With that, we have $\tau_1' \# \tau_2'$. Thus, all τ_1' and τ_2' apart from each other.

• The case for $\mu\alpha : \tau$. *q*

$$\mathcal{N}[\![\mu\alpha:\tau.g]\!] = \alpha_{\tau} \Longrightarrow \{\alpha_{\tau} \to N \mid n_{\tau} \to N \in G\} \cup \{n'_{\tau'} \to N \overline{n'} \mid n'_{\tau'} \to \alpha_{\tau} \overline{n'} \in G \land n_{\tau} \to N \in G\}$$

$$\cup G \setminus_{n'_{\tau'} \to \alpha_{\tau} \overline{n'}}$$

$$\mathcal{N}[\![g]\!] = n_\tau \Rightarrow G$$

$$G\setminus_{n'_{\tau'}\to\alpha_{\tau}} \overline{n'}$$
 is G with all $n'_{\tau'}\to\alpha_{\tau} \overline{n'}$ removed for any n' , τ' and $\overline{n'}$

By I.H., we know that for each N, we have Γ ; $\Delta \vdash N : \tau''$ for some τ'' , and τ is the \vee of all τ'' , and all τ'' is apart (#) from each other.

The goal for α_{τ} follows from n_{τ} . The remaining is to show that the goal holds for each $n'_{\tau'}$ that has a production that starts with α_{τ} . Essentially what happens is that one production $n'_{\tau'} \to \alpha_{\tau} \, \overline{n}'$ is replaced by multiple productions $n'_{\tau'} \to N \, \overline{n}'$ for each $n_{\tau} \to N \in G$ where $\Gamma; \Delta \vdash N : \tau''$.

First, we need to show that N \overline{n}' is well-typed. We already know each individual terminal or nonterminal in N \overline{n}' is well-typed, so the only requirement is the \circledast condition during type-checking. Given that α_{τ} \overline{n}' is well-typed, we know that τ .Null = false, so τ'' .Null = false. Moreover, τ'' .FLast $\subseteq \tau$.FLast. With that, and the fact that α_{τ} \overline{n}' is well-typed, we can derive that the \circledast condition is always satisfied when type-checking N \overline{n}' . Therefore, N \overline{n}' is well-typed. Because τ is the \vee of all τ'' , it's easy to show that the type of α_{τ} \overline{n}' is the \vee of the types of all N \overline{n}' . Therefore, the type of n' is the same as before. Also, all types of the productions of n' are still apart with each other.

D NORMALIZATION IS WELL-DEFINED (PROOF)

LEMMA 3.2 (PRODUCTIONS OF NULL). Given Γ ; $\Delta \vdash g : \tau$ and $N \llbracket g \rrbracket$ returns $n \Rightarrow G$, we have $\tau.Null = \text{true}$ if and only if (1) $n \to \epsilon \in G$; or (2) $n \to \alpha \in G$ where $(\alpha : \tau') \in \Gamma$ and $\tau'.Null = \text{true}$. In other words, if $\tau.Null = \text{false}$, then $n \to \epsilon \notin G$.

PROOF. **Left to right** According to Lemma C.2, we must have one $n_{\tau} \to N \in G$, where Γ ; $\Delta \vdash N : \tau$, and τ . Null = true. We case analyze the shape of N:

- If $N = \epsilon$, then we have proved (1).
- If $N = t \overline{n}$, then it's impossible that τ . NULL = true.
- If $N = \alpha \overline{n}$. Since $\alpha \overline{n}$ is well-typed, if \overline{n} is not empty, then the type must have Null = false. Therefore \overline{n} must be empty, and α has its type Null = true. So we have proved (2).

Right to left Following Lemma C.2, the type τ is the \vee of all types. If either $n \to \epsilon$ of α has type Null = true, we know that τ .Null = true.

Theorem 3.3 (Well-definedness). If Γ ; $\Delta \vdash g : \tau$, then $\mathcal{N}[\![g]\!]$ returns $n \Rightarrow G$ for some G and n.

П

PROOF. By induction on g. Most cases are straightforward. The only interesting cases are when $q = q_1 \cdot q_2$ or $q = \mu \alpha$. q'.

• $g = g_1 \cdot g_2$. We have:

$$\mathcal{N}[\![g_1 \cdot g_2]\!] = n \Rightarrow \{n \rightarrow N_1 \ n_2 \mid n_1 \rightarrow N_1 \in G_1\} \cup G_1 \cup G_2$$

$$\mathcal{N}[\![g_1]\!] = n_1 \Rightarrow G_1 \land \mathcal{N}[\![g_2]\!] = n_2 \Rightarrow G_2$$

As $g_1 \cdot g_2$ is well-typed, we know that the type of g_1 has NULL = false. By Lemma 3.2, N_1 is not ϵ , ensuring that N_1 n_2 is a valid form.

• $g = \mu \alpha$. g'. We have:

```
\Gamma; \Delta, \alpha : \tau \vdash g : \tau
```

$$\mathcal{N}[\![\mu\alpha.\ g]\!] = \alpha \Rightarrow \{\alpha \to N \mid n \to N \in G\} \cup \{n' \to N\ \overline{n'} \mid n' \to \alpha\ \overline{n'} \in G \land n \to N \in G\} \cup G \setminus_{n' \to \alpha\ \overline{n'}} \mathcal{N}[\![g]\!] = n \Rightarrow G$$

 $G\setminus_{n'\to\alpha}\overline{n'}$ is G with all $n'\to\alpha\overline{n'}$ removed for any n' and $\overline{n'}$

We need to show that $N \ \overline{n}'$ is valid, requiring either N to not be ϵ , or \overline{n}' to be empty. Since $\alpha \ \overline{n}'$ is well-typed (Lemma C.2), we know that either \overline{n}' is empty, or α must have Null = false. In the first case we are done. In the second case, following Lemma 3.2, we know N cannot be ϵ .

E NORMALIZATION RETURNS DGNF GRAMMARS (PROOF)

E.1 Normalizing closed expressions produces no $\alpha \overline{n}$ form

LEMMA 3.4 (INTERNAL NORMAL FORM). Given Γ ; $\Delta \vdash q : \tau$ and $\mathcal{N}[\![q]\!]$ returns $n \Rightarrow G$,

- $if(n \to \alpha \overline{n}) \in G$, then $\alpha \in dom(\Gamma)$;
- if $(n' \to \alpha \overline{n}) \in G$ for any n', then $\alpha \in \text{fv}(q)$, and thus $\alpha \in \text{dom}(\Gamma, \Delta)$.

PROOF. Part 1 By induction on Γ ; $\Delta \vdash g : \tau$, most cases are straightforward. We discuss the following three cases:

- $g = \alpha$. As g is well-typed, it must be $\alpha \in \text{dom}(\Gamma)$. The goal follows directly.
- $g = g_1 \cdot g_2$. The goal follows by the I.H. on g_1 .
- $g = \mu \alpha$. g'. As the well-typedness of g' adds α to Δ , the goal follows directly by the I.H. on g'.

Part 2 By induction on Γ ; $\Delta \vdash q : \tau$. The only interesting case is when $q = \mu \alpha$. We have

28

```
\Gamma; \Delta, \alpha : \tau \vdash g : \tau
\mathcal{N}[\![\mu\alpha.\ g\,]\!] = \alpha \Rightarrow \{\alpha \to N \mid n \to N \in G\} \cup \{n' \to N\ \overline{n}' \mid n' \to \alpha\ \overline{n}' \in G \land n \to N \in G\} \cup G \backslash_{n' \to \alpha\ \overline{n}'} = 0
\mathcal{N}[\![q]\!] = n \Rightarrow G
G\setminus_{n'\to\alpha}\overline{n'} is G with all n'\to\alpha\overline{n'} removed for any n' and \overline{n'}
```

By I.H., we know that for all $(n'' \to \beta \overline{n}) \in G \setminus_{n' \to \alpha \overline{n'}}, \beta \in fv(g)$.

For N, if it is $\beta \overline{n}$, then either $\beta \in \text{fv}(\mu \alpha, q)$, or $\beta = \alpha$. By Part 1, we know that $\beta \in \text{dom}(\Gamma)$, so $\beta \neq \alpha$. So it can only be $\beta \in \text{fv}(\mu\alpha, q)$. And the goal follows.

Corollary 3.5 (Normalizing without internal normal form). Given \bullet ; $\bullet \vdash q : \tau$, if $N \llbracket q \rrbracket$ returns $n' \Rightarrow G$, then any production in G is either $n \to \epsilon$ or $n \to t \overline{n}$ for some n, t and \overline{n} .

Proof. Follows directly from Lemma 3.4.

A nonterminal's non- ϵ productions start with distinct terminals.

Lemma 3.6 (Terminals in First). Given Γ ; $\Delta \vdash g : \tau$ and $N \llbracket g \rrbracket$ returns $n \Rightarrow G$, we have $t \in \tau$. First if and only if (1) $(n \to t \ \overline{n}) \in G$; or (2) $(n \to \alpha \ \overline{n}) \in G$ where $(\alpha : \tau') \in \Gamma$ and $t \in \tau'$. First.

PROOF. Left to right According to Lemma C.2, we must have one $n_{\tau} \to N \in G$, where $\Gamma; \Delta \vdash$ $N: \tau$, and $t \in \tau$. First. We case analyze the shape of N:

- If $N = \epsilon$, then it's impossible.
- If $N = t \overline{n}$, then we have proved (1).
- If $N = \alpha \overline{n}$. Since $\alpha \overline{n}$ is well-typed, the First of the type of $\alpha \overline{n}$ is equivalent to the First of the type of α . So we have proved (2).

Right to left Following Lemma C.2, the type τ is the \vee of all types. If either $n \to t \overline{n}$ of α has type $t \in First$, we know that $t \in \tau$.First.

Lemma E.1 (Productions with distinct terminals). If Γ ; $\Delta \vdash q : \tau$, and $\mathcal{N}[\![q]\!]$ returns $_ \Rightarrow G$, then for any two productions $(n \to t_1 \overline{n}_1) \in G$ and $(n \to t_2 \overline{n}_2) \in G$, we have $t_1 \neq t_2$.

PROOF. Suppose there are $n \to t \overline{n}_1$ and $n \to t \overline{n}_2$.

By Lemma C.2, we know that the types of $t \overline{n}_1$ and $t \overline{n}_2$ must be apart. Therefore they have disjoint First.

By Lemma 3.6, we know that both $t \overline{n}_1$ and $t \overline{n}_2$ have $t \in First$. However, since their types have disjoint First, this is impossible. So contradiction.

The ϵ -production may only be used when other productions do not apply.

We defined the notion of containment of types as follows. The key of the definition is rule ST-BASE, which says that a grammar g_1 is a subtype grammar of g_2 , if g_1 is of type τ_1 , g_2 is of type τ_2 , and $\tau_1 = \tau_2 \vee \tau$ for some τ . Notably, we have $\Gamma; \Delta \vdash g \lesssim g$ for any well-typed grammar $\Gamma; \Delta \vdash g : \tau$, as we have $\tau = \tau \vee \{\text{Null} = \text{false}; \text{ First} = \emptyset; \text{ FLast} = \emptyset\}.$

$$\Gamma; \Delta \vdash g_1 \lesssim g_2$$

(containment of types)

$$\frac{\Gamma; \Delta \vdash g_1 : \tau_1 \qquad \Gamma; \Delta \vdash g_2 : \tau_2 \qquad \tau_1 = \tau_2 \lor \tau}{\Gamma; \Delta \vdash g_1 \lesssim g_2} \qquad \frac{\Gamma; \Delta \vdash g_1 \lesssim g_2 \qquad \Gamma; \Delta \vdash g_2 \lesssim g_3}{\Gamma; \Delta \vdash g_1 \lesssim g_2} \qquad \frac{\Gamma; \Delta \vdash g_1 \lesssim g_2 \qquad \Gamma; \Delta \vdash g_2 \lesssim g_3}{\Gamma; \Delta \vdash g_1 \lesssim g_3} \\ \frac{\Gamma; \Delta \vdash g_1 \lesssim g_1' \qquad \Gamma; \Delta \vdash g_2 \lesssim g_2'}{\Gamma; \Delta \vdash g_1 \lor g_2 \lesssim g_1' \lor g_2'} \qquad \frac{\Gamma; \Delta \vdash g_1 \lesssim g_1' \qquad \Gamma; \Delta \vdash g_2 \lesssim g_2'}{\Gamma; \Delta \vdash g_1 \lor g_2 \lesssim g_1' \lor g_2'}$$

ST-TRANS
$$\frac{\Gamma; \Delta \vdash g_1 \lesssim g_2}{\Gamma; \Delta \vdash g_1 \lesssim g_3}$$

$$\frac{\Gamma; \Delta \vdash g_1 \lesssim g_3}{\Gamma; \Delta \vdash g_1 \lesssim g_3}$$
HON

$$\frac{\Gamma; \Delta \vdash g_1 \lesssim g_1' \qquad \Gamma; \Delta \vdash g_2 \lesssim g_2'}{\Gamma; \Delta \vdash g_1 \lor g_2 \lesssim g_1' \lor g_2'}$$

LEMMA E.2. If Γ ; $\Delta \vdash q_1 : \tau_1$, and Γ ; $\Delta \vdash q_1 \lesssim q_2$, then Γ ; $\Delta \vdash q_2 : \tau_2$, and $\tau_1 = \tau_2 \lor \tau$ for some τ .

PROOF. By induction on Γ ; $\Delta \vdash q_1 \leq q_2$.

- rule st-base follows trivially.
- Case ST-TRANS

$$\frac{\Gamma; \Delta \vdash g_1 \lesssim g_2 \qquad \Gamma; \Delta \vdash g_2 \lesssim g_3}{\Gamma; \Delta \vdash g_1 \lesssim g_3}$$

We have q_1 of type τ_1 .

By I.H., g_2 of type τ_2 , and $\tau_1 = \tau_2 \vee \tau$.

By the second I.H., g_3 of type τ_3 , and $\tau_2 = \tau_3 \vee \tau'$.

Therefore, $\tau_1 = \tau_3 \vee (\tau \vee \tau')$.

Case

$$\frac{\Gamma; \Delta \vdash g_1 \lesssim g_1' \qquad \Gamma; \Delta \vdash g_2 \lesssim g_2'}{\Gamma; \Delta \vdash g_1 \cdot g_2 \lesssim g_1' \cdot g_2'}$$

We have $g_1 \cdot g_2$ of type $\tau_1 \cdot \tau_2$ with g_1 of type τ_1 and g_2 of type τ_2 and $\tau_1 \otimes \tau_2$.

By I.H., g'_1 of type τ'_1 , and $\tau_1 = \tau'_1 \vee \tau$.

By the second I.H., g_2' of type τ_2' , and $\tau_2 = \tau_2' \vee \tau'$.

Now we want to show $g_1' \cdot g_2'$ is of type $\tau_1' \cdot \tau_2'$. For that, we need to prove $\tau_1' \otimes \tau_2'$.

That means we need to prove τ'_1 .FLAST $\cap \tau'_2$.FIRST = $\emptyset \land \neg \tau'_1$.NULL

We already know $\tau_1 \otimes \tau_2$, which means τ_1 .FLAST $\cap \tau_2$.FIRST $= \emptyset \land \neg \tau_1$.NULL

Since $\tau_1 = \tau_1' \vee \tau$ and $\tau_2 = \tau_2' \vee \tau'$, we can derive τ_1' .FLAST $\cap \tau_2'$.FIRST $= \emptyset \land \neg \tau_1'$.NULL Therefore, $\tau_1' \circledast \tau_2'$, and $g_1' \cdot g_2'$ is of type $\tau_1' \cdot \tau_2'$.

Now the goal is to relate $\tau_1 \cdot \tau_2$ with $\tau'_1 \cdot \tau'_2$.

$$\tau_{1} \cdot \tau_{2} = \begin{cases} \text{Null} &= \tau_{1}.\text{Null} \wedge \tau_{2}.\text{Null} \\ \text{First} &= \tau_{1}.\text{First} \cup \tau_{1}.\text{Null} ? \tau_{2}.\text{First} \\ \text{FLast} &= \tau_{2}.\text{FLast} \cup \tau_{2}.\text{Null} ? (\tau_{2}.\text{First} \cup \tau_{1}.\text{FLast}) \end{cases}$$

$$\tau_1 \cdot \tau_2 = \begin{cases} \text{Null} &= \text{ false} \\ \text{First} &= \tau_1.\text{First} \\ \text{FLast} &= \tau_2.\text{FLast} \cup \tau_2.\text{Null}? (\tau_2.\text{First} \cup \tau_1.\text{FLast}) \end{cases}$$

$$\tau_1' \cdot \tau_2' = \begin{cases} \text{Null} &= \text{ false} \\ \text{First} &= \tau_1'.\text{First} \\ \text{FLast} &= \tau_2'.\text{FLast} \cup \tau_2'.\text{Null} ? (\tau_2'.\text{First} \cup \tau_1'.\text{FLast}) \end{cases}$$

Now the goal is to relate
$$\tau_1 \cdot \tau_2$$
 with $\tau_1' \cdot \tau_2'$.

$$\tau_1 \cdot \tau_2 = \begin{cases}
\text{Null} &= \tau_1.\text{Null} \land \tau_2.\text{Null} \\
\text{First} &= \tau_1.\text{First} \cup \tau_1.\text{Null}? \tau_2.\text{First} \\
\text{FLast} &= \tau_2.\text{FLast} \cup \tau_2.\text{Null}? (\tau_2.\text{First} \cup \tau_1.\text{FLast})
\end{cases}$$
given $\neg \tau_1.\text{Null}$

$$\begin{cases}
\text{Null} &= \text{false} \\
\tau_1 \cdot \tau_2 = \begin{cases}
\text{First} &= \tau_1.\text{First} \\
\text{FLast} &= \tau_2.\text{FLast} \cup \tau_2.\text{Null}? (\tau_2.\text{First} \cup \tau_1.\text{FLast})
\end{cases}$$
Similarly,
$$\begin{cases}
\text{Null} &= \text{false} \\
\text{First} &= \tau_1'.\text{First} \\
\text{FLast} &= \tau_2'.\text{FLast} \cup \tau_2'.\text{Null}? (\tau_2'.\text{First} \cup \tau_1'.\text{FLast})
\end{cases}$$
We have $\tau_1 = \tau_1' \lor \tau$ and $\tau_2 = \tau_2' \lor \tau'$. Therefore, with $\neg \tau_2.\text{Null}$ implying $\neg \tau_2'.\text{Null}$,
$$\tau_1 \cdot \tau_2 = (\tau_1' \cdot \tau_2') \lor \begin{cases}
\text{Null} &= \text{false} \\
\text{First} &= \tau.\text{First} \\
\text{FLast} &= \tau.\text{First}
\end{cases}$$
FLast $\tau_1'.\text{FLast} \cup \tau_2'.\text{Null}? (\tau_2'.\text{First} \cup \tau_1'.\text{FLast})$
Case

Case

$$\frac{\Gamma; \Delta \vdash g_1 \lesssim g_1'}{\Gamma; \Delta \vdash g_1 \vee g_2 \lesssim g_1' \vee g_2'} \frac{\Gamma; \Delta \vdash g_2 \lesssim g_2'}{\Gamma; \Delta \vdash g_1 \vee g_2 \lesssim g_1' \vee g_2'}$$

We have $g_1 \vee g_2$ of type $\tau_1 \vee \tau_2$ with g_1 of type τ_1 and g_2 of type τ_2 and $\tau_1 \# \tau_2$.

By I.H., g'_1 of type τ'_1 , and $\tau_1 = \tau'_1 \vee \tau$.

By the second I.H., g_2' of type τ_2' , and $\tau_2 = \tau_2' \vee \tau'$.

Now we want to show $g_1' \vee g_2'$ is of type $\tau_1' \vee \tau_2'$. For that, we need to prove $\tau_1' \# \tau_2'$.

That means we need to prove $(\tau'_1.\text{First} \cap \tau'_2.\text{First} = \emptyset) \land \neg(\tau'_1.\text{Null} \land \tau'_2.\text{Null})$

We already know $\tau_1 \# \tau_2$, which means $(\tau_1.\text{First} \cap \tau_2.\text{First} = \emptyset) \land \neg(\tau_1.\text{Null} \land \tau_2.\text{Null})$

Since $\tau_1 = \tau_1' \lor \tau$ and $\tau_2 = \tau_2' \lor \tau'$, we can derive $(\tau_1'.\text{First} \cap \tau_2'.\text{First} = \emptyset) \land \neg(\tau_1'.\text{Null} \land \tau_2'.\text{Null})$

Therefore, $\tau_1' # \tau_2'$, and $g_1' \vee g_2'$ is of type $\tau_1' \vee \tau_2'$.

Finally, we have $\tau_1 \vee \tau_2 = (\tau_1' \vee \tau_2') \vee (\tau \vee \tau')$.

Lemma E.3 (Expansion preserves typing). Given Γ ; $\Delta \vdash g : \tau$, $\mathcal{N}[\![g]\!]$ returns $_\Rightarrow G$, if $G \vdash n_\tau \rightsquigarrow \overline{t} \ n' \overline{n}$, then Γ ; $\Delta \vdash \overline{t} \ n' \overline{n} : \tau_1$, and $\tau = \tau_1 \lor \tau'$ for some τ' .

PROOF. By induction on $G \vdash n_{\tau} \leadsto \overline{t} n' \overline{n}$.

- In the base case, $G \vdash n_{\tau} \leadsto n_{\tau}$. The goal follows trivially.
- In the inductive case, we have $G \vdash n_{\tau} \rightsquigarrow \overline{t} \ n' \overline{n}, n' \rightarrow N \in G$ and so $G \vdash n \rightsquigarrow \overline{t} \ N \overline{n}$, By I.H., we have $\Gamma; \Delta \vdash \overline{t} \ n' \overline{n} : \tau_1$, and $\tau = \tau_1 \lor \tau'$.

According to Lemma C.2, we know that Γ ; $\Delta \vdash n' \leq N$ by rule ST-BASE.

Therefore, Γ ; $\Delta \vdash \overline{t} n' \overline{n} \leq \overline{t} N \overline{n}$ by rule ST-CON.

By Lemma E.2, Γ ; $\Delta \vdash \overline{t} N \overline{n} : \tau_2$, and $\tau_1 = \tau_2 \lor \tau''$.

Therefore, $\tau = \tau_2 \vee (\tau' \vee \tau'')$.

LEMMA E.4 (GUARDED ϵ -PRODUCTION). Given Γ ; $\Delta \vdash g : \tau$, $\mathcal{N}[\![g]\!]$ returns $n \Rightarrow G$, and $G \vdash n \rightsquigarrow^* \cdots n_1 n_2 \cdots$, if $(n_1 \to \epsilon) \in G$, then either $(n_1 \to t \overline{n_1}) \notin G$ or $(n_2 \to t \overline{n_2}) \notin G$ for any $t, \overline{n_1}, \overline{n_2}$.

Proof. We have:

 $\cdots n_1 n_2 \cdots$ is well-typed By Lemma E.3 The type of $\cdots n_1$ is $\tau \cdot \tau_1$, the type of n_1 is τ_1 , and the type of n_2 is τ_2 Suppose $\tau \cdot \tau_1 \circledast \tau_2$ By typing $\tau \cdot \tau_1$.FLAST $\cap \tau_2$.FIRST = \emptyset By ⊛ $\tau \cdot \tau_1$.FLAST = τ_1 .FLAST $\cup \tau_1$.Null? $(\tau_1$.First $\cup \tau$.FLAST) By definition $n_1 \to \epsilon \in G$ Given n_1 .Null = true Lemma 3.2 $\tau \cdot \tau_1$.FLAST = τ_1 .FLAST \cup (τ_1 .FIRST \cup τ .FLAST) Follows τ_1 .First $\cap \tau_2$.First $= \emptyset$ Follows $n_1 \to t \, \overline{n}_1 \in G \land n_2 \to t \, \overline{n}_2 \in G$ Assume $t \in \tau_1$.First $\land t \in \tau_2$.First Lemma 3.6 Contradiction with τ_1 .First $\cap \tau_2$.First $= \emptyset$

E.4 Final result

THEOREM 3.7 ($\mathcal{N}[\![q]\!]$ PRODUCES DGNF). If \bullet ; $\bullet \vdash q : \tau$, then $\mathcal{N}[\![q]\!]$ returns $n \Rightarrow D$ for some n, D.

PROOF. Follows from Corollary 3.5, Lemma E.1, and Lemma E.4.

F SOUNDNESS (PROOF)

F.1 An alternative normalization

To make proofs easier, we consider the definition N, which has the same definition as N except for the case of $\mu\alpha$. q, where we do not substitute α :

$$\mathbf{N}(\mu\alpha : \tau. g) = \alpha \Rightarrow \{\alpha \to N \mid n \to N \in G\} \cup G$$
where $\mathbf{N}(g) = n \Rightarrow G$

While N does not return a DGNF grammar, it is easy to see that N and N defines the same language:

LEMMA F.1. If $\mathcal{N}[\![g]\!]$ return $n_1 \Rightarrow G_1$, and $\mathcal{N}(g)$ return $n_2 \Rightarrow G_2$, then for all w, $G_1 \vdash n_1 \rightsquigarrow^* w$ if and only if $G_2 \vdash n_2 \rightsquigarrow^* w$.

PROOF. By straightforward induction on q.

F.2 Subexpression

The subexpression relation essentially defines a subset relation between the grammars denoted by context-free expressions.

We can show that what subexpression means in terms of the alternative normalization.

LEMMA F.2. If $g_1 \sqsubseteq g_2$, and $\mathbf{N}(g_1)$ returns $n_1 \Rightarrow G_1$, and $\mathbf{N}(g_2)$ returns $n_2 \Rightarrow G_2$, then for all $n \in \text{dom}(G_1)$, $(n \to N) \in G_1$ if and only if $(n \to N) \in G_2$.

PROOF. By straightforward induction on $g_1 \sqsubseteq g_2$.

F.3 Proof of soundness

In the following lemma statement, we denote a natural number as \mathbb{n} , and the length of a word w as |w|. The relations $\gamma \models \Gamma$ and $\delta \models \Delta$ mean that γ and δ give interpretations (i.e. languages L) of variables in Γ and Δ respectively.

$$\frac{\delta \models \Delta \quad \mathsf{L} \models \tau}{\delta, \mathsf{L}/\alpha \models \Delta, \alpha : \tau}$$

$$\mathsf{L} \models \tau \triangleq \mathsf{NULL}(\mathit{LL}) \Rightarrow \tau. \mathsf{NULL} \land \mathsf{First}(\mathsf{L}) \subseteq \tau. \mathsf{First} \land \mathsf{FLast}(\mathsf{L}) \subseteq \tau. \mathsf{FLast}$$

LEMMA F.3. Given Γ ; $\Delta \vdash g : \tau$, and $\gamma \models \Gamma$, and $\delta \models \Delta$, and $\mathcal{N}(g)$ returns $n \Rightarrow G$, if

- (1) $g \sqsubseteq g'$, where \bullet ; $\bullet \vdash g' : \tau'$ and N(g') returns $n' \Rightarrow G'$; and
- (2) $\forall \alpha \in \text{dom}(\gamma), \forall |w_1| \leq \mathbb{n}, w_1 \in \gamma(\alpha) \text{ if and only if } G' \vdash \alpha \rightsquigarrow^* w_1; \text{ and } G' \vdash \alpha \bigvee^* w_1; \text{ and } G$
- (3) $\forall \alpha \in \text{dom}(\delta), \forall |w_2| < \mathbb{n}, w_2 \in \delta(\alpha) \text{ if and only if } G' \vdash \alpha \rightsquigarrow^* w_2,$

then $\forall w \leq \mathbb{n}, w \in [g]_{(v,\delta)}$ if and only if and $G' \vdash n \rightsquigarrow^* w$.

PROOF. By first induction on \mathbb{n} . The base case of 0 is trivial. In the inductive case, we have that the lemma holds for $|w| < \mathbb{n}$, and we want to prove it for $|w| \le \mathbb{n}$.

Now we perform induction on *q*.

- The cases for g = t, $g = \epsilon$, and $g = \bot$ are straightforward.
- $g = \alpha$. Then $N(\alpha) = n \Rightarrow n \to \alpha$. By Lemma F.2, we know $(n \to \alpha) \in G'$, and there is no other production for n in G'.

Since g is well-typed, it must be $\alpha \in \text{dom}(\Gamma)$, and thus $\alpha \in \text{dom}(\gamma)$. Then $[g]_{(\gamma,\delta)} = \gamma(\alpha)$.

As given, we know that $\forall |w| \leq n$, $w \in \gamma(\alpha)$ if and only if $G' \vdash \alpha \rightsquigarrow^* w$.

Since we know $(n \to \alpha) \in G'$, we have $\forall |w| \le n$, $w \in \gamma(\alpha)$ if and only if $G' \vdash n \rightsquigarrow^* w$.

• $g = g_1 \vee g_2$. Then $\llbracket g_1 \vee g_2 \rrbracket_{(\gamma,\delta)} = \llbracket g_1 \rrbracket_{(\gamma,\delta)} \cup \llbracket g_2 \rrbracket_{(\gamma,\delta)}$ We have

 $\{n \to N_1 \mid n_1 \to N_1 \in G_1\} \cup \{n \to N_2 \mid n_2 \to N_2 \in G_2\} \cup G_1 \cup G_2$

 $\mathbf{N}(g_1) = n_1 \Rightarrow G_1$

 $\mathbf{N}(g_2) = \mathbf{n}_2 \Rightarrow G_2$

The goal follows from I.H. on g_1 and g_2 .

• $g = g_1 \cdot g_2$. Then $[g_1 \cdot g_2]_{(\gamma,\delta)} = \{w_1 \cdot w_2 \mid w_1 \in [g_1]_{(\gamma,\delta)} \land w_2 \in [g_2]_{(\gamma,\delta)}\}.$

According to N, we have

$${n \to N_1 \ n_2 \mid n_1 \to N_1 \in G_1} \cup G_1 \cup G_2$$

 $N(g_1) = n_1 \Rightarrow G_1$

 $N(g_2) = n_2 \Rightarrow G_2$

According to typing, we have

 Γ ; $\Delta \vdash q_1 : \tau_1$

 $\Gamma, \Delta; \bullet \vdash q_2 : \tau_2$

By I.H. on g_1 , we have

 $\forall |w_1| \leq \mathbb{n}, w_1 \in \llbracket g_1 \rrbracket_{(\gamma,\delta)} \text{ if and only if } G' \vdash n_1 \leadsto^* w_1.$

By I.H. on g_2 , we have the following. Here we use < instead of \le as its typing context Γ , Δ includes Δ that only has interpretations for $|w_2| < \mathbb{n}$.

 $\forall |w_2| < \mathbb{n}, w_2 \in \llbracket g_2 \rrbracket_{(Y,\delta)}$ if and only if $G' \vdash n_2 \rightsquigarrow^* w_2$.

We first prove the conclusion from left to right. Given $w \le \mathbb{n}$, and $w \in \llbracket g_1 \cdot g_2 \rrbracket_{(\gamma,\delta)}$, it must be $w = w_1 \cdot w_2$ and $w_1 \in \llbracket g_1 \rrbracket_{(\gamma,\delta)}$ and $w_2 \in \llbracket g_2 \rrbracket_{(\gamma,\delta)}$. As $g_1 \cdot g_2$ is well-typed, we know τ_1 .Null = false, so w_1 cannot be empty, and thus w_2 must have length $< \mathbb{n}$. So following I.H., and that n represents the same language as $n_1 n_2$, we have $G' \vdash n \rightsquigarrow^* w_1 \cdot w_2$.

Now we move to the conclusion from right to left. Given $G' \vdash n \rightsquigarrow^* w$, it must be $w = w_1 \cdot w_2$, and $G' \vdash n_1 \rightsquigarrow^* w_1$, and $G' \vdash n_2 \rightsquigarrow^* w_2$. As $g_1 \cdot g_2$ is well-typed, we know that τ_1 . Null = false, so by Lemma 3.2, w_1 cannot be empty, and thus w_2 must have length $< \mathbb{n}$. So following I.H., we have $w_1 \in [g_1]_{(\gamma,\delta)}$, and $w_2 \in [g_2]_{(\gamma,\delta)}$, and thus $w \in [g_1 \cdot g_2]_{(\gamma,\delta)}$.

• $g = \mu \alpha$. g_1 . Then $\llbracket \mu \alpha$. $g_1 \rrbracket_{(\gamma,\delta)} = \llbracket g_1 \rrbracket_{(\gamma,\delta,\llbracket \mu \alpha. \ g_1 \rrbracket_{(\gamma,\delta)}/\alpha)}$.

We have

$$N(\mu\alpha:\tau.g_1)=\alpha\Rightarrow \{\alpha\to N\mid n\to N\in G\}\cup G$$

$$N(q_1) = n \Rightarrow G$$

According to typing, we have Γ ; Δ , $\alpha : \tau \vdash g_1 : \tau$.

According to the I.H. on n, we have

 $\forall w' < \mathbb{n}, w' \in \llbracket \mu \alpha. g_1 \rrbracket_{(\gamma, \delta)}$ if and only if and $G' \vdash \alpha \leadsto^* w'$.

We have $(\gamma, \delta, \llbracket \mu \alpha. g_1 \rrbracket_{(\gamma, \delta)}/\alpha)(\alpha) = \llbracket \mu \alpha. g_1 \rrbracket_{(\gamma, \delta)}$.

That means we have

 $\forall \beta \in \text{dom}(\delta, \llbracket \mu \alpha. g_1 \rrbracket_{(v,\delta)} / \alpha),$

 $\forall |w'| < \mathbb{n}, w' \in (\delta, \llbracket \mu \alpha. \ g_1 \rrbracket_{(\gamma, \delta)} / \alpha)(\beta) \text{ if and only if } G' \vdash \beta \leadsto^* w'.$

```
Now by I.H. on g_1,
```

 $\forall w \leq \mathbb{n}, \, w \, \in \, \llbracket g_1 \rrbracket_{(\gamma, \delta, \llbracket \mu \alpha. \ g_1 \rrbracket_{(\gamma, \delta)}/\alpha)} \text{ if and only if } G' \vdash n \leadsto^* w$

equivalent to

 $\dot{\forall w} \leq \mathbb{n}, \, w \, \in \, \big[\!\!\big[\mu\alpha. \, g_1 \big]\!\!\big]_{(\gamma,\delta)} \text{ if and only if } G' \vdash n \leadsto^* w.$

We have $\alpha \to N \in \mathcal{N}(\mu\alpha, g_1)$, where $n \to N \in \mathcal{N}(\mu\alpha, g_1)$. By Lemma F.2, we have $\alpha \to N \in G'$ and there is no other productions for α .

Therefore,

 $\forall w \leq \mathbb{n}, w \in \llbracket \mu \alpha. g_1 \rrbracket_{(\gamma, \delta)}$ if and only if $G' \vdash \alpha \leadsto w$.

Theorem 3.8 (Soundness). Given \bullet ; $\bullet \vdash g : \tau$ and $\mathcal{N}[\![g]\!]$ returns $n \Rightarrow G$, we have $w \in [\![g]\!]_{\bullet}$ if and only if $G \vdash n \rightsquigarrow w$ for any w.

PROOF. Follows by Lemma F.3, making use of Lemma F.1.