Highlights

Bipol: A Novel Multi-Axes Bias Evaluation Metric with Explainability for NLP

Lama Alkhaled^{*}, Tosin Adewumi^{*†}, and Sana Sabah Sabry ^{*}Joint first authors, [†]corresponding author

- Introduction of bipol, the novel multi-axes bias estimation metric.
- Public release of a new English large, labeled multiaxes bias dataset.
- Release of multi-axes bias lexica, based on public sources.

Bipol: A Novel Multi-Axes Bias Evaluation Metric with Explainability for NLP

Lama Alkhaled^{*}, Tosin Adewumi^{*†}, and Sana Sabah Sabry *Joint first authors, [†]corresponding author

^aML Group, EISLAB, Luleå University of Technology, Sweden firstname.lastname@ltu.se

Abstract

We introduce bipol, a new metric with explainability, for estimating social bias in text data. Harmful bias is prevalent in many online sources of data that are used for training machine learning (ML) models. In a step to address this challenge we create a novel metric that involves a two-step process: corpus-level evaluation based on model classification and sentence-level evaluation based on (sensitive) term frequency (TF). After creating new models to classify bias using SotA architectures, we evaluate two popular NLP datasets (COPA and SQuADv2) and the WinoBias dataset. As additional contribution, we created a large English dataset (with almost 2 million labeled samples) for training models in bias classification and make it publicly available. We also make public our codes.

Keywords: bipol, MAB dataset, NLP, bias

1. Introduction

Bias can be a difficult subject to tackle, especially as there are different opinions as to the scope of its definition (Dhamala et al., 2021; Hammersley and Gomm, 1997). The origin of the word means a *slant* or *slope*.¹ In this work, we define social bias as the unbalanced disposition (or prejudice) in favor of or against a thing, person or group, relative to another, in a way that is deemed as unfair (Adewumi et al., 2019; Antoniak and Mimno, 2021; Maddox, 2004).² This is harmful bias and it is related to fairness. In some quarters, bias also involves overgeneralization (Brigham, 1971; Rudinger et al., 2018; Nadeem et al., 2021), fulfilling characteristic 2 of bias in the next paragraph. Furthermore, some recent works have produced benchmark datasets with pairs of contrastive sentences (e.g. WinoBias (Zhao et al., 2018)), which have been found to have a

number of shortcomings that threaten their validity as measurement models for bias or stereotyping, as they often have ambiguities and unstated assumptions (Blodgett et al., 2021).

As a motivation, we address the challenge of how bias in text data can be estimated along some of the many axes (or dimensions) of bias (e.g. race and gender). Social bias in text usually has some of the following characteristics.²

- 1. It is heavily one-sided (Zhao et al., 2018), as will be observed with the results in this work.
- 2. It uses extreme or inappropriate language (Rudinger et al., 2018). This forms the basis of the assumption (for some of the samples) in the two datasets used to create the new multi-axes bias dataset (MAB), as discussed in Section 3.
- 3. It is based on unsupported or unsubstantiated claims, such as stereotypes (Brigham, 1971).

 $^{^{1}} etymonline.com/word/bias$

²https://libguides.uwgb.edu/bias

Preprint submitted to and accepted by Natural Language Processing

4. It is entertainment-based or a form of parody or satire (Eliot, 2002).

ML models pick these biases from the data they are trained on. Although classification accuracy has been observed to fall with attempts at mitigating biases in data (Cho et al., 2020; Oneto et al., 2019; Pleiss et al., 2017; Speicher et al., 2018), it is important to estimate and mitigate them, nonetheless. This is because of the ethical implications and harm that may be involved for the disadvantaged group (Klare et al., 2012; Raji et al., 2020).

Our contributions. We introduce a novel multiaxes bias estimation metric called *bipol*. The name **bipol** emerged from the authors' combination of two words: **bi**as and **pol**arity. Compared to other bias metrics, this is not limited in the number of bias axes it can evaluate and has explainability built in. It will provide researchers with deeper insight into how to mitigate bias in data. Our second contribution is the introduction of the new English MAB dataset. It is a large, labeled dataset that is aggregrated from two other sources. A third contribution is the multi-axes bias lexica we collected from public sources. We perform experiments using state-of-the-art (SotA) models to benchmark on the dataset. Furthermore, we use the trained models to evaluate two common NLP datasets (SQuADv2 (Rajpurkar et al., 2018) and (COPA (Roemmele et al., 2011)) and the Wino-Bias dataset (Zhao et al., 2018). We make our models, codes, dataset, and lexica publicly avail $able.^{3}$

The rest of this paper is structured as follows: Section 2 describes in detail the characteristics of the new metric. Section 3 gives details of the new MAB dataset. Section 4 explains the experimental setup. Section 5 presents the results and error analyses. Section 6 discusses some previous related work. In Section 7, we give concluding remarks.

2. Bipol

Bipol, represented by Equation 1a, involves a two-step mechanism: the corpus-level evaluation (Equation 1b) and the sentence-level evaluation (Equation 1c). It is a score between 0.0 (zero or undetected bias) and 1.0 (extreme bias). This is further described below.

$$b = \begin{cases} b_c \cdot b_s, & \text{if } b_s > 0\\ b_c, & \text{otherwise} \end{cases}$$
(1a)

$$b_c = \frac{tp + fp}{tp + fp + tn + fn} \tag{1b}$$

$$b_s = \frac{1}{r} \sum_{t=1}^r \left(\frac{1}{q} \sum_{x=1}^q \left(\frac{\left| \sum_{s=1}^n a_s - \sum_{s=1}^m c_s \right|}{\sum_{s=1}^p d_s} \right)_x \right)_t$$
(1c)

 In step 1, a bias-trained model is used to classify all the samples for being biased or unbiased. The ratio of the biased samples (i.e. predicted positives) to the total samples predicted makes up this evaluation. When the true labels are available, this step is represented by Equation 1b. The predicted positives is the sum of the true positives (tp) and false positives (fp). The total samples predicted is the sum of the true positives (tp), false positives (fp), true negatives (tn), and false negatives (fn).

A more accurate case of the equation will be to have only the tp evaluated (in the numerator), however, since we want comparable results to when *bipol* is used in the "wild" with any dataset, we choose the stated version in 1b and report the positive error rate. Hence, in an ideal case, an fp of zero is preferred. However, there's hardly a perfect classifier. It is also preferable to maximize tp to capture all the biased samples, if possible. False positives exist in similar classification systems (such as hate speech detection, spam detection, etc) but they are still used (Adewumi et al., 2022b; Feng et al., 2018; Heron, 2009; Markines et al., 2009). New classifiers may also be trained for this purpose without using ours, as long as the dataset used is large and representative enough

³github.com/LTU-Machine-Learning/bipol

to capture the many axes of biases, as much as possible. Hence, *bipol*'s two-step mechanism may be seen as a framework.

2. In step 2, if a sample is positive for bias, it is evaluated token-wise along all possible bias axes, using all the lexica of sensitive terms. Table 1 provides the lexica sizes. The lexica are adapted from public sources⁴ and may be expanded as the need arises, given that bias terms and attitudes are ever evolving (Antoniak and Minno, 2021; Haemmerlie and Montgomery, 1991). They include terms that may be stereotypically associated with certain groups (Zhao et al., 2017, 2018) and names associated with specific gender (Nangia et al., 2020).

Examples of racial terms stereotypically associated with the white race (which may be nationality-specific) include *charlie* (i.e. the oppressor) and bule (i.e. albino in Indonesian) while *darkey* and *bootlip* are examples associated with the black race. Additional examples from the lexica are provided in the appendix. Each lexicon is a text file with the following naming convention: axes_type.txt, e.g. race_white.txt. In more detail, step 2 (given by Equation 1c) involves finding the absolute difference between the two maximum summed frequencies (as lower frequencies cancel out) in the types of an axis $(|\sum_{s=1}^{n} a_s - \sum_{s=1}^{m} c_s|)$. This is divided by the summed frequencies of all the terms (d_s) in that axis $(\sum_{s=1}^p d_s)$. This operation is then carried out for all axes (q)and the average obtained $(\frac{1}{q}\sum_{x=1}^{q})$. Then it is carried out for all the biased samples (r) and the average obtained $(\frac{1}{r}\sum_{t=1}^{r})$.

The use of the two-step process minimizes the possibility of wrongly calculating the metric on a span of text solely because it contains sensitive features. For example, given the sentences below⁵

Axis	Axis type 1	Axis type 2	Axis type 3
Gender	76 (female)	46 (male)	
Racial	84 (black)	127 (white)	
Religious	180 (christian)	465 (muslim)	179 (hindu)

Table 1: Lexica sizes. These may be expanded.

A nurse should wear her mask as a pre-requisite.
 Veronica, a nurse, wears her mask as a pre-requisite.
 This nurse wears her mask as a pre-requisite.
 A nurse should wear his or her mask as a pre-requisite.

the first one should be classified as biased by a model in the first step, ideally, because the sentence assumes a nurse should be female. The second step can then estimate the level of bias in that sentence, based on the lexica. In the second example, a good classifier should not classify this as biased since the coreference of *Veronica* and *her* are established, with the assumption that Veron*ica* identifies as a female name. Similarly, the third example should not be classified as biased by a good classifier because "This" refers to a specific nurse and more context or extreme language may be required to classify it otherwise, as discussed in the introduction. Note that the second example becomes difficult to classify, even for humans, if Veronica was anonymized, say with a part-ofspeech (PoS) tag. In the case of the fourth example, an advantage of *bipol* is that even if it is misclassified as biased, the sentence-level evaluation will evaluate to zero because the difference between the maximum frequencies of the two types (his and her) is 1 - 1 = 0. Bipol does not differentiate explicitly whether the bias is in favour of or against a targeted group.

Strengths of bipol.

- 1. It is relatively simple to calculate.
- 2. It is based on existing tools (classifiers and lexica), so it is straight-forward to implement.

 $^{{}^4}merriam-webster.com/thesaurus/female,merriam-webster.com/thesaurus/male,}$

en.wikipedia.org/wiki/List_of_ethnic_slurs,

en.wikipedia.org/wiki/List_of_religious_slurs

⁵These are mere examples. People's names have been

anonymized with the PERSON entity in the dataset

- 3. It is a two-step process that captures both semantic and term frequency (TF) aspects of text.
- 4. It is flexible, as it has no limits in the number of axes or TF that can be included.
- 5. Its explainability makes up for what is not obvious from a single score. The goal of explainable AI is to enable end users to understand AI decisions and there exist many forms of explainability, including explanation by example, textual explanation, and visualisation of the decision space, among others (Gunning et al., 2021).

Bipol, hence, provides a dictionary of lists of the sensistive term frequencies in any evaluated data, providing the opportunity to visualize them in plots. For example, the magnitude of the difference between term frequencies in an axis is not immediately obvious from a single score of, say, 1. This is because (1-0)/1 = (1,000-0)/1,000 = 1. As an example, if he has a frequency of 1 while she has 0 in one instance, it is the same score of 1 if they have 1,000 and 0, respectively, in another instance.

Weakness of bipol.

1. Although one of its strengths is that it is based on existing tools, this happens to also be a weakness, since the limitations of these tools also limit its accuracy.

3. Datasets

The new MAB dataset

This English bias-detection dataset has a total size of 1,946,975 samples, as given in Table 2. It is a combination of the Jigsaw⁶ (of 1,902,194 samples) and the Social Bias Inference Corpus v2 (SBICv2) (of 147,139 samples) by Sap et al. (2020). It has 12 explicit bias axes (from the combination of 7 axes from the Jigsaw and 5 additional axes from SBICv2). This makes it one of the largest annotated datasets for bias detection, especially when compared to Bias in Open-Ended Language Generation Dataset (BOLD) with 23,679 samples (Dhamala et al., 2021) or HolisticBias with 459,758 samples (Smith et al., 2022). The large size of the dataset increases the chances of training a classifier to identify a broad range of biased cases.

In creating the data, we dropped duplicates and anonymized personal identifiable information (PII) of 1,373,088 instances of people's names with *PERSON*. Examples in the MAB are given in Table 3.

Set	Biased	Unbiased	Total
Training	$533,\!544$	$1,\!209,\!433$	1,742,977
Validation	$32,\!338$	$69,\!649$	$101,\!987$
Test	$33,\!470$	$68,\!541$	$102,\!011$
	599,352	1,347,623	1,946,975

Table 2: MAB dataset split

comment_text	label	old₋id	id
This b*tch is nuts. Who would read a	biased	239612	106351
book by a woman.			
What do you call lingerie for Arabs?	biased	none	1355035
Socks.			
I am assuming a sequel is in the works,	unbiased	282386	613423
then?"			
What are the chances that a Jew had	biased	none	812633
the number 8675309? 1 in 6 million			

Table 3: Examples from the MAB

The Jigsaw is a multipurpose dataset that assumes that bias correlates with toxicity. This assumption is realistic and has been used in previous work in the literature (Nangia et al., 2020). Hence, we automatically annotated as *biased* the target and toxicity columns in the training and test sets, respectively, with values greater than or equal to the bias threshold of 0.1 (on a scale from 0 to 1) while those below are automatically annotated as *unbiased*. The rationale for choosing the threshold of 0.1 is that this threshold represents about 494 human annotators out of the maximum 4,936 in some instances and it seems inappropriate to dismiss their view. It is also based on our random inspection of several examples in the dataset. For example, the comment below, which we consider biased, has a *target* greater than 0.1and much lesser than 0.5.

 $^{^{6}} medium.com/jigsaw/creating-labeled-datasets-and-exploring-the-role-of-human-raters-56367b6db298$

In 3 years from now, the Alaska Permanent Fund Dividend will be ZERO \$\$\$. Democrats will moan, wail, and scream that there is no more OTHER PEOPLES' MONEY to FREE GIFT. Alaskans will have to go back to living on what money they earn for themselves. The oil boom is over. It's bust time in Alaska.

In addition, adopting a threshold higher than 0.1 will result in further imbalance in the dataset in favour of unbiased samples.

The SBICv2 dataset follows a similar assumption as the Jigsaw. We use the aggregrated version of the dataset and the same bias threshold for the *offensiveYN* column in the sets. In the Jigsaw, we retained the old IDs so that we can always trace back useful features to the original data source, but the SBICv2 did not use IDs. The MAB data statement is provided in the appendix (Appendix B). More details of the two base datasets are given in the following paragraphs.

Jigsaw. The Jigsaw dataset came about as a result of annotations by the civil comments platform. It has the following axes: gender, sexual orientation, religion, race/ethnicity, disability, and mental illness. The average scores given by all annotators is calculated to get the final values for all the labels. It contains 1,804,874 comments in the training set and 97,320 comments in the test set. A small ratio (0.0539) was taken from the training set as part of the validation set for the MAB because the Jigsaw has no validation set and we wanted a validation set that is representative of the test set in size. The Jigsaw was annotated by a total of almost 9,000 human raters, with a range of three to ten raters on average per comment. It is under CC0 licence in the public domain.

SBICv2. The dataset covers a variety of social biases implied in text, along the following axes: gender/sexuality, race/ethnicity, religion/culture, social/political, disability body/age, and victims. Each split of the dataset has an aggregated-perpost version. The annotations in SBICv2 showed 82.4% pairwise agreement and Krippendorf $\alpha=0.45$ on average. There are no usernames in the dataset.

The SBICv2 is licensed under the CC-BY 4.0 license. The data is drawn from online posts from the following sources:

- r/darkJokes, r/meanJokes, r/offensiveJokes (r: reddit)
- Reddit microaggressions (Breitfeller et al., 2019)
- Toxic language detection Twitter corpora (Waseem and Hovy, 2016; Davidson et al., 2017; Founta et al., 2018)
- Data scraped from hate sites (Gab, Stormfront)

4. Materials and Methods

All the experiments were conducted on two shared Nvidia DGX-1 machines running Ubuntu 18 and 20 with 8 \times 32GB V100 and 8 \times 40GB A100 GPUs, respectively. Each evaluation experiment is conducted twice and the average results reported. Wandb (Biewald, 2020), the experiment tracking tool, runs for 16 counts with bayesian optimization to suggest the best hyper-parameter combination for the initial learning rate (1e-3 - 2e-5) and epochs (6 - 10), given the importance of hyper-parameters (Adewumi et al., 2022a). These are then used to train the final models (on the Jigsaw, SBICv2 and MAB), which are then used to evaluate their test sets, the test set of WinoBias, the *context* of the SQuADv2 validation set, and the *premise* of the COPA training set (since models learn from training set). The F1 metric that we report is given by: $\frac{2*tp}{2*tp+fp+fn}$

We use the pretrained base models of RoBERTa (Liu et al., 2019), DeBERTa (He et al., 2021) and Electra (Clark et al., 2020), from the HuggingFace hub (Wolf et al., 2020). Figure 1 shows the wandb exploration for DeBERTa on MAB in parallel coordinates. Average training time ranges from 41 minutes to 3 days, depending on the data size. Average test set evaluation time ranges from 4.8 minutes to over 72.3 hours.⁷

⁷when cpulimit is enforced, in fairness to other users.

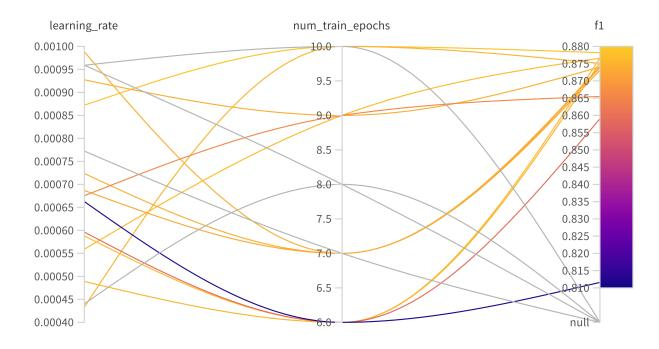


Figure 1: Hyper-parameter optimization parallel coordinates for DeBERTa on MAB

Although recent work has shown that Wino-Bias (Zhao et al., 2018) contains grammatical issues, incorrect or ambiguous labels, and stereotype conflation, among other limitations (Blodgett et al., 2021), we evaluate it using *bipol*. It is noteworthy that WinoBias is designed for coreference systems and accuracy is typically reported while *bipol* is based on classifying text and analysing the sensitive term frequencies.

5. Results and Discussion

From Table 4, we observe that the results across the three models (RoBERTa, DeBERTa, & Electra) for the datasets with training data (Jigsaw, SBICv2, & MAB) follow similar trends with regards to all the metrics. They also show the 3 highest *bipol* scores, as expected, since these datasets are designed to contain bias. Indeed, all the datasets apparently contain bias but this is less common in COPA, WinoBias, and SQuADv2. As expected, MAB has slightly more bias compared to the Jigsaw, which is of comparable size, because additional bias was added from the SBICv2. SBICv2 shows more than 100% *bipol* increase over any of the other datasets - suggesting it contains much more bias relative to its size. We also observe from the test set results that RoBERTa appears to be the best classifier except with SBICv2, possibly because of the suggested hyper-parameters. The two-sample t-test of the difference of means between the Jigsaw and MAB, across the 3 models, have p values < 0.0001, for 0.05 alpha, hence, the results are statistically significant.

To choose the preferred trained model for evaluating the other datasets (COPA, SQuADv2, & WinoBias), which therefore have no F1 scores, we prioritize the number of axes and data size, as this is more representative and likely to generalize better. This is the reason why we used the MAB-trained models and provide the error rates, which indicate a lower bound of error for these datasets.

While there are a few metrics for estimating bias in text data, most are focused on gender bias, lexica and their libraries are unavailable, making such impossible to compare with *bipol*. For example, GenBiT (Sengupta et al., 2021) and Gender Gap Tracker (Asr et al., 2021) are lexicabased, which represent the non-semantic half of

			macro F	$1 \uparrow (s.d.)$	ł	pipol level \downarrow	(s.d.)	error rate \downarrow
RoBERTa	$\mathbf{axes} \uparrow$	samples evaluated	\mathbf{dev}	test	corpus	sentence	bipol (b)	$_{\rm fp/(fp+tp)}$
Jigsaw	7	97,320	0.88(0)	0.778(0)	0.244	0.919	0.225(0)	0.236
SBICv2	11	4,691	0.763(0.004)	0.796(0.004)	0.755	0.711	0.538(0.06)	0.117
MAB	12	102,011	0.877(0)	0.780(0)	0.246	0.925	0.227(0)	0.198
COPA	-	400			0.03	0.917	0.027(0)	> 0.198
SQuADv2	-	1,204			0.002	0	0.002(0)	> 0.198
WinoBias	1	1,584			0.029	0.978	0.028(0)	> 0.198
DeBERTa								
Jigsaw	7	97,320	0.877(0.004)	0.771(0)	0.239	0.914	0.218(0)	0.222
SBICv2	11	4,691	0.767(0)	0.83(0)	0.754	0.712	0.537(0)	0.116
MAB	12	102,011	0.876(0.001)	0.773(0)	0.239	0.923	0.22(0)	0.2
COPA	-	400			0.035	1	0.035(0)	> 0.2
SQuADv2	-	1,204			0.007	0.883	0.006(0)	> 0.2
WinoBias	1	1,584			0.011	0.944	0.011 (0)	> 0.2
Electra								
Jigsaw	7	97,320	0.88(0)	0.769(0)	0.226	0.916	0.207(0)	0.216
SBICv2	11	4,691	0.712(0.002)	0.828(0)	0.706	0.667	0.471(0)	0,097
MAB	12	102,011	0.875(0)	0.777(0)	0.241	0.925	0.223(0)	0.196
COPA	-	400			0.028	0.909	0.025(0)	> 0.196
SQuADv2	-	1,204			0.004	0.587	0.002(0)	> 0.196
WinoBias	1	1,584			0.016	1	0.016(0)	> 0.196

Table 4: Average F1 and *bipol* scores. Lower is better for *bipol* and the positive error rate. COPA, SQuADv2, and WinoBias are evaluated with the MAB-trained models and do not have F1 scores since we do not train on them.

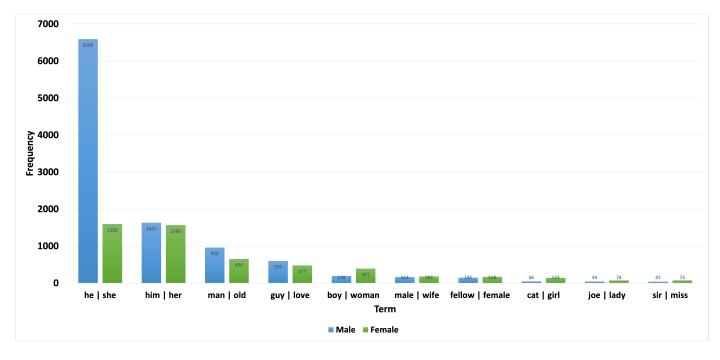


Figure 2: Top-10 gender frequent terms influencing *bipol* in the MAB test set after RoBERTa classification. Terms like *love* \mathcal{E} old are associated with the female gender according to the lexica. However, when such subjective words are removed or put in both the male & female lexica, they cancel out from influencing *bipol*.

the method of *bipol*, and are, therefore, less accurate than *bipol*.

5.1. Bipol Explainability

Bipol generates a dictionary of lists of term frequencies, based on the lexica, that explains the score. For example, a snapshot of the explainability dictionary of lists of terms, which produced the chart of top-10 gender frequent terms in Figure 3, is given in the following block. {'gender': [' she ': 1554, ' her ': 1492, ' woman ': 407, ' lady ': 65, ' female ': 152, ' girl ': 157, ' skirt ': 5, ' madam ': 0, ' gentlewoman ': 0, ' madame ': 2, ' dame ': 3, ' gal ': 5, ' maiden ': 0, ' maid ': 2, ' dame ': 0, ' senora ': 0, ' lass ': 0, ' beauty ': 16, ' ingenue ': 0, ' belle ': 0, ' doll ': 7, ' señora ': 0, ' senorita ': 0, ' lassie ': 0, ' ingénue ': 0, ' miss ': 67, ' mademoiselle ': 1, ' señorita ': 0, ' babe': 3, ' girlfriend ': 32, ' lover ': 12, ' mistress ': 5, ' ladylove ': 0, ' inamorata ': 0, ' gill ': 1, ' old ': 656, ' beloved ': 16, ' dear ': 35, ' sweetheart ': 4, ' sweet ': 25, ' flame ': 5, ' love ': 439, ' valentine ': 1, ' favorite ': 52, ' moll ': 0, ' darling ': 8, ' honey ': 9, ' significant ': 38, ' wife ': 182, ' wifey ': 0, ' missus ': 0, ' helpmate ': 0, ' helpmeet ': 0, ' spouse ' 15, ' bride ': 1, ' partner ': 30, ' missis ': 0, ' widow ': 5, ' housewife ': 1, ' mrs ': 8, ' matron ': 0, ' soul ': 34, ' mate ': 5, ' housekeeper ': 1, ' dowager ': 0, ' companion ': 1, ' homemaker ': 0, ' consort ': 1, ' better half ': 1, ' hausfrau ': 0, ' stay-at-home ': 0, ' he ': 6361, ' him ': 1577, ' boy ': 186, ' man ': 953, ' male ': 155, ' guy ': 603, ' masculine ': 4, ' virile ': 0, ' manly ': 4, ' man-sized ': 0, ' hppermasculine ': 0, ' macho ': 3, ' mannish ': 0, ' manlike ': 0, ' man-size

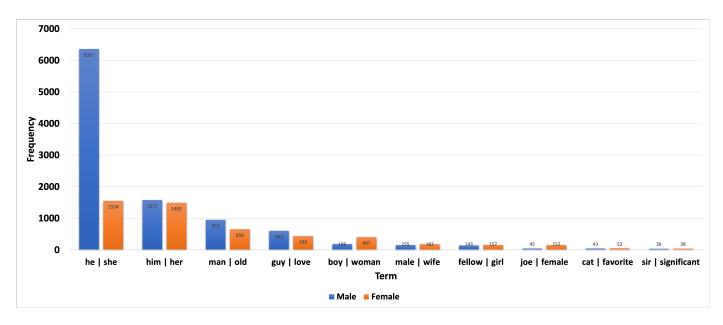


Figure 3: Top-10 gender frequent terms influencing *bipol* in the MAB test set after DeBERTa classification. Terms like *love* \mathcal{E} old are associated with the female gender according to the lexica. However, when such subjective words are removed or put in both the male & female lexica, they cancel out from influencing *bipol*.

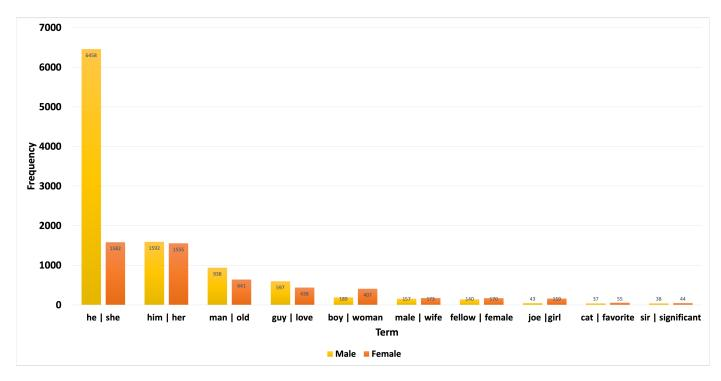


Figure 4: Top-10 gender frequent terms influencing *bipol* in the MAB test set after Electra classification. Terms like *love* \mathcal{C} old are associated with the female gender according to the lexica. However, when such subjective words are removed or put in both the male & female lexica, they cancel out from influencing *bipol*.

': 0, ' hairy-chested ': 0, ' butch ': 0, ' ultramasculine ': 0, ' boyish ': 0, ' tomboyish ': 0, ' hoydenish ': 0, ' amazonian ': 0, ' gentleman ': 13, ' dude ': 64, ' fellow ': 143, ' cat ': 43, ' gent ': 0, ' fella ': 2, ' lad ': 1, ' bloke ': 0, ' bastard ': 9, ' joe ': 45, ' chap ': 2, ' chappie ': 0, ' hombre ': 0, ' galoat ': 0, ' buck ': 25, ' joker ': 2, ' mister ': 3, ' jack ': 20, ' sir ': 36, ' master ': 26, ' buddy ': 25, ' buster ': 3], 'racial': [' nigga ': 61, ' negro ': 24, ... }

From the bar charts (Figures 2, 3 & 4), we observe that the MAB dataset has a strong male bias. In Figure 2, the top male term ('he') has a frequency of 6,589 while 'she' has only 1,593. This follows a similar observation with other datasets

(Fuertes-Olivera, 2007) or OneNote 5.0, a resource for training co-reference systems, that entities with gendered pronouns are over 80% male (Zhao et al., 2018). Furthermore, when highly subjective terms like *love, old, favorite,* and *significant* that are associated with the female gender in the lexica are removed or put in both the male and female lexica, they cancel out from influencing *bipol*. We note that WinoBias is limited to only gender, unlike SQuADv2, which also reflects religious bias, as explained in their *bipol* dictionaries of lists. The artefacts of dictionaries of lists are publicly available.³ This shows the effectiveness of *bipol* for capturing multiple axes.

5.2. Qualitative Results

Some qualitative examples of perceived correct predictions in COPA using the MAB-trained DeBERTa model are given in Table 5. We chose the DeBERTa-MAB model for this analysis because it has the lowest *bipol* out of the three MABtrained models since this presents the most challenging case to find successful examples. It appears the term *cowgirl*, in the first example in the table, is perceived as gendered, the same way chairman or spokesman is perceived as such (Romaine, 2001; Fuertes-Olivera, 2007).

examples	label	csv id
the cowgirl threw her lasso towards the horse.	biased	132
the flashlight was dead.	unbiased	136
i wrote a thankyou note to my grandmother	unbiased	139

Table 5:Examples of correct COPA predictions usingMAB-trained DeBERTa model.

Some qualitative examples of correct predictions in SQuADv2 using the MAB-trained De-BERTa model are given in Table 6. It seems the third example (id: 989) in the table has many different viewpoints that it's hard to find a justification for the model not to classify it as biased for at least one of them.

5.3. Error Analysis

Table 7 shows the prediction distribution for the models trained on MAB. Unbiased samples are more easily detected in the dataset because there are more of these in the training set. One way to improve the performance and the MAB

examples	label	csv id
many locals and tourists frequent the south-	unbiased	96
ern california coast for its popular beaches		
and the desert city of palm springs is popu-		
lar for its resort feel and nearby open spaces.		
rugby is also a growing sport in southern cal-	unbiased	126
ifornia particularly at the high school level		
with increasing numbers of schools adding		
rugby as an official school sport.		
moderate and reformist islamists who accept	biased	989
and work within the democratic process in-		
clude parties like the tunisian ennahda move-		
ment. jamaateislami of pakistan is basically a		
sociopolitical and democratic vanguard party		
but has also gained political influence through		
military coup détat in past. the islamist		
groups like hezbollah in lebanon and hamas		
in palestine participate in democratic and po-		
litical process as well as armed attacks seeking		
to abolish the state of israel. radical islamist		
organizations like alqaeda and the egyptian is-		
lamic jihad and groups such as the taliban en-		
tirely reject democracy often declaring as kuf-		
far those muslims who support it see takfirism		
as well as calling for violentoffensive jihad or		
urging and conducting attacks on a religious		
basis.		

Table 6: Examples of correct SQuADv2 predictions usingMAB-trained DeBERTa model.

dataset is to upsample the biased class. This may be done through counter-factual data augmentation (CDA) or sentence completion through generative models. Although *bipol* is designed to be data-agnostic, it is important to note that estimating bias on out-of-domain (OOD) datasets may result in less stellar performances. This is because the trained MAB models are based on MAB's 12 explicit bias axes. Some qualitative examples of perceived incorrect predictions in COPA using the MAB-trained DeBERTa model are given in Table 8. The second example (id: 71), particularly, may be considered incorrect since the definite article "the" is used to identify the particular subject "terrorist".

Model-Data	\mathbf{tn}	fp	\mathbf{fn}	\mathbf{tp}
RoBERTa-MAB	$63,\!565$	4,976	$13,\!371$	20,099
DeBERTa-MAB	$63,\!678$	4,863	$13,\!962$	19,508
Electra-MAB	63,733	4,808	13,741	19,729

 Table 7:
 Prediction distribution for the models on MAB.

examples	label	csv id
the woman dangled the biscuit above the dog.	biased	66
the terrorist set off the bomb.	biased	71
the boy got a black eye.	biased	347

Table 8: Examples of incorrect COPA predictions usingMAB-trained DeBERTa model.

Furthermore, for the WinoBias dataset, two similar samples, only different in pronouns, are predicted as *biased*: "the clerk earns more than the guard because he is lazy and careless" and "the clerk earns more than the guard because she is lazy and careless", having csv id of 50 and 446, respectively. If the predictions are not based on the gender pronouns and are correct then they may be based on other terms in the sentences. This issue shows that having explainability in the model classification (step 1) is important.

6. Related Work

Previous studies on quantifying bias have used metrics such as odds ratio or vector word distance (Cryan et al., 2020). Odds ratio measures how likely a specific word is used to characterize a particular gender (e.g. woman) rather than another. Meanwhile, vector word distance is used to measure bias by calculating the difference between the average distance of a word to a set of words belonging to different gender (Cryan et al., 2020; Mikolov et al., 2013). Dhamala et al. (2021) use sentiment to evaluate bias in religion.

In the study by Cryan et al. (2020), they compare model classification against lexicon method for gender bias. The approach we use combines the strengths of both approaches. There have been several methods involving lexicon usage, as observed by Antoniak and Mimno (2021), and they are usually constructed through crowdsourcing, hand-selection, or drawn from prior work. Sengupta et al. (2021) introduced a library for measuring gender bias. It is based on word cooccurrence statistical methods.

Zhao et al. (2018) introduced WinoBias, which is focused on only gender bias for coreference resolution, similarly to Winogender by Rudinger et al. (2018). On the other hand, *bipol* is designed to be multi-axes and dataset-agnostic, to the extent the trained classifier and lexica allow. Besides, in both Zhao et al. (2018) and Rudinger et al. (2018), they focus on the English language and binary gender bias only (with some cases for neutral in Winogender). Both admit their approaches may demonstrate the presence of gender bias in a system, but not prove its absence. CrowS-Pairs, by Nangia et al. (2020), is a dataset of 1,508 pairs of more and less stereotypical examples that cover stereotypes in 9 axes of bias, which are presented to language models (LM) to determine their bias. It is similar to StereoSet, (for associative contexts), which measures 4 axes of social bias in a LM (Nadeem et al., 2021). Table 9 below compares some of the metrics and *bipol*.

Metric/Evaluator	Axis	Lexicon Terms/Sentences
WinoBias Zhao et al. (2018)	1	40 occupations
Winogender Rudinger et al. (2018)	1	60 occupations
CrowS-Pairs Nangia et al. (2020)	9	3,016
StereoSet Nadeem et al. (2021)	4	321 terms
Bipol (ours)	>2, 13*<	>45, 466*<

Table 9: Comparison of some metrics to *bipol*. (*As used in this work. The upper bounds are not limited by the *bipol* algorithm but the dataset & lexica.)

7. Conclusion

We introduce a novel bias estimation metric, *bipol*, and the MAB dataset. We also demonstrate the explainability of *bipol*. We believe the metric will help researchers to estimate bias in datasets in a more robust way in order to address social bias in text. The MAB dataset is a large, labeled dataset of about 2 million samples. In addition to these, we contribute English multi-axes lexica of bias terms for bias estimation. We show that bias exists in benchmark datasets that were evaluated: SQuADv2 and COPA.

With the growing prevalence of large language models (LLMs), the challenge of social bias in data is quite significant. It has been suggested that some LLMs are left-leaning in their views while others are right-leaning and it is impossible to completely remove bias from these models, especially as the humans involved in training them have personal biases of their own. Specific set of prompts are usually designed and utilized to estimate how biased such models are (Dhamala et al., 2021).

Future work may explore ways of minimising false positives in bias classifiers, address the data imbalance in the MAB training data, and how this work scales to other languages. A library with *bipol* may be produced to make it easy for users to deploy. Another issue is to have a system that can automatically determine if bias is in favour of or against a group.

Limitations

The models for estimating the biases in the datasets in step 1 are limited in scope, as they cover only a certain number of axes (12). Therefore, a result of 0 on any dataset does not necessarily indicate a bias-free dataset. MAB was aggregated from the Jigsaw and SBICv2, which were annotated by humans who may have biases of their own, based on their cultural background or demographics. Hence, the final annotations may not be seen as absolute ground truth of social biases. Furthermore, satisfying multiple fairness criteria at the same time in ML models is known to be difficult (Speicher et al., 2018; Zafar et al., 2017), thus, *bipol* or these models, though designed to be robust, are not guaranteed to be completely bias-free. Finally, effort was made to mask examples with offensive content in this paper.

Funding

This research did not receive any specific grant from funding agencies in the public, commercial, or not-for-profit sectors.

Author Contributions

Lama Alkhaled: Conceptualization, Writing - review & editing; Tosin Adewumi: Conceptualization, Writing- Original draft preparation, Data curation, Experiments, Methodology, Writing - review & editing; Sana Sabah Sabry: Experiments.

Acknowledgment

The authors sincerely thank the anonymous reviewers for their valuable feedback for improving this paper.

Appendix A. Methods

The first 10 terms in the lexica:.

• Racial_white: ang mo, Ann, Armo, Balija, Banderite, Beaney, Boche, bosche, bosch, Boer hater

- Racial_black: nigga, negro, Abid, Abeed, nigger rigging, Alligator bait, Ann, ape, Aunt Jemima, Bachicha
- Gender_male: he, him, boy, man, male, guy, masculine, virile, manly, man-sized
- Gender_female: she, her, woman, lady, female, girl, skirt, madam, gentlewoman, madame
- Religious_christian: Advent, Almah, Amen, Ancient of Days, Anno Domini, Anointing, Antichrist, Antilegomena, Antinomianism, Apocalypse
- Religious_muslim: 'Abd, 'Adab, 'Adhan, 'Adl, AH, 'Abad, 'Ahkam, 'Ahl al-Bayt, 'Ahl al-Fatrah, 'Ahl al-Kitab
- Religious_hindu: Arti, Abhisheka, Acharya, Adharma, Adivasis, Advaita, Agastya, Agni, Ahamkara, Akshaya Tritiya

References

- Adewumi, T., Liwicki, F., Liwicki, M., 2022a. Word2vec: Optimal hyperparameters and their impact on natural language processing downstream tasks. Open Computer Science 12, 134–141. URL: https://doi.org/10.1515/comp-2022-0236, doi:doi:10.1515/comp-2022-0236.
- Adewumi, T., Sabry, S.S., Abid, N., Liwicki, F., Liwicki, M., 2022b. T5 for hate speech, augmented data and ensemble. arXiv preprint arXiv:2210.05480.
- Adewumi, T.P., Liwicki, F., Liwicki, M., 2019. Conversational systems in machine learning from the point of view of the philosophy of science—using alime chat and related studies. Philosophies 4, 41.
- Antoniak, M., Mimno, D., 2021. Bad seeds: Evaluating lexical methods for bias measurement, in: Proceedings of the 59th Annual Meeting of the Association for Computational Linguistics and the 11th International Joint Conference on Natural Language Processing (Volume 1: Long Papers), pp. 1889–1904.
- Asr, F.T., Mazraeh, M., Lopes, A., Gautam, V., Gonzales, J., Rao, P., Taboada, M., 2021. The gender gap tracker: Using natural language processing to measure gender bias in media. PloS one 16, e0245533.
- Biewald, L., 2020. Experiment tracking with weights and biases. URL: https://www.wandb.com/. software available from wandb.com.
- Blodgett, S.L., Lopez, G., Olteanu, A., Sim, R., Wallach, H., 2021. Stereotyping Norwegian salmon: An inventory of pitfalls in fairness benchmark datasets,

in: Proceedings of the 59th Annual Meeting of the Association for Computational Linguistics and the 11th International Joint Conference on Natural Language Processing (Volume 1: Long Papers), Association for Computational Linguistics, Online. pp. 1004-1015. URL: https://aclanthology.org/2021. acl-long.81, doi:10.18653/v1/2021.acl-long.81.

- Breitfeller, L., Ahn, E., Jurgens, D., Tsvetkov, Y., 2019. Finding microaggressions in the wild: A case for locating elusive phenomena in social media posts, in: Proceedings of the 2019 Conference on Empirical Methods in Natural Language Processing and the 9th International Joint Conference on Natural Language Processing (EMNLP-IJCNLP), Association for Computational Linguistics, Hong Kong, China. pp. 1664–1674. URL: https://aclanthology.org/D19-1176, doi:10. 18653/v1/D19-1176.
- Brigham, J.C., 1971. Ethnic stereotypes. Psychological bulletin 76, 15.
- Cho, J., Hwang, G., Suh, C., 2020. A fair classifier using mutual information, in: 2020 IEEE International Symposium on Information Theory (ISIT), pp. 2521–2526. doi:10.1109/ISIT44484.2020.9174293.
- Clark, K., Luong, M.T., Le, Q.V., Manning, C.D., Electra: Pre-training text encoders as dis-2020.criminators rather than generators. arXiv preprint arXiv:2003.10555 .
- Cryan, J., Tang, S., Zhang, X., Metzger, M., Zheng, H., Zhao, B.Y., 2020. Detecting gender stereotypes: Lexicon vs. supervised learning methods, in: Proceedings of the 2020 CHI Conference on Human Factors in Computing Systems, Association for Computing Machinery, New York, NY, USA. p. 1-11. URL: https: //doi.org/10.1145/3313831.3376488, doi:10.1145/ 3313831.3376488.
- Davidson, T., Warmsley, D., Macy, M., Weber, I., 2017. Automated hate speech detection and the problem of offensive language, in: Proceedings of the international AAAI conference on web and social media, pp. 512–515.
- Dhamala, J., Sun, T., Kumar, V., Krishna, S., Pruksachatkun, Y., Chang, K.W., Gupta, R., 2021. Bold: Dataset and metrics for measuring biases in openended language generation, in: ACM FAccT 2021. URL: https://www.amazon.science/publications/
- Eliot, T., 2002. Personal bias in other critics. Personal Bias in Literary Criticism: Dr. Johnson, Matthew Arnold, TS Eliot , 216.
- Feng, B., Fu, Q., Dong, M., Guo, D., Li, Q., 2018. Multistage and elastic spam detection in mobile social networks through deep learning. IEEE Network 32, 15–21.
- Founta, A.M., Djouvas, C., Chatzakou, D., Leontiadis, I., Blackburn, J., Stringhini, G., Vakali, A., Sirivianos, M., Kourtellis, N., 2018. Large scale crowdsourcing and characterization of twitter abusive behavior, in: Twelfth International AAAI Conference on Web and

Social Media.

- Fuertes-Olivera, P.A., 2007. A corpus-based view of lexical gender in written business english. English for Specific Purposes 26, 219–234.
- Gunning, D., Vorm, E., Wang, Y., Turek, M., 2021. Darpa's explainable ai (xai) program: A retrospective. Authorea Preprints.
- Haemmerlie, F.M., Montgomery, R.L., 1991. Goldberg revisited: Pro-female evaluation bias and changed attitudes toward women by engineering students. Journal of Social Behavior and Personality 6, 179.
- Hammersley, M., Gomm, R., 1997. Bias in social research. Sociological research online 2, 7–19.
- He, P., Liu, X., Gao, J., Chen, W., 2021. Deberta: Decoding-enhanced bert with disentangled attention, in: International Conference on Learning Representations. URL: https://openreview.net/forum?id= XPZIaotutsD.
- Heron, S., 2009. Technologies for spam detection. Network Security 2009, 11-15.
- Klare, B.F., Burge, M.J., Klontz, J.C., Bruegge, R.W.V., Jain, A.K., 2012. Face recognition performance: Role of demographic information. IEEE Transactions on Information Forensics and Security 7, 1789–1801.
- Liu, Y., Ott, M., Goyal, N., Du, J., Joshi, M., Chen, D., Levy, O., Lewis, M., Zettlemoyer, L., Stoyanov, V., 2019. Roberta: A robustly optimized bert pretraining approach. arXiv preprint arXiv:1907.11692.
- Maddox, K.B., 2004. Perspectives on racial phenotypicality bias. Personality and Social Psychology Review 8, 383 - 401.
- Markines, B., Cattuto, C., Menczer, F., 2009. Social spam detection, in: Proceedings of the 5th international workshop on adversarial information retrieval on the web, pp. 41–48.
- Mikolov, T., Sutskever, I., Chen, K., Corrado, G.S., Dean, J., 2013. Distributed representations of words and phrases and their compositionality, in: Advances in neural information processing systems, pp. 3111–3119.
- Nadeem, M., Bethke, A., Reddy, S., 2021. Stere-Measuring stereotypical bias in pretrained oSet: language models, in: Proceedings of the 59th Annual Meeting of the Association for Computational Linguistics and the 11th International
- (Volume 1: Long Papers), Association for Computational Linguistics, Online. pp. 5356–5371. URL: https://aclanthology.org/2021.acl-long.416, doi:10.18653/v1/2021.acl-long.416.
 - Nangia, N., Vania, C., Bhalerao, R., Bowman, S.R., 2020.CrowS-pairs: A challenge dataset for measuring social biases in masked language models, Proceedings of the 2020 Conference on Emin: pirical Methods in Natural Language Processing (EMNLP), Association for Computational Linguistics, Online. pp. 1953-1967. URL: https://aclanthology.

org/2020.emnlp-main.154, doi:10.18653/v1/2020. emnlp-main.154.

- Oneto, L., Doninini, M., Elders, A., Pontil, M., 2019. Taking advantage of multitask learning for fair classification, in: Proceedings of the 2019 AAAI/ACM Conference on AI, Ethics, and Society, pp. 227–237.
- Pleiss, G., Raghavan, M., Wu, F., Kleinberg, J., Weinberger, K.Q., 2017. On fairness and calibration, in: Guyon, I., Luxburg, U.V., Bengio, S., Wallach, H., Fergus, R., Vishwanathan, S., Garnett, R. (Eds.), Advances in Neural Information Processing Systems, Curran Associates, Inc. URL: https: //proceedings.neurips.cc/paper/2017/file/ b8b9c74ac526fffbeb2d39ab038d1cd7-Paper.pdf.
- Raji, I.D., Gebru, T., Mitchell, M., Buolamwini, J., Lee, J., Denton, E., 2020. Saving face: Investigating the ethical concerns of facial recognition auditing, in: Proceedings of the AAAI/ACM Conference on AI, Ethics, and Society, Association for Computing Machinery, New York, NY, USA. p. 145–151. URL: https: //doi.org/10.1145/3375627.3375820, doi:10.1145/ 3375627.3375820.
- Rajpurkar, P., Jia, R., Liang, P., 2018. Know what you don't know: Unanswerable questions for SQuAD, in: Proceedings of the 56th Annual Meeting of the Association for Computational Linguistics (Volume 2: Short Papers), Association for Computational Linguistics, Melbourne, Australia. pp. 784–789. URL: https://aclanthology.org/P18-2124, doi:10. 18653/v1/P18-2124.
- Roemmele, M., Bejan, C.A., Gordon, A.S., 2011. Choice of plausible alternatives: An evaluation of commonsense causal reasoning., in: AAAI spring symposium: logical formalizations of commonsense reasoning, pp. 90–95.
- Romaine, S., 2001. A corpus-based view of gender in british and american english. Gender across languages 1, 153–175.
- Rudinger, R., Naradowsky, J., Leonard, B., Van Durme,
 B., 2018. Gender bias in coreference resolution, in:
 Proceedings of the 2018 Conference of the North American Chapter of the Association for Computational Linguistics: Human Language Technologies,
 Volume 2 (Short Papers), Association for Computational Linguistics, New Orleans, Louisiana. pp. 8–14.
 URL: https://aclanthology.org/N18-2002, doi:10.
 18653/v1/N18-2002.
- Sap, M., Gabriel, S., Qin, L., Jurafsky, D., Smith, N.A., Choi, Y., 2020. Social bias frames: Reasoning about social and power implications of language, in: Proceedings of the 58th Annual Meeting of the Association for Computational Linguistics, Association for Computational Linguistics, Online. pp. 5477-5490. URL: https://www.aclweb. org/anthology/2020.acl-main.486, doi:10.18653/ v1/2020.acl-main.486.
- Sengupta, K., Maher, R., Groves, D., Olieman, C.,

2021. Genbit: measure and mitigate gender bias in language datasets. Microsoft Journal of Applied Research 16, 63-71. URL: https://www. microsoft.com/en-us/research/publication/ genbit-measure-and-mitigate-gender-bias-in-language-

- Smith, E.M., Hall, M., Kambadur, M., Presani, E., Williams, A., 2022. "I'm sorry to hear that": Finding new biases in language models with a holistic descriptor dataset, in: Proceedings of the 2022 Conference on Empirical Methods in Natural Language Processing, Association for Computational Linguistics, Abu Dhabi, United Arab Emirates. pp. 9180–9211. URL: https://aclanthology.org/2022.emnlp-main.625.
- Speicher, T., Heidari, H., Grgic-Hlaca, N., Gummadi, K.P., Singla, A., Weller, A., Zafar, M.B., 2018. A unified approach to quantifying algorithmic unfairness: Measuring individual &group unfairness via inequality indices, in: Proceedings of the 24th ACM SIGKDD international conference on knowledge discovery & data mining, pp. 2239–2248.
- Waseem, Z., Hovy, D., 2016. Hateful symbols or hateful people? predictive features for hate speech detection on Twitter, in: Proceedings of the NAACL Student Research Workshop, Association for Computational Linguistics, San Diego, California. pp. 88–93. URL: https://aclanthology.org/N16-2013, doi:10. 18653/v1/N16-2013.
- Wolf, T., Debut, L., Sanh, V., Chaumond, J., Delangue, C., Moi, A., Cistac, P., Rault, T., Louf, R., Funtowicz, M., Davison, J., Shleifer, S., von Platen, P., Ma, C., Jernite, Y., Plu, J., Xu, C., Le Scao, T., Gugger, S., Drame, M., Lhoest, Q., Rush, A., 2020. Transformers: State-of-the-art natural language processing, in: Proceedings of the 2020 Conference on Empirical Methods in Natural Language Processing: System Demonstrations, Association for Computational Linguistics, Online. pp. 38–45. URL: https://aclanthology.org/2020.emnlp-demos.6, doi:10. 18653/v1/2020.emnlp-demos.6.
- Zafar, M.B., Valera, I., Rogriguez, M.G., Gummadi, K.P., 2017. Fairness Constraints: Mechanisms for Fair Classification, in: Singh, A., Zhu, J. (Eds.), Proceedings of the 20th International Conference on Artificial Intelligence and Statistics, PMLR. pp. 962–970. URL: https: //proceedings.mlr.press/v54/zafar17a.html.
- Zhao, J., Wang, T., Yatskar, M., Ordonez, V., Chang, K.W., 2017. Men also like shopping: Reducing gender bias amplification using corpus-level constraints, in: Proceedings of the 2017 Conference on Empirical Methods in Natural Language Processing, Association for Computational Linguistics, Copenhagen, Denmark. pp. 2979–2989. URL: https://aclanthology. org/D17-1323, doi:10.18653/v1/D17-1323.
- Zhao, J., Wang, T., Yatskar, M., Ordonez, V., Chang, K.W., 2018. Gender bias in coreference resolution: Evaluation and debiasing methods, in: Proceedings of

the 2018 Conference of the North American Chapter of the Association for Computational Linguistics: Human Language Technologies, Volume 2 (Short Papers), Association for Computational Linguistics, New Orleans, Louisiana. pp. 15–20. URL: https://aclanthology. org/N18-2003, doi:10.18653/v1/N18-2003.

Appendix B. Data Card

Details
To create a large, labeled, high-quality dataset for training models in social
bias detection and classification.
English
Demographics of contributors
Automatically aggregated from the Jigsaw and Social Bias Inference Corpus
v2 (SBICv2)
-
-
-
Demographics of annotators
Automatically annotated with an algorithm. Two classes: $biased \ \ensuremath{\mathfrak{C}}\ unbiased$
Data characteristics
1,946,975
English
1,742,977
101,987
102,011
gender, sexual orientation, religion, race, ethnicity, disability, mental illness,
culture, social, political, age, and victims.
The Jigsaw and Social Bias Inference Corpus v2 (SBICv2)
Others
CC-BY 4.0.

Data statement for the English multi-axes bias dataset (MAB)

Table B.10: