JIA-HONG HUANG, University of Amsterdam, The Netherlands MODAR ALFADLY, King Abdullah University of Science and Technology, KSA BERNARD GHANEM, King Abdullah University of Science and Technology, KSA MARCEL WORRING, University of Amsterdam, The Netherlands

#### ABSTRACT

Deep neural networks have been critical in the task of Visual Question Answering (VQA), with research traditionally focused on improving model accuracy. Recently, however, there has been a trend towards evaluating the robustness of these models against adversarial attacks. This involves assessing the accuracy of VQA models under increasing levels of noise in the input, which can target either the image or the proposed query question, dubbed the main question. However, there is currently a lack of proper analysis of this aspect of VQA. This work proposes a new method that utilizes semantically related questions, referred to as basic questions, acting as noise to evaluate the robustness of VQA models. It is hypothesized that as the similarity of a basic question to the main question decreases, the level of noise increases. To generate a reasonable noise level for a given main question, a pool of basic questions is ranked based on their similarity to the main question, and this ranking problem is cast as a *LASSO* optimization problem. Additionally, this work proposes a novel robustness measure,  $R_{score}$ , and two basic question datasets to standardize the analysis of VQA model robustness. The experimental results demonstrate that the proposed evaluation method effectively analyzes the robustness of VQA models. Moreover, the experiments show that in-context learning with a chain of basic questions can enhance model accuracy.

#### **ACM Reference Format:**

Jia-Hong Huang, Modar Alfadly, Bernard Ghanem, and Marcel Worring. 2023. Improving Visual Question Answering Models through Robustness Analysis and In-Context Learning with a Chain of Basic Questions. 1, 1 (April 2023), 28 pages. https://doi.org/10.1145/ nnnnnnn.nnnnnn

#### **1 INTRODUCTION**

Visual Question Answering (VQA) is a complex computer vision task that involves providing an algorithm with a natural language question relating to an image and requiring it to produce a natural language answer for that particular question-image pair. In recent times, numerous VQA models [1, 3, 4, 7, 9, 16, 18, 39, 43, 51, 54, 56, 62, 72, 75, 78] have been proposed to address this challenge. The primary performance metric used to evaluate these models is accuracy.

The research community has begun to acknowledge that accuracy alone is not a sufficient metric to assess model performance [36, 37]. In addition to accuracy, models should also be robust, meaning their output should not be

© 2023 Association for Computing Machinery.

Authors' addresses: Jia-Hong Huang, University of Amsterdam, Amsterdam, The Netherlands, j.huang@uva.nl; Modar Alfadly, King Abdullah University of Science and Technology, Makkah, KSA, modar.alfadly@kaust.edu.sa; Bernard Ghanem, King Abdullah University of Science and Technology, Makkah, KSA, bernard.ghanem@kaust.edu.sa; Marcel Worring, University of Amsterdam, Amsterdam, The Netherlands, m.worring@uva.nl.

Permission to make digital or hard copies of all or part of this work for personal or classroom use is granted without fee provided that copies are not made or distributed for profit or commercial advantage and that copies bear this notice and the full citation on the first page. Copyrights for components of this work owned by others than ACM must be honored. Abstracting with credit is permitted. To copy otherwise, or republish, to post on servers or to redistribute to lists, requires prior specific permission and/or a fee. Request permissions from permissions@acm.org.

significantly affected by minor *perturbations* or *noise* added to the input. This includes replacing words with similar words, phrases, or sentences in input questions, or slightly altering pixel values in the image. The analysis of model robustness and training of robust models is a rapidly growing research topic for deep learning models applied to images [8, 15, 81]. However, to the best of our knowledge, an acceptable and standardized method for measuring robustness in VQA models does not currently exist.

To establish a measure of robustness, we note that the ultimate goal for VQA models is to perform comparably to humans. When presented with a question or a highly similar question, humans typically provide the same or a very similar answer. This phenomenon has been reported in psychology research [70]. In this work, we designate the input question as the main question and define a basic question as a question that is semantically similar to the main question. If we add or replace some words or phrases in the main question with semantically similar entities, the VQA model should output the same or a very similar answer. This is illustrated in Figure 1, and we consider these added entities as small perturbations or noise to the input. The model is considered robust if it produces the same answer. As studying robustness necessitates the analysis of VQA model accuracy under varying noise levels, we require a method for quantifying the level of noise for a given question. We posit that a basic question with a higher similarity score to the main question introduces less noise when added to the main question, and vice versa. Inspired by this idea, we present a novel method for measuring the robustness of VQA models, as illustrated in Figure 2. The method comprises two modules: a VQA model and a Noise Generator. The Noise Generator accepts a plain text main question (MQ) and a plain text basic question dataset (BQD) as input. It begins by ranking the basic questions in BQD based on their similarity to MQ using a text similarity ranking method. We measure the robustness of the VQA model by comparing its accuracy with and without generated noise at different noise levels. We propose a robustness measure Rscore to evaluate performance.

When considering the similarity between a main question and a basic question, there are various measures that can be used to produce a score. These scores then determine the ranking of the basic questions. Text similarity metrics like BLEU (BiLingual Evaluation Understudy) [64] are commonly used to compute the overlap between two texts, but they cannot effectively capture the semantic meaning of the text. As a result, rankings based on these metrics may not accurately reflect the similarity between questions. To enhance the quality of question ranking, we introduce a new method formulated using *LASSO* optimization and compare it with commonly used textual similarity measures. We evaluate the effectiveness of our method by ranking our proposed Basic Question Datasets (BQDs), including the General Basic Question Dataset (GBQD) and Yes/No Basic Question Dataset (YNBQD). We also examine the robustness of six pre-trained state-of-the-art VQA models [4, 7, 39, 51] and compare the results obtained from our proposed *LASSO* ranking method with other metrics in BQD ranking through extensive experiments. The experimental results indicate the effectiveness of our proposed method and demonstrate that in-context learning with a chain of basic questions improves the model's accuracy.

It is crucial to emphasize that commonly used textual similarity measures are not effective in controlling the noise level in basic question (BQ) rankings. Consequently, conducting a robustness analysis becomes extremely challenging. However, our proposed *LASSO* basic question ranking method is highly efficient in quantifying and controlling the intensity of the injected noise level. This approach empowers us to evaluate the robustness of VQA models under various noise levels and explore their performance accurately. This paper presents several contributions to the field of Visual Question Answering (VQA):

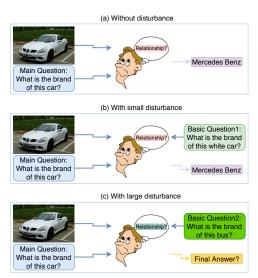


Fig. 1. This figure (Figure 1) is inspired by Deductive Reasoning in Human Thinking [70] and illustrates how humans behave when subjected to multiple questions about a specific topic. In cases (a) and (b), the person might have the same answer "Mercedes Benz" in mind for both cases. However, in case (c), the person would start to consider the relationships among the provided questions and candidate answers to form the final answer, which may differ from the final answer in cases (a) and (b). When given more basic questions, the person would need to consider all the possible relationships among the questions and answer candidates. These relationships can be very complex, especially when the additional basic questions have low similarity scores to the main question, which can mislead the person. In such cases, the extra basic questions act as large disturbances. It is important to note that the relationships and final answer in cases (a) and (b) could be the same but different from the case (c). To help clarify these relationships, we have used different colors in the figure.

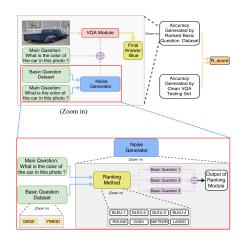
- We introduce two datasets of basic questions, which can be used to evaluate the robustness of VQA models. These datasets are made publicly available.
- We propose a novel method for measuring the robustness of VQA models and apply it to six state-of-the-art models. Our method can generate noise levels of varying strength and quantifies the impact of this noise on model performance.
- We introduce a new text similarity ranking method based on *LASSO* optimization and demonstrate its superiority over seven popular similarity metrics. This method can effectively rank basic questions according to their similarity to a main question.
- We adopt an in-context learning perspective to explore how basic questions, *i.e.*, chain-of-question, can enhance the performance of VQA models.

The rest of this paper is structured as follows. In Section 2, we provide an overview of the related works. In Section 3, we describe the details of our proposed method and demonstrate how to use it to measure the robustness of VQA models. Furthermore, in Sections 4 and 5, we present various analyses on our proposed General Basic Question Dataset (GBQD) and Yes/No Basic Question Dataset (YNBQD) [24]. Finally, in Section 6, we compare the robustness and accuracy performance of state-of-the-art VQA models.

#### Relations to our previous work

This paper builds upon our previous work, which was presented as an oral paper at the Thirty-Third AAAI Conference on Artificial Intelligence (AAAI-2019) [24], and presents several improvements. Firstly, we propose a framework, depicted in Figure 7, and a threshold-based criterion, outlined in Algorithm 1, to leverage basic questions (BQs) for analyzing the robustness of the HieCoAtt VQA model [51]. Secondly, we adopt an in-context learning perspective to demonstrate how BQs can enhance the performance of the HieCoAtt VQA model. Thirdly, we emphasize the necessity of preprocessing question sentences for our proposed LASSO ranking method, which ensures its correct functioning. Finally, we present an extended experiment on YNBQD. The current paper is a fully restructured and rewritten version of our previous work and incorporates these new contributions.

Fig. 2. The proposed method for measuring the robustness of VQA models. Our proposed method is based on the "Accuracy Generated by Ranked Basic Question Dataset" and "Accuracy Generated by Clean VQA Testing Set", which are combined to generate the Rscore, our proposed measure of robustness. The upper part of the figure depicts the VQA Module and Noise Generator, which are the two main components of our method. The lower part of the figure shows a detailed view of the Noise Generator. Our method allows for the use of two different Basic Question Datasets, GBQD and YNBQD, and eight different question ranking methods. If new datasets or ranking methods become available in the future, they can be incorporated into our method. The output of the Noise Generator is the concatenation of three ranked basic questions. "⊕" denotes the direct concatenation of basic questions.



#### 2 RELATED WORK

In recent years, VQA has emerged as a captivating and challenging task, attracting significant attention from researchers in various fields, such as natural language processing (NLP), computer vision, and machine learning. A wide range of approaches has been proposed to tackle this task, as evidenced by a growing body of literature [1–3, 9, 40, 43, 46, 51, 53, 56, 57, 63, 66, 72, 75, 80, 86, 89]. In this paper, we review related works from different perspectives, such as sentence evaluation metrics, models' accuracy and robustness, and datasets.

#### Sentence Evaluation Metrics

Various sentence evaluation metrics have been widely adopted in different tasks, such as video/image captioning [27–30, 32, 84] and text summarization [6]. In this paper, we leverage commonly used metrics to measure the similarity between BQ and MQ. BLEU (BiLingual Evaluation Understudy) [64] is a widely used metric for machine translation, based on precision. However, its effectiveness has been questioned by some studies [13, 45]. METEOR [5], on the other hand, is based on the harmonic mean of unigram precision and recall, and it can handle stemming and synonym matching. It has been proposed as a solution to some of the problems found with BLEU and produces a better correlation with translations by human experts. While METEOR evaluates the correlation at the sentence and segment level, BLEU looks for correlations at the corpus level. ROUGE (Recall Oriented Understudy of Gisting Evaluation) [47] is another recall-based metric that is popular in the text summarization community. It tends to reward longer sentences with higher recall. CIDEr [76], a consensus-based metric, rewards a sentence for being similar to the majority of descriptions written by human experts and is often used in the image captioning community. It extends existing metrics with *tf-idf* weights of *n*-grams between a candidate sentence and a reference sentence. However, CIDEr can be inefficient for natural language sentence evaluation, as it may weigh unnecessary parts of the sentence and lead to ineffective scores. In our experiments, we use all of the above metrics along with our proposed *LASSO* ranking approach to rank BQs and compare their performance.

#### **Evaluating Image Captioning**

Several techniques commonly used in image captioning tasks have also been applied to the VQA task [14, 38, 77, 82]. For instance, in [14], the authors utilize a language model to combine a set of possible words detected in multiple regions of the input image and generate a corresponding description. In [77], a convolutional neural network model is Manuscript submitted to ACM

used to extract high-level image features, which are then given to an LSTM unit as the first input. In [82], an algorithm is proposed to generate a word at each time step by focusing on local image regions related to the predicted word at the current time step. The authors of [38] suggest a deep neural network model to learn how to embed language and visual information into a common multimodal space. Furthermore, while BLEU is a commonly used metric to evaluate image captioning results, it may not be the most appropriate metric to assess the quality of the captions due to its inherent limitations.

#### **Evaluating Visual Question Answering**

VQA is a multimodal task, involving two types of inputs with different modalities: the question sentence and the image. Researchers have focused on modeling the interactions between the two different embedding spaces in several ways. For instance, bilinear interaction between two embedding spaces has been shown to be successful in deep learning for fine-grained classification and multimodal language modeling in previous works such as [40, 49]. Other methods proposed to compute the outer product between visual and textual features, such as Multimodal Compact Bilinear (MCB) pooling [16], or parameterize the full bilinear interactions between image and question sentence embedding spaces, as in Multimodal Low-rank Bilinear (MLB) pooling [39]. An alternative method proposed in [7] efficiently parameterizes the bilinear interactions between textual and visual representations, and shows that MCB and MLB are special cases of their proposed method. Some researchers exploit Recurrent Neural Networks (RNN) and Convolutional Neural Networks (CNN) to build a question generation algorithm in [68], and RNN to combine the word and image features for the VQA task in [17, 56, 57]. The authors of [52] have tried to exploit convolutions to group the neighboring features of word and image, while the authors of [63] use Gated Recurrent Unit (GRU) [10] to encode an input question and introduce a dynamic parameter layer in their CNN model, where the weights of the model are adaptively predicted by the embedded question features. However, to the best of our knowledge, no existing VQA method has been evaluated by a robustness-based dataset, since such a dataset does not exist.

#### **Robustness of Neural Network Models**

Several recent works (e.g., [8, 12, 15, 19, 21–24, 31, 33, 36, 37, 50, 79, 81, 83]) have explored the issue of deep learning model robustness from an image or text perspective. In [8, 15], the authors analyze model robustness by adding noise or perturbations to images and observing their impact on predicted results. The authors of [59] provide theoretical evidence for a strong relationship between small curvature and large robustness, proposing an efficient regularizer that encourages small curvatures and leads to significant boosts in neural network robustness. While most existing works focus on adding noise to the image input, our work instead focuses on adding noise to the text input [24]. Specifically, we consider the semantically related BQs of a given MQ as a type of noise for the MQ, using these BQs to evaluate the robustness of VQA models.

# **Datasets for Visual Question Answering**

Recently, several VQA datasets focused on accuracy have been proposed. The first dataset is DAQUAR (DAtaset for QUestion Answering on Real-world images) [53], containing around 12.5*k* manually annotated question-answer pairs for approximately 1449 indoor scenes [73]. The original DAQUAR dataset provides only one ground truth answer per question, but additional answers are collected by the authors of [57]. Three other VQA datasets based on MS-COCO [48] are subsequently proposed: [4, 17, 69]. In [69], existing image caption generation annotations are transformed into question-answer pairs using a syntactic parser [42] and hand-designed rules. VQA [4], another popular dataset, includes approximately 614*k* questions about the visual content of 205*k* real-world images, along with 150*k* questions based on 50*k* abstract scenes. The VQA dataset provides 10 answers for each image, and the test set answers have

not been released due to the VQA challenge workshop. In [17], approximately 158k images are annotated with 316k Chinese question-answer pairs and their English translations. Visual Madlibs [85] is introduced to simplify VQA model performance evaluation by introducing a multiple-choice question-answering task. In this task, the VQA model chooses one of four provided answers based on a given image and prompt, eliminating ambiguity in answer candidates. The performance of different VQA models is measured using a simple accuracy metric. However, the holistic reasoning required by VQA models based on the given images in this task remains challenging for machines, despite the simple evaluation. Automatic and simple performance evaluation metrics have been incorporated into building the VQA dataset [53-55]. The Visual7W dataset, developed by the authors [89], contains over 330k natural language questionanswer pairs based on the Visual Genome dataset [44]. Unlike other datasets such as VQA and DAQUAR, the Visual Genome dataset focuses on answering the six Ws (what, where, when, who, why, and how) with a text-based sentence. Visual7W builds upon this foundation by including extra correspondences between questions and answers, as well as requiring answers that locate objects. Multiple-choice answers, similar to those in Visual Madlibs [85], are also included. Additionally, the authors of [61] have proposed Xplore-M-Ego, a dataset of images with natural language queries, a media retrieval system, and collective memories. Xplore-M-Ego focuses on a dynamic, user-centric scenario where answers are conditioned not only on the question, but also on the geographical position of the questioner. Another related task is video question answering, which requires understanding long-term relations in videos. The authors of [88] have proposed a task that involves filling in blanks in captions associated with videos, requiring inference of the past, present, and future across a diverse range of video descriptions data from movies [71, 74, 88], cooking videos [67], and web videos [35]. However, these datasets are accuracy-based and cannot evaluate the robustness of VQA models. In this study, we propose robustness-based datasets GBQD and YNBQD to address this issue.

#### 3 METHODOLOGY

This section presents our proposed method, which aims to analyze the robustness of pre-trained VQA models using a set of BQs generated with different metrics. First, we discuss how we embed questions and use various ranking methods, including BLEU-1, BLEU-2, BLEU-3, BLEU-4, ROUGE, CIDEr, METEOR, and our proposed *LASSO* ranking method, to create BQs. Next, we explain how we evaluate the robustness of six state-of-the-art VQA models using these BQs. The method consists of two main components: the VQA module, which includes the model under analysis, and the Noise Generator, which generates noise for a given main question using the ranking methods. Our hypothesis, as introduced in the previous section, is that an accurately ranked set of BQs should lead to decreasing accuracy of the VQA model. To facilitate the discussion, we introduce some basic notations for our method. The overall approach is illustrated in Figure 2.

# **Question Encoding**

The first step in our method is the embedding of the question sentences. Let  $w_i^1, ..., w_i^N$  be the words in question  $q_i$ , with  $w_i^t$  denoting the *t*-th word for  $q_i$  and  $\mathbf{x}_i^t$  denoting the *t*-th word embedding for  $q_i$ . Various text encoders such as Word2Vec [58], GloVe [65], and Skip-thoughts [41] are commonly used in natural language processing [25, 26]. Since we aim to generate BQs that are semantically similar to the given MQ, we need an encoder that can accurately capture the meaning of a sentence. Among these options, Skip-thoughts is particularly suited for this task because it focuses on capturing the semantic relationships between words within a sentence. Therefore, we use Skip-thoughts to embed the questions in this paper. The Skip-thoughts model utilizes an RNN encoder with GRU activations to map an English sentence, denoted by  $q_i$ , to a feature vector  $\mathbf{v} \in \mathbf{R}^{4800}$ . We encode all the training and validation questions from the Manuscript submitted to ACM

VQA dataset [4] into a matrix  $\mathbf{A}$ , where each column represents a Skip-thoughts embedded basic question candidate. In our approach, we use  $\mathbf{b}$  to represent the Skip-thoughts encoded main question.

At each time step, the question encoder generates a hidden state  $\mathbf{h}_i^t$ . This state can be viewed as the representation of the sequence  $\{w_i^1, ..., w_i^t\}$ . As such, the final hidden state  $\mathbf{h}_i^N$  represents the entire sequence  $\{w_i^1, ..., w_i^t, ..., w_i^N\}$ , which corresponds to a question sentence in our case. To simplify the presentation, we omit the index *i* and use the following sequential equations to encode a question:

$$\mathbf{r}^t = \sigma(\mathbf{U}_r \mathbf{h}^{t-1} + \mathbf{W}_r \mathbf{x}^t) \tag{1}$$

$$\mathbf{z}^t = \sigma(\mathbf{U}_z \mathbf{h}^{t-1} + \mathbf{W}_z \mathbf{x}^t) \tag{2}$$

$$\bar{\mathbf{h}}^t = \tanh(\mathbf{U}(\mathbf{r}^t \odot \mathbf{h}^{t-1}) + \mathbf{W}\mathbf{x}^t)$$
(3)

$$\mathbf{h}^{t} = \mathbf{z}^{t} \odot \bar{\mathbf{h}}^{t} + (1 - \mathbf{z}^{t}) \odot \mathbf{h}^{t-1}, \tag{4}$$

where the matrices of weight parameters are denoted by  $\mathbf{U}_r$ ,  $\mathbf{U}_z$ ,  $\mathbf{W}_r$ ,  $\mathbf{W}_z$ ,  $\mathbf{U}$  and  $\mathbf{W}$ , respectively. At the time step t,  $\mathbf{\tilde{h}}^t$  represents the state update,  $\mathbf{r}^t$  is the reset gate, and  $\mathbf{z}^t$  is the update gate. The symbol  $\odot$  denotes an element-wise product, and the activation function is denoted by  $\sigma$ . Note that  $\mathbf{h}^t = 0$  for t = 0.

# Level-controllable Noise Generator

According to the assumption mentioned in the *Introduction*, generating level-controllable noise, *i.e.*, BQ, will involve similarity-based ranking. However, existing textual similarity measures such as BLEU, CIDEr, METEOR, and ROUGE are not effective in capturing semantic similarity. To address this issue, we propose a new optimization-based ranking method in this work. We cast the problem of generating BQs that are similar to an MQ as a *LASSO* optimization problem. By embedding all the main questions and the basic question candidates using Skip-thoughts, *LASSO* modeling enables us to determine a sparse number of basic questions that are suitable to represent the given main question. The *LASSO* model can be expressed as follows:

$$\min_{\mathbf{x}} \frac{1}{2} \|\mathbf{A}\mathbf{x} - \mathbf{b}\|_{2}^{2} + \lambda \|\mathbf{x}\|_{1},$$
(5)

where  $\lambda$  denotes a tradeoff parameter that controls the quality of BQs.

To create our basic question dataset (BQD), we combine the unique questions from the training and validation datasets of the popular VQA dataset [4], and use the testing dataset as our main question candidates. However, to ensure effective *LASSO* modeling, we must preprocess the question sentences by ensuring that none of the main questions are already present in our basic question dataset. If any main questions are already in the BQD, it will result in an unhelpful ranking. Since we are encouraging sparsity, all other questions will be neglected with a similarity score of zero.

# BQ Generation by LASSO-based Ranking Method

In this subsection, we outline the procedure for using the *LASSO*-based ranking method to generate basic questions corresponding to a given main question, as illustrated in Figure 2. To obtain the sparse solution  $\mathbf{x}$ , we solve the *LASSO* optimization problem, with the elements of  $\mathbf{x}$  representing the similarity scores between the main question  $\mathbf{b}$  and each corresponding BQ in  $\mathbf{A}$ . The BQ candidates are embedded using Skip-thoughts, and the top-*k* BQs for a given MQ are selected based on the ranking of scores in  $\mathbf{x}$ . Higher similarity scores indicate greater similarity between the BQ and the MQ, and vice versa. Moreover, we note that VQA models tend to perform best on yes/no questions, which are comparatively simple. Consequently, we also generate a Yes/No Basic Question dataset using the aforementioned basic question generation approach for further experiments.

Details of the Proposed Basic Question Dataset for Robustness Analysis and In-context Learning

We recognize that the size of the basic question dataset plays a crucial role in the effectiveness of the noise generation method. Generally, having a larger dataset increases the likelihood of finding similar questions to any given main question. With this in mind, we propose two large-scale basic question datasets, the General Basic Question Dataset and the Yes/No Basic Question Dataset, using the *LASSO*-based ranking method. We set k = 21 to limit the number of top-ranked BQs to avoid having similarity scores that are too low. As a result, we obtain the ranked BQs of 244, 302 testing question candidates.

To analyze the robustness and enable in-context learning [11, 20, 34, 87] for VQA models, we utilize the proposed General and Yes/No BQ datasets, which are structured as {Image, MQ, 21 (BQ + corresponding similarity score)}. These datasets comprise 81, 434 images from the testing images of MS COCO dataset [48] and 244, 302 main questions from the testing questions of VQA dataset (open-ended task) [4], respectively. We generate the corresponding similarity scores of General and Yes/No BQ by our *LASSO* ranking approach. Our General and Yes/No basic questions are extracted from the validation and training questions of the VQA dataset (open-ended task). In total, our GBQD and YNBQD contain 5, 130, 342 (General BQ + corresponding similarity score) tuples and 5, 130, 342 (Yes/No BQ + corresponding similarity score) tuples.

### Analyzing Robustness Using General and Yes/No Basic Questions with Rscore

To evaluate the robustness of a VQA model, it is important to measure how its accuracy is affected when its input is corrupted with noise. This noise can take various forms, such as random, structured, or semantically related to the final task. In VQA, the input consists of an MQ-image pair, and the noise can be introduced into both components. When injecting noise into the question, it is important to maintain some contextual semantics to ensure the measure is informative, rather than introducing misspellings or randomly changing or dropping words. In this study, we propose a novel measure of robustness for VQA by introducing semantically relevant noise to the questions, with the ability to control the level of noise.

The VQA dataset [4] provides both open-ended and multiple-choice tasks for evaluation, with the latter requiring the selection of an answer from 18 candidates. For the former, the answer can be any phrase or word. In both cases, accuracy is used as the evaluation metric, as it is considered to reflect human consensus. We adopt the accuracy measure as defined in [4]:

$$\operatorname{Accuracy}_{VQA} = \frac{1}{N} \sum_{i=1}^{N} \min\left\{\frac{\sum_{t \in T_i} \mathbb{I}[a_i = t]}{3}, 1\right\},\tag{6}$$

where  $\mathbb{I}[\cdot]$  is an indicator function, while *N* is the total number of examples.  $a_i$  is the predicted answer, and  $T_i$  is the answer set of the *i*<sup>th</sup> image-question pair. For a predicted answer to be considered correct, it must have the agreement of at least three annotators. When the predicted answer is incorrect, the score depends on the total number of agreements.

$$Acc_{di} = \left| Acc_{vqa} - Acc_{bqd} \right|,\tag{7}$$

where  $Acc_{vqa}$  and  $Acc_{bqd}$  are calculated based on Equation (6).

To assess the robustness of a VQA model, we begin by computing its accuracy on the clean VQA dataset [4], denoted by  $Acc_{vqa}$ . We then introduce noise into each question-answer pair by appending the top-ranked *k* BQs to the original question MQ, and re-evaluate the model's accuracy on this noisy input, denoted by  $Acc_{bqd}$ . Next, we compute the absolute difference between  $Acc_{vqa}$  and  $Acc_{bqd}$  using Equation (7) to obtain  $Acc_{di}$ , which we use to compute the robustness score  $R_{score}$ . The parameters *t* and *m* in Equation (8) represent the tolerance and maximum robustness limit,

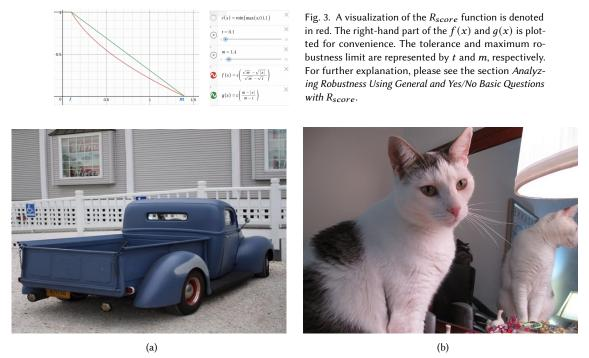


Fig. 4. Image "(a)" corresponds to Table 1-(a). Image "(b)" corresponds to Table 1-(b).

respectively. We aim to make the score sensitive to small differences in  $Acc_{di}$ , but only above *t*, and less sensitive for larger differences, but only below *m*. Therefore,  $R_{score}$  is designed to smoothly decrease from 1 to 0 as  $Acc_{di}$  varies from *t* to *m*, with the rate of change transitioning from exponential to sublinear within the range [*t*, *m*].

$$R_{score} = clamp_0^1 \left( \frac{\sqrt{m} - \sqrt{Acc_{di}}}{\sqrt{m} - \sqrt{t}} \right)$$
(8)

$$clamp_{a}^{b}(x) = \max\left(a, \min\left(b, x\right)\right),\tag{9}$$

where  $0 \le t < m \le 100$ . To provide a better understanding, we present a visualization of the  $R_{score}$  function in Figure 3.

# 4 EXPERIMENTS

This section presents the implementation details and experiments performed to validate and analyze the proposed method.

#### Dataset.

We performed experiments on the GBQD, YNBQD, and VQA datasets [4]. The VQA dataset is based on the MS COCO dataset [48] and comprises 248, 349 training, 121, 512 validation, and 244, 302 testing questions. Each question in the VQA dataset has ten associated answers annotated by different individuals on AMT (Amazon Mechanical Turk). Nearly 90% of the answers have a single word, and 98% of the answers are no more than three words long. Please refer to the *Details of the Proposed Basic Question Dataset for Robustness Analysis and In-context Learning* section for further Manuscript submitted to ACM

		-
BQ ID	Similarity Score	BQ
01	0.295	How old is the truck?
02	0.240	How old is this car?
03	0.142	How old is the vehicle?
04	0.120	What number is the car?
05	0.093	What color is the car?
06	0.063	How old is the bedroom?
07	0.063	What year is the car?
08	0.037	Where is the old car?
09	0.033	How old is the seat?
10	0.032	How old is the cart?
11	0.028	What make is the blue car?
12	0.028	How old is the golden retriever?
13	0.024	What is beneath the car?
14	0.022	Is the car behind him a police car?
15	0.020	How old is the pilot?
16	0.017	How old are you?
17	0.016	How old is the laptop?
18	0.016	How old is the television?
19	0.015	What make is the main car?
20	0.015	What type and model is the car?
21	0.015	What is lifting the car?

(a) "MQ: How old is the car?" and image "(a)" in Figure 4.

BQ ID	Similarity Score	BQ
01	0.281	Where is the cat sitting on?
02	0.108	What is this cat sitting on?
03	0.055	What is cat sitting on?
04	0.053	What is the cat on the left sitting on?
05	0.050	What is the giraffe sitting on?
06	0.047	What is the cat sitting in the car?
07	0.046	That is the black cat sitting on?
08	0.042	What is the front cat sitting on?
09	0.041	What is the cat perched on?
10	0.041	What's the cat sitting on?
11	0.037	What is the cat leaning on?
12	0.035	What object is the cat sitting on?
13	0.029	What is the doll sitting on?
14	0.023	How is the cat standing?
15	0.022	What is the cat setting on?
16	0.022	What is the cat walking on?
17	0.021	What is the iPhone sitting on?
18	0.021	What is the cat napping on?
19	0.020	What is the dog sitting at?
20	0.018	What is the birds sitting on?
21	0.018	What is the sitting on?

(b) "MQ: What is the cat sitting on?" and image "(b)" in Figure 4.

Table 1. "MQ: How old is the car?" and image "(a)" corresponds to Figure 4-(a). "MQ: What is the cat sitting on?" and image "(b)" corresponds to Figure 4-(b).

Improving Visual Q	uestion Answer	ing Models through Ro	obustness Analy	sis and In-Context Le	earning with a Chain	of
Basic Questions						11
Teels Teme	Onen Ended	Tack Type	Onen Ended	Task Tone	Onen Ended	

lask lype			Open-Ended lask Type Open-Ended					lask Type			Open-Ende	u					
Method		MUTA	N without A	Attention		Method		MLI	3 with Atte	ntion		Method		HieCo.	Att (Alt,Res	snet200)	
Test Set		d	ev		diff	Test Set		d	ev		diff	Test Set		de	ev		diff
Partition	Other	Num	Y/N	All	All	Partition	Other	Num	Y/N	All	All	Partition	Other	Num	Y/N	All	All
First-dev	37.78	34.93	68.20	49.96	10.20	First-dev	49.31	34.62	72.21	57.12	8.67	First-dev	46.51	36.33	70.41	55.22	6.59
Second-dev	37.29	35.03	65.62	48.67	11.49	Second-dev	48.53	34.84	70.30	55.98	9.81	Second-dev	45.19	36.78	67.27	53.34	8.47
Third-dev	34.81	34.39	62.85	46.27	13.89	Third-dev	48.01	33.95	69.15	55.16	10.63	Third-dev	43.87	36.28	65.29	51.84	9.97
Fourth-dev	34.25	34.29	63.60	46.30	13.86	Fourth-dev	47.20	34.02	69.31	54.84	10.95	Fourth-dev	43.41	36.25	65.94	51.88	9.93
Fifth-dev	33.89	34.66	64.19	46.41	13.75	Fifth-dev	45.85	34.07	68.95	54.05	11.74	Fifth-dev	42.02	35.89	66.09	51.23	10.58
Sixth-dev	33.15	34.68	64.59	46.22	13.94	Sixth-dev	44.61	34.30	68.59	53.34	12.45	Sixth-dev	42.03	36.40	65.66	51.12	10.69
Seventh-dev	32.80	33.99	63.59	45.57	14.59	Seventh-dev	44.71	33.84	67.76	52.99	12.80	Seventh-dev	40.68	36.08	63.49	49.54	12.27
First-std	38.24	34.54	67.55	49.93	10.52	First-std	49.07	34.13	71.96	56.95	8.73	First-std	46.77	35.22	69.66	55.00	7.06
Original-dev	47.16	37.32	81.45	60.16	-	Original-dev	57.01	37.51	83.54	65.79		Original-dev	51.77	38.65	79.70	61.81	-
Original-std	47.57	36.75	81.56	60.45	-	Original-std	56.60	36.63	83.68	65.68	-	Original-std	51.95	38.22	79.95	62.06	-
(a) MUTA	N with	nout A	ttentic	on mod	el	(c) Ml	.B with	n Atter	ition n	nodel		(e) HieC	oAtt (A	lt,Resr	net200	) mode	el
	evalua	tion re	sults.			evaluation results.				evaluation results.							
	Open-Ended																
Task Type	1		Open-Ende	d		Task Type	1		Open-Ende	d		Task Type			Open-Ende	d	
Task Type Method			Open-Ende			Task Type Method			Open-Ende AN with At			Task Type Method			Open-Ende		
		HieC			diff	71			AN with At		diff	/1		de	LSTM Q+I		diff
Method	Other	HieC	oAtt (Alt,V		diff All	Method	Other	MUTA	AN with At		diff All	Method	Other		LSTM Q+I		diff All
Method Test Set	Other 44.44	HieC	oAtt (Alt,V ev	GG19)		Method Test Set	Other 51.51	MUTA	AN with At	tention		Method Test Set	Other 29.24	de	LSTM Q+1 ev	[	
Method Test Set Partition		HieC de Num	oAtt (Alt,V ev Y/N	GG19) All	All	Method Test Set Partition		MUTA d Num	AN with At ev Y/N	tention All	All	Method Test Set Partition		de Num	LSTM Q+1 ev Y/N	All	All
Method Test Set Partition First-dev	44.44	HieC de Num 37.53	oAtt (Alt,V ev Y/N 71.11	GG19) All 54.63	All 5.85	Method Test Set Partition First-dev	51.51	MUT/ d Num 35.62	AN with At ev Y/N 68.72	All 56.85	All 9.13	Method Test Set Partition First-dev	29.24	de Num 33.77	LSTM Q+1 ev Y/N 65.14	All 44.47	All 13.55
Method Test Set Partition First-dev Second-dev Third-dev Fourth-dev	44.44 42.62	HieC de Num 37.53 36.68	VoAtt (Alt,V ev Y/N 71.11 68.67	All 54.63 52.67	All 5.85 7.81	Method Test Set Partition First-dev Second-dev	51.51 49.86	MUT/ dr Num 35.62 34.43	AN with At ev Y/N 68.72 66.18	All 56.85 54.88	All 9.13 11.10	Method Test Set Partition First-dev Second-dev Third-dev Fourth-dev	29.24 28.02	de Num 33.77 32.73	LSTM Q+1 ev Y/N 65.14 62.68	All 44.47 42.75	All 13.55 15.27
Method Test Set Partition First-dev Second-dev Third-dev Fourth-dev Fifth-dev	44.44 42.62 41.60	HieC de Num 37.53 36.68 35.59	VoAtt (Alt,V ev 71.11 68.67 66.28 67.49 65.72	GG19) All 54.63 52.67 51.08	All 5.85 7.81 9.4	Method Test Set Partition First-dev Second-dev Third-dev Fourth-dev Fifth-dev	51.51 49.86 49.15	MUTA de Num 35.62 34.43 34.50	AN with At ev Y/N 68.72 66.18 64.85	All 56.85 54.88 54.00	All 9.13 11.10 11.98 12.63 13.10	Method Test Set Partition First-dev Second-dev Third-dev Fourth-dev Fifth-dev	29.24 28.02 26.32 25.27 24.73	de Num 33.77 32.73 33.10	LSTM Q+1 ev Y/N 65.14 62.68 60.22	All 44.47 42.75 40.97	All 13.55 15.27 17.05
Method Test Set Partition First-dev Second-dev Third-dev Fourth-dev Fifth-dev Sixth-dev	44.44 42.62 41.60 41.09	HieC d Num 37.53 36.68 35.59 35.71	voAtt (Alt,V ev Y/N 71.11 68.67 66.28 67.49 65.72 66.56	GG19) All 54.63 52.67 51.08 51.34 49.99 50.27	All 5.85 7.81 9.4 9.14 10.49 10.21	Method Test Set Partition First-dev Second-dev Third-dev Fourth-dev Fifth-dev Sixth-dev	51.51 49.86 49.15 47.96 47.20 46.48	MUT/ dr Num 35.62 34.43 34.50 34.26	AN with At ev Y/N 68.72 66.18 64.85 64.85 64.72	All 56.85 54.88 54.00 53.35 52.88 52.46	All 9.13 11.10 11.98 12.63 13.10 13.52	Method Test Set Partition First-dev Second-dev Third-dev Fourth-dev Firth-dev Sixth-dev	29.24 28.02 26.32 25.27 24.73 23.90	de Num 33.77 32.73 33.10 31.70 32.63 32.14	LSTM Q+1 ev Y/N 65.14 62.68 60.22 61.56 61.55 61.42	All 44.47 42.75 40.97 40.86	All 13.55 15.27 17.05 17.16 17.32 17.83
Method Test Set Partition First-dev Second-dev Third-dev Fourth-dev Fifth-dev	44.44 42.62 41.60 41.09 39.83	HieC da 37.53 36.68 35.59 35.71 35.55	VoAtt (Alt,V ev 71.11 68.67 66.28 67.49 65.72	GG19) All 54.63 52.67 51.08 51.34 49.99 50.27 48.92	All 5.85 7.81 9.4 9.14 10.49 10.21 11.56	Method Test Set Partition First-dev Second-dev Third-dev Fourth-dev Fifth-dev	51.51 49.86 49.15 47.96 47.20	MUT/ dv 35.62 34.43 34.50 34.26 33.93	AN with At ev Y/N 68.72 66.18 64.85 64.72 64.53	All 56.85 54.88 54.00 53.35 52.88	All 9.13 11.10 11.98 12.63 13.10	Method Test Set Partition First-dev Second-dev Third-dev Fourth-dev Fifth-dev Sixth-dev Seventh-dev	29.24 28.02 26.32 25.27 24.73	da Num 33.77 32.73 33.10 31.70 32.63	LSTM Q+1 ev Y/N 65.14 62.68 60.22 61.56 61.55	All 44.47 42.75 40.97 40.86 40.70	All 13.55 15.27 17.05 17.16 17.32
Method Test Set Partition First-dev Second-dev Third-dev Fourth-dev Sixth-dev Seventh-dev First-std	44.44 42.62 41.60 41.09 39.83 39.60 38.33 44.77	HieC d Num 37.53 36.68 35.59 35.71 35.55 35.99 35.47 36.08	v V/N 71.11 68.67 66.28 67.49 65.72 66.56 64.89 70.67	GG19) All 54.63 52.67 51.08 51.34 49.99 50.27 48.92 54.54	All 5.85 7.81 9.4 9.14 10.49 10.21	Method Test Set Partition First-dev Second-dev Third-dev Fourth-dev Firfth-dev Sixth-dev Sixth-dev Sixth-dev First-std	51.51 49.86 49.15 47.96 47.20 46.48 46.88 51.34	MUT2 0 Num 35.62 34.43 34.50 34.26 33.93 33.90 33.13 35.22	x with At ev Y/N 68.72 66.18 64.85 64.72 64.53 64.72 64.53 64.37 64.10 68.32	All 56.85 54.88 54.00 53.35 52.88 52.46 52.46 52.46 56.66	All 9.13 11.10 11.98 12.63 13.10 13.52	Method Test Set Partition First-dev Second-dev Fourth-dev Fifth-dev Sixth-dev Seventh-dev First-std	29.24 28.02 26.32 25.27 24.73 23.90 22.74 29.68	de Num 33.77 32.73 33.10 31.70 32.63 32.14 31.36 33.76	LSTM Q+1 ev Y/N 65.14 62.68 60.22 61.56 61.55 61.42 60.60 65.09	All 44.47 42.75 40.97 40.86 40.70 40.19 39.21 44.70	All 13.55 15.27 17.05 17.16 17.32 17.83
Method Test Set Partition First-dev Second-dev Fourth-dev Firth-dev Seventh-dev Seventh-dev Seventh-dev Gerst-std Original-dev	44.44 42.62 41.60 41.09 39.83 39.60 38.33 44.77 49.14	HieC Num 37.53 36.68 35.59 35.71 35.55 35.99 35.47 36.08 38.35	v V/N 71.11 68.67 66.28 67.49 65.72 66.56 64.89 70.67 79.63	GG19) All 54.63 52.67 51.08 51.34 49.99 50.27 48.92 54.54 60.48	All 5.85 7.81 9.4 9.14 10.49 10.21 11.56	Method Test Set Partition First-dev Second-dev Third-dev Forth-dev Sixth-dev Sixth-dev Seventh-dev First-std Original-dev	51.51 49.86 49.15 47.96 47.20 46.48 46.88 51.34 56.73	MUT2 0 0 0 0 0 0 0 0 0 0 0 0 0	Y/N           68.72           66.18           64.85           64.72           64.37           64.10           68.32           84.11	All 56.85 54.88 54.00 53.35 52.88 52.46 52.46 52.46 56.66 65.98	All 9.13 11.10 11.98 12.63 13.10 13.52 13.52 9.11	Method Test Set Partition First-dev Second-dev Third-dev Fifth-dev Sixth-dev Sixth-dev Seventh-dev First-std Original-dev	29.24 28.02 26.32 25.27 24.73 23.90 22.74 29.68 43.40	da Num 33.77 32.73 33.10 31.70 32.63 32.14 31.36 33.76 36.46	LSTM Q+1 ev Y/N 65.14 62.68 60.22 61.56 61.55 61.42 60.60 65.09 80.87	All 44.47 42.75 40.97 40.86 40.70 40.19 39.21 44.70 58.02	All 13.55 15.27 17.05 17.16 17.32 17.83 18.81
Method Test Set Partition First-dev Second-dev Third-dev Fourth-dev Sixth-dev Seventh-dev First-std	44.44 42.62 41.60 41.09 39.83 39.60 38.33 44.77	HieC d Num 37.53 36.68 35.59 35.71 35.55 35.99 35.47 36.08	v V/N 71.11 68.67 66.28 67.49 65.72 66.56 64.89 70.67	GG19) All 54.63 52.67 51.08 51.34 49.99 50.27 48.92 54.54	All 5.85 7.81 9.4 9.14 10.49 10.21 11.56 5.78	Method Test Set Partition First-dev Second-dev Third-dev Fourth-dev Firfth-dev Sixth-dev Sixth-dev Sixth-dev First-std	51.51 49.86 49.15 47.96 47.20 46.48 46.88 51.34	MUT2 0 Num 35.62 34.43 34.50 34.26 33.93 33.90 33.13 35.22	x with At ev Y/N 68.72 66.18 64.85 64.72 64.53 64.72 64.53 64.37 64.10 68.32	All 56.85 54.88 54.00 53.35 52.88 52.46 52.46 52.46 56.66	All 9.13 11.10 11.98 12.63 13.10 13.52 13.52 9.11	Method Test Set Partition First-dev Second-dev Fourth-dev Fifth-dev Sixth-dev Seventh-dev First-std	29.24 28.02 26.32 25.27 24.73 23.90 22.74 29.68	de Num 33.77 32.73 33.10 31.70 32.63 32.14 31.36 33.76	LSTM Q+1 ev Y/N 65.14 62.68 60.22 61.56 61.55 61.42 60.60 65.09	All 44.47 42.75 40.97 40.86 40.70 40.19 39.21 44.70	All 13.55 15.27 17.05 17.16 17.32 17.83 18.81
Method Test Set Partition First-dev Second-dev Fourth-dev Firth-dev Seventh-dev Seventh-dev Seventh-dev Gerst-std Original-dev	44.44 42.62 41.60 41.09 39.83 39.60 38.33 44.77 49.14 49.15	HieC dr 37.53 36.68 35.59 35.71 35.55 35.99 35.47 36.08 38.35 36.52	Y/N           71.11           68.67           66.28           67.49           65.72           66.56           64.89           70.67           79.63           79.45	GG19) All 54.63 52.67 51.08 51.34 49.99 50.27 48.92 54.54 60.48 60.32	All 5.85 7.81 9.4 9.14 10.49 10.21 11.56 5.78	Method Test Set Partition First-dev Second-dev Third-dev Forth-dev Sixth-dev Sixth-dev Seventh-dev First-std Original-dev	51.51 49.86 49.15 47.96 47.20 46.48 46.88 51.34 56.73 56.29	MUT2 de Num 35.62 34.43 34.50 34.26 33.93 33.93 33.93 33.13 35.22 38.35 37.47	Y/N           68.72           66.18           64.85           64.72           64.37           64.37           64.31           68.32           84.11           84.04	All 56.85 54.88 54.00 53.35 52.88 52.46 52.46 56.66 65.98 65.77	All 9.13 11.10 11.98 12.63 13.10 13.52 13.52 9.11	Method Test Set Partition First-dev Second-dev Third-dev Fifth-dev Sixth-dev Sixth-dev Seventh-dev First-std Original-dev	29.24 28.02 26.32 25.27 24.73 23.90 22.74 29.68 43.40 43.90	de Num 33.77 32.73 33.10 31.70 32.63 32.14 31.36 33.76 36.46 36.67	EV EV Y/N 65.14 62.68 60.22 61.56 61.55 61.42 60.60 65.09 80.87 80.38	All 44.47 42.75 40.97 40.86 40.70 40.19 39.21 44.70 58.02 58.18	All 13.55 15.27 17.05 17.16 17.32 17.83 18.81 13.48

Table 2. The table shows the six state-of-the-art pretrained VQA models evaluation results on the GBQD and VQA dataset. "-" indicates the results are not available, "-std" represents the accuracy of VQA model evaluated on the complete testing set of GBQD and VQA dataset and "-dev" indicates the accuracy of VQA model evaluated on the partial testing set of GBQD and VQA dataset. In addition,  $diff = Original_{dev_{All}} - X_{dev_{All}}$ , where X is equal to the "First", "Second", etc.

Task Type			Open-Ende	d		Task Type	1		Open-Ende	d		Task Type			Open-Ende	d	
Method		MUTAN	N without A	Attention		Method	MLB with Attention				Method	Method HieCoAtt (Alt,Resnet200)			snet200)		
Test Set		d	ev		diff	Test Set		d	ev		diff	Test Set		d	ev		diff
Partition	Other	Num	Y/N	All	All	Partition	Other	Num	Y/N	All	All	Partition	Other	Num	Y/N	All	All
First-dev	33.98	33.50	73.22	49.96	10.13	First-dev	46.57	32.09	76.60	57.33	8.46	First-dev	44.42	36.39	76.94	56.90	4.91
Second-dev	32.44	34.47	72.22	48.67	11.18	Second-dev	45.83	32.43	75.29	56.47	9.32	Second-dev	43.37	34.99	76.10	55.90	5.91
Third-dev	32.65	33.60	71.76	46.27	11.36	Third-dev	45.17	32.52	74.87	55.99	9.80	Third-dev	42.22	33.97	75.80	55.11	6.70
Fourth-dev	32.77	33.79	71.14	46.30	11.53	Fourth-dev	45.11	32.31	73.73	55.47	10.32	Fourth-dev	42.52	34.21	75.33	55.09	6.72
Fifth-dev	32.46	33.51	70.90	46.41	11.81	Fifth-dev	44.35	31.95	72.93	54.74	11.05	Fifth-dev	42.81	34.69	75.21	55.23	6.58
Sixth-dev	33.02	33.18	69.88	46.22	12.00	Sixth-dev	43.75	31.21	72.03	54.00	11.79	Sixth-dev	42.27	35.16	74.50	54.73	7.08
Seventh-dev	32.73	33.28	69.74	45.57	12.18	Seventh-dev	43.88	32.59	71.99	54.19	11.60	Seventh-dev	41.95	35.14	73.64	54.22	7.59
First-std	34.06	33.24	72.99	49.93	10.43	First-std	46.11	31.46	76.84	57.25	8.43	First-std	44.93	35.59	76.82	57.10	4.96
Original-dev	47.16	37.32	81.45	60.16	-	Original-dev	57.01	37.51	83.54	65.79	-	Original-dev	51.77	38.65	79.70	61.81	-
Original-std	47.57	36.75	81.56	60.45	-	Original-std	56.60	36.63	83.68	65.68	-	Original-std	51.95	38.22	79.95	62.06	-

60.16 Original-std 47.57 36.75 81.56 (a) MUTAN without Attention model evaluation results.

evaluation results.

(c) MLB with Attention model evaluation results.

Task Type			Open-Ende	d		Task Type			Open-Ende	d		Task Type	Open-Ended				
Method	HieCoAtt (Alt,VGG19)					Method		MUTAN with Attention				Method	LSTM Q+I				
Test Set		de	ev		diff	Test Set		d	ev		diff	Test Set		d	ev		diff
Partition	Other	Num	Y/N	All	All	Partition	Other	Num	Y/N	All	All	Partition	Other	Num	Y/N	All	All
First-dev	40.80	30.34	76.92	54.49	5.99	First-dev	43.96	28.90	71.89	53.79	12.19	First-dev	20.49	25.98	68.79	40.91	17.11
Second-dev	39.63	30.67	76.49	53.78	6.70	Second-dev	42.66	28.08	70.05	52.32	13.66	Second-dev	19.81	25.40	68.51	40.40	17.62
Third-dev	39.33	31.12	75.48	53.28	7.20	Third-dev	41.62	29.12	69.58	51.74	14.24	Third-dev	18.58	24.95	68.53	39.77	18.25
Fourth-dev	39.31	29.78	75.12	52.97	7.51	Fourth-dev	41.53	29.30	67.96	51.06	14.92	Fourth-dev	18.50	24.82	67.83	39.43	18.59
Fifth-dev	39.38	29.87	74.96	52.95	7.53	Fifth-dev	40.46	27.66	68.03	50.39	15.59	Fifth-dev	17.68	24.68	67.99	39.09	18.93
Sixth-dev	39.13	30.74	73.95	52.51	7.97	Sixth-dev	40.03	28.44	66.98	49.84	16.14	Sixth-dev	17.29	24.03	67.76	38.73	19.29
Seventh-dev	38.90	31.14	73.80	52.39	8.09	Seventh-dev	39.11	28.41	67.44	49.58	16.40	Seventh-dev	16.93	24.63	67.45	38.50	19.52
First-std	40.88	28.82	76.67	54.37	5.95	First-std	43.55	28.70	71.76	53.63	12.14	First-std	20.84	26.14	68.88	41.19	16.99
Original-dev	49.14	38.35	79.63	60.48	-	Original-dev	56.73	38.35	84.11	65.98	-	Original-dev	43.40	36.46	80.87	58.02	-
Original-std	49.15	36.52	79.45	60.32	-	Original-std	56.29	37.47	84.04	65.77	-	Original-std	43.90	36.67	80.38	58.18	-
(b) Hie	CoAtt (	(Alt,VC	model		(d) MU1	ran w	ith Att	ention	model		(f) LSTM (	Q+I mo	del eva	aluatio	n resu	lts.	

evaluation results.

(e) HieCoAtt (Alt,Resnet200) model

evaluation results.

Table 3. The table shows the six state-of-the-art pretrained VQA models evaluation results on the YNBQD and VQA dataset. "-" indicates the results are not available, "-std" represents the accuracy of VQA model evaluated on the complete testing set of YNBQD and VQA dataset and "-dev" indicates the accuracy of VQA model evaluated on the partial testing set of YNBQD and VQA dataset. In addition,  $diff = Original_{dev_{All}} - X_{dev_{All}}$ , where X is equal to the "First", "Second", etc.

Table 4. This table shows the robustness scores,  $R_{score}$ , of six state-of-the-art VQA models based on GBQD ( $R_{score1}$ ), YN-BQD ( $R_{score2}$ ) and VQA [4] dataset. LQI denotes LSTM Q+I, HAV denotes HieCoAtt (Alt,VGG19), HAR denotes HieCoAtt (Alt,Resnet200), MU denotes MUTAN without Attention, MUA denotes MUTAN with Attention and MLB denotes MLB with Attention. The  $R_{score}$  parameters are (t, m) = (0.05, 20).

Model	LQI	HAV	HAR	MU	MUA	MLB
$R_{score1}$	0.19	0.48	0.45	0.30	0.34	0.36
$R_{score2}$	0.08	0.48	0.53	0.30	0.23	0.37

information on GBQD and YNBQD. To gain a better understanding of the datasets, we provide some examples in Table 1.

#### Setup.

We utilize the Skip-thought Vector to encode all the training and validation questions of the VQA dataset into the columns of  $\mathbf{A} \in \mathbf{R}^{4800 \times 186027}$ , and represent the given main question as  $\mathbf{b} \in \mathbf{R}^{4800}$ . For generating our General and Yes/No BQ Datasets, we set  $\lambda = 10^{-6}$  to ensure a better quality of BQs. We collect only the top 21 ranked General and Yes/No BQs, as similarity scores beyond this limit are insignificant, and use them to create our GBQD and YNBQD. Since many state-of-the-art VQA models are trained under the assumption of a maximum of 26 input words, we divide the 21 top-ranked BQs into seven consecutive partitions, *i.e.*, 21 = 3 \* 7, for robustness analysis, as shown in Table 2 for GBQD and Table 3 for YNBQD. Note that each MQ with three BQs contains a total number of words equal to or less than 26, under this setting.

#### BQ Generation by Popular Text Evaluation Metrics.

In this subsection, we compare the performance of the proposed *LASSO*-based ranking method with the non-*LASSO*-based ranking methods for generating BQs of a given MQ. Specifically, we consider seven popular sentence evaluation metrics [5, 47, 64, 76], including BLEU-1, BLEU-2, BLEU-3, BLEU-4, ROUGE, CIDEr, and METEOR, which are commonly used to measure the similarity score between MQ and BQs. We build a general basic question dataset for each metric following the setup for building the General Basic Question Dataset (GBQD).

#### **Results and Analysis.**

Next, we will present our experimental results and robustness analysis.

(i) Are the rankings of BQs effective? We divide the top 21 ranked BQs into seven partitions, each containing three top-ranked BQs, and observe that the accuracy decreases from the first partition to the seventh partition (Figure 5-(a)-1). Additionally, the accuracy decrement increased from the first partition to the seventh (Figure 5-(a)-2), indicating that the similarity of BQs to the given MQ decreased from the first partition to the seventh (*i.e.*, the noise level increased). These trends are also observed when we use the YNBQD dataset (Figure 5-(b)-1 and Figure 5-(b)-2). These results suggest that the rankings by the proposed *LASSO*-based ranking method are effective. However, the accuracy of the seven similarity metrics ({(*BLEU*1...4, *ROUGE*, *CIDEr*, *METEOR*)}) was much more random and less monotonous from the first partition to the seventh partition to the seventh partition represent much more noise than the ones ranked by the *LASSO*-based ranking method, significantly harming the accuracy of state-of-the-art VQA models. Hence, we conclude that the rankings by these seven sentence similarity metrics are not effective in this context.

(ii) Which VQA model is the most robust? We classify the utilized state-of-the-art VQA models into two distinct groups:: attention-based and non-attention-based, as shown in Table 4. HAV, HAR, MUA, and MLB belong to the attention-based models, while LQI and MU are non-attention-based. Generally, based on Table 4, attention-based VQA Manuscript submitted to ACM

12

Improving Visual Question Answering Models through Robustness Analysis and In-Context Learning with a Chain of Basic Questions

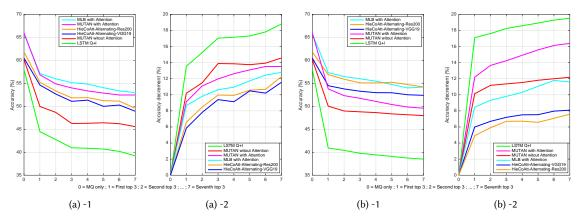


Fig. 5. The figure shows the "accuracy" and "accuracy decrement" of the six state-of-the-art pretrained VQA models evaluated on GBQD, YNBQD and VQA [4] datasets. These results are based on our proposed *LASSO* BQ ranking method. Note that we divide the top 21 ranked GBQs into 7 partitions where each partition contains 3 ranked GBQs; this is in reference to (a)-1 and (a)-2. We also divide the top 21 ranked YNBQs into 7 partitions and each partition contains 3 ranked GBQs; this is in reference to (b)-1 and (b)-2. BQs are acting as noise, so the partitions represent the noises ranked from the least noisy to the noisiest. That is, in this figure the first partition is the least noisy partition and so on. Because the plots are monotonously decreasing in accuracy, or, equivalently, monotonously increasing in accuracy decrement, the ranking is effective. In this figure, "First top 3" represents the first partition, "Second top 3" represents the second partition and so on.

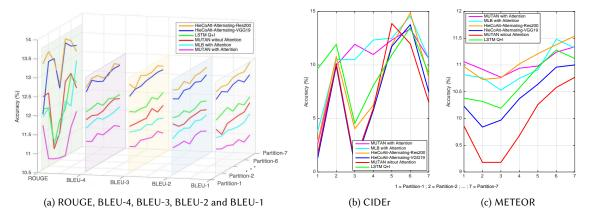


Fig. 6. This figure shows the accuracy of six state-of-the-art pretrained VQA models evaluated on the GBQD and VQA dataset by different BQ ranking methods, BLEU-1, BLEU-2, BLEU-3, BLEU-4, ROUGE, CIDEr and METEOR. In (a), the grey shade denotes BLEU-1, blue shade denotes BLEU-2, orange shade denotes BLEU-3, purple shade denotes BLEU-4 and green shade denotes ROUGE. In this figure, the definition of partitions are same as Figure 5. The original accuracy of the six VQA models can be referred to Table 2-(a), Table 2-(b), etc. To make the figure clear, we plot the results of CIDEr and METEOR in (b) and (c), respectively. Based on this figure and Figure 5 in our paper, our *LASSO* ranking method performance is better than those seven ranking methods.

models are more robust than non-attention-based ones. However, when we examine MU and MUA in Table 4 ( $R_{score2}$ ), the non-attention-based model (MU) is more robust than the attention-based model (MUA). It is worth noting that the only difference between MU and MUA is the attention mechanism. Meanwhile, in Table 4 ( $R_{score1}$ ), MUA is more robust than MU, indicating that the diversity of BQ candidates affects the robustness of attention-based VQA models in some cases. Ultimately, based on the results in Table 4, we conclude that HieCoAtt [51] is the most robust VQA model. The HieCoAtt model employs a co-attention mechanism that repeatedly exploits the text and image information to guide Manuscript submitted to ACM

Fig. 7. Visual Question Answering by Basic Questions (VQABQ) pipeline. Note that in Module 1 all of the training and validation questions are only encoded by Skip-Thought Question Encoder once for generating the Basic Question Matrix. That is, the next input of Skip-Thought Question Encoder is only a new main question. Module 2 is a VQA model which we want to test, and it is the HieCoAtt VQA model in our case. Regarding the input question of the HieCoAtt model, it is the direct concatenation of a given main question with the corresponding selected basic questions based on the Threshold-based Criterion. " $\oplus$ " denotes the direct concatenation of basic questions.

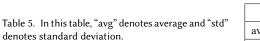
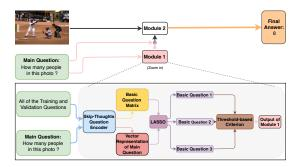


Table 6. The table shows how many BQs are appended. "*X* BQ" means *X* BQs are appended by MQ, where X = 0, 1, 2, 3, and "# Q" denote number of questions.



	score1	score2/score1	score3/score2
avg	0.33	0.61	0.73
std	0.20	0.27	0.21

Opend-Ended Case (Total: 244302 questions)											
	0 BQ 1 BQ 2 BQ 3 BQ										
	(96.84%) (3.07%) (0.09%) (0.00%)										
# Q	236570	7512	211	9							

each other, which enhances the robustness of VQA models [24, 51]. Our experimental results show that HieCoAtt is indeed the most robust VQA model, which motivates us to conduct further experiments on this model.

#### (iii) Could in-context learning through a chain of BQs improve the accuracy of the HieCoAtt model?

Table 4 shows that HieCoAtt is the most robust VQA model and was previously the state-of-the-art model in terms of accuracy [51]. These factors motivate us to conduct an extended experiment and analysis of this model. We propose a framework called Visual Question Answering by Basic Questions (VQABQ) to analyze the HieCoAtt VQA model using selected high-quality BQs, as shown in Figure 7. We use Algorithm 1 to select BQs with good quality based on a threshold-based criterion. In our proposed BQD, each MQ has 21 corresponding BQs with scores and these scores are all between [0 - 1] with the following order:

$$score1 \ge score2 \ge ... \ge score21,$$
 (10)

where we define three thresholds (*s*1, *s*2, and *s*3) for the selection process and only consider the top three ranked BQs. We compute the averages (*avg*) and standard deviations (*std*) for *score*1, *score*2/*score*1, and *score*3/*score*2, (refer to Table 5) and use  $avg \pm std$  as the initial estimation of the thresholds. We find that when *s*1 = 0.60, *s*2 = 0.58, and *s*3 = 0.41, we get the BQs that best help the accuracy of the HieCoAtt VQA model with the MQ-BQs direct concatenation method.

However, Table 6 shows that only around 3.16% of MQs benefit from BQs, with 96.84% of testing questions unable to find the proper BQs to improve the accuracy of the HieCoAtt model. Despite this, based on Table 7, our method still improves the performance of the HieCoAtt model, increasing accuracy from 60.32% to 60.34%, and answering approximately 49 more questions correctly than the original HieCoAtt VQA model [51]. Based on these results, we believe that BQs with good enough quality can help increase the accuracy of the HieCoAtt VQA model using the direct concatenation method.

**The reason why in-context learning with a chain of BQs helps the HieCoAtt model.** By incorporating the chain of BQs into the process of VQA, the performance of the HieCoAtt model can be enhanced. The reason is that BQs are Manuscript submitted to ACM

niecoAit (Ait, VGG19)								
(s1, s2, s3)	(test-dev-acc, Other, Num, Y/N)							
(0.60, 0.58, 0.41)	(60.49, 49.12, 38.43, 79.65)							
(s1, s2, s3)	(test-std-acc, Other, Num, Y/N)							
(0.60, 0.58, 0.41)	(60.34, 49.16, 36.50, 79.49)							
,	(							

HieCoAtt (Alt,VGG19)

Table 7. Evaluation results of HieCoAtt (Alt,VGG19) model improved by Algorithm 1. Note that the original accuracy of HieCoAtt (Alt,VGG19) VQA model for "test-dev-acc" is 60.48 and for "test-std-acc" is 60.32.

#### Algorithm 1 MQ-BQs Concatenation Algorithm

1: ]	Note that s1, s2, s3 are thresholds we can choose.
	procedure MQ-BQs concatenation
3:	if score1 > s1 then
4:	appending the given MQ and BQ1 with the largest score
5:	if score2/score1 > s2 then
6:	appending the given MQ, BQ1, and BQ2 with the second large score
7:	if score3/score2 > s3 then
8:	appending the given MQ, BQ1, BQ2, and BQ3 with the third large score

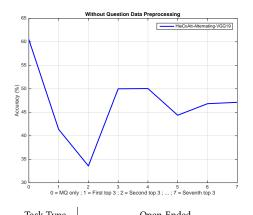
designed to capture the basic semantic concepts of images and questions. By using the BQs in a chain, the model can learn in context and leverage the knowledge gained from the BQs to better understand the input. Furthermore, the use of BQs can overcome the limitations of the HieCoAtt model, which relies heavily on co-attention between the image and question modalities. Co-attention models can struggle with complex questions that require multiple steps to answer, but by incorporating BQs, the model can break down complex questions into simpler sub-questions that it can answer more easily. The chain of BQs also serves as a form of scaffolding, guiding the model towards the correct answer by providing intermediate steps that can help the model reason about the question more effectively. Overall, in-context learning with a chain of BQs can help the HieCoAtt model make more accurate predictions by providing additional information and guidance, especially for complex questions that may be difficult for the model to answer using co-attention alone.

(iv) Is question sentences preprocessing necessary? We propose that preprocessing of question sentences is essential for our proposed *LASSO*-based ranking method. For convenience, we exploit the same HieCoAtt model to demonstrate the claim. In the *Methodology* section, we do the preprocessing question sentences before the sentence embedding. Without question sentences preprocessing, the *LASSO*-based ranking method generates random ranking results. As illustrated in Figure 8, the ranking result jumps randomly due to the lack of question sentences preprocessing. If the proposed method were functioning correctly, the trend of the ranking result should be monotonic, as seen in Figure 5. Therefore, question sentences preprocessing is a necessary step for our proposed *LASSO*-based ranking method to work effectively.

(v) What are the pros and cons of each metric? In order to compare our proposed *LASSO*-based BQ ranking method with other methods, we conduct BQ ranking experiments using seven text similarity metrics on the same BQ candidate dataset. While the performance of these metrics is not satisfactory, they are still used in various works [14, 38, 60, 77, 82] due to their simple implementation. On the other hand, despite its simplicity, our *LASSO*-based ranking method shows quite effective performance. It should be noted that in practice, we will use our proposed datasets directly to test the robustness of VQA models without re-running the *LASSO*-based ranking method, so the computational complexity of the *LASSO*-based ranking method is not an issue in this case.

Fig. 8. This figure demonstrates what is the ranking result of jumping randomly. For convenience, we only take the most robust VQA model, HieCoAtt, to demonstrate the random jump. If we do not have question sentences preprocessing, then the proposed *LASSO* ranking method is ineffective. That is, if we have done the question sentences preprocessing, the trend in this figure should be similar to Figure 5-(a)-1 and Figure 5-(b)-1. In this figure, "MQ only" represents the original query question and "First top 3" represents the second partition and so on. For the detailed numbers, please refer to Table 8.

Table 8. The HieCoAtt (Alt,VGG19) model evaluation results on BQD and VQA dataset [4] without question sentences preprocessing. "-" indicates the results are not available, "-std" means that the VQA model is evaluated by the complete testing set of BQD and VQA dataset, and "-dev" means that the VQA model is evaluated by the partial testing set of BQD and VQA dataset. In addition,  $diff = Original_{dev_{AII}} - X_{dev_{AII}}$ , where X is equal to "First", "Second",..., "Seventh".



Task Type		Open-Ended									
Method		HieCoAtt (Alt,VGG19)									
Test Set		dev									
Partition	Other	Num	Y/N	All	All						
First-dev	33.83	37.19	51.34	41.38	20.43						
Second-dev	15.46	31.42	55.38	33.58	28.23						
Third-dev	35.33	36.53	70.76	50.00	11.81						
Fourth-dev	36.05	36.46	70.05	50.05	11.76						
Fifth-dev	29.89	30.02	65.14	44.37	17.44						
Sixth-dev	35.81	34.48	63.02	46.83	14.98						
Seventh-dev	39.12	34.45	59.84	47.12	14.69						
Original-dev	51.77	38.65	79.70	61.81	-						
Original-std	51.95	38.22	79.95	62.06	-						

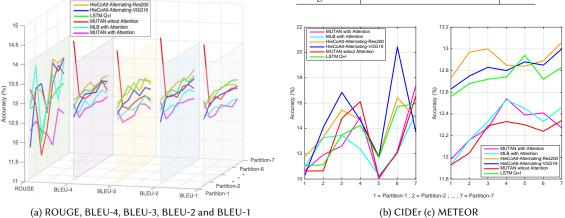


Fig. 9. This figure shows the accuracy of six state-of-the-art pretrained VQA models evaluated on the YNBQD and VQA [4] dataset by different BQ ranking methods, BLEU-1, BLEU-2, BLEU-3, BLEU-4, ROUGE, CIDEr and METEOR. The result in this figure is consistent with the result in Figure 6. Note that in Figure 9-(a), the grey shade denotes BLEU-1, blue shade denotes BLEU-2, orange shade denotes BLEU-3, purple shade denotes BLEU-4 and green shade denotes ROUGE. For more detailed explanation, please refer to the *Extended experiments on YNBQD dataset* subsection.

(vi) What affects the quality of BQs? In our model, the parameter  $\lambda$  plays a crucial role in determining the quality of BQs. After conducting experiments, we have discovered that the value of  $\lambda \in [10^{-6}, 10^{-5}]$  produces satisfactory ranking performance, as demonstrated in Figure 5. We have provided some ranking examples using the *LASSO*-based ranking method in Figure 4 and Table 1 to showcase the quality of BQs when  $\lambda$  is set to  $10^{-6}$ .

(vii) Extended experiments on YNBQD dataset. Although we have conducted BQ ranking experiments using seven different text similarity metrics, *BLEU*<sub>1</sub>...4, *ROUGE*, *CIDEr*, and *METEOR*, on the GBQD dataset, we haven't done the same experiments on the YNBQD dataset. Therefore, we provide the experimental details in this subsection. We extend our experiments to include the YNBQD dataset and used the aforementioned seven metrics to rank the BQs. The definition of partitions in Figure 9 is the same as that in Figure 5. The original accuracy of the six VQA models is given in Table 3-(a) to 3-(f). For convenience, we plot the results of CIDEr and METEOR in Figure 9-(b) and Figure 9-(c), respectively. Based on Figures 9, 6, and 5, we conclude that the proposed *LASSO*-based ranking method outperforms the seven ranking methods on both the YNBQD and GBQD datasets. For detailed experiment results, please refer to Table 2, 3,..., 22.

#### 5 DISCUSSION

In this section, we discuss our findings on the state-of-the-art VQA models among the six models that we tested, namely [4, 7, 39, 51], in various aspects.

#### In the sense of robustness.

Based on Table 4, we can see that the "HieCoAtt (Alt,VGG19)" model achieves the highest  $R_{score1}$  of 0.48, while the "HieCoAtt (Alt,Resnet200)" model has the highest  $R_{score2}$  of 0.53. Therefore, among our six tested VQA models, the "HieCoAtt (Alt,VGG19)" model is the state-of-the-art for GBQD in terms of robustness, while the "HieCoAtt (Alt,Resnet200)" model is the state-of-the-art for YNBQD. On the other hand, the "LSTM Q+I" model performs the worst with the lowest  $R_{score1}$  and  $R_{score2}$ . Generally, we can conclude that attention-based VQA models are more robust than non-attention-based ones.

#### In the sense of accuracy.

Based on the results in Table 2, we can see that the "MUTAN with Attention" model has the highest accuracy of 65.77%, while 'LSTM Q+I" has the lowest accuracy of 58.18%. Thus, we can conclude that the "MUTAN with Attention" model is the state-of-the-art VQA model among the six models tested, in terms of accuracy. These findings also suggest that the attention-based VQA model performs better in terms of accuracy compared to the non-attention-based model.

#### 6 CONCLUSION

In this work, we introduce a novel approach consisting of several components, including the General Basic Question Dataset, Yes/No Basic Question Dataset, and a robustness measure ( $R_{score}$ ) for assessing the robustness of VQA models. Our method is composed of two main modules, the Noise Generator and the VQA module. The former ranks the given BQs, while the latter takes the query, basic questions, and an image as input and generates a natural language answer to the query question about the image. The aim of our proposed method is to serve as a benchmark for aiding the community in developing more accurate *and* robust VQA models. Furthermore, using our proposed General and Yes/No Basic Question Datasets and  $R_{score}$ , we demonstrate that our *LASSO*-based BQ ranking method performs better than most popular text evaluation metrics. Finally, we have presented some new methods for evaluating the robustness of VQA models, which could inspire interesting future work on building robust *and* accurate VQA models.

#### ACKNOWLEDGMENTS

This work is supported by competitive research funding from the University of Amsterdam and King Abdullah University of Science and Technology (KAUST).

#### REFERENCES

- Aishwarya Agrawal, Dhruv Batra, Devi Parikh, and Aniruddha Kembhavi. 2018. Don't just assume; look and answer: Overcoming priors for visual question answering. In Proceedings of the IEEE Conference on Computer Vision and Pattern Recognition. 4971–4980.
- [2] Jacob Andreas, Marcus Rohrbach, Trevor Darrell, and Dan Klein. 2016. Deep compositional question answering with neural module networks. In Proc. IEEE Conf. Comp. Vis. Patt. Recogn.
- [3] Jacob Andreas, Marcus Rohrbach, Trevor Darrell, and Dan Klein. 2016. Neural module networks. In Proceedings of the IEEE Conference on CVPR. 39–48.
- [4] Stanislaw Antol, Aishwarya Agrawal, Jiasen Lu, Margaret Mitchell, Dhruv Batra, C Lawrence Zitnick, and Devi Parikh. 2015. Vqa: Visual question answering. In Proceedings of the IEEE International Conference on Computer Vision. 2425–2433.
- [5] Satanjeev Banerjee and Alon Lavie. 2005. METEOR: An automatic metric for MT evaluation with improved correlation with human judgments. In Proceedings of the acl workshop on intrinsic and extrinsic evaluation measures for machine translation and/or summarization, Vol. 29. 65–72.
- [6] Regina Barzilay and Michael Elhadad. 1999. Using lexical chains for text summarization. Advances in automatic text summarization (1999), 111-121.
- [7] Hedi Ben-younes, Rémi Cadene, Matthieu Cord, and Nicolas Thome. 2017. MUTAN: Multimodal Tucker Fusion for Visual Question Answering. arXiv preprint arXiv:1705.06676 (2017).
- [8] Nicholas Carlini and David Wagner. 2017. Towards evaluating the robustness of neural networks. In Security and Privacy (SP), 2017 IEEE Symposium on. IEEE, 39–57.
- [9] Long Chen, Xin Yan, Jun Xiao, Hanwang Zhang, Shiliang Pu, and Yueting Zhuang. 2020. Counterfactual samples synthesizing for robust visual question answering. In Proceedings of the IEEE/CVF Conference on Computer Vision and Pattern Recognition. 10800–10809.
- [10] Junyoung Chung, Caglar Gulcehre, KyungHyun Cho, and Yoshua Bengio. 2014. Empirical evaluation of gated recurrent neural networks on sequence modeling. arXiv preprint arXiv:1412.3555 (2014).
- [11] Damai Dai, Yutao Sun, Li Dong, Yaru Hao, Zhifang Sui, and Furu Wei. 2022. Why Can GPT Learn In-Context? Language Models Secretly Perform Gradient Descent as Meta Optimizers. arXiv preprint arXiv:2212.10559 (2022).
- [12] Riccardo Di Sipio, Jia-Hong Huang, Samuel Yen-Chi Chen, Stefano Mangini, and Marcel Worring. 2022. The Dawn of Quantum Natural Language Processing. ICASSP (2022).
- [13] Desmond Elliott and Frank Keller. 2013. Image description using visual dependency representations. In Proceedings of the 2013 Conference on Empirical Methods in Natural Language Processing. 1292–1302.
- [14] Hao Fang, Saurabh Gupta, Forrest Iandola, Rupesh K Srivastava, Li Deng, Piotr Dollár, Jianfeng Gao, Xiaodong He, Margaret Mitchell, John C Platt, et al. 2015. From captions to visual concepts and back. In Proceedings of the IEEE Conference on Computer Vision and Pattern Recognition. 1473–1482.
- [15] Alhussein Fawzi, Seyed Mohsen Moosavi Dezfooli, and Pascal Frossard. 2017. A Geometric Perspective on the Robustness of Deep Networks. Technical Report. Institute of Electrical and Electronics Engineers.
- [16] Akira Fukui, Dong Huk Park, Daylen Yang, Anna Rohrbach, Trevor Darrell, and Marcus Rohrbach. 2016. Multimodal Compact Bilinear Pooling for Visual Question Answering and Visual Grounding. In Conference on Empirical Methods in Natural Language Processing (EMNLP).
- [17] Haoyuan Gao, Junhua Mao, Jie Zhou, Zhiheng Huang, Lei Wang, and Wei Xu. 2015. Are you talking to a machine? dataset and methods for multilingual image question. In Advances in Neural Information Processing Systems. 2296–2304.
- [18] Donald Geman, Stuart Geman, Neil Hallonquist, and Laurent Younes. 2015. Visual turing test for computer vision systems. Proceedings of the National Academy of Sciences 112, 12 (2015), 3618–3623.
- [19] Tao Hu, Pascal Mettes, Jia-Hong Huang, and Cees GM Snoek. 2019. Silco: Show a few images, localize the common object. In ICCV. 5067-5076.
- [20] Yushi Hu, Chia-Hsuan Lee, Tianbao Xie, Tao Yu, Noah A Smith, and Mari Ostendorf. 2022. In-context learning for few-shot dialogue state tracking. arXiv preprint arXiv:2203.08568 (2022).
- [21] Jia-Hong Huang. 2017. Robustness Analysis of Visual Question Answering Models by Basic Questions. King Abdullah University of Science and Technology, Master Thesis (2017).
- [22] Jia-Hong Huang, Modar Alfadly, and Bernard Ghanem. 2017. VQABQ: Visual Question Answering by Basic Questions. VQA Challenge Workshop, CVPR (2017).
- [23] Jia-Hong Huang, Modar Alfadly, and Bernard Ghanem. 2018. Robustness Analysis of Visual QA Models by Basic Questions. VQA Challenge and Visual Dialog Workshop, CVPR (2018).
- [24] Jia-Hong Huang, Cuong Duc Dao, Modar Alfadly, and Bernard Ghanem. 2019. A Novel Framework for Robustness Analysis of Visual QA Models. In Proceedings of the Thirty-Third AAAI Conference on Artificial Intelligence, Vol. 33. 8449–8456.
- [25] Jia-Hong Huang, Luka Murn, Marta Mrak, and Marcel Worring. 2021. GPT2MVS: Generative Pre-trained Transformer-2 for Multi-modal Video Summarization. In ICMR. 580–589.
- [26] Jia-Hong Huang and Marcel Worring. 2020. Query-controllable video summarization. In ICMR. 242-250.

- [27] Jia-Hong Huang, Ting-Wei Wu, and Marcel Worring. 2021. Contextualized keyword representations for multi-modal retinal image captioning. In ICMR. 645–652.
- [28] Jia-Hong Huang, Ting-Wei Wu, C-H Huck Yang, Zenglin Shi, I Lin, Jesper Tegner, Marcel Worring, et al. 2022. Non-Local Attention Improves Description Generation for Retinal Images. In WACV. 1606–1615.
- [29] Jia-Hong Huang, Ting-Wei Wu, Chao-Han Huck Yang, and Marcel Worring. 2021. Deep context-encoding network for retinal image captioning. In ICIP. IEEE, 3762–3766.
- [30] Jia-Hong Huang, Ting-Wei Wu, Chao-Han Huck Yang, and Marcel Worring. 2021. Longer Version for" Deep Context-Encoding Network for Retinal Image Captioning". arXiv preprint arXiv:2105.14538 (2021).
- [31] Jia-Hong Huang, Chao-Han Huck Yang, Pin-Yu Chen, Andrew Brown, and Marcel Worring. 2022. Causal video summarizer for video exploration. In 2022 IEEE International Conference on Multimedia and Expo (ICME). IEEE, 1–6.
- [32] Jia-Hong Huang, C-H Huck Yang, Fangyu Liu, Meng Tian, Yi-Chieh Liu, Ting-Wei Wu, I Lin, Kang Wang, Hiromasa Morikawa, Hernghua Chang, et al. 2021. DeepOpht: medical report generation for retinal images via deep models and visual explanation. In WACV. 2442–2452.
- [33] C-H Huck Yang, Fangyu Liu, Jia-Hong Huang, Meng Tian, I-Hung Lin, Yi Chieh Liu, Hiromasa Morikawa, Hao-Hsiang Yang, and Jesper Tegner. 2018. Auto-classification of retinal diseases in the limit of sparse data using a two-streams machine learning model. In ACCV. Springer, 323–338.
- [34] Kazuki Irie, Róbert Csordás, and Jürgen Schmidhuber. 2022. The dual form of neural networks revisited: Connecting test time predictions to training patterns via spotlights of attention. In International Conference on Machine Learning. PMLR, 9639–9659.
- [35] Zhong Ji, Yaru Ma, Yanwei Pang, and Xuelong Li. 2019. Query-aware sparse coding for web multi-video summarization. Information Sciences 478 (2019), 152–166.
- [36] Kushal Kafle and Christopher Kanan. 2017. An Analysis of Visual Question Answering Algorithms. arXiv preprint arXiv:1703.09684 (2017).
- [37] Kushal Kafle and Christopher Kanan. 2017. Visual question answering: Datasets, algorithms, and future challenges. Computer Vision and Image Understanding (2017).
- [38] Andrej Karpathy and Li Fei-Fei. 2015. Deep visual-semantic alignments for generating image descriptions. In Proceedings of the IEEE Conference on CVPR. 3128–3137.
- [39] Jin-Hwa Kim, Kyoung-Woon On, Woosang Lim, Jeonghee Kim, Jung-Woo Ha, and Byoung-Tak Zhang. 2017. Hadamard Product for Low-rank Bilinear Pooling. In 5th International Conference on Learning Representations.
- [40] Ryan Kiros, Ruslan Salakhutdinov, and Richard S Zemel. 2014. Multimodal Neural Language Models.. In Icml, Vol. 14. 595-603.
- [41] Ryan Kiros, Yukun Zhu, Ruslan R Salakhutdinov, Richard Zemel, Raquel Urtasun, Antonio Torralba, and Sanja Fidler. 2015. Skip-thought vectors. In NIPS. 3294–3302.
- [42] Dan Klein and Christopher D Manning. 2003. Accurate unlexicalized parsing. In Proceedings of the 41st Annual Meeting on Association for Computational Linguistics-Volume 1. Association for Computational Linguistics, 423–430.
- [43] Camila Kolling, Martin More, Nathan Gavenski, Eduardo Pooch, Otávio Parraga, and Rodrigo C Barros. 2022. Efficient Counterfactual Debiasing for Visual Question Answering. In Proceedings of the IEEE/CVF Winter Conference on Applications of Computer Vision. 3001–3010.
- [44] Ranjay Krishna, Yuke Zhu, Oliver Groth, Justin Johnson, Kenji Hata, Joshua Kravitz, Stephanie Chen, Yannis Kalantidis, Li-Jia Li, David A Shamma, et al. 2017. Visual genome: Connecting language and vision using crowdsourced dense image annotations. *International Journal of Computer Vision* 123, 1 (2017), 32–73.
- [45] Girish Kulkarni, Visruth Premraj, Sagnik Dhar, Siming Li, Yejin Choi, Alexander C Berg, and Tamara L Berg. 2011. Baby talk: Understanding and generating image descriptions. In Proceedings of the 24th CVPR. Citeseer.
- [46] Ruiyu Li and Jiaya Jia. 2016. Visual Question Answering with Question Representation Update (QRU). In NIPS. 4655-4663.
- [47] Chin-Yew Lin. 2004. Rouge: A package for automatic evaluation of summaries. In Text summarization branches out: Proceedings of the ACL-04 workshop, Vol. 8. Barcelona, Spain.
- [48] Tsung-Yi Lin, Michael Maire, Serge Belongie, James Hays, Pietro Perona, Deva Ramanan, Piotr Dollár, and C Lawrence Zitnick. 2014. Microsoft coco: Common objects in context. In ECCV. Springer, 740–755.
- [49] Tsung-Yu Lin, Aruni RoyChowdhury, and Subhransu Maji. 2015. Bilinear cnn models for fine-grained visual recognition. In Proceedings of the IEEE International Conference on Computer Vision. 1449–1457.
- [50] Yi-Chieh Liu, Hao-Hsiang Yang, C-H Huck Yang, Jia-Hong Huang, Meng Tian, Hiromasa Morikawa, Yi-Chang James Tsai, and Jesper Tegner. 2018. Synthesizing new retinal symptom images by multiple generative models. In ACCV. Springer, 235–250.
- [51] Jiasen Lu, Jianwei Yang, Dhruv Batra, and Devi Parikh. 2016. Hierarchical question-image co-attention for visual question answering. In NIPS. 289–297.
- [52] Lin Ma, Zhengdong Lu, and Hang Li. 2016. Learning to Answer Questions from Image Using Convolutional Neural Network.. In AAAI. 16.
- [53] Mateusz Malinowski and Mario Fritz. 2014. A multi-world approach to question answering about real-world scenes based on uncertain input. In Advances in Neural Information Processing Systems. 1682–1690.
- [54] Mateusz Malinowski and Mario Fritz. 2014. Towards a visual turing challenge. arXiv preprint arXiv:1410.8027 (2014).
- [55] Mateusz Malinowski and Mario Fritz. 2015. Hard to cheat: A turing test based on answering questions about images. arXiv preprint arXiv:1501.03302 (2015).
- [56] Mateusz Malinowski, Marcus Rohrbach, and Mario Fritz. 2015. Ask your neurons: A neural-based approach to answering questions about images. In Proceedings of the IEEE International Conference on Computer Vision. 1–9.

- [57] Mateusz Malinowski, Marcus Rohrbach, and Mario Fritz. 2017. Ask Your Neurons: A Deep Learning Approach to Visual Question Answering. International Journal of Computer Vision (IJCV) (2017).
- [58] Tomas Mikolov, Ilya Sutskever, Kai Chen, Greg S Corrado, and Jeff Dean. 2013. Distributed representations of words and phrases and their compositionality. In NIPS. 3111–3119.
- [59] Seyed-Mohsen Moosavi-Dezfooli, Alhussein Fawzi, Jonathan Uesato, and Pascal Frossard. 2018. Robustness via curvature regularization, and vice versa. arXiv preprint arXiv:1811.09716 (2018).
- [60] Nasrin Mostafazadeh, Ishan Misra, Jacob Devlin, Margaret Mitchell, Xiaodong He, and Lucy Vanderwende. 2016. Generating natural questions about an image. arXiv preprint arXiv:1603.06059 (2016).
- [61] Sreyasi Nag Chowdhury, Mateusz Malinowski, Andreas Bulling, and Mario Fritz. 2016. Xplore-m-ego: Contextual media retrieval using natural language queries. In Proceedings of the 2016 ACM on International Conference on Multimedia Retrieval. ACM, 243–247.
- [62] Hyeonwoo Noh, Paul Hongsuck Seo, and Bohyung Han. 2016. Image question answering using convolutional neural network with dynamic parameter prediction. In Proceedings of the IEEE Conference on CVPR. 30–38.
- [63] Hyeonwoo Noh, Paul Hongsuck Seo, and Bohyung Han. 2016. Image question answering using convolutional neural network with dynamic parameter prediction. In Proceedings of the IEEE Conference on CVPR. 30–38.
- [64] Kishore Papineni, Salim Roukos, Todd Ward, and Wei-Jing Zhu. 2002. BLEU: a method for automatic evaluation of machine translation. In Proceedings of the 40th annual meeting on association for computational linguistics. Association for Computational Linguistics, 311–318.
- [65] Jeffrey Pennington, Richard Socher, and Christopher D Manning. 2014. Glove: Global Vectors for Word Representation.. In EMNLP, Vol. 14. 1532–1543.
- [66] Sahithya Ravi, Aditya Chinchure, Leonid Sigal, Renjie Liao, and Vered Shwartz. 2023. VLC-BERT: Visual Question Answering with Contextualized Commonsense Knowledge. In Proceedings of the IEEE/CVF Winter Conference on Applications of Computer Vision. 1155–1165.
- [67] Michaela Regneri, Marcus Rohrbach, Dominikus Wetzel, Stefan Thater, Bernt Schiele, and Manfred Pinkal. 2013. Grounding action descriptions in videos. Transactions of the Association for Computational Linguistics 1 (2013), 25–36.
- [68] Mengye Ren, Ryan Kiros, and Richard Zemel. 2015. Exploring models and data for image question answering. In Advances in Neural Information Processing Systems. 2953–2961.
- [69] Mengye Ren, Ryan Kiros, and Richard Zemel. 2015. Image question answering: A visual semantic embedding model and a new dataset. Proc. Advances in Neural Inf. Process. Syst 1, 2 (2015), 5.
- [70] Lance J Rips. 1994. The psychology of proof: Deductive reasoning in human thinking. Mit Press.
- [71] Anna Rohrbach, Marcus Rohrbach, Niket Tandon, and Bernt Schiele. 2015. A dataset for movie description. In Proceedings of the IEEE conference on computer vision and pattern recognition. 3202–3212.
- [72] Sasha Sheng, Amanpreet Singh, Vedanuj Goswami, Jose Magana, Tristan Thrush, Wojciech Galuba, Devi Parikh, and Douwe Kiela. 2021. Humanadversarial visual question answering. Advances in Neural Information Processing Systems 34 (2021).
- [73] Nathan Silberman, Derek Hoiem, Pushmeet Kohli, and Rob Fergus. 2012. Indoor segmentation and support inference from rgbd images. Computer Vision–ECCV 2012 (2012), 746–760.
- [74] Makarand Tapaswi, Yukun Zhu, Rainer Stiefelhagen, Antonio Torralba, Raquel Urtasun, and Sanja Fidler. 2016. Movieqa: Understanding stories in movies through question-answering. In Proceedings of the IEEE Conference on Computer Vision and Pattern Recognition. 4631–4640.
- [75] Ramakrishna Vedantam, Karan Desai, Stefan Lee, Marcus Rohrbach, Dhruv Batra, and Devi Parikh. 2019. Probabilistic Neural-symbolic Models for Interpretable Visual Question Answering. arXiv preprint arXiv:1902.07864 (2019).
- [76] Ramakrishna Vedantam, C. Lawrence Zitnick, and Devi Parikh. 2015. CIDEr: Consensus-Based Image Description Evaluation. In The IEEE Conference on Computer Vision and Pattern Recognition (CVPR).
- [77] Oriol Vinyals, Alexander Toshev, Samy Bengio, and Dumitru Erhan. 2015. Show and tell: A neural image caption generator. In Proceedings of the IEEE Conference on CVPR. 3156–3164.
- [78] Qi Wu, Peng Wang, Chunhua Shen, Anthony Dick, and Anton van den Hengel. 2016. Ask me anything: Free-form visual question answering based on knowledge from external sources. In CVPR. 4622–4630.
- [79] Ting-Wei Wu, Jia-Hong Huang, Joseph Lin, and Marcel Worring. 2023. Expert-defined Keywords Improve Interpretability of Retinal Image Captioning. In Proceedings of the IEEE/CVF Winter Conference on Applications of Computer Vision. 1859–1868.
- [80] Caiming Xiong, Stephen Merity, and Richard Socher. 2016. Dynamic memory networks for visual and textual question answering. arXiv 1603 (2016).
- [81] Huan Xu, Constantine Caramanis, and Shie Mannor. 2009. Robustness and regularization of support vector machines. Journal of Machine Learning Research 10, Jul (2009), 1485–1510.
- [82] Kelvin Xu, Jimmy Ba, Ryan Kiros, Kyunghyun Cho, Aaron C Courville, Ruslan Salakhutdinov, Richard S Zemel, and Yoshua Bengio. 2015. Show, Attend and Tell: Neural Image Caption Generation with Visual Attention.. In ICML, Vol. 14. 77–81.
- [83] C-H Huck Yang, Jia-Hong Huang, Fangyu Liu, Fang-Yi Chiu, Mengya Gao, Weifeng Lyu, Jesper Tegner, et al. 2018. A novel hybrid machine learning model for auto-classification of retinal diseases. Workshop on Computational Biology, ICML (2018).
- [84] Haonan Yu, Jiang Wang, Zhiheng Huang, Yi Yang, and Wei Xu. 2016. Video paragraph captioning using hierarchical recurrent neural networks. In Proceedings of the IEEE conference on computer vision and pattern recognition. 4584–4593.
- [85] Licheng Yu, Eunbyung Park, Alexander C Berg, and Tamara L Berg. 2015. Visual madlibs: Fill in the blank description generation and question answering. In Proceedings of the IEEE International Conference on Computer Vision. 2461–2469.

- [86] Peng Zhang, Yash Goyal, Douglas Summers-Stay, Dhruv Batra, and Devi Parikh. 2016. Yin and yang: Balancing and answering binary visual questions. In Proceedings of the IEEE Conference on CVPR. 5014–5022.
- [87] Zhuosheng Zhang, Aston Zhang, Mu Li, Hai Zhao, George Karypis, and Alex Smola. 2023. Multimodal chain-of-thought reasoning in language models. arXiv preprint arXiv:2302.00923 (2023).
- [88] Linchao Zhu, Zhongwen Xu, Yi Yang, and Alexander G Hauptmann. 2015. Uncovering temporal context for video question and answering. arXiv preprint arXiv:1511.04670 (2015).
- [89] Yuke Zhu, Oliver Groth, Michael Bernstein, and Li Fei-Fei. 2016. Visual7w: Grounded question answering in images. In Proceedings of the IEEE Conference on CVPR. 4995–5004.

# APPENDICES

Detailed experimental results are presented in Table 9, 10,..., 22.

Task Type		Open	-Ended (BL	EU-1)		Task Type		Oper	-Ended (BL	.EU-1)		Task Type		Open	-Ended (BI	.EU-1)	
Method		MUTAN	I without A	ttention		Method		MLI	8 with Atter	ntion		Method		HieCo.	Att (Alt,Res	net200)	
Test Set		de	v		diff	Test Set		d	ev		diff	Test Set		de	ev		diff
Partition	Other	Num	Y/N	All	All	Partition	Other	Num	Y/N	All	All	Partition	Other	Num	Y/N	All	All
First-dev	2.73	2.92	24.63	11.74	48.42	First-dev	2.65	2.17	24.38	11.52	54.27	First-dev	3.37	3.09	26.26	12.73	49.08
Second-dev	2.57	2.96	24.28	11.52	48.64	Second-dev	2.75	2.21	24.17	11.48	54.31	Second-dev	3.39	3.12	26.33	12.78	49.03
Third-dev	2.79	2.89	24.53	11.72	48.44	Third-dev	2.89	2.03	24.19	11.54	54.25	Third-dev	3.51	2.98	26.15	12.74	49.07
Fourth-dev	2.68	2.94	24.67	11.74	48.42	Fourth-dev	2.90	2.26	24.01	11.49	54.30	Fourth-dev	3.48	3.09	26.40	12.84	48.97
Fifth-dev	2.69	2.87	24.73	11.76	48.40	Fifth-dev	2.81	2.17	24.09	11.47	54.32	Fifth-dev	3.56	2.85	26.37	12.85	48.96
Sixth-dev	2.80	2.79	24.62	11.76	48.40	Sixth-dev	2.80	2.16	24.15	11.49	54.30	Sixth-dev	3.52	3.02	26.30	12.82	48.99
Seventh-dev	2.77	2.99	25.01	11.92	48.24	Seventh-dev	2.91	2.29	24.32	11.63	54.16	Seventh-dev	3.60	3.22	26.57	12.98	48.83
First-std	2.52	2.70	24.66	11.66	48.79	First-std	2.68	2.03	23.88	11.35	First-std	3.22	2.77	25.95	12.54	49.52	
Original-dev	47.16	37.32	81.45	60.16		Original-dev	57.01	37.51	83.54	65.79	-	Original-dev	51.77	38.65	79.70	61.81	-
Original-std	47.57	36.75	81.56	60.45		Original-std	56.60	36.63	83.68	65.68	-	Original-std	51.95	38.22	79.95	62.06	-
(a) MUTA	N with	nout A	ttentio	n moo	lel	(c) ML	.B with	Atter	ition m	nodel		(e) HieCo	oAtt (A	lt,Resi	net200	) mode	el
	evaluat	tion re	sults.				evaluat	tion re	sults.				evalua	tion re	sults.		
Task Type		Open	-Ended (BL	EU-1)		Task Type		Oper	-Ended (BL	.EU-1)		Task Type		Open	-Ended (BI	.EU-1)	
Method		HieC	oAtt (Alt,V	GG19)		Method		MUTA	N with Att	tention		Method			LSTM Q+I		
Test Set		de	v		diff	Test Set		d	ev		diff	Test Set		de	ev		diff
Partition	Other	Num	Y/N	All	All	Partition	Other	Num	Y/N	All	All	Partition	Other	Num	Y/N	All	All
First-dev	2.94	2.93	26.31	12.53	47.95	First-dev	2.06	2.05	24.37	11.22	54.76	First-dev			25.95	11.98	46.04
Second-dev	2.95										54./0	rirst-dev	2.08	3.09			
Third-dev		3.05	26.56	12.65	47.83	Second-dev	2.13	2.28	24.05	11.14	54.76	Second-dev	2.08	3.09	25.93	12.06	45.96
1 mild=dev	3.08	2.95	26.56 26.19	12.65 12.55	47.83 47.93	Second-dev Third-dev	2.13 2.13									12.06 12.14	45.96 45.88
Fourth-dev								2.28	24.05	11.14	54.84	Second-dev	1.98	3.35	26.18		
	3.08	2.95	26.19	12.55	47.93	Third-dev	2.13	2.28 2.07	24.05 24.10	11.14 11.14	54.84 54.84	Second-dev Third-dev	1.98 2.04	3.35 3.25	26.18 26.32	12.14	45.88
Fourth-dev	3.08 3.17	2.95 2.90	26.19 26.36	12.55 12.66	47.93 47.82	Third-dev Fourth-dev	2.13 2.11	2.28 2.07 2.26	24.05 24.10 23.09	11.14 11.14 11.07	54.84 54.84 54.91	Second-dev Third-dev Fourth-dev	1.98 2.04 2.01	3.35 3.25 3.26	26.18 26.32 25.94	12.14 11.96	45.88 46.06
Fourth-dev Fifth-dev	3.08 3.17 3.17	2.95 2.90 3.05	26.19 26.36 26.39	12.55 12.66 12.69	47.93 47.82 47.79	Third-dev Fourth-dev Fifth-dev	2.13 2.11 2.15	2.28 2.07 2.26 2.35	24.05 24.10 23.09 23.97	11.14 11.14 11.07 11.12	54.84 54.84 54.91 54.86	Second-dev Third-dev Fourth-dev Fifth-dev	1.98 2.04 2.01 2.03	3.35 3.25 3.26 3.31	26.18 26.32 25.94 26.15	12.14 11.96 12.07	45.88 46.06 45.95
Fourth-dev Fifth-dev Sixth-dev	3.08 3.17 3.17 3.21	2.95 2.90 3.05 3.11	26.19 26.36 26.39 25.99	12.55 12.66 12.69 12.55	47.93 47.82 47.79 47.93	Third-dev Fourth-dev Fifth-dev Sixth-dev	2.13 2.11 2.15 2.06	2.28 2.07 2.26 2.35 2.24	24.05 24.10 23.09 23.97 23.73	11.14 11.14 11.07 11.12 10.97	54.84 54.84 54.91 54.86 55.01	Second-dev Third-dev Fourth-dev Fifth-dev Sixth-dev	1.98 2.04 2.01 2.03 2.16	3.35 3.25 3.26 3.31 3.41	26.18 26.32 25.94 26.15 25.68	12.14 11.96 12.07 11.95	45.88 46.06 45.95 46.07
Fourth-dev Fifth-dev Sixth-dev Seventh-dev	3.08 3.17 3.17 3.21 3.12	2.95 2.90 3.05 3.11 3.14	26.19 26.36 26.39 25.99 26.37	12.55 12.66 12.69 12.55 12.66	47.93 47.82 47.79 47.93 47.82	Third-dev Fourth-dev Fifth-dev Sixth-dev Seventh-dev	2.13 2.11 2.15 2.06 2.06	2.28 2.07 2.26 2.35 2.24 2.17	24.05 24.10 23.09 23.97 23.73 23.99	11.14 11.14 11.07 11.12 10.97 11.07	54.84 54.84 54.91 54.86 55.01 54.91	Second-dev Third-dev Fourth-dev Fifth-dev Sixth-dev Seventh-dev	1.98 2.04 2.01 2.03 2.16 2.10	3.35 3.25 3.26 3.31 3.41 3.31	26.18 26.32 25.94 26.15 25.68 26.08	12.14 11.96 12.07 11.95 12.07	45.88 46.06 45.95 46.07 45.95
Fourth-dev Fifth-dev Sixth-dev Seventh-dev First-std	3.08 3.17 3.17 3.21 3.12 2.76	2.95 2.90 3.05 3.11 3.14 2.73	26.19 26.36 26.39 25.99 26.37 26.10	12.55 12.66 12.69 12.55 12.66 12.38	47.93 47.82 47.79 47.93 47.82 47.94	Third-dev Fourth-dev Fifth-dev Sixth-dev Seventh-dev First-std	2.13 2.11 2.15 2.06 2.06 2.04	2.28 2.07 2.26 2.35 2.24 2.17 2.17	24.05 24.10 23.09 23.97 23.73 23.99 24.00	11.14 11.14 11.07 11.12 10.97 11.07 11.10	54.84 54.84 54.91 54.86 55.01 54.91	Second-dev Third-dev Fourth-dev Fifth-dev Sixth-dev Seventh-dev First-std	1.98 2.04 2.01 2.03 2.16 2.10 2.03	3.35 3.25 3.26 3.31 3.41 3.31 3.31	26.18 26.32 25.94 26.15 25.68 26.08 25.86	12.14 11.96 12.07 11.95 12.07 11.98	45.88 46.06 45.95 46.07 45.95
Fourth-dev Fifth-dev Sixth-dev Seventh-dev First-std Original-dev	3.08 3.17 3.17 3.21 3.12 2.76 49.14 49.15	2.95 2.90 3.05 3.11 3.14 2.73 38.35 36.52	26.19 26.36 26.39 25.99 26.37 26.10 79.63 79.45	12.55 12.66 12.69 12.55 12.66 12.38 60.48 60.32	47.93 47.82 47.79 47.93 47.92 47.94 -	Third-dev Fourth-dev Fifth-dev Sixth-dev Seventh-dev First-std Original-dev	2.13 2.11 2.15 2.06 2.06 2.04 56.73 56.29	2.28 2.07 2.26 2.35 2.24 2.17 2.17 38.35 37.47	24.05 24.10 23.09 23.97 23.73 23.99 24.00 84.11 84.04	11.14 11.14 11.07 11.12 10.97 11.07 11.10 65.98 65.77	54.84 54.84 54.91 54.86 55.01 54.91 54.67	Second-dev Third-dev Fourth-dev Sixth-dev Seventh-dev First-std Original-dev	1.98 2.04 2.01 2.03 2.16 2.10 2.03 43.40 43.90	3.35 3.25 3.26 3.31 3.41 3.31 3.31 36.46 36.67	26.18 26.32 25.94 26.15 25.68 26.08 25.86 80.87 80.38	12.14 11.96 12.07 11.95 12.07 11.98 58.02 58.18	45.88 46.06 45.95 46.07 45.95 46.20
Fourth-dev Fifth-dev Sixth-dev Seventh-dev First-std Original-dev Original-std (b) Hier	3.08 3.17 3.17 3.21 3.12 2.76 49.14 49.15	2.95 2.90 3.05 3.11 2.73 38.35 36.52 (Alt,VC	26.19 26.36 26.39 25.99 26.37 26.10 79.63 79.45	12.55 12.66 12.69 12.55 12.66 12.38 60.48 60.32	47.93 47.82 47.79 47.93 47.92 47.94 -	Third-dev Fourth-dev Fifth-dev Sixth-dev Seventh-dev First-std Original-dev Original-std (d) MUT	2.13 2.11 2.15 2.06 2.06 2.04 56.73 56.29	2.28 2.07 2.26 2.35 2.24 2.17 2.17 38.35 37.47 th Att	24.05 24.10 23.09 23.97 23.73 23.99 24.00 84.11 84.04 ention	11.14 11.14 11.07 11.12 10.97 11.07 11.10 65.98 65.77	54.84 54.84 54.91 54.86 55.01 54.91 54.67	Second-dev Third-dev Fourth-dev Sixth-dev Seventh-dev First-std Original-dev Original-std	1.98 2.04 2.01 2.03 2.16 2.10 2.03 43.40 43.90	3.35 3.25 3.26 3.31 3.41 3.31 3.31 36.46 36.67	26.18 26.32 25.94 26.15 25.68 26.08 25.86 80.87 80.38	12.14 11.96 12.07 11.95 12.07 11.98 58.02 58.18	45.88 46.06 45.95 46.07 45.95 46.20

Table 9. The table shows the six state-of-the-art pretrained VQA models evaluation results on the GBQD and VQA dataset. "-" indicates the results are not available, "-std" represents the accuracy of VQA model evaluated on the complete testing set of GBQD and VQA dataset and "-dev" indicates the accuracy of VQA model evaluated on the partial testing set of GBQD and VQA dataset. In addition,  $diff = Original_{dev_{AII}} - X_{dev_{AII}}$ , where X is equal to the "First", "Second", etc.

#### Jia-Hong Huang, Modar Alfadly, Bernard Ghanem, and Marcel Worring

Task Type			-Ended (BL			Task Type			-Ended (BL			Task Type			-Ended (BI		
Method		MUTAN	without A	ttention		Method		MLI	3 with Atte	ntion		Method		HieCo.	Att (Alt,Res	net200)	
Test Set		de	v		diff	Test Set		de	ev		diff	Test Set		d	ev		diff
Partition	Other	Num	Y/N	All	All	Partition	Other	Num	Y/N	All	All	Partition	Other	Num	Y/N	All	All
First-dev	2.55	2.93	25.09	11.84	48.32	First-dev	2.68	2.27	24.15	11.45	54.34	First-dev	3.26	3.06	26.39	12.73	49.08
Second-dev	2.57	2.94	24.69	11.69	48.47	Second-dev	2.82	2.28	24.22	11.54	54.25	Second-dev	3.22	3.19	26.22	12.66	49.15
Third-dev	2.66	2.84	24.54	11.66	48.50	Third-dev	2.84	2.17	24.24	11.55	54.24	Third-dev	3.36	2.94	26.41	12.78	49.03
Fourth-dev	2.70	2.91	24.65	11.73	48.43	Fourth-dev	2.82	2.15	24.08	11.47	54.32	Fourth-dev	3.43	3.02	25.97	12.64	49.17
Fifth-dev	2.68	2.80	24.73	11.74	48.42	Fifth-dev	2.91	2.18	24.21	11.57	54.22	Fifth-dev	3.43	2.95	26.29	12.76	49.05
Sixth-dev	2.64	3.09	24.74	11.76	48.40	Sixth-dev	2.83	2.32	24.12	11.51	54.28	Sixth-dev	3.42	2.88	26.31	12.76	49.05
Seventh-dev	2.59	2.95	24.66	11.69	48.47	Seventh-dev	2.81	2.42	24.20	11.55	54.13	Seventh-dev	3.32	3.11	26.51	12.81	49.00
First-std	2.33	2.63	24.71	11.59	48.86	First-std	2.59	2.11	24.31	11.49	54.19	First-std	3.05	2.85	26.18	12.56	49.50
Original-dev	47.16	37.32	81.45	60.16	-	Original-dev	57.01	37.51	83.54	65.79		Original-dev	51.77	38.65	79.70	61.81	-
Original-std	47.57	36.75	81.56	60.45	-	Original-std	56.60	36.63	83.68	65.68	-	Original-std	51.95	38.22	79.95	62.06	-
(a) MUTA	N with	nout A	ttentio	on mod	lel	(c) ML	.B with	n Atter	ntion n	nodel		(e) HieC	oAtt (A	lt,Resi	net200	) mode	el
	evalua	tion re	sults.				evaluat	tion re	sults.				evalua	tion re	sults.		
Task Type		0	-Ended (BL	EII a)		Task Type		0	-Ended (BL	FIL 0)		Task Type		0	-Ended (BI	FU a)	
								1						Oper			
Method			oAtt (Alt,V	GG19)		Method			AN with At	tention		Method			LSTM Q+I		
Test Set		de			diff	Test Set		de			diff	Test Set			ev		diff
Partition	Other	Num	Y/N	All	All	Partition	Other	Num	Y/N	All	All	Partition	Other	Num	Y/N	All	All
First-dev	2.87	2.98	26.30	12.50	47.98	First-dev	2.03	2.14	24.38	11.21	54.77	First-dev	1.91	3.27	26.13	12.00	46.02
Second-dev	2.87	2.85	26.12	12.41	48.07	Second-dev	2.15	2.19	24.20	11.20	54.78	Second-dev	1.89	3.25	26.06	11.96	46.06
Third-dev	2.92	2.97	26.37	12.55	47.93	Third-dev	2.07	2.31	24.29	11.21	54.77	Third-dev	1.85	3.24	26.23	12.01	46.01
Fourth-dev	3.04	2.96	26.14	12.51	47.97	Fourth-dev	2.09	2.19	23.89	11.05	54.93	Fourth-dev	1.93	3.34	25.80	11.88	46.14
Fifth-dev	3.00	3.20	26.32	12.59	47.89	Fifth-dev	2.14	2.30	24.15	11.19	54.79	Fifth-dev	1.93	3.37	25.85	11.90	46.12
Sixth-dev	3.07	3.02	26.10	12.52	47.96	Sixth-dev	2.17	2.22	24.17	11.21	54.77	Sixth-dev	1.95	3.41	26.04	11.99	46.03
Seventh-dev	2.99	3.17	26.40	12.61	47.87	Seventh-dev	1.95	2.38	24.20	11.13	54.85	Seventh-dev	1.86	3.28	26.00	11.92	46.10
First-std	2.79	2.81	26.14	12.41	47.91	First-std	1.92	2.16	24.41	11.21	54.56	First-std	1.98	2.80	26.39	12.13	46.05
Original-dev	49.14	38.35	79.63	60.48	-	Original-dev	56.73	38.35	84.11	65.98	-	Original-dev	43.40	36.46	80.87	58.02	-
Original-std	49.15	36.52	79.45	60.32	-	Original-std	56.29	37.47	84.04	65.77	-	Original-std	43.90	36.67	80.38	58.18	-
(1.) 11:	HieCoAtt (Alt,VGG19) model (d) MU													4.1			. 14
(D) Hie	CoAtt	Alt,VC	i ( e i Di	model		(d) MU	i An Wi	ith Aff	ention	mode	I	(f) LSTM (	t+i mo	aei ev	aiuatio	on resu	ms.

Table 10. The table shows the six state-of-the-art pretrained VQA models evaluation results on the GBQD and VQA dataset. "-" indicates the results are not available, "-std" represents the accuracy of VQA model evaluated on the complete testing set of GBQD and VQA dataset. In addition,  $diff = Original_{dev_{AII}} - X_{dev_{AII}}$ , where X is equal to the "First", "Second", etc.

Task Type	1	Open	-Ended (BL	EU-3)		Task Type	I	Open	-Ended (BL	.EU-3)		Task Type		Open	-Ended (BL	EU-3)	
Method		MUTAN	I without A	ttention		Method		MLE	3 with Atte	ntion		Method		HieCo.	Att (Alt,Res	net200)	
Test Set		de	ev		diff	Test Set		de	ev		diff	Test Set		de	v		diff
Partition	Other	Num	Y/N	All	All	Partition	Other	Num	Y/N	All	All	Partition	Other	Num	Y/N	All	All
First-dev	2.63	2.72	24.77	11.73	48.43	First-dev	2.77	2.00	24.43	11.58	54.21	First-dev	3.33	3.07	26.58	12.84	48.97
Second-dev	2.66	2.67	24.72	11.71	48.45	Second-dev	2.84	2.09	24.19	11.52	54.27	Second-dev	3.25	3.04	26.09	12.64	49.17
Third-dev	2.71	2.53	24.66	11.70	48.46	Third-dev	2.92	1.93	24.01	11.47	54.32	Third-dev	3.48	3.00	26.53	12.89	48.92
Fourth-dev	2.66	2.81	24.59	11.68	48.48	Fourth-dev	2.97	1.97	24.03	11.51	54.28	Fourth-dev	3.43	2.99	26.40	12.81	49.00
Fifth-dev	2.72	2.64	25.00	11.85	48.31	Fifth-dev	2.90	1.97	23.92	11.43	54.36	Fifth-dev	3.45	3.09	26.35	12.81	49.00
Sixth-dev	2.58	2.64	24.72	11.67	48.49	Sixth-dev	2.90	2.12	24.02	11.49	54.30	Sixth-dev	3.41	2.99	26.62	12.89	48.92
Seventh-dev	2.73	2.56	24.78	11.76	48.40	Seventh-dev	2.96	2.06	23.80	11.42	54.37	Seventh-dev	3.46	2.95	26.32	12.79	49.02
First-std	2.60	3.04	24.33	11.60	48.85	First-std	2.65	2.23	24.20	11.48	54.20	First-std	3.27	2.90	26.23	12.69	49.37
Original-dev	47.16	37.32	81.45	60.16	-	Original-dev	57.01	37.51	83.54	65.79	-	Original-dev	51.77	38.65	79.70	61.81	-
Original-std	47.57	36.75	81.56	60.45	-	Original-std	56.60	36.63	83.68	65.68	-	Original-std	51.95	38.22	79.95	62.06	-

 
 (a) MUTAN without Attention model evaluation results.
 (c) MLB with Attention model evaluation results.
 (e) HieCoAtt (Alt,Resnet200) model evaluation results.

 Task Type
 Open-Ended (BLEU-3)
 Task Type

 Open-Ended (BLEU-3)
 Task Type
 Open-Ended (BLEU-3)

Method		HieC	oAtt (Alt,V	GG19)		Method		MUTA	AN with At	tention		Method			LSTM Q+I		
Test Set		de	ev		diff	Test Set		de	ev		diff	Test Set		de	ev		diff
Partition	Other	Num	Y/N	All	All	Partition	Other	Num	Y/N	All	All	Partition	Other	Num	Y/N	All	All
First-dev	2.85	2.81	26.42	12.52	47.96	First-dev	2.01	2.18	24.36	11.20	54.78	First-dev	2.02	3.23	26.32	12.12	45.90
Second-dev	2.96	2.90	26.52	12.62	47.86	Second-dev	2.09	2.12	24.06	11.11	54.87	Second-dev	2.08	3.14	26.01	12.02	46.00
Third-dev	2.98	2.91	26.47	12.61	47.87	Third-dev	2.08	2.15	24.25	11.19	54.79	Third-dev	1.96	3.26	26.12	12.02	46.00
Fourth-dev	3.03	3.05	26.52	12.67	47.81	Fourth-dev	2.14	2.09	24.08	11.14	54.84	Fourth-dev	2.05	3.28	25.95	11.99	46.03
Fifth-dev	3.02	3.19	26.55	12.69	47.79	Fifth-dev	2.05	2.00	24.10	11.09	54.89	Fifth-dev	2.07	3.36	26.26	12.14	45.88
Sixth-dev	3.17	3.27	26.41	12.72	47.76	Sixth-dev	2.04	2.25	24.20	11.16	54.82	Sixth-dev	2.10	3.29	25.93	12.01	46.01
Seventh-dev	3.21	3.03	26.36	12.70	47.78	Seventh-dev	2.06	2.26	23.87	11.03	54.95	Seventh-dev	2.15	3.19	26.12	12.10	45.92
First-std	2.80	2.91	25.99	12.37	47.95	First-std	2.06	2.15	24.13	11.16	54.61	First-std	1.88	3.26	25.96	11.95	46.23
Original-dev	49.14	38.35	79.63	60.48		Original-dev	56.73	38.35	84.11	65.98	-	Original-dev	43.40	36.46	80.87	58.02	-
Original-std	49.15	36.52	79.45	60.32	-	Original-std	56.29	37.47	84.04	65.77	-	Original-std	43.90	36.67	80.38	58.18	-
(b) Hie	CoAtt (	Alt,VC	GG 19) I	model		(d) MU1	ran w	ith Att	ention	mode	I	(f) LSTM (	Q+l mo	del eva	aluatic	on resu	lts.
	evalua	tion re	sults.				evalua	tion re	sults.								

Table 11. The table shows the six state-of-the-art pretrained VQA models evaluation results on the GBQD and VQA dataset. "-" indicates the results are not available, "-std" represents the accuracy of VQA model evaluated on the complete testing set of GBQD and VQA dataset and "-dev" indicates the accuracy of VQA model evaluated on the partial testing set of GBQD and VQA dataset. In addition,  $diff = Original_{dev_{AII}} - X_{dev_{AII}}$ , where X is equal to the "First", "Second", etc.

Task Type			-Ended (BL			Task Type			-Ended (BL			Task Type			-Ended (BI		
Method		MUTAN	N without A	ttention		Method		MLF	8 with Atte	ntion		Method		HieCo	Att (Alt,Res	met200)	
Test Set		de	ev		diff	Test Set		de	ev		diff	Test Set		d	ev		diff
Partition	Other	Num	Y/N	All	All	Partition	Other	Num	Y/N	All	All	Partition	Other	Num	Y/N	All	All
First-dev	2.46	2.98	25.22	11.86	48.30	First-dev	2.65	2.41	24.63	11.64	54.15	First-dev	3.01	3.37	26.55	12.71	49.10
Second-dev	2.47	3.05	25.23	11.88	48.28	Second-dev	2.72	2.47	24.63	11.69	54.10	Second-dev	3.08	3.34	26.84	12.86	48.95
Third-dev	2.62	2.90	24.95	11.81	48.35	Third-dev	2.83	2.40	24.62	11.73	54.06	Third-dev	3.23	3.03	26.71	12.85	48.96
Fourth-dev	2.71	2.96	24.87	11.83	48.33	Fourth-dev	2.88	2.38	24.28	11.61	54.18	Fourth-dev	3.24	3.16	26.31	12.70	49.11
Fifth-dev	2.70	3.03	25.08	11.92	48.24	Fifth-dev	2.79	2.31	24.40	11.61	54.18	Fifth-dev	3.35	3.10	26.16	12.68	49.13
Sixth-dev	2.65	2.84	25.30	11.97	48.19	Sixth-dev	2.89	2.36	24.31	11.63	54.16	Sixth-dev	3.34	3.25	26.66	12.90	48.91
Seventh-dev	2.71	2.99	25.01	11.89	48.27	Seventh-dev	2.80	2.51	24.52	11.68	54.11	Seventh-dev	3.21	3.23	26.56	12.79	49.02
First-std	2.51	2.36	24.36	11.50	48.95	First-std	2.58	1.85	23.54	11.14	54.54	First-std	3.25	2.52	25.84	12.49	49.57
Original-dev	47.16	37.32	81.45	60.16		Original-dev	57.01	37.51	83.54	65.79	-	Original-dev	51.77	38.65	79.70	61.81	-
Original-std	47.57	36.75	81.56	60.45	-	Original-std	56.60	36.63	83.68	65.68	-	Original-std	51.95	38.22	79.95	62.06	-
(-) A ALITA	NI	hout A	ttentic	n mor	lel	(c) MI	B with	n Atten	ition n	nodel		(e) HieC	oAtt (A	It.Resi	net200	) mode	-
(a) MUTA	IN WILL	iout A	ucintio	in mot	101	(c) ///						(-)		,		,	
· /	evalua					( )	evalua						evalua			,	-1
· /		tion re				( )		tion re						tion re			-1
		tion re	sults.	.EU-4)		()		tion re	sults.	.EU-4)				tion re	sults.	.EU-4)	
Task Type		tion re	sults. I-Ended (BL	.EU-4)	diff	Task Type		tion re	Sults. -Ended (BL	.EU-4)	diff	Task Type		tion re	Sults. -Ended (BL LSTM Q+I	.EU-4)	diff
Task Type Method		tion re <sub>Open</sub> <sub>HieC</sub>	sults. I-Ended (BL	.EU-4)		Task Type Method		tion re <sub>Open</sub> MUTA	Sults. -Ended (BL	.EU-4)	diff	Task Type Method		tion re	Sults. -Ended (BL LSTM Q+I	.EU-4)	
Task Type Method Test Set	evalua	tion re Open HieC	esults. I-Ended (BL oAtt (Alt,Vo	.EU-4) GG19)	diff	Task Type Method Test Set	evalua 	Open MUTA	Sults. -Ended (BL N with Att	.EU-4) tention		Task Type Method Test Set	evalua	tion re <sub>Oper</sub>	Sults. -Ended (BI LSTM Q+I	.EU-4)	diff
Task Type Method Test Set Partition	evalua Other	tion re Oper HieC de Num	esults. I-Ended (BL oAtt (Alt,Vo ev Y/N	.EU-4) GG19) All	diff	Task Type Method Test Set Partition	evalua Other	Dpen Open MUTA de Num	Sults. -Ended (BL N with Att	EU-4) tention All	All	Task Type Method Test Set Partition	evalua Other	tion re Oper da Num	Sults. I-Ended (BL LSTM Q+I EV Y/N	LEU-4) All	diff All
Task Type Method Test Set Partition First-dev	Other 2.80	Oper Oper HieC da Num 3.17	esults. a-Ended (BL oAtt (Alt,VG ev Y/N 26.55	EU-4) GG19) All 12.59	diff All 47.89	Task Type Method Test Set Partition First-dev	evalua Other 2.00	Open MUTA Num 2.35	sults. -Ended (BL AN with Att 2V Y/N 24.55	EU-4) tention All 11.29	All 54.69	Task Type Method Test Set Partition First-dev	Other 1.84	Oper Oper da Num 3.20	sults. -Ended (BL LSTM Q+I ev Y/N 26.41	EU-4)	diff All 45.95
Task Type Method Test Set Partition First-dev Second-dev	Other 2.80 2.87	Open HieC de Num 3.17 3.14	esults. a-Ended (BL oAtt (Alt,Vo ev <u>Y/N</u> 26.55 27.02	EU-4) GG19) All 12.59 12.81	diff All 47.89 47.67	Task Type Method Test Set Partition First-dev Second-dev	evalua Other 2.00 2.05	Open MUTA de Num 2.35 2.21	sults. -Ended (BL N with Att V Y/N 24.55 24.30	EU-4) tention All 11.29 11.20	All 54.69 54.78	Task Type Method Test Set Partition First-dev Second-dev	Other 1.84 1.87	Oper 0 0 0 0 0 0 0 0 0 0 0 0 0	sults. -Ended (BI LSTM Q+I ev Y/N 26.41 26.38	LEU-4)	diff All 45.95 45.94
Task Type Method Test Set Partition First-dev Second-dev Third-dev	evalua Other 2.80 2.87 3.02	Open HieC de Num 3.17 3.14 2.93	esults. a-Ended (BL oAtt (Alt,Vo ev <u>Y/N</u> 26.55 27.02 26.60	EU-4) GG19) All 12.59 12.81 12.69	diff All 47.89 47.67 47.79	Task Type Method Test Set Partition First-dev Second-dev Third-dev	Other 2.00 2.05 2.01	Open MUTA de Num 2.35 2.21 2.32	sults. -Ended (BL N with Att V Y/N 24.55 24.30 24.61	EU-4) tention All 11.29 11.20 11.32	All 54.69 54.78 54.66	Task Type Method Test Set Partition First-dev Second-dev Third-dev	Other 1.84 1.87 1.93	Oper 0 0 0 0 0 0 0 0 0 0 0 0 0	sults. -Ended (BI LSTM Q+I ev Y/N 26.41 26.38 26.41	LEU-4) All 12.07 12.08 12.12	diff All 45.95 45.94 45.90
Task Type Method Test Set Partition First-dev Second-dev Fourth-dev Fourth-dev Sixth-dev	evalua Other 2.80 2.87 3.02 3.08	Open HieC 0d Num 3.17 3.14 2.93 3.14	esults. a-Ended (BL oAtt (Alt,VG ev <u>Y/N</u> 26.55 27.02 26.60 26.29	EU-4) GG19) 12.59 12.81 12.69 12.61 12.73 12.78	diff All 47.89 47.67 47.79 47.87 47.75 47.75	Task Type Method Test Set Partition First-dev Second-dev Fourth-dev Fourth-dev Fifth-dev Sixth-dev	evalua Other 2.00 2.05 2.01 2.11	Open MUTA da 2.35 2.21 2.32 2.39	Sults. -Ended (BL IN with Att V 24.55 24.30 24.61 24.18	EU-4) tention All 11.29 11.20 11.32 11.20	All 54.69 54.78 54.66 54.78 54.75 54.75 54.71	Task Type Method Test Set Partition First-dev Second-dev Third-dev Fourth-dev Sixth-dev Sixth-dev	Other 1.84 1.87 1.93 1.85 1.91 1.90	Oper Oper 0 0 0 0 0 0 0 0 0 0 0 0 0	-Ended (BL LSTM Q+I ev <u>Y/N</u> 26.41 26.38 26.41 26.16	EU-4) All 12.07 12.08 12.12 11.98	diff All 45.95 45.94 45.90 46.04
Task Type Method Test Set Partition First-dev Second-dev Third-dev Fourth-dev Fifth-dev	evaluat Other 2.80 2.87 3.02 3.08 3.09	Open HieC de Num 3.17 3.14 2.93 3.14 3.28	esults. a-Ended (BL oAtt (Alt,V0 ev <u>Y/N</u> 26.55 27.02 26.60 26.29 26.52	EU-4) GG19) 12.59 12.81 12.69 12.61 12.73	diff All 47.89 47.67 47.79 47.87 47.75	Task Type Method Test Set Partition First-dev Second-dev Third-dev Fourth-dev Fifth-dev	evalua Other 2.00 2.05 2.01 2.11 1.94	Open MUTA de Num 2.35 2.21 2.32 2.39 2.37	sults. -Ended (BL IN with Att -V 24.55 24.30 24.61 24.18 24.47	EU-4) tention All 11.29 11.20 11.32 11.20 11.23	All 54.69 54.78 54.66 54.78 54.75	Task Type Method Test Set Partition First-dev Second-dev Third-dev Fourth-dev Fifth-dev	Other 1.84 1.87 1.93 1.85 1.91	Oper 0d 0 0 0 0 0 0 0 0 0 0 0 0 0 0 0 0 0 0	-Ended (BL LSTM Q+I EV 26.41 26.38 26.41 26.16 26.26	EU-4) All 12.07 12.08 12.12 11.98 12.06	diff All 45.95 45.94 45.90 46.04 45.96
Task Type Method Test Set Partition First-dev Second-dev Fourth-dev Fourth-dev Sixth-dev	Other 2.80 2.87 3.02 3.08 3.09 3.11	Open HieC 0 0 0 0 0 0 0 0 0 0 0 0 0 0 0 0 0 0 0	sults. -Ended (BL oAtt (Alt,VC v Y/N 26.55 27.02 26.60 26.29 26.52 26.66	EU-4) GG19) 12.59 12.81 12.69 12.61 12.73 12.78	diff All 47.89 47.67 47.79 47.87 47.75 47.75	Task Type Method Test Set Partition First-dev Second-dev Fourth-dev Fourth-dev Fifth-dev Sixth-dev	Other 2.00 2.05 2.01 2.11 1.94 2.08	Open MUT/ da 2.35 2.21 2.32 2.39 2.37 2.43	sults. -Ended (BL IN with Att V 24.55 24.30 24.61 24.18 24.47 24.39	EU-4) tention All 11.29 11.20 11.32 11.20 11.23 11.27	All 54.69 54.78 54.66 54.78 54.75 54.75 54.71	Task Type Method Test Set Partition First-dev Second-dev Third-dev Fourth-dev Sixth-dev Sixth-dev	Other 1.84 1.87 1.93 1.85 1.91 1.90	Oper Oper 0 0 0 0 0 0 0 0 0 0 0 0 0	-Ended (BI LSTM Q+1 =v Y/N 26.41 26.38 26.41 26.16 26.26 26.16	All 12.07 12.08 12.12 11.98 12.06 12.00	diff All 45.95 45.94 45.90 46.04 45.96 46.02
Task Type Method Test Set Partition First-dev Second-dev Finth-dev Finth-dev Sixth-dev Sixth-dev Seventh-dev	evalua Other 2.80 2.87 3.02 3.08 3.09 3.11 3.03	Open HieC 3.17 3.14 2.93 3.14 3.28 3.20 3.26	-Ended (BL oAtt (Alt,VO ev 26.55 27.02 26.60 26.59 26.52 26.66 26.71	EU-4) GG19) 12.59 12.81 12.69 12.61 12.73 12.78 12.77	diff All 47.89 47.67 47.79 47.87 47.75 47.70 47.71	Task Type Method Test Set Partition First-dev Second-dev Ffurth-dev Ffurth-dev Sixth-dev Sixth-dev	evalua Other 2.00 2.05 2.01 2.11 1.94 2.08 2.00	Open MUTA da 2.35 2.21 2.32 2.39 2.37 2.43 2.37 2.43 2.35 1.94 38.35	sults. -Ended (BI IN with Att V 24.55 24.30 24.61 24.61 24.48 24.47 24.39 24.23	EU-4) tention 11.29 11.20 11.32 11.20 11.32 11.23 11.27 11.16	All 54.69 54.78 54.66 54.78 54.75 54.71 54.82	Task Type Method Test Set Partition First-dev Second-dev Fourth-dev Fourth-dev Firth-dev Sixth-dev Seventh-dev	Other 1.84 1.87 1.93 1.85 1.91 1.90 1.97	Oper Oper 3.20 3.22 3.28 3.24 3.24 3.32 3.27 3.31	-Ended (BI LSTM Q+1 	EU-4) All 12.07 12.08 12.12 11.98 12.06 12.00 12.00	diff All 45.95 45.94 45.90 46.04 45.96 46.02 46.02
Task Type Method Test Set Partition First-dev Second-dev Third-dev Fourth-dev Firth-dev Sixth-dev Seventh-dev First-std	evalua Other 2.80 2.87 3.02 3.08 3.09 3.11 3.03 2.73	Open HieC d Num 3.17 2.93 3.14 2.93 3.14 3.28 3.20 3.26 2.46	-Ended (BL oAtt (Alt,Ve v Y/N 26.55 27.02 26.60 26.29 26.52 26.66 26.71 25.81	EU-4) GG19) 12.59 12.81 12.69 12.61 12.73 12.73 12.77 12.21	diff All 47.89 47.67 47.79 47.87 47.75 47.70 47.71 48.11	Task Type Method Test Set Partition First-dev Second-dev Firth-dev Sixth-dev Seventh-dev First-std	Other 2.00 2.01 2.11 1.94 2.00 1.98	Open MUTA dd Num 2.35 2.21 2.32 2.39 2.37 2.43 2.35 1.94	sults. -Ended (BI N with Att V Y/N 24.55 24.30 24.61 24.18 24.47 24.39 24.23 23.62	EU-4) tention 11.29 11.20 11.32 11.20 11.23 11.27 11.16 10.90	All 54.69 54.78 54.66 54.78 54.75 54.71 54.82 54.87	Task Type Method Test Set Partition First-dev Second-dev Fourth-dev Firth-dev Sith-dev Seventh-dev First-std	Other 1.84 1.87 1.93 1.85 1.91 1.90 1.97 2.03	Oper 0 0 0 0 0 0 0 0 0 0 0 0 0	sults. -Ended (BI LSTM Q+1 	EU-4) All 12.07 12.08 12.12 11.98 12.00 12.00 12.00 11.88	diff All 45.95 45.94 45.90 46.04 45.96 46.02 46.02
Task Type Method Test Set Partition First-dev Second-dev Fourth-dev First-dev Seventh-dev Sixth-dev Sixth-dev Sixth-dev Sixth-dev Sixth-dev Griginal-dev	Other 2.80 2.87 3.02 3.08 3.09 3.11 3.03 2.73 49.14 49.15	Open HieC du 3.17 3.14 2.93 3.14 3.28 3.20 3.20 3.20 3.20 3.20 3.20 3.23 3.43 3.20 3.20 3.20 3.20 3.20 3.20 3.20 3.2	Ended (BL oAtt (Alt,V) v 26.55 27.02 26.60 26.29 26.52 26.66 26.71 25.81 79.63 79.45	EU-4) GG19) 12.59 12.81 12.61 12.73 12.78 12.78 12.78 12.21 60.48 60.32	diff All 47.89 47.67 47.79 47.87 47.75 47.70 47.71 48.11	Task Type Method Test Set Partition First-dev Second-dev Fourth-dev First-std Original-dev	Other 2.00 2.05 2.01 2.11 1.94 2.08 2.00 1.98 56.73 56.29	Open MUT/ de 2.35 2.21 2.39 2.37 2.43 2.39 2.37 2.43 2.39 2.37 2.43 2.35 3.747	sults. -Ended (BL IN with Att -Y 24.55 24.30 24.61 24.18 24.47 24.39 24.23 23.62 84.11 84.04	EU-4) tention 11.29 11.20 11.22 11.20 11.23 11.27 11.16 10.90 65.98 65.77	All 54.69 54.78 54.66 54.78 54.75 54.71 54.82 54.87 -	Task Type Method Test Set Partition First-dev Second-dev Third-dev Fourth-dev First-std Original-dev	Other 1.84 1.87 1.93 1.91 1.90 1.97 2.03 43.40 43.90	Oper Oper d Num 3.20 3.22 3.22 3.22 3.22 3.24 3.32 3.24 3.32 3.24 3.32 3.24 3.32 3.24 3.32 3.27 3.31 2.86 36.46 36.67	sults. -Ended (BI LSTM Q+1 	EU-4) All 12.07 12.08 12.12 11.98 12.06 12.00 12.00 11.88 58.02 58.18	diff All 45.95 45.94 45.96 46.02 46.02 46.02 - -

Improving Visual Question Answering Models through Robustness Analysis and In-Context Learning with a Chain of **Basic Questions** 23

Table 12. The table shows the six state-of-the-art pretrained VQA models evaluation results on the GBQD and VQA dataset. "-" indicates the results are not available, "-std" represents the accuracy of VQA model evaluated on the complete testing set of GBQD and VQA dataset and "-dev" indicates the accuracy of VQA model evaluated on the partial testing set of GBQD and VQA dataset. In addition,  $diff = Original_{dev_{All}} - X_{dev_{All}}$ , where X is equal to the "First", "Second", etc.

Task Type	I	Open	-Ended (RO	DUGE)		Task Type		Open	-Ended (RC	UGE)		Task Type		Open	-Ended (RC	UGE)	
Method		MUTAN	I without A	ttention		Method		MLE	8 with Atter	ntion		Method		HieCo.	Att (Alt,Res	net200)	
Test Set		de	ev		diff	Test Set		de	ev		diff	Test Set		de	ev.		diff
Partition	Other	Num	Y/N	All	All	Partition	Other	Num	Y/N	All	All	Partition	Other	Num	Y/N	All	All
First-dev	2.68	2.66	26.41	12.42	47.74	First-dev	3.08	2.59	24.70	11.90	53.89	First-dev	3.68	3.13	27.23	13.29	48.52
Second-dev	3.40	3.12	25.47	12.43	47.73	Second-dev	3.20	2.88	24.81	12.03	53.76	Second-dev	3.83	3.76	27.45	13.52	48.29
Third-dev	3.38	2.60	21.83	10.87	49.29	Third-dev	3.10	2.63	22.57	11.04	54.75	Third-dev	3.41	3.28	27.26	13.19	48.62
Fourth-dev	3.04	2.17	23.19	11.21	48.95	Fourth-dev	3.23	2.60	22.82	11.20	54.59	Fourth-dev	3.25	3.37	25.69	12.47	49.34
Fifth-dev	2.93	2.77	26.22	12.47	47.69	Fifth-dev	3.20	2.42	24.75	11.96	53.83	Fifth-dev	3.33	3.47	28.33	13.60	48.21
Sixth-dev	2.43	2.66	27.14	12.60	47.56	Sixth-dev	2.92	2.61	24.49	11.74	54.05	Sixth-dev	3.56	2.99	27.83	13.46	48.35
Seventh-dev	1.66	2.73	26.90	12.13	48.03	Seventh-dev	2.67	2.62	27.49	12.85	52.94	Seventh-dev	2.45	3.38	28.14	13.09	48.72
First-std	2.69	2.57	26.20	12.36	48.09	First-std	2.94	2.38	24.16	11.63	54.05	First-std	3.39	3.01	26.51	12.88	49.18
Original-dev	47.16	37.32	81.45	60.16		Original-dev	57.01	37.51	83.54	65.79	-	Original-dev	51.77	38.65	79.70	61.81	-
Original-std	47.57	36.75	81.56	60.45	-	Original-std	56.60	36.63	83.68	65.68	-	Original-std	51.95	38.22	79.95	62.06	-

(a) MUTAN without Attention model evaluation results.

evaluation results.

(c) MLB with Attention model evaluation results.

Task Type		Open	-Ended (RC	OUGE)		Task Type		Open	-Ended (RC	DUGE)		Task Type		Open	-Ended (RC	UGE)	
Method		HieCo	oAtt (Alt,V	GG19)		Method		MUTA	AN with At	tention		Method			LSTM Q+I		
Test Set		de	v		diff	Test Set		de	ev		diff	Test Set		de	ev.		diff
Partition	Other	Num	Y/N	All	All	Partition	Other	Num	Y/N	All	All	Partition	Other	Num	Y/N	All	All
First-dev	2.88	3.73	24.78	11.96	48.52	First-dev	2.14	2.02	25.38	11.66	54.32	First-dev	1.71	3.56	26.51	12.09	45.93
Second-dev	3.26	3.75	27.49	13.26	47.22	Second-dev	2.12	2.01	22.84	10.70	55.28	Second-dev	2.01	3.40	26.09	12.04	45.98
Third-dev	3.11	3.41	27.73	13.25	47.23	Third-dev	2.13	2.37	22.73	10.61	55.37	Third-dev	1.91	2.92	23.70	10.96	47.06
Fourth-dev	3.05	3.20	25.74	12.38	48.10	Fourth-dev	2.04	2.26	22.70	10.55	55.43	Fourth-dev	1.61	3.37	25.35	11.54	46.48
Fifth-dev	3.13	3.56	28.27	13.49	46.99	Fifth-dev	1.97	2.26	22.72	10.52	55.46	Fifth-dev	1.57	3.32	25.92	11.75	46.27
Sixth-dev	3.33	3.35	27.67	13.32	47.16	Sixth-dev	2.25	2.63	23.91	11.18	54.80	Sixth-dev	2.21	2.79	27.24	12.54	45.48
Seventh-dev	2.78	3.58	28.09	13.25	47.23	Seventh-dev	1.93	2.63	25.10	11.51	54.47	Seventh-dev	1.58	2.99	27.26	12.27	45.75
First-std	2.73	3.41	24.01	11.57	48.75	First-std	2.04	1.88	24.83	11.42	54.35	First-std	1.79	3.42	26.42	12.11	46.07
Original-dev	49.14	38.35	79.63	60.48	-	Original-dev	56.73	38.35	84.11	65.98	-	Original-dev	43.40	36.46	80.87	58.02	-
Original-std	49.15	36.52	79.45	60.32	-	Original-std	56.29	37.47	84.04	65.77	-	Original-std	43.90	36.67	80.38	58.18	-
(b) Hie	CoAtt (	Alt,VC	G19)	model		(d) MUT	AN wi	th Att	ention	mode	1	(f) LSTM C	¢+ו mo	del eva	aluatio	n resu	lts.

evaluation results.

(e) HieCoAtt (Alt,Resnet200) model

evaluation results.

Table 13. The table shows the six state-of-the-art pretrained VQA models evaluation results on the GBQD and VQA dataset. "-" indicates the results are not available, "-std" represents the accuracy of VQA model evaluated on the complete testing set of GBQD and VQA dataset and "-dev" indicates the accuracy of VQA model evaluated on the partial testing set of GBQD and VQA dataset. In addition,  $diff = Original_{dev_{All}} - X_{dev_{All}}$ , where X is equal to the "First", "Second", etc.

#### Jia-Hong Huang, Modar Alfadly, Bernard Ghanem, and Marcel Worring

Task Type	1	Oper	n-Ended (C	IDEr)		Task Type		Ope	n-Ended (C	IDEr)		Task Type		Ope	n-Ended (C	IDEr)	
Method		MUTAN	I without A	ttention		Method		MLI	8 with Atte	ntion		Method		HieCo.	Att (Alt,Res	met200)	
Test Set		de	v		diff	Test Set		d	ev		diff	Test Set		d	ev		diff
Partition	Other	Num	Y/N	All	All	Partition	Other	Num	Y/N	All	All	Partition	Other	Num	Y/N	All	All
First-dev	0.62	12.76	0.18	1.75	58.41	First-dev	1.57	21.95	1.61	3.80	61.99	First-dev	1.36	17.21	0.74	2.82	58.99
Second-dev	2.47	2.89	21.03	10.13	50.03	Second-dev	2.48	2.90	21.91	10.50	55.29	Second-dev	2.57	3.49	22.36	10.79	51.02
Third-dev	0.96	0.33	1.07	0.94	59.22	Third-dev	2.09	2.26	22.52	10.50	55.29	Third-dev	1.36	2.74	7.53	4.04	57.77
Fourth-dev	1.44	1.79	12.32	5.94	54.22	Fourth-dev	3.20	2.91	25.53	12.33	53.46	Fourth-dev	7.02	3.16	6.16	6.25	55.56
Fifth-dev	2.73	3.09	29.80	13.88	46.28	Fifth-dev	2.18	3.37	27.05	12.51	53.28	Fifth-dev	2.62	4.43	24.71	11.88	49.93
Sixth-dev	1.56	2.26	31.64	11.98	48.18	Sixth-dev	2.48	2.19	32.04	14.58	51.21	Sixth-dev	2.96	3.70	31.80	14.87	46.94
Seventh-dev	0.83	1.10	14.58	6.50	53.66	Seventh-dev	1.68	2.07	23.26	10.58	55.21	Seventh-dev	2.20	3.13	18.06	8.81	53.00
First-std	0.66	12.92	0.12	1.72	58.73	First-std	1.60	22.19	1.44	3.68	62.00	First-std	1.44	17.21	0.78	2.81	59.25
Original-dev	47.16	37.32	81.45	60.16	-	Original-dev	57.01	37.51	83.54	65.79	-	Original-dev	51.77	38.65	79.70	61.81	-
Original-std	47.57	36.75	81.56	60.45	-	Original-std	56.60	36.63	83.68	65.68	-	Original-std	51.95	38.22	79.95	62.06	-
(a) MUTA	N with	nout A	ttentio	on mod	lel	(c) Ml	B with	n Atter	ition n	nodel		(e) HieC	oAtt (A	lt,Resi	net200	) mode	el
	evalua	tion re	sults.				evalua	tion re	sults.				evalua	tion re	sults.		
Task Type	1	0	1-Ended (C	IDE-)		Task Type		0	n-Ended (C	IDE-)		Task Type		0	n-Ended (C	IDE-)	
														Ope		· ·	
Method			oAtt (Alt,V	GG19)		Method			AN with At	tention		Method			LSTM Q+I		
Test Set		de			diff	Test Set		de			diff	Test Set			ev		diff
Partition	Other	Num	Y/N	All	All	Partition	Other	Num	Y/N	All	All	Partition	Other	Num	Y/N	All	All
First-dev	1.60	4.80	0.09	1.33	59.15	First-dev	0.81	15.35	1.44	2.64	63.34	First-dev	0.81	2.63	21.86	9.65	48.37
Second-dev	2.51	2.00	20.72	9.93	50.55	Second-dev	1.20	2.79	22.16	9.97	56.01	Second-dev	1.88	2.61	26.16	11.92	46.10
Third-dev	1.21	0.35	0.06	0.65	59.83	Third-dev	1.73	3.46	26.13	11.93	54.05	Third-dev	1.24	0.78	9.38	4.53	53.49
Fourth-dev	5.53	2.03	6.98	5.75	54.73	Fourth-dev	2.01	2.63	23.70	10.98	55.00	Fourth-dev	1.65	1.67	17.29	8.07	49.95
Fifth-dev	2.34	2.78	25.13	11.74	48.74	Fifth-dev	1.27	2.86	27.83	12.34	53.64	Fifth-dev	2.31	2.66	23.24	10.94	47.08
Sixth-dev	2.43	3.61	29.75	13.77	46.71	Sixth-dev	1.46	1.92	30.38	13.38	52.60	Sixth-dev	1.22	2.28	30.87	13.50	44.52
Seventh-dev	1.66	1.89	15.72	7.45	53.03	Seventh-dev	1.42	2.33	23.47	10.57	55.41	Seventh-dev	1.12	1.60	20.68	9.20	48.82
First-std	1.51	5.25	0.08	12.38	59.01	First-std	0.82	15.92	1.33	2.60	63.17	First-std	0.86	2.61	21.88	9.70	48.48
												Online of the	43.40				
Original-dev	49.14	38.35	79.63	60.48	-	Original-dev	56.73	38.35	84.11	65.98	-	Original-dev	45.40	36.46	80.87	58.02	-
			79.63 79.45	60.48 60.32	-	Original-dev Original-std	56.73 56.29	38.35 37.47	84.11 84.04	65.98 65.77	-	Original-dev Original-std	43.40	36.46 36.67	80.87 80.38	58.02 58.18	-
Original-dev	49.14 49.15	38.35 36.52	79.45	60.32			56.29	37.47	84.04	65.77	-		43.90	36.67	80.38	58.18	lts.

Table 14. The table shows the six state-of-the-art pretrained VQA models evaluation results on the GBQD and VQA dataset. "-" indicates the results are not available, "-std" represents the accuracy of VQA model evaluated on the complete testing set of GBQD and VQA dataset. In addition,  $diff = Original_{dev_{AII}} - X_{dev_{AII}}$ , where X is equal to the "First", "Second", etc.

Task Type	1	Open-	Ended (ME	TEOR)		Task Type	I	Open-	Ended (ME	TEOR)		Task Type	1	Open-	Ended (ME	TEOR)	
Method		MUTAN	I without A	Attention		Method		MLE	8 with Atte	ntion		Method		HieCo.	Att (Alt,Res	net200)	
Test Set		de	ev		diff	Test Set		de	ev		diff	Test Set		de	ev		diff
Partition	Other	Num	Y/N	All	All	Partition	Other	Num	Y/N	All	All	Partition	Other	Num	Y/N	All	All
First-dev	2.46	2.64	20.43	9.86	50.30	First-dev	2.33	2.55	22.96	10.82	54.97	First-dev	3.34	3.38	21.92	10.97	50.84
Second-dev	2.55	2.56	18.70	9.18	50.98	Second-dev	2.54	2.37	22.60	10.76	55.03	Second-dev	3.21	3.17	21.55	10.73	51.08
Third-dev	2.39	2.56	18.90	9.18	50.98	Third-dev	2.51	2.03	22.17	10.53	55.26	Third-dev	3.29	3.51	21.44	10.76	51.05
Fourth-dev	2.18	2.43	20.38	9.68	50.48	Fourth-dev	2.33	2.29	22.86	10.75	55.04	Fourth-dev	3.20	3.41	22.21	11.02	50.79
Fifth-dev	2.19	2.54	21.77	10.26	49.90	Fifth-dev	2.33	2.24	23.27	10.91	54.88	Fifth-dev	3.24	3.36	22.64	11.21	50.60
Sixth-dev	2.05	2.68	22.66	10.58	49.58	Sixth-dev	2.36	2.15	24.65	11.48	54.31	Sixth-dev	3.05	3.34	23.26	11.38	50.43
Seventh-dev	1.99	2.76	23.18	10.77	49.39	Seventh-dev	2.29	2.12	24.33	11.32	54.47	Seventh-dev	3.12	3.53	23.52	11.54	50.27
First-std	2.37	2.48	20.11	9.69	50.76	First-std	2.29	2.17	23.14	10.87	54.81	First-std	3.32	3.18	21.78	10.92	51.14
Original-dev	47.16	37.32	81.45	60.16	-	Original-dev	57.01	37.51	83.54	65.79	-	Original-dev	51.77	38.65	79.70	61.81	-
Original-std	47.57	36.75	81.56	60.45	-	Original-std	56.60	36.63	83.68	65.68	-	Original-std	51.95	38.22	79.95	62.06	-

 
 (a) MUTAN without Attention model evaluation results.
 (c) MLB with Attention model evaluation results.
 (e) HieCoAtt (Alt,Resnet200) model evaluation results.

 Task Type
 Open-Ended (METEOR)
 Task Type

 Open-Ended (METEOR)
 Task Type
 Open-Ended (METEOR)

Method		HieC	oAtt (Alt,V	GG19)		Method		MUTA	N with At	tention		Method			LSTM Q+I		
Test Set		de	v		diff	Test Set		de	v		diff	Test Set		de	ev		diff
Partition	Other	Num	Y/N	All	All	Partition	Other	Num	Y/N	All	All	Partition	Other	Num	Y/N	All	All
First-dev	2.67	3.09	20.98	10.23	50.25	First-dev	1.87	2.19	24.18	11.06	54.92	First-dev	2.15	3.26	21.91	10.38	47.64
Second-dev	2.91	2.88	19.80	9.84	50.64	Second-dev	1.89	2.18	23.81	10.92	55.06	Second-dev	2.04	3.24	21.91	10.32	47.70
Third-dev	2.83	3.16	20.14	9.97	50.51	Third-dev	1.88	2.11	23.48	10.77	55.21	Third-dev	2.08	2.68	21.67	10.19	47.83
Fourth-dev	2.68	3.31	21.24	10.37	50.11	Fourth-dev	1.82	2.20	23.94	10.94	55.04	Fourth-dev	2.12	2.62	22.57	10.57	47.45
Fifth-dev	2.60	3.13	22.05	10.64	49.84	Fifth-dev	1.67	2.28	24.18	10.98	55.00	Fifth-dev	1.94	2.86	23.67	10.96	47.06
Sixth-dev	2.54	3.23	22.88	10.96	49.52	Sixth-dev	1.74	2.20	24.77	11.24	54.74	Sixth-dev	1.96	2.69	24.49	11.28	46.74
Seventh-dev	2.56	3.23	22.94	11.00	49.48	Seventh-dev	1.69	2.30	25.05	11.34	54.64	Seventh-dev	1.94	2.61	24.12	11.12	46.90
First-std	2.65	2.89	20.92	10.21	50.11	First-std	1.83	2.02	24.28	11.10	54.67	First-std	2.00	2.76	22.00	10.32	47.86
Original-dev	49.14	38.35	79.63	60.48		Original-dev	56.73	38.35	84.11	65.98	-	Original-dev	43.40	36.46	80.87	58.02	-
Original-std	49.15	36.52	79.45	60.32	-	Original-std	56.29	37.47	84.04	65.77	-	Original-std	43.90	36.67	80.38	58.18	-
(b) Hie	CoAtt	Alt,VC	GG 19)	model		(d) MU1	AN w	ith Att	ention	mode	1	(f) LSTM C	¢+ו mo	del eva	aluatio	on resu	ılts.

Table 15. The table shows the six state-of-the-art pretrained VQA models evaluation results on the GBQD and VQA dataset. "-" indicates the results are not available, "-std" represents the accuracy of VQA model evaluated on the complete testing set of GBQD and VQA dataset and "-dev" indicates the accuracy of VQA model evaluated on the partial testing set of GBQD and VQA dataset. In addition,  $diff = Original_{dev_{AII}} - X_{dev_{AII}}$ , where X is equal to the "First", "Second", etc.

evaluation results.

Manuscript submitted to ACM

evaluation results.

Task Type			-Ended (BL			Task Type			-Ended (BL			Task Type			-Ended (BL		
Method		MUTAN	I without A	ttention		Method		MLF	3 with Atter	ntion		Method		HieCo.	Att (Alt,Res	net200)	
Test Set		de	v		diff	Test Set		de	ev		diff	Test Set		de	ev		diff
Partition	Other	Num	Y/N	All	All	Partition	Other	Num	Y/N	All	All	Partition	Other	Num	Y/N	All	All
First-dev	1.37	2.63	33.31	14.62	45.54	First-dev	1.99	2.38	28.08	12.74	53.05	First-dev	2.57	2.93	28.04	13.06	48.75
Second-dev	1.61	2.71	28.93	12.94	47.22	Second-dev	1.90	2.22	28.31	12.77	53.02	Second-dev	2.60	2.79	28.16	13.11	48.70
Third-dev	1.56	2.91	29.32	13.10	47.06	Third-dev	2.00	2.48	28.26	12.83	52.96	Third-dev	2.62	2.83	28.18	13.13	48.68
Fourth-dev	1.51	2.76	29.03	12.94	47.22	Fourth-dev	1.97	2.53	28.00	12.72	53.07	Fourth-dev	2.68	2.97	28.34	13.24	48.57
Fifth-dev	1.62	2.85	29.11	13.04	47.12	Fifth-dev	1.89	2.23	28.10	12.68	53.11	Fifth-dev	2.72	2.97	28.19	13.20	48.61
Sixth-dev	1.63	2.69	29.16	13.04	47.12	Sixth-dev	1.90	2.24	28.18	12.72	53.07	Sixth-dev	2.71	3.07	28.03	13.14	48.67
Seventh-dev	1.57	2.81	28.93	12.93	47.23	Seventh-dev	1.81	2.37	28.13	12.67	53.12	Seventh-dev	2.60	2.92	27.85	13.00	48.81
First-std	1.48	2.60	33.10	14.63	45.82	First-std	2.13	2.43	28.05	12.84	52.84	First-std	2.82	3.04	27.74	13.11	48.95
Original-dev	47.16	37.32	81.45	60.16		Original-dev	57.01	37.51	83.54	65.79	-	Original-dev	51.77	38.65	79.70	61.81	-
Original-std	47.57	36.75	81.56	60.45	-	Original-std	56.60	36.63	83.68	65.68	-	Original-std	51.95	38.22	79.95	62.06	-
(a) MUTA	N with	nout A	ttentio	n mod	lel	(c) MI	B with	Atten	tion m	nodel		(e) HieCo	oAtt (A	lt,Resi	net200	) mode	el
. ,	evaluat	tion ro	aulta			. ,	evaluat	ion ro	culto			. ,	evaluat	tion ro	oulto.		
c c	evalua	lion re	suns.				evalua	lion re	suits.				evalua	lion re	suits.		
Task Type		Open	-Ended (BL	EU-1)		Task Type	1	Open	-Ended (BL	EU-1)		Task Type	I	Open	-Ended (BL	.EU-1)	
Method		HieC	oAtt (Alt,V	GG19)		Method		MUTA	N with Att	ention		Method			LSTM Q+I		
Test Set		de	v		diff	Test Set		de	ev		diff	Test Set		de	ev		diff
Partition	Other	Num	Y/N	All	All	Partition	Other	Num	Y/N	All	All	Partition	Other	Num	Y/N	All	All
First-dev	2.28	2.62	27.61	12.71	47.77	First-dev	1.52	2.32								12.99	45.03
							1.52	2.32	29.67	13.16	52.82	First-dev	1.51	2.29	29.27		
Second-dev	2.33	2.68	28.23	13.00	47.48	Second-dev	1.52	2.32	29.67 28.68	13.16 12.65	52.82 53.33	First-dev Second-dev	1.51 1.57	2.29 2.29	29.27 29.61	12.99	44.86
Second-dev Third-dev	2.33 2.25	2.68 2.76	28.23 28.43														
				13.00	47.48	Second-dev	1.38	1.98	28.68	12.65	53.33	Second-dev	1.57	2.29	29.61	13.16	44.86
Third-dev	2.25	2.76	28.43	13.00 13.05	47.48 47.43	Second-dev Third-dev	1.38 1.48	1.98 2.03	28.68 28.50	12.65 12.63	53.33 53.35	Second-dev Third-dev	1.57 1.63	2.29 2.43	29.61 29.74	13.16 13.25	44.86 44.77
Third-dev Fourth-dev Fifth-dev Sixth-dev	2.25 2.23	2.76 2.84	28.43 28.46 28.48 28.37	13.00 13.05 13.06	47.48 47.43 47.42	Second-dev Third-dev Fourth-dev Fifth-dev Sixth-dev	1.38 1.48 1.54	1.98 2.03 2.19	28.68 28.50 28.78	12.65 12.63 12.79	53.33 53.35 53.19	Second-dev Third-dev Fourth-dev Fifth-dev Sixth-dev	1.57 1.63 1.61	2.29 2.43 2.39	29.61 29.74 29.65	13.16 13.25 13.20	44.86 44.77 44.82
Third-dev Fourth-dev Fifth-dev	2.25 2.23 2.22	2.76 2.84 2.47	28.43 28.46 28.48	13.00 13.05 13.06 13.03	47.48 47.43 47.42 47.45	Second-dev Third-dev Fourth-dev Fifth-dev	1.38 1.48 1.54 1.49	1.98 2.03 2.19 2.27	28.68 28.50 28.78 28.52	12.65 12.63 12.79 12.67	53.33 53.35 53.19 53.31	Second-dev Third-dev Fourth-dev Fifth-dev	1.57 1.63 1.61 1.61	2.29 2.43 2.39 2.22	29.61 29.74 29.65 29.78	13.16 13.25 13.20 13.23	44.86 44.77 44.82 44.79
Third-dev Fourth-dev Fifth-dev Sixth-dev	2.25 2.23 2.22 2.23	2.76 2.84 2.47 2.65	28.43 28.46 28.48 28.37	13.00 13.05 13.06 13.03 13.00	47.48 47.43 47.42 47.45 47.48	Second-dev Third-dev Fourth-dev Fifth-dev Sixth-dev	1.38 1.48 1.54 1.49 1.48	1.98 2.03 2.19 2.27 2.24	28.68 28.50 28.78 28.52 28.27	12.65 12.63 12.79 12.67 12.56	53.33 53.35 53.19 53.31 53.42	Second-dev Third-dev Fourth-dev Fifth-dev Sixth-dev	1.57 1.63 1.61 1.61 1.53	2.29 2.43 2.39 2.22 2.53	29.61 29.74 29.65 29.78 29.80	13.16 13.25 13.20 13.23 13.24	44.86 44.77 44.82 44.79 44.78
Third-dev Fourth-dev Fifth-dev Sixth-dev Seventh-dev First-std Original-dev	2.25 2.23 2.22 2.23 2.24 2.35 49.14	2.76 2.84 2.47 2.65 2.68 2.64 38.35	28.43 28.46 28.48 28.37 28.34 27.33 79.63	13.00 13.05 13.06 13.03 13.00 13.00 12.68 60.48	47.48 47.43 47.42 47.45 47.48 47.48	Second-dev Third-dev Fourth-dev Fifth-dev Sixth-dev Seventh-dev First-std Original-dev	1.38 1.48 1.54 1.49 1.48 1.45 1.62 56.73	1.98 2.03 2.19 2.27 2.24 2.04 2.34 38.35	28.68 28.50 28.78 28.52 28.27 28.64 29.50 84.11	12.65 12.63 12.79 12.67 12.56 12.67 13.19 65.98	53.33 53.35 53.19 53.31 53.42 53.31	Second-dev Third-dev Fourth-dev Fifth-dev Sixth-dev Seventh-dev First-std Original-dev	1.57 1.63 1.61 1.61 1.53 1.53 1.56 43.40	2.29 2.43 2.39 2.22 2.53 2.43 2.44 36.46	29.61 29.74 29.65 29.78 29.80 29.63 28.76 80.87	13.16 13.25 13.20 13.23 13.24 13.16 12.86 58.02	44.86 44.77 44.82 44.79 44.78 44.86
Third-dev Fourth-dev Fifth-dev Sixth-dev Seventh-dev First-std	2.25 2.23 2.22 2.23 2.24 2.35	2.76 2.84 2.47 2.65 2.68 2.64	28.43 28.46 28.48 28.37 28.34 27.33	13.00 13.05 13.06 13.03 13.00 13.00 12.68	47.48 47.43 47.42 47.45 47.48 47.48 47.48 47.64	Second-dev Third-dev Fourth-dev Fifth-dev Sixth-dev Seventh-dev First-std	1.38 1.48 1.54 1.49 1.48 1.45 1.62	1.98 2.03 2.19 2.27 2.24 2.04 2.34	28.68 28.50 28.78 28.52 28.27 28.64 29.50	12.65 12.63 12.79 12.67 12.56 12.67 13.19	53.33 53.35 53.19 53.31 53.42 53.31 52.58	Second-dev Third-dev Fourth-dev Fifth-dev Sixth-dev Seventh-dev First-std	1.57 1.63 1.61 1.61 1.53 1.53 1.55	2.29 2.43 2.39 2.22 2.53 2.43 2.44	29.61 29.74 29.65 29.78 29.80 29.63 28.76	13.16 13.25 13.20 13.23 13.24 13.16 12.86	44.86 44.77 44.82 44.79 44.78 44.86
Third-dev Fourth-dev Fifth-dev Sixth-dev Seventh-dev First-std Original-dev	2.25 2.23 2.22 2.23 2.24 2.35 49.14 49.15	2.76 2.84 2.47 2.65 2.68 2.64 38.35 36.52	28.43 28.46 28.48 28.37 28.34 27.33 79.63 79.45	13.00 13.05 13.06 13.03 13.00 13.00 12.68 60.48 60.32	47.48 47.43 47.42 47.45 47.48 47.48 47.48 47.64	Second-dev Third-dev Fourth-dev Sixth-dev Seventh-dev First-std Original-dev Original-std	1.38 1.48 1.54 1.49 1.48 1.45 1.62 56.73	1.98 2.03 2.19 2.27 2.24 2.04 2.34 38.35 37.47	28.68 28.50 28.78 28.52 28.27 28.64 29.50 84.11 84.04	12.65 12.63 12.79 12.67 12.56 12.67 13.19 65.98 65.77	53.33 53.35 53.19 53.31 53.42 53.31 52.58 -	Second-dev Third-dev Fourth-dev Fifth-dev Sixth-dev Seventh-dev First-std Original-dev	1.57 1.63 1.61 1.53 1.53 1.55 43.40 43.90	2.29 2.43 2.39 2.22 2.53 2.43 2.44 36.46 36.67	29.61 29.74 29.65 29.78 29.80 29.63 28.76 80.87 80.38	13.16 13.25 13.20 13.23 13.24 13.16 12.86 58.02 58.18	44.86 44.77 44.82 44.79 44.78 44.86 45.32

Table 16. The table shows the six state-of-the-art pretrained VQA models evaluation results on the YNBQD and VQA dataset. "-" indicates the results are not available, "-std" represents the accuracy of VQA model evaluated on the complete testing set of YNBQD and VQA dataset and "-dev" indicates the accuracy of VQA model evaluated on the partial testing set of YNBQD and VQA dataset. In addition,  $diff = Original_{dev_{All}} - X_{dev_{All}}$ , where X is equal to the "First", "Second", etc.

Task Type	I	Open	-Ended (BI	.EU-2)		Task Type		Open	-Ended (BL	EU-2)		Task Type		Open	-Ended (BL	.EU-2)	
Method		MUTAN	I without A	ttention		Method		MLE	8 with Atter	ntion		Method		HieCo.	Att (Alt,Res	net200)	
Test Set		de	ev		diff	Test Set		de	ev		diff	Test Set		de	ev.		diff
Partition	Other	Num	Y/N	All	All	Partition	Other	Num	Y/N	All	All	Partition	Other	Num	Y/N	All	All
First-dev	1.41	2.89	33.51	14.75	45.41	First-dev	1.98	2.64	28.38	12.89	52.90	First-dev	2.62	3.50	28.01	13.14	48.67
Second-dev	1.66	2.86	29.20	13.10	47.06	Second-dev	2.08	2.45	28.05	12.78	53.01	Second-dev	2.72	3.48	28.12	13.22	48.59
Third-dev	1.56	2.91	29.32	13.10	47.06	Third-dev	2.00	2.48	28.26	12.83	52.96	Third-dev	2.79	3.39	28.17	13.27	48.54
Fourth-dev	1.51	2.76	29.03	12.94	47.22	Fourth-dev	1.97	2.53	28.00	12.72	53.07	Fourth-dev	2.76	3.44	28.32	13.33	48.48
Fifth-dev	1.61	2.85	29.34	13.13	47.03	Fifth-dev	1.92	2.34	28.64	12.93	52.86	Fifth-dev	2.74	3.48	28.24	13.28	48.53
Sixth-dev	1.63	2.86	29.20	13.08	47.08	Sixth-dev	1.95	2.37	28.66	12.96	52.83	Sixth-dev	2.68	3.38	28.30	13.27	48.54
Seventh-dev	1.50	2.97	28.87	12.89	47.27	Seventh-dev	1.90	2.44	28.34	12.81	52.98	Seventh-dev	2.79	3.30	28.46	13.38	48.43
First-std	1.35	2.86	32.94	14.52	45.93	First-std	2.06	2.70	28.50	13.02	52.66	First-std	2.61	3.20	28.00	13.13	48.93
Original-dev	47.16	37.32	81.45	60.16	-	Original-dev	57.01	37.51	83.54	65.79	-	Original-dev	51.77	38.65	79.70	61.81	-
Original-std	47.57	36.75	81.56	60.45	-	Original-std	56.60	36.63	83.68	65.68	-	Original-std	51.95	38.22	79.95	62.06	-

81.56 60.45 (a) MUTAN without Attention model evaluation results.

evaluation results.

(c) MLB with Attention model evaluation results.

Task Type		Open	-Ended (BL	EU-2)		Task Type		Open	-Ended (BL	.EU-2)		Task Type		Open	-Ended (BI	EU-2)	
Method		HieCo	oAtt (Alt,V	GG19)		Method		MUTA	AN with At	tention		Method			LSTM Q+I		
Test Set		de	v		diff	Test Set		de	ev		diff	Test Set		de	ev		diff
Partition	Other	Num	Y/N	All	All	Partition	Other	Num	Y/N	All	All	Partition	Other	Num	Y/N	All	All
First-dev	2.23	3.01	27.25	12.58	47.90	First-dev	1.45	2.24	29.63	13.10	52.88	First-dev	1.60	2.65	28.81	12.88	45.14
Second-dev	2.62	3.50	28.01	13.14	47.34	Second-dev	1.38	2.22	28.41	12.57	53.41	Second-dev	1.65	2.33	29.48	13.15	44.87
Third-dev	2.27	3.10	28.33	13.06	47.42	Third-dev	1.48	2.03	28.50	12.63	53.35	Third-dev	1.63	2.54	29.66	13.23	44.79
Fourth-dev	2.25	3.11	28.33	13.05	47.43	Fourth-dev	1.54	2.19	28.78	12.79	53.19	Fourth-dev	1.60	2.63	29.26	13.07	44.95
Fifth-dev	2.24	3.05	28.34	13.04	47.44	Fifth-dev	1.39	2.39	28.71	12.71	53.27	Fifth-dev	1.61	2.55	29.96	13.34	44.68
Sixth-dev	2.29	3.34	28.36	13.11	47.37	Sixth-dev	1.47	2.08	28.65	12.69	53.29	Sixth-dev	1.68	2.60	29.39	13.15	44.87
Seventh-dev	2.24	3.05	28.58	13.14	47.34	Seventh-dev	1.45	2.16	28.50	12.63	53.35	Seventh-dev	1.53	2.44	29.75	13.21	44.81
First-std	2.36	2.29	27.51	12.78	47.54	First-std	1.58	2.38	29.15	13.02	52.75	First-std	1.55	2.59	29.22	13.06	45.12
Original-dev	49.14	38.35	79.63	60.48		Original-dev	56.73	38.35	84.11	65.98	-	Original-dev	43.40	36.46	80.87	58.02	-
Original-std	49.15	36.52	79.45	60.32	-	Original-std	56.29	37.47	84.04	65.77	-	Original-std	43.90	36.67	80.38	58.18	-
(b) Hie	CoAtt (	Alt,VC	G19)	model		(d) MU1	ran wi	th Att	ention	mode	1	(f) LSTM C	Q+I mo	del eva	aluatic	n resu	lts.

evaluation results.

Table 17. The table shows the six state-of-the-art pretrained VQA models evaluation results on the YNBQD and VQA dataset. "-" indicates the results are not available, "-std" represents the accuracy of VQA model evaluated on the complete testing set of YNBQD and VQA dataset and "-dev" indicates the accuracy of VQA model evaluated on the partial testing set of YNBQD and VQA dataset. In addition,  $diff = Original_{dev_{All}} - X_{dev_{All}}$ , where X is equal to the "First", "Second", etc.

Manuscript submitted to ACM

(e) HieCoAtt (Alt,Resnet200) model

evaluation results.

#### Jia-Hong Huang, Modar Alfadly, Bernard Ghanem, and Marcel Worring

Task Type	1		-Ended (BL			Task Type			-Ended (BL			Task Type			-Ended (BI		
Method		MUTAN	I without A	ttention		Method		MLI	8 with Atte	ntion		Method		HieCo.	Att (Alt,Res	net200)	
Test Set		de			diff	Test Set		de			diff	Test Set			ev		diff
Partition	Other	Num	Y/N	All	All	Partition	Other	Num	Y/N	All	All	Partition	Other	Num	Y/N	All	All
First-dev	1.33	2.69	32.75	14.37	45.79	First-dev	2.05	2.59	27.65	12.62	53.17	First-dev	2.55	3.26	27.80	12.99	48.82
Second-dev	1.58	2.67	28.73	12.84	47.32	Second-dev	2.02	2.52	27.77	12.64	53.15	Second-dev	2.56	3.20	28.05	13.09	48.72
Third-dev	1.56	2.82	28.35	12.69	47.47	Third-dev	1.92	2.37	28.01	12.67	53.12	Third-dev	2.79	3.08	27.84	13.10	48.71
Fourth-dev	1.58	2.83	28.47	12.75	47.41	Fourth-dev	1.94	2.58	27.70	12.58	53.21	Fourth-dev	2.71	3.24	28.31	13.27	48.54
Fifth-dev	1.57	2.62	28.57	12.77	47.39	Fifth-dev	1.85	2.51	27.94	12.63	53.16	Fifth-dev	2.69	3.08	27.62	12.96	48.85
Sixth-dev	1.53	2.51	28.61	12.75	47.41	Sixth-dev	1.89	2.54	28.14	12.74	53.05	Sixth-dev	2.83	3.12	28.02	13.20	48.61
Seventh-dev	1.57	2.68	28.03	12.55	47.61	Seventh-dev	1.94	2.18	27.58	12.49	53.30	Seventh-dev	2.68	3.06	27.62	12.96	48.85
First-std	1.22	2.81	32.85	14.42	46.03	First-std	1.91	2.78	28.31	12.88	52.80	First-std	2.45	3.14	27.61	12.89	49.17
Original-dev	47.16	37.32	81.45	60.16	-	Original-dev	57.01	37.51	83.54	65.79	-	Original-dev	51.77	38.65	79.70	61.81	-
Original-std	47.57	36.75	81.56	60.45		Original-std	56.60	36.63	83.68	65.68	-	Original-std	51.95	38.22	79.95	62.06	-
(a) MUTA	N with	nout A	ttentio	n moc	lel	(c) ML	.B with	n Atter	ition n	nodel		(e) HieC	oAtt (A	lt,Resi	net200	) mode	el
(	evaluat	tion re	sults.				evalua	tion re	sults.				evalua	tion re	sults.		
Task Type	I	Open	-Ended (BL	EU-3)		Task Type	I	Open	-Ended (BL	.EU-3)		Task Type	I	Open	-Ended (BI	.EU-3)	
Method		HieC	oAtt (Alt.V	GG19)		Method		MUT	N with At	tention		Method			LSTM Q+I	1	
Test Set		de	v	,	diff	Test Set		de	v		diff	Test Set		de	~		diff
Partition	Other	Num	Y/N	All	All	Partition	Other	Num	Y/N	All	All	Partition	Other	Num	Y/N	All	All
First-dev	2.45	3.03	27.34	12.73	47.75	First-dev	1.50	2.31	28.94	12.85	53.13	First-dev	1.46	2.66	28.97	12.88	45.14
Second-dev	2.29	3.06	27.91	12.89	47.59	Second-dev	1.41	2.37	28.03	12.44	53.54	Second-dev	1.54	2.72	29.35	13.08	44.94
Third-dev	2.33	2.90	27.97	12.91	47.57	Third-dev	1.47	2.26	27.96	12.43	53.55	Third-dev	1.57	2.91	29.73	13.27	44.75
Fourth-dev	2.30	2.97	28.38	13.08	47.40	Fourth-dev	1.45	1.91	28.04	12.42	53,56	Fourth-dev	1.54	2.68	29.34	13.07	44.95
Fifth-dev	2.34	2.79	27.81	12.84	47.64	Fifth-dev	1.46	2.33	28.45	12.63	53.35	Fifth-dev	1.46	2.70	29.88	13.26	44.76
Sixth-dev	2.27	3.01	28.13	12.96	47.52	Sixth-dev	1.47	2.12	28.25	12.53	53,45	Sixth-dev	1.48	2.67	29.58	13.14	44.88
Seventh-dev	2.24	2.90	27.84	12.82	47.66	Seventh-dev	1.41	1.95	27.83	12.31	53.67	Seventh-dev	1.56	2.47	29.26	13.03	44.99
First-std	2.31	2.97	26.98	12.55	47.77	First-std	1.47	2.44	29.26	13.02	52.75	First-std	1.49	2.61	29.11	12.99	45.19
Original-dev	49.14	38.35	79.63	60.48	-	Original-dev	56.73	38.35	84.11	65.98	-	Original-dev	43.40	36.46	80.87	58.02	-
Original-std	49.15	36.52	79.45	60.32	-	Original-std	56.29	37.47	84.04	65.77	-	Original-std	43.90	36.67	80.38	58.18	-
(b) Hie	CoAtt (	Alt,VC	GG 19) I	model		(d) MU1	FAN wi	th Att	ention	mode	1	(f) LSTM C	Q+l mo	del eva	aluatio	on resu	ilts.
	evaluat						evaluat										

Table 18. The table shows the six state-of-the-art pretrained VQA models evaluation results on the YNBQD and VQA dataset. "-" indicates the results are not available, "-std" represents the accuracy of VQA model evaluated on the complete testing set of YNBQD and VQA dataset. In addition,  $diff = Original_{dev_{AII}} - X_{dev_{AII}}$ , where X is equal to the "First", "Second", etc.

Task Type	1	0	-Ended (BI	ELL ()		Task Type		0	-Ended (BL	TIL A		Task Type		0	-Ended (BI	TIL ()	
lask Type		Open	-Ended (BI	LU-4)		Task Type		Open	i-Ended (BL	EU-4)		Task Type		Open	-Ended (BL	.EU-4)	
Method		MUTAN	I without A	ttention		Method		MLI	3 with Atte	ntion		Method		HieCo.	Att (Alt,Res	net200)	
Test Set		de	ev		diff	Test Set		d	ev		diff	Test Set		de	ev		diff
Partition	Other	Num	Y/N	All	All	Partition	Other	Num	Y/N	All	All	Partition	Other	Num	Y/N	All	All
First-dev	1.31	2.63	33.27	14.57	45.59	First-dev	1.92	2.36	28.46	12.86	52.93	First-dev	2.41	3.19	28.14	13.06	48.75
Second-dev	1.58	2.63	29.26	13.06	47.10	Second-dev	1.88	2.02	28.06	12.64	53.15	Second-dev	2.46	2.92	28.18	13.06	48.75
Third-dev	1.53	2.68	28.93	12.90	47.26	Third-dev	1.92	2.26	28.50	12.87	52.92	Third-dev	2.62	2.89	28.29	13.18	48.63
Fourth-dev	1.58	2.59	28.92	12.91	47.25	Fourth-dev	1.84	2.29	27.93	12.60	53.19	Fourth-dev	2.58	3.15	28.36	13.23	48.58
Fifth-dev	1.51	2.69	29.28	13.03	47.13	Fifth-dev	1.86	2.13	28.34	12.76	53.03	Fifth-dev	2.55	2.97	27.86	12.98	48.83
Sixth-dev	1.59	2.47	29.40	13.10	47.06	Sixth-dev	1.86	2.29	28.49	12.84	52.95	Sixth-dev	2.60	3.12	28.14	13.14	48.67
Seventh-dev	1.54	2.53	28.56	12.74	47.42	Seventh-dev	1.83	2.25	28.17	12.68	53.11	Seventh-dev	2.60	2.87	28.18	13.13	48.68
First-std	1.41	2.67	33.06	14.58	45.87	First-std	2.01	2.62	28.09	12.82	52.86	First-std	2.61	2.90	28.06	13.13	48.93
Original-dev	47.16	37.32	81.45	60.16	-	Original-dev	57.01	37.51	83.54	65.79	-	Original-dev	51.77	38.65	79.70	61.81	-

 
 Original-dev Original-dev
 47.10 (A)
 57.2 (A)
 61.43 (A)
 -Original-det
 -(B)
 Original-det (A)
 57.4 (A)
 67.7 (A)
 1.77 (A)
 38.55 (A)
 01.61 (A)
 -Original-det (A)
 -(C)
 Original-det (A)
 05.79 (A)
 1.77 (A)
 38.55 (A)
 79.76 (A)
 01.61 (A)
 -Original-det (A)
 -(C)
 Original-det (A)
 <th

Method		HieC	oAtt (Alt,V	GG19)		Method							LSTM Q+I				
Test Set		de	ev		diff	Test Set		de	v		diff	Test Set		de	ev		diff
Partition	Other	Num	Y/N	All	All	Partition	Other	Num	Y/N	All	All	Partition	Other	Num	Y/N	All	All
First-dev	2.19	2.64	27.47	12.61	47.87	First-dev	1.42	1.96	29.38	12.95	53.03	First-dev	1.59	2.17	28.94	12.88	45.14
Second-dev	2.17	2.78	28.07	12.86	47.62	Second-dev	1.38	1.97	28.35	12.51	53.47	Second-dev	1.57	2.49	29.33	13.06	44.96
Third-dev	2.17	2.73	28.46	13.02	47.46	Third-dev	1.35	1.66	28.78	12.64	53.34	Third-dev	1.54	2.40	29.56	13.13	44.89
Fourth-dev	2.17	2.79	28.29	12.95	47.53	Fourth-dev	1.33	2.12	28.57	12.60	53.38	Fourth-dev	1.56	2.43	29.20	13.00	45.02
Fifth-dev	2.23	2.72	28.06	12.88	47.60	Fifth-dev	1.32	1.90	28.72	12.63	53.35	Fifth-dev	1.51	2.44	29.41	13.06	44.96
Sixth-dev	2.24	3.03	28.44	13.07	47.41	Sixth-dev	1.43	1.76	28.46	12.56	53.42	Sixth-dev	1.44	2.30	29.42	13.02	45.00
Seventh-dev	2.06	2.60	28.53	12.98	47.50	Seventh-dev	1.38	1.87	28.54	12.58	53.40	Seventh-dev	1.58	2.16	29.10	12.93	45.09
First-std	2.29	2.85	27.52	12.74	47.48	First-std	1.53	2.26	29.29	13.05	52.72	First-std	1.53	2.59	29.29	13.08	45.10
Original-dev	49.14	38.35	79.63	60.48	-	Original-dev	56.73	38.35	84.11	65.98	-	Original-dev	43.40	36.46	80.87	58.02	-
Original-std	49.15	36.52	79.45	60.32	-	Original-std	56.29	37.47	84.04	65.77	-	Original-std	43.90	36.67	80.38	58.18	-
(b) Hie	CoAtt (	(Alt,VC	GG 19)	model		(d) MU1	FAN wi	ith Att	ention	mode	I	(f) LSTM (	Q+l mo	del eva	aluatic	on resu	lts.
	evalua	tion re	sults.				evalua	tion re	sults.								

Table 19. The table shows the six state-of-the-art pretrained VQA models evaluation results on the YNBQD and VQA dataset. "-" indicates the results are not available, "-std" represents the accuracy of VQA model evaluated on the complete testing set of YNBQD and VQA dataset and "-dev" indicates the accuracy of VQA model evaluated on the partial testing set of YNBQD and VQA dataset. In addition,  $diff = Original_{dev_{AII}} - X_{dev_{AII}}$ , where X is equal to the "First", "Second", etc.

Task Type			-Ended (RC			Task Type			-Ended (RC			Task Type			-Ended (RC		
Method		MUTAN	I without A	ttention		Method		MLF	8 with Atter	ntion		Method		HieCo	Att (Alt,Res	met200)	
Test Set		de	v		diff	Test Set		de	ev		diff	Test Set		d	ev		diff
Partition	Other	Num	Y/N	All	All	Partition	Other	Num	Y/N	All	All	Partition	Other	Num	Y/N	All	All
First-dev	1.55	2.35	29.92	13.28	46.88	First-dev	1.89	2.33	28.44	12.83	52.96	First-dev	2.72	2.76	27.45	12.87	48.94
Second-dev	1.47	2.67	28.79	12.81	47.35	Second-dev	1.64	2.50	31.01	13.79	52.00	Second-dev	2.68	2.77	28.25	13.19	48.62
Third-dev	1.40	2.48	25.47	11.40	48.76	Third-dev	1.83	2.19	26.32	11.92	53.87	Third-dev	2.74	2.98	27.84	13.07	48.74
Fourth-dev	1.67	2.59	26.52	11.97	48.19	Fourth-dev	1.85	2.61	27.86	12.60	53.19	Fourth-dev	2.43	2.87	26.70	12.44	49.37
Fifth-dev	1.59	2.92	29.18	13.06	47.10	Fifth-dev	1.92	2.37	29.53	13.30	52.49	Fifth-dev	2.71	2.83	29.40	13.68	48.13
Sixth-dev	1.97	2.62	29.74	13.44	46.72	Sixth-dev	2.28	2.50	27.24	12.54	53.25	Sixth-dev	3.06	2.82	28.54	13.49	48.32
Seventh-dev	1.69	2.60	29.30	13.12	47.04	Seventh-dev	2.01	2.43	29.77	13.45	52.34	Seventh-dev	2.69	3.08	29.06	13.55	48.26
First-std	1.38	2.56	29.67	13.16	47.29	First-std	1.71	2.37	28.41	12.78	52.90	First-std	2.54	3.10	27.66	12.95	49.11
Original-dev	47.16	37.32	81.45	60.16		Original-dev	57.01	37.51	83.54	65.79	-	Original-dev	51.77	38.65	79.70	61.81	-
Original-std	47.57	36.75	81.56	60.45	-	Original-std	56.60	36.63	83.68	65.68	-	Original-std	51.95	38.22	79.95	62.06	-
(a) MUTA	N with	nout A	ttentio	on mod	lel	(c) MI	_B with	h Atten	ition m	nodel		(e) HieCo	oAtt (A	lt,Resi	net200	) mode	el
	evaluat	tion re	culte				evaluat	tion re	culte				evalua	tion re	culte		
, i	c varua		suns.				cvarua		suns.				cvarua		suns.		
Task Type		Open	-Ended (RC	DUGE)		Task Type	1	Open	-Ended (RC	DUGE)		Task Type		Oper	-Ended (RC	DUGE)	
Method		HieC	oAtt (Alt,V	GG19)		Method		MUTA	N with Att	tention		Method	LSTM Q+I				
Test Set		de	v		diff	Test Set		de	ev		diff	Test Set		d	ev		diff
Partition	Other	Num	Y/N	All	All	Partition	Other	Num	Y/N	All	All	Partition	Other	Num	Y/N	All	All
First-dev	2.09	2.54	25.59	11.79	48.69	First-dev	1.65	1.97	27.33	12.22	53.76	First-dev	1.60	2.35	28.65	12.78	45.24
Second-dev	2.19	3.17	28.79	13.21	47.27	Second-dev	1.11	1.94	28.33	12.37	53.61	Second-dev	1.64	2.37	28.63	12.79	45.23
Third-dev	2.17	2.68	29.00	13.24	47.24	Third-dev	1.23	1.90	27.34	12.02	53.96	Third-dev	1.64	2.51	26.05	11.75	46.27
Fourth-dev	2.16	2.69	26.97	12.40	48.08	Fourth-dev	1.38	2.09	26.72	11.85	54.13	Fourth-dev	1.50	2.49	28.21	12.57	45.45
Fifth-dev	2.34	3.00	29.58	13.59	46.89	Fifth-dev	1.46	2.14	25.69	11.48	54.50	Fifth-dev	1.41	2.37	28.74	12.73	45.29
Sixth-dev	2.39	2.91	28.80	13.28	47.20	Sixth-dev	1.73	2.17	27.42	12.32	53.66	Sixth-dev	1.60	2.40	28.81	12.85	45.17
Seventh-dev	2.36	3.01	29.38	13.52	46.96	Seventh-dev	1.47	1.97	27.27	12.11	53.87	Seventh-dev	1.53	2.57	28.94	12.89	45.13
First-std	2.15	3.11	25.19	11.75	48.57	First-std	1.45	2.17	27.04	12.07	53.70	First-std	1.51	2.59	28.37	12.69	45.49
	49.14	38.35	79.63	60.48	-	Original-dev	56.73	38.35	84.11	65.98	-	Original-dev	43.40	36.46	80.87	58.02	-
Original-dev				60.32		Original-std	56.29	37.47	84.04	65.77	-	Original-std	43.90	36.67	80.38	58.18	-
Original-dev Original-std	49.15	36.52	79.45	60.32	-	Oliginal Stu											
					-	(d) MU <sup>-</sup>	ΓAN wi	th Att	ention	mode	1	(f) LSTM C	) +l mo	del ev			ilts.

Improving Visual Question Answering Models through Robustness Analysis and In-Context Learning with a Chain of Basic Questions

Table 20. The table shows the six state-of-the-art pretrained VQA models evaluation results on the YNBQD and VQA dataset. "-" indicates the results are not available, "-std" represents the accuracy of VQA model evaluated on the complete testing set of YNBQD and VQA dataset and "-dev" indicates the accuracy of VQA model evaluated on the partial testing set of YNBQD and VQA dataset. In addition,  $diff = Original_{dev_{AII}} - X_{dev_{AII}}$ , where X is equal to the "First", "Second", etc.

Task Type		Oper	n-Ended (C	IDEr)		Task Type		Oper	1-Ended (Cl	DEr)		Task Type		Oper	1-Ended (C	IDEr)	
Method		MUTAN	without A	ttention		Method		MLE	with Atter	ntion		Method		HieCo.	Att (Alt,Res	net200)	
Test Set		de	v		diff	Test Set		de	v		diff	Test Set		de	ev.		diff
Partition	Other	Num	Y/N	All	All	Partition	Other	Num	Y/N	All	All	Partition	Other	Num	Y/N	All	All
First-dev	0.98	1.97	24.24	10.63	49.53	First-dev	1.28	2.21	24.63	10.96	54.83	First-dev	2.02	3.46	25.31	11.74	50.07
Second-dev	1.18	1.90	24.06	10.65	49.51	Second-dev	1.88	2.04	29.59	13.27	52.52	Second-dev	2.57	2.99	28.60	13.30	48.51
Third-dev	1.43	2.37	33.75	14.79	45.37	Third-dev	1.53	2.22	30.38	13.45	52.34	Third-dev	3.04	3.48	33.16	15.45	46.36
Fourth-dev	1.28	2.46	37.13	16.12	44.04	Fourth-dev	2.24	2.31	26.90	12.37	53.42	Fourth-dev	2.95	3.47	31.42	14.69	47.12
Fifth-dev	1.27	2.02	22.73	10.16	50.00	Fifth-dev	1.70	1.80	22.54	10.27	55.52	Fifth-dev	2.46	3.09	25.13	11.83	49.98
Sixth-dev	1.25	1.73	27.49	12.07	48.09	Sixth-dev	1.97	2.23	26.66	12.13	53.66	Sixth-dev	3.50	3.08	35.11	16.43	45.38
Seventh-dev	1.38	2.33	38.10	16.55	43.61	Seventh-dev	1.95	2.20	34.14	15.19	50.60	Seventh-dev	2.83	2.90	31.99	14.80	47.01
First-std	1.07	2.24	23.83	10.57	49.88	First-std	1.41	2.24	24.34	10.94	54.74	First-std	2.13	3.55	24.88	11.65	50.41
Original-dev	47.16	37.32	81.45	60.16	-	Original-dev	57.01	37.51	83.54	65.79	-	Original-dev	51.77	38.65	79.70	61.81	-
Original-std	47.57	36.75	81.56	60.45	-	Original-std	56.60	36.63	83.68	65.68	-	Original-std	51.95	38.22	79.95	62.06	-

(a) MUTAN without Attention model evaluation results.

(c) MLB with Attention model evaluation results.

Task Type		Oper	n-Ended (C	IDEr)		Task Type		Oper	n-Ended (C	IDEr)		Task Type		Oper	n-Ended (C	IDEr)	
Method		HieCo	oAtt (Alt,V	GG19)		Method		MUTA	AN with At	tention		Method			LSTM Q+I		
Test Set		de	ev		diff	Test Set		de	ev		diff	Test Set		de	ev		diff
Partition	Other	Num	Y/N	All	All	Partition	Other	Num	Y/N	All	All	Partition	Other	Num	Y/N	All	All
First-dev	1.77	1.71	22.52	10.28	50.20	First-dev	0.89	1.67	24.52	10.67	55.31	First-dev	1.16	3.75	24.60	11.06	46.96
Second-dev	2.36	1.75	31.07	14.08	46.40	Second-dev	1.34	1.52	27.07	11.92	54.06	Second-dev	1.17	1.60	25.30	11.12	46.90
Third-dev	2.28	2.78	37.65	16.85	43.63	Third-dev	1.18	1.77	28.88	12.61	53.37	Third-dev	1.18	2.06	30.91	13.48	44.54
Fourth-dev	2.61	3.60	31.71	14.66	45.82	Fourth-dev	1.79	2.25	33.61	14.90	51.08	Fourth-dev	1.69	2.15	32.15	14.24	43.78
Fifth-dev	1.95	1.96	25.75	11.72	48.76	Fifth-dev	1.14	1.09	22.81	10.03	55.95	Fifth-dev	1.09	2.51	26.54	11.69	46.33
Sixth-dev	2.28	2.08	46.58	20.44	40.04	Sixth-dev	1.69	1.42	27.40	12.21	53.77	Sixth-dev	1.43	0.93	36.37	15.72	42.30
Seventh-dev	2.20	3.12	29.98	13.70	46.78	Seventh-dev	1.46	1.63	40.24	17.39	48.59	Seventh-dev	1.47	2.06	36.58	15.94	42.08
First-std	1.93	1.64	22.07	10.20	50.12	First-std	0.95	1.94	24.22	10.64	55.13	First-std	1.17	3.67	24.15	10.90	47.28
Original-dev	49.14	38.35	79.63	60.48		Original-dev	56.73	38.35	84.11	65.98	-	Original-dev	43.40	36.46	80.87	58.02	-
Original-std	49.15	36.52	79.45	60.32	-	Original-std	56.29	37.47	84.04	65.77	-	Original-std	43.90	36.67	80.38	58.18	-
(b) Hie	CoAtt (	Alt,VC	G19) I	model		(d) MU1	ran wi	th Att	ention	mode	I	(f) LSTM C	()+l mo	del eva	aluatic	n resu	lts.

evaluation results. evaluation results. Table 21. The table shows the six state-of-the-art pretrained VQA models evaluation results on the YNBQD and VQA dataset. "--"

indicates the results are not available, "-std" represents the accuracy of VQA model evaluated on the complete testing set of YNBQD and VQA dataset. In addition,  $diff = Original_{dev_{AII}} - X_{dev_{AII}}$ , where X is equal to the "First", "Second", etc.

Manuscript submitted to ACM

(e) HieCoAtt (Alt,Resnet200) model

evaluation results.

# Jia-Hong Huang, Modar Alfadly, Bernard Ghanem, and Marcel Worring

Task Type			Ended (ME			Task Type			Ended (ME			Task Type			-Ended (ME		
Method		MUTAN	N without A	ttention		Method		MLI	3 with Atte	ntion		Method		HieCo.	Att (Alt,Res	net200)	
Test Set		de	ev		diff	Test Set		d	ev		diff	Test Set		d	ev		diff
Partition	Other	Num	Y/N	All	All	Partition	Other	Num	Y/N	All	All	Partition	Other	Num	Y/N	All	All
First-dev	1.58	2.71	26.49	11.93	48.23	First-dev	1.92	2.06	26.27	11.93	53.86	First-dev	2.71	3.26	26.99	12.73	49.08
Second-dev	1.53	2.66	26.84	12.04	48.12	Second-dev	1.82	2.48	26.84	12.16	53.63	Second-dev	2.81	3.34	27.43	12.97	48.84
Third-dev	1.56	2.60	27.43	12.29	47.87	Third-dev	1.81	2.24	27.33	12.33	53.46	Third-dev	2.83	3.41	27.46	13.00	48.81
Fourth-dev	1.46	2.56	27.65	12.33	47.83	Fourth-dev	1.74	2.31	27.89	12.53	53.26	Fourth-dev	2.78	3.12	27.22	12.85	48.96
Fifth-dev	1.50	2.67	27.50	12.30	47.86	Fifth-dev	1.84	2.34	27.57	12.45	53.34	Fifth-dev	2.70	3.12	27.30	12.84	48.97
Sixth-dev	1.51	2.70	27.33	12.24	47.92	Sixth-dev	1.84	2.26	27.30	12.33	53.46	Sixth-dev	2.77	2.97	27.37	12.89	48.92
Seventh-dev	1.55	2.50	27.58	12.34	47.82	Seventh-dev	1.78	2.26	27.68	12.46	53.33	Seventh-dev	2.76	3.03	27.78	13.06	48.75
First-std	1.68	3.03	26.93	12.23	48.22	First-std	1.91	2.20	26.76	12.18	53.50	First-std	2.73	3.03	27.26	12.87	49.19
Original-dev	47.16	37.32	81.45	60.16	-	Original-dev	57.01	37.51	83.54	65.79	-	Original-dev	51.77	38.65	79.70	61.81	-
Original-std	47.57	36.75	81.56	60.45	-	Original-std	56.60	36.63	83.68	65.68	-	Original-std	51.95	38.22	79.95	62.06	-
(a) MUTA	N with	nout A	ttentio	n moo	lel	(c) MI	B with	n Atter	ntion n	nodel		(e) HieC	oAtt (A	lt,Resi	net200	) mode	el
	evaluat	tion re	sults.				evalua	tion re	sults.				evalua	tion re	sults.		
Tel Terre	1		r. 1.100	TEOD)		Task Type	1	Open	Ended (ME	TFOR)		Task Type		Onen	-Ended (ME	TEOD)	
Task Type		Open-	Ended (ME	ILOR)										open	-Lindea (ivit	(ILOR)	
Method			oAtt (Alt,V			Method			AN with At			Method		Open	LSTM Q+1		
			oAtt (Alt,V		diff			MUTA			diff						diff
Method	Other	HieC	oAtt (Alt,V		diff All	Method	Other	MUTA	AN with At		diff All	Method	Other		LSTM Q+I		diff All
Method Test Set	Other 2.24	HieC	oAtt (Alt,Vo	GG19)		Method Test Set	Other 1.55	MUT.	AN with At	tention		Method Test Set	Other 1.64	d	LSTM Q+1 ev	,	
Method Test Set Partition		HieC de Num	oAtt (Alt,Ve ev Y/N	GG19) All	All	Method Test Set Partition		MUTA d Num	AN with At ev Y/N	tention All	All	Method Test Set Partition		d Num	LSTM Q+1 ev Y/N	All	All
Method Test Set Partition First-dev	2.24	HieC de Num 2.88	oAtt (Alt,Vo ev Y/N 27.39	All 12.63	All 47.85	Method Test Set Partition First-dev	1.55	MUT. d Num 2.35	AN with At ev Y/N 26.75	All 11.98	All 54.00	Method Test Set Partition First-dev	1.64	d Num 2.78	LSTM Q+1 ev Y/N 27.95	All 12.56	All 45.46
Method Test Set Partition First-dev Second-dev	2.24 2.21	HieC de Num 2.88 3.06	oAtt (Alt,Vo ev Y/N 27.39 27.66	All 12.63 12.75	All 47.85 47.73	Method Test Set Partition First-dev Second-dev	1.55 1.48	MUTA d Num 2.35 2.46	AN with At ev Y/N 26.75 27.23	All 11.98 12.16	All 54.00 53.82	Method Test Set Partition First-dev Second-dev	1.64 1.48	d Num 2.78 2.82	LSTM Q+1 ev Y/N 27.95 28.42	All 12.56 12.68	All 45.46 45.34
Method Test Set Partition First-dev Second-dev Third-dev	2.24 2.21 2.22	HieC de Num 2.88 3.06 3.30	oAtt (Alt,Vo ev Y/N 27.39 27.66 27.80	All 12.63 12.75 12.83	All 47.85 47.73 47.65	Method Test Set Partition First-dev Second-dev Third-dev	1.55 1.48 1.42	MUTA d Num 2.35 2.46 2.25	AN with At ev Y/N 26.75 27.23 27.63	All 11.98 12.16 12.27	All 54.00 53.82 53.71	Method Test Set Partition First-dev Second-dev Third-dev	1.64 1.48 1.63	di Num 2.78 2.82 2.43	LSTM Q+1 ev Y/N 27.95 28.42 28.44	All 12.56 12.68 12.72	All 45.46 45.34 45.30
Method Test Set Partition First-dev Second-dev Third-dev Fourth-dev	2.24 2.21 2.22 2.21	HieC de Num 2.88 3.06 3.30 2.89	oAtt (Alt,Ve ev 27.39 27.66 27.80 27.85	All 12.63 12.75 12.83 12.80	All 47.85 47.73 47.65 47.68	Method Test Set Partition First-dev Second-dev Third-dev Fourth-dev	1.55 1.48 1.42 1.38	MUTA d Num 2.35 2.46 2.25 2.49	AN with At ev 26.75 27.23 27.63 28.28	All 11.98 12.16 12.27 12.54	All 54.00 53.82 53.71 53.44	Method Test Set Partition First-dev Second-dev Third-dev Fourth-dev	1.64 1.48 1.63 1.47	d Num 2.78 2.82 2.43 2.58	LSTM Q+1 ev 27.95 28.42 28.44 28.65	All 12.56 12.68 12.72 12.74	All 45.46 45.34 45.30 45.28
Method Test Set Partition First-dev Second-dev Third-dev Fourth-dev Fifth-dev	2.24 2.21 2.22 2.21 2.29	HieC de Num 2.88 3.06 3.30 2.89 2.89 2.89	oAtt (Alt,Vo ev 27.39 27.66 27.80 27.85 27.93	All 12.63 12.75 12.83 12.80 12.88	All 47.85 47.73 47.65 47.68 47.60	Method Test Set Partition First-dev Second-dev Third-dev Fourth-dev Fifth-dev	1.55 1.48 1.42 1.38 1.43	MUT/ d 2.35 2.46 2.25 2.49 2.30	AN with At ev 26.75 27.23 27.63 28.28 27.91	All 11.98 12.16 12.27 12.54 12.39	All 54.00 53.82 53.71 53.44 53.59	Method Test Set Partition First-dev Second-dev Third-dev Fourth-dev Fifth-dev	1.64 1.48 1.63 1.47 1.57	da Num 2.78 2.82 2.43 2.58 2.47	LSTM Q+1 ev 27.95 28.42 28.44 28.65 29.04	All 12.56 12.68 12.72 12.74 12.94	All 45.46 45.34 45.30 45.28 45.08
Method Test Set Partition First-dev Second-dev Third-dev Fourth-dev Fifth-dev Sixth-dev	2.24 2.21 2.22 2.21 2.29 2.17	HieC de Num 2.88 3.06 3.30 2.89 2.89 2.89 2.79	Att (Alt,Vo ev Y/N 27.39 27.66 27.80 27.85 27.93 28.02	All 12.63 12.75 12.83 12.80 12.88 12.88 12.85	All 47.85 47.73 47.65 47.68 47.60 47.63	Method Test Set Partition First-dev Second-dev Third-dev Fourth-dev Sixth-dev	1.55 1.48 1.42 1.38 1.43 1.44	MUT/ d Num 2.35 2.46 2.25 2.49 2.30 2.25	AN with At ev Y/N 26.75 27.23 27.63 28.28 27.91 27.97	All 11.98 12.16 12.27 12.54 12.39 12.41	All 54.00 53.82 53.71 53.44 53.59 53.57	Method Test Set Partition First-dev Second-dev Third-dev Fourth-dev Fifth-dev Sixth-dev	1.64 1.48 1.63 1.47 1.57 1.59	d Num 2.78 2.82 2.43 2.58 2.47 2.57	LSTM Q+1 ev Y/N 27.95 28.42 28.44 28.65 29.04 28.46	All 12.56 12.68 12.72 12.74 12.94 12.72	All 45.46 45.34 45.30 45.28 45.08 45.30
Method Test Set Partition First-dev Second-dev Third-dev Fourth-dev Sixth-dev Seventh-dev	2.24 2.21 2.22 2.21 2.29 2.17 2.29	HieC de Num 2.88 3.06 3.30 2.89 2.89 2.89 2.79 2.97	oAtt (Alt,Ve ev 27.39 27.66 27.80 27.85 27.93 28.02 28.21	All 12.63 12.75 12.83 12.80 12.88 12.85 13.00	All 47.85 47.73 47.65 47.68 47.60 47.63 47.48	Method Test Set Partition First-dev Second-dev Third-dev Forth-dev Sixth-dev Seventh-dev	1.55 1.48 1.42 1.38 1.43 1.44 1.42	MUT/ d Num 2.35 2.46 2.25 2.49 2.30 2.25 2.08	AN with At ev Y/N 26.75 27.23 27.63 28.28 27.91 27.97 27.69	All 11.98 12.16 12.27 12.54 12.39 12.41 12.27	All 54.00 53.82 53.71 53.44 53.59 53.57 53.71	Method Test Set Partition First-dev Second-dev Third-dev Fourth-dev Sixth-dev Seventh-dev	1.64 1.48 1.63 1.47 1.57 1.59 1.52	d Num 2.78 2.82 2.43 2.58 2.47 2.57 2.57 2.40	LSTM Q+1 ev Y/N 27.95 28.42 28.44 28.65 29.04 28.46 28.84	All 12.56 12.68 12.72 12.74 12.94 12.72 12.83	All 45.46 45.34 45.30 45.28 45.08 45.30 45.19
Method Test Set Partition First-dev Second-dev Third-dev Fourth-dev Sixth-dev Seventh-dev First-std	2.24 2.21 2.22 2.21 2.29 2.17 2.29 2.17 2.29 2.17	HieC de Num 2.88 3.06 3.30 2.89 2.89 2.89 2.89 2.79 2.97 2.97	oAtt (Alt,V0 ev Y/N 27.39 27.66 27.80 27.85 27.93 28.02 28.02 28.21 27.54	All 12.63 12.75 12.83 12.80 12.88 12.85 13.00 12.69	All 47.85 47.73 47.65 47.68 47.60 47.63 47.48 47.63	Method Test Set Partition First-dev Second-dev Fourth-dev Firth-dev Sixth-dev Sixth-dev Sixth-dev Sixth-dev Sixth-dev	1.55 1.48 1.42 1.38 1.43 1.44 1.42 1.57	MUT2 MUT2 0 0 0 0 0 0 0 0 0 0 0 0 0	AN with At v Y/N 26.75 27.23 27.63 28.28 27.91 27.97 27.69 27.41	All 11.98 12.16 12.27 12.54 12.39 12.41 12.27 12.30	All 54.00 53.82 53.71 53.44 53.59 53.57 53.71 53.47	Method Test Set Partition First-dev Second-dev Fourth-dev Fifth-dev Seventh-dev Seventh-dev First-std	1.64 1.48 1.63 1.47 1.57 1.59 1.52 1.53	d Num 2.78 2.82 2.43 2.58 2.47 2.57 2.40 2.75	LSTM Q+1 ev Y/N 27.95 28.42 28.44 28.65 29.04 28.46 28.84 28.84 28.84	All 12.56 12.68 12.72 12.74 12.94 12.72 12.83 12.64	All 45.46 45.34 45.30 45.28 45.08 45.30 45.19
Method Test Set Partition First-dev Second-dev Fourth-dev Fürth-dev Sixth-dev Sixth-dev Sixth-dev Original-std Original-std	2.24 2.21 2.22 2.21 2.29 2.17 2.29 2.17 2.29 2.17 49.14 49.15	HieC det 2.88 3.06 3.30 2.89 2.79 2.97 2.77 38.35 36.52 (Alt,VC	oAtt (Alt,Verv Y/N 27.39 27.66 27.80 27.80 27.82 27.93 28.02 28.21 27.54 79.45 GG 19)	GG19) All 12.63 12.75 12.83 12.80 12.88 12.85 13.00 12.69 60.48 60.32	All 47.85 47.73 47.65 47.68 47.60 47.63 47.63 47.48 47.63	Method Test Set Partition First-dev Second-dev Fourth-dev First-dev Sixth-dev Sixth-dev Sixth-dev Sixth-dev Original-dev Original-dev (d) MU <sup>-</sup>	1.55 1.48 1.42 1.38 1.43 1.44 1.42 1.57 56.73 56.29	MUT. d Num 2.35 2.46 2.25 2.49 2.30 2.25 2.08 2.31 38.35 37.47 ith Att	YN         YN           26.75         27.23           27.63         28.28           27.91         27.91           27.97         27.69           27.41         84.04           ention         64.04	All 11.98 12.16 12.27 12.54 12.39 12.41 12.27 12.30 65.98 65.77	All 54.00 53.82 53.71 53.44 53.59 53.57 53.71 53.47	Method Test Set Partition First-dev Second-dev Third-dev Forth-dev Sixth-dev Sixth-dev Sixth-dev First-std Original-dev	1.64 1.48 1.63 1.47 1.57 1.59 1.52 1.53 43.40 43.90	de Num 2.78 2.82 2.43 2.58 2.47 2.57 2.40 2.75 36.46 36.67	LSTM Q+1 ev Y/N 27.95 28.42 28.44 28.65 29.04 28.46 28.84 28.46 28.84 28.19 80.87 80.38	All 12.56 12.68 12.72 12.74 12.94 12.94 12.72 12.83 12.64 58.02 58.18	All 45.46 45.34 45.30 45.28 45.08 45.30 45.19 45.54

Table 22. The table shows the six state-of-the-art pretrained VQA models evaluation results on the YNBQD and VQA dataset. "-" indicates the results are not available, "-std" represents the accuracy of VQA model evaluated on the complete testing set of YNBQD and VQA dataset and "-dev" indicates the accuracy of VQA model evaluated on the partial testing set of YNBQD and VQA dataset. In addition,  $diff = Original_{dev_{AII}} - X_{dev_{AII}}$ , where X is equal to the "First", "Second", etc.