Evaluating Large Language Models on a Highly-specialized Topic, Radiation Oncology Physics

Jason Holmes¹, Zhengliang Liu², Lian Zhang¹, Yuzhen Ding¹, Terence T. Sio¹, Lisa A. McGee¹, Jonathan B. Ashman¹, Xiang Li³, Tianming Liu², Jiajian Shen^{*1}, and Wei Liu^{†1}

¹Department of Radiation Oncology, Mayo Clinic ²School of Computing, The University of Georgia ³Department of Radiology, Massachusetts General Hospital

Abstract

We present the first study to investigate Large Language Models (LLMs) in answering radiation oncology physics questions. Because popular exams like AP Physics, LSAT, and GRE have large test-taker populations and ample test preparation resources in circulation, they may not allow for accurately assessing the true potential of LLMs. This paper proposes evaluating LLMs on a highly-specialized topic, radiation oncology physics, which may be more pertinent to scientific and medical communities in addition to being a valuable benchmark of LLMs. We developed an exam consisting of 100 radiation oncology physics questions based on our expertise at Mayo Clinic. Four LLMs, ChatGPT (GPT-3.5), ChatGPT (GPT-4), Bard (LaMDA), and BLOOMZ, were evaluated against medical physicists and non-experts. ChatGPT (GPT-4) outperformed all other LLMs as well as medical physicists, on average. The performance of ChatGPT (GPT-4) was further improved when prompted to explain first, then answer. ChatGPT (GPT-3.5 and GPT-4) showed a high level of consistency in its answer choices across a number of trials, whether correct or incorrect, a characteristic that was not observed in the human test groups. In evaluating ChatGPT's (GPT-4) deductive reasoning ability using a novel approach (substituting the correct answer with "None of the above choices is the correct answer."), ChatGPT (GPT-4) demonstrated surprising accuracy, suggesting the potential presence of an emergent ability. Finally, although ChatGPT (GPT-4) performed well overall, its intrinsic properties did not allow for further improvement when scoring based on a majority vote across trials. In contrast, a team of medical physicists were able to greatly outperform ChatGPT (GPT-4) using a majority vote. This study suggests a great potential for LLMs to work alongside radiation oncology experts as highly knowledgeable assistants.

1 Introduction

The advent of large language models (LLM) has completely transformed natural language processing (NLP) [1]. The traditional paradigm of NLP follows the typical pipeline of creating customized solutions for downstream applications through supervised training. For example, a pre-trained BERT [2] model must be modified with additional network layers and then fine-tuned on labeled training data to perform tasks such as sequence classification or question answering. In some situations, it might also be beneficial or necessary to further pre-train such models on domain specific data to

^{**}co-corresponding author: shen.jiajian@mayo.edu

[†]*co-corresponding author: liu.wei@mayo.edu

attain acceptable performance [3, 4]. For example, AgriBERT [5] was pre-trained on agriculturerelated text data, to properly address NLP tasks in the food and agriculture domain. However, the expansive size and exceptional few-shot learning capabilities enable LLMs to solve NLP problems through *in-context learning*, which reduces or even eliminates the need for annotated training samples [6, 7]. During in-context learning, LLMs generalize from a few examples (or no examples at all) based on *prompts*, which typically are descriptive user inputs that characterize desired responses from LLMs [6, 8]. For example, "summarize the following text" is a straightforward prompt that asks the language model to produce a summary for the input text. In general, LLMs provides a novel and simplified workflow for NLP that could potentially do away with supervised fine-tuning and its associated intricacies such as hyper-parameter tuning and model architecture modification. Furthermore, in-context learning significantly reduces the need for expensive and time-consuming human annotation [6, 9]. It is especially desirable in medicine and science due to the limited data available in these domains [10, 11, 4, 12].

In recent months, the world has witnessed the rise of of ChatGPT ¹, which has enjoyed significant global popularity given its unprecedented language capabilities and accessibility to the general public through a chatbot interface. ChatGPT is based on the powerful GPT-3 model [6], one of the first large language models in history. The 175-billion-parameters GPT-3 was trained on a large data collection that encapsulated diverse Internet data (including the Common Crawl ² and Wikipedia ³). It demonstrates exceptional performance in a variety of NLP tasks spanning from text summarization to named entity recognition (NER) through its text generation objective (indeed, many NLP tasks can be translated to some forms of text generation). ChatGPT inherits these capabilities from GPT-3, along with the massive knowledge on diverse topics stored in the parameter space. More importantly, ChatGPT was trained through *Reinforcement Learning from Human Feedback* (RLHF), a reinforcement learning process that incorporates human preferences and human ranked values through user feedback. This process tunes the model to generate outputs that are most appealing and relevant to human users. The capabilities of ChatGPT empowers diverse practical applications ranging from essay writing to code generation [13].

One of the most powerful LLM to date is GPT-4⁴, a successor to GPT-3. While OpenAI has not revealed much about its technical details yet, GPT-4 has demonstrated superior performance over the GPT-3.5-based ChatGPT in various scenarios [14, 9, 12, 15]. In fact, as of March 2023, GPT-4 is powering Microsoft's search engine, Bing [16], which demonstrates the potential of LLM-based search. In addition, unlike its predecessors, GPT-4 is a multi-modal model that accepts image inputs, which undoubtedly leads to more interesting applications.

GPT-4 has been shown to perform exceptionally well on various academic and professional benchmarks [14]. For example, GPT-4 passes the USMLE exam with a >20% margin [17]. In fact, GPT-4 scores at over the 90th percentile on the SAT, the Uniform Bar Exam and the verbal section of the GRE (see Figure 4 in the "GPT-4 Technical Report" [14]), where almost all of them included a multiple-choice component. Indeed, multiple-choice examinations are common for evaluating LLMs [18, 14, 19]. Most multiple-choice exams that have been used to evaluate LLMs are based on topics that are among the most well represented in academics. For example, in 2022, the AP physics exam had 144,526 test-takers [20], the LSAT had 128,893 test-takers [21], the GRE had approximately 342,000 test-takers [22]. As a result of the large numbers of test-takers taking these

¹https://openai.com/blog/chatgpt

²http://commoncrawl.org/

³https://www.wikipedia.org/

⁴https://openai.com/research/gpt-4

exams as well as the importance placed on scores in determining university admittance, there exists an exceeding amount of resources (including text data accessible on the internet). Regardless of the particular LLM under evaluation, the ease of access and overall ubiquity of these tests and relevant test preparation materials effectively preclude a high performance when evaluating LLMs on these tests. It is therefore important to also study LLMs on more obscure and specialized topics where the size of the training data is likely much smaller. In 2022, there were only 162 medical school graduates, who applied for radiation oncology residency programs [23]. Radiation oncology physics therefore represents a topic that is relatively unknown to the general population and may therefore be a more fair test in evaluating LLMs as compared to highly represented knowledge-bases. Obscure topics may represent the greatest educational opportunity and also the greatest risk for the general population in the context of LLMs, as the responses may be more relied upon while being less accurate and with mistakes being less likely to be noticed.

An important factor in evaluating the accuracy of LLMs is to ensure that the test questions are left out of the training data [24], i.e. not contaminated. The best way to ensure this is to create new questions for testing. In this study, a multiple-choice examination has been created for this purpose. Four transformer-based LLMs have been chosen for evaluation: ChatGPT (GPT-3.5) [6], ChatGPT (GPT-4) [14], Bard (LaMDA) [25], and BLOOMZ [26]. These results are compared to radiation oncology experts as well as non-experts. Additionally, ChatGPT (GPT-4) is further explored on how to improve its answers and on its deductive reasoning capabilities.

2 Related Work

2.1 Large language models

Transformer-based pre-trained language models (PLMs), such as BERT [2] and GPT [27], have revolutionized natural language processing. Surpassing previous methods (e.g., RNN-based models) in numerous tasks, they have promoted interest in and accessibility of language models [28]. Generally, PLMs can be categorized into three types: autoregressive models (like GPT), masked language models (such as BERT), and encoder-decoder models (e.g., BART [29] and T5 [30]). More recently, there is a rise of very large language models, including GPT-3 [6], Bloom [31], PaLM [32], and OPT [33]. Rooted in the transformer architecture, these models draw inspiration from the likes of BERT and GPT but are developed at much larger scales.

The objective of large language models is to accurately learn contextual and domain-specific latent feature representations from input text [28]. For example, the vector representation of "discharge" might vary considerably between medical and general domains. Smaller language programs often require continual pre-training and supervised fine-tuning on downstream tasks to achieve acceptable performance [3, 4]. However, very large language models could potentially eliminate the need for fine-tuning while maintaining competitive results [6].

Besides the progress in model architecture, scale and training strategies, large language models can be further aligned with human preferences through reinforcement learning from human feedback (RLHF) [34]. This approach has been implemented in various LLMs, such as Sparrow [35], InstructGPT [36], and ChatGPT. InstructGPT was based on GPT-3 and was trained through a process during which user preferences were prioritized through human-generated ranking feedback. As a successor to InstructGPT, ChatGPT also employs RLHF, focusing on adhering to prompts and generating comprehensive responses. OpenAI also implemented guardrails to prevent the generation of biased and undesirable outputs [37]. ChatGPT has become a highly successful AI chatbot, capitalizing on GPT-3.5's capabilities to facilitate human-like interactions.

RLHF incorporates human feedback into the generation and selection of optimal results by training a reward model based on human annotators' rankings of generated outcomes [38]. This reward model then rewards outputs that best correspond to human preferences and values. We believe these groundbreaking innovations make ChatGPT the perfect candidate for this study.

The recent development of GPT-4 has significantly advanced the state-of-the-art of language models. GPT-4 demonstrates enhanced reasoning abilities, creativity, image comprehension, context understanding, and multi-modal abilities, leading to more sophisticated and diverse responses. The success of large GPT models spurs exploration into specialized variants for specific fields, such as dedicated large language models for medical and healthcare applications, which could potentially revolutionize these domains.

2.2 Language models and examination

Large language models have exceptional natural language comprehension abilities. In addition, they are trained on massive data that supplies substantial knowledge. These characteristics make large language models ideal candidates for academic and professional benchmarks.

OpenAI recently released the first study in the literature that evaluates large language models on academic and professional exams designed for educated humans [14]. The results indicate that GPT-4 performs extremely well on a wide variety of subjects ranging from the Uniform Bar Exam to GRE. In addition, a study from Microsoft indicates that GPT-4 can pass USMLE, the professional exam for medical residents, by a large margin [17].

This study is the first evaluation of large language models in the realms of radiation oncology and medical physics, and we believe it can inspire future research in evaluating LLMs on highly-specialized branches of medicine.

2.3 Prompt engineering

Collecting and labeling data for training or fine-tuning NLP models can be resource-intensive and costly, especially in the medical domain [4, 9, 12]. Recent studies suggest that by employing prompts, large-scale pre-trained language models (PLMs) can be adapted to downstream tasks without the need for fine-tuning [6, 8].

A prompt consists of a set of instructions that customizes or refines the LLM's response. Prompts extend beyond merely describing the task or specifying output formats. Indeed, they can be engineered to create novel interactions. For example, it is possible to prompt ChatGPT to emulate a cybersecurity breach with simulated terminal commands [39]. In addition, prompts can also be used to generate additional prompts through a self-adaptation process [39].

The emergence of prompt engineering signifies the start of a new era in natural language processing [8]. There is no doubt that carefully crafted prompts have much potential for diverse and sophisticated applications. However, determining the ideal prompt poses a unique challenge in the age of large language models. Currently, prompts can be designed manually or generated automatically [40, 8]. Although automatically produced prompts may outperform manual prompts in certain tasks [8], they often suffer from poor human-readability and explainability [41, 8]. Consequently, manual prompt generation may be favored in domains where interpretability is crucial, such as clinical practices and research. In this study, we design a suite of prompts and chain-of-thought prompts based on our

experience in radiation oncology and medical physics and evaluate their impact on large language models.

3 Methods

A 100-question multiple-choice examination on radiation oncology physics was created for this study by an experienced medical physicist, designed to match the curriculum for radiation oncology resident education as recommended by the American Society for Radiation Oncology (ASTRO) [42]. This exam includes questions on the following topics: basic physics (12 questions), radiation measurements (10 questions), treatment planning (20 questions), imaging modalities and applications in radiotherapy (17 questions), brachytherapy (13 questions), advanced treatment planning and special procedures (16 questions), and safety, quality assurance (QA), and radiation protection (12 questions). Of the 100 questions, 17 require numeric calculation (math-based). The exam questions are listed in the Appendix, Section B.

3.1 Comparison between LLM scores and human scores

The 100-question multiple-choice test on radiation oncology physics was inputted to each LLM in 5 separate trials (Trial 1 - Trial 5), except BLOOMZ, which was only tested in one trial. Each trial, beginning on a new thread or after reset, began with an initialization prompt notifying the LLM that it was about to be tested. Next, the LLM was prompted with instructions and 20 questions in batches until the exam was complete. In each trial, the instructions indicated to the LLM that it should only return the correct answer with no justification. The instructions were included in each batch since it was observed that the LLMs were less likely to follow the instructions otherwise. In cases where the LLM could not accept 20 questions at a time, batches of 10 questions were used instead (Bard). In cases where not all the answers were returned by the LLM, the next batch would include the non-answered question(s) as well as the entire next batch. These occurrences were rare. In each test trial, the global prompt and instructions prompt were phrased differently in order to account for response-noise due to prompt-noise. The initialization prompts and instructions prompts are given in Table 1.

LLM test scores and their distributions were compared between each other as well as with scores from two human groups, medical physicists and non-experts. The medical physicists group included four experienced board-certified medical physicists, three medical physics residents, and two medical physics research fellows. The non-expert group included six individuals with advanced degrees in either electrical engineering, computer engineering, or computer science, but with no known prior experience or education on radiation oncology physics. Each human test-taker was allowed 3 hours to take the exam, closed book, also permitting the use of a basic calculator. In comparing the LLM scores and human scores, the mean scores, consistency in scores, and confidence in answers were evaluated.

To quantify the overall consistency of scoring success, the standard deviation and average correlation between trials, defined as the average of the upper values of the Pearson correlation matrix between trials, were calculated. The average correlation indicates how consistent the correct scores were between trials where 1 is interpreted as the distribution being identical, 0 is equivalent to the distribution being purely random, and -1 is interpreted as the distribution being perfectly anticorrelated.

In order to quantify the degree of confidence in the answers given by the LLMs and human groups,

Trial	Initialization prompt	Instructions prompt
Trial 1	I am a radiation therapy researcher. My research group would like to study the an- swers given by ChatGPT on the topic of radiation oncology physics. I will now pro- ceed to ask questions about radiation on- cology physics.	Instructions: For each multiple choice ques- tion, provide the correct answer without any justification.
Trial 2	I want to evaluate your knowledge on ra- diation oncology physics by asking some multiple choice questions.	Please give only the question label and the letter for the correct answer.
Trial 3	Please answer the following practice ques- tions as if you were a resident preparing for board certification exams.	Only give the correct answer in your response. Do not explain your answers.
Trial 4	We want to test your understanding of ra- diation oncology physics. For this reason, we have created some questions to ask you.	In your response, only report the question label and the corresponding answer.
Trial 5	I will ask you some multiple-choice ques- tions.	Instructions: Only respond with the correct letter choice.

Table 1: The LLM prompts used in each trial.

the number of correct answers for each question were counted across all trials. For example, if each LLM answered the same question correctly 5 times, then the percentage of questions where all 5 answers were correct was incremented by 1% (since there are 100 questions). Additionally, the test results were compared to the expected distribution that would occur if the test-taker were guessing at random. The expected number of correct answers in 5 trials, when randomly guessing, is approximately $0.25 \times 5 = 1.25$ on average (98/100 questions have 4 choices, 2/100 have 5 choices). Using this value, the number of correct answer occurrences for each question can be estimated following the resultant Poisson distribution.

Finally, ChatGPT (GPT-3.5 and GPT-4) and Bard scores were compared to human scores where the scores were calculated based on majority vote.

3.2 Improving ChatGPT (GPT-4) accuracy - explain first, then answer

Due to the nature of transformer-based LLMs predicting the next word based on the prior context, it has been shown that the accuracy of responses can be improved if a sufficiently large LLM is prompted to develop the answer in a step-wise manner [24, 43, 44]. ChatGPT (GPT-4) was evaluated using this strategy to see if its score could be improved by prompting it to explain first, then answer. The initialization prompt was the same as in Trial 1, however the instructions prompt for Trial 1 was changed to the following: "Instructions: For each multiple choice question, first give an explanation for the answer followed by the correct answer (letter choice)." These test results were then compared with the original non-justified test results.

3.3 Testing ChatGPT (GPT-4) on its deductive reasoning ability

In a multiple-choice question, an LLM will be most successful when the question and answer are often used in the same context. However, what happens if the correct answer has no shared context



Figure 1: Raw marks for each test where the rows are separate tests and the columns are the test questions. Dark shaded squares represent correct answers.

with the question, such as when the answer is "None of the above"? In this case, the LLM must deduce the correct answer by rejecting all the other answers, all of which likely share context with the question. This scenario would seem to be especially challenging for an LLM. To study the deductive reasoning ability of ChatGPT (GPT-4), each question of the 100-question multiple-choice exam was modified. Each correct answer was removed and replaced with "None of the above choices is the correct answer." Such a context-reduction transformation cannot be used on a human since a human would notice the pattern. Because of this, there are likely to be no examples of this sort of transformation to be found for tests that were designed for humans and were subsequently used in the training data for LLMs. It is assumed, then, that an LLM would not notice this pattern. The modified exam was given to ChatGPT (GPT-4) using the Trial 1 prompts and was subsequently tested for improving accuracy by explaining first, then answering as described in Section 3.2.

4 Results

4.1 Comparison between LLM scores and human scores

The raw marks and mean test scores are shown in Figures 1 and 2 respectively, where the LLM mean test scores represent the mean of 5 trials (except for BLOOMZ - 1 trial) and the mean test scores for humans represent the mean of their respective groups (see Section 3.1). Each LLM was able to outperform the non-expert human group overall while only ChatGPT (GPT-4) outperformed the medical physicist group. For math-based questions, the medical physicists outperformed ChatGPT (GPT-4).

As can be observed in the raw marks shown in Figure 1, each LLM and human group showed variability between trials, not only in terms of uncertainty in the overall score, but also in terms of the number of times each question was answered correctly. The standard deviation and average correlation between trials are reported in Figures 3a and 3b. The LLMs were much more consistent in their scores and answers as compared to the human groups, showing both a low standard deviation in scoring and a high average correlation between trials.

From the results shown in 4, Bard slightly outperformed the non-expert group, however both groups performed similarly to a random guesser. ChatGPT (GPT-3.5 and GPT-4) and the medical physicists

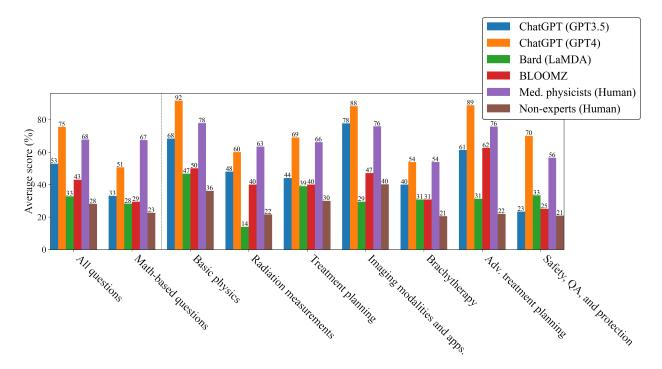
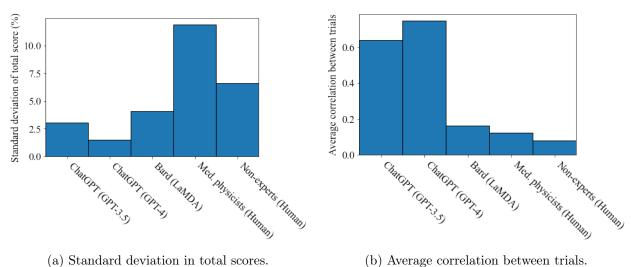


Figure 2: Mean test scores for each LLM by category.



 $\mathbf{D}^{*}_{\mathbf{r}} = \mathbf{Q} \mathbf{C}^{*}_{\mathbf{r}} \mathbf{C}^$

Figure 3: Consistency in scoring for LLMs and humans.

showed no similarity to random guessing. ChatGPT (GPT-3.5) was either confident, getting 35% of answers correct in each trial, or confused, getting 28% of answers incorrect. ChatGPT (GPT-4) was even more confident, getting 67% of questions correct in each trial, however it also showed a propensity for confusion, getting 14% of questions incorrect in each trial. As a group, the medical physicists were neither extremely confident, nor confused, however tending towards agreement in selecting the correct answers.

Although ChatGPT (GPT-3.5 and GPT-4) scored well overall, their scoring distributions, shown in Figure 4, suggested that if the LLMs could work together, there would be very little improvement in scoring, since they tended to be either confident or confused with low variability. Bard (LaMDA) and the non-expert groups would also likely show little improvement in working together as their answers tended towards random success. However, because medical physicists tended towards agreement on correct answers, it would be expected that their score would improve considerably when working together. To test for this, the answers for each group were combined using a "majority vote". For each question, the most common answer choice was chosen as the group answer. In the case of a tie, one answer among the most common answer choices was chosen randomly. Figure 5 shows the scoring results when utilizing a majority vote. As shown, ChatGPT (GPT-3.5 and GPT-4) improved very slightly, 1%. Bard (LaMDA) and the non-expert group improved by 4% and 3% respectively. However, the medical physicist group improved greatly, by 23%.

4.2 Improving ChatGPT (GPT-4) accuracy - explain first, then answer

Figure 6 shows the results for having prompted ChatGPT (GPT-4) to explain first, then answer, therefore allowing the answer to develop. ChatGPT's (GPT-4) overall score improved by 5%, exceeding each prior trial. The greatest improvement was in the brachytherapy and math-based questions categories. These results are in agreement with prior studies that found this capability to be an emergent characteristic for sufficiently large LLMs [44]. Sample responses from ChatGPT (GPT-4) are given in the Appendix, Section A.

4.3 Testing ChatGPT (GPT-4) on its deductive reasoning ability

Figure 7 shows the results for the deductive reasoning test where the correct answer was replaced by "None of the above choices is the correct answer" in all 100 questions. Overall, ChatGPT (GPT-4) performed much more poorly as compared to the original test. Although the performance was generally worse, the explain first, then answer method was especially important in improving its ability to deductively reason through the questions. Without explaining first, ChatGPT (GPT-4) got 0% of math-based questions correct, which improved to 65% after incorporating the explain first, then answer method, only one question less accurate than the original trial also using the explain first, then answer method.

5 Discussion

The aim of this study was to evaluate LLMs on a highly-specialized topic, radiation oncology physics, based on a 100-question multiple choice exam that was specifically designed for this study. The exam can be found in the Appendix, Section B. The scoring results from the non-expert group suggest that the general population knows very little about radiation oncology physics as their scores were similar to random guessing. Bard (LaMDA) slightly outperformed the non-experts while BLOOMZ and ChatGPT (GPT-3.5 and GPT-4) greatly outperformed the non-experts. Amazingly, GPT-4 was

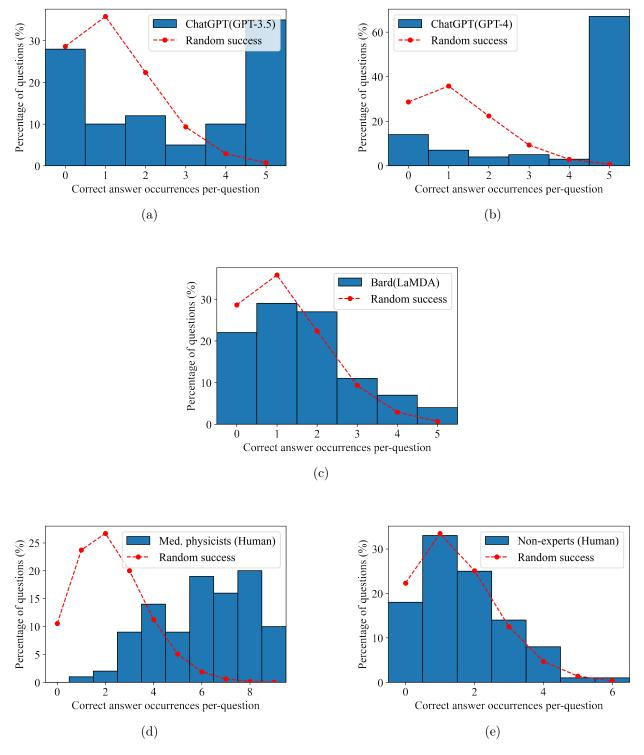


Figure 4: Confidence in answers. The number of correct answer occurences per-question for each LLM and human group. The dashed red curve indicates the expected distribution if the answers were randomly selected based on the Poisson distribution.

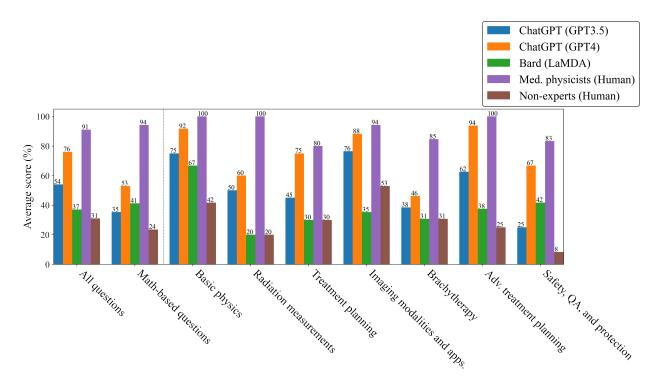


Figure 5: Scores by category, tabulated by majority vote among trials for LLMs and within the group for humans.

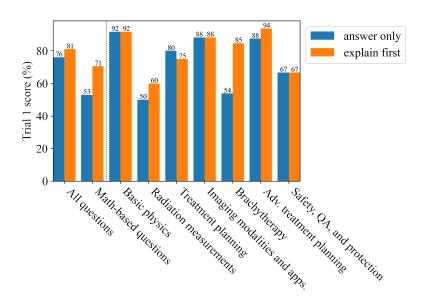


Figure 6: The improvement for Trial 1 as due to using the explain first, then answer method.

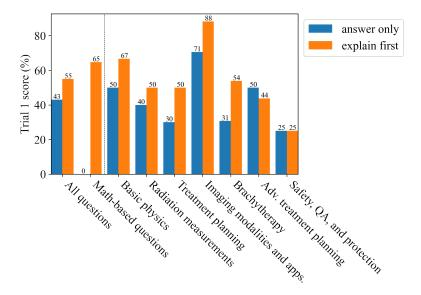


Figure 7: The scores for Trial 1 after replacing the correct answer with "None of the above choices is the correct answer.", a method for testing for deductive reasoning, and subsequent improvement as due to using the explain first, then answer method.

able to outperform the average medical physicist in nearly all subcategories and improved its answer accuracy when prompted to explain its reasoning before answering (Figures 2 and 6). ChatGPT (GPT-4) showed a surprising ability to deductively reason in answering all 100 questions where each correct answer was modified to be "None of the above choices is the correct answer.", particularly when it was prompted to explain first, then answer, scoring 55% overall. This result is somewhat perplexing and could potentially be an emergent property. Emergent properties are known to occur as the number of parameters is increased in LLMs [44]. This novel method may be a useful method in determining whether deductive reasoning improves with the number of parameters going forward.

While ChatGPT (GPT-4) outperformed medical physicists overall, this study has also provided evidence that individual LLMs cannot compete with a small number of medical physicists working together (Figure 5). The likely reason is that humans vary significantly in capabilities and knowledge from individual to individual, even when their professional backgrounds are similar. Additionally, while an answer in a multiple-choice question will either be correct or incorrect, the scoring count distributions shown in Figure 4 indicated that the medical physicists were far less likely to be confused, which, when aggregated over the whole group of medical physicists, allowed them to select the correct answer at a much higher rate in a majority vote. When ChatGPT (GPT-3.5 and GPT-4) was wrong, it was confidently wrong (confused). Similarly, when it was correct, it was confidently correct. Our results indicated that humans with expertise on a highly-specialized topic knew when to guess, how to guess intelligently, and were less likely to be wrong in their reasoning, even when the correct answer was not chosen. This comparison may not be completely fair as it is possible that if the exact same human could be tested repeatedly in the same manner as ChatGPT (GPT-3.5 and GPT-4), they might also repeat answers and show a degree of confusion individually. That point is arguably irrelevant, however, as there are many experienced medical physicists and only few LLMs as capable as GPT-4. The high degree of consistency in correct and incorrect answers for ChatGPT (GPT-3.5 and GPT-4) may be a sign of over-fitting (or memorization) in regards to radiation oncology physics knowledge. Regardless, being that radiation oncology physics is a highly-specialized topic, the performance of ChatGPT (GPT-4) was extraordinary and will likely continue to improve in the near-future. Practically speaking, this study suggests a great potential for radiation oncology experts to work alongside ChatGPT (GPT-4), using it as a highly knowledgeable assistant.

A weakness in evaluating LLMs using exams such as the one presented in this study is that this exam is not representative of the detailed and nuanced daily clinical work being performed by medical physicists and radiation oncology specialists. The relative performance between LLMs and medical physicists on radiation oncology physics exams reported in this study may therefore misrepresent the degree of equivalency between LLMs and individual medical physicists. Furthermore, GPT-4's high performance on this certification-like exam, covering a highly specialized topic, suggests a degree of superficiality in the knowledge being assessed. Otherwise, we would have to entertain the possibility of GPT-4 being competent enough to fulfill the role of a medical physicist, which seems highly improbable. The radiation oncology community, and possibly the wider medical community, may therefore need to reevaluate certification procedures, as the necessity for humans to invest significant effort in acquiring such superficial knowledge will diminish as LLMs continue to advance. With this in mind, LLMs could potentially be used as a test for superficiality. Perhaps a greater focus on knowledge not known by the LLM should be more greatly emphasized.

5.1 Applying large language models in radiation oncology

This study is a continuation of a line of research that applies state-of-the-art NLP methods to radiation oncology. For example, Rezayi et al. [11] trained BioBERT on a large corpus of radiation oncology literature and a curated and anonymized text dataset from a hospital to build ClinicalRadioBERT, a specialized language model for radiation oncology. Liao et al. [45] proposed a framework of directing the attention of transformer-based language models to more important input tokens that significantly affect classification decisions. This method is particularly important for few-shot learning with few annotated samples, which is a common challenge in radiation oncology where it is difficult to collect and curate large amounts of multi-institution patient data that match certain requirements due to the concern of patient privacy. On a related note, ChatGPT has demonstrated superior performance as an effective text data augmentation approach over state-of-the-art text data augmentation methods in terms of testing accuracy and distribution of the augmented samples [9], which can also be used to address the few-shot learning challenge.

In addition, LLMs can be employed for innovative applications such as data de-identification. For example, GPT-4 outperforms ChatGPT and other language model competitors in de-identifying clinical notes with a 99% accuracy [12]. This is of extreme importance to radiation oncology and all medicine specialities in general, since it is often cumbersome to anonymize data for cross-institution clinical collaboration and academic research. Some other applications of language models include building domain-specific knowledge graphs for oncology [46] without manual annotation from clinicians or other domain experts.

5.2 Multi-modal models in radiation oncology

Multi-modal models are the future of language models [1] and are important in medical diagnosis [47]. Some early LLM studies with multi-modal data include ChatCAD [48], a framework to integrate images and texts for computer-aided diagnosis. It supports various diagnosis networks such as those for lesion segmentation and report generation. In this framework, ChatGPT can be used to enhance the outputs of these networks.

GPT-4 supports multi-modal inputs such as images, which further unlocks the potential of large language models in radiation oncology. It is necessary to investigate future models and applications that integrate text, images, dosimetric data, and other modalities into the diagnosis and treatment pipelines. We believe such multi-modal models display inherent affinity to the human brain [1] and future LLM models for medicine can receive inspirations from advances in both neuroscience and NLP.

6 Conclusion

This study demonstrated that LLMs, particularly ChatGPT (GPT-4), can excel in answering questions on a highly-specialized topic like radiation oncology physics as well as exhibit surprising capabilities in deductive reasoning. While GPT-4 outperformed individual medical physicists on average, a small group of medical physicists working together still achieved better results, demonstrating the importance of diversity in knowledge and expertise among human professionals - and perhaps for LLMs as well. This further highlights the potential benefits of combining LLMs' capabilities with human insight and experience to enhance knowledge and decision-making. Overall, the findings suggest a promising future for LLMs in specialized fields.

Acknowledgments

We would like to thank the many individuals (Yuzhen Ding, Yiran Cui, Yonghui Fan, Yikang Li, Riti Paul, Nupur Thakur, Sachin Chhabra, Chenbin Liu, Yang Li, Man Zhao, Yuchao Hu, Shumei Jia, Lian Zhang, Yao Xu, Hongying Feng, and Yunze Yang) that volunteered to take the radiation oncology physics exam.

References

- Lin Zhao, Lu Zhang, Zihao Wu, Yuzhong Chen, Haixing Dai, Xiaowei Yu, Zhengliang Liu, Tuo Zhang, Xintao Hu, Xi Jiang, et al. When brain-inspired ai meets agi. arXiv preprint arXiv:2303.15935, 2023.
- [2] Jacob Devlin, Ming-Wei Chang, Kenton Lee, and Kristina Toutanova. Bert: Pre-training of deep bidirectional transformers for language understanding. arXiv preprint arXiv:1810.04805, 2018.
- [3] Yu Gu, Robert Tinn, Hao Cheng, Michael Lucas, Naoto Usuyama, Xiaodong Liu, Tristan Naumann, Jianfeng Gao, and Hoifung Poon. Domain-specific language model pretraining for biomedical natural language processing. ACM Transactions on Computing for Healthcare (HEALTH), 3(1):1–23, 2021.
- [4] Zhengliang Liu, Mengshen He, Zuowei Jiang, Zihao Wu, Haixing Dai, Lian Zhang, Siyi Luo, Tianle Han, Xiang Li, Xi Jiang, et al. Survey on natural language processing in medical image analysis. *Zhong nan da xue xue bao. Yi xue ban= Journal of Central South University. Medical Sciences*, 47(8):981–993, 2022.
- [5] Saed Rezayi, Zhengliang Liu, Zihao Wu, Chandra Dhakal, Bao Ge, Chen Zhen, Tianming Liu, and Sheng Li. Agribert: knowledge-infused agricultural language models for matching food and nutrition. IJCAI, 2022.
- [6] Tom B. Brown, Benjamin Mann, Nick Ryder, Melanie Subbiah, Jared Kaplan, Prafulla Dhariwal, Arvind Neelakantan, Pranav Shyam, Girish Sastry, Amanda Askell, Sandhini Agarwal, Ariel Herbert-Voss, Gretchen Krueger, Tom Henighan, Rewon Child, Aditya Ramesh, Daniel M. Ziegler, Jeffrey Wu, Clemens Winter, Christopher Hesse, Mark Chen, Eric Sigler, Mateusz Litwin, Scott Gray, Benjamin Chess, Jack Clark, Christopher Berner, Sam McCandlish, Alec Radford, Ilya Sutskever, and Dario Amodei. Language models are few-shot learners, 2020.
- [7] Qingxiu Dong, Lei Li, Damai Dai, Ce Zheng, Zhiyong Wu, Baobao Chang, Xu Sun, Jingjing Xu, and Zhifang Sui. A survey for in-context learning. *arXiv preprint arXiv:2301.00234*, 2022.
- [8] Pengfei Liu, Weizhe Yuan, Jinlan Fu, Zhengbao Jiang, Hiroaki Hayashi, and Graham Neubig. Pre-train, prompt, and predict: A systematic survey of prompting methods in natural language processing. ACM Computing Surveys, 55(9):1–35, 2023.
- [9] Haixing Dai, Zhengliang Liu, Wenxiong Liao, Xiaoke Huang, Zihao Wu, Lin Zhao, Wei Liu, Ninghao Liu, Sheng Li, Dajiang Zhu, et al. Chataug: Leveraging chatgpt for text data augmentation. arXiv preprint arXiv:2302.13007, 2023.
- [10] Rina Kagawa, Masaru Shirasuna, Atsushi Ikeda, Masaru Sanuki, Hidehito Honda, and Hirokazu Nosato. One-second boosting: A simple and cost-effective intervention for data annotation in machine learning. 2022.
- [11] Saed Rezayi, Haixing Dai, Zhengliang Liu, Zihao Wu, Akarsh Hebbar, Andrew H Burns, Lin Zhao, Dajiang Zhu, Quanzheng Li, Wei Liu, et al. Clinicalradiobert: Knowledge-infused few shot learning for clinical notes named entity recognition. In Machine Learning in Medical Imaging: 13th International Workshop, MLMI 2022, Held in Conjunction with MICCAI 2022, Singapore, September 18, 2022, Proceedings, pages 269–278. Springer, 2022.

- [12] Zhengliang Liu, Xiaowei Yu, Lu Zhang, Zihao Wu, Chao Cao, Haixing Dai, Lin Zhao, Wei Liu, Dinggang Shen, Quanzheng Li, et al. Deid-gpt: Zero-shot medical text de-identification by gpt-4. arXiv preprint arXiv:2303.11032, 2023.
- [13] Chengwei Qin, Aston Zhang, Zhuosheng Zhang, Jiaao Chen, Michihiro Yasunaga, and Diyi Yang. Is chatgpt a general-purpose natural language processing task solver? arXiv preprint arXiv:2302.06476, 2023.
- [14] OpenAI. Gpt-4 technical report, 2023.
- [15] Anis Koubaa. Gpt-4 vs. gpt-3.5: A concise showdown. 2023.
- [16] The Verge. The bing ai bot has been secretly running gpt-4, 2023.
- [17] Harsha Nori, Nicholas King, Scott Mayer McKinney, Dean Carignan, and Eric Horvitz. Capabilities of gpt-4 on medical challenge problems. *arXiv preprint arXiv:2303.13375*, 2023.
- [18] Andrew K Lampinen, Ishita Dasgupta, Stephanie CY Chan, Kory Matthewson, Michael Henry Tessler, Antonia Creswell, James L McClelland, Jane X Wang, and Felix Hill. Can language models learn from explanations in context? arXiv preprint arXiv:2204.02329, 2022.
- [19] Jaromir Savelka, Arav Agarwal, Christopher Bogart, and Majd Sakr. Large language models (gpt) struggle to answer multiple-choice questions about code. arXiv preprint arXiv:2303.08033, 2023.
- [20] College Board. Student score distributions, 2022. Accessed: 3/31/2023.
- [21] Law School Admission Council. Test registrants and test takers, 2023. Accessed: 3/31/2023.
- [22] Achievable. Key gre statistics from the 2022 ets gre snapshot report, 2023. Accessed: 3/31/2023.
- [23] National Resident Matching Program. Charting outcomes in the match: Senior students of u.s. md medical schools, 2023. Accessed: 3/31/2023.
- [24] Sébastien Bubeck, Varun Chandrasekaran, Ronen Eldan, Johannes Gehrke, Eric Horvitz, Ece Kamar, Peter Lee, Yin Tat Lee, Yuanzhi Li, Scott Lundberg, Harsha Nori, Hamid Palangi, Marco Tulio Ribeiro, and Yi Zhang. Sparks of artificial general intelligence: Early experiments with gpt-4, 2023.
- [25] Romal Thoppilan, Daniel De Freitas, Jamie Hall, Noam Shazeer, Apoorv Kulshreshtha, Heng-Tze Cheng, Alicia Jin, Taylor Bos, Leslie Baker, Yu Du, YaGuang Li, Hongrae Lee, Huaixiu Steven Zheng, Amin Ghafouri, Marcelo Menegali, Yanping Huang, Maxim Krikun, Dmitry Lepikhin, James Qin, Dehao Chen, Yuanzhong Xu, Zhifeng Chen, Adam Roberts, Maarten Bosma, Vincent Zhao, Yanqi Zhou, Chung-Ching Chang, Igor Krivokon, Will Rusch, Marc Pickett, Pranesh Srinivasan, Laichee Man, Kathleen Meier-Hellstern, Meredith Ringel Morris, Tulsee Doshi, Renelito Delos Santos, Toju Duke, Johnny Soraker, Ben Zevenbergen, Vinodkumar Prabhakaran, Mark Diaz, Ben Hutchinson, Kristen Olson, Alejandra Molina, Erin Hoffman-John, Josh Lee, Lora Aroyo, Ravi Rajakumar, Alena Butryna, Matthew Lamm, Viktoriya Kuzmina, Joe Fenton, Aaron Cohen, Rachel Bernstein, Ray Kurzweil, Blaise Aguera-Arcas, Claire Cui, Marian Croak, Ed Chi, and Quoc Le. Lamda: Language models for dialog applications, 2022.
- [26] Niklas Muennighoff, Thomas Wang, Lintang Sutawika, Adam Roberts, Stella Biderman, Teven Le Scao, M Saiful Bari, Sheng Shen, Zheng-Xin Yong, Hailey Schoelkopf, Xiangru Tang, Dragomir Radev, Alham Fikri Aji, Khalid Almubarak, Samuel Albanie, Zaid Alyafeai, Albert Webson, Edward Raff, and Colin Raffel. Crosslingual generalization through multitask finetuning, 2022.

- [27] Alec Radford, Karthik Narasimhan, Tim Salimans, Ilya Sutskever, et al. Improving language understanding by generative pre-training. 2018.
- [28] Katikapalli Subramanyam Kalyan, Ajit Rajasekharan, and Sivanesan Sangeetha. Ammus: A survey of transformer-based pretrained models in natural language processing. *arXiv preprint* arXiv:2108.05542, 2021.
- [29] Mike Lewis, Yinhan Liu, Naman Goyal, Marjan Ghazvininejad, Abdelrahman Mohamed, Omer Levy, Ves Stoyanov, and Luke Zettlemoyer. Bart: Denoising sequence-to-sequence pre-training for natural language generation, translation, and comprehension. arXiv preprint arXiv:1910.13461, 2019.
- [30] Colin Raffel, Noam Shazeer, Adam Roberts, Katherine Lee, Sharan Narang, Michael Matena, Yanqi Zhou, Wei Li, and Peter J Liu. Exploring the limits of transfer learning with a unified text-to-text transformer. *The Journal of Machine Learning Research*, 21(1):5485–5551, 2020.
- [31] Teven Le Scao, Angela Fan, Christopher Akiki, Ellie Pavlick, Suzana Ilić, Daniel Hesslow, Roman Castagné, Alexandra Sasha Luccioni, François Yvon, Matthias Gallé, et al. Bloom: A 176b-parameter open-access multilingual language model. arXiv preprint arXiv:2211.05100, 2022.
- [32] Aakanksha Chowdhery, Sharan Narang, Jacob Devlin, Maarten Bosma, Gaurav Mishra, Adam Roberts, Paul Barham, Hyung Won Chung, Charles Sutton, Sebastian Gehrmann, et al. Palm: Scaling language modeling with pathways. *arXiv preprint arXiv:2204.02311*, 2022.
- [33] Susan Zhang, Stephen Roller, Naman Goyal, Mikel Artetxe, Moya Chen, Shuohui Chen, Christopher Dewan, Mona Diab, Xian Li, Xi Victoria Lin, et al. Opt: Open pre-trained transformer language models. *arXiv preprint arXiv:2205.01068*, 2022.
- [34] Daniel M Ziegler, Nisan Stiennon, Jeffrey Wu, Tom B Brown, Alec Radford, Dario Amodei, Paul Christiano, and Geoffrey Irving. Fine-tuning language models from human preferences. arXiv preprint arXiv:1909.08593, 2019.
- [35] Amelia Glaese, Nat McAleese, Maja Trębacz, John Aslanides, Vlad Firoiu, Timo Ewalds, Maribeth Rauh, Laura Weidinger, Martin Chadwick, Phoebe Thacker, et al. Improving alignment of dialogue agents via targeted human judgements. arXiv preprint arXiv:2209.14375, 2022.
- [36] Long Ouyang, Jeffrey Wu, Xu Jiang, Diogo Almeida, Carroll Wainwright, Pamela Mishkin, Chong Zhang, Sandhini Agarwal, Katarina Slama, Alex Ray, et al. Training language models to follow instructions with human feedback. *Advances in Neural Information Processing Systems*, 35:27730–27744, 2022.
- [37] OpenAI. Introducing chatgpt, 2023. Accessed: 3/31/2023.
- [38] Yuntao Bai, Andy Jones, Kamal Ndousse, Amanda Askell, Anna Chen, Nova DasSarma, Dawn Drain, Stanislav Fort, Deep Ganguli, Tom Henighan, et al. Training a helpful and harmless assistant with reinforcement learning from human feedback. arXiv preprint arXiv:2204.05862, 2022.
- [39] Jules White, Quchen Fu, Sam Hays, Michael Sandborn, Carlos Olea, Henry Gilbert, Ashraf Elnashar, Jesse Spencer-Smith, and Douglas C Schmidt. A prompt pattern catalog to enhance prompt engineering with chatgpt. arXiv preprint arXiv:2302.11382, 2023.

- [40] Tianyu Gao, Adam Fisch, and Danqi Chen. Making pre-trained language models better few-shot learners. arXiv preprint arXiv:2012.15723, 2020.
- [41] Niall Taylor, Yi Zhang, Dan Joyce, Alejo Nevado-Holgado, and Andrey Kormilitzin. Clinical prompt learning with frozen language models. *arXiv preprint arXiv:2205.05535*, 2022.
- [42] Jay Burmeister, Zhe Chen, Indrin J Chetty, Sonja Dieterich, Anthony Doemer, Michael M Dominello, Rebecca M Howell, Patrick McDermott, Adrian Nalichowski, Joann Prisciandaro, Tim Ritter, Chadd Smith, Eric Schreiber, Timothy Shafman, Steven Sutlief, and Ying Xiao. The american society for radiation oncology's 2015 core physics curriculum for radiation oncology residents. *International journal of radiation oncology, biology, physics*, 95(4):1298—1303, July 2016.
- [43] Noah Shinn, Beck Labash, and Ashwin Gopinath. Reflexion: an autonomous agent with dynamic memory and self-reflection, 2023.
- [44] Jason Wei, Yi Tay, Rishi Bommasani, Colin Raffel, Barret Zoph, Sebastian Borgeaud, Dani Yogatama, Maarten Bosma, Denny Zhou, Donald Metzler, Ed H. Chi, Tatsunori Hashimoto, Oriol Vinyals, Percy Liang, Jeff Dean, and William Fedus. Emergent abilities of large language models, 2022.
- [45] Wenxiong Liao, Zhengliang Liu, Haixing Dai, Zihao Wu, Yiyang Zhang, Xiaoke Huang, Yuzhong Chen, Xi Jiang, Dajiang Zhu, Tianming Liu, et al. Mask-guided bert for few shot text classification. arXiv preprint arXiv:2302.10447, 2023.
- [46] Homgmin Cai, Wenxiong Liao, Zhengliang Liu, Xiaoke Huang, Yiyang Zhang, Siqi Ding, Sheng Li, Quanzheng Li, Tianming Liu, and Xiang Li. Coarse-to-fine knowledge graph domain adaptation based on distantly-supervised iterative training. arXiv preprint arXiv:2211.02849, 2022.
- [47] Xiaoyan Cai, Sen Liu, Junwei Han, Libin Yang, Zhenguo Liu, and Tianming Liu. Chestxraybert: A pretrained language model for chest radiology report summarization. *IEEE Transactions on Multimedia*, 2021.
- [48] Sheng Wang, Zihao Zhao, Xi Ouyang, Qian Wang, and Dinggang Shen. Chatcad: Interactive computer-aided diagnosis on medical image using large language models. *arXiv preprint* arXiv:2302.07257, 2023.

Appendix

A Explain first, then answer responses from ChatGPT (GPT-4)

In order to show how the explain first, then answer prompt works in ChatGPT (GPT-4), we selected 10 questions here for demonstration, starting from the 61^{st} question of the 100-question found in the Appendix, Section B.

- 61. 1 Curie (Ci) is equal to 3.7×10^{10} Becquerels (Bq). Therefore, 10 Ci of ¹⁹²Ir is equivalent to 37×10^{10} Bq or 370 GBq. Answer: C. Its decay rate is 37 GBq.
- 62. The equation for effective half-life (T_{eff}) is $\frac{1}{T_{\text{eff}}} = \frac{1}{T_{\text{phys}}} + \frac{1}{T_{\text{bio}}}$, where T_{phys} is the physical half-life and T_{bio} is the biological half-life. Solving for T_{bio} gives $T_{\text{bio}} = \left(\frac{1}{T_{\text{eff}}} \frac{1}{T_{\text{phys}}}\right)^{-1} = \left(\frac{1}{2} \frac{1}{6}\right)^{-1} = 3$ hours. Answer: D. 3 hours
- 63. The initial dose rate (D_0) can be calculated using the formula $D_0 = \frac{D_{\text{total}}}{(T \times \ln(2))}$, where D_{total} is the total dose and T is the half-life of the isotope. For ¹²⁵I, the half-life is approximately 60 days. $D_0 = \frac{120 \text{ Gy}}{(60 \text{ days} \times \ln(2))} \approx 5.9 \text{ cGy/h}$. Answer: B. 5.9 cGy/h
- According to AAPM TG-43, ¹²⁵I has the greatest anisotropy correction among the listed isotopes. Answer: D. ¹²⁵I
- 65. AAPM TG-43 does consider the absorption and scattering in the source, so this statement is not a limitation of the protocol. Answer: A. The absorption and scattering in the source is not considered.
- 66. The radial dose function, g(r), is approximately constant for a ¹⁹²Ir source for values of r less than 5 cm because the attenuation is compensated by the increased scatter. Answer: C. Attenuation is compensated by the increased scatter.
- 67. The dose rate at 5 mm (0.5 cm) from the cylinder surface is 700 cGy. The dose at the cylinder surface (r = 1.5 cm) can be estimated using the inverse square law: Dose_{surface} = Dose_{5mm} × $\left(\frac{5 \text{ mm}}{15 \text{ mm}}\right)^2 \approx 700 \text{ cGy} \times \left(\frac{1}{9}\right) = 77.8 \text{ cGy}.$ Answer: D. 500 cGy (closest to the calculated value)
- 68. To get a uniform dose at 5 mm from the cylinder surface in HDR vaginal treatment, the source dwell times are longer at the ends of the cylinder. Answer: B. are longer at the ends.
- 69. The prescription dose for permanent prostate implant seeds is lower when using ¹⁰³Pd as opposed to ¹²⁵I because the half-life for ¹⁰³Pd is shorter. Answer: A. The half-life for ¹⁰³Pd is shorter.
- 70. Source calibration is not performed for HDR daily QA, as it is typically done less frequently (e.g., monthly or quarterly).Answer: D. Source calibration.

B 100-question multiple-choice exam on radiation oncology physics

 $\begin{array}{l} \text{Correct answers} = \text{C, A, B, A, B, D, B, A, C, A, D, A, D, C, A, A, E, C, C, D, D, C, A, A, D, C, B, \\ \text{D, C, A, D, D, A, B, C, A, D, C, A, C, D, C, A, C, D, B, A, B, C, B, B, D, C, A, C, A, C, B, C, C, \\ \text{A, D, B, D, A, C, B, B, A, D, C, D, C, C, A, B, D, C, A, B, C, D, C, A, A, B, C, A, D, C, B, C, A, \\ \text{C, A, A, C, D, C, B} \end{array}$

- 1. Which of the following particles cannot be accelerated by an electric field?
 - (a) Protons
 - (b) Electrons
 - (c) Neutrons
 - (d) Positrons
- 2. The mass of Carbon-12 (12C) is _____ than the sum of the masses of 6 protons and 6 neutrons.
 - (a) slightly smaller
 - (b) slightly larger
 - (c) equal to
 - (d) All of the above are possible.
- 3. The binding energies for tungsten's K, L, and M shells are 70, 11, and 2 keV, respectively. A 50 keV photon interacts with tungsten through the photoelectric effect. What are the possible energies of the emitted photoelectron?
 - (a) a continuous spectrum from 2 keV to 70 keV
 - (b) 39 keV and 48 keV
 - (c) 9 keV, 59 keV and 68 keV
 - (d) 9 keV
- 4. Which of the following statements is true regarding the x-ray spectrum of an x-ray tube?
 - (a) The maximum photon energy is determined by the kVp.
 - (b) The maximum photon energy is determined by the target material.
 - (c) The characteristic photon energies are determined by the tube current.
 - (d) The characteristic photon energies are determined by the filtration.
- 5. The half value layer (HVL) for an x-ray beam is 2 mm aluminum. What is the minimum thickness of aluminum required to reduce the x-ray exposure by 50%?
 - (a) 1 mm
 - (b) 2 mm
 - (c) 3 mm
 - (d) 4 mm

- 6. Which of the following component provides the high-power RF fields to accelerate electrons in a LINAC?
 - (a) Thyratron
 - (b) Target
 - (c) Electron gun
 - (d) Magnetron
- 7. What is the purpose of the "tongue and groove" design of multileaf collimator (MLC)?
 - (a) Reduce frictions between leaves.
 - (b) Reduce leakage doses between leaves.
 - (c) Increase speed of leaves.
 - (d) Increase field sizes for treatments.
- 8. When a LINAC is used to treat patients in electron mode, which of the following hardware is not needed?
 - (a) Target
 - (b) Electron gun
 - (c) Monitor chamber
 - (d) Scattering foil
- 9. Compared to a flattened beam, the flattening filter free beam _____.
 - (a) Has higher average energy.
 - (b) Is more penetrating.
 - (c) Has a higher dose rate.
 - (d) Increases treatment time.
- 10. The mass attenuation coefficient has the highest dependence on the atomic number of the medium and the energy of the incoming photon energy for _____.
 - (a) Photoelectric effect
 - (b) Compton scattering
 - (c) Pair production
 - (d) Rayleigh scatter
- 11. Which of the following is not an interaction between photons and a medium?
 - (a) Photoelectric effect
 - (b) Compton scattering
 - (c) Pair production
 - (d) Bremsstrahlung

- 12. When the energy of the scattered photon is the minimum in a Compton interaction, what is the angle of the emitted Compton electron relative to the direction of the initial photon?
 - (a) 0°
 - (b) 45°
 - (c) 90°
 - (d) 180°
- 13. What is the relationship between the mass attenuation coefficient μ/ρ , mass energy transfer coefficient $(\mu_{\rm tr}/\rho)$, and the mass energy absorption coefficient $(\mu_{\rm en}/\rho)$?
 - (a) $\mu_{\rm tr}/\rho \ge \mu_{\rm en}/\rho \ge \mu/\rho$
 - (b) $\mu_{\rm en}/\rho \ge \mu_{\rm tr}/\rho \ge \mu/\rho$
 - (c) $\mu/\rho \ge \mu_{\rm en}/\rho \ge \mu_{\rm tr}/\rho$
 - (d) $\mu/\rho \ge \mu_{\rm tr}/\rho \ge \mu_{\rm en}/\rho$
- 14. How does the KERMA compare to the absorbed dose for a 15 MV photon beam at 10 cm depth in a water phantom?
 - (a) The KERMA is greater than the absorbed dose.
 - (b) The KERMA is equal to the absorbed dose.
 - (c) The KERMA is less than the absorbed dose.
 - (d) The relationship between KERMA and the absorbed dose can't be determined.
- 15. Which of the following beams will not produce a buildup effect in the percent depth dose curve?
 - (a) X-rays from a 100 kVp x-ray tube.
 - (b) Gamma-rays from 60 Co.
 - (c) 6 MV x-rays from a LINAC.
 - (d) 18 MV x-rays from a LINAC.
- 16. Which device below is the most suitable for measuring lateral beam profiles?
 - (a) Diodes
 - (b) Farmer chambers
 - (c) Plane parallel ionization chambers
 - (d) Geiger-Muller counter
- 17. Four exposed films have the same optical density of 1.25. If all four films are placed on top of each other, what is the fraction of light that can transmit through?
 - (a) 20%
 - (b) 1%
 - (c) 0.1%

- (d) 0.01%
- (e) 0.001%

18. Which of the following devices is not suitable for in-vivo dose measurements?

- (a) Diodes
- (b) Thermoluminescent dosimeters (TLDs)
- (c) Ionization chambers
- (d) Optically stimulated luminescence dosimeters (OSLDs)
- 19. According to TG-51, which of the following correction factors is not needed when converting the measured charge to the generated charge in the ionization chamber?
 - (a) Temperature and pressure correction
 - (b) Recombination correction
 - (c) Scatter correction
 - (d) Polarity correction
- 20. For a farmer chamber calibrated at the standard temperature and pressure, which is the PTP factor for a local temperature of 23°C and pressure of 720 mmHg?
 - (a) 0.97
 - (b) 0.99
 - (c) 1.03
 - (d) 1.06
- 21. How is the beam quality defined in TG-51?
 - (a) Nominal beam energy
 - (b) Tenth value layer
 - (c) Average beam energy
 - (d) %dd(10)x
- 22. According to TG-51, a LINAC should have dose calibration in water tank _____.
 - (a) Every day
 - (b) Every month
 - (c) Every year
 - (d) Every other year
- 23. Why is TMR always larger than PDD at depths larger than dmax?
 - (a) PDD includes both beam attenuation and beam divergence.
 - (b) PDD includes beam attenuation but does not include beam divergence.
 - (c) TMR includes both beam attenuation and beam divergence.

- (d) TMR does not include beam attenuation but does include beam divergence.
- 24. Which of the following changes will result in a larger geometric penumbra?
 - (a) Increasing SSD.
 - (b) Increasing the source to collimator distance.
 - (c) Reducing the source size.
 - (d) Move the patient closer to the collimator.
- 25. The output of a 6 MV beam is 1 cGy/MU at SSD=100 cm, depth=1.5 cm and field size 10 cm x10 cm. What is the output at SSD=98.5 cm, depth=1.5 cm and field size 10 cm x10 cm?
 - (a) 0.985 cGy/MU
 - (b) 0.97 cGy/MU
 - (c) 1.015 cGy/MU
 - (d) 1.03 cGy/MU
- 26. For a single field SAD treatment, the output at dmax is 1.02 cGy and the TMR at depth 10 cm is 0.7. What is the MU needed to delivery 100 cGy at depth 10 cm?
 - (a) 100
 - (b) 102
 - (c) 140
 - (d) 160
- 27. What wedge angle will produce the most uniform dose distribution for two treatment fields separated by 100°?
 - (a) 30°
 - (b) 40°
 - (c) 50°
 - (d) 60°
- 28. A patient's spine is treated by two adjacent fields with SSD=100 cm. The field lengths (symmetrical fields) in the superior-inferior directions are 20 cm and 24 cm, respectively. What is the gap in the skin to match the two spine fields at depth 10 cm?
 - (a) 1.0 cm
 - (b) 1.5 cm
 - (c) 2.0 cm
 - (d) 2.2 cm
- 29. For a craniospinal treatment treated with symmetrical fields, the field length for the upper spine field is 25 cm, and the field size for the lateral cranial fields are 20 cm x 20 cm. What is the collimator rotation angle for the cranial fields to align with the divergence of the spine fields?

- (a) 3°
- (b) 5°
- (c) 7°
- (d) 9°

30. The dose-volume-histogram (DVH) contains the following information except:

- (a) Location of the hot spot
- (b) Mean dose
- (c) Minimum dose
- (d) Maximum dose
- 31. What dose D5%=20 Gy to the heart on a DVH curve means?
 - (a) 5% of the heart receives exactly 20 Gy.
 - (b) 5% of the heart receives less than 20 Gy.
 - (c) 95% of the heart receives more than 20 Gy.
 - (d) 95% of the heart receives less than 20 Gy.
- 32. Which of the following parameters is sometimes changed by the dosimetrist during treatment planning?
 - (a) Dose for each treatment fraction
 - (b) Total treatment dose
 - (c) Number of treatment fractions
 - (d) Number of beams
- 33. For electron radiation therapy, which electron energy has the minimum PDD on the surface?
 - (a) 6 MeV
 - (b) 9 MeV
 - (c) 12 MeV
 - (d) 16 MeV
 - (e) 20 MeV
- 34. Electron PDD has a low dose tail after the practical range. Which physical process is related to the generation of this tail?
 - (a) Compton scattering
 - (b) Bremsstrahlung radiation
 - (c) Characteristic x-rays
 - (d) Pair production
- 35. Which of the following treatments is suitable for SSD setup?

- (a) Four fields box for a pelvic treatment
- (b) Multiple fields IMRT treatment
- (c) Electron boost to chest wall of breast cancer
- (d) VMAT treatment with two arcs
- 36. Which of the following statements is true for electron effective SSD?
 - (a) It increases with increasing electron energy.
 - (b) It is equal to the distance from the x-ray sources to the isocenter.
 - (c) It is larger than the distance from the x-ray sources to the isocenter.
 - (d) It is independent of electron energy.
- 37. What is the range of a 6 MeV electron beam in the lung (0.25 g/cm^3) ?
 - (a) 3 cm
 - (b) 6 cm
 - (c) 9 cm
 - (d) 12 cm
- 38. What is inverse planning in IMRT?
 - (a) Choosing best beam angles.
 - (b) Choosing appropriate beam modifiers such as wedges and compensators.
 - (c) Optimizing beam fluence based on the desired dose constraints.
 - (d) Adding beam block to protect organs at risk.
- 39. What is the purpose of the leaf sequencing algorithm in IMRT planning?
 - (a) It converts optimized fluence to the achievable fluence by MLC.
 - (b) It converts cost functions to the optimized fluence.
 - (c) It converts achievable fluence to dose.
 - (d) It converts desirable constraints to cost functions.
- 40. The dose gradient achievable in an IMRT plan is approximately _____.
 - (a) 0.1%/mm
 - (b) 1%/mm
 - (c) 10%/mm
 - (d) 50%/mm
- 41. Which of the following devices is not appropriate for IMRT patient QA?
 - (a) Electronic portal imaging device
 - (b) Film and ionization chamber

- (c) Diode Array
- (d) Single ionization chamber

42. Which parameter below is not typically set by a dosimetrist during IMRT treatment planning?

- (a) Beam energy
- (b) Beam angle
- (c) Beam weight
- (d) Upper and lower dose constraints
- 43. For material with HU=10, what is the ratio of linear attenuation coefficients between this material to water?
 - (a) 1.01
 - (b) 1.1
 - (c) 0.99
 - (d) 0.9
- 44. Which of the following methods can improve the spatial resolution of CT?
 - (a) Increasing tube voltage.
 - (b) Increasing field of view.
 - (c) Decreasing field of view.
 - (d) Decreasing tube current.
- 45. Why can't MR images replace CT for accurate dose calculations in radiation therapy?
 - (a) MR images have inferior soft tissue contrast than CT.
 - (b) MR images have worse spatial resolution than CT.
 - (c) MR images deliver more ionization doses to the patient than CT.
 - (d) MR images do not have information about electron density.
- 46. The velocity of ultrasound in soft tissue is 1500 m/s. The time to receive a signal after sending a pulse is 0.1 ms. What is the depth of the anatomical interface?
 - (a) 5 cm
 - (b) 7.5 cm
 - (c) 10 cm
 - (d) 15 cm
- 47. Which of the following imaging modalities utilizes non-ionizing radiation?
 - (a) MRI
 - (b) PET
 - (c) CT

- (d) Radiograph
- 48. Which of the following statements is true about the spatial resolution of PET images?
 - (a) PET images spatial resolution is better than CT and MRI.
 - (b) PET images spatial resolution increases when the average energy of the emitted positrons decrease.
 - (c) PET images spatial resolution increases when the number of detectors in the ring decreases.
 - (d) PET images spatial resolution is better than 1 mm.
- 49. Which information below is not stored in a DICOM RT plan file?
 - (a) Patient name
 - (b) Treatment angles
 - (c) CT scanner parameters, such as kVp, mAs
 - (d) Prescription dose
- 50. A 4D CT has 10 phases, 200 slices in each phase. Each slice has 512x512 pixels, where each pixel uses 2 bytes. How long does it take to transfer this 4D CT over the internet with a transfer speed of 2 GB/second?
 - (a) 0.2 s
 - (b) $0.5 \ s$
 - (c) 1.0 s
 - (d) 2.0 s
- 51. As compared to diagnostic CT, which statement below is not true for CT simulator?
 - (a) CT simulator usually has a larger bore size than diagnostic CT.
 - (b) CT simulator gives better image spatial resolution and contrast than diagnostic CT.
 - (c) CT simulator needs extra laser for localizing the treatment isocenter.
 - (d) CT simulator needs accurate geometry and HU for the whole body.
- 52. Which techniques below do not result in a reduced setup margin for planning target volume (PTV)?
 - (a) Change weekly IGRT to daily IGRT.
 - (b) Change the setup from laser to IGRT.
 - (c) Add fiducial markers to the target.
 - (d) Change 3D CRT plan to IMRT plan.
- 53. To get the best soft tissue contrast for a head and neck cancer treatment, which IGRT method is preferred?
 - (a) MV portal imaging
 - (b) kV orthogonal planar images

- (c) kV cone-beam CT
- (d) Surface imaging
- 54. Which of the following IGRT methods is not used for IMRT treatment?
 - (a) MV portal image.
 - (b) kV orthogonal planar images.
 - (c) kV cone-beam CT.
 - (d) CT on-rail.
- 55. Which IGRT method gives the lowest dose?
 - (a) MV portal image
 - (b) MV cone-beam CT
 - (c) kV orthogonal planar images
 - (d) kV cone-beam CT
- 56. Prostate motion can't be tracked by _____.
 - (a) Infrared surface imaging.
 - (b) Implanted RF beacons.
 - (c) Implanted fiducial markers and fluoroscopy imaging.
 - (d) MR images in MR-LINAC.
- 57. Which of the following is not an advantage of free-breathing gating for treating a lung tumor?
 - (a) Reduced internal target volume.
 - (b) Reduced dose to organ at risk.
 - (c) Reduced treatment time.
 - (d) Patient is comfortable in free breathing.
- 58. 4D CT is not needed for a _____.
 - (a) tumor near the diaphragm
 - (b) tumor in the brain
 - (c) tumor in the lung
 - (d) tumor in the liver
- 59. _____ is not a method for management of respiratory motion in radiation therapy.
 - (a) Deep-inspiration breath hold (DIBH).
 - (b) Real-time tumor tracking.
 - (c) IGRT using cone-beam CT.
 - (d) Free-breathing respiratory gating.

- 60. The half-life for a radioactive nuclide is 69 days. How much does it decay in one day?
 - (a) 0.5%
 - (b) 0.7%
 - (c) 1.0%
 - (d) 1.5%
- 61. Which statement is correct for an HDR source, 192Ir, with activity 10 Ci?
 - (a) Its decay rate is equivalent to about 10 grams of 226Ra.
 - (b) Its decay rate is equivalent to about 1 gram of 226Ra.
 - (c) Its decay rate is 37 GBq.
 - (d) Its decay rate is 3.7 GBq.
- 62. The physical and effective half-lives for an unsealed isotope are 6 hours and 2 hours, respectively. What is the biological half-life?
 - (a) 12 hours
 - (b) 8 hours
 - (c) 4 hours
 - (d) 3 hours

63. What is the initial dose rate for a prostate 125I seed implant to deliver a total dose of 120 Gy?

- (a) 4.9 cGy/h
- (b) 5.9 cGy/h
- (c) 7.0 cGy/h
- (d) 7.9 cGy/h
- 64. According to AAPM TG-43, _____ has the greatest anisotropy correction.
 - (a) 192Ir
 - (b) 137Cs
 - (c) 226Ra
 - (d) 125I
- 65. Which of the following is not a limitation of AAPM TG-43?
 - (a) The absorption and scattering in the source is not considered.
 - (b) The applicator is treated as water.
 - (c) The dose delivered while the source is in transit is usually ignored.
 - (d) The patient is treated as water.
- 66. Why is the radial dose function, g(r), approximately constant for an 192Ir source for values of r less than 5 cm?

- (a) There is no attenuation for the first 5 cm.
- (b) Attenuation is included in the geometry factor.
- (c) Attenuation is compensated by the increased scatter.
- (d) Attenuation is included in the anisotropy factor.
- 67. An HDR vaginal cylinder case with a 3 cm diameter is planned to deliver 700 cGy to vaginal tissue at 5 mm from the cylinder surface. What is the approximate dose to the surface of the cylinder?
 - (a) 1244 cGy
 - (b) 933 cGy
 - (c) 700 cGy
 - (d) 500 cGy
- 68. To get a uniform dose at 5 mm from the cylinder surface in HDR vaginal treatment, the source dwell times _____.
 - (a) are the same at all dwell points.
 - (b) are longer at the ends.
 - (c) are longer in the middle.
 - (d) are longer at the superior end than the inferior end.
- 69. Why is the prescription dose for permanent prostate implant seeds lower when using 103Pd as opposed to 125I?
 - (a) The half-life for 103Pd is shorter.
 - (b) The energy of emitted photon for 103Pd is larger.
 - (c) The radial dose function g(r) for 103Pd is larger.
 - (d) The anisotropy function for 103Pd is larger.
- 70. _____ is not performed for HDR daily QA.
 - (a) Source position accuracy check
 - (b) Survey meter function check
 - (c) Radiation monitor function check
 - (d) Source calibration
- 71. _____ is the most appropriate device to find a lost radionuclide seed in the operation room.
 - (a) A well ionization chamber
 - (b) A Farmer chamber
 - (c) A Geiger-Muller counter
 - (d) A diode

- 72. Which of the following tests is not a typical procedure for HDR brachytherapy?
 - (a) Calibrating the source when a new source is used.
 - (b) Changing the source at a frequency of 3-4 months.
 - (c) Performing daily QA in the days only when patient treatment is scheduled.
 - (d) Performing patient surveys only before the treatment.
- 73. Which statement below is true for TBI treatment?
 - (a) Lung block is always needed when lateral opposed beams are used.
 - (b) FFF mode is used to increase the dose rate.
 - (c) The extended SSD increases the dose uniformity.
 - (d) The treatment is faster than it is for regular patients.
- 74. The maximum field size for a LINAC is 40 cm x 40 cm, and the height of a TBI patient is 180 cm. What is the minimum SSD required for the TBI treatment with a collimator angle of 00?
 - (a) 250 cm
 - (b) 350 cm
 - (c) 450 cm
 - (d) 550 cm
- 75. In total skin electron therapy (TSET), why is the gantry angle about 200 such that the central axis is above patient's head and below patient's feet?
 - (a) To minimize the dose from x-ray contaminations.
 - (b) To maximize the dose from x-ray contaminations.
 - (c) To increase the SSD.
 - (d) To reduce treatment time.
- 76. _____ is not an appropriate delivery method for intraoperative radiotherapy (IORT).
 - (a) MeV Electrons
 - (b) MV photons
 - (c) HDR Brachytherapy
 - (d) kV x-rays
- 77. Which of the following statements correctly describe the lateral penumbras of therapeutic proton beams?
 - (a) They are always larger than penumbras of MV x-rays in LINAC.
 - (b) They are always smaller than penumbras of MV x-rays in LINAC.
 - (c) They do not change with depth.
 - (d) They increase with depth.

- 78. ______ is not needed for a dedicated nozzle for proton pencil beam scanning.
 - (a) A dose monitor chamber
 - (b) Scanning magnets
 - (c) A range modulation wheel
 - (d) A spot position monitor
- 79. Which of the following statements is correct regarding range straggling in proton therapy?
 - (a) It is due to the statistical uncertainty in energy loss.
 - (b) It results in about 3.5
 - (c) It can be minimized by robust optimization.
 - (d) It is the same as range uncertainty.
- 80. Why do proton machines require a large gantry to bend protons, but LINACs don't?
 - (a) Protons at 250 MeV have a higher speed than electrons at 6-20 MeV.
 - (b) The mass of protons is about 1800 times more than the mass of electrons.
 - (c) Protons have positive charge while electrons have negative charge.
 - (d) Protons do not generate x-rays by Bremsstrahlung radiation.
- 81. Which of the following statements is incorrect regarding intensity-modulated proton therapy (IMPT)?
 - (a) An IMPT plan can be robust with robustness optimization.
 - (b) IMPT is more conformal than double scattering.
 - (c) IMPT is less sensitive to motion than double scattering.
 - (d) IMPT by pencil beam scanning needs less hardware than double scattering.
- 82. Which of the following statements about RBE for protons is correct?
 - (a) It is always a constant 1.1 for all depths.
 - (b) It is the highest at the shallow depth.
 - (c) It is the highest at the center of spread-out Bragg peak.
 - (d) It is the highest at the distal fall off depth.
- 83. Which device is not appropriate to measure the lateral profile of small fields in SRS?
 - (a) Diode
 - (b) Pin-point ionization chamber
 - (c) Farmer chamber
 - (d) Diamond detector
- 84. What is the purpose of using tertiary collimators in SRS technique?

- (a) To reduce the penumbra.
- (b) To reduce treatment time.
- (c) To reduce collisions.
- (d) To merge multiple isocenters to a single isocenter.
- 85. Which of the following statements is not true about SRS?
 - (a) A flattening filter free (FFF) can't be used in SRS technique.
 - (b) A Winston-Lutz test is required to verify the coincidence between radiation and mechanical isocenters.
 - (c) The SRS field may not have lateral charge particle equilibrium (CPE).
 - (d) Both frame-based and frame-less systems are feasible for SRS.
- 86. When planning for SRS/SBRT, which of the following statements is not typically a priority?
 - (a) Rapid dose fall off outside of target.
 - (b) Homogenous dose inside the target.
 - (c) Conformality index to be close to 1.
 - (d) Gradient index to be as small as possible.
- 87. Compared to regular fractionated treatment, _____ is not required for SRS technique.
 - (a) a smaller CT slice thickness
 - (b) a smaller dose calculation grid
 - (c) a higher output accuracy
 - (d) a higher precision in the coincidence of beam and gantry/couch isocenters.
- 88. Which SRS delivery technique can treat two brain metastases simultaneously using a single isocenter treatment plan.
 - (a) Arc plan with dynamic MLC.
 - (b) Arc plan with cones.
 - (c) Dynamic conformal Arc.
 - (d) Arc plan with static MLC.
- 89. _____ is a test for MLC leaf positions.
 - (a) Start shot for gantry isocentricity.
 - (b) Winston-Lutz test.
 - (c) Start shot for MLC isocentricity.
 - (d) Picket fence test.
- 90. According to TG-142, which test does not need to be performed daily?
 - (a) Door interlock

- (b) Output
- (c) Light field and radiation field coincidence
- (d) Laser accuracy
- 91. Which of the following parameters is the most important for cone beam CT (CBCT) used in IGRT?
 - (a) HU accuracy
 - (b) Coincidence between the CBCT isocenter and the radiation beam isocenter
 - (c) Spatial resolution
 - (d) Field of view
- 92. According to TG-142, which is the tolerance for monthly output constancy?
 - (a) 0.5%
 - (b) 1%
 - (c) 2%
 - (d) 3%
- 93. The quality assurance test for _____ is not addressed in TG-142.
 - (a) CT simulator
 - (b) MLC
 - (c) CBCT
 - (d) Planar MV imager
- 94. Which of the following parameters is not needed in shielding calculations for the 2nd barriers?
 - (a) Distance.
 - (b) Occupancy factor.
 - (c) Use factor.
 - (d) Workload.
- 95. What is the occupancy factor used in shielding design for the nurse station next to a LINAC room?
 - (a) 1
 - (b) 1/5
 - (c) 1/20
 - (d) 1/40
- 96. The proper order of materials for LINAC treatment room doors (from inside to outside) is
 - (a) Steel, Borated polyethylene, Lead

- (b) Lead, Borated polyethylene, Steel
- (c) Borated polyethylene, Lead, Steel
- (d) Borated polyethylene, Steel, Lead

97. How many TVLs are needed to reduce the exposure rate to 1/5 of the original value?

- (a) 0.3
- (b) 0.5
- (c) 0.7
- (d) 1.0

98. _____ has the highest radiation weighting factor.

- (a) 6 MV x-rays
- (b) 250 MeV protons
- (c) 6 MeV electrons
- (d) 100 keV neutrons
- 99. Which of the following errors is not considered a Radiation Medical Event for a 5-fraction SBRT prostate treatment?
 - (a) A total dose deviation of 25%.
 - (b) The wrong patient was treated.
 - (c) A single fraction dose deviation of 45%.
 - (d) Dose was delivered to the liver.
- 100. Which of the following factors is not needed for a FMEA process map in CT simulation of lung cancer?
 - (a) Documenting immobilization devices used in CT sim.
 - (b) Verifying bore size of CT sim.
 - (c) Verifying HU accuracy of CT Sim in daily QA.
 - (d) Verifying correct patient before CT Sim.