Nonlinear Independent Component Analysis for Principled Disentanglement in Unsupervised Deep Learning

Aapo Hyvärinen^{1*}, Ilyes Khemakhem², and Hiroshi Morioka³

Summary

A central problem in unsupervised deep learning is how to find useful representations of high-dimensional data, sometimes called "disentanglement". Most approaches are heuristic and lack a proper theoretical foundation. In linear representation learning, independent component analysis (ICA) has been successful in many applications areas, and it is principled, i.e., based on a well-defined probabilistic model. However, extension of ICA to the nonlinear case has been problematic due to the lack of identifiability, i.e., uniqueness of the representation. Recently, nonlinear extensions that utilize temporal structure or some auxiliary information have been proposed. Such models are in fact identifiable, and consequently, an increasing number of algorithms have been developed. In particular, some self-supervised algorithms can be shown to estimate nonlinear ICA, even though they have initially been proposed from heuristic perspectives. This paper reviews the state-of-the-art of nonlinear ICA theory and algorithms.

Keywords

Unsupervised learning; representation learning; disentanglement; independent component analysis; nonlinear ICA

Introduction

Recent advances in data collection have resulted in very large data sets, including images ^{1–3}, 3D shapes ⁴, text ^{5,6}, music ⁷, and graphs and networks ^{8,9}. As the amount and complexity of the data started growing, most of the work in machine learning research went towards developing preprocessing pipelines to assist the extraction of meaningful information from large data sets, allowing for efficient learning. With the rise of deep learning, preprocessing shifted from hand-crafted, expertise-based feature engineering to utilizing neural networks to implicitly learn useful representations. This is known as *representation learning*, and it has grown to be one of the pillars of modern machine learning. Representations learned by deep neural networks are now widely used in many machine learning applications, including speech recognition and processing ^{10,11}, natural language processing ^{12,13}, action recognition ¹⁴, domain adaptation ¹⁵, and many more.

Learning good representations can have a significant impact on the performance of subsequent machine learning ¹⁶. Representation learning can sometimes be based on supervised learning with labelled data, in which case the representation is transferred to a new data set. But since labelling is a costly and time-consuming endeavor and only a small percentage of today's

¹Department of Computer Science, University of Helsinki

²Gatsby Computational Neuroscience Unit, University College London

³RIKEN AIP

^{*}Correspondence: aapo.hyvarinen@helsinki.fi

data sets are labelled, it would be better to learn the representation without any labels or targets, that is, in an unsupervised way.

The quality of a learned representation is frequently characterized by its capacity to improve the performance of a "downstream" task in which the user is currently engaged. This criterion, however, is only meaningful when such a task exists and is clearly defined; typically, it consists of classification or regression on a labelled data set. However, different representations may be optimal for different classification tasks. It would be better to be able to assess the quality of a representation by a criterion that is inherent to the representation itself, rather than reliant on the context or task in which it may be employed. Here, we consider the problem of finding a generally useful representation based on unsupervised learning.

Well-known unsupervised methods, including variational autoencoders (VAE)^{17,18} and normalizing flows¹⁹, learn a posterior distribution over a possibly lower-dimensional latent variable. It is hoped that such a posterior will correspond to the underlying distribution of statistically independent sources of variation. A related line of research is being developed for the related goal of learning *disentangled representations*^{20–26}. The objective is to isolate the influence of all factors of variation, which again translates to learning a representation with independent components ^{16,22}. Many methods thus learn disentangled representations by imposing independence on the latent variables and adding regularization terms to the VAE objective in an ad-hoc manner ^{24,27–30}.

A recent line of research aims to go further than mere independence by learning representations that are true to the explanatory factors of variation behind the data. This desideratum is formalized by the notion of *identifiability*. Fundamentally, an identifiable probabilistic model can only learn one representation in the limit of infinite data: the ground truth generative factors. Identifiability is thus necessary for learning representations that are semantically meaningful, reproducible, interpretable and better suited for downstream tasks 16,31,32.

Unfortunately, the above-mentioned techniques do not allow for any theoretical identifiability guarantees. In fact, disentangled representations are not identifiable in general. In other words, learning nonlinear models that seek independence results in arbitrary representations that are not always related to the ground truth factors of variation. A large scale empirical study ³³ showed that the proposed models for disentanglement exhibit substantial variance depending on hyperparameters and random seeds. Unsupervised learning of identifiable nonlinear representations has long been known to be theoretically impossible ^{33,34} without any "inductive biases", i.e., suitable constraints on the model.

Within representation learning, identifiability has mostly been studied in the context of *independent component analysis* (ICA). In ICA, the observations are considered to be a mixture of independent latent components. The goal is to learn an "demixing" transformation capable of recovering the original components based on their independence and the observed mixed data. In the linear case, the theory and algorithms are already quite developed ^{35,36}, while nonlinear versions of ICA are quite recent. The promise is that being probabilistic and identifiable, nonlinear ICA is a general, principled solution for the problem of disentanglement.

Meanwhile, recent work in computer vision has successfully proposed "self-supervised" feature extraction methods from a purely heuristic perspective. The idea is to reformulate the unsupervised learning problem as a supervised learning problem using a judiciously defined "pretext" task. One fundamental example is to train a neural network to discriminate the observed, unlabelled data from some artificially generated noise³⁷. A large number of heuristic methods have further been proposed based on the intuitively comprehensible structure of images ^{38–40}. As such, self-supervised learning (SSL) has the potential of providing computationally efficient algorithms for disentanglement. Empirically, such approaches have allowed unsupervised learning to be leveraged for supervised tasks resulting in dramatic performance improvements. However, it is widely acknowledged that most such methods lack theoretical grounding. Since such meth-

ods are not necessarily based on probabilistic modelling, the question of identifiability cannot always be meaningfully approached, although uniqueness can be considered from a more general perspective⁴¹. Ideally, we would like to combine SSL with probabilistic modelling and achieve identifiability.

In this paper, we review recent methods for unsupervised representation learning that aim to learn the ground truth generative factors. Thus, we focus on probabilistic models which are identifiable, the main framework being nonlinear ICA. Particular emphasis will here be put on algorithms, especially of the self-supervised kind. (See our companion paper⁴² for a more theoretical treatment of identifiability.)

Background: Linear ICA

Over the decades, ICA has been extensively studied in the linear setting, where the mixing is considered to be a performed by a matrix \$^{35,36,43,44}\$. Linear ICA has applications in neuroscience, including functional magnetic resonance imaging (fMRI) \$^{45-47}\$ and EEG/MEG \$^{48-51}\$, document analysis \$^{52,53}\$, finance \$^{54,55}\$, astronomy \$^{56}\$, image processing \$^{57}\$ and many more fields. The central theoretical result is that if all the latent components ("sources") are *non-Gaussian*, linear ICA is identifiable.

Consider a vector of latent variables $\mathbf{s} = (s_1, \dots, s_d)$ which is transformed through an unknown linear mixing into observations \mathbf{x} :

$$x = As, (1)$$

where $\mathbf{A} \in \mathbb{R}^{d \times d}$ is an invertible "mixing" matrix. We want to know if we can recover the original but unknown signals s_i while making no or only very weak assumptions on its distribution. Both the distribution of \mathbf{s} and the mixing matrix \mathbf{A} are unknown, making it difficult to determine whether a good fit to the data is related to the true generative process. This problem is also known as blind source separation (BSS).

A well-known result is that if ${\bf s}$ is Gaussian, we cannot recover it from the mixtures. This is easy to prove. It is enough to consider the special case where ${\bf s}$ is constrained to be white in the sense that the s_i are uncorrelated variables with unit variance. Then, any orthogonal transformation of the components has exactly the same distribution, which is due to the rotational symmetry of the white Gaussian distribution. Its probability density function (pdf) is $p({\bf s}) \propto \exp(\|{\bf s}\|^2/2)$ which only depends on the norm; it will not change if ${\bf s}$ is transformed by an orthogonal transformation. Thus, an arbitrary orthogonal transformation could always be made on ${\bf s}$, resulting in exactly the same observed distribution, so that orthogonal transformation cannot be determined from the data.

The framework of Independent Component Analysis (ICA) 36,43,58 provides a solution to this problem by making two assumptions. First, the components $s_1, \ldots s_d$ of the latent vector \mathbf{s} are statistically *independent*. This means the pdf's factorize as

$$p(\mathbf{s}) = \prod_{i} p_i(s_i). \tag{2}$$

Second, and most importantly, we make the assumption that all the components have *non-Gaussian* distributions (except perhaps one). Under these assumptions, the model (1) is identifiable, meaning that the linear mixing, as well as the true components, can be estimated. Linear ICA achieves this goal by learning an *demixing* matrix \mathbf{B} such that $\mathbf{z} := \mathbf{B}\mathbf{x}$ has statistically independent components: it can be proven that only the true components are independent and no mixtures can be, if the true components are non-Gaussian as well as independent. We note that

still, the linear ICA problem has some minor indeterminacies: The ICA model does not determine the permutation (ordering), the scaling or the signs of the independent components.

The idea of blind source separation is illustrated in Fig. 1. We have four original signals which have visually nice shapes for the purpose of this illustration. They are linearly mixed, and we apply principal component analysis (PCA) and linear ICA on them (middle row of Fig. 1)). PCA does not recover the original signals, while ICA does. Next we consider the case of nonlinear mixtures, i.e., nonlinear ICA, which is already alluded to at the bottom row of that figure.

Nonlinear ICA: Problem of Identifiability

A straightforward generalization of ICA to the nonlinear setting would assume that the independent components are mixed into an observed data vector through an arbitrary but usually smooth transformation. The matrix \mathbf{A} in the linear ICA model in Eq. (1) is replaced by an invertible mixing function $\mathbf{f}: \mathbb{R}^d \to \mathbb{R}^d$:

$$x = f(s). (3)$$

The goal of nonlinear ICA is to learn an demixing function ${\bf g}$ that generalizes the demixing matrix ${\bf B}$ such that

$$\mathbf{z} := \mathbf{g}(\mathbf{x}) \tag{4}$$

gives the original independent components as z = s. Such a nonlinear mixing is illustrated in Fig. 1, bottom row.

In the linear setting, solving the problem of recovering the original signal ${\bf s}$ is equivalent to finding statistically independent components as we saw above. However, a fundamental problem with nonlinear ICA is that solutions to Eq. (4) such that ${\bf z}$ has independent components exist, and they are highly non-unique. In fact, in the nonlinear case, identifiability is a far more difficult aim to achieve. Nonlinear transformations introduce numerous degrees of freedom, rendering the problem ill-defined.

Unlike in the linear case, two non-Gaussian independent components s_i and s_j can be mixed nonlinearly while remaining statistically independent. Equivalently, it is possible to explicitly construct a representation $\mathbf{z} = \mathbf{g}(\mathbf{x})$ with independent components that is nonetheless a nonlinear mixture of the underlying independent generative factors³⁴. This construction can be traced back to Darmois' work in the 1950's⁵⁹, which showed that for any two independent random variables ξ_1, ξ_2 , we can construct infinitely many random variables $y_1 = f_1(\xi_1, \xi_2)$ and $y_2 = f_2(\xi_1, \xi_2)$ that are also independent. This fundamental unidentifiability result is summarized by the following theorem:³⁴

Theorem 1 Let \mathbf{x} be a random vector of any distribution. Then there exists a transformation $\mathbf{g}: \mathbb{R}^d \to [0,1]^d$ such that $\mathbf{z} = \mathbf{g}(\mathbf{x})$ has a uniform distribution. In particular, the components $z_i \in \mathbf{z}$ are independent. Furthermore, the function \mathbf{g} can be chosen so that the first variable is simply transformed by a scalar function: $z_1 = g_1(x_1)$.

The function ${\bf g}$ in Theorem 1 is constructed through an iterative procedure analogous to Gram-Schmidt orthogonalization, by recursively applying the conditional cumulative distribution function (CDF) of ${\bf x}$:

$$z_i = g_i(x_1, \dots, x_i) := \int_{-\infty}^{x_i} p(\tilde{x}_i | x_1, \dots, x_{i-1}) d\tilde{x}_i.$$
 (5)

This theorem indicates that nonlinear ICA is unidentifiable. One way is to notice that the z_i can be easily point-wise transformed into independent Gaussian variables (by putting them through

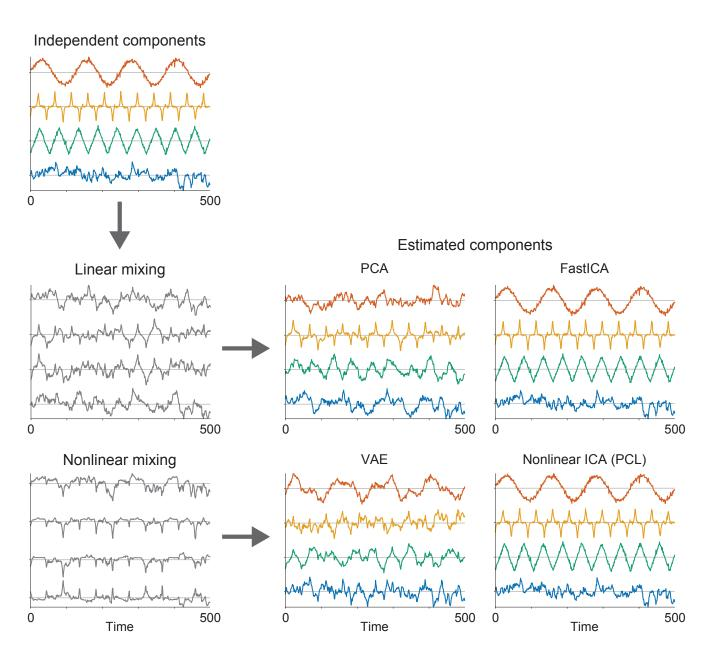


Figure 1: Identifiability of ICA and its application on blind source separation illustrated. The original signals (top row) are mixed either linearly or nonlinearly, in the middle and bottom rows, respectively. Then linear ICA (FastICA) or nonlinear ICA (in this case, PCL) is applied on those two mixtures. Such methods do recover the original signals, as seen in the right-most column. For comparison, PCA and its nonlinear counterpart, VAE, are applied on the same mixtures in the middle column, and we see that separation is not achieved.

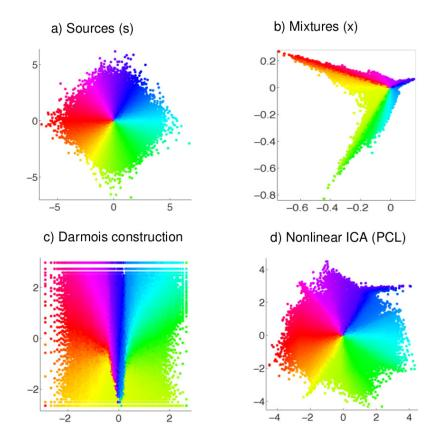


Figure 2: Illustration of the unidentifiability of the basic formulation of nonlinear ICA. a) Scatter-plot of two original independent components. The points are color-coded merely for the purpose of this illustration. b) A nonlinear mixing of those two independent components. c) Two estimated components obtained by the Darmois construction in Theorem 1. The components are independent, but clearly not equal to the original independent components. d) The components estimated by an identifiable version nonlinear ICA (PCL, based on temporal structure, explained later in the text); these components are a good match to the original components.

the inverse Gaussian cdf), and then the rotational indeterminacy holds as in the linear case³⁴. Another is to construct examples where it is clear that z_i obtained by Equation (5) are not equal to the original s_i even up to some nonlinear scaling indeterminacies. In particular, since $z_1 = g_1(x_1)$, as is clear from (5), we would conclude that x_1 is always one of the independent components, which is absurd. The unidentifiability is illustrated in Fig. 2 a)-c).

Thus, as far as disentanglement is considered to mean finding the original components ${\bf s}$ in a nonlinear mixing such as Eq. (3), the very problem seems to be ill-defined. This is a fundamental problem which is receiving increasing attention in the deep learning community, and forms the basic motivation for nonlinear ICA theory.

Variational autoencoders

We next point out how the problem of unidentifiability concerns VAEs^{17,18}, which serve as the foundation for most of the recent disentanglement methods ^{20,22–29}. We suppose that the observation \mathbf{x} is generated by a latent vector, which we denote by \mathbf{z} as usual in that context. This generative process consists of sampling from a prior $p_{\theta}(\mathbf{z})$ and then sampling from the "likelihood" $p_{\theta}(\mathbf{x}|\mathbf{z})$, also known as a *decoder*; both distributions are parameterized by θ . In practice, most work uses a nonlinear mixing model which formally looks very much like nonlinear ICA, but

with Gaussian noise added:

$$\mathbf{x} = \mathbf{f}(\mathbf{z}) + \mathbf{n} \tag{6}$$

where ${\bf n}$ is Gaussian noise of covariance $\sigma^2{\bf I}$. Importantly, even the latent variables ${\bf z}$ are Gaussian and have covariance equal to identity. Therefore, in such a deep latent variable model, the unidentifiability is even more serious and can be more easily demonstrated. Since the latent vector ${\bf z}$ is assumed to be Gaussian and white (uncorrelated variables of unit variance), even the basic unidentifiability theory of linear ICA with Gaussian components shows that the latent variables cannot be recovered. Moreover, the Darmois theory applies as well, so the unidentifiability is even worse. We note that exactly the same could be said about generative adversarial networks (GANs).

Nevertheless, VAE is widely used for disentanglement, i.e., finding interesting features from the data. Some modifications of VAEs have also been proposed with the goal of improving disentanglement ^{20,23,26}, typically by adding some kind of regularization. However, there is little reason to assume that such variants would solve the fundamental problem of identifiability already pointed out by Darmois in the 1950's, and aggravated by using white Gaussian latents. It is thus questionable if VAE, or most of its variants, are well-suited for the purpose of disentanglement. Nevertheless, since the equation in (6) is almost identical to the nonlinear ICA model, it is clear that some variant must be identifiable since it can eventually coincide with nonlinear ICA (which will be made identifiable below).

In fact, it might be more meaningful to see VAE as a nonlinear version of PCA, which is a fundamental method for dimension reduction. Just like linear PCA, VAE can perform dimension reduction quite well, but there is no guarantee that the components obtained would be meaningful individually: only the low-dimensional manifold that they define can be considered meaningful. We note that autoencoders have been used for such dimension reduction for a very long time ⁶⁰. Empirically, Fig. 1 shows in the bottom row that VAE does not find the original components, i.e., it does not separate signals.

On the other hand, VAE is also a general-purpose method for estimating deep latent variable models, and not at all restricted to the model just mentioned. The term "VAE" thus has two different meanings in the literature, which is sometimes confusing. Below, we will actually discuss estimation methods based on VAE which estimate identifiable versions of the nonlinear ICA model. Those models can in their turn be interpreted as identifiable versions of the "VAE model" in (6).

Nonlinear ICA: Identifiable models and algorithms

While the results above are negative, the main point in this review is to discuss how it is in fact possible to make nonlinear ICA models identifiable. The key is to provide some additional information to the model. The Darmois construction assumes that the data points are all obtained independently of each other and have identical distributions (called "i.i.d. sampling"). However, this is often not the case in reality. A fundamental case is time series, where the time points are not independent of each other since there can be, for example, autocorrelations; nor are the time points necessarily identically distributed since the time series can be nonstationary.

In recent years, a number of identifiability results have been based on the temporal structure of the observed data, or, equivalently, the temporal structure of the independent components. Thus, we modify the mixing equation in (3) to explicitly include the time index t:

$$\mathbf{x}(t) = \mathbf{f}(\mathbf{s}(t)) \tag{7}$$

Initial work assumed that the independent components are autocorrelated time series ^{61,62}. Further models were subsequently proposed assuming that the data come from nonstationary time

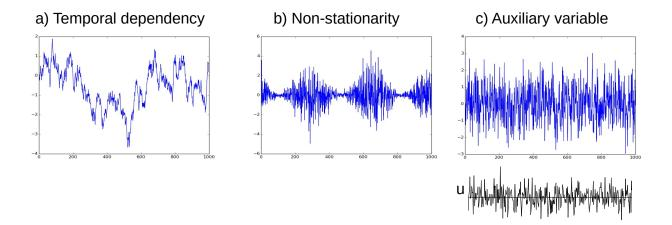


Figure 3: Three properties of independent components that allow identifiability in nonlinear ICA: a) temporal correlations or other dependencies, b) nonstationarity, here depicted as nonstationarity of variance, c) an auxiliary variable u that modulates the distribution of the component, without any temporal structure.

series⁶³ or have general non-Gaussian temporal dependencies⁶⁴. However, temporal structure is not the only approach that leads to identifiability. Alternatively, it can be that we have access to an auxiliary variable that modulates the distributions of the independent components^{65,66} and leads to identifiability. The three properties leading to identifiability are illustrated in Fig. 3. These models achieved significant progress towards providing identifiability guarantees by integrating side information into the generative model. In the following, we go through the main models and learning methods.

Time-Contrastive Learning

Time-Contrastive Learning (TCL)⁶³ is a method for nonlinear ICA based on the assumption that while the sources are independent, they are also *nonstationary* time series. This implies that they can be divided into non-overlapping segments, such that their distributions vary across segments. Such an idea is well-known in the theory of linear blind source separation^{44,67,68}. The nonstationarity is supposed to be slow compared to the sampling rate, allowing us to consider the distributions inside each segment to be constant over time, and resulting in a piece-wise stationary process. We can give an intuitive justification for why such a model is identifiable: We impose the estimated components to be *independent at every segment*, which means we get many more independence constraints in finding the independent components. Thus, it is intuitively plausible that we get a unique solution.

Formally, given a segment index $\tau \in \{1, \dots, T\}$ where T is the number of segments, the distribution of each latent component s_i within that segment is modelled as an exponential family:

$$\log p_{\tau}(s_i) = \log q_{i,0}(s_i) + \sum_{j=1}^k \lambda_{i,j}(\tau) q_{i,j}(s_i) - \log Z_i(\lambda_{i,1}(\tau), \dots, \lambda_{i,k}(\tau)),$$
(8)

where $q_{i,0}$ is a stationary base density and $\mathbf{q}_i := (q_{i,1}, \dots, q_{i,k})$ are the sufficient statistics for the exponential family of the component s_i , and Z_i is the normalization constant. Importantly, the parameters $\lambda_{i,j}(\tau)$ depend on the segment index τ , indicating that the distributions of the components change across segments.

TCL recovers the inverse transformation $\mathbf{g}=\mathbf{f}^{-1}$ by *self-supervised learning*, where the pretext task is to classify original data points with segment indices giving the labels, using multinomial logistic regression. To this end, TCL employs a deep neural network consisting of a feature extractor $\mathbf{h}(\mathbf{x};\boldsymbol{\theta})$, with $\boldsymbol{\theta}$ parametrizing the neural network, followed by a final classifying layer (e.g., softmax). Intuitively, this is premised on the fact that in order to optimally classify observations $\mathbf{x}(t)$ into their corresponding segments τ , the feature extractor $\mathbf{h}(\mathbf{x};\boldsymbol{\theta})$ must learn about the temporal changes in the underlying distribution of latent sources.

The theory of TCL^{63} shows that the method can learn the independent components up to pointwise nonlinear transformations given by the q above, and a linear transformation A. This is rather surprising since this SSL method does not make any reference to independent components. A further linear ICA can recover the linear mixing A if the number of segments grows to infinity and the segment distributions are random in a certain sense. Thus, the theory proves that TCL (when supplemented by linear ICA) is consistent in the sense of estimation theory: when the number of data points grows infinite, the method finds the right components up to the point-wise nonlinearities. Such a consistency proof of the algorithm also implies identifiability of the underlying model, since for an unidentifiable model, a consistent estimating algorithm cannot exist. One caveat is that such statistical theory assumes that the optimization does not fail by getting stuck in a local optimum, which is, however, a typical practical problem in deep learning. This SSL scheme is illustrated in Fig. 4.

Furthermore, with this self-supervised approach it is possible to combine estimation of components with dimension reduction. Heuristically, one can simply have a smaller dimension d' in the feature extractor than the dimension of the data. This can be given a rigorous probabilistic interpretation, if we assume some of the components are actually uninteresting, "noise" components, characterized by being stationary, unlike the actual components 63 . The feature extractor will then simply ignore those dimensions which are not nonstationary.

In the basic model, it is assumed that the segmentation is known, or manually imposed. This may be a restriction in practice, although the method seems to work even if the segmentation is not very well specified. However, it is also possible to model the segmentation by a Hidden Markov Model^{69,70}, and estimate both the segmentation and the demixing by maximum likelihood, which will be considered below.

Permutation-Contrastive Learning

Another approach to nonlinear ICA is to use the temporal dependencies of the independent components. Using the (linear) autocorrelations of stationary sources enables separation of the sources in the linear mixing case, although under some restrictive conditions^{71,72}. A major advance in the field was to show how this framework can be extended to the nonlinear case^{61,62}. Related proposals have also been made under the heading "slow feature analysis"^{73,74}. Recent deep learning research^{75–77} uses similar ideas, often called "temporal coherence", "temporal stability", or "slowness" of the features. Lack of rigorous theory has been a major impediment for development of such methods in the nonlinear case.

The framework of Permutation-Contrastive Learning (PCL)⁶⁴ enables a rigorous treatment of the identifiability of such models in a nonlinear generative model setting. The basic idea is to assume that the independent components are again time series, but this time they are *stationary* and have *temporal dependencies*. As a simple example of great practical utility, each independent component might follow a possibly nonlinear autoregressive process with possibly non-Gaussian innovations, given in the basic case of one time lag by

$$s_i(t) = r_i(s_i(t-1)) + n_i(t)$$
 (9)

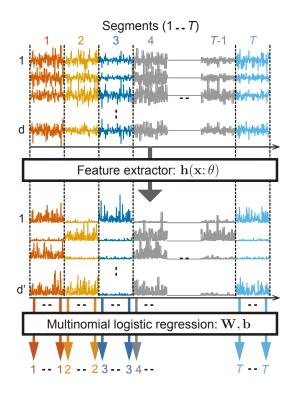


Figure 4: Illustration of time-contrastive learning. The time points are segmented, as shown in different colors here. Each time point goes through a feature extractor h which feeds the features to a multinomial regression layer. Together they learn to tell for each data point which segment it is from. Rather surprisingly, the feature extractor learns the independent components.

for some scalar autoregressive function r_i , and an innovation process $n_i(t)$.

An intuitive justification for why such a model is identifiable is that the model imposes *independence over all time lags*, i.e., between $s_i(t)$ and $s_j(t-\tau)$ for any τ . This is another way of creating more constraints for finding the independent components 78 . Thus, it is intuitively plausible that we get rid of the non-uniqueness of the basic i.i.d. case. The proof assumes certain conditions which essentially mean that the components are sufficiently temporally dependent and non-Gaussian 64,70,78 . For example, in the autoregressive model in Eq. (9), as soon as either r_i is non-Gaussian, the model is identifiable 64 . (If the autoregressive model is linear and Gaussian, separation is possible but only if the autocorrelations are different from one component to another 62,71,72 .)

PCL is also an SSL algorithm, which in the simplest case proceeds as follows. Collect data points in two subsequent time points to construct a sample of a new random vector y:

$$\mathbf{y}(t) = \begin{pmatrix} \mathbf{x}(t) \\ \mathbf{x}(t-1) \end{pmatrix} \tag{10}$$

which gives a "minimal description" of the temporal dependencies in the data. Here, the same t is used as the sample index for $\mathbf{y}(t)$ as for $\mathbf{x}(t)$. As a contrast, create a *permuted* data sample by randomly permuting (shuffling) the time indices:

$$\mathbf{y}^*(t) = \begin{pmatrix} \mathbf{x}(t) \\ \mathbf{x}(t^*) \end{pmatrix} \tag{11}$$

where t^* is a randomly selected time point. In other words, we create data with the same marginal distribution (on the level of the vectors \mathbf{x} instead of single variables), but which does not reflect

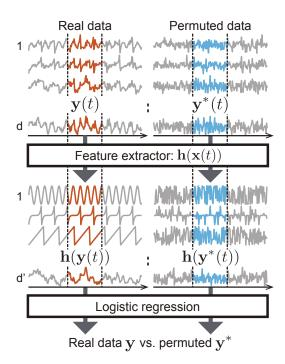


Figure 5: Illustration of permutation-contrastive learning. Short windows \mathbf{y} are sampled from the data (one window is given in red). Likewise, windows are sampled from data where the time dependencies are destroyed by random time-permutation. The feature extractor, together with a binary logistic regression classifier, learn to tell which input \mathbf{y} is real and which is permuted (randomized). In the process, the feature extractor learns the independent components.

the temporal structure of the data at all. Next, learn to discriminate between real data $\mathbf{y}(t)$ and time-permuted data $\mathbf{y}^*(t)$. We use logistic regression with a regression function of a special form, where like in TCL, the neural network can be divided into a feature extractor \mathbf{h} and the final logistic regression layer. The learning system is illustrated in Fig. 5. We note that very similar ideas have been proposed heuristically in more applied contexts 38,79 .

Intuitively speaking, it is plausible that the feature extractor ${\bf h}$ somehow recovers the temporal structure of the data since recovering such structure is necessary to discriminate real data from permuted data. In particular, since the most parsimonious description of the temporal structure can be found by separating the sources and then modelling the temporal structure of each source separately, it is plausible that the discrimination works best when the h_i separate the sources. Like with TCL, the theory of PCL⁶⁴ rigorously proves that the algorithm is actually statistically consistent, and that dimension reduction is possible by just using a smaller number of hidden units.

In Fig. 1, we show that PCL performs nonlinear ICA: The bottom row shows the results of PCL applied on the nonlinear mixtures of the four original signals. Clearly, PCL found very good approximations of the original signals. In fact, these four signals are characterized by temporal dependencies, and they are not Gaussian processes, so the conditions of PCL can be fullfilled. Likewise, Fig. 2 d) shows the results of applying PCL on the data in Fig. 2 a); the data was actually generated with temporally dependent component although that could not be seen in the figure. Again, PCL finds the original components up to small errors.

Combining temporal dependencies and nonstationarity

While TCL and PCL probe two different kinds of temporal structure, nonstationarity and temporal dependencies respectively, it would be of great interest to develop a model and an algorithm that combines the two. It is in fact rather straightforward to combine these two properties in a single statistical model ⁷⁰. In the simplest case, we simply augment the AR model in Eq. (9) so that the variance of the *innovation* is nonstationary:

$$s_i(t) = r(s_i(t-1)) + \sigma_i(t)n_i(t)$$
(12)

for some nonstationary signal $\sigma_i(t)$ which follows another AR (or Markov) model, thus constituting a Hidden Markov Model (HMM)^{69,70}. This basic idea has been generalized to create a very general framework called Structured Nonlinear ICA, or SNICA⁷⁰. Maximum likelihood estimation can be used to learn such a model, as will be explained below.

An SSL framework that incorporates the same idea is Independent Innovation Analysis (IIA)⁸⁰. In fact, it goes a bit further and proposes a model in which it is not the components themselves but the innovations that are independent. The method starts by assuming a completely general autoregressive model as

$$\mathbf{x}(t) = \mathbf{f}(\mathbf{x}(t-1), \mathbf{s}(t)) \tag{13}$$

where the $\mathbf{s}(t)$ now take the role of nonlinear innovations, and \mathbf{f} combines the autoregressive function and the mixing function. Like in basic nonlinear ICA, we aim to estimate \mathbf{f} and \mathbf{s} . The entries of $s_i(t)$ are assumed independent, and typically nonstationary, although different assumptions are possible here. An SSL method can then be develop by considering the augmented data vector $(\mathbf{x}(t), \mathbf{x}(t-1))$ and applying a variant of TCL on it.

Contrastive Predictive Coding (CPC)⁸¹ is a related self-supervised method. The system learns nonlinear features from time windows, and models the distributions of the latent components based on those features as well as a latent "context" variables which summarize the history of the time series. The context model is not unlike the nonstationarity model with a HMM. However, we are not aware of work directly connecting CPC to a identifiable latent-variable model.

Nonlinear ICA using auxiliary variables

Another generalization ⁶⁵ of nonlinear ICA is to assume that each component s_i is dependent on some *observed auxiliary variable* \mathbf{u} , but independent of all the other components, conditionally on \mathbf{u} :

$$p(\mathbf{s}|\mathbf{u}) = \prod_{i} p_i(s_i|\mathbf{u}).$$

which is to be compared with the basic independence in Eq. (2). This formulation is so general that it subsumes TCL as a special case: in the case of nonstationary sources, the auxiliary variable ${\bf u}$ can be the segment label. More generally, the auxiliary variable ${\bf u}$ can be a class label, the index of a pixel in an image, some description of an image, the sound of a video amongst others. Related approaches assume we have multiple views of the same data are the data is multimodal A clear connection to PCL can be made as well, by considering ${\bf u}$ to contain the history of ${\bf x}(t)$, perhaps simply ${\bf x}(t-1)$. Thus, we see that nonlinear ICA is possible without any time structure, at the expense of having some additional observed data in the form of ${\bf u}$.

Various estimation methods have been developed for this model. A method called Generalized Contrastive Learning 65 learns the demixing function using a self-supervised binary discrimination task based on randomization reminiscent of PCL: new data is constructed from the observations \mathbf{x} and \mathbf{u} to obtain two data sets

$$\tilde{\mathbf{x}} = (\mathbf{x}, \mathbf{u}),$$
 $\tilde{\mathbf{x}}^* = (\mathbf{x}, \mathbf{u}^*),$

where \mathbf{u}^* is drawn randomly from the distribution of \mathbf{u} and independent of \mathbf{x} . Then, nonlinear logistic regression is performed using a regression function of a specific form to discriminate between actual samples $\tilde{\mathbf{x}}$ and shuffled samples $\tilde{\mathbf{x}}^*$. The intuitive justification is that according to the generative model, the observed and the auxiliary variables in the non-shuffled data set $\tilde{\mathbf{x}}$ are linked through shared latent variables, whereas this link is broken in the shuffled data set $\tilde{\mathbf{x}}^*$. Thus, the regression function makes use of a feature extractor \mathbf{h} like in TCL and PCL, the purpose of which is to extract the latent features that allow distinguishing between the two data sets. The theory 65,66 shows that the model is identifiable up to component-wise invertible transformations, and that the estimator given by this self-supervised method is consistent, provided that the latent distribution $p_i(s_i|\mathbf{u})$ satisfies some regularity constraints.

Maximum likelihood estimation

Once a probabilistic model for nonlinear ICA has been defined, it should be possible to estimate it by maximization of likelihood. This provides an alternative to SSL for estimation of each of the probabilistic models discussed above. Maximum likelihood estimation is statistically optimal in the sense that it is asymptotically efficient (achieves the smallest statistical error for a finite data set) under mild conditions. Another the benefit of maximum likelihood methods is that they can be seamlessly integrated with further probabilistic inference. For example, the actual values of components can be inferred in case of observational noise⁷⁰, or a segmentation of the time series can be inferred simultaneously with the estimation⁶⁹. (But it is also possible to first estimate the mixing function by SSL, and do probabilistic inference of latent quantities afterwards.)

The problem with maximum likelihood estimation is that it can be computationally very demanding. This is in contrast to the self-supervised methods presented above which tend to be algorithmically simpler while statistically less optimal. It is an empirical question which class of methods is better for nonlinear ICA; a general answer can hardly be given since it depends on the data set being analyzed as well as the computational environment being used.

Maximum likelihood methods have been developed for nonlinear ICA based on two different approaches. The first possibility is to consider the (exact) likelihood of the models considered above. In the case of time-series, the likelihood of such models can be generically expressed in a simple formula:

$$\log p(\mathbf{x}(1), \dots, \mathbf{x}(t_{\mathsf{max}}); \mathbf{g}) = \sum_{i=1}^{d} \log p_i(g_i(\mathbf{x}(1)), \dots, g_i(\mathbf{x}(t_{\mathsf{max}}))) + \sum_{t=1}^{t_{\mathsf{max}}} \log |\det \mathbf{J}\mathbf{g}(\mathbf{x}(t))|$$
 (14)

where the important point is the apparition of the determinant of the Jacobian \mathbf{Jg} of the demixing function. The first term on the right-hand-side presents no particular difficulties regarding its computation and optimization: it is simply the likelihood given by the time series model (e.g., autoregressive) for each estimated component, for the whole time series with time index from 1 to t_{max} . But the apparently simple determinant in the second term is computationally very difficult to optimize when \mathbf{g} is a neural network. This problem has been extensively considered in the

case of normalizing flows 19 , where the typical solution is to strongly constrain the function ${f g}$, for example so that it has a triangular Jacobian. However, in our case we don't want to constrain the function ${f g}$ in any way because we want to be able to estimate general nonlinear mixing functions. Thus, the solutions offered by the literature on normalizing flows is of little use here.

Fortunately, it is possible to use what is called the (Riemannian) relative gradient for computationally efficient optimization ⁸⁵. Thus, maximum likelihood estimation of the noise-free model becomes possible in practice. This would seem to be the statistically ultimate method in the sense of being not only consistent, but even asymptotically efficient. The downside is that this method requires the number of independent components to be equal to the number of observed variables, not allowing for simultaneous dimension reduction, unlike almost all the other methods considered in this paper. In practice, the dimension would need to be first reduced by some other method similar to PCA, as is almost always done with linear ICA.

Another possibility is to use variational approximations of the likelihood. This assumes we add a noise term to the mixing, as typical of VAEs in Eq. (6), since otherwise the posterior distributions are degenerate and variational methods do not work. Such variational methods are basically variants of the well-known VAE framework. Thus, this approach also shows how a VAE can be made identifiable: either by looking at time structure, which results in the SNICA⁷⁰ and SlowVAE⁸⁶ models, or by conditioning by an auxiliary variable, which results in a very general model called iVAE⁶⁶. In both cases, VAE gives a variational method for estimation of the model.

Such variational methods have the advantage that they can reduce the dimension of the data at the same time as estimating components; above we argued that dimension reduction is actually the main utility of the plain VAE. This is an improvement on the noise-free maximum likelihood considered above, but the self-supervised methods are also able to reduce the dimension. On the negative side, variational methods are based on approximations and thus unlikely to be statistically consistent (i.e., to converge to the right solution in the limit of infinite data). Depending on the data, the bias introduced may be negligible with respect to the gain in statistical efficiency compared to self-supervised methods, or it may not be so.

Another related approach is *energy-based* modelling⁸⁷. It can also be used for probabilistically principled estimation of the nonlinear ICA model⁸⁸. Instead of the likelihood, some other objective is maximized (e.g., score matching distance), and the latent variables are not explicitly given by the model. The estimation is thus greatly simplified at the expense of losing some of the benefits of maximum likelihood estimation. This may offer an interesting compromise between statistical efficiency and computational efficiency. Finally, let us mention that the principle of adversarial learning as in GANs can also be used to estimate the nonlinear ICA model⁸⁹: just like VAE, GAN can in fact be seen as a general principle for estimating a latent-variable model.

Discussion

In this paper, we reviewed recent research on nonlinear ICA. It provides identifiable models, i.e., probabilistic models for which a unique solution can be shown to exist (up to trivial indeterminacies), and this solution finds the original components postulated in the model. While in many other fields of machine learning, identifiability is not a problem, it is a fundamental problem in the case of finding hidden factors, or disentanglement, as has been known since the 1950s at least. Identifiability can be attained for nonlinear ICA by postulating time series, or observing an additional auxiliary variable. After defining an identifiable model, different algorithms can be devised; we focused here on self-supervised algorithms and maximum likelihood estimation (including variational methods).

Applications

Since nonlinear ICA is a very recent method, its utility for real data analysis is still largely to be explored. Analysis of EEG and MEG data has already shown that nonlinear ICA ^{80,90} or very closely related self-supervised methods ⁷⁹ provide a representation which is very useful for classification. This work typically considers a *semi-supervised* setting ^{88,90}, which means that a representation is learned from large unlabelled data sets in a unsupervised manner, and the learned neural network is then applied on a new labelled data set to compute features which are useful for classification. The point is that it is often easy to find a big data set which is unlabelled, while the data sets where the classification is of practical significance are often small. Especially when learning a representation with a deep neural network, it is crucial to be able to do it from a big data set. This is closely related to *transfer learning*, where the learned features are used on a *new* data set⁸⁸. In neuroscience, another utility of such features is that they can provide insight into the structure of the data ^{91,92}, with the caveat that interpretation of neural networks is notoriously difficult. An application to brain imaging data is shown in Fig. 6.

Learning image features is an application that holds great promise ⁸⁶. This should be straightforward using video as input data, but requires huge computational resources. In fact, a large number of SSL methods have been proposed in the context of computer vision, and some of them are almost identical to nonlinear ICA ^{38,82}. Thus, the theory of nonlinear ICA could also be seen as a post hoc theoretical justification of some of the existing self-supervised methods in computer vision. Such self-supervised methods are often completely heuristic, and building a proper theory to explain their behavior is most interesting. Audio data has great similarities to image and video data, so nonlinear ICA is likely to work there as well, even if existing methods tend to use audio- or speech-specific methods ⁹⁵.

An interesting question is whether nonlinear ICA could provide a successful method for generating new data points. It should be particularly suitable for conditional generation, since many models assume some kind of conditioner (auxiliary variable). The promise would be that the independent components correspond to some meaningful quantities, so that it would be useful to explicitly manipulate them in some use cases. To our knowledge, this has not been seriously investigated at the moment.

Another extremely interesting application can be found in causal discovery. Nonlinear ICA allows for the determination of the direction of effect, i.e., which variable causes which, even in completely nonlinear regression models⁹⁶. Here, identifiability is absolutely essential since the very point of the analysis is to interpret the parameters estimated, as they express the direction of effect. For details, we refer to our review on identifiability theory⁴².

It should be emphasized, however, that due to the great generality of the nonlinear ICA model, it can be applied in many different domains. The most successful applications may be something quite different from what was just discussed.

Extensions

Here we focused on models that achieve identifiability by statistical assumptions: assuming temporal or other dependencies inside the components. An alternative is to consider restrictions on the nonlinearity ^{97–101}. In earlier research, some very strong restrictions have been proposed, in particular constraining the mixing to be linear followed by point-wise nonlinearities ¹⁰². However, in the case of general, non-parametric nonlinearities, it is not quite clear what kind of conditions would be flexible enough to be useful, while enable identifiability ⁴².

Models for dependencies *between* the components have also been developed⁸⁸. A special case, and a topic of great current interest, is how to combine estimation of components with

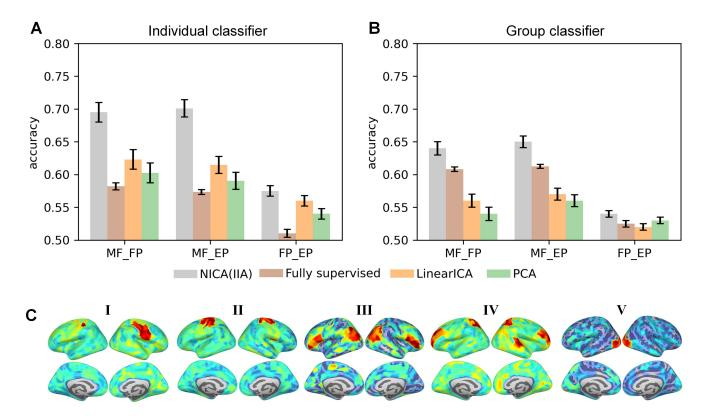


Figure 6: Application of nonlinear ICA to brain imaging data in a semi-supervised setting ⁹⁰. Magnetoencephalographic (MEG) data consisted of 306 measured time signals depicting brain activity. Nonlinear ICA was applied using IIA on a publicly available unlabelled, general-purpose, big data set with measurements from 652 participants. A-B) Given a smaller, specialized data set with 24 participants engaged in a mindfulness meditation task (MF) and two control tasks (FP, EP), a linear classifier was trained to "decode" (classify) the task from the MEG data. Using the features learned by nonlinear ICA (NICA) substantially increased the ability to decode if the participant was engaged in meditation (MF vs. FP and MF vs. EP), compared to both a fully supervised classifier, and linear feature baselines (ICA, PCA). The classifier was trained either for each participant separately (A), which gave much better results, or for all the participants together (B). C) A basic visualization of the spatial patterns of five selected nonlinear independent components; however, it should be noted that the workings of a neural network is notoriously difficult to interpret⁹³. Overall, these results indicate that building a neurofeedback device to help in mindfulness meditation⁹⁴ would benefit from semi-supervised learning, in particular feature extraction by nonlinear ICA.

analysis of their causal relations, leading to causal representation learning^{84,103}. Indeed, finding models which allow for both a general nonlinear (observational) mixing and some kind of (causal) dependencies between the components are of great interest in future research. At first sight, there may seem to be some inherent contradiction between finding components which are dependent, since any such dependencies might be modelled by the mixing. However, a possible resolution to this contradiction might be to use more than one of the statistical principles given above. For example, the components might be identifiable based on their temporal dependencies, while the causal relations might be found, perhaps afterwards, by looking at their nonstationary dependencies^{96,104}, or even instantaneous dependencies⁸⁸; multimodal (three-way) data allows for another approach⁸⁴.

The very definition of identifiability can also be extended. In this paper, we used a definition typical in linear ICA research, where some indeterminacies (order of components, scaling, and signs) are allowed. Identifiability without any such indeterminacies can also be considered ¹⁰⁵. On the other hand, our theory assumed infinite data as well as a universal function approximator, which are both unachievable in a real learning scenario. Estimation errors in such practical scenarios can be analyzed, resulting in an upper bound which is a function of the complexity and the smoothness of the demixing function, in addition to sample size ¹⁰⁶. It is, in fact, intuitive that learning a more complex demixing requires more data, and that lack of smoothness makes the estimation harder as well.

Self-supervised learning vs. nonlinear ICA

In this paper, nonlinear ICA was largely approached from the viewpoint of SSL. However, it is important to note that there is no logically necessary connection between the two. On the one hand, it is not at all necessary to use SSL for nonlinear ICA. In fact we discussed methods using maximum likelihood estimation above, and those methods are not self-supervised. On the other hand, a huge number of SSL methods have recently been proposed and only a tiny proportion is related to estimation of an ICA model, or of any probabilistic model at all. SSL methods can even be used for purposes completely unrelated to feature extraction, such as learning to approximate probability distributions ^{37,107}.

It is in fact important to draw the distinction between the probabilistic model and its estimation method. While nonlinear ICA is fundamentally based on defining a probabilistic model, the model also needs an algorithm for its estimation, and that can be provided by SSL (or maximum likelihood). However, an SSL algorithm never provides, in itself, a probabilistic model. Furthermore, identifiability is always a property of the probabilistic model, not an estimation algorithm. This distinction is slightly confounded in the context of methods such as TCL and PCL where a probabilistic model is introduced in the same paper as an SSL estimation method. The identifiability proofs may even rely on proving the convergence of the algorithm, but this is just one proof technique that can be replaced by proofs making no reference to any estimation method ^{66,70}.

The fact that SSL methods have been important in the field of nonlinear ICA can be understood from the viewpoint that SSL is a very flexible and computationally appealing framework for performing unsupervised learning, and perhaps mainly by chance, most of the initial work on nonlinear ICA used SSL. A more recent thrust has been to use purely probabilistic methods and maximum likelihood as reviewed above. It remains to be seen which approach will be more successful in practical applications.

Goals of nonlinear ICA and unsupervised learning

While we might casually just say that nonlinear ICA is a method for unsupervised learning, we think it is important to note that unsupervised learning can have different goals. While different lists of goals have been given ¹⁰⁸, we propose to consider the following four: (Goal 1) Estimating an accurate model of the data distribution. Energy-based modelling in terms of score matching or noise-contrastive estimation, as well as VAEs and normalizing flows are fundamentally designed for this purpose. (Goal 2) Sampling points from the data distribution. Generative adversarial networks (GANs) were conceived for this very purpose, although more recently, generative diffusion models may have been more successful. (Goal 3) Obtaining useful features or a representation for supervised learning. Here, we come to the question of representation learning which was one of the starting points of this paper. While it is often performed by VAEs and even GANs, the problems of identifiability reviewed here suggest that nonlinear ICA should be better. (Goal 4) Revealing underlying structure in data. In this case, the question of identifiability becomes paramount: The features learned cannot be meaningfully considered to reveal the underlying structure unless the model is identifiable. This is particularly important in scientific data analysis where the features are often assumed to correspond to some scientifically interesting quantities.

Importantly, these four goals are partly orthogonal, even contradictory. In particular, goals 1 and 2 are essentially non-parametric problems which require an arbitrarily good approximation of the probability distribution. Such an approximation can be very well done by a black box whose inner working are neither understood nor computationally accessible. In contrast, for goals 3 and 4, we need a system which is not a black box, and a model parametrized by a judiciously chosen, possibly low-dimensional parameter vector may be best. Therefore, it seems unlikely that any single method could accomplish all of these goals. We propose that in unsupervised learning research, one should specify the more specific goal; unsupervised learning in itself is not a properly defined goal. As for nonlinear ICA, the primary goals are 3 and 4: learning a good representation for supervised learning and revealing the underlying structure of multi-dimensional data.

Resource availability

Software implementations are available for several of the methods described in this paper, see https://www.cs.helsinki.fi/u/ahyvarin/software.shtml.

Acknowledgments

A.H. was supported by a CIFAR Fellowship and the Academy of Finland. H.M. was supported in part by JST PRESTO JPMJPR2028, JSPS KAKENHI 22H05666 and 22K17956.

Declaration of interests

I.K. is currently employed by Marshall Wace LLP, but his contribution to this article is entirely based on his earlier PhD work at UCL prior to joining Marshall Wace. Marshall Wace had no role or influence in writing this article.

Author Contributions

Conceptualization, A.H.; Writing – Original Draft, A.H., I.K.; Writing – Review & Editing, A.H., H.M.; Visualization, A.H., H.M.; Supervision, A.H.

References

- 1. LeCun, Y., Bottou, L., Bengio, Y., and Haffner, P. (1998). Gradient-based learning applied to document recognition. Proceedings of the IEEE *86*, 2278–2324.
- 2. Krizhevsky, A., Sutskever, I., and Hinton, G. E. (2012). ImageNet classification with deep convolutional neural networks. Communications of the ACM *60*, 84–90. doi:10.1145/3065386.
- 3. Deng, J., Dong, W., Socher, R., Li, L.-J., Li, K., and Fei-Fei, L. Imagenet: A large-scale hierarchical image database. In: *IEEE Conference on Computer Vision and Pattern Recognition*. IEEE (2009):(248–255).
- 4. Chang, A. X., Funkhouser, T., Guibas, L., Hanrahan, P., Huang, Q., Li, Z., Savarese, S., Savva, M., Song, S., and Su, H. (2015). Shapenet: An information-rich 3d model repository. Arxiv preprint. arXiv:1512.03012.
- 5. Marcus, M., Santorini, B., and Marcinkiewicz, M. A. (1993). Building a large annotated corpus of English: The Penn Treebank. Computational Linguistics *19*, 313–330.
- 6. Maas, A., Daly, R. E., Pham, P. T., Huang, D., Ng, A. Y., and Potts, C. Learning word vectors for sentiment analysis. In: *Proceedings of the 49th Annual Meeting of the Association for Computational Linguistics: Human Language Technologies* (2011):(142–150).
- 7. Bertin-Mahieux, T., Ellis, D. P., Whitman, B., and Lamere, P. The million song dataset. In: *Proceedings of the 12th International Society for Music Information Retrieval Conference* (2011):doi:10.7916/D8NZ8J07.
- 8. Hu, W., Fey, M., Zitnik, M., Dong, Y., Ren, H., Liu, B., Catasta, M., and Leskovec, J. (2020). Open graph benchmark: Datasets for machine learning on graphs. Arxiv preprint. arXiv:2005.00687.
- 9. Yanardag, P., and Vishwanathan, S. V. N. Deep graph kernels. In: *Proceedings of the 21th ACM SIGKDD International Conference on Knowledge Discovery and Data Mining* (2015):(1365–1374).
- 10. Dahl, G. E., Yu, D., Deng, L., and Acero, A. (2011). Context-dependent pre-trained deep neural networks for large-vocabulary speech recognition. IEEE Transactions on Audio, Speech, and Language Processing *20*, 30–42.
- 11. Seide, F., Li, G., and Yu, D. Conversational speech transcription using context-dependent deep neural networks. In: *Twelfth Annual Conference of the International Speech Communication Association* (2011):.
- 12. Bengio, Y., Ducharme, R., Vincent, P., and Janvin, C. (2003). A neural probabilistic language model. The Journal of Machine Learning Research *3*, 1137–1155.

- 13. Devlin, J., Chang, M.-W., Lee, K., and Toutanova, K. BERT: Pre-training of Deep Bidirectional Transformers for Language Understanding. In: *Proceedings of the 2019 Conference of the North American Chapter of the Association for Computational Linguistics: Human Language Technologies, Volume 1 (Long and Short Papers)*. Association for Computational Linguistics (2019-06):(4171–4186). doi:10.18653/v1/N19-1423. arXiv:1810.04805.
- 14. Korbar, B., Tran, D., and Torresani, L. (2018). Cooperative Learning of Audio and Video Models from Self-Supervised Synchronization. Arxiv preprint. arXiv:1807.00230.
- 15. Wang, M., and Deng, W. (2018). Deep visual domain adaptation: A survey. Neurocomputing *312*, 135–153.
- 16. Bengio, Y., Courville, A., and Vincent, P. (2013). Representation learning: A review and new perspectives. IEEE Transactions on Pattern Analysis and Machine Intelligence *35*, 1798–1828. arXiv:1206.5538.
- 17. Kingma, D. P., and Welling, M. Auto-Encoding Variational Bayes. In: *Proceedings of the 2nd International Conference on Learning Representations (ICLR)* (2014):arXiv:1312.6114.
- 18. Rezende, D. J., Mohamed, S., and Wierstra, D. (2014). Stochastic Backpropagation and Approximate Inference in Deep Generative Models. Arxiv preprint. arXiv:1401.4082.
- 19. Kobyzev, I., Prince, S. J. D., and Brubaker, M. A. (2020). Normalizing Flows: An Introduction and Review of Current Methods. IEEE Transactions on Pattern Analysis and Machine Intelligence (1–1). doi:10.1109/TPAMI.2020.2992934. arXiv:1908.09257.
- 20. Higgins, I., Matthey, L., Pal, A., Burgess, C., Glorot, X., Botvinick, M., Mohamed, S., and Lerchner, A. Beta-VAE: Learning Basic Visual Concepts with a Constrained Variational Framework. In: *Proc. Int. Conf. on Learning Representations (ICLR)* (2017):.
- 21. Alemi, A. A., Poole, B., Fischer, I., Dillon, J. V., Saurous, R. A., and Murphy, K. (2017). Fixing a Broken ELBO. Arxiv preprint. arXiv:1711.00464.
- 22. Burgess, C. P., Higgins, I., Pal, A., Matthey, L., Watters, N., Desjardins, G., and Lerchner, A. (2018). Understanding disentangling in β-VAE. Arxiv preprint. arXiv:1804.03599.
- 23. Chen, R. T. Q., Li, X., Grosse, R. B., and Duvenaud, D. K. Isolating Sources of Disentanglement in Variational Autoencoders. In: *Advances in Neural Information Processing Systems* vol. 31. Curran Associates, Inc. (2018):arXiv:1802.04942.
- 24. Esmaeili, B., Wu, H., Jain, S., Bozkurt, A., Siddharth, N., Paige, B., Brooks, D. H., Dy, J., and Meent, J.-W. Structured Disentangled Representations. In: *The 22nd International Conference on Artificial Intelligence and Statistics*. PMLR (2019):(2525–2534). arXiv:1804.02086.
- 25. Mathieu, E., Rainforth, T., Siddharth, N., and Teh, Y. W. (2018-12-06). Disentangling Disentanglement in Variational Autoencoders. Arxiv preprint. arXiv:1812.02833.
- 26. Kim, H., and Mnih, A. Disentangling by factorising. In: *International Conference on Machine Learning*. PMLR (2018):(2649–2658). arXiv:1802.05983.
- 27. Zhao, S., Song, J., and Ermon, S. (2017). InfoVAE: Information maximizing variational autoencoders. Arxiv preprint. arXiv:1706.02262.

- 28. Gao, S., Brekelmans, R., Ver Steeg, G., and Galstyan, A. Auto-encoding total correlation explanation. In: *The 22nd International Conference on Artificial Intelligence and Statistics*. PMLR (2019):(1157–1166).
- 29. Achille, A., and Soatto, S. (2018). Information dropout: Learning optimal representations through noisy computation. IEEE transactions on pattern analysis and machine intelligence 40, 2897–2905.
- 30. Kumar, A., Sattigeri, P., and Balakrishnan, A. (2017). Variational inference of disentangled latent concepts from unlabeled observations. Arxiv preprint. arXiv:1711.00848.
- 31. Peters, J., Janzing, D., and Schölkopf, B. Elements of causal inference: foundations and learning algorithms. MIT press (2017).
- 32. Schmidhuber, J., Eldracher, M., and Foltin, B. (1996). Semilinear Predictability Minimization Produces Well-Known Feature Detectors. Neural Computation 8, 773–786. doi:10.1162/neco.1996.8.4.773.
- 33. Locatello, F., Bauer, S., Lucic, M., Raetsch, G., Gelly, S., Schölkopf, B., and Bachem, O. Challenging common assumptions in the unsupervised learning of disentangled representations. In: *International Conference on Machine Learning*. PMLR (2019):(4114–4124). arXiv:1811.12359.
- 34. Hyvärinen, A., and Pajunen, P. (1999). Nonlinear independent component analysis: Existence and uniqueness results. Neural Networks *12*, 429–439.
- 35. Hyvärinen, A., and Oja, E. (2000). Independent component analysis: Algorithms and applications. Neural Networks *13*, 411–430.
- 36. Hyvärinen, A., Karhunen, J., and Oja, E. Independent Component Analysis. Wiley Interscience (2001).
- 37. Gutmann, M. U., and Hyvärinen, A. (2012). Noise-contrastive estimation of unnormalized statistical models, with applications to natural image statistics. J. of Machine Learning Research *13*, 307–361.
- 38. Misra, I., Zitnick, C. L., and Hebert, M. Shuffle and learn: unsupervised learning using temporal order verification. In: *European Conference on Computer Vision*. Springer (2016):(527–544).
- 39. Noroozi, M., and Favaro, P. Unsupervised learning of visual representations by solving jigsaw puzzles. In: *Proc. European Conference on Computer Vision* (2016):(69–84).
- 40. Larsson, G., Maire, M., and Shakhnarovich, G. Colorization as a proxy task for visual understanding. In: *CVPR* (2017):(6874–6883).
- 41. D'Amour, A., Heller, K., Moldovan, D., Adlam, B., Alipanahi, B., Beutel, A., Chen, C., Deaton, J., Eisenstein, J., Hoffman, M. D. et al. (2022). Underspecification presents challenges for credibility in modern machine learning. Journal of Machine Learning Research 23, 1–61.
- 42. Hyvärinen, A., Khemakhem, I., and Monti, R. P. (2023). Identifiability of latent-variable and structural-equation models: from linear to nonlinear. arXiv preprint arXiv:2302.02672.

- 43. Comon, P. (1994). Independent component analysis, a new concept? Signal processing *36*, 287–314.
- 44. Cardoso, J.-F. The three easy routes to independent component analysis: contrasts and geometry. In: *Proc. Int. Workshop on Independent Component Analysis and Blind Signal Separation (ICA2001)*. San Diego, California (2001):.
- 45. McKeown, M. J., Makeig, S., Brown, G. G., Jung, T.-P., Kindermann, S. S., Bell, A. J., and Sejnowski, T. J. (1998). Analysis of fMRI data by blind separation into independent spatial components. Human brain mapping *6*, 160–188.
- 46. Calhoun, V. D., Adali, T., Hansen, L. K., Larsen, J., and Pekar, J. J. ICA of functional MRI data: An overview. In: *In Proc. Int. Workshop on Independent Component Analysis and Blind Signal Separation*. San Diego, California (2003):.
- 47. Beckmann, C. F., DeLuca, M., Devlin, J. T., and Smith, S. M. (2005). Investigations into resting-state connectivity using independent component analysis. Philos. Trans. R. Soc. Lond. B. Biol. Sci. *360*, 1001–13.
- 48. Delorme, A., Sejnowski, T., and Makeig, S. (2007). Enhanced detection of artifacts in EEG data using higher-order statistics and independent component analysis. Neuroimage *34*, 1443–1449.
- 49. Milne, E., Scope, A., Pascalis, O., Buckley, D., and Makeig, S. (2009). Independent component analysis reveals atypical electroencephalographic activity during visual perception in individuals with autism. Biological psychiatry *65*, 22–30.
- 50. Brookes, M., Woolrich, M., Luckhoo, H., Price, D., Hale, J., Stephenson, M., Barnes, G., Smith, S., and Morris, P. (2011). Investigating the electrophysiological basis of resting state networks using magnetoencephalography. Proc. National Academy of Sciences (USA) 108, 16783–16788.
- 51. Hyvärinen, A., Ramkumar, P., Parkkonen, L., and Hari, R. (2010). Independent component analysis of short-time Fourier transforms for spontaneous EEG/MEG analysis. NeuroImage 49, 257–271.
- 52. Bingham, E., Kuusisto, J., and Lagus, K. ICA and SOM in text document analysis. In: *Proceedings of the 25th Annual International ACM SIGIR Conference on Research and Development in Information Retrieval* (2002):(361–362).
- 53. Podosinnikova, A., Bach, F., and Lacoste-Julien, S. Rethinking LDA: Moment Matching for Discrete ICA. In: Cortes, C., Lawrence, N. D., Lee, D. D., Sugiyama, M., and Garnett, R., eds. *Advances in Neural Information Processing Systems 28* (2015):(514–522).
- 54. Back, A. D., and Weigend, A. S. (1997). A first application of independent component analysis to extracting structure from stock returns. Int. J. on Neural Systems *8*, 473–484.
- 55. Oja, E., Kiviluoto, K., and Malaroiu, S. Independent component analysis for financial time series. In: *Proceedings of the IEEE 2000 Adaptive Systems for Signal Processing, Communications, and Control Symposium (Cat. No.00EX373)* (2000-10):(111–116). doi:10.1109/ASSPCC.2000.882456.
- 56. Nuzillard, D., and Bijaoui, A. (2000). Blind source separation and analysis of multispectral astronomical images. Astronomy and Astrophysics Supplement Series *147*, 129–138.

- 57. Hyvärinen, A., Hurri, J., and Hoyer, P. O. Natural Image Statistics. Springer-Verlag (2009).
- 58. Jutten, C., and Hérault, J. (1991). Blind separation of sources, part I: An adaptive algorithm based on neuromimetic architecture. Signal Processing *24*, 1–10.
- 59. Darmois, G. (1953). Analyse générale des liaisons stochastiques: Etude particulière de l'analyse factorielle linéaire. Revue de l'Institut International de Statistique (2–8).
- 60. Hecht-Nielsen, R. (1995). Replicator neural networks for universal optimal source coding. Science *269*, 1860–1863.
- 61. Harmeling, S., Ziehe, A., Kawanabe, M., and Müller, K.-R. (2003). Kernel-based nonlinear blind source separation. Neural Computation *15*, 1089–1124.
- 62. Sprekeler, H., Zito, T., and Wiskott, L. (2014). An extension of slow feature analysis for nonlinear blind source separation. J. of Machine Learning Research *15*, 921–947.
- 63. Hyvärinen, A., and Morioka, H. Unsupervised feature extraction by time-contrastive learning and nonlinear ICA. In: *Advances in Neural Information Processing Systems (NIPS2016)*. Barcelona, Spain (2016):.
- 64. Hyvärinen, A., and Morioka, H. Nonlinear ICA of temporally dependent stationary sources. In: *Proc. Artificial Intelligence and Statistics (AISTATS2017)*. Fort Lauderdale, Florida (2017):.
- 65. Hyvärinen, A., Sasaki, H., and Turner, R. Nonlinear ICA using auxiliary variables and generalized contrastive learning. In: *Proc. Artificial Intelligence and Statistics (AISTATS2019)*. Okinawa, Japan (2019):.
- 66. Khemakhem, I., Kingma, D. P., Monti, R. P., and Hyvärinen, A. Variational autoencoders and nonlinear ICA: A unifying framework. In: *Proc. Artificial Intelligence and Statistics* (AISTATS2020) (2020):.
- 67. Matsuoka, K., Ohya, M., and Kawamoto, M. (1995). A neural net for blind separation of nonstationary signals. Neural Networks *8*, 411–419.
- 68. Pham, D.-T., and Cardoso, J.-F. (2001). Blind separation of instantaneous mixtures of non-stationary sources. IEEE Trans. Signal Processing *49*, 1837–1848.
- 69. Hälvä, H., and Hyvärinen, A. Hidden Markov nonlinear ICA: Unsupervised learning from nonstationary time series. In: *Proc. 36th Conf. on Uncertainty in Artificial Intelligence (UAI2020)*. Toronto, Canada (virtual) (2020):.
- 70. Hälvä, H., Corff, S. L., Lehéricy, L., So, J., Zhu, Y., Gassiat, E., and Hyvärinen, A. Disentangling identifiable features from noisy data with structured nonlinear ICA. In: *Advances in Neural Information Processing Systems (NeurIPS2021)*. Virtual (2021):.
- 71. Tong, L., Liu, R.-W., Soon, V. C., and Huang, Y.-F. (1991). Indeterminacy and identifiability of blind identification. IEEE Trans. on Circuits and Systems *38*, 499–509.
- 72. Belouchrani, A., Meraim, K. A., Cardoso, J.-F., and Moulines, E. (1997). A blind source separation technique based on second order statistics. IEEE Trans. on Signal Processing 45, 434–444.

- 73. Wiskott, L., and Sejnowski, T. J. (2002). Slow feature analysis: Unsupervised learning of invariances. Neural Computation *14*, 715–770.
- 74. Földiák, P. (1991). Learning invariance from transformation sequences. Neural Computation *3*, 194–200.
- 75. Mobahi, H., Collobert, R., and Weston, J. Deep learning from temporal coherence in video. In: *Proceedings of the 26th Annual International Conference on Machine Learning* (2009):(737–744).
- 76. Springenberg, J. T., and Riedmiller, M. Learning temporal coherent features through life-time sparsity. In: *Neural Information Processing*. Springer (2012):(347–356).
- 77. Goroshin, R., Bruna, J., Tompson, J., Eigen, D., and LeCun, Y. Unsupervised learning of spatiotemporally coherent metrics. In: *IEEE Int. Conf. on Computer Vision* (2015):.
- 78. Schell, A., and Oberhauser, H. (2023). Nonlinear independent component analysis for discrete-time and continuous-time signals. Annals of Statistics *51*, 487–518.
- 79. Banville, H., Chehab, O., Hyvärinen, A., Engemann, D.-A., and Gramfort, A. (2021). Uncovering the structure of clinical EEG signals with self-supervised learning. J. Neural Engineering 18.
- 80. Morioka, H., Hälvä, H., and Hyvärinen, A. Independent innovation analysis for nonlinear vector autoregressive process. In: *Proc. Artificial Intelligence and Statistics (AIS-TATS2021)*. Virtual (2021):.
- 81. Oord, A. v. d., Li, Y., and Vinyals, O. (2018). Representation learning with contrastive predictive coding. arXiv preprint arXiv:1807.03748.
- 82. Arandjelovic, R., and Zisserman, A. Look, listen and learn. In: *2017 IEEE International Conference on Computer Vision (ICCV)*. IEEE (2017):(609–617).
- 83. Gresele, L., Rubenstein, P. K., Mehrjou, A., Locatello, F., and Schölkopf, B. The Incomplete Rosetta Stone Problem: Identifiability Results for Multi-View Nonlinear ICA. In: *Uncertainty in Artificial Intelligence*. PMLR (2020):(217–227). arXiv:1905.06642.
- 84. Morioka, H., and Hyvärinen, A. Connectivity-contrastive learning: Combining causal discovery and representation learning for multimodal data. In: *Proc. Artificial Intelligence and Statistics (AISTATS2023)*. Valencia, Spain (2023):.
- 85. Gresele, L., Fissore, G., Javaloy, A., Schölkopf, B., and Hyvärinen, A. Relative gradient optimization of the jacobian term in unsupervised deep learning. In: *Advances in Neural Information Processing Systems (NeurIPS2020)*. Virtual (2020):.
- 86. Klindt, D., Schott, L., Sharma, Y., Ustyuzhaninov, I., Brendel, W., Bethge, M., and Paiton, D. (2020). Towards nonlinear disentanglement in natural data with temporal sparse coding. arXiv preprint arXiv:2007.10930.
- 87. Song, Y., and Kingma, D. P. (2021). How to train your energy-based models. arXiv preprint arXiv:2101.03288.
- 88. Khemakhem, I., Monti, R. P., Kingma, D. P., and Hyvärinen, A. ICE-BeeM: Identifiable conditional energy-based deep models based on nonlinear ICA. In: *Advances in Neural Information Processing Systems (NeurIPS2020)*. Virtual (2020):.

- 89. Luopajärvi, K. Estimation of the iVAE model with generative adversarial networks. Master's thesis University of Helsinki (2022). Supervised by A. Hyvärinen and H. Hälvä.
- 90. Zhu, Y., Parviainen, T., Heinilä, E., Parkkonen, L., and Hyvärinen, A. (2023). Unsupervised representation learning of spontaneous MEG data with nonlinear ICA. NeuroImage *274*.
- 91. Zhou, D., and Wei, X.-X. (2020). Learning identifiable and interpretable latent models of high-dimensional neural activity using pi-VAE. Advances in Neural Information Processing Systems *33*, 7234–7247.
- 92. Schneider, S., Lee, J. H., and Mathis, M. W. (2023). Learnable latent embeddings for joint behavioural and neural analysis. Nature *617*, 360–368.
- 93. Zhang, Y., Ti**v**no, P., Leonardis, A., and Tang, K. (2021). A survey on neural network interpretability. IEEE Transactions on Emerging Topics in Computational Intelligence *5*, 726–742.
- 94. Zhigalov, A., Heinilä, E., Parviainen, T., Parkkonen, L., and Hyvärinen, A. (2019). Decoding attentional states for neurofeedback: Mindfulness vs. wandering thoughts. NeuroImage 185, 565–574.
- 95. Ravanelli, M., Zhong, J., Pascual, S., Swietojanski, P., Monteiro, J., Trmal, J., and Bengio, Y. Multi-task self-supervised learning for robust speech recognition. In: *ICASSP* 2020-2020 IEEE International Conference on Acoustics, Speech and Signal Processing (ICASSP). IEEE (2020):(6989–6993).
- 96. Monti, R. P., Zhang, K., and Hyvärinen, A. Causal discovery with general non-linear relationships using non-linear ICA. In: *Proc. 35th Conf. on Uncertainty in Artificial Intelligence (UAI2019)*. Tel Aviv, Israel (2019):.
- 97. Gresele, L., Von Kügelgen, J., Stimper, V., Schölkopf, B., and Besserve, M. (2021). Independent mechanism analysis, a new concept? Advances in neural information processing systems *34*, 28233–28248.
- 98. Zimmermann, R. S., Sharma, Y., Schneider, S., Bethge, M., and Brendel, W. Contrastive learning inverts the data generating process. In: *International Conference on Machine Learning*. PMLR (2021):(12979–12990).
- 99. Buchholz, S., Besserve, M., and Schölkopf, B. (2022). Function classes for identifiable nonlinear independent component analysis. arXiv preprint arXiv:2208.06406.
- 100. Kivva, B., Rajendran, G., Ravikumar, P., and Aragam, B. (2022). Identifiability of deep generative models under mixture priors without auxiliary information. arXiv preprint arXiv:2206.10044.
- 101. Moran, G. E., Sridhar, D., Wang, Y., and Blei, D. M. (2021). Identifiable variational autoencoders via sparse decoding. arXiv preprint arXiv:2110.10804.
- 102. Taleb, A., and Jutten, C. (1999-10). Source separation in post-nonlinear mixtures. IEEE Transactions on Signal Processing *47*, 2807–2820. doi:10.1109/78.790661.
- 103. Lachapelle, S., Rodriguez, P., Sharma, Y., Everett, K. E., Le Priol, R., Lacoste, A., and Lacoste-Julien, S. Disentanglement via mechanism sparsity regularization: A new principle for nonlinear ICA. In: *Conference on Causal Learning and Reasoning*. PMLR (2022):(428–484).

- 104. Zhang, K., and Hyvärinen, A. Source separation and higher-order causal analysis of MEG and EEG. In: *Proc. 26th Conference on Uncertainty in Artificial Intelligence (UAI2010)*. Catalina Island, California (2010):.
- 105. Xi, Q., and Bloem-Reddy, B. Indeterminacy in generative models: Characterization and strong identifiability. In: *International Conference on Artificial Intelligence and Statistics*. PMLR (2023):(6912–6939).
- 106. Lyu, Q., and Fu, X. On finite-sample identifiability of contrastive learning-based nonlinear independent component analysis. In: *International Conference on Machine Learning*. PMLR (2022):(14582–14600).
- 107. Vincent, P. (2011). A connection between score matching and denoising autoencoders. Neural computation *23*, 1661–1674.
- 108. Theis, L., Oord, A. v. d., and Bethge, M. (2015). A note on the evaluation of generative models. arXiv preprint arXiv:1511.01844.