SOFIA YFANTIDOU, Aristotle University of Thessaloniki, Greece MARIOS CONSTANTINIDES*, Nokia Bell Labs, United Kingdom DIMITRIS SPATHIS*, Nokia Bell Labs, United Kingdom ATHENA VAKALI, Aristotle University of Thessaloniki, Greece DANIELE QUERCIA, Nokia Bell Labs, United Kingdom FAHIM KAWSAR, Nokia Bell Labs, United Kingdom

The field of mobile and wearable computing is undergoing a revolutionary integration of machine learning. Devices can now diagnose diseases, predict heart irregularities, and unlock the full potential of human cognition. However, the underlying algorithms powering these predictions are not immune to biases with respect to sensitive attributes (e.g., gender, race), leading to discriminatory outcomes. The goal of this work is to explore the extent to which the mobile and wearable computing community has adopted ways of reporting information about datasets and models to surface and, eventually, counter biases. Our systematic review of papers published in the Proceedings of the ACM Interactive, Mobile, Wearable and Ubiquitous Technologies (IMWUT) journal from 2018-2022 indicates that, while there has been progress made on algorithmic fairness, there is still ample room for growth. Our findings show that only a small portion (5%) of published papers adheres to modern fairness reporting, while the overwhelming majority thereof focuses on accuracy or error metrics. To generalize these results across venues of similar scope, we analyzed recent proceedings of ACM MobiCom, MobiSys, and SenSys, IEEE Pervasive, and IEEE Transactions on Mobile Computing Computing, and found no deviation from our primary result. In light of these findings, our work provides practical guidelines for the design and development of mobile and wearable technologies that not only strive for accuracy but also fairness.

CCS Concepts: • Human-centered computing \rightarrow Ubiquitous and mobile computing; • Applied computing \rightarrow Consumer health; • Computing methodologies \rightarrow Artificial intelligence; • Social and professional topics \rightarrow Codes of ethics.

Additional Key Words and Phrases: literature review, survey, machine learning, bias, fairness, responsible artificial intelligence, ubiquitous computing, sensing data

ACM Reference Format:

Sofia Yfantidou, Marios Constantinides, Dimitris Spathis, Athena Vakali, Daniele Quercia, and Fahim Kawsar. 2023. *Beyond Accuracy:* A Critical Review of Fairness in Machine Learning for Mobile and Wearable Computing. *Proc. ACM Interact. Mob. Wearable Ubiquitous Technol.* 37, 4, Article 111 (February 2023), 30 pages. https://doi.org/X

*Also affiliated with the University of Cambridge, UK.

Authors' addresses: Sofia Yfantidou, syfantid@csd.auth.gr, Aristotle University of Thessaloniki, Thessaloniki, Greece; Marios Constantinides, marios.constantinides@nokia-bell-labs.coms, Nokia Bell Labs, Cambridge, United Kingdom; Dimitris Spathis, dimitrios.spathis@nokiabell-labs.com, Nokia Bell Labs, Cambridge, United Kingdom; Athena Vakali, avakali@csd.auth.gr, Aristotle University of Thessaloniki, Thessaloniki, Greece; Daniele Quercia, daniele.quercia@nokia-bell-labs.com, Nokia Bell Labs, Cambridge, United Kingdom; Fahim Kawsar, fahim.kawsar@nokia-bell-labs.com, Nokia Bell Labs, Cambridge, United Kingdom.

Permission to make digital or hard copies of all or part of this work for personal or classroom use is granted without fee provided that copies are not made or distributed for profit or commercial advantage and that copies bear this notice and the full citation on the first page. Copyrights for components of this work owned by others than ACM must be honored. Abstracting with credit is permitted. To copy otherwise, or republish, to post on servers or to redistribute to lists, requires prior specific permission and/or a fee. Request permissions from permissions@acm.org.

© 2023 Association for Computing Machinery. 2474-9567/2023/2-ART111 \$15.00 https://doi.org/X





MACHINE LEARNING FAIRNESS	MOBILE & WEARABLE COMPUTING
Benchmark, standardized datasets	In-the-wild, author-collected datasets
Collected once	Collection ongoing/longitudinal
Tabular, low-dimensional data	Sequential/Temporal, high-dimensional data
Unchangeable, immutable	Changeable, mutable
Medium-, large-scale data	Small-scale, proof-of-concept data
Human-distinguishable biases	Hard to distinguish biases
Classification/Ranking problems	Regression/Classification problems

Fig. 1. **Conceptual differences between ML Fairness and UbiComp datasets.** UbiComp data and models are oftentimes inherently different from those commonly used by the ML fairness community. Figure style inspired by [110].

1 INTRODUCTION

Tasks once thought impossible or reserved exclusively for humans are now within our grasp thanks to the integration of Machine Learning (ML) in mobile and wearable computing (referred to as UbiComp from here onward). Algorithms deployed on such ubiquitous devices are typically used to recognize human activities [45], facilitate indoor localization [96], detect breathing phases [123] and infer sleep quality [64]. Today, we are also witnessing an increasing trend toward high-stakes applications. For example, detecting Atrial Fibrillation (AFib) [84], diagnosing COVID-19 infection [11], predicting fertility windows [86], and even improving cognitive performance [26]. Independence of healthcare access, individualized health-promoting interventions, and easier dissemination of medical information, to name a few, make up the list of benefits that algorithmic decision-making has enabled [89]. However, the data powering these advancements are not immune to biases, rendering algorithmic decisions "unfair" [4, 10, 12, 105].

Fairness is defined as a principle that "ensures that algorithmic decisions do not create discriminatory or unjust impacts when comparing across different demographics" [6]. Real-world cases of "unfair" ML algorithms abound. For example, Kamulegeya et al. [59] found that neural network algorithms trained to perform skin lesion classification showed approximately half the original diagnostic accuracy on black patients. At the same time, people of color are consistently misclassified by health sensors such as oximeters as they were scientifically tested on predominantly white populations [124].

As we shall see throughout this review, fairness in UbiComp remains relatively unexplored. But what makes UbiComp unique compared to other communities? UbiComp data and models have certain particularities, oftentimes not shared with the broader scholarly discourse on ML and AI Ethics (Figure 1). For example, UbiComp typically deals with small-scale and proof-of-concept datasets with few subjects often collected by the authors in-the-lab or in-the-wild during feasibility studies, while the broader ML community frequently utilizes popular, medium- to large-scale benchmark datasets such as UCI Adult, German Credit, and COMPAS [32, 63, 68]. Such data are collected once and are immutable, opposite to UbiComp data that are mutable and, by definition,

Proc. ACM Interact. Mob. Wearable Ubiquitous Technol., Vol. 37, No. 4, Article 111. Publication date: February 2023.

continuously or longitudinally collected. Contrary to the tabular format of such datasets, UbiComp data are mostly sequential/temporal in nature, e.g., sensor data, with biases being harder to surface. In other words, while it is relatively straightforward to distinguish a person's skin tone from a picture, it is much harder to do so from oximetry measurements, necessitating the collection of supplementary metadata, such as demographics; as UbiComp strives to blend technologies in the background [14, 30], biases are blended, too. However, it is possible to create ML models that are both accurate and fair. As UbiComp research evolves, the community needs to stay vigilant, ensuring that UbiComp technologies are designed and deployed in a responsible manner.

In this work, we set out to understand how fairness has been discussed in UbiComp and identify pathways for ensuring that UbiComp technologies do not cause any harm or infringe on any individual rights [25, 53]. Note that, while we use the UbiComp abbreviation for readability, we focus on the mobile and wearable technologies in the context of fairness. We chose this angle because of the human-centered nature of mobile and wearable computing, and the subsequent implications of bias in such applications. Other research communities, such as Human-Computer-Interaction (HCI) and Fairness, Accountability, and Transparency (FAccT), recently started to explore ways of reporting fairness in data and models to surface and, eventually, counter biases [107, 133]. In this work, we intend to spark a discussion on how the UbiComp community defines, measures, and assesses fairness. While the community has perhaps indirectly adopted (and adapted) the meaning of fairness to capture UbiComp's particularities, the question remains though: *Has the UbiComp community adopted ways of reporting algorithmic fairness in machine learning, and, if so, in what ways and to which extent?*

To answer this question, we performed a literature review spanning five years (2018-2022) and 523 papers published in UbiComp literature. We targeted papers published in the Proceedings of the ACM Interactive, Mobile, Wearable and Ubiquitous Technologies (IMWUT), a high-quality journal series capturing emerging trends in the UbiComp community and bearing an h-index of 58, placing it among the top-3 publications in HCI.¹ In so doing, we made three contributions:

- We conducted the first review of fairness in ML for UbiComp, where we screened 523 and critically reviewed 49 IMWUT papers (*N_{included}* = 49) published at IMWUT between 2018 and 2022 (§3). To generalize our findings across venues, we analyzed recent proceedings of venues of similar scope and found no deviation from our primary result (§5).
- We found that: *a*) Only 5% of all IMWUT papers published between 2018-2022 reported fairness assessments (from here on referred to as included papers); *b*) from this proportion of papers, 24% implement fairness enhancement mechanisms, making up only a limited fraction of all IMWUT papers (1%); *c*) Yet, we surfaced biases across several sensitive attributes, otherwise scattered in UbiComp literature; *d*) Included papers predominantly used performance evaluation metrics, rather than fairness ones, in their fairness discourse. Yet, we confirmed assessment gaps in regression and multi-class classification cases; *e*) Similar to other communities, defining fairness in UbiComp was far from straightforward, balancing a trade-off between ethical risks and opportunities; *f*) Fairness in UbiComp was often viewed through the lens of generalizability, taking the form of ablation studies, in-the-wild deployments, and personalization; *g*) Measurement inaccuracies and concept drift in audio, video, image, and sensor data led to performance differences across demographics; and *h*) IMWUT papers suffered from a lack of diverse datasets, concealing biases in the absence of heterogeneous demographics (§4).
- In light of these findings, we made ten recommendations to the UbiComp community pertaining to the integration of fairness into the entire ML pipeline of UbiComp studies (§6).

¹https://scholar.google.co.uk/citations?view_op=top_venues&hl=en&vq=eng_humancomputerinteraction

111:4 • Anonymous, et al.

2 BACKGROUND AND RELATED WORK

First, we present the reader with an introduction to fairness: definitions, measurements, and enhancement mechanisms. Next, we situate our review in previous fairness literature covering three broad areas: *a*) comprehensive surveys; *b*) domain-targeted surveys; and *c*) and surveys focused on over-represented populations.

Fairness Definitions and Measurements. Fairness entails the "protection of individuals and groups from discrimination or mistreatment with a focus on prohibiting behaviors, biases and basing decisions on certain protected factors or social group categories" [125]. Quantitative fields (e.g., computer science, statistics) view fairness as a mathematical problem of "equal or equitable allocation, representation, or error rates, for a particular task or problem" [101]. Fairness enhancement mechanisms fall under three categories [16, 111]: a) *pre-processing*; b) *in-processing*; and c) *post-processing* mechanisms. Pre-processing mechanisms involve altering the training data before feeding it into an ML model, while in-processing mechanisms involve modifying the ML algorithms to account for fairness during training. Ultimately, post-processing mechanisms involve altering the output probabilities of an ML model to mitigate biases/imbalances (e.g., enforcing a quota). However, due to the late stage in the learning process in which they are applied, post-processing mechanisms commonly obtain inferior results [144]. They are also considered too invasive or discriminatory since they deliberately damage accuracy for some subjects to compensate others [111]; hence they are less frequently preferred in practice.

Comprehensive Surveys. Addressing algorithmic bias in ML has been a longstanding issue [16], despite its recent surge. A number of comprehensive surveys shed light on data and model biases across domains and compared potential mitigation solutions. For example, Caton and Haas [16] and Pessach and Shmueli [111] discussed fairness metrics and categorized mitigation approaches into a widely accepted framework of pre-processing, in-processing methods independently of the application domain. Wan et al. [137] focused exclusively on in-processing modeling methods such as adversarial debiasing, disentangled representations, and fairness-aware data augmentation, while Pessach and Shmueli [111] provided an overview of emerging research trends, including fair adversarial learning, word embeddings, and recommender systems. Along these lines, Le Quy et al. [70] surveyed available datasets for fairness research, including financial, criminological, healthcare, social, and educational datasets. Yet, despite these surveys' considerable contributions, they tend to be of generic nature and rarely discuss data, models, and applications related to an individual community.

Domain-targeted Surveys. Another line of work took a deep dive into well-defined domains, for example, by focusing on fairness for ML for graphs [24], on exploring notions of fairness in clustering [22], and on studying fairness in recommender systems [75]. Another group of works targeted specific unprivileged groups or high-stakes domains. For example, Olteanu et al. [104] reviewed the literature surrounding social data biases, such as biases in user-generated content, expressed or implicit relations between people, and behavioral traces, while in [130], the authors focused specifically on gender bias in Natural Language Processing (NLP). On a different note, Abdul et al. [1] featured emerging trends for explainable, accountable, and intelligible systems within the CHI community, also discussing notions of fairness. Closer to our work, Mhasawade et al. [95] discussed ML fairness in the domain of public and population health, and Xu et al. [150] explored algorithmic fairness in computational medicine, which only covers a subset of the broad, interdisciplinary UbiComp research domains.

Surveys focused on over-represented populations (WEIRD Research). WEIRD research refers to a common criticism in the social sciences that much of the research is conducted on a sample of participants that is Western, Educated, Industrialized, Rich, and Democratic. In particular, a comprehensive study conducted by Henrich et al. [50] in 2010 revealed a significant bias in sample populations, and found that most research samples come from WEIRD populations, which represent only 12% of the global population but account for 96% of research samples. Similarly, Linxen et al. [78] conducted a meta-study on CHI proceedings from 2016 to 2020, reporting that 73% of those papers are based on Western populations. Another recent meta-study on FAccT proceedings



Fig. 2. **Illustration of the literature review methodology.** A high-level overview of the process, including the querying, manual extraction, and filtering, and one of the main results. Note that for readability purposes, we present a simplified version of our query and data extraction. Our query retrieves ~ 55% of all IMWUT publications, while our eligibility assessment filtering ends up with 49 papers (~ 9% of retrieved papers). We notice that only a very small fraction of all IMWUT papers looks at fairness issues, with only a small deviation across years.

from 2018 to 2021 found highlighted concerns with biases in word embeddings and computer vision, and racial disparities, while only a $\sim 10\%$ of those papers used original, empirical datasets [69]. Similarly, by analyzing FAccT proceedings between 2018 and 2022, Septiandri et al. [118] found that 84% of the analyzed papers were exclusively based on participants from Western countries, particularly exclusively from the U.S. (63%).

It is evident that research communities other than UbiComp have already started to explore ways of reporting data and models in a fair manner to surface and, ultimately, address encountered biases. Yet, the state of fairness in the UbiComp community remains unknown, as, at the time of writing, there exists no other survey or position paper in the intersection between UbiComp and fairness.

3 METHODOLOGY

Next, we delineate our methodology for conducting this systematic review (§3.1 and §3.2) and provide our positionality statement (§3.3).

3.1 Conducting the Literature Review

We followed Kitchenaham and Charters' protocol [62] for conducting systematic reviews to ensure the quality of included works and limit the initial retrieved papers. At least three authors were involved at each step to minimize the effects of bias and priming. In accordance with this protocol, we initially identified the need for a systematic review, as discussed in Section 1, namely to explore where UbiComp fairness overlaps with traditional fairness definitions, in what ways and to which extend. Figure 2 provides a high-level overview of the process.

Paper Identification & Screening. UbiComp crosses several fields, ranging from HCI, Hardware and Software Systems, and Knowledge Discovery and Data Mining. For the scope of this review, we focused on the Proceedings of the ACM on Interactive, Mobile, Wearable and Ubiquitous Technologies (IMWUT), a premier journal in the UbiComp community, also placed among the top-3 publications in HCI. For the search process, we utilized the ACM Digital Library, focusing on papers that were published in the last five years (2018-2022) to capture emerging trends in fairness and UbiComp research. Apart from year filtering, for the most part, we did not limit our search to meta-data, such as titles, keywords, and abstracts, but rather we expanded it to any searchable field, including full text. That excludes the first part of the query, which tries to match terms such as wearable(s) or mobile(s) only in the papers' meta-data, as seen in Figure 3.

```
(Abstract: ("mobile*" OR "wearable*" OR "smartwatch*" OR "smartphone*" OR "track*") OR

Title: ("mobile*" OR "wearable*" OR "smartwatch*" OR "smartphone*" OR "track*") OR

Keywords: ("mobile*" OR "wearable*" OR "smartwatch*" OR "smartphone*" OR "track*"))

AND

("deep learning" OR "machine learning" OR "artificial intelligence" OR "classification" OR "regression")

AND

("fair*" OR "bias*" OR "parity" OR "ethic*" OR "responsible AI" OR "RAI" OR "discriminat*" OR "non-discriminat*"

OR "equal*" OR "inclusiv*" OR "transparen*")
```

Fig. 3. The query utilized for recovering relevant papers from the ACM Digital Library. Terms related to UbiComp are highlighted in green, ML in orange, and fairness in purple.

Query Definition. For the definition of our query, we followed similar terminology with relevant review papers in the fairness literature [16, 70]. Additionally, according to Fjeld et al.'s analysis of prominent AI principles documents, [36], "the fairness and non-discrimination theme is the most highly represented theme in our dataset, with every document referencing at least one of its six principles: "non-discrimination and the prevention of bias", "representative and high-quality data", "fairness", "equality", "inclusiveness in impact", and "inclusiveness in design", mostly included in our query's coverage. To capture the industrial perspective, we consulted the Responsible Artificial Intelligence (RAI) white papers issued by large tech companies. Specifically, Google's² and Meta's³ RAI principles talk about "fairness and inclusion", Amazon's⁴ RAI principles promote "diversity, equity, and inclusion" through "detecting bias". Similarly, Nokia's⁵ RAI fairness pillar talks about "fairness, non-discrimination, accessibility, and inclusivity". Thus, an iterative refinement process resulted in the query shown in Figure 3. Alternative queries assessed are given in Appendix A.

Eligibility Assessment. To further validate our query, we manually inspected all publications from the latest IMWUT proceedings (Volume 6, Issue 4, published in January 2023) (N = 56) to identify eligible papers for inclusion (see inclusion and exclusion criteria below). In total, we identified seven relevant publications, all of which were also returned by our query. This process was irrelevant to our final paper retrieval (pictured in Figure 4) and served validation purposes only. To ensure the high quality and relevance of the included papers, we defined appropriate exclusion criteria that helped us determine the included papers:

- (1) Papers that do not provide a quantitative assessment of at least one empirical or artifact contribution in mobile and wearable computing (UBI);
- (2) Papers that do not include a quantitative assessment of bias or performance discrepancy in their evaluation with regard to sensitive attributes, such as age, gender, race, disability, religion, and sexual orientation, among others (FAIR);
- (3) Papers that discuss different domains, such as natural language processing or computer vision, without incorporating a ubiquitous component (DOM);
- (4) Papers that refer to bias in a different context, such as the bias-variance trade-off or the bias parameter in neural networks (CON).

Inclusion & PRISMA Statement. Figure 4 shows the Preferred Reporting Items for Systematic Reviews and Meta-Analyses (PRISMA) [98] flow diagram. Specifically, the sequential execution of the steps above led to our review's included papers. Overall, we screened 523 papers after date filtering and duplicate elimination. We then

 $^{^{2}} https://ai.google/responsibilities/responsible-ai-practices/?category=fairnession and the second sec$

³https://ai.facebook.com/blog/facebooks-five-pillars-of-responsible-ai/

⁴https://aws.amazon.com/machine-learning/responsible-machine-learning/

⁵https://www.bell-labs.com/institute/blog/introducing-nokias-6-pillars-of-responsible-ai/



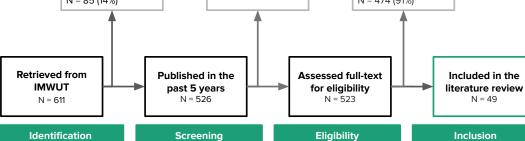


Fig. 4. **PRISMA flow diagram for paper inclusion**. Out of the 611 papers retrieved by our query after the screening, only 9% (N = 49) did not check any exclusion criterion and thus were included in the literature review.

excluded 474 based on our exclusion criteria (UBI: 6.5%, FAIR: 83.1%, DOM: <0.5%, CON: 8.9%, OTHER: 1.1%). Hence, we included 49 papers in our review⁶.

3.2 Methodological Limitations

While we have made every effort to ensure broad coverage of papers relevant to fairness in UbiComp studies, our search for literature might not be exhaustive. However, covering IMWUT as a prominent academic venue for ubiquitous computing research allowed us to capture emerging trends. Besides, we intended to provide insights and research directions to the IMWUT community; therefore, we narrowed down our research to IMWUT proceedings. Nevertheless, to generalize our findings across venues of similar scope, we additionally analyzed recent proceedings of the ACM MobiCom, MobiSys, SenSys, IEEE Pervasive, and IEEE Trans. Mob. Comp. (§5). We also acknowledge that despite our best efforts to pick literature-driven keywords and manually validate the retrieved results (§3.1), the output might have produced both false positives and false negative results. For instance, terms such as "machine learning" or "artificial intelligence" might not be explicitly mentioned in certain papers not covered by our manual validation. Additionally, while our keywords (and scope) focus primarily on mobile and wearable computing, we acknowledge that UbiComp expands beyond those to Smart Environments, Internet of Things (IoT), and Augmented and Virtual Reality (AR/VR) research, among others, which we consider beyond the scope of this work. Yet, while such areas might be underrepresented due to the query choice, we do encounter instances of relevant works in the included papers [3, 79, 143, 145, 149]. Finally, while we consider the past 5 years of publications in an effort to capture emerging trends, we acknowledge that there might be instances of early fairness works missed.

3.3 Positionality Statement

Understanding researcher positionality is essential to demystifying our lens on data collection and analysis [39, 49]. We situate this review paper in a Western country (REDACTED FOR REVIEW) in the 21st century, writing as authors who primarily work as academic and industry researchers. We identify as two females and four males, and our shared backgrounds include HCI, ML, ubiquitous computing, and RAI.

⁶To foster reproducibility, upon acceptance, we intend to release the review data and codebooks

Proc. ACM Interact. Mob. Wearable Ubiquitous Technol., Vol. 37, No. 4, Article 111. Publication date: February 2023.

111:8 • Anonymous, et al.



Fig. 5. **Keyword differences of retrieved (left) and included (right) papers**. Frequent keywords in both retrieved and included papers are colored in dark grey. Over-represented keywords in the retrieved papers are colored in green, while over-represented keywords in the included papers are colored in pink. Even within UbiComp, the privacy, audio, and vision communities are trailblazers in ML fairness.

4 RESULTS

In this section, we explore the state of fairness in the UbiComp community (Section 4.1), the ethical risks and opportunities in the domain (\$4.2), and we capture alternative notions of fairness that the UbiComp community has perhaps indirectly adopted (\$4.3). Finally, we discuss biases relevant to the domain's data modalities (\$4.4) and explore diversity in UbiComp datasets and research teams (\$4.5).

4.1 What is the State of Fairness in UbiComp?

Table 1 presents all included papers, categorized per application domain, sensitive attributes, and fairness mechanisms and metrics. In summary, out of the 523 retrieved papers, a small portion of 9% ($N_{included}$ = 49) were included in the review, which in turn make up only 5% of all IMWUT publications between 2018 and 2022, highlighting the timeliness and necessity of this work.

— Takeaway #1 –

Out of all papers published at IMWUT between 2018 and 2022, only a small portion of 5% (included papers) adhered to fairness reporting.

To identify appropriate application domains, we consulted the past four years (2019-2022) of UbiComp sessions to identify commonalities in discussed themes. We grouped together tracks' themes between years based on their similarity and relevance to the included papers. This process led us to the identification of ten domains: *Health*; *Human-Activity Recognition* (HAR); *Behavioral Sensing & Emotion*; *Cognition & Attention*; *Motion, Gaze, Gesture & Touch*; *Sound, Voice & Hearing*; *Mobility & Navigation*; *Privacy & Security*; *Localization*, and *Miscellaneous*. We encountered all but one theme (localization) in the included papers, possibly due to localization's usually low-stakes applications. Health was the most commonly encountered domain, accounting for more than one in four papers, while Cognition & Attention was the least common, accounting for only ~ 6% of included papers.

Table 1. A summary of the included papers categorized by application domain, fairness enhancement mechanism, sensitive attribute, and bias metrics. High-stakes health application papers are the most active in the UbiComp community regarding fairness. While all included papers talk about fairness with respect to one or more sensitive attributes, the vast majority of papers (76%) do not offer fairness enhancement mechanisms.

APPLICATION DOMAIN	FAIRNESS MECHANISM	SENSITIVE ATTRIBUTE	FAIRNESS METRICS	PAPERS
Health (26.5%)	Pre-processing	Gender	Accuracy	[156]
	In-processing None	Age Health Condition Socioeconomic Status Gender	MAE Precision, Sensitivity, Specificity Accuracy, AUC-ROC, F1, Sensitivity, Specificity, MAPE, Error rate	[77] [119] [43, 46, 58, 148, 157]
		Age Health Condition	Accuract, AUC-ROC, Sensitivity, Specificity, Pearson's r, Error rate Accuracy, AUC-ROC, AUC-PR, F1, Precision, Sensitivity, Specificity, RMSE	157]
		Physiology Race	F1, Sensitivity, Specificity AUC-ROC, MAE	[46] [58, 81]
Privacy & Security (12.2%)	None	Age Health Condition Physiology Religion	Error rate Precision, P-value Accuracy	[40] [3, 135] [44, 120, 151] [44]
Human-Activity Recognition (10.2%)	Pre-processing In-processing	Gender Age Physiology Gender	F1	[128]
	None	Gender Physiology Miscellaneous	Accuracy F1 MSE	[122] [155] [159] [65]
Behavioral Sensing & Emotion (10.2%)	Pre-processing	Gender Age Nationality	Accuracy Accuracy, MAE Accuracy	[60] [60, 80, 93] [60]
	None	Gender	Accuracy, Coefficient of determina- tion	[61, 92]
Sound, Voice & Hearing (10.2%)	Pre-processing None	Gender Gender Age Physiology Nationality	Accuracy Error rate, Mel cepstral distortion Error rate Accuracy, MAE Error rate	[129] [5, 76, 139] [139] [73] [5]
Motion, Gaze, Gesture & Touch (8.2%)	None	Gender Age Health Condition	Accuracy Error rate	[79, 83] [55]
Mobility & Navigation (8.2%)	Pre-processing	Physiology Gender Age Physiology	Accuracy Accuracy	[79, 136] [138]
	In-processing	Gender Age Socioeconomic Status	Accuracy, AUC-ROC, F1	[160]
	None	Gender Age Miscellaneous	F1 F1 Accuracy	[100] [149]
Miscellaneous (8.2%)	Pre-processing None	Miscellaneous Gender Age Marital Status Physiology Language	Accuracy Required rate of return Required rate of return Required rate of return P-value Error rate	[162] [94] [21] [113]
Cognition & Attention (6.1%)	None	Age Physiology Miscellaneous	RMSE MSE Accuracy, AUC-ROC, Precision, Sen- sitivity, MAE, MSE, Pearson's r	[121] [141] [79, 143]

111:10 • Anonymous, et al.

Figure 5 provides an overview of the discussed domains, as captured by the papers' keywords. It also serves as a validation to the domains' categorization, as many categories (e.g., *Health*; *HAR*; *Motion*, *Gaze*, *Gesture & Touch*; *Sound*, *Voice & Hearing* and *Privacy & Security*) also appear in the keyword clouds. Deep learning, ML, and HAR are among the most frequently overlapping keywords. Over-represented keywords in the retrieved papers (i.e., keywords belonging to the top-10 keywords of the retrieved papers, but not the included papers) include mobile sensing, wearables, Internet of Things (IoT), Radio-frequency identification (RFID), and self-supervised learning. Over-represented keywords in the included papers include mobile health, Post-traumatic stress disorder (PTSD), acoustic sensing, computer vision, privacy, and gesture recognition.

4.1.1 Fairness Enhancement Mechanisms. It is often infeasible to eliminate all sources of unfairness. Yet, the goal is to surface and mitigate biases as much as possible through fairness enhancement mechanisms.

Pre-processing mechanisms. Within UbiComp, preliminary mechanisms included fair data representation. For instance, Liaqat et al. [77] included both healthy and non-healthy subjects in their dataset for respiratory rate monitoring. Similarly, Zhou et al. [162] employed a fairness-aware client selection mechanism for federated learning to ensure equal representation for subjects with worse connectivity.⁷ Su et al. [129] performed data balancing managing to narrow the impact of gender voice differences on their speech recognition model. Similarly, a strand of work explored data splitting, conditioned on the sensitive attribute (gender, age, BMI, skin tone, country, and health condition) to enable model personalization [60, 80, 93, 129, 156]. More advanced mechanisms suggest modifying feature representations. For example, Wang et al. [138] improved their activity detection model performance by normalizing the window-level features across gender and physiology. Similarly, in line with prior work [82], Su et al. [128] utilized disentangled representations, aiming to isolate activity patterns from redundant noises such as gender, age, and physiological differences.

In-processing mechanisms. Shahid et al. [119] altered their logistic regression model for Post-traumatic stress disorder (PTSD) screening to include sensitive attributes in its parameters. On a similar note, Sheng and Huber [122] devised a multi-task loss function consisting of activity, subject, and gender loss. Finally, in quantifying the causal effect of individual mobility on health status, Zhang et al. [160] considered correlated sensitive attributes, such as age and socioeconomic status, as confounding variables in their causal model. However, they noted that due to dataset privacy constraints in reporting demographic variables, potential unobserved confounding variables might have been missed, highlighting the conflict between fairness and privacy [18].

Despite the notable efforts of the aforementioned pioneering works in the UbiComp community, 3 out of 4 included papers did not report any fairness enhancement mechanism, regardless of the presence of bias in their models. This is partly due to a lack of consideration for fairness-related harms, but it is also connected with the nature of several UbiComp works: artifact contributions, proof of concept, and early-stage technology development, where performance is prioritized.

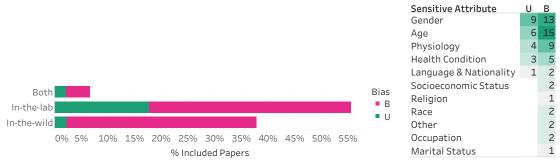
– Takeaway #2 –

Papers implementing fairness enhancement mechanisms constitute a small portion of included papers (24%), which, in turn, make up only a limited fraction of all IMWUT publications (1%).

4.1.2 Sensitive Attributes & Biases. In line with the Charter of Fundamental Rights [33] and prior fairness work [111], UbiComp works investigate a variety of sensitive attributes as seen in Figure 6b. Some attributes are better represented than others in the included papers, with gender and age being at the top (mentioned in almost 9 out

⁷While Internet connectivity is not a sensitive attribute per se, it has been linked with socioeconomic status, race, nationality, gender, and age, all of which are sensitive attributes [102].

Proc. ACM Interact. Mob. Wearable Ubiquitous Technol., Vol. 37, No. 4, Article 111. Publication date: February 2023.



(a) Frequency of in-the-lab versus in-the-wild deployments along with fairness assessment results.

(b) Sensitive attributes and reported fairness results.

Fig. 6. **Bias across deployments and sensitive attributes**. "B" indicates bias towards one or more sensitive attribute(s), and "U" indicates an unbiased model. In 6a (left), the reported fairness assessments differ with in-the-wild studies reporting significantly less unbiased results. In 6b (right), gender, age, and physiology are amongst the most frequently assessed attributes, while, race and language are understudied. Note that a single paper might assess more than one sensitive attribute.

of 10), followed by physiology and health condition (mentioned in 4 out of 10), as seen in Figure 6b. Surprisingly, attributes with long-history of discrimination in ML, such as race, language, and nationality [68, 71, 88], are rarely encountered in the UbiComp literature, with only two papers discussing racial discrepancies in model performance. Yet, UbiComp is far from immune to such discrepancies. Sjoding et al. [124] uncovered racial and ethnic biases in pulse oximetry, while Hutiri and Ding [54] reported language biases in speech recognition.

Gender biases have been reported in monitoring sleep posture with wireless signals [155], opioid usage tracking [46], diaphragmatic breathing monitor based on acoustic signals [43], and speech recognition via accelerometer sensors [129]. Age biases have been reported in medication adherence monitoring through gait assessment [156], fatigue estimation via smartphone tapping frequency [7], mobility purpose and route choice inference [100], and neural activation prediction [58]. Biases based on physiological measurements have been reported by Li et al. [73] in fine-grained activity sensing (e.g., eye blinking, finger tracking) using acoustic signals against people of small stature, by Wang et al. [139] in vital sign monitoring through acoustic sensing against obese or overweight people, and by Griffiths et al. [44] in image processing with binocular thermal cameras against people of non-average height. Similarly, a model for early detection and burden estimation of AFib under-performed for long-term AFib patients [157], while a wearable-based clinical opioid use tracker showed bias against chronic opioid users [46]. Regarding less explored sensitive attributes, Griffiths et al. [44] encountered model biases in user authentication via binocular thermal cameras for hijab wearers, a proxy for religion, while Ruan et al. [113] uncovered language biases in speech and keyboard text entry for non-English speakers.

— Takeaway #3 —

Across application domains, *gender*, *age*, and *physiology* and *health conditions* are commonly taken into account, while *race*, *nationality*, and *language* are overlooked.

4.1.3 Fairness Metrics. Performance metrics monopolize UbiComp fairness assessment and reporting (Table 1). Frequently encountered classification and regression metrics highlight the interest of the UbiComp community for such tasks. There exist two challenges, though, with UbiComp's take on fairness: Firstly, how to define a threshold in performance evaluation above which a model is considered unfair? This challenge holds for the entirety of

ML fairness research, as there are seldom clear-cut answers. Secondly, how to perform fairness assessment in regression or multi-class classification scenarios, both wildly understudied areas in the fairness domain [97]? This challenge especially holds for UbiComp given that 1 out of 2 included papers did not discuss binary classification.

To answer the first question, one could employ a statistical hypothesis test, such as the Student's t-test, for comparing samples' performance across sensitive attributes, a practice also adopted by a portion of the included papers. Yet each statistical test incorporates strict assumptions. For example, the paired Student's t-test assumes independent observations in each sample, which is not the case in k-fold cross-validation, leading to an incorrect calculation of the t-statistic and a misleading interpretation of the results and p-value [31]. McNemar's Test and 5×2 cross-validation and its refinements [31, 99] are better alternatives proposed. Notably, more than 3 in 4 included papers (78%) did not use any statistical significance testing in their assessment. An alternative is the usage of fairness metrics, e.g., demographic parity, equalized odds [41]. Once a fairness metric is obtained, it is common practice to apply the "4/5 rule" or "80% rule", which states that "the selection rate of any group should be not less than 4/5 than the one of the group with the highest selection rate" [15, 131]. Yet, there is no single fairness definition, metric, or threshold that will universally apply to different applications. For example, in high-stakes applications, such as health, a model with 80% accuracy on Black patients and 95% accuracy on White patients may not be considered fair, even if it satisfies the "4/5 rule". Notably, we did not identify any fairness metrics in the included papers, indicating the disjointedness between the UbiComp and FAccT communities.

Regarding the second question, nearly half of the included papers (47%) engage in regression or multi-class classification tasks, such as respiratory rate detection and HAR. Yet, the most common ML paradigm explored in fairness research is binary classification [97]. In one of the few works about fair regression, Agarwal et al. [2] introduced two definitions of fairness in regression: *statistical parity*, which asks that the prediction be statistically independent of the sensitive attribute, and *bounded group loss*, which asks that the prediction error restricted to any sensitive group remain below some predefined threshold. A popular way to quantify fairness in regression is to compare the outcome distribution across sensitive attributes using the Kullback–Leibler divergence [57], or Kolmogorov-Smirnov test for goodness of fit [91]. If the null hypothesis that the distributions come from the same population is not rejected, the model is considered fair. Popular ML fairness libraries, such as AIF360⁸ and FairLearn⁹, at the time of writing, do not include any regression-specific fairness metrics' implementations. Similarly, in multi-class classification scenarios, computing fairness metrics such as equalized odds and demographic parity is not directly applicable.

— Takeaway #4 —

No UbiComp paper (from the included papers) uses modern fairness metrics, likely due to the lack of widely available regression and multi-class classification metrics.

4.2 Model Consequences: Ethical Risks versus Opportunities

ML's impact on UbiComp and society is undeniable; human authentication [151], early detection of AFib [157], and respiratory rate monitoring [157] are only a handful of examples that reinforce this argument. The current debate, however, is about the specifics of this impact—who, how, where, and when it will be felt.

To concretize these questions, the Scientific Committee of the AI4People¹⁰ has identified four key areas related to human dignity and flourishing that AI can positively impact [37]: "who we want to become" (enabling self-realization), "what we can do" (enhancing human agency), "what we can achieve" (increasing individual and

⁸https://aif360.mybluemix.net/

⁹https://fairlearn.org/

¹⁰An Atomium–European Institute for Science, Media and Democracy initiative.

Proc. ACM Interact. Mob. Wearable Ubiquitous Technol., Vol. 37, No. 4, Article 111. Publication date: February 2023.

societal capabilities), and "how can we interact with each other and the world" (cultivate societal cohesion). Ethical opportunities within UbiComp span across all four points: Automation of mundane tasks such as gait-based human authentication [151], speech transcription [113], or gesture recognition [79], may result in more intelligent use of time (self-realization). Augmentation of human intelligence such as cognitive load measurement [143], or cognitive performance prediction [143] may enable humans to do more, better, and faster (human agency). Innovations in medicine such as PTSD screening [119], medication adherence monitoring [156], or post-operative complications prediction [158], may reinvent society by re-defining what humans are collectively capable of (individual and societal capabilities), while cooperative work such as social context inference [92], may support collaboration (societal cohesion).

However, we must also consider the ethical risks associated with inadvertent overuse and deliberate or unintended misuse of UbiComp technologies. While performance optimization is frequently fueled by the potential of ethical opportunities, fairness assessment is also driven by ethical risks, namely: What is the consequence of the predictive outcome? Answering this question can drive the choice of suitable fairness definitions and metrics but is far from straightforward. For instance, in the case of AFib detection, a false negative outcome might prove deadly. Yet, "*deploying a system with a high false alarm rate can add anxiety to people*" [157, 158]. On the contrary, in speech-based human identification scenarios, false positive outcomes are critical in preventing unauthorized access, as "*existing voiceprint-based authentication often suffers from various voice spoofing attacks*" [40].

Prioritizing predictive outcomes becomes more challenging if seen in context. Oftentimes UbiComp technologies are built and evaluated as if they were fully autonomous, while in reality, they operate in a complicated sociotechnical system moderated by institutional structures and human stakeholders (the "framing trap" [117]). For instance, in opioid use tracking [46], and drug-seeking behavior sensing [47] applications the consequence of a predictive outcome depends on the assumption of punitive or restorative justice [48]. As an example, if a substance abuse detection technology is adopted by a restorative system, a false negative outcome might derive an individual struggling with drug addiction from crucial access to rehabilitation services. For instance, "*if such a device were found to be reliable, it could be used to monitor early treatment response and therefore could allow clinicians to more rapidly optimize patient care*" [47]. On the contrary, if the exact same technology is employed as part of a punitive system, then a false negative outcome might lead to a wrongful accusation or conviction.

Nevertheless, fear, and misplaced concerns should not inhibit the UbiComp community from realizing ethical opportunities for individual and societal good. On the contrary, mindful use of ML is conscious of our commonalities and differences across demographic groups, as well as the factors within and outside the community's control.

– Takeaway #5 –

Given UbiComp's high-stake applications, fairness reporting and justification help prioritize tradeoffs between ethical risks and opportunities.

4.3 How does UbiComp Capture Alternative Notions of Fairness?

Previously, we have established that only a small fraction of IMWUT works (5%) follow conventional fairness definitions with respect to one or more sensitive attributes. Yet, we believe such definitions do not do full justice to the community's work, which strives for "fairer" models, perhaps not across sensitive attributes but differing experimental conditions. In particular, we noticed that, in evaluating new UbiComp systems, the community aims for generalizable and robust models by performing ablations studies, comparing deployment settings, and personalizing models for users and groups (57% of included papers).

Ablation Studies. In an ablation study, one or more components of the model are systematically removed or modified, and the performance of the model is evaluated after each change, ensuring its generalizability and

111:14 • Anonymous, et al.

robustness. In the included papers, ablation studies take the form of performance evaluation comparisons based on: *user-related, device-related, environmental, experimental*, and *domain-specific components*. In particular *userrelated components* include user motion and orientation during data collection in sleep posture monitoring [155], breathing monitoring [43], gesture recognition [79], user identification [120], and heart activity monitoring [148], as well as aesthetics, such as hair or clothing in fine-grained activity sensing [73], breathing and vital sign monitoring [43, 139], and user identification [44, 151]. *Device-related components* include device type, placement, and orientation, sampling rate, and operating system in activity and gaze tracking [55, 73], vital sign monitoring and physiological sensing [81, 139], speech recognition via built-in sensors and speech synthesis [76, 129], and user behavior sensing [61]. *Environmental components* include ambient noise, light, and temperature that might affect data quality of acoustic [40, 73, 139] or video [44, 81, 136, 141] signals, or random passers-by for human identification [151]. Regarding experimental setup, few included papers studied the effect of equipment placement (i.e., distance, angle) and characteristics (i.e., range) on the model's robustness in activity sensing [73] and vital sign monitoring using acoustic signals [43, 139]. Yet, the choice of components to consider in an ablation study is highly domain-dependent. *Domain-specific components* have no limitations and can range from screen size in scrolling interaction experiments [83] to food structure in food-related artifact development [21].

Deployment Setting. A study's deployment setting, whether it be in-the-lab or in-the-wild, can significantly impact its outcomes. While laboratory settings can provide controlled environments for experimentation, they may not accurately reflect the complexities of the real world in which the applications are deployed. As a result, in-the-wild (or in-situ) studies have emerged as an alternative, focusing on evaluating the situated design experience of UbiComp. Figure 6a shows the distribution of in-the-lab and in-the-wild studies in the included papers, along with their reported fairness assessment results. We see that perhaps not surprisingly, in-the-lab studies prevail (~ 55%), which can be explained by the nature of numerous IMWUT papers presenting artifacts or early-stage work. Nevertheless, ~ 38% of included papers conduct in-the-wild studies, and a small fraction of papers (~ 7%) report results for both deployments. Interestingly, while 3 out of 10 in-the-lab studies do not identify biases, this number falls to 0.5 for in-the-wild studies (See Figure 6a). This confirms our intuition that controlled environments can conceal biases that would emerge once a model is deployed in the real world.

Personalization. 1 in 5 papers trained separate personalized models for inference on a single subject [5, 120, 156] or a group of subjects sharing a common characteristic. For instance, Liu et al. [80] built personalized models for different age groups "*illustrating differences in communication patterns across age demographics that can impact model performance*". Similarly, Mendel et al. [93] utilized age-specific models for just-in-time mobile safety help, as "*different ages in the sample have a significant influence on supportable moment predictions*". Liu et al. [81] developed personalized models based on skin tone for camera-based photoplethysmography, as "*previous work had already highlighted [skin tone and gender] issues with the Plane-Orthogonal-to-Skin [method]*". Su et al. [129] developed gender-specific models for speech recognition, as "*women's voice is generally thinner and higher in pitch*", while Zhang et al. [159] explored BMI-based models for detecting eating activities via a multi-sensor necklace, due to "*differences in movement patterns while eating, change in the distance of the proximity sensor from the neck, and difference in posture during the eating activity*".

Overall, the gains from the interaction between the UbiComp and fairness communities can be bi-directional. On one side, UbiComp can learn from other communities' best practices in fairness assessment and reporting. Still, the latter can build on UbiComp's approach of rigorous validation, model personalization, and striving for robustness and generalizability through in-the-wild deployments and comprehensive ablation studies.

Proc. ACM Interact. Mob. Wearable Ubiquitous Technol., Vol. 37, No. 4, Article 111. Publication date: February 2023.

Takeaway #6 _

Modern fairness reporting aside, the UbiComp community strives for generalizability by conducting and reporting ablation studies, in-the-wild vs. in-the-lab experiments, and personalized models.

4.4 Is UbiComp Susceptible to Data Biases?

UbiComp is inherently multimodal; beyond self-reported data, whose biases are well reported [112], the included papers contained heterogeneous data modalities, such as audio, video, images, text, and sensor data. These can provide a more nuanced representation than any one data modality alone.

Biases in audio (used by 18% of included papers) are well-reported in fairness research communities [54, 90, 132]. UbiComp posed no exception, with such biases surfacing from the included papers. Several works discovered biases in acoustic signals dependent on body size, a potential proxy for gender, physiology, and race. Specifically, Li et al. [73] reported "*higher respiration [detection] error* [...] *due to* [...] *weaker chest motions and smaller body size*", while Gong et al. [43] reported bias against women due to "*different physiological structures*", as "*the [smaller] reflective surface of women* [...] *encodes less information*". Similarly, Wang et al. [139] found that acoustic signals for heartbeat monitoring were biased against people with larger BMI, as "larger BMI [would] make the thoracic muscle thicker and block the weak heartbeat signals".

Biases in video and image (used by 20% of included papers) are also well-studied in fairness literature [29, 103]. Some of these biases are easier to distinguish as demographic information is integrated into the data. For example, gender may be inferred from video or speech signals. However, sensor signals —the most prevalent data modality used by the UbiComp community— are more challenging but equally susceptible to data biases. Prior research has reported racial and ethnic biases in pulse oximeters [124]. Additionally, gender biases correlate to electrocardiogram (ECG) quality, given that certain ECG metrics exhibit gender-based differences [154]. Even the most inconspicuous sensors, such as heart rate and acceleration sensors, are shown to be correlated with health, fitness, and demographic characteristics [126].

Biases in sensor signals (used by 51% of included papers) could be attributed either to measurement inaccuracy or concept drift phenomena in signal patterns. For example, Zhang et al. [156] reported decreased accuracy in gait detection via accelerometer and gyroscope measurements for elderly users as "Human gait patterns inevitably change with the increase of age.". Furthermore, Su et al. [129] and Liang et al. [76] encountered inaccuracies in accelerometer-based speech recognition and synthesis, "Since women's voice is generally thinner and higher in pitch, [and] it may be harder for [the] accelerometer to preserve voice feature". On a different note, Zhang et al. [159] utilized multiple sensors (e.g., inertial measurement unit (IMU), and proximity sensors) for eating activity detection. They found performance discrepancies for participants with large BMI, attributing them to data-related factors, such as "*change in the distance of the proximity sensor from the neck*". It is crucial to understand that such biases are not straightforward to distinguish. On the contrary, they remain hidden into time-series signals, or, even worse, propagated to inferred high-level signals such as steps, physical activity, and sleep.

— Takeaway #7 –

Measurement inaccuracies and concept drift phenomena in captured audio, video, image, and sensor signals lead to performance discrepancies across sensitive attributes.

111:16 • Anonymous, et al.

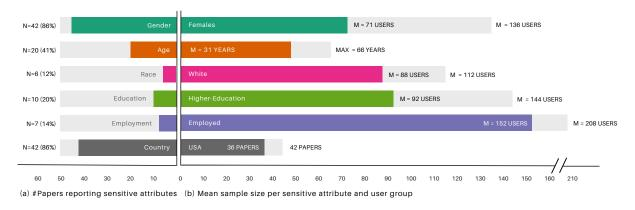


Fig. 7. Analysis of sensitive attributes and data size. The bar plots show the percentage of papers reporting certain sensitive attributes (left) and the (mean) sample size in the subset of papers reporting that attribute (right). Sample demographics reporting is not standardized and frequently incomplete, with race, employment status, and education being the least reported sensitive attributes ($\leq 20\%$). While UbiComp samples tend to be gender-balanced, they are still WEIRD, as they consist of predominantly White, highly-educated, and US-based subjects.

4.5 How WEIRD is UbiComp?

Figure 7 shows the analysis of sensitive attributes in the included papers. The bar plot on the left (a) shows the percentage of papers reporting sensitive attributes: gender, age, race, education, employment, and sample country. The bar plot on the right (b) gives the mean sample size within each subset of papers reporting that sensitive attribute. Note that we chose the mean over the median because the latter tends to be less accurate when sample sizes are small [72]. In particular, gender was the most reported sensitive attribute. 86% of included papers (N = 42) disclosed this information. Within these 42 papers, the mean sample size was 136 users, and the mean number of females was 71. Evidently, the community has stepped in the right direction to achieve more balanced, diverse, and representative datasets. Yet, there is plenty of room for improvement. Age was only reported in 4 out of 10 papers (N = 20), and the mean sample age within these papers was 31 years old. For comparison, the maximum mean age reported was 66 years. In a world that is rapidly aging [106], the UbiComp community is predominantly developing and testing on young populations. Finally, only 12% of included papers (N = 6) mentioned the participants' race. Among those papers, the sample size was an average of 112 users, with 88 of them being White (79%). Although these data are limited, they highlight not only that race is often overlooked in UbiComp research (§4.1.2), but also that non-White populations are underrepresented in the datasets. There is a risk that models underperform for non-White users, but this may go unnoticed. For instance, Zhang et al. [157] could not assess the impact of skin tone on AFib detection "due to the unbalanced dataset where the majority (88.7%) of participants were White".

Confirming IMWUT's WEIRDness, out of the 42 papers for which the participants' country (a proxy for Western) is reported or can be inferred, 36 (86%) engaged with US samples. China (26%) and Switzerland (7%) completed the top-3 of country representation. Note that the percentages do not sum up to 100 because of papers with more than one sample country. Concerning education, 20% of included papers (N = 10) reported relevant information, with a median sample size of 144 users, 92 of which were college-educated (80%). This is perhaps not surprising, as in the early stages of development in UbiComp, participant recruitment frequently occurs within the universities. Regarding employment status (a proxy for Industrialized and Rich), it was only reported in 14% of included papers (N = 7), with a mean sample size of 208 users, of which 152 were employed.

Table 2. To generalize these results across venues of similar scope, we analyzed recent proceedings of ACM MobiCom, MobiSys, and SenSys, and IEEE Trans. of Mobile Computing and Pervasive Computing, and found no deviation from our primary result. Out of the 668 total papers published in 2022 in these venues, 376 were retrieved by our query, and only 27 complied with our screening eligibility criteria.

Venue	#Published (2022)	#Retrieved (% total)	#Included (% total)
ACM IMWUT	154	131 (85%)	15 (10%)
MobiCom	56	25 (45%)	0 (0%)
MobiSys	38	18 (47%)	3 (8%)
SenSys	52	8 (15%)	2 (4%)
IEEE Pervasive	49	15 (31%)	2 (4%)
IEEE Trans. Mob. Comp.	319	179 (56%)	5 (2%)
Total	668	376 (56%)	27 (4%)

Digging deeper into IMWUT's WEIRDness, we found that out of the 49 included papers, 32 (65%) included at least one author with a US-based affiliation. Out of those, only 3 papers (7%) recruited at least part of their sample from a country different than the authors' location. In the remaining cases, participants were from the same country as at least one of the affiliated institutions. These results demonstrate that most IMWUT authors (93%) recruit samples within their country. This proportion is larger than in other communities, such as CHI [78]. This is possibly due to the requirements of in-the-lab, artifact-based research common within the UbiComp community.

— Takeaway #8 –

While UbiComp populations are balanced in terms of gender, they are otherwise predominantly young, White, western, highly educated, and employed, calling for more diverse sample recruitment.

5 HOW IS FAIRNESS DISCUSSED ACROSS UBICOMP VENUES?

To evaluate how our results generalize across UbiComp venues, we reviewed last year's (2022) publications from relevant mobile and wearable computing conferences and journals. Specifically, we reviewed ACM SIGMOBILE-sponsored events, including the International Conference on Mobile Computing and Networking (MobiCom, $N_{2022} = 56$), the International Conference on Mobile Systems, Applications, and Services (MobiSys, $N_{2022} = 38$), and the ACM Conference on Embedded Networked Sensor Systems (SenSys, $N_{2022} = 52$), and relevant IEEE journals, including IEEE Pervasive Computing (IEEE Pervasive, $N_{2022} = 49$) and IEEE Transactions on Mobile Computing (IEEE Trans. Mob. Comp., $N_{2022} = 319$). Following the methodology described in Section 3, out of 245 retrieved papers, 12 papers complied with our screening and eligibility criteria: none from MobiCom (0% inclusion rate), 3 from MobiSys (8%), 2 from SenSys (4%), 2 from IEEE Pervasive (4%), and 5 from IEEE Trans. Mob. Comp. (2%). Table 2 summarizes our analysis. The papers came from domains overlapping with those identified at IMWUT: *Sound, Voice, & Hearing* (33.3%) [19, 56, 146, 153], *Privacy & Security* (25%) [74, 145, 161], *Health* (25%) [67, 127, 147], *Motion, Gaze, Gesture & Touch* (8.3%) [13], and *Mobility & Navigation* (8.3%) [52].

Of all reviewed papers, we found that only 2% adhered to fairness reporting ($N_{included} = 12$), slightly below half the percentage published in IMWUT, highlighting the timeliness and the need for this review (takeaway #1). At the same time, none introduced fairness enhancement mechanisms or utilized fairness metrics (takeaways #2 and #4). Similarly to IMWUT, physiology [19, 146, 147, 153, 161], age [56, 127, 145], gender [56, 145], and health conditions [67, 127] were the most frequently considered protected attributes, whereas there were no mentions of race, nationality, or language (takeaway #3). Nevertheless, once again, in-the-wild deployments and ablation studies

were widespread amongst reviewed papers, considering user-related [13, 56, 146, 153], device-related [13, 74, 145], environmental [19, 145, 146, 153, 161], experimental [13, 146, 147, 161], and domain-specific components [161] (takeaway #6). Finally, following our IMWUT findings, users were recruited mainly from the USA (57%) and China (43%). They were generally balanced in terms of gender with a median of 10 females but predominantly young ($\mu_{age} = 23.1$). However, due to the lack of standardization in demographics reporting, data were insufficient to draw conclusions about race, education, and employment distributions (takeaway #8).

Overall, while we acknowledge the limitations of considering a single publication for this review, these findings provided an indication of the generalizability of our results across UbiComp venues.

6 DISCUSSION

By screening 523 papers published at IMWUT between 2018 and 2022, we found that only a small portion (5%) adhered to fairness reporting, while most focused on accuracy or error metrics. By delving into the smaller number of 49 papers, we surfaced biases in machine learning data and models across several sensitive attributes and application domains that would otherwise remain scattered in the UbiComp literature. Yet, the identified lack of diverse datasets in IMWUT publications could result in biases remaining undetected in the absence of heterogeneous demographics. To quantify such biases, included papers primarily employed performance evaluation instead of fairness metrics, while challenges in fairness assessment were found in regression and multi-class classification scenarios. We also validated the generalizability of our findings across UbiComp venues by reviewing retrieved publications from the past year. Similar to other communities, defining fairness in UbiComp was not a simple task and involved considering its sociotechnical context, its ethical risks, and opportunities. Nevertheless, in an effort to employ fairness in practice —sensitive attributes aside— we found that the community has been striving for generalizability through ablation studies, real-world deployments, and personalization.

Drawing from these findings and borrowing from the "Privacy by design" literature [17, 36], we propose a "Fairness by design" equivalent, requiring AI developers and researchers to consider data and model fairness from the very beginning of any project or system design. It is, thus, a proactive and preventative approach that prioritizes fairness as a core value in the development and implementation of UbiComp technologies, products, and services. To facilitate the community achieving "Fairness by design", we next discuss recommendations for integrating fairness into the entire ML pipeline of UbiComp studies, as summarized in Figure 8.

Data Collection & Annotation. In preparing for data collection and during the problem definition, researchers should *identify the types of biases and harms* relevant to their work (e.g., quality-of-service, allocation, stereotyping, and erasure harms [27]). For example, in an AFib detection application, quality-of-service harms could occur if the model had a substantially different performance across ages, while allocation harms could occur if such difference led to one group unfairly receiving worse care. Additionally, it is important to consider the demographics — including historically marginalized groups (e.g., based on gender, race, and ethnicity)— that might be harmed. Specifically, we should consider groups relevant to a particular scenario or deployment setting. For example, in a depression screening application, gender could be relevant as a sensitive attribute due to reported gender differences in the disorder's signals [109]. Relevant attributes can be identified through consulting domain experts, studying related literature, or conducting small-scale feasibility studies in the target application domain.

Concerning data collection, for self-collected data, researchers should also consider the generalizability of the prediction task (e.g., whether it is applicable across demographics). Specifically, *ensuring an adequate sample size* would enable fairness to be studied (e.g., through sub-group analyses). For example, AFib detection systems have shown poor performance in people with abnormal heart rhythms other than AFib because their data annotation scheme assigned Normal sinus rhythm (NSR) and other types of heart rhythms to the same Non-AFib category, due to the limited number of subjects with different types of heart rhythms [159]. However, we recognize that

#	GUIDELINE	IMPLEMENTATION	EXAMPLE					
	DATA COLLECTION & ANNOTATION (Takeaways #3, #8)							
1	Identify biases and potential harm to different demographics	Consult literature, domain experts, or conduct feasibility studies	Oximeter sensors are proven biased against darker skin tones					
2	Recruit adequate sample sizes to ensure diverse representation of different groups	Even in small samples, include representatives of demographic groups that might be harmed	Limited sample sizes force AFib detection systems to group abnormal heart rhythms together					
3	Ensure that the ground truth data labeling process involves a diverse group of annotators	Use crowdsourcing or recruit diverse annotators, and provide annotator implicit bias training	UbiComp datasets are often self-annotated (by WEIRD authors), while each point is linked to a user					
4	Report protected attributes in sensor datasets and ensure their diversity	Collect protected attributes and provide datasheets for datasets	HAR datasets lack protected attributes, hindering fairness metric computation					
DAT	A EXPLORATION & MANIPULATIO)N (Takeaway #7)						
5	Be careful and considerate of data pre-processing methods used across demographics	Assess the impact of the pre-processing pipeline on diverse protected groups	Slicing and windowing can generate numerous samples from few users					
6	Validate data across different protected attributes to detect and address any anomalies	Utilize visualization tools, e.g., What-If, FairLens for exploration	Sensor outliers can systematically affect a specific protected group					
7	Investigate sources of measurement error from devices used to collect data	Offer uncertainty estimates for protected groups in outcome probabilities to account for measurement errors	VO2Max errors impact downstream tasks, despite appearing objective					
мо	DEL DEVELOPMENT AND EVALUA	TION (Takeaways #1, #2, #4, #6)						
8	Use out-of-the-box fairness enhancement methods to mitigate bias in the data and models	Use fairness toolkits, e.g., AIF360, FairLearn, Aequitas, for pre-, in-, and post-processing methods	Pre-processing fairness methods can be model-agnostic, regardless of models and learning paradigms used					
9	Assess model performance using varied fairness metrics for different intersections of protected attributes	Choose and report fairness metrics with the help of fairness trees and domain knowledge	Oximeter measurement errors differ between White and Black females					
10	Generate synthetic data that cover different protected attributes and intersections to increase diversity in the data	Use data generation methods, suitable for time-series data, e.g., FairGen, SenSys	UbiComp datasets tend to be of smaller size not allowing for fairness assessments					
11	Consider indirect notions of fairness when evaluating emerging ML paradigms	Consider additional constraints during training, emerging from device diversity across protected attributes	Unfair device resource allocation, e.g, energy, computational capacity, and connectivity in federated learning					
мо	DEL DEPLOYMENT AND USE (Take	eaway #5)						
12	Monitor the real-time performance of deployed models to identify and adjust for data and fairness drift	Integrate fairness indicators into continuous monitoring conditioned on protected groups	Aggregated performance metrics can hide performance drops in minority groups over time					
13	Reassess the model using collected data after deployment to ensure continued fairness	Evaluate model generalizability using cross dataset benchmarks and real-time target data	Fall detection models are often trained on younger populations and deployed on the elderly, requiring adjustment					
14	Provide transparency in model versioning to increase accountability and reproducibility	Provide fairness assessments in versioning reports conditioned on relevant protected attributes	Continuous changes in algorithms can cause drifts that disproportionately affect a certain protected group					

Fig. 8. **Recommendations for "Fairness by design" in UbiComp.** Guidelines for researchers for performing fairness assessments accompanied by implementation details and examples. Fairness should not be an afterthought but starts with problem definition and data collection.

recruiting large samples might be impractical in early-stage feasibility studies. In such situations, as per takeaway #8, researchers should *aim for a diverse user sample* based on assumptions about relevant sensitive attributes. This approach can help uncover potential biases in the data and models, which can be addressed in later stages of development. For example, if a research project concerns an oximeter-based artifact, one should consider recruiting at least a handful of users with darker skin tones to acknowledge prior shortcomings of the technology in non-white populations [124]. Additionally, researchers should strive for a *diverse representation during data annotation*. Considering that the models encode the biases of the labels, they should not only be assessed by multiple people to ensure agreement but also strive for demographic diversity amongst them.

Finally, during the data reporting phase, as per takeaway #3, researchers should *accompany published datasets with rich protected attributes*, enabling further fairness analyses. Naturally, this creates stricter requirements in terms of proper anonymization (e.g., utilizing time-series anonymization methods for mobile data [87]), and secure sharing via designated platforms (e.g., PhysioNet, Synapse). At the same time, the community itself could implement a mandatory data statement policy, requiring authors to report sensitive attributes concerning their participant samples. This builds on recent quests that advocate for data excellence [115], for example, by making data statements and datasheets for datasets mandatory for authors submitting their work.

Data Exploration & Manipulation. In the data exploration phase, researchers should *think carefully about the pre-processing methodology*. Unlike other fields where the datasets are provided out-of-the-box, e.g., FAccT, RecSys, in UbiComp, it is not uncommon to require further slicing or windowing prior to predictive modeling. For example, applying a sliding window method can generate thousands of samples from a sensor signal that belongs to a single user. This carries the risk of providing virtually "enough" samples for training, which, however, come from a handful of users. As a result, the model may not learn generalizable patterns.

Similarly, data validation methods can facilitate fairness and robustness and, therefore, should also be applied across sensitive attributes (takeaway #7). For example, *inspecting outliers or missing values* that systematically fall into particular demographic groups, or other kinds of data anomalies, such as *measurement error* due to a device malfunction or device differences. Regarding the latter, devices such as smartwatches offer model-based estimates for many well-being features. For instance, the measurement error of a heart-rate prediction model can propagate to every downstream application. If the original device or model has not been validated across different groups, this can affect every possible application using such data. More broadly, visualization tools (e.g., What-If Tool [142], FairLens [108], Tensorflow's Fairness Indicators¹¹) can help surface any potential data anomalies and help correct them before they creep into models.

Model Training & Evaluation. According to our findings, only 1 out of 4 included papers utilizes bias mitigation approaches (takeaway #2). While we have witnessed a remarkable consolidation of deep-learning models and architectures such as Convolutional Neural Networks [66] and Transformers [134] in UbiComp research, fairness-preserving mechanisms remain unexplored. Yet, there is a plethora of fairness toolkits, such as FairLearn [9], AIF360 [8] and Aequitas [114], which provide diverse pre-processing, in-processing, and post-processing *bias mitigation algorithms out-of-the-box* — some applicable regardless of input data types.

Yet enhancing fairness in machine learning requires a means to quantify it. As UbiComp systems blend into the real world, we realize that single evaluation metrics struggle to reflect the success criteria of ML models. As such, monitoring a multitude of metrics becomes the norm, inspired by takeaways #1 and #4, we believe that *monitoring and reporting diverse fairness metrics* (included in the aforementioned libraries) across different protected groups should become standard practice. Fairness trees [114] accompanied by domain expertise can help researchers choose appropriate metrics. At the same time, we need to account for intersectional fairness, i.e.,

¹¹https://github.com/tensorflow/fairness-indicators

Proc. ACM Interact. Mob. Wearable Ubiquitous Technol., Vol. 37, No. 4, Article 111. Publication date: February 2023.

designing and training algorithms to account for the complex ways that different social identities can intersect and impact a person's experiences and outcomes [34, 38]. UbiComp technologies for diagnosing heart disease and monitoring vital signs provide an exemplary case. As reports suggest, differences in coronary heart disease are based on gender [85], socioeconomic status [116], and race [35]. In such cases, it is important to ensure that the models do not perpetuate existing biases and inequalities by failing to account for intersectional differences in health outcomes and access to healthcare—the biases encountered by a Black woman from a low socioeconomic background may not be the same as those experienced by a White woman from a high socioeconomic background.

However, we acknowledge that sometimes it is feasible to collect data from representative demographics, especially for smaller pilot studies, to enable such comparisons. In these cases, researchers can leverage advances in generative models to *synthesize data covering multiple protected attributes* and potential intersections [20, 28].

Finally, beyond traditional notions of fairness, such as directly discriminating based on sensitive attributes, we should also *consider indirect notions of fairness* (takeaway #6). For example, within the paradigm of distributed/federated learning, the resource allocation of participating devices may also reflect the demographic and socio-economic information of owners, which makes the exclusion of such clients unfair in terms of participation. Cheaper devices cannot support the execution of large models and are either excluded or dropped together with their unique data [23, 51]. Hence, regardless of the training paradigm, researchers should look beyond accuracy in evaluation considering additional constraints, such as device diversity or connectivity.

Model Deployment & Use. As models are deployed in real applications, we should *monitor their performance in real-time* and adjust for data and fairness drift [42] to ensure that models produce fair predictions independent of changes in input data and demographics. For example, in fall detection systems, models are usually trained on data from pretend falls performed by young people yet deployed to detect real falls in the elderly population. Such demographic drift might be unavoidable in the training phase due to safety concerns, but its effects can be alleviated during the deployment phase by *performing model re-assessments and continuous refinements* on the target population. Additionally, to ensure that model behavior is generalizable for a larger group of users, researchers can also employ newly-developed cross-dataset benchmarks for longitudinal models [152].

Finally, researchers should consider that such model refinements can disproportionally affect certain user groups. For example, changes in heart-rate prediction models even if beneficial for minority groups, can propagate to resting heart rate estimations, affecting the end-user experience. Thus, researchers should *prioritize transparency in model versioning* and accompany each version with reports on performance, fairness, and model robustness also conditioned on protected attributes.

7 CONCLUSION

The field of mobile and wearable computing faces significant challenges in ensuring fairness in the development of ML-based UbiComp technologies. Although efforts have been made to address biases, only a small percentage of IMWUT publications focus on fairness reporting and enhancement mechanisms. Sensitive attributes such as race, nationality, and language are often overlooked, while it is evident that there is a need for more diverse sample recruitment. UbiComp researchers must be explicit and transparent about their fairness priorities, definitions, and assumptions, making trade-offs between competing priorities, ethical risks, and opportunities. Despite these challenges, the UbiComp community strives for "fairer" models by conducting and reporting ablation studies, in-the-wild vs. in-the-lab experiments, and personalized model development. Ultimately, the UbiComp community must continue to prioritize fairness to ensure that the development of these technologies leads to just and equitable outcomes.

ACKNOWLEDGMENTS

This project has received funding from the European Union's Horizon 2020 research and innovation programme under the Marie Skłodowska-Curie grant agreement No 813162. The content of this paper reflects only the authors' view and the Agency and the Commission are not responsible for any use that may be made of the information it contains.

REFERENCES

- [1] Ashraf Abdul, Jo Vermeulen, Danding Wang, Brian Y. Lim, and Mohan Kankanhalli. 2018. Trends and Trajectories for Explainable, Accountable and Intelligible Systems: An HCI Research Agenda. In *Proceedings of the 2018 CHI Conference on Human Factors in Computing Systems* (Montreal QC, Canada) (*CHI '18*). Association for Computing Machinery, New York, NY, USA, 1–18. https: //doi.org/10.1145/3173574.3174156
- [2] Alekh Agarwal, Miroslav Dudík, and Zhiwei Steven Wu. 2019. Fair regression: Quantitative definitions and reduction-based algorithms. In International Conference on Machine Learning. PMLR, 120–129.
- [3] Tousif Ahmed, Apu Kapadia, Venkatesh Potluri, and Manohar Swaminathan. 2018. Up to a Limit? Privacy Concerns of Bystanders and Their Willingness to Share Additional Information with Visually Impaired Users of Assistive Technologies. Proc. ACM Interact. Mob. Wearable Ubiquitous Technol. 2, 3, Article 89 (sep 2018), 27 pages. https://doi.org/10.1145/3264899
- [4] Julia Angwin, Jeff Larson, Surya Mattu, and Lauren Kirchner. 2020. There's software used across the country to predict future criminals and it's biased against blacks. 2016.
- [5] Olivier Augereau, Charles Lima Sanches, Koichi Kise, and Kai Kunze. 2018. Wordometer Systems for Everyday Life. Proc. ACM Interact. Mob. Wearable Ubiquitous Technol. 1, 4, Article 123 (jan 2018), 21 pages. https://doi.org/10.1145/3161601
- [6] Yazeed Awwad, Richard Fletcher, Daniel Frey, Amit Gandhi, Maryam Najafian, and Mike Teodorescu. 2020. Exploring fairness in machine learning for international development. Technical Report. CITE MIT D-Lab.
- [7] Liliana Barrios, Pietro Oldrati, Marc Hilty, David Lindlbauer, Christian Holz, and Andreas Lutterotti. 2021. Smartphone-Based Tapping Frequency as a Surrogate for Perceived Fatigue: An in-the-Wild Feasibility Study in Multiple Sclerosis Patients. Proc. ACM Interact. Mob. Wearable Ubiquitous Technol. 5, 3, Article 89 (sep 2021), 30 pages. https://doi.org/10.1145/3478098
- [8] Rachel KE Bellamy, Kuntal Dey, Michael Hind, Samuel C Hoffman, Stephanie Houde, Kalapriya Kannan, Pranay Lohia, Jacquelyn Martino, Sameep Mehta, Aleksandra Mojsilović, et al. 2019. AI Fairness 360: An extensible toolkit for detecting and mitigating algorithmic bias. *IBM Journal of Research and Development* 63, 4/5 (2019), 4–1.
- [9] Sarah Bird, Miro Dudík, Richard Edgar, Brandon Horn, Roman Lutz, Vanessa Milan, Mehrnoosh Sameki, Hanna Wallach, and Kathleen Walker. 2020. Fairlearn: A toolkit for assessing and improving fairness in AI. *Microsoft, Tech. Rep. MSR-TR-2020-32* (2020).
- [10] Tolga Bolukbasi, Kai-Wei Chang, James Y Zou, Venkatesh Saligrama, and Adam T Kalai. 2016. Man is to computer programmer as woman is to homemaker? debiasing word embeddings. *Advances in neural information processing systems* 29 (2016).
- [11] Chloë Brown, Jagmohan Chauhan, Andreas Grammenos, Jing Han, Apinan Hasthanasombat, Dimitris Spathis, Tong Xia, Pietro Cicuta, and Cecilia Mascolo. 2020. Exploring Automatic Diagnosis of COVID-19 from Crowdsourced Respiratory Sound Data. In Proceedings of the 26th ACM SIGKDD International Conference on Knowledge Discovery & Data Mining (Virtual Event, CA, USA) (KDD '20). Association for Computing Machinery, New York, NY, USA, 3474–3484. https://doi.org/10.1145/3394486.3412865
- [12] Joy Buolamwini and Timnit Gebru. 2018. Gender shades: Intersectional accuracy disparities in commercial gender classification. In Conference on fairness, accountability and transparency. PMLR, 77–91.
- [13] Jiani Cao, Chengdong Lin, Yang Liu, and Zhenjiang Li. 2022. Gaze Tracking on Any Surface with Your Phone. (2022).
- [14] Amber Case. 2015. Calm technology: principles and patterns for non-intrusive design. " O'Reilly Media, Inc.".
- [15] Alessandro Castelnovo, Riccardo Crupi, Greta Greco, Daniele Regoli, Ilaria Giuseppina Penco, and Andrea Claudio Cosentini. 2022. A clarification of the nuances in the fairness metrics landscape. *Scientific Reports* 12, 1 (2022), 4209.
- [16] Simon Caton and Christian Haas. 2020. Fairness in machine learning: A survey. arXiv preprint arXiv:2010.04053 (2020).
- [17] Ann Cavoukian et al. 2009. Privacy by design: The 7 foundational principles. *Information and privacy commissioner of Ontario, Canada* 5 (2009), 12.
- [18] Hongyan Chang and Reza Shokri. 2021. On the privacy risks of algorithmic fairness. In 2021 IEEE European Symposium on Security and Privacy (EuroS&P). IEEE, 292–303.
- [19] Ishan Chatterjee, Maruchi Kim, Vivek Jayaram, Shyamnath Gollakota, Ira Kemelmacher, Shwetak Patel, and Steven M Seitz. 2022. ClearBuds: wireless binaural earbuds for learning-based speech enhancement. In Proceedings of the 20th Annual International Conference on Mobile Systems, Applications and Services. 384–396.
- [20] Bhushan Chaudhari, Himanshu Choudhary, Aakash Agarwal, Kamna Meena, and Tanmoy Bhowmik. 2022. FairGen: Fair Synthetic Data Generation. arXiv preprint arXiv:2210.13023 (2022).

- [21] Yang Chen, Katherine Fennedy, Anna Fogel, Shengdong Zhao, Chao Zhang, Lijuan Liu, and Chingchiuan Yen. 2022. SSpoon: A Shape-Changing Spoon That Optimizes Bite Size for Eating Rate Regulation. Proc. ACM Interact. Mob. Wearable Ubiquitous Technol. 6, 3, Article 105 (sep 2022), 32 pages. https://doi.org/10.1145/3550312
- [22] Anshuman Chhabra, Karina Masalkovaitė, and Prasant Mohapatra. 2021. An overview of fairness in clustering. IEEE Access 9 (2021), 130698–130720.
- [23] Hyunsung Cho, Akhil Mathur, and Fahim Kawsar. 2022. Flame: Federated learning across multi-device environments. Proceedings of the ACM on Interactive, Mobile, Wearable and Ubiquitous Technologies 6, 3 (2022), 1–29.
- [24] Manvi Choudhary, Charlotte Laclau, and Christine Largeron. 2022. A survey on fairness for machine learning on graphs. *arXiv preprint* arXiv:2205.05396 (2022).
- [25] Marios Constantinides and Daniele Quercia. 2022. Good Intentions, Bad Inventions: How Employees Judge Pervasive Technologies in the Workplace. *IEEE Pervasive Computing* (2022).
- [26] Jean Costa, François Guimbretière, Malte F Jung, and Tanzeem Choudhury. 2019. Boostmeup: Improving cognitive performance in the moment by unobtrusively regulating emotions with a smartwatch. Proceedings of the ACM on Interactive, Mobile, Wearable and Ubiquitous Technologies 3, 2 (2019), 1–23.
- [27] Kate Crawford. 2017. The trouble with bias. keynote at neurips. (2017).
- [28] Jessamyn Dahmen and Diane Cook. 2019. SynSys: A synthetic data generation system for healthcare applications. Sensors 19, 5 (2019), 1181.
- [29] Ananyananda Dasari, Sakthi Kumar Arul Prakash, László A Jeni, and Conrad S Tucker. 2021. Evaluation of biases in remote photoplethysmography methods. NPJ digital medicine 4, 1 (2021), 91.
- [30] Peter J Denning, Robert M Metcalfe, Mark Weiser, and John Seely Brown. 1997. The coming age of calm technology. Beyond calculation: The next fifty years of computing (1997), 75–85.
- [31] Thomas G Dietterich. 1998. Approximate statistical tests for comparing supervised classification learning algorithms. Neural computation 10, 7 (1998), 1895–1923.
- [32] Dheeru Dua and Casey Graff. 2017. UCI Machine Learning Repository-German Credit.
- [33] EU EU et al. 2012. Charter of fundamental rights of the European Union. The Review of International Affairs 63, 1147 (2012), 109–123.
- [34] Giulio Filippi, Sara Zannone, and Adriano Koshiyama. 2023. Intersectional Fairness: A Fractal Approach. arXiv preprint arXiv:2302.12683 (2023).
- [35] Contessa Fincher, Joyce E Williams, Vicky MacLean, Jeroan J Allison, Catarina I Kiefe, and John Canto. 2004. Racial disparities in coronary heart disease. *Ethnicity & disease* 14, 3 (2004), 360–371.
- [36] Jessica Fjeld, Nele Achten, Hannah Hilligoss, Adam Nagy, and Madhulika Srikumar. 2020. Principled artificial intelligence: Mapping consensus in ethical and rights-based approaches to principles for AI. Berkman Klein Center Research Publication 2020-1 (2020).
- [37] Luciano Floridi, Josh Cowls, Monica Beltrametti, Raja Chatila, Patrice Chazerand, Virginia Dignum, Christoph Luetge, Robert Madelin, Ugo Pagallo, Francesca Rossi, et al. 2018. AI4People—an ethical framework for a good AI society: opportunities, risks, principles, and recommendations. *Minds and machines* 28 (2018), 689–707.
- [38] James R Foulds, Rashidul Islam, Kamrun Naher Keya, and Shimei Pan. 2020. An intersectional definition of fairness. In 2020 IEEE 36th International Conference on Data Engineering (ICDE). IEEE, 1918–1921.
- [39] Hana Frluckaj, Laura Dabbish, David Gray Widder, Huilian Sophie Qiu, and James D. Herbsleb. 2022. Gender and Participation in Open Source Software Development. *Proceedings of the ACM on Human-Computer Interaction* 6, CSCW2 (Nov 2022), 31 pages. https://doi.org/10.1145/3555190
- [40] Yang Gao, Yincheng Jin, Jagmohan Chauhan, Seokmin Choi, Jiyang Li, and Zhanpeng Jin. 2021. Voice In Ear: Spoofing-Resistant and Passphrase-Independent Body Sound Authentication. Proc. ACM Interact. Mob. Wearable Ubiquitous Technol. 5, 1, Article 12 (mar 2021), 25 pages. https://doi.org/10.1145/3448113
- [41] Pratyush Garg, John Villasenor, and Virginia Foggo. 2020. Fairness metrics: A comparative analysis. In 2020 IEEE International Conference on Big Data (Big Data). IEEE, 3662–3666.
- [42] Avijit Ghosh, Aalok Shanbhag, and Christo Wilson. 2022. Faircanary: Rapid continuous explainable fairness. In Proceedings of the 2022 AAAI/ACM Conference on AI, Ethics, and Society. 307–316.
- [43] Yanbin Gong, Qian Zhang, Bobby H.P. NG, and Wei Li. 2022. BreathMentor: Acoustic-Based Diaphragmatic Breathing Monitor System. Proc. ACM Interact. Mob. Wearable Ubiquitous Technol. 6, 2, Article 53 (jul 2022), 28 pages. https://doi.org/10.1145/3534595
- [44] Erin Griffiths, Salah Assana, and Kamin Whitehouse. 2018. Privacy-Preserving Image Processing with Binocular Thermal Cameras. Proc. ACM Interact. Mob. Wearable Ubiquitous Technol. 1, 4, Article 133 (jan 2018), 25 pages. https://doi.org/10.1145/3161198
- [45] Fuqiang Gu, Mu-Huan Chung, Mark Chignell, Shahrokh Valaee, Baoding Zhou, and Xue Liu. 2021. A survey on deep learning for human activity recognition. ACM Computing Surveys (CSUR) 54, 8 (2021), 1–34.
- [46] Bhanu Teja Gullapalli, Stephanie Carreiro, Brittany P. Chapman, Deepak Ganesan, Jan Sjoquist, and Tauhidur Rahman. 2021. OpiTrack: A Wearable-Based Clinical Opioid Use Tracker with Temporal Convolutional Attention Networks. Proc. ACM Interact. Mob. Wearable Ubiquitous Technol. 5, 3, Article 102 (sep 2021), 29 pages. https://doi.org/10.1145/3478107

111:24 • Anonymous, et al.

- [47] Bhanu Teja Gullapalli, Annamalai Natarajan, Gustavo A. Angarita, Robert T. Malison, Deepak Ganesan, and Tauhidur Rahman. 2019. On-Body Sensing of Cocaine Craving, Euphoria and Drug-Seeking Behavior Using Cardiac and Respiratory Signals. Proc. ACM Interact. Mob. Wearable Ubiquitous Technol. 3, 2, Article 46 (jun 2019), 31 pages. https://doi.org/10.1145/3328917
- [48] Adnan Hadzi and Denis Roio. 2019. Restorative Justice in Artificial Intelligence Crimes. *spheres: Journal for Digital Cultures* 5 (2019), 1–18.
- [49] Lucy Havens, Melissa Terras, Benjamin Bach, and Beatrice Alex. 2020. Situated Data, Situated Systems: A Methodology to Engage with Power Relations in Natural Language Processing Research. In Proceedings of the Second Workshop on Gender Bias in Natural Language Processing. Association for Computational Linguistics, 107–124. https://aclanthology.org/2020.gebnlp-1.10
- [50] Joseph Henrich, Steven J Heine, and Ara Norenzayan. 2010. The Weirdest People in the World? Behavioral and Brain Sciences 33, 2-3 (2010), 61–83.
- [51] Samuel Horvath, Stefanos Laskaridis, Mario Almeida, Ilias Leontiadis, Stylianos Venieris, and Nicholas Lane. 2021. Fjord: Fair and accurate federated learning under heterogeneous targets with ordered dropout. Advances in Neural Information Processing Systems 34 (2021), 12876–12889.
- [52] Renjun Hu, Jingbo Zhou, Xinjiang Lu, Hengshu Zhu, Shuai Ma, and Hui Xiong. 2020. NCF: A Neural Context Fusion Approach to Raw Mobility Annotation. *IEEE Transactions on Mobile Computing* 21, 1 (2020), 226–238.
- [53] Aziz Z Huq. 2019. Constitutional rights in the machine-learning state. Cornell L. Rev. 105 (2019), 1875.
- [54] Wiebke Toussaint Hutiri and Aaron Yi Ding. 2022. Bias in automated speaker recognition. In 2022 ACM Conference on Fairness, Accountability, and Transparency. 230–247.
- [55] Sinh Huynh, Rajesh Krishna Balan, and JeongGil Ko. 2022. IMon: Appearance-Based Gaze Tracking System on Mobile Devices. Proc. ACM Interact. Mob. Wearable Ubiquitous Technol. 5, 4, Article 161 (dec 2022), 26 pages. https://doi.org/10.1145/3494999
- [56] Yincheng Jin, Yang Gao, Xiaotao Guo, Jun Wen, Zhengxiong Li, and Zhanpeng Jin. 2022. EarHealth: an earphone-based acoustic otoscope for detection of multiple ear diseases in daily life. In Proceedings of the 20th Annual International Conference on Mobile Systems, Applications and Services. 397–408.
- [57] James M Joyce. 2011. Kullback-leibler divergence. In International encyclopedia of statistical science. Springer, 720-722.
- [58] Manasa Kalanadhabhatta, Adrelys Mateo Santana, Zhongyang Zhang, Deepak Ganesan, Adam S. Grabell, and Tauhidur Rahman. 2022. EarlyScreen: Multi-Scale Instance Fusion for Predicting Neural Activation and Psychopathology in Preschool Children. Proc. ACM Interact. Mob. Wearable Ubiquitous Technol. 6, 2, Article 60 (jul 2022), 39 pages. https://doi.org/10.1145/3534583
- [59] Louis Henry Kamulegeya, Mark Okello, John Mark Bwanika, Davis Musinguzi, William Lubega, Davis Rusoke, Faith Nassiwa, and Alexander Börve. 2019. Using artificial intelligence on dermatology conditions in Uganda: A case for diversity in training data sets for machine learning. *BioRxiv* (2019), 826057.
- [60] Mohammed Khwaja, Sumer S. Vaid, Sara Zannone, Gabriella M. Harari, A. Aldo Faisal, and Aleksandar Matic. 2019. Modeling Personality vs. Modeling Personalidad: In-the-Wild Mobile Data Analysis in Five Countries Suggests Cultural Impact on Personality Models. Proc. ACM Interact. Mob. Wearable Ubiquitous Technol. 3, 3, Article 88 (sep 2019), 24 pages. https://doi.org/10.1145/3351246
- [61] Minhyung Kim, Inyeop Kim, and Uichin Lee. 2021. Beneficial Neglect: Instant Message Notification Handling Behaviors and Academic Performance. Proc. ACM Interact. Mob. Wearable Ubiquitous Technol. 5, 1, Article 18 (mar 2021), 26 pages. https://doi.org/10.1145/3448089
- [62] Barbara Kitchenham and Stuart Charters. 2007. Guidelines for performing systematic literature reviews in software engineering. Technical Report. Keele University and Durham University.
- [63] Ronny Kohavi and Barry Becker. 1996. Uci machine learning repository: adult data set. Avaliable: https://archive.ics.uci.edu/ml/machinelearning-databases/adult (1996).
- [64] Heli Koskimäki, Hannu Kinnunen, Teemu Kurppa, and Juha Röning. 2018. How do we sleep: a case study of sleep duration and quality using data from oura ring. In Proceedings of the 2018 ACM international joint conference and 2018 international symposium on pervasive and ubiquitous computing and wearable computers. 714–717.
- [65] Kundan Krishna, Deepali Jain, Sanket V. Mehta, and Sunav Choudhary. 2018. An LSTM Based System for Prediction of Human Activities with Durations. Proc. ACM Interact. Mob. Wearable Ubiquitous Technol. 1, 4, Article 147 (jan 2018), 31 pages. https: //doi.org/10.1145/3161201
- [66] Alex Krizhevsky, Ilya Sutskever, and Geoffrey E Hinton. 2017. Imagenet classification with deep convolutional neural networks. Commun. ACM 60, 6 (2017), 84–90.
- [67] Bishal Lamichhane, Nidal Moukaddam, Ankit B Patel, and Ashutosh Sabharwal. 2022. ECoNet: Estimating Everyday Conversational Network From Free-Living Audio for Mental Health Applications. *IEEE Pervasive Computing* 21, 02 (2022), 32–40.
- [68] Julia Larson, Surya Mattu, Lauren Kirchner, and Julia Angwin. 2018. How We Analyzed the COMPAS Recidivism Algorithm. https://www.propublica.org/article/how-we-analyzed-the-compas-recidivism-algorithm
- [69] Benjamin Laufer, Sameer Jain, A. Feder Cooper, Jon Kleinberg, and Hoda Heidari. 2022. Four Years of FAccT: A Reflexive, Mixed-Methods Analysis of Research Contributions, Shortcomings, and Future Prospects. In 2022 ACM Conference on Fairness, Accountability, and Transparency (FAccT '22). ACM, 401–426. https://doi.org/10.1145/3531146.3533107

- [70] Tai Le Quy, Arjun Roy, Vasileios Iosifidis, Wenbin Zhang, and Eirini Ntoutsi. 2022. A survey on datasets for fairness-aware machine learning. Wiley Interdisciplinary Reviews: Data Mining and Knowledge Discovery (2022), e1452.
- [71] Nicol Turner Lee. 2018. Detecting racial bias in algorithms and machine learning. Journal of Information, Communication and Ethics in Society 16, 3 (2018), 252–260.
- [72] James R Lewis. 1993. Multipoint scales: Mean and median differences and observed significance levels. International Journal of Human-Computer Interaction 5, 4 (1993), 383–392.
- [73] Dong Li, Jialin Liu, Sunghoon Ivan Lee, and Jie Xiong. 2022. LASense: Pushing the Limits of Fine-Grained Activity Sensing Using Acoustic Signals. Proc. ACM Interact. Mob. Wearable Ubiquitous Technol. 6, 1, Article 21 (mar 2022), 27 pages. https://doi.org/10.1145/3517253
- [74] Jinyang Li, Zhenyu Li, Gareth Tyson, and Gaogang Xie. 2020. Characterising Usage Patterns and Privacy Risks of a Home Security Camera Service. IEEE Transactions on Mobile Computing 21, 7 (2020), 2344–2357.
- [75] Yunqi Li, Hanxiong Chen, Shuyuan Xu, Yingqiang Ge, Juntao Tan, Shuchang Liu, and Yongfeng Zhang. 2022. Fairness in recommendation: A survey. arXiv preprint arXiv:2205.13619 (2022).
- [76] Yunji Liang, Yuchen Qin, Qi Li, Xiaokai Yan, Zhiwen Yu, Bin Guo, Sagar Samtani, and Yanyong Zhang. 2022. AccMyrinx: Speech Synthesis with Non-Acoustic Sensor. Proc. ACM Interact. Mob. Wearable Ubiquitous Technol. 6, 3, Article 127 (sep 2022), 24 pages. https://doi.org/10.1145/3550338
- [77] Daniyal Liaqat, Mohamed Abdalla, Pegah Abed-Esfahani, Moshe Gabel, Tatiana Son, Robert Wu, Andrea Gershon, Frank Rudzicz, and Eyal De Lara. 2019. WearBreathing: Real World Respiratory Rate Monitoring Using Smartwatches. Proc. ACM Interact. Mob. Wearable Ubiquitous Technol. 3, 2, Article 56 (jun 2019), 22 pages. https://doi.org/10.1145/3328927
- [78] Sebastian Linxen, Christian Sturm, Florian Brühlmann, Vincent Cassau, Klaus Opwis, and Katharina Reinecke. 2021. How weird is CHI?. In Proceedings of the 2021 chi conference on human factors in computing systems. 1–14.
- [79] Haipeng Liu, Yuheng Wang, Anfu Zhou, Hanyue He, Wei Wang, Kunpeng Wang, Peilin Pan, Yixuan Lu, Liang Liu, and Huadong Ma. 2020. Real-Time Arm Gesture Recognition in Smart Home Scenarios via Millimeter Wave Sensing. Proc. ACM Interact. Mob. Wearable Ubiquitous Technol. 4, 4, Article 140 (dec 2020), 28 pages. https://doi.org/10.1145/3432235
- [80] Tony Liu, Jennifer Nicholas, Max M. Theilig, Sharath C. Guntuku, Konrad Kording, David C. Mohr, and Lyle Ungar. 2020. Machine Learning for Phone-Based Relationship Estimation: The Need to Consider Population Heterogeneity. Proc. ACM Interact. Mob. Wearable Ubiquitous Technol. 3, 4, Article 145 (sep 2020), 23 pages. https://doi.org/10.1145/3369820
- [81] Xin Liu, Yuntao Wang, Sinan Xie, Xiaoyu Zhang, Zixian Ma, Daniel McDuff, and Shwetak Patel. 2022. MobilePhys: Personalized Mobile Camera-Based Contactless Physiological Sensing. Proc. ACM Interact. Mob. Wearable Ubiquitous Technol. 6, 1, Article 24 (mar 2022), 23 pages. https://doi.org/10.1145/3517225
- [82] Francesco Locatello, Gabriele Abbati, Thomas Rainforth, Stefan Bauer, Bernhard Schölkopf, and Olivier Bachem. 2019. On the fairness of disentangled representations. *Advances in neural information processing systems* 32 (2019).
- [83] Li Lu, Jiadi Yu, Yingying Chen, Yanmin Zhu, Minglu Li, and Xiangyu Xu. 2019. I3: Sensing Scrolling Human-Computer Interactions for Intelligent Interest Inference on Smartphones. Proc. ACM Interact. Mob. Wearable Ubiquitous Technol. 3, 3, Article 97 (sep 2019), 22 pages. https://doi.org/10.1145/3351255
- [84] Steven A Lubitz, Anthony Z Faranesh, Caitlin Selvaggi, Steven J Atlas, David D McManus, Daniel E Singer, Sherry Pagoto, Michael V McConnell, Alexandros Pantelopoulos, and Andrea S Foulkes. 2022. Detection of atrial fibrillation in a large population using wearable devices: the Fitbit heart study. *Circulation* 146, 19 (2022), 1415–1424.
- [85] Angela HEM Maas and Yolande EA Appelman. 2010. Gender differences in coronary heart disease. Netherlands Heart Journal 18 (2010), 598–603.
- [86] Anna Maijala, Hannu Kinnunen, Heli Koskimäki, Timo Jämsä, and Maarit Kangas. 2019. Nocturnal finger skin temperature in menstrual cycle tracking: ambulatory pilot study using a wearable Oura ring. BMC Women's Health 19, 1 (2019), 1–10.
- [87] Mohammad Malekzadeh, Richard G Clegg, Andrea Cavallaro, and Hamed Haddadi. 2019. Mobile sensor data anonymization. In Proceedings of the international conference on internet of things design and implementation. 49–58.
- [88] Thomas Manzini, Yao Chong Lim, Yulia Tsvetkov, and Alan W Black. 2019. Black is to criminal as caucasian is to police: Detecting and removing multiclass bias in word embeddings. arXiv preprint arXiv:1904.04047 (2019).
- [89] Alex Mariakakis, Edward Wang, Shwetak Patel, and Mayank Goel. 2019. Challenges in realizing smartphone-based health sensing. IEEE Pervasive Computing 18, 2 (2019), 76–84.
- [90] Nina Markl. 2022. Language variation and algorithmic bias: understanding algorithmic bias in British English automatic speech recognition. In 2022 ACM Conference on Fairness, Accountability, and Transparency. 521–534.
- [91] Frank J Massey Jr. 1951. The Kolmogorov-Smirnov test for goodness of fit. *Journal of the American statistical Association* 46, 253 (1951), 68–78.
- [92] Lakmal Meegahapola, Florian Labhart, Thanh-Trung Phan, and Daniel Gatica-Perez. 2021. Examining the Social Context of Alcohol Drinking in Young Adults with Smartphone Sensing. Proc. ACM Interact. Mob. Wearable Ubiquitous Technol. 5, 3, Article 121 (sep 2021), 26 pages. https://doi.org/10.1145/3478126

- 111:26 Anonymous, et al.
- [93] Tamir Mendel, Roei Schuster, Eran Tromer, and Eran Toch. 2022. Toward Proactive Support for Older Adults: Predicting the Right Moment for Providing Mobile Safety Help. Proc. ACM Interact. Mob. Wearable Ubiquitous Technol. 6, 1, Article 25 (mar 2022), 25 pages. https://doi.org/10.1145/3517249
- [94] Christian Meurisch, Cristina A. Mihale-Wilson, Adrian Hawlitschek, Florian Giger, Florian Müller, Oliver Hinz, and Max Mühlhäuser. 2020. Exploring User Expectations of Proactive AI Systems. Proc. ACM Interact. Mob. Wearable Ubiquitous Technol. 4, 4, Article 146 (dec 2020), 22 pages. https://doi.org/10.1145/3432193
- [95] Vishwali Mhasawade, Yuan Zhao, and Rumi Chunara. 2021. Machine learning and algorithmic fairness in public and population health. Nature Machine Intelligence 3, 8 (2021), 659–666.
- [96] Ayush Mittal, Saideep Tiku, and Sudeep Pasricha. 2018. Adapting convolutional neural networks for indoor localization with smart mobile devices. In Proceedings of the 2018 on Great Lakes Symposium on VLSI. 117–122.
- [97] Mostafa M Mohamed and Björn W Schuller. 2022. Normalise for fairness: A simple normalisation technique for fairness in regression machine learning problems. arXiv preprint arXiv:2202.00993 (2022).
- [98] David Moher, Alessandro Liberati, Jennifer Tetzlaff, Douglas G Altman, and the PRISMA Group*. 2009. Preferred reporting items for systematic reviews and meta-analyses: the PRISMA statement. Annals of internal medicine 151, 4 (2009), 264–269.
- [99] Claude Nadeau and Yoshua Bengio. 1999. Inference for the generalization error. Advances in neural information processing systems 12 (1999).
- [100] Suraj Nair, Kiran Javkar, Jiahui Wu, and Vanessa Frias-Martinez. 2019. Understanding Cycling Trip Purpose and Route Choice Using GPS Traces and Open Data. Proc. ACM Interact. Mob. Wearable Ubiquitous Technol. 3, 1, Article 20 (mar 2019), 26 pages. https://doi.org/10.1145/3314407
- [101] Arvind Narayanan. 21. Fairness definitions and their politics. In *Tutorial presented at the Conf. on Fairness, Accountability, and Transparency.*
- [102] United Nations. 2021. With almost half of world's population still offline, digital divide risks becoming 'new face of inequality', Deputy Secretary-General warns general assembly.
- [103] Ewa M Nowara, Daniel McDuff, and Ashok Veeraraghavan. 2020. A meta-analysis of the impact of skin tone and gender on non-contact photoplethysmography measurements. In Proceedings of the IEEE/CVF Conference on Computer Vision and Pattern Recognition Workshops. 284–285.
- [104] Alexandra Olteanu, Carlos Castillo, Fernando Diaz, and Emre Kıcıman. 2019. Social data: Biases, methodological pitfalls, and ethical boundaries. *Frontiers in big data* 2 (2019), 13.
- [105] Cathy O'neil. 2017. Weapons of math destruction: How big data increases inequality and threatens democracy. Crown.
- [106] World Health Organization. 2015. World report on ageing and health. World Health Organization.
- [107] Kalia Orphanou, Jahna Otterbacher, Styliani Kleanthous, Khuyagbaatar Batsuren, Fausto Giunchiglia, Veronika Bogina, Avital Shulner Tal, Alan Hartman, and Tsvi Kuflik. 2022. Mitigating Bias in Algorithmic Systems—A Fish-eye View. Comput. Surveys 55, 5 (2022), 1–37.
- [108] Cecilia Panigutti, Alan Perotti, André Panisson, Paolo Bajardi, and Dino Pedreschi. 2021. FairLens: Auditing black-box clinical decision support systems. Information Processing & Management 58, 5 (2021), 102657.
- [109] Gordon Parker and Heather Brotchie. 2010. Gender differences in depression. International review of psychiatry 22, 5 (2010), 429-436.
- [110] Ignacio Perez-Pozuelo, Dimitris Spathis, Jordan Gifford-Moore, Jessica Morley, and Josh Cowls. 2021. Digital phenotyping and sensitive health data: Implications for data governance. *Journal of the American Medical Informatics Association* 28, 9 (2021), 2002–2008.
- [111] Dana Pessach and Erez Shmueli. 2022. A Review on Fairness in Machine Learning. ACM Computing Surveys (CSUR) 55, 3 (2022), 1–44.
 [112] Robert Rosenman, Vidhura Tennekoon, and Laura G Hill. 2011. Measuring bias in self-reported data. International Journal of Behavioural
- and Healthcare Research 2, 4 (2011), 320–332.
- [113] Sherry Ruan, Jacob O. Wobbrock, Kenny Liou, Andrew Ng, and James A. Landay. 2018. Comparing Speech and Keyboard Text Entry for Short Messages in Two Languages on Touchscreen Phones. Proc. ACM Interact. Mob. Wearable Ubiquitous Technol. 1, 4, Article 159 (jan 2018), 23 pages. https://doi.org/10.1145/3161187
- [114] Pedro Saleiro, Benedict Kuester, Loren Hinkson, Jesse London, Abby Stevens, Ari Anisfeld, Kit T Rodolfa, and Rayid Ghani. 2018. Aequitas: A bias and fairness audit toolkit. arXiv preprint arXiv:1811.05577 (2018).
- [115] Nithya Sambasivan, Shivani Kapania, Hannah Highfill, Diana Akrong, Praveen Paritosh, and Lora M Aroyo. 2021. "Everyone wants to do the model work, not the data work": Data Cascades in High-Stakes AI. In Proceedings of the 2021 CHI Conference on Human Factors in Computing Systems. 1–15.
- [116] William M Schultz, Heval M Kelli, John C Lisko, Tina Varghese, Jia Shen, Pratik Sandesara, Arshed A Quyyumi, Herman A Taylor, Martha Gulati, John G Harold, et al. 2018. Socioeconomic status and cardiovascular outcomes: challenges and interventions. *Circulation* 137, 20 (2018), 2166–2178.
- [117] Andrew D Selbst, Danah Boyd, Sorelle A Friedler, Suresh Venkatasubramanian, and Janet Vertesi. 2019. Fairness and abstraction in sociotechnical systems. In Proceedings of the conference on fairness, accountability, and transparency. 59–68.

- [118] Akbar Ali Septiandri, Marios Constantinides, Mohammad Tahaei, and Daniele Quercia. 2023. WEIRD FAccTs: How Western, Educated, Industrialized, Rich, and Democratic is FAccT?. In 2023 ACM Conference on Fairness, Accountability, and Transparency (FAccT '23). ACM. https://doi.org/10.1145/3593013.3593985
- [119] Farhana Shahid, Wasifur Rahman, M. Saifur Rahman, Sharmin Akther Purabi, Ayesha Seddiqa, Moin Mostakim, Farhan Feroz, Tanjir Rashid Soron, Fahmida Hossain, Nabila Khan, Anika Binte Islam, Nipi Paul, Ehsan Hoque, and A. B. M. Alim Al Islam. 2020. Leveraging Free-Hand Sketches for Potential Screening of PTSD. Proc. ACM Interact. Mob. Wearable Ubiquitous Technol. 4, 3, Article 94 (sep 2020), 22 pages. https://doi.org/10.1145/3411835
- [120] Muhammad Shahzad and Shaohu Zhang. 2018. Augmenting User Identification with WiFi Based Gesture Recognition. Proc. ACM Interact. Mob. Wearable Ubiquitous Technol. 2, 3, Article 134 (sep 2018), 27 pages. https://doi.org/10.1145/3264944
- [121] Kshitij Sharma, Evangelos Niforatos, Michail Giannakos, and Vassilis Kostakos. 2020. Assessing Cognitive Performance Using Physiological and Facial Features: Generalizing across Contexts. Proc. ACM Interact. Mob. Wearable Ubiquitous Technol. 4, 3, Article 95 (sep 2020), 41 pages. https://doi.org/10.1145/3411811
- [122] Taoran Sheng and Manfred Huber. 2020. Weakly Supervised Multi-Task Representation Learning for Human Activity Analysis Using Wearables. Proc. ACM Interact. Mob. Wearable Ubiquitous Technol. 4, 2, Article 57 (jun 2020), 18 pages. https://doi.org/10.1145/3397330
- [123] Chen-Hsuan (Iris) Shih, Naofumi Tomita, Yanick X. Lukic, Álvaro Hernández Reguera, Elgar Fleisch, and Tobias Kowatsch. 2020. Breeze: Smartphone-Based Acoustic Real-Time Detection of Breathing Phases for a Gamified Biofeedback Breathing Training. Proc. ACM Interact. Mob. Wearable Ubiquitous Technol. 3, 4, Article 152 (sep 2020), 30 pages. https://doi.org/10.1145/3369835
- [124] Michael W Sjoding, Robert P Dickson, Theodore J Iwashyna, Steven E Gay, and Thomas S Valley. 2020. Racial bias in pulse oximetry measurement. New England Journal of Medicine 383, 25 (2020), 2477–2478.
- [125] Genevieve Smith. 2020. What does "fairness" mean for machine learning systems? https://haas.berkeley.edu/wp-content/uploads/Whatis-fairness_-EGAL2.pdf
- [126] Dimitris Spathis, Ignacio Perez-Pozuelo, Soren Brage, Nicholas J Wareham, and Cecilia Mascolo. 2021. Self-supervised transfer learning of physiological representations from free-living wearable data. In *Proceedings of the Conference on Health, Inference, and Learning*. 69–78.
- [127] Brian Stasak, Dale Joachim, and Julien Epps. 2022. Breaking age barriers with automatic voice-based depression detection. IEEE Pervasive Computing 21, 2 (2022), 10–19.
- [128] Jie Su, Zhenyu Wen, Tao Lin, and Yu Guan. 2022. Learning Disentangled Behaviour Patterns for Wearable-Based Human Activity Recognition. Proc. ACM Interact. Mob. Wearable Ubiquitous Technol. 6, 1, Article 28 (mar 2022), 19 pages. https://doi.org/10.1145/3517252
- [129] Weigao Su, Daibo Liu, Taiyuan Zhang, and Hongbo Jiang. 2022. Towards Device Independent Eavesdropping on Telephone Conversations with Built-in Accelerometer. Proc. ACM Interact. Mob. Wearable Ubiquitous Technol. 5, 4, Article 177 (dec 2022), 29 pages. https: //doi.org/10.1145/3494969
- [130] Tony Sun, Andrew Gaut, Shirlyn Tang, Yuxin Huang, Mai ElSherief, Jieyu Zhao, Diba Mirza, Elizabeth Belding, Kai-Wei Chang, and William Yang Wang. 2019. Mitigating gender bias in natural language processing: Literature review. arXiv preprint arXiv:1906.08976 (2019).
- [131] The, U. S. Equal Employment Opportunity Commission (EEOC). 1979. Uniform Guidelines on employee selection procedures.
- [132] Wiebke Toussaint, Akhil Mathur, Aaron Yi Ding, and Fahim Kawsar. 2021. Characterising the Role of Pre-Processing Parameters in Audio-Based Embedded Machine Learning. In Proceedings of the 19th ACM Conference on Embedded Networked Sensor Systems (Coimbra, Portugal) (SenSys '21). Association for Computing Machinery, New York, NY, USA, 439–445. https://doi.org/10.1145/3485730.3493448
- [133] Niels van Berkel, Zhanna Sarsenbayeva, and Jorge Goncalves. 2023. The methodology of studying fairness perceptions in Artificial Intelligence: Contrasting CHI and FAccT. International Journal of Human-Computer Studies 170 (2023), 102954.
- [134] Ashish Vaswani, Noam Shazeer, Niki Parmar, Jakob Uszkoreit, Llion Jones, Aidan N Gomez, Łukasz Kaiser, and Illia Polosukhin. 2017. Attention is all you need. Advances in neural information processing systems 30 (2017).
- [135] Lev Velykoivanenko, Kavous Salehzadeh Niksirat, Noé Zufferey, Mathias Humbert, Kévin Huguenin, and Mauro Cherubini. 2022. Are Those Steps Worth Your Privacy? Fitness-Tracker Users' Perceptions of Privacy and Utility. Proc. ACM Interact. Mob. Wearable Ubiquitous Technol. 5, 4, Article 181 (dec 2022), 41 pages. https://doi.org/10.1145/3494960
- [136] Raghav H. Venkatnarayan and Muhammad Shahzad. 2018. Gesture Recognition Using Ambient Light. Proc. ACM Interact. Mob. Wearable Ubiquitous Technol. 2, 1, Article 40 (mar 2018), 28 pages. https://doi.org/10.1145/3191772
- [137] Mingyang Wan, Daochen Zha, Ninghao Liu, and Na Zou. 2022. In-Processing Modeling Techniques for Machine Learning Fairness: A Survey. ACM Transactions on Knowledge Discovery from Data (TKDD) (2022).
- [138] Liang Wang, Wen Cheng, Lijia Pan, Tao Gu, Tianheng Wu, Xianping Tao, and Jian Lu. 2018. SpiderWalk: Circumstance-Aware Transportation Activity Detection Using a Novel Contact Vibration Sensor. Proc. ACM Interact. Mob. Wearable Ubiquitous Technol. 2, 1, Article 42 (mar 2018), 30 pages. https://doi.org/10.1145/3191774
- [139] Lei Wang, Wei Li, Ke Sun, Fusang Zhang, Tao Gu, Chenren Xu, and Daqing Zhang. 2022. LoEar: Push the Range Limit of Acoustic Sensing for Vital Sign Monitoring. Proc. ACM Interact. Mob. Wearable Ubiquitous Technol. 6, 3, Article 145 (sep 2022), 24 pages. https://doi.org/10.1145/3550293

- 111:28 Anonymous, et al.
- [140] Xiyue Wang, Kazuki Takashima, Tomoaki Adachi, Patrick Finn, Ehud Sharlin, and Yoshifumi Kitamura. 2020. AssessBlocks: Exploring Toy Block Play Features for Assessing Stress in Young Children after Natural Disasters. Proc. ACM Interact. Mob. Wearable Ubiquitous Technol. 4, 1, Article 30 (mar 2020), 29 pages. https://doi.org/10.1145/3381016
- [141] Chatchai Wangwiwattana, Xinyi Ding, and Eric C. Larson. 2018. PupilNet, Measuring Task Evoked Pupillary Response Using Commodity RGB Tablet Cameras: Comparison to Mobile, Infrared Gaze Trackers for Inferring Cognitive Load. Proc. ACM Interact. Mob. Wearable Ubiquitous Technol. 1, 4, Article 171 (jan 2018), 26 pages. https://doi.org/10.1145/3161164
- [142] James Wexler, Mahima Pushkarna, Tolga Bolukbasi, Martin Wattenberg, Fernanda Viégas, and Jimbo Wilson. 2019. The what-if tool: Interactive probing of machine learning models. *IEEE transactions on visualization and computer graphics* 26, 1 (2019), 56–65.
- [143] Justin C. Wilson, Suku Nair, Sandro Scielzo, and Eric C. Larson. 2021. Objective Measures of Cognitive Load Using Deep Multi-Modal Learning: A Use-Case in Aviation. Proc. ACM Interact. Mob. Wearable Ubiquitous Technol. 5, 1, Article 40 (mar 2021), 35 pages. https://doi.org/10.1145/3448111
- [144] Blake Woodworth, Suriya Gunasekar, Mesrob I Ohannessian, and Nathan Srebro. 2017. Learning non-discriminatory predictors. In Conference on Learning Theory. PMLR, 1920–1953.
- [145] Chuxiong Wu, Xiaopeng Li, Lannan Luo, and Qiang Zeng. 2022. G2Auth: secure mutual authentication for drone delivery without special user-side hardware. In Proceedings of the 20th Annual International Conference on Mobile Systems, Applications and Services. 84–98.
- [146] Yadong Xie, Fan Li, Yue Wu, Song Yang, and Yu Wang. 2021. HearSmoking: Smoking detection in driving environment via acoustic sensing on smartphones. *IEEE Transactions on Mobile Computing* 21, 8 (2021), 2847–2860.
- [147] Chenhan Xu, Tianyu Chen, Huining Li, Alexander Gherardi, Michelle Weng, Zhengxiong Li, and Wenyao Xu. 2022. Hearing Heartbeat from Voice: Towards Next Generation Voice-User Interfaces with Cardiac Sensing Functions. In Proceedings of the 20th ACM Conference on Embedded Networked Sensor Systems. 149–163.
- [148] Chenhan Xu, Huining Li, Zhengxiong Li, Hanbin Zhang, Aditya Singh Rathore, Xingyu Chen, Kun Wang, Ming-chun Huang, and Wenyao Xu. 2021. CardiacWave: A MmWave-Based Scheme of Non-Contact and High-Definition Heart Activity Computing. Proc. ACM Interact. Mob. Wearable Ubiquitous Technol. 5, 3, Article 135 (sep 2021), 26 pages. https://doi.org/10.1145/3478127
- [149] Fengli Xu, Zongyu Lin, Tong Xia, Diansheng Guo, and Yong Li. 2020. SUME: Semantic-Enhanced Urban Mobility Network Embedding for User Demographic Inference. Proc. ACM Interact. Mob. Wearable Ubiquitous Technol. 4, 3, Article 98 (sep 2020), 25 pages. https: //doi.org/10.1145/3411807
- [150] Jie Xu, Yunyu Xiao, Wendy Hui Wang, Yue Ning, Elizabeth A Shenkman, Jiang Bian, and Fei Wang. 2022. Algorithmic fairness in computational medicine. *EBioMedicine* 84 (2022), 104250.
- [151] Wei Xu, ZhiWen Yu, Zhu Wang, Bin Guo, and Qi Han. 2019. AcousticID: Gait-Based Human Identification Using Acoustic Signal. Proc. ACM Interact. Mob. Wearable Ubiquitous Technol. 3, 3, Article 115 (sep 2019), 25 pages. https://doi.org/10.1145/3351273
- [152] Xuhai Xu, Xin Liu, Han Zhang, Weichen Wang, Subigya Nepal, Yasaman Sefidgar, Woosuk Seo, Kevin S Kuehn, Jeremy F Huckins, Margaret E Morris, et al. 2023. GLOBEM: Cross-Dataset Generalization of Longitudinal Human Behavior Modeling. Proceedings of the ACM on Interactive, Mobile, Wearable and Ubiquitous Technologies 6, 4 (2023), 1–34.
- [153] Xiangyu Xu, Jiadi Yu, and Yingying Chen. 2020. Leveraging acoustic signals for fine-grained breathing monitoring in driving environments. *IEEE Transactions on Mobile Computing* 21, 3 (2020), 1018–1033.
- [154] Joel Xue and Robert M Farrell. 2014. How can computerized interpretation algorithms adapt to gender/age differences in ECG measurements? Journal of Electrocardiology 47, 6 (2014), 849–855.
- [155] Shichao Yue, Yuzhe Yang, Hao Wang, Hariharan Rahul, and Dina Katabi. 2020. BodyCompass: Monitoring Sleep Posture with Wireless Signals. Proc. ACM Interact. Mob. Wearable Ubiquitous Technol. 4, 2, Article 66 (jun 2020), 25 pages. https://doi.org/10.1145/3397311
- [156] Hanbin Zhang, Chenhan Xu, Huining Li, Aditya Singh Rathore, Chen Song, Zhisheng Yan, Dongmei Li, Feng Lin, Kun Wang, and Wenyao Xu. 2019. PDMove: Towards Passive Medication Adherence Monitoring of Parkinson's Disease Using Smartphone-Based Gait Assessment. Proc. ACM Interact. Mob. Wearable Ubiquitous Technol. 3, 3, Article 123 (sep 2019), 23 pages. https://doi.org/10.1145/3351281
- [157] Hanbin Zhang, Li Zhu, Viswam Nathan, Jilong Kuang, Jacob Kim, Jun Alex Gao, and Jeffrey Olgin. 2021. Towards Early Detection and Burden Estimation of Atrial Fibrillation in an Ambulatory Free-Living Environment. Proc. ACM Interact. Mob. Wearable Ubiquitous Technol. 5, 2, Article 86 (jun 2021), 19 pages. https://doi.org/10.1145/3463503
- [158] Jingwen Zhang, Dingwen Li, Ruixuan Dai, Heidy Cos, Gregory A. Williams, Lacey Raper, Chet W. Hammill, and Chenyang Lu. 2022. Predicting Post-Operative Complications with Wearables: A Case Study with Patients Undergoing Pancreatic Surgery. Proc. ACM Interact. Mob. Wearable Ubiquitous Technol. 6, 2, Article 87 (jul 2022), 27 pages. https://doi.org/10.1145/3534578
- [159] Shibo Zhang, Yuqi Zhao, Dzung Tri Nguyen, Runsheng Xu, Sougata Sen, Josiah Hester, and Nabil Alshurafa. 2020. NeckSense: A Multi-Sensor Necklace for Detecting Eating Activities in Free-Living Conditions. Proc. ACM Interact. Mob. Wearable Ubiquitous Technol. 4, 2, Article 72 (jun 2020), 26 pages. https://doi.org/10.1145/3397313
- [160] Yunke Zhang, Fengli Xu, Tong Xia, and Yong Li. 2022. Quantifying the Causal Effect of Individual Mobility on Health Status in Urban Space. Proc. ACM Interact. Mob. Wearable Ubiquitous Technol. 5, 4, Article 193 (dec 2022), 30 pages. https://doi.org/10.1145/3494990

- [161] Cui Zhao, Zhenjiang Li, Han Ding, Wei Xi, Ting Liu, Ruowei Gui, and Jinsong Han. 2020. A fingertip profiled RF identifier. IEEE Transactions on Mobile Computing 21, 2 (2020), 392–407.
- [162] Pengyuan Zhou, Hengwei Xu, Lik Hang Lee, Pei Fang, and Pan Hui. 2022. Are You Left Out? An Efficient and Fair Federated Learning for Personalized Profiles on Wearable Devices of Inferior Networking Conditions. *Proc. ACM Interact. Mob. Wearable Ubiquitous Technol.* 6, 2, Article 91 (jul 2022), 25 pages. https://doi.org/10.1145/3534585

A ALTERNATIVE SEARCH QUERIES

In an effort to widen our scope, we assessed multiple alternative queries. Two indicative alternative options are shown in Figure 9. Specifically, we added the terms "device", "system", and "ubiquitous" in the query shown in 9a to try and capture literature beyond mobile and wearable computing. Yet, the query retrieved 523 articles, the same as the original query excluding these terms, showcasing the wide coverage of our initial query. Additionally, to capture literature across learning paradigms (beyond the frequently encountered paradigms of classification and regression), we added the terms "reinforcement learning", "representation learning", and "anomaly detection". This query returned four additional results, none of which complied with our screening and eligibility criteria. This is not surprising, given that our query was optimized for coverage, despite the large number of false positives returned. Overall, these efforts confirm the wide scope of our query, which was further validated by manual inspection, as described in Section 3.1.

(Abstract: ("device" OR "system" OR "ubiquitous" OR "mobile*" OR "wearable*" OR "smartwatch*" OR "smartphone*" OR "track*") OR Title: ("device" OR "system" OR "ubiquitous" OR "mobile*" OR "wearable*" OR "smartwatch*" OR "smartphone*" OR "track*") OR Keywords: ("device" OR "system" OR "ubiquitous" OR "mobile*" OR "wearable*" OR "smartwatch*" OR "smartphone*" OR "track*")) AND ("deep lea ning" OR "machine learning" OR "artificial intelligence" OR "classification" OR "regression") AND ("fair*" OR "bias*" OR "parity" OR "ethic*" OR "responsible AI" OR "RAI" OR "discriminat*" OR "non-discriminat*" OR "equal*" OR "inclusiv*" OR "transparen*" (a) Terms added: "device", "system", "ubiquitous" (Abstract: ("mobile*" OR "wearable*" OR "smartwatch*" OR "smartphone*" OR "track*") OR Title: ("mobile*" OR "wearable*" OR "smartwatch*" OR "smartphone*" OR "track*") OR Keywords: ("mobile*" OR "wearable*" OR "smartwatch*" OR "smartphone*" OR "track*")) AND ("deep learning" OR "machine learning" OR "artificial intelligence" OR "classification" OR "regression" OR "reinforcement learning" OR "representation learning" OR "anomaly detection")

AND ("fair*" OR "bias*" OR "parity" OR "ethic*" OR "responsible AI" OR "RAI" OR "discriminat*" OR "non-discriminat*" OR "equal*" OR "inclusiv*" OR "transparen*")

(b) Terms added: "reinforcement learning", "representation learning", "anomaly detection"

Fig. 9. Queries of wider scope retrieved an equal or almost equal number of papers from the IMWUT proceedings. The alternative search queries assessed are shown above, while the original query is discussed in Section 3.1.

Received 15 February 2023