Disentangling Writer and Character Styles for Handwriting Generation

Gang Dai¹^{*}, Yifan Zhang^{2*}, Qingfeng Wang¹, Qing Du¹, Zhuliang Yu¹, Zhuoman Liu³, Shuangping Huang^{1,4†}

¹South China University of Technology, ²National University of Singapore, ³The Hong Kong Polytechnic University, ⁴Pazhou Laboratory

eedaigang@mail.scut.edu.cn, yifan.zhang@u.nus.edu, eehsp@scut.edu.cn

Abstract

Training machines to synthesize diverse handwritings is an intriguing task. Recently, RNN-based methods have been proposed to generate stylized online Chinese characters. However, these methods mainly focus on capturing a person's overall writing style, neglecting subtle style inconsistencies between characters written by the same person. For example, while a person's handwriting typically exhibits general uniformity (e.g., glyph slant and aspect ratios), there are still small style variations in finer details (e.g., stroke length and curvature) of characters. In light of this, we propose to disentangle the style representations at both writer and character levels from individual handwritings to synthesize realistic stylized online handwritten characters. Specifically, we present the styledisentangled Transformer (SDT), which employs two complementary contrastive objectives to extract the style commonalities of reference samples and capture the detailed style patterns of each sample, respectively. Extensive experiments on various language scripts demonstrate the effectiveness of SDT. Notably, our empirical findings reveal that the two learned style representations provide information at different frequency magnitudes, underscoring the importance of separate style extraction. Our source code is public at: https://github.com/dailenson/SDT.

1. Introduction

As the oldest writing system, Chinese characters are widely used across Asian countries. When compared with Latin scripts, Chinese characters encompass an exceptionally vast lexicon (87,887 characters in GB18030-2022 charset) and have intricate structures composed of multiple strokes. Recently, the intriguing task of generating Chinese characters has garnered significant attention [14, 34, 45]. A promising approach to synthesising realistic handwritings is

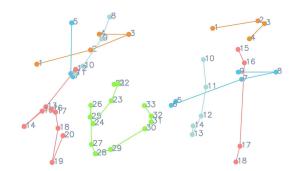


Figure 1. Illustration of two online handwritten Chinese characters, with each color representing a stroke. The increasing numbers indicate the writing order from the start to the end.

to progressively generate online characters (*i.e.*, the handwriting trajectory in a sequential format) [56]. As shown in Figure 1, online characters convey richer information (*e.g.*, the order of writing) and thus pave the way for various applications, including writing robots [55].

Our goal is to automatically generate online Chinese handwritings that not only correspond to specific textual content, but also emulate the calligraphic style of a given exemplar writer (e.g., glyph slant, shape, stroke length, and curvature). This task thus holds potential for a wide range of applications, such as font design and calligraphy education. A popular solution [25] is to extract style information from the provided stylized samples and merge it with the content reference. DeepImitator [61] concatenates the style vector obtained from a CNN encoder with a character embedding, which is then fed into the RNN decoder to generate stylized online characters. WriteLikeYou [43] adopts the largemargin softmax loss [49] to promote discriminative learning of style features. However, these methods mainly focus on the overall writing style, thus overlooking the detailed style inconsistencies (e.g., the highlighted regions in Figure 2)between characters produced by the same writer.

The observations mentioned above inspire us to disentangle style representations at the writer and character levels from the stylized handwritings. However, accurately cap-

^{*}Authors contributed equally.

[†]Corresponding author

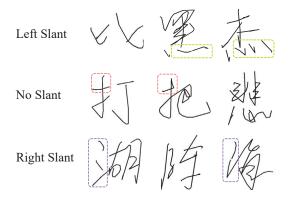


Figure 2. Handwritten character samples from three unique writers, with each row containing characters by the same person. Despite sharing similar overall handwriting styles (*e.g.*, glyph slant), subtle style differences (*e.g.*, stroke length, location, and curvature) can still be observed among them.

turing these two styles is a challenging task. To address this, we propose a style-disentangled Transformer (SDT) equipped with a dual-head style encoder. Specifically, we employ the contrastive learning framework [19] to guide each head in concentrating on writer-wise and characterwise styles, respectively. For the overall writer-wise style, we treat characters from the same writer as positive instances, and characters from different writers as negatives. This enables the encoder to learn the style commonalities among characters written by the same writer. Regarding the detailed character-wise style, we independently sample positive pairs within a character, and sample negative samples from other characters, as illustrated in Figure 3. Aggregating positive views of a character encourages the encoder to focus on the intricate character style patterns.

In addition, we introduce a content encoder for SDT to learn a textual feature with a global context. The two style representations, along with the textual feature, are then fed into a decoder that progressively generates online characters. Given that the output characters are in sequential form, we employ Transformer [48], a powerful sequence modeling architecture, as our backbone.

To extend SDT for generating offline Chinese handwrittings (*i.e.*, character images with stroke-width, *e.g.*, Figure 12 to 16 in Appendix), we further propose an offline-tooffline generation framework. We first use SDT to generate online characters with significant shape changes, and then decorate them with stroke width, ink-blot effects, *etc.* This enables us to generate authentic offline handwritings. For more details, please refer to Appendix A.4.

We summarize our contributions in three key aspects:

• We are the first to disentangle two style representations (*i.e.*, writer-wise and character-wise) for enhancing Chinese handwriting generation. Our findings show that the former focuses more on low-frequency information, while the latter captures higher frequencies.

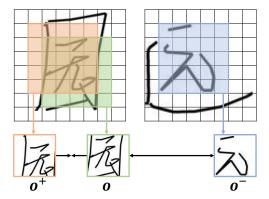


Figure 3. In this two-character example, we independently sample the positive pair, *i.e.*, o and o^+ , within the first character, while the negative o^- is sampled from another character. Our sampling strategy randomly selects a small subset of patches, following a uniform distribution.

- We introduce a novel online character generation method, i.e., SDT. Extensive experiments on handwriting datasets in Chinese, English, Japanese, and Indic scripts demonstrate its effectiveness and superiority.
- Building on the SDT, we further develop an offlineto-offline framework that can produce more plausible offline handwritten Chinese characters, as evidenced in Appendix A.4.

2. Related Work

Handwriting generation. Various style-content disentangling methods [2, 12, 25, 29, 35] have been proposed to generate handwritings with arbitrary styles. These methods assume that reference samples can be decomposed into style and content spaces. They disentangle calligraphic styles from reference samples and recombine them with specific textual content for controllable style synthesis. For instance, DeepWriting [2] adopts RNNs to extract the style vectors from online handwritings, and then combines them with character embeddings for synthesizing stylized online handwritings. However, it typically over-smooths the styles of distinct letters and loses key details, since its extracted style vectors are letter-independent [29].

DSD [29] addresses the over-smooth problem by segmenting online handwritten words into isolated letters and encoding them into global and letter-specific style vectors, improving synthetic handwriting quality. Compared with it, our method can explicitly capture more fine-grained details (*e.g.*, stroke length, location and curvature), which are more difficult to obtain. Besides, these methods [2, 29, 47] rely on extra fine annotations to segment input cursive scripts, while our SDT need not. Recently, HWT [6] uses a vanilla Transformer encoder for style pattern extraction. However, these methods [2, 6, 12, 25, 29] rely on complex content references, such as recurrent embeddings and letter-wise filter maps. SLOGAN [35] addresses this issue by extracting textual contents from easily obtainable printed images, but it struggles with generalizing to unseen handwriting styles due to the fixed writer ID. In contrast, our SDT effectively obtains content and style information, and thus can synthesize characters with arbitrary styles well.

Regarding handwritten Chinese characters, several attempts [7, 22, 27] use GANs to generate Chinese handwriting images, but always result in characteristic artifacts. Drawing [56] and FontRNN [44] adopt RNNs, but they cannot flexibly control the handwriting styles. In addition, DeepImitator [61] and WriteLikeYou [43] propose stylecontrolled generation using style representations from offline images [61] or online trajectories [43]. Unlike these methods [43,61] that only extract an overall writer style, our SDT captures both writer and character-level styles, significantly improving the performance of handwriting imitation.

Contrastive learning. Contrastive learning [19, 57] has been widely used in various fields [13, 40, 41, 46, 58, 59]. Some image translation studies [20, 39] use contrastive learning to enhance natural image generation quality, encouraging content preservation during transfer. Unlike these methods [20, 39], our SDT aligns independently sampled patches from the same input, aiming to improve style representations of handwritings.

3. Method

Problem statement. We aim to synthesize stylized online handwritings with conditional content and style. Given a content image I and a set of style images $X_s = \{x_s^i\}_{i=1}^K$, randomly sampled from a writer w_s , we aim to generate an online handwritten Chinese character \hat{Y}_s that reflects the calligraphic style of w_s and retains the textual content of I. The key challenge lies in obtaining discriminative style representations from a limited number of stylized samples.

To address this task, inspired by our observations (cf. Figure 2) of the *overall uniformity* (*i.e.*, writer-wise style) and *inconsistent details* (*i.e.*, character-wise style), we propose to disentangle the style of exemplar writers into overall and detailed styles for enhancing handwriting imitation performance. To achieve this, we introduce a new style-disentangled Transformer (SDT) approach to decouple the two styles from individual handwritings. The overall scheme of SDT is presented below.

3.1. Overall Scheme

As shown in Figure 4, SDT consists of a dual-head style encoder, a content encoder, and a Transformer decoder. The style encoder (cf. Section 3.2) is designed to learn the writer-wise and character-wise styles. It firstly extracts rich calligraphic style patterns from reference style examples X_s via a sequential combination of a CNN and a Transformer

encoder, followed by the writer and glyph heads to disentangle the writer-wise and character-wise styles from the extracted style patterns. To this end, we propose two contrastive objectives, WriterNCE \mathcal{L}_{wri} and GlyphNCE \mathcal{L}_{gly} , to encourage the encoder to learn the two styles, respectively. Specifically, \mathcal{L}_{wri} maximizes the mutual information between character instances belonging to the same writer, while \mathcal{L}_{gly} associates the positive pair independently sampled from the same character. Guided by \mathcal{L}_{wri} and \mathcal{L}_{gly} , the writer and glyph heads can acquire discriminative writerwise and character-wise style features, respectively.

The content encoder uses a standard Resnet18 [21] as the CNN backbone to learn the compact feature map $q_{map} \in \mathbb{R}^{h \times w \times c}$ from a content reference *I*, and feeds the flattened feature patches into a Transformer encoder to extract the textual content representation $q \in \mathbb{R}^{d \times c}$, where $d = h \times w$ and *c* is the channel dimension. Benefiting from the strong capability of Transformer to capture long-range dependencies between feature patches, the content encoder expects an informative content feature *q* with a global context.

After the two encoders, a multi-layer Transformer decoder (cf. Section 3.3) is used to synthesize \hat{Y}_s in an autoregressive fashion, conditioned on the two style representations and the content feature. This decoder is supervised by the pen moving prediction loss \mathcal{L}_{pre} and pen state classification loss \mathcal{L}_{cls} .

To summarize, the overall training objective of SDT combines all four loss functions:

$$\mathcal{L} = \mathcal{L}_{wri} + \mathcal{L}_{gly} + \mathcal{L}_{pre} + \lambda \mathcal{L}_{cls}, \tag{1}$$

where λ serves as a trade-off factor. Each component of our SDT is detailed in the following Section 3.2 and Section 3.3.

3.2. Dual-head Style Encoder

As illustrated in Figure 2, there are two distinct styles in a person's handwriting: writer-wise and character-wise styles. We propose a dual-head style encoder to obtain the two style representations. As shown in Figure 4, the input $X = \{x^i\}_{i=1}^K$ is firstly encoded by ResNet18 to obtain a sequence of feature maps $F_m = \{f_m^i\}_{i=1}^K \in \mathbb{R}^{K \times h \times w \times c}$. Next, we flatten the spatial dimension of each feature map to obtain feature sequences $F = \{f^i\}_{i=1}^K \in \mathbb{R}^{K \times d \times c}$. These feature sequences are then fed into a Transformer encoder to extract more informative feature sequences $Z = \{z^i\}_{i=1}^K \in$ $\mathbb{R}^{K \times d \times c}$. Finally, we use the two heads, built on selfattention [48], to further disentangle Z into the writer-wise style representations $E = \{e^i\}_{i=1}^K \in \mathbb{R}^{K \times d \times c}$ via \mathcal{L}_{wri} and the character-wise counterparts $G = \{g^i\}_{i=1}^K \in \mathbb{R}^{K \times d \times c}$ via \mathcal{L}_{aly} , respectively. We next detail the two contrastive learning objectives as follows.

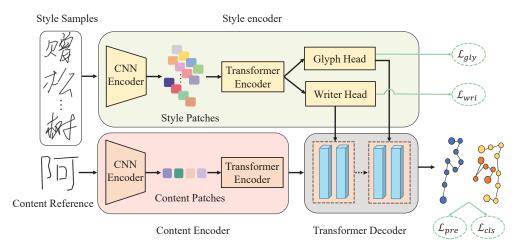


Figure 4. Overview of the proposed method. Our SDT consists of a dual-head style encoder, a content encoder and a Transformer decoder. The writer-wise and character-wise style representations extracted by style encoder and the learned content feature are fed into the Transformer decoder to progressively generate online handwritings. We utilize the WriterNCE \mathcal{L}_{wri} and GlyphNCE \mathcal{L}_{gly} to guide the two heads for learning the corresponding styles. \mathcal{L}_{pre} and \mathcal{L}_{cls} denote the pen moving prediction and state classification loss, respectively.

3.2.1 Writer-wise Contrastive Learning

To explicitly encourage the writer head to learn the writerwise style, we propose to learn a feature space where the style features from the same writer are closer than those from different writers. The intuition is that one person's handwritings consistently exhibit similar style information, which can serve as a crucial clue for distinguishing writers. To this end, we take characters written by the same person as positive pairs and those from different writers as negative samples, and develop a new WriterNCE loss for writer-wise style learning.

Specifically, let $j \in M = \{1, ..., N\}$ be the index of an element within a mini-batch and let $A(j) = M \setminus \{j\}$ be other indices distinct from j, where N is the batch size. Given a writer-wise style feature e_j belonging to writer w_j as the anchor, we denote its in-batch positive sample set as $P(j) = \{p \in A(j) : w_p = w_j\}$ and its negative set as $A(j) \setminus P(j)$. The WriterNCE loss is formulated as follows:

$$\mathcal{L}_{wri} = \frac{-1}{N} \sum_{j \in M} \frac{1}{|P(j)|} \sum_{p \in P(j)} \log \frac{\exp\left(\sin\left(e_j, e_p\right)/\tau\right)}{\sum_{a \in A(j)} \exp\left(\sin\left(e_j, e_a\right)/\tau\right)}$$
(2)

where $\sin(e_j, e_p) = f_1(e_j)^{\top} f_1(e_p)$, τ is a temperature parameter and $f_1(\cdot)$ is a multi-layer perceptron (MLP) that projects features to a ℓ_2 -normalized feature space where \mathcal{L}_{wri} is applied.

3.2.2 Character-wise Contrastive Learning

Compared with the overall writer-wise style, character-wise style differences often exist in the fine details of distinct characters, e.g., stroke length and curvature (cf. Figure 3). Inspired by this, we aim to maximize the mutual informa-

tion between diverse views of a character, thereby enforcing the glyph head to learn the character-wise style. As strokes are distributed across arbitrary spatial locations in character images, we propose to capture stroke details via contrastive learning, by randomly selecting a small subset of patches following a uniform distribution. Specifically, we conduct sampling over the sequential patch tokens obtained from the glyph head.

Given character-wise style features $\{g_j\}_{j=1}^B \in \mathbb{R}^{B \times d \times c}$ extracted from B characters, we sample a positive patch pair (*i.e.*, $o \in \mathbb{R}^{n \times c}$ and $o^+ \in \mathbb{R}^{n \times c}$) from the same randomly selected g, and B-1 negative patches $\{o_j^-\}_{j=1}^{B-1}$ from the remaining B-1 style features. Here, the number of sampled patch tokens is $n = d \cdot \alpha$, where α is the sampling ratio. The GlyphNCE loss is formulated as:

$$\mathcal{L}_{gly} = -\log \frac{\exp\left(\sin\left(o, o^{+}\right)/\tau\right)}{\exp\left(\sin(o, o^{+})/\tau\right) + \sum_{j=1}^{B-1} \exp\left(\sin\left(o, o_{j}^{-}\right)/\tau\right)}$$
(3)

where $\sin(o, o^+) = f_2(o)^\top f_2(o^+)$, and $f_2(\cdot)$ is an MLP with the same structure as $f_1(\cdot)$.

3.3. Transformer Decoder for Handwriting

The goal of the Transformer decoder is to progressively generate realistic online characters, denoted as \hat{Y} , based on the global content feature q and the obtained style representations (*i.e.*, $E = \{e^i\}_{i=1}^K$ and $G = \{g^i\}_{i=1}^K$). As each online character consists of numerous points (*i.e.*, $\hat{Y} = \{\hat{y}_j\}_{j=1}^L$, with L being the total number of points; see more details in Appendix A.10), the decoder faces the challenge of effectively integrating content and style features to accurately depict all points of the character. To address this challenge, we propose to fuse q, E and H within the multihead attention layers of our Transformer decoder. As shown

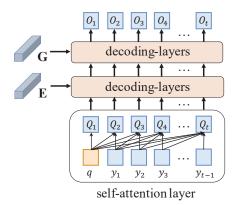


Figure 5. Illustration of the fusion of the style information in our Transformer decoder. At each time step, the query vector is first encoded from the content feature q and previous points $\{y_j\}_{j=1}^{t-1}$. Then, it successively attends to the writer-wise and character-wise style features (*i.e.*, E and G) for adaptively aggregating style information, which is finally decoded into the current-step output.

in Figure 5, E and H serve as the key/value vectors, while Q serves as the query vector that successively attends to E and G to aggregate style information.

During training, at any decoding step t, we take q as the initial point. As shown in Figure 5, we apply selfattention to the point sequence, *i.e.* the content context $[q, y_1, ..., y_{t-1}]$, to obtain the query vector $Q_t \in \mathbb{R}^c$. Here, the ground-truth points $\{y_j\}_{j=1}^{t-1}$ are used to accelerate model convergence in training [43, 51]. Subsequently, Q_t attends to E and G over the subsequent decoding layers to adaptively aggregate style information, ultimately generating the output $O_t \in \mathbb{R}^{6R+3}$. The output with 6R + 3 logits is then used to generate the pen moving $(\Delta \hat{u}_t, \Delta \hat{v}_t)$ and the pen state $(\hat{m}_t^1, \hat{m}_t^2, \hat{m}_t^3)$. Specifically, we use a Gaussian mixture model (GMM) [17] with R bivariate normal distributions to predict the pen moving, with each normal distribution containing 6 parameters. Moreover, we use the other 3 logits to generate the pen state. The training loss for supervising the decoder comprises two parts: the pen movement prediction loss $\mathcal{L}_{pre}(\Delta \hat{u}_t, \Delta \hat{v}_t)$, and the pen state classification loss $\mathcal{L}cls\left(\hat{m}_{t}^{1}, \hat{m}_{t}^{2}, \hat{m}_{t}^{3}\right)$. Please refer to Appendix A.11 for more details of these losses.

The inference phase is different from the training phase, where the ground truth y is not available at test time. Instead, we take the generated points $\{\hat{y}_j\}_{j=1}^{t-1}$ as the input of the step t, and combine them with q, E, and G to predict the next point \hat{y}_t . Such a process repeats until a pen-end state $(\hat{m}_{t-1}^3=1)$ is received.

4. Experiments

4.1. Chinese handwriting generation

Dataset. To evaluate SDT in generating Chinese handwritings, we use CASIA-OLHWDB (1.0-1.2) [33] for model

training and ICDAR-2013 competition database [54] for testing. The training set consists of about 3.7 million online Chinese handwritten characters produced by 1,020 writers, while the test set contains 60 writers, with each contributing 3,755 most frequently used characters set of GB2312-80. Following [18], we use the Ramer–Douglas–Peucker algorithm [10] with a parameter of $\epsilon = 2$ to remove redundant points of characters, leading to an average sequence length of 50. Following [61], we render offline style references using coordinate points of online characters, and each style sample is randomly sampled from the target-writer handwritings during inference, as shown in Figure 4. For content images, we use the popular average Chinese font [24].

Evaluation metrics. We use Dynamic Time Warping (DTW) [5,8], an elastic matching technique for aligning the given two sequences, to calculate the distance between the generated and real characters. Moreover, we use Content Score [61] to measure the structure correctness of generated characters, and adopt Style Score [43] to quantify the style similarity between the generated and real handwritings. We also conduct user preference studies to quantify the subjective quality of the output characters. More details are provided in Appendix A.1.1.

Implementation details. We set the number of the style reference to K = 15, and resize the reference style and content images to 64×64 . Moreover, each Transformer encoder contains 2 self-attention layers, while the Transformer decoder has 4 layers for obtaining style representations (2 for writer-wise and 2 for character-wise). Following the original Transformer [48], each Transformer layer contains the multi-head attention with c = 512 dimensional states and 8 attention heads. Contrary to HWT [6], where F is concatenated before the Transformer encoder, we process each feature sequence $f \in F$ individually. Moreover, we apply sinusoidal positional encoding [48] to input tokens before feeding them to the Transformer encoder and decoder. For training, we first pre-train the content encoder with 138k iterations (batch size of 256) for character classification on training samples and then train the whole model with 148k iterations (batch size of 128), on a single RTX3090 GPU. The optimizer is Adam [26, 62], with a learning rate of 0.0002 and gradient clipping of 5.0. The sampling ratio α is determined through a search over 0.25, 0.5, 0.75, 1.00, and 0.25 is chosen. Following [43], we set $\lambda = 2$. Further implementation details are provided in Appendix A.1.2.

Compared methods. We compare our proposed SDT with state-of-the-art online Chinese character generation methods, *i.e.* Drawing [56], FontRNN [44], DeepImitator [61], and WriteLikeYou [43]. To ensure a fair comparison, we re-implement Drawing and FontRNN by adding the style branch of DeepImitator [61], enabling them to achieve arbitrary stylized character generation. To adapt Write-LikeYou [43] to handle images, we update its encoder to

Figure 6. Comparisons with the state-of-the-art methods for online Chinese handwriting generation. The red and blue boxes highlight failures of style imitation and structure preservation, respectively. WriteLi. indicates the WriteLikeYou-v2. The green boxes highlight comparisons between the fine details of targets and generated characters.

Table 1. Comparisons with state-of-the-art methods on Chinese dataset. See more results of WriteLikeYou [43] in Appendix A.6.

Method	Style Score ↑	Content Score ↑	$\text{DTW}\downarrow$	User Prefer. (%) ↑		
Drawing [56]	35.83	78.15	1.1813	3.53		
FontRNN [44]	46.14	92.18	1.0448	7.07		
DeepImitator [61]	50.67	90.92	1.0622	7.99		
WriteLikeYou-v1 [43]	71.09	93.89	0.9832	11.67		
WriteLikeYou-v2 [43]	72.37	96.44	0.9289	13.07		
SDT(Ours)	94.50	97.04	0.8789	56.67		

create two new variants: WriteLikeYou-v1 (*i.e.*, CNN encoder [61]) and WriteLikeYou-v2 (*i.e.*, the same CNN-Transformer encoder as our SDT), based on the released official code¹. More details are available in Appendix A.1.3. **Quantitative comparison**. Quantitative results are in Table 1, revealing that SDT outperforms other methods across all evaluation metrics. Notably, SDT surpasses the second-best method by a significant 22.13% margin in Style Score, demonstrating the proposed method's exceptional style imitation performance.

Qualitative comparison. We visualize the generated samples of each method in Figure 6, which intuitively explains the significant superiority of SDT in the user preference study. In Figure 6, Drawing [56] generates the least satisfactory results, often producing unreadable characters. FontRNN [44] and DeepImitator [61] occasionally synthesize unpleasant stroke paddings, and WriteLikeYou [43] struggles with generating complex characters regarding style mimicry. In contrast, our method yields higher-quality results, particularly in recovering fine character details.

Table 2. Ablation study. Here, we further use FID to measure the distance between generated and real samples for each writer separately, and finally average them.

writer-wise	character-wise	Gen	erated Sar	nples	Style Score↑	FID↓	DTW↓
		饭	备平	駒	85.52	27.75	0.8941
\checkmark		佩	南军	朝	91.38	26.38	0.8841
	\checkmark	倾	解	南	90.31	26.89	0.8803
\checkmark	\checkmark	倾	解	朝	94.50	25.46	0.8789
Grou	倾	解	朝				

4.2. Analysis

In this section, we assess the impact of the two learned style features and that of the style inputs. We also analyze the effect of the sampling ratio α , and discuss the combination strategies in the Transformer decoder in Appendix A.5. Besides, we discuss failure cases in Appendix A.7.

Quantitative evaluation of two style representations. We ablate the effects of the two extracted style representations in Table 2. The findings include: (1) Both style representations enhance the quality of generated outcomes in all evaluation metrics, particularly in terms of Style Score, improving by 4.79% and 5.86%, respectively. (2) Combining the two style features further boosts model performance across all evaluation metrics, suggesting that the extracted styles are complementary. Moreover, the order in which the two style features are input into the Transformer decoder has no significant impact on Style Score (93.72% vs. 94.50%).

Qualitative comparison between two style representations. To further analyze the differences between the

https://github.com/ShusenTang/WriteLikeYou

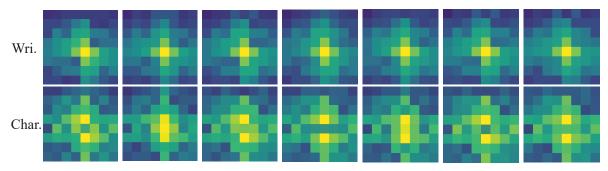


Figure 7. Spectrum analysis of two style representations. We provide frequency magnitude visualizations belonging to 7 writers, where the top row shows the writer-wise style while the bottom represents the character-wise one. Each spectrum map is averaged over 100 character samples written by the same person. The brighter the color, the larger the magnitude. A pixel farther from the center means a higher frequency [37]. We find that the writer-wise style representations capture more low-frequency information, while character-wise style representations capture more high-frequency information.

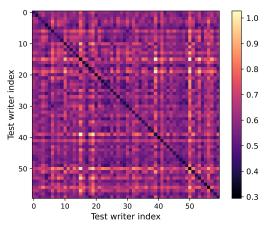


Figure 8. The heat map of the DTW matrix. The dark diagonal indicates that the generated characters still own a higher similarity even using different X_s belonging to the same writer.

two styles, we resize the output patch tokens representing the two styles to feature maps, respectively, and visualize their frequency magnitudes in Figure 7. We find that character-wise style features capture more high-frequency information, whereas writer-wise features mainly focus on low-frequency information. According to [9], the highfrequency information in an image usually captures fine details while the low frequencies contain the overall part of objects. This finding supports our motivation that the writer head helps to imitate the overall style (*e.g.*, glyph slant), while the glyph head captures the detailed style (*e.g.*, stroke curvature), as shown in Table 2.

Effect of using different style inputs. As mentioned in [43], given different style inputs X_s belonging to the same writer w_s , the imitation model may generate inconsistent characters. To evaluate the effect of different style inputs, we conduct two independent experiments using different X_s based on the same model. Following [43], we use the model to generate 200 characters for each writer in the test set. We then calculate the DTW distance between corre-

Table 3. Quantitative evaluations of our SDT and competitors on Japanese, Indic, and English datasets.

Datasets	Methods	Content Score \uparrow	$\text{DTW}\downarrow$
	Drawing [56]	50.74	1.4657
Iononaca	DeepImitator [61]	53.20	1.2564
Japanese	WriteLikeYou-v2 [43]	85.61	1.2066
	SDT(Ours)	91.31	1.1289
	Drawing [56]	2.34	9.8230
Indic	DeepImitator [61]	4.13	6.7421
Indic	WriteLikeYou-v2 [43]	13.19	4.5130
	SDT(Ours)	97.22	0.7075
	Drawing [56]	79.14	1.8519
E. B.L	DeepImitator [61]	76.53	1.6460
English	WriteLikeYou-v2 [43]	84.41	1.6215
	SDT(Ours)	85.52	1.6048

sponding characters individually and average them according to the writer index (see Appendix A.1.4 for more details) to get a DTW square matrix. The resulting DTW square matrix is visualized in Figure 8. The dark diagonal in Figure 8 suggests that the generated characters maintain a high degree of similarity even when using different X_s belonging to the same writer, demonstrating that our SDT can generate consistent results from various style inputs.

4.3. Applications to Other Languages

Japanese handwriting generation. For the Japanese handwriting generation task, we conduct experiments on TUAT HANDS [36] database (see more details in Appendix A.1.5) to evaluate the effectiveness of our method. Figure 9 (a) and Table 3 verify the effectiveness of SDT for Japanese handwriting generation. Specifically, from Table 3, we observe that our SDT outperforms all compared methods in terms of two quantitative metrics, indicating that SDT performs well in multiple languages. Furthermore, we provide additional evaluation metrics in Appendix A.8.

Figure 9. Comparisons with the competitors for online handwriting generation on various scripts. WriteLi. indicates WriteLikeYou-v2.

Indic handwriting generation. We evaluate our method on the Indic handwriting generation task based on the Tamil² dataset. It is worth noting that Indic handwriting generation presents a more significant challenge, as Indic characters contain more trajectory points than Chinese, Japanese, and English scripts (i.e., 88 vs. 68, 50, 30 on average; see Appendix A.1.5 for more dataset information). We compare our method with other approaches on the official test set in terms of Content Score and Dynamic Time Warping (DTW). As shown in Table 3, we find that our SDT significantly outperforms the second-best method in terms of the two quantitative metrics, achieving an 84.03% higher Content Score and a 3.8055 lower DTW. This indicates that our SDT can handle handwritten characters with a large number of points (averaging 88) and ensure the quality of synthetic samples, as illustrated in Figure 9 (b). The potential advantages of our SDT are: (1) The improved style representations extracted by our SDT prevent the collapse of generated characters. (2) Our Transformer decoder facilitates long-distance dependence between trajectory points. We provide more experimental analysis in Appendix A.9.

English handwriting generation. To evaluate our method in generating English handwritings, we collect all of the English samples from the symbol part of CASIA-OLHWDB(1.0-1.2) [33] and ICDAR-2013 competition database [54] (see more details in Appendix A.1.5). Similarly, we use Content Score and DTW as evaluation metrics. As shown in Figure 9 (c), we find that all methods achieve sound and comparable performance. One reason for this is that the English script contains fewer character classes and a smaller number of trajectory points (averaging 30), making

their imitation easier compared to other scripts. Nevertheless, our SDT still outperforms other methods by a small margin in terms of both Content Score and DTW, as shown in Table 3. Moreover, we observe that corresponding uppercase and lowercase letters sometimes exhibit subtle interclass differences (*e.g.*, O vs. o), which leads our SDT to achieve a relatively low Content Score.

5. Conclusion

In this paper, we have proposed a novel method, named style-disentangled Transformer (SDT), to synthesize realistic and diverse online handwritings. SDT enhances imitation performance by disentangling the writer-wise and character-wise style representations from individual handwriting samples. For the writer-wise style, we group characters from the same writer and separate those from different writers, promoting SDT's ability to learn uniformity in individual handwritings. For the character-wise style, we maximize the mutual information between the distinct views of a character. Moreover, we extend SDT and introduce an offline-to-offline framework for improving the generation quality of offline Chinese handwritings. Promising results on various language scripts verify the effectiveness of our SDT. Although primarily designed for handwriting generation, SDT still holds the potential for extension to other generative tasks, such as font generation.

Acknowledgments This research is partially supported by NSFC (Grant No.62176093, 61673182), Key Realm R&D Program of Guangzhou (No.202206030001), Guangdong Basic and Applied Basic Research Foundation (No.2021A1515012282) and Guangdong Provincial Key Laboratory of Human Digital Twin (2022B1212010004).

 $^{^{2}\}mathrm{http}$: / / lipitk . sourceforge . net / datasets / tamilchardata.htm

References

- Emre Aksan, Thomas Deselaers, Andrea Tagliasacchi, and Otmar Hilliges. Cose: Compositional stroke embeddings. In Advances in Neural Information Processing Systems, pages 10041–10052, 2020. 14
- [2] Emre Aksan, Fabrizio Pece, and Otmar Hilliges. Deepwriting: Making digital ink editable via deep generative modeling. In *Proceedings of the 2018 CHI Conference on Human Factors in Computing Systems*, pages 1–14, 2018. 2
- [3] Samaneh Azadi, Matthew Fisher, Vladimir G Kim, Zhaowen Wang, Eli Shechtman, and Trevor Darrell. Multi-content gan for few-shot font style transfer. In *Computer Vision and Pattern Recognition*, pages 7564–7573, 2018. 14
- [4] Yoshua Bengio, Patrice Simard, and Paolo Frasconi. Learning long-term dependencies with gradient descent is difficult. *IEEE Transactions on Neural Networks*, pages 157– 166, 1994. 13
- [5] Donald J Berndt and James Clifford. Using dynamic time warping to find patterns in time series. In ACM SIGKDD International Conference on Knowledge Discovery and Data Mining Workshop, 1994. 5
- [6] Ankan Kumar Bhunia, Salman Khan, Hisham Cholakkal, Rao Muhammad Anwer, Fahad Shahbaz Khan, and Mubarak Shah. Handwriting transformers. In *International Conference on Computer Vision*, pages 1086–1094, 2021. 2, 5, 14, 17
- [7] Bo Chang, Qiong Zhang, Shenyi Pan, and Lili Meng. Generating handwritten chinese characters using cyclegan. In Winter Conference on Applications of Computer Vision, pages 199–207, 2018. 3
- [8] Zhounan Chen, Daihui Yang, Jinglin Liang, Xinwu Liu, Yuyi Wang, Zhenghua Peng, and Shuangping Huang. Complex handwriting trajectory recovery: Evaluation metrics and algorithm. In Asian Conference on Computer Vision, pages 1060–1076, 2022. 5
- [9] James W Cooley, Peter AW Lewis, and Peter D Welch. The fast fourier transform and its applications. *IEEE Transactions on Education*, 12(1):27–34, 1969. 7
- [10] David H Douglas and Thomas K Peucker. Algorithms for the reduction of the number of points required to represent a digitized line or its caricature. *Cartographica: the international journal for geographic information and geovisualization*, pages 112–122, 1973. 5
- [11] Sharon Fogel, Hadar Averbuch-Elor, Sarel Cohen, Shai Mazor, and Roee Litman. Scrabblegan: Semi-supervised varying length handwritten text generation. In *Computer Vision* and Pattern Recognition, pages 4324–4333, 2020. 14
- [12] Ji Gan and Weiqiang Wang. Higan: Handwriting imitation conditioned on arbitrary-length texts and disentangled styles. In AAAI Conference on Artificial Intelligence, pages 7484– 7492, 2021. 2
- [13] Tianyu Gao, Xingcheng Yao, and Danqi Chen. Simcse: Simple contrastive learning of sentence embeddings. In *Empirical Methods in Natural Language Processing*, pages 6894– 6910, 2021. 3
- [14] Yue Gao, Yuan Guo, Zhouhui Lian, Yingmin Tang, and Jianguo Xiao. Artistic glyph image synthesis via one-stage few-

shot learning. ACM Transactions on Graphics, 38(6):1–12, 2019. 1

- [15] Ian Goodfellow, Jean Pouget-Abadie, Mehdi Mirza, Bing Xu, David Warde-Farley, Sherjil Ozair, Aaron Courville, and Yoshua Bengio. Generative adversarial nets. In Advances in Neural Information Processing Systems, pages 2672–2680, 2014. 14
- [16] Alex Graves. Long Short-Term Memory. Springer Berlin Heidelberg, 2012. 15
- [17] Alex Graves. Generating sequences with recurrent neural networks. Arxiv, 2013. 5, 14
- [18] David Ha and Douglas Eck. A neural representation of sketch drawings. In *International Conference on Learning Representations*, 2018. 5, 12
- [19] Raia Hadsell, Sumit Chopra, and Yann LeCun. Dimensionality reduction by learning an invariant mapping. In *Computer Vision and Pattern Recognition*, pages 1735–1742, 2006. 2, 3
- [20] Junlin Han, Mehrdad Shoeiby, Lars Petersson, and Mohammad Ali Armin. Dual contrastive learning for unsupervised image-to-image translation. In *Computer Vision and Pattern Recognition*, pages 746–755, 2021. 3
- [21] Kaiming He, Xiangyu Zhang, Shaoqing Ren, and Jian Sun. Deep residual learning for image recognition. In Proceedings of the IEEE conference on computer vision and pattern recognition, pages 770–778, 2016. 3, 13
- [22] Hongxiang Huang, Daihui Yang, Gang Dai, Zhen Han, Yuyi Wang, Kin-Man Lam, Fan Yang, Shuangping Huang, Yongge Liu, and Mengchao He. Agtgan: Unpaired image translation for photographic ancient character generation. In ACM International Conference on Multimedia, pages 5456– 5467, 2022. 3
- [23] Yaoxiong Huang, Mengchao He, Lianwen Jin, and Yongpan Wang. Rd-gan: few/zero-shot chinese character style transfer via radical decomposition and rendering. In *European Conference on Computer Vision*, pages 156–172, 2020. 14
- [24] Yue Jiang, Zhouhui Lian, Yingmin Tang, and Jianguo Xiao. Scfont: Structure-guided chinese font generation via deep stacked networks. In AAAI conference on Artificial Intelligence, pages 4015–4022, 2019. 5, 14
- [25] Lei Kang, Pau Riba, Yaxing Wang, Marçal Rusinol, Alicia Fornés, and Mauricio Villegas. Ganwriting: contentconditioned generation of styled handwritten word images. In *European Conference on Computer Vision*, pages 273– 289, 2020. 1, 2, 14, 17, 18, 19, 20, 21
- [26] Diederik P Kingma and Jimmy Ba. Adam: A method for stochastic optimization. In *International Conference on Learning Representations*, 2015. 5
- [27] Weirui Kong and Bicheng Xu. Handwritten chinese character generation via conditional neural generative models. In Advances in Neural Information Processing Systems, pages 4–7, 2017. 3
- [28] Yuxin Kong, Canjie Luo, Weihong Ma, Qiyuan Zhu, Shenggao Zhu, Nicholas Yuan, and Lianwen Jin. Look closer to supervise better: One-shot font generation via componentbased discriminator. In *Computer Vision and Pattern Recognition*, pages 13482–13491, 2022. 14

- [29] Atsunobu Kotani, Stefanie Tellex, and James Tompkin. Generating handwriting via decoupled style descriptors. In *European Conference on Computer Vision*, pages 764–780, 2020.
- [30] Zhouhui Lian, Bo Zhao, and Jianguo Xiao. Automatic generation of large-scale handwriting fonts via style learning. In *SIGGRAPH Asia Technical Briefs*, pages 1–4, 2016. 14
- [31] Jeng-Wei Lin, Chian-Ya Hong, Ray-I Chang, Yu-Chun Wang, Shu-Yu Lin, and Jan-Ming Ho. Complete font generation of chinese characters in personal handwriting style. In *International Performance Computing and Communications Conference*, pages 1–5, 2015. 14
- [32] Zhouchen Lin and Liang Wan. Style-preserving english handwriting synthesis. *Pattern Recognition*, 40(7):2097– 2109, 2007. 13
- [33] Cheng-Lin Liu, Fei Yin, Da-Han Wang, and Qiu-Feng Wang. Casia online and offline chinese handwriting databases. In *International Conference on Document Analysis and Recognition*, pages 37–41, 2011. 5, 8, 13
- [34] Wei Liu, Fangyue Liu, Fei Ding, Qian He, and Zili Yi. Xmpfont: Self-supervised cross-modality pre-training for fewshot font generation. In *Computer Vision and Pattern Recognition*, pages 7905–7914, 2022. 1, 14
- [35] Canjie Luo, Yuanzhi Zhu, Lianwen Jin, Zhe Li, and Dezhi Peng. Slogan: Handwriting style synthesis for arbitrarylength and out-of-vocabulary text. *IEEE Transactions on Neural Networks and Learning Systems*, 2022. 2, 3
- [36] Kaoru Matsumoto, Takahiro Fukushima, and Masaki Nakagawa. Collection and analysis of on-line handwritten japanese character patterns. In *International Conference on Document Analysis and Recognition*, pages 496–500, 2001. 7, 13
- [37] Zizheng Pan, Jianfei Cai, and Bohan Zhuang. Fast vision transformers with hilo attention. In *NeurIPS*, 2022. 7
- [38] Song Park, Sanghyuk Chun, Junbum Cha, Bado Lee, and Hyunjung Shim. Few-shot font generation with localized style representations and factorization. In AAAI Conference on Artificial Intelligence, pages 2393–2402, 2021. 14
- [39] Taesung Park, Alexei A Efros, Richard Zhang, and Jun-Yan Zhu. Contrastive learning for unpaired image-to-image translation. In *European Conference on Computer Vision*, pages 319–345, 2020. 3
- [40] Zhen Qiu, Yifan Zhang, Hongbin Lin, Shuaicheng Niu, Yanxia Liu, Qing Du, and Mingkui Tan. Source-free domain adaptation via avatar prototype generation and adaptation. In *International Joint Conference on Artificial Intelli*gence, 2021. 3
- [41] Xuanchi Ren, Tao Yang, Yuwang Wang, and Wenjun Zeng. Learning disentangled representation by exploiting pretrained generative models: A contrastive learning view. In *International Conference on Learning Representations*, 2022. 3
- [42] Leo Sampaio Ferraz Ribeiro, Tu Bui, John Collomosse, and Moacir Ponti. Sketchformer: Transformer-based representation for sketched structure. In *Computer Vision and Pattern Recognition*, pages 14153–14162, 2020. 14
- [43] Shusen Tang and Zhouhui Lian. Write like you: Synthesizing your cursive online chinese handwriting via metric-based

meta learning. *Computer Graphics Forum*, 40(2):141–151, 2021. 1, 3, 5, 6, 7, 12, 13, 15, 16, 22, 23, 24, 25

- [44] Shusen Tang, Zeqing Xia, Zhouhui Lian, Yingmin Tang, and Jianguo Xiao. Fontrnn: Generating large-scale chinese fonts via recurrent neural network. *Computer Graphics Forum*, 38(7):567–577, 2019. 3, 5, 6, 13
- [45] Yuchen Tian. zi2zi:master chinese calligraphy with conditional adversarial networks. https://github.com/ kaonashi-tyc/zi2zi, 2017. 1, 14, 17
- [46] Yonglong Tian, Dilip Krishnan, and Phillip Isola. Contrastive representation distillation. In *International Conference on Learning Representations*, 2020. 3
- [47] Ruben Tolosana, Paula Delgado-Santos, Andres Perez-Uribe, Ruben Vera-Rodriguez, Julian Fierrez, and Aythami Morales. Deepwritesyn: On-line handwriting synthesis via deep short-term representations. In AAAI Conference on Artificial Intelligence, pages 600–608, 2021. 2, 14
- [48] Ashish Vaswani, Noam Shazeer, Niki Parmar, Jakob Uszkoreit, Llion Jones, Aidan N Gomez, Łukasz Kaiser, and Illia Polosukhin. Attention is all you need. In *Advances in Neural Information Processing Systems*, pages 5998–6008, 2017. 2, 3, 5, 13
- [49] Hao Wang, Yitong Wang, Zheng Zhou, Xing Ji, Dihong Gong, Jingchao Zhou, Zhifeng Li, and Wei Liu. Cosface: Large margin cosine loss for deep face recognition. In *Computer Vision and Pattern Recognition*, pages 5265–5274, 2018. 1
- [50] Jue Wang, Chenyu Wu, Ying-Qing Xu, Heung-Yeung Shum, and Liang Ji. Learning-based cursive handwriting synthesis. In *International Workshop on Frontiers in Handwriting Recognition*, pages 157–162, 2002. 13
- [51] Ronald J Williams and David Zipser. A learning algorithm for continually running fully recurrent neural networks. *Neural computation*, 1(2):270–280, 1989. 5
- [52] Yangchen Xie, Xinyuan Chen, Li Sun, and Yue Lu. Dg-font: Deformable generative networks for unsupervised font generation. In *Computer Vision and Pattern Recognition*, pages 5130–5140, 2021. 14, 17, 18, 19, 20, 21
- [53] Shuai Yang, Jiaying Liu, Wenjing Wang, and Zongming Guo. Tet-gan: Text effects transfer via stylization and destylization. In AAAI Conference on Artificial Intelligence, pages 1238–1245, 2019. 14
- [54] Fei Yin, Qiu-Feng Wang, Xu-Yao Zhang, and Cheng-Lin Liu. Icdar 2013 chinese handwriting recognition competition. In *International Conference on Document Analysis and Recognition*, pages 1464–1470, 2013. 5, 8, 13, 14
- [55] Hang Yin, Patrícia Alves-Oliveira, Francisco S Melo, Aude Billard, and Ana Paiva. Synthesizing robotic handwriting motion by learning from human demonstrations. In *International Joint Conference on Artificial Intelligence*, pages 3530–3537, 2016. 1
- [56] Xu-Yao Zhang, Fei Yin, Yan-Ming Zhang, Cheng-Lin Liu, and Yoshua Bengio. Drawing and recognizing chinese characters with recurrent neural network. *IEEE Transactions on Pattern Analysis and Machine Intelligence*, 40(4):849–862, 2017. 1, 3, 5, 6, 7, 12, 13, 15, 16

- [57] Yifan Zhang, Bryan Hooi, Dapeng Hu, Jian Liang, and Jiashi Feng. Unleashing the power of contrastive self-supervised visual models via contrast-regularized fine-tuning. Advances in Neural Information Processing Systems, 34:29848–29860, 2021. 3
- [58] Yifan Zhang, Bryan Hooi, HONG Lanqing, and Jiashi Feng. Self-supervised aggregation of diverse experts for testagnostic long-tailed recognition. In Advances in Neural Information Processing Systems, 2022. 3
- [59] Yifan Zhang, Bingyi Kang, Bryan Hooi, Shuicheng Yan, and Jiashi Feng. Deep long-tailed learning: A survey. arXiv preprint arXiv:2110.04596, 2021. 3
- [60] Yexun Zhang, Ya Zhang, and Wenbin Cai. Separating style and content for generalized style transfer. In *Computer Vi*-

sion and Pattern Recognition, pages 8447-8455, 2018. 14

- [61] Bocheng Zhao, Jianhua Tao, Minghao Yang, Zhengkun Tian, Cunhang Fan, and Ye Bai. Deep imitator: Handwriting calligraphy imitation via deep attention networks. *Pattern Recognition*, 104:107080, 2020. 1, 3, 5, 6, 7, 12, 13, 15
- [62] Zhenzhou Zhuang, Zonghao Liu, Kin-Man Lam, Shuangping Huang, and Gang Dai. A new semi-automatic annotation model via semantic boundary estimation for scene text detection. In *International Conference on Document Analy*sis and Recognition, pages 257–273, 2021. 5
- [63] Alfred Zong and Yuke Zhu. Strokebank: Automating personalized chinese handwriting generation. In AAAI Conference on Artificial Intelligence, 2014. 14

Supplementary Materials: Disentangling Writer and Character Styles for Handwriting Generation

A. Overview

We organize our supplementary material as follows.

- In Section A.1, we provide more implementation details.
- In Section A.2, we provide more visualization examples for spectrum analysis of two style representations.
- In Section A.3, we describe additional related works about handwriting generation and review the works in font generation.
- In Section A.4, we provide qualitative results of offline Chinese handwriting generation with a comparison to previous state-of-the-art works.
- In Section A.5, we study the effect of the sampling ratio α and compare different combination strategies in decoder based on online Chinese handwriting dataset.
- In Section A.6, we provide the discussions on the format of style inputs.
- In Section A.7, we conduct failure case analysis.
- In Section A.8, we report more evaluation metrics on Japanese dataset.
- In Section A.9, we conudct more experiments on Indic dataset.
- In Section A.10, we give detailed data representations of online characters.
- In Section A.11, we describe more details about the pen moving prediction and pen state classification losses.
- In Section A.12, we show a large number of generated online samples, covering Chinese, Japanese, Indic and English scripts.

A.1. More Experimental Details.

A.1.1 Implementation Details of Metrics

DTW The lower DTW distance, the better quality of the generated characters. For a more robust evaluation metric, we normalize the DTW distance by the length of real online characters to eliminate the effects of different lengths.

Content and Style Score We use the content recognizer and writer identifier to evaluate the Content and Style Score of generated handwritings, respectively. We give the implementation details of the two recognizers below. For the content recognizer [43], we train it on the training set. The optimizer is Adam with the learning rate of 0.001 and the batch size is set to 256. In total, we train four content recognizers on four training sets, i.e., Chinese, Japanese, Indic and English datasets, respectively. Table 4 summarizes their recognition results on the corresponding test sets. For the writer identifier, we train it on the handwritings belonging to the test writers. Different from the content recognizer receiving a character once, the writer identifier takes 15 characters written by the same person as one input set [61]. Similarly, we use the Adam optimizer to train four writer identifiers with the batch size of 128, learning rate of 0.001. We report their recognition accuracy in Table 5.

User Preference Study At each time, given a style reference along with several candidates generated by different methods, participants are required to pick up the most similar candidate with the reference. We finally collect 1500 valid responses contributed by 50 volunteers.

A.1.2 Implementation Details of Robustness Training

After removing the redundant points of online characters, we follow [56] to normalize the absolute coordinates of points into a standard interval. As mentioned in Sec. 3.3, we define three states "pen-down", "pen-up" and "pen-end" respectively, which are denoted as m^1, m^2, m^3 . Specifically, pen-down means that the pen is touching the paper now, and the current and following points will be connected by strokes. Pen-up indicates that the pen has just finished a stroke and is to be lifted up. Pen-end means that the pen has finished writing a completed character. It is obvious that pen-end data points are much less than the other two classes. To solve the biased dataset issue, we pad each online character $Y = [y_1, ..., y_L]$ to a fixed length N_{max} , where N_{max} is the length of the longest character in our training dataset and L is the length of Y, following [18]. As L is usually shorter than N_{max} , we set y_i to be (0, 0, 0, 0, 1), for i > L. During training, we set the temperature $\tau = 0.07$. Following [43], we use the Gaussian mixture model (GMM) with m=20 bivariate normal distributions, i.e., the final output $O_t \in \mathbb{R}^{123}$.

ers on four dataset	s.	on four datatsets.					
Datasets	Acc.(%)	Datasets	Acc.(%)				
Chinese [54]	95.43	Chinese [54]	99.98				
Japanese [36]	93.61	Japanese [36]	99.64				
Indic ³	94.48	Indic ³	72.54				
English [54]	80.12	English [54]	20.57				

Table 5. Quantitative evalua-

tions of four writer identifiers

Table 4. Quantitative evalua-

tions of four content recogniz-

A.1.3 Implementation Details of Baseline Methods

Drawing&FontRNN As mentioned in Sec. 4.1, we reimplement the variants of Drawing [56] and FontRNN [44] by adding a style branch proposed in DeepImitator [61]. Specifically, the variants first leverage the CNN encoder [61] to extract the style vector from the style images, then, following DeepImitator [61], they concatenate the obtained vector with the desired character embedding, which is finally fed into their decoder to generate stylized online handwritings.

WriteLikeYou-v1 adopts the CNN backbone [61] as its content and style encoder.

WriteLikeYou-v2 employs the CNN-Transformer architecture as its content and style encoder. Each encoder is a sequential combination of a standard Resnet18 [21] and a transformer consisting of 2 standard self-attentions layers [48].

A.1.4 Implementation Details of DTW Matrix

As mentioned in Sec. 4.2, we generate two groups of characters $\{\mathbf{a}^i\}_{i=1}^T$ and $\{\mathbf{b}^j\}_{j=1}^T$ using different style inputs, where *T* is the number of test writers, $\mathbf{a}^i = [a_1, ..., a_M]$ and $\mathbf{b}^j = [b_1, ..., b_M]$ denote the *M* characters belonging to the writer w_i and w_j , respectively. Next, we formulate the average DTW distance between \mathbf{a}^i and \mathbf{b}^j as:

$$d_{ave}(\mathbf{a}^{i}, \mathbf{b}^{j}) = \frac{1}{M} \sum_{m=1}^{M} d(a_{m}, b_{m}), \qquad (4)$$

where $d(\cdot, \cdot)$ is the DTW distance between two characters. Finally, we denote the DTW matrix $\mathbf{C}=(c_{ij}) \in \mathbb{R}^{T \times T}$, where c_{ij} can be formulate as:

$$c_{ij} = d_{ave}(\mathbf{a}^i, \mathbf{b}^j). \tag{5}$$

In particular, when i=j, c_{ij} indicates the average DTW distance between generated characters using different style references belonging to the same person.

A.1.5 Dataset Details

Japanese Dataset TUAT HANDS [36] database contains about 3 million online handwritten Japanese characters belonging to 271 writers. We randomly select 216 writers for training and 55 writers for testing. Similarly, we use the Ramer–Douglas–Peucker algorithm (ϵ =2) to preprocess the online characters. After simplification, the maximum sequence length of characters reaches 770, which is a trouble for training RNN [4]. For a fair comparison with the previous RNN-based works [61], we drop characters with points more than 150, accounting for about 2% of the total datasets [43]. After that, the average length of characters is shortened to 68. We render style images from processed online characters and use easily obtainable printed font as content references.

Indic Dataset Tamil dataset³ consists of samples of 156 Indic character classes written by 169 people, which offers an official train set and test set, i.e., 117 writers for training and 52 writers for testing. Similarly, we remove the redundant points of characters via Ramer–Douglas–Peucker algorithm (ϵ =2) and discard characters with points more than 150. After that, the average sequence length of characters are reduced to 88. We use online Indic characters to render style images. As for content references, we use character embeddings [56] instead of offline images. This is because Tamil encodes characters to special indexes that can not be directly matched with the printed font in UTF-8⁴ Format. Briefly, each character embedding is a latent vector embedded by a class label.

English Dataset In total, we have 53,248 English characters [33] written by 1,020 persons for training, and 3,120 characters [54] from 60 writers for testing, where the characters written by each writer cover 52 classes. Similarly, the Ramer–Douglas–Peucker algorithm ($\epsilon = 2$) is adopted to remove redundant points of characters, leading to an average sequence length of 30. We render style images using coordinate points of online characters and employ printed English font as content images.

A.2. More Visualisations on Spectrum Analysis.

In Figure 10, we provide additional frequency magnitude visualizations for writer-wise and character-wise style representations, respectively. Clearly, the results indicate that character-wise styles focus on more high-frequency information, while writer-wise styles mainly pay attention to low-frequency information.

A.3. More Related Work

Additional Handwriting Generation Works Early traditional approaches are mainly designed to generate Latin characters. Two-step methods [32, 50] generate isolated letters, and then concatenate them to produce a whole word. These methods rely on handcrafted rules and only generate handwritings with limited variations.

 $^{^{3}\}mbox{http}$: / / lipitk . sourceforge . net / datasets / tamilchardata.htm

⁴https://www.utf8.com

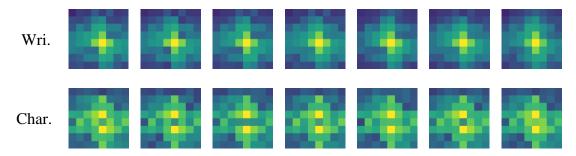


Figure 10. Frequency magnitude visualizations belong to 7 writers. Each spectrum map is averaged over 100 Chinese character samples.

With the rapid development of deep learning, Recurrent Neural Networks (RNNs) and GANs are introduced to generate authentic handwritings [11, 17] conditioned on desired content labels. But these methods are unable to imitate the calligraphic styles of reference samples. Deep-WriteSyn [47], Sketchformer [42] and CoSE [1] condition the generative process on online handwriting trajectories. Specifically, DeepWriteSYN [47] introduces the Variational Autoencoder to synthesize realistic forgeries based on given genuine handwritten signatures. Transformerbased methods (e.g., Skecthformer [42] and Cose [1]) adopt the encoder-decoder architecture for reconstructing handdrawn sketches. However, it is difficult to generalize these methods [1, 42, 47] to multi-style handwriting generation tasks. Specifically, they are confused about using which handwriting style to decorate the given textual content since they lack specific style guidance.

As for handwritten Chinese characters, some previous methods [30, 31, 63] extract components (i.e., strokes and radicals) of characters via expert knowledge and then assemble them properly to generate the character. However, these methods rely on hundreds of references, which is labor-intensive.

Font Generation Generative Adversarial Networks (GANs) [15] open a new door for font generation and bring amazing performance gains. zi2zi [45] regards font generation as an image translation task and achieves diverse font style transfer via a condition GAN. MC-GAN [3] generates the whole set of letters with a consistent style by observing only a few examples via the proposed glyph generation network and texture transfer module. Later, EMD [60] and TET-GAN [53] learn the disentangled representations for contents and styles, and thus achieve the unseen style transfer. To further generate high-quality characters, some component-based methods are proposed to take auxiliary annotations (e.g., stroke and radical decomposition) as inputs [24, 34, 38] or supervisions [23, 28]. However, all of the above works do not explicitly consider the geometric deformation of fonts. DG-font [52] introduces a feature deformation skip connection to conduct spatial deformation, thus performing better on cursive characters. Nonetheless, the advanced DG-font struggles to address the large geometric variations, as shown in Figure 12.

A.4. Offline Chinese Handwriting Generation.

Experimental Setting. To demonstrate the superiority of the proposed offline-to-offline handwriting generation framework, we use the offline character images of ICDAR-2013 competition database [54], which contains 60 writers and 3755 different Chinese characters for each writer. We randomly select 80% of the entire dataset as the training set, and the remaining 20% as the test set. As for content images, we use the popular average Chinese font [24]. In our experiments, we resize input images to 64×64 . We insert an extra ornamentation network [52] following the proposed SDT to constitute our offline handwriting generation method. More specifically, our offline method adopts the following pipeline: first generating online handwritings with large shape changes conditioned on input images via the proposed SDT, and rendering offline character images by connecting coordinate points in generated handwriting trajectories, finally decorating the offline characters with realistic stroke width, ink-blot, etc. via the ornamentation network [52].

We compare our offline generation method with popular font generation and handwriting image generation works. Specifically, (1) font generation methods include zi2zi [45] and DG-FONT [52]. (2) handwriting image generation methods, such as GANWriting [25] and HWT [6] are considered compared methods.

Qualitative Comparison. Figure 12 shows qualitative comparison between our method with four competitors. To ensure fair comparisons, we randomly select source and target characters with the same textual contents. The rows of "Source" present standard characters with different content. Each row of "Target" presents characters belonging to the same writer. We can observe that the handwritten characters generated by our method (rows of "Ours") yield the most similar styles to target images in terms of geometric shape and ink-blot. Besides, serious artifacts (*e.g.*, blur and collapsed character structure) appear on the handwritings generated by zi2zi (rows of "Zi2zi") and HWT (rows of "HWT"). There are different degrees of stroke missing

Table 9. Additional quantitative evaluations of our SDT and competitors on Japanese dataset.

Methods	Style Score \uparrow
Drawing [56]	20.67
DeepImitator [61]	25.80
WriteLikeYou-v2 [43]	32.88
SDT(Ours)	41.85

Table 6. Effect of sampling ratio α . Our SDT works well with a low sampling ratio (25%).

Sampling Ratio	0.25	0.50	0.75	1.00
Style Score \uparrow	94.50	92.07	91.91	91.54

Table 7. Evaluation of different combinations between q and $\{y_j\}_{j=1}^{t-1}$.

Combination	Style Score \uparrow	Content Score↑	$\text{DTW}\downarrow$							
Concat Ours(SDT)	91.61 94.50	96.95 97.04	0.8976 0.8789							
Table 8. Effect of different combinations between q , E and G .										
Combination	Stula Saara A	Combourt Comment								
Combination	Style Score ↑	Content Score↑	$DTW \downarrow$							

in the handwritings generated by GANWriting (rows of "GANW.") and DG-Font ("rows of DG-F."). Moreover, except our method, other methods struggle to synthesize the stroke width and ink-blot similar to the target characters.

Further, we provide more qualitative results with a comparison to GANWriting and DG-Font in Figure 13-Figure 16.


A.5. More Ablation Studies on Online Chinese Handwriting Dataset.

Effect of sampling ratio α . We conduct ablation studies to explore the effect of sampling ratio α on the test set. Table 6 summarizes the experimental results in terms of the Style Score. From these results, we observe that a relatively low sampling ratio α (i.e., 25%) achieves the best performance. The results indicate that the lower α guides our SDT to focus on the more fine-grained style pattern, which contributes to improving the generation performance of the proposed method in terms of the style imitation.

Evaluation of different combinations between the content feature q and previous points $\{y_j\}_{j=1}^{t-1}$. To evaluate the effect of different combination strategies between q and $\{y_j\}_{j=1}^{t-1}$, we re-implement a variant of our method by concatenating q with each point $y_j \in \{y_j\}_{j=1}^{t-1}$ and compare it with our method on the test set. As presented in Table 7, we find that our combination strategy improves the

style consistency without decreasing content correctness of the generated results. This indicates that our method is able to draw global dependencies between q and $\{y_j\}_{j=1}^{t-1}$ unlike previous RNN-based methods [61] that suffer from the forgetting phenomenon [16], which demonstrates the effectiveness of the proposed method.

Evaluation of different combinations between the content feature q and style representations, i.e., E and G. To demonstrate the effectiveness of our attention-based combination strategy (as mentioned in Sec. 3.3) between q, E and H, we realize a new version of our SDT by directly concatenating q with E and H. Specifically, the new version takes previous points as the query vector, which then attends to combined content and style features. The experimental results are reported in Table 8. From these results, our method obtains better performance in terms of three quantitative metrics, especially a 16.38% improvement in Style Score, embodying the superiority of our SDT.



A.6. Discussions on the format of style inputs

As described in Sec.1, online trajectories contain more style information (e.g., the order of writing). However, getting trajectories requires users to use specific equipment (e.g., tablets and electric pens), making the methods (that use trajectories as inputs, e.g., WriteLikeYou [43]) nonportable in real applications [41]. Instead, we explore offline images as inputs, which are easier for users to obtain (e.g., through phones). As shown in Figure 11 (a), by taking some pictures of the user's handwriting set as the style reference, our method can readily generate the targetstylized online characters. In addition, compared with original WriteLikeYou [43], our method receives less input information, but we still achieve comparable performance with it, in terms of Style Score (94.50% vs. 92.85%) and Content Score (97.04% vs. 97.92%). Overall, our method has better applicability in real scenarios.

A.7. Analysis of failure cases

We provide some failure cases in Figure 11 (b), where our SDT fails to imitate the overall style (e.g., glyph slant and aspect ratios) for some Indic characters. However, thanks to our disentangling scheme, SDT can still capture their detailed style (e.g., stroke location and curvature), while previous methods (e.g., WriteLikeYou) cannot imitate the style of target characters at all.

Table 10. Quantitative evaluations of our SDT and competitors on content-conditioned generation of Indic handwritings.

Methods	Content Score \uparrow	$\text{DTW}\downarrow$
Drawing [56]	26.07	2.7604
WriteLikeYou [43]	40.29	1.0503
Ours(SDT)	68.50	0.9748

A.8. More Evaluation metrics on Japanese Dataset.

We report the experimental results on Japanese dataset in Table 9, in terms of Style Score. From these results, our SDT outperforms the second best, i.e., WriteLikeYouv2 [43], by a large margin (41.85% vs. 32.88%), which further demonstrates our method has a better imitation performance in respect of handwriting styles regardless of the script type.

A.9. More Experiments on Indic Dataset.

As described in Sec. 4.3, previous works [43,56] achieve very poor generation results (*e.g.*, Content Score of 0.02) in Indic scripts, which means generating Indic handwritings with certain contents and specific styles may be too difficult for them. To this end, we reduce the difficulty of the Indic handwriting generation task and condition the generative process only on character contents. Quantitative comparison further demonstrates the superiority of our method. We detail the experimental setting and results below.

For this new task, we still conduct experiments on Tamil³ dataset to compare our method with other competitors (i.e., Drawing [56] and WriteLikeYou [43]). For a fair comparison, without any style reference, all methods take input as the content reference (i.e., character embeddings [56]) and aim to synthesize handwritings consistent with the given content. Since Drawing [56] is initially designed for content-conditioned generation, we keep its original architecture. For WriteLikeYou [43] and our SDT, we remove their style and content encoder and directly input character embeddings into their decoder.

We provide the experiment results in Table 10. From these results, although Drawing [56] and Write-LikeYou [43] achieve the better performance than their content-style-conditioned generation settings (as shown in Sec. 4.3), our SDT still achieves the best results in terms of Content Score and DTW. Besides, compared with the content-conditioned generation, our content-style-conditioned results (as shown in Sec. 4.3) obtain higher Content Score (i.e, 97.22% vs. 68.50%) and better DTW

(i.e., 0.7075 *vs.* 0.9748), which demonstrates that the extracted style representations by our method further improve the generation quality in terms of Content Score and DTW.

A.10. Data Representations of Online Characters

Generally, each online character is composed of a sequence of points and can be mathematically represented as $Y = [y_1, ..., y_L]$, where L is the length of Y. Following [56], each point is a vector with 5 elements $y_t = (\Delta u_t, \Delta v_t, m_t^1, m_t^2, m_t^3)$, where $(\Delta u_t, \Delta v_t)$ are the relative offsets from the current point to the previous point and $(m_t^1$ -down, m_t^2 -up, m_t^3 -end) are three types of pen states, which are mutually exclusive.

A.11. More Details about the Pen Moving Prediction and Pen State Classification Losses

During training, we have the ground-truth point $y_t = (\Delta u, \Delta v, m_1, m_2, m_3)$ and the final output $O_t = (\left\{\hat{\pi}^i, \hat{\mu}^i_x, \hat{\mu}^i_y, \hat{\delta}^i_x, \hat{\delta}^i_y, \hat{\rho}^i_{xy}\right\}_{i=1}^R, \hat{m}_1, \hat{m}_2, \hat{m}_3)$ of our decoder at any time step t. Here, $\hat{\pi}^i$ is the component weight of different bivariate normal distributions, $\hat{\mu}^i_x$ and $\hat{\mu}^i_y$ are the means of distributions, $\hat{\delta}^i_x, \hat{\delta}^i_y$ denotes the standard deviations of distributions and $\hat{\rho}^i_{xy}$ is the covariance, as suggested in [43]. Then, the pen moving prediction loss for each time step can be formulated as:

$$\mathcal{L}_{pre} = \sum_{i=1}^{R} \hat{\pi}^{i} \mathcal{N} \left(\Delta u, \Delta v \mid \hat{\mu}_{x}^{i}, \hat{\mu}_{y}^{i}, \hat{\delta}_{x}^{i}, \hat{\delta}_{y}^{i}, \hat{\rho}_{xy}^{i} \right), \quad (6)$$

where $\mathcal{N}(\cdot)$ is the bivariate normal distribution function.

Regarding the pen state classification loss at any time step, we formulate it as follows:

$$\mathcal{L}_{cls} = \sum_{i=1}^{3} m_i \log \hat{m}_i.$$
⁽⁷⁾

A.12. More Online Generation Results.

Figure 17-Figure 20 show qualitative comparisons between our proposed SDT and the previous state-of-the-art work WriteLikeYou [43] on online multilingual characters generation (*e.g.*, Chinese, Japanese, Indic and English scripts). The results suggest that our method is more competitive in both style imitation and structure preservation of generated multilingual characters.

Source 辩肪快瓶敲卿哨斡瞎盟障岗 zizi 新變像為發發的薄陽露邊緣 DG-F. 样肪快瓶敲卿哨斡瞎盟障员 GANW. 辩予快税 敲卿嗬弊 瞎嘴 盥為 HWT 樁 顫動動動動動 能够下。 ours 排肪快瓶敲卿哨幹瞎盟障 Target 辨肪快 瓶敲卿哨 幹瞎 D B D D

Figure 12. Qualitative comparisons between our proposed SDT with four competitors, including zi2zi [45], DG-FONT [52], GANWriting [25] and HWT [6], on offline handwritten Chinese character generation.

Source	褥	对	彻	瑚	峪	秤	吟	19 19 19	艳	摈	浴	碗
DG-F.	傉	X.	彻	北国	临	神	the.	VE.	艳	族	谷	bhe
GANW.	褥	≈ 1	40	IN?	N/E	秤	10-7	U A	乾	顶	泽	745
Ours	褥	对	彻	瑚	屿	秤	B	唱	疱	摈	治	碗
Target	褥	A	彻	明	峪	秤	吟	唱	艳	疧	浴	碗
Source	蝴	DE	盲脉	矶	猫	Ē	溉	匙	黓犬	兑	犯	缩
DG-F.	昭却	DPJ	巅	TH	街	南南	RR	影	影	兑	纪	省
GANW.	业加	rV L'	之间山	Zrle	为街	强	VRIJ	es'	默	A.	礼	桥
Ours	翻	ne	嬴	Tobe	猶	夏	溉	匙	默	횐	Æ	谝
Target	嘲	HE	嬴	乱	猫	南京	漉	匙	默	兑	犯	搦
Source	铁	惋	皖	纹	蜗	浙	盲	汉	慌	岭	琉	小角 朶
DG-F.	苑性	11 SE	牌	4 yr	田泯	·折	Dif	5,	慌	W.	+斎	"角
GANW.	铁	医	的	汉	始	in	好。	12	唐	R	Ŧŝu	個麗
Ours	铁	惋	皖	钦	呐	浙	四月	R	慌	店	硫	脚
Target	铁	惋	皖	农	虫落	浙	哈	iR	肺影	助	和	神秘

Figure 13. Qualitative comparisons between our proposed SDT with DG-FONT [52] and GANWriting [25], on offline handwritten Chinese character generation.

Source	厩	婿	晰	赎	Ē	砷	状	踌	充	弛	腑	福
DG-F.	阙	婿	呐	赎	丽出	GE.	状	此	六	论	HKa	福
GANW.	限	是	网络大	废	强性	24	为个	避	記	私	RA	The
Ours	厩	婿	助	赎	融	石中	胶	踌	宛	弛	脑	福
Target	厩	婿	附	赎	南京	2¢	伏	语寿	立し	马也	腯	福
Source	襟	揭	既	ŹŢ	静	+毛 /托	辟	赔	肛	腻	纶	钧
DG-F.	磅	揭	识	4L	斠	湛	怒。	焰	H	搧	Ye.	纪
GANW.	一個	扬	R.F.	35	科	静	R	店	1 April	MA	於	韵
	if −f = X		\mathcal{L}	1-	<u></u>	>	1	1.34	-	C		
Ours							辟					
Ours	襟	揭	R	弘工	静	抱		磨	周玉	赋	纯	钩
Ours	建菜	揭揭	既民	红红	着 着	韬	辟	磨磨	屈胚	赋	绝轮	钩钩
Ours Target Source	建襟狗	揭揭忧	既既拔	红红沧	静静概	拖 撬 亮	辟	居 略 颇	尾 巫 硕	赋腻	绝纶碎碎	物韵唆
Ours Target Source	襟襟 狗 約	揭 揭 忧 忧	既既拔拔	红红沧沧	静 静 概 概	拖 撬 亮 虎	麻 犀 码 ~ 3	居 居 版 嘲	配 胚 领 网	11 赋 11 赋 11 11 11 11 11 11 11 11 11 11	绝 轮 碎 碎	物韵唆咳
Ours Target Source DG-F. GANW.	襟襟狗狗狗	揭 揭 忧 忧 忧	既既拔拔拔	红红沧沧龙	静静 瓶 椰 椒	格撬 亮 虎 亮	麻 犀 码 ~ 3	赔 密 成 粥 威	胚胚 饭汤	赋 腻 嗽 喃 嗽	绝轮 碎碎	物韵唆咳咳

Figure 14. Qualitative comparisons between our proposed SDT with DG-FONT [52] and GANWriting [25], on offline handwritten Chinese character generation.

Source 别仇跟磕礼劝砷拾晤谐吧杯 DG.F. 别仇跟磕礼劝舜拾婚诸卿核 GANW. 别仇跟磕礼劝母拾赔诸咒标 Ours 别仇跟磕礼劝母拾赔谓吧杯 Target 别仇跟磕礼劝砷拾赔谐吧杯

Source	淤	尤	敐	缸	驶	瓜	月这	粥	嘛	螺	扶	就
DG-F.	於	北	ithp	乱L	9ø	nt	HIS	粥	城	出产	松	就
GANW.	计不	1.	脚	The	R	r]	pt-1	剐	nĀt	HR	扶	I dials
Ours	淤	だ	脚	红	驶	DA	Rie	粥	麻	曝	扶	就
Target	於	Æ	载	ÆI	BR	觃	ABU	3书	OF	螺	抉	就
Source	悠	员众	湘	沁	佃	坡	挪	哟	猫	赖	锯	揭
DG-F.	爬	动	相	N	创	彤	挪	卧,	街	称	钫	播
GANW.	R	\$	湖	20	们出	城	秘	函	为街	艉	轻	揭
Ours	悠	歇	湖	论	分回	坡	挪	西白	猫	顿	锯	揭

Figure 15. Qualitative comparisons between our proposed SDT with DG-FONT [52] and GANWriting [25], on offline handwritten Chinese character generation.

Source	漱	27/	鲍	倡	顿	即小	副	溉	<u>『日</u> 『日	淋	伽田	公页
DG-F.	谢	切八	的	10 TOPI	御兄,	近不	E BB	(PUL)	BF-	林	心留	N.F.
GANW.	AL	. ☞)'∖	一面	1. DE	TR.	st-	EN	VRIJ	A	计本	份留	
Ours	漱	1A	鱼包	倡	顿	踩	副	溉	隔	淋	馏	颂
Target	漱	则乀	鱼	倡	顿	珠	DI	泥无	南	淋	大省	颂
Source	靛	BŢ	肝	汉	驰	垮	拍	浦	砌	潜	烃	眼

DG.F. 静时肝汉驰或拍演励潜浴服 GANW. 静盯肝汉弛步拘滞砌潜烂暇 Ours 散盯肝汉驰垮拘满砌潜烂暇 Target 靛盯肝汉驰垮拘涌砌潜烃暇

Figure 16. Qualitative comparisons between our proposed SDT with DG-FONT [52] and GANWriting [25], on offline handwritten Chinese character generation.

WriteLi. 挑婉靶吧病版解晶颗朝差税 Ours挑婉靶吧游版解晶颗朗睦税 Target挑晚靶吧颜频解影飘解睦税 WriteLi. 角、短 搪 试 调力月蒂 反支 细 见武 脉 缠 蹦 Ours 色包、复播、试动的着风影、全国、风风、风彩、空影响 Target 金包 心至 手度 大式 化 和客 风影 人面 见武 耐水 (存 昆纳 WriteLi.脚疱炒抱筋尤塔朝抛锚栏竭 Ours哪意炒抱袋太塔朝抛镜花竭 Target 影疱炉抱轨上烧钢抛锅滤缩 WriteLi. 飘耐掠越耿傲烟锅雨砾啥扫 Ours 飘 研 握、 較 耿 徽 从 用 出 西同 酥 淫 打 Target 飘而井京极 联 般 烟 · 摇 雪园、联 瑶 井 WriteLi. 蛙貌 找哨 鳃颌额 矾碟欲露 晰 Ours 遊戲機 g A 碟 象 」 Target 按款 就 潮 翻 新 不 碟 铁 道美 小

Figure 17. Additional generated online Chinese characters by our method and WriteLikeYou-v2 [43].

WriteLi. 跋迎飲服桶跳甜糯虹钝储柄 Ours 跋迎飲服桶跳甜糯虹钝储柄 Target 跋迎欠服摄跳甜糯红钝储柄

WriteLi. 发振惊厥桐塘陀戮挤辊矾椰 Ours 氨振脱鲸桐搪死戮挤 辊矾椰 Target 彭振悦就桐塘风影桥 鹅矾柳 WriteLi. 柞糖双胆粥成激例豹椰咒, 能 Ours 标糖 动 聘 拐 板 澈 他 翁 柿 阶 彩 Target 标榜 a户 聘 拐 古众 藏 () 翁 柿 常 彩 WriteLi. 僻目前模鳞诺 3句紧 调 认 嬌 耽 储 Ours 保育的模鳞游马的紧 调心场 碗 化储 Target 保美国的模式资源 影响爱 别了儿、好音乐的 WriteLi.渣砚询脑海缎抛搬 ours 清观词到了写编微摘探扰撇去 Target 清 不见词母之强 编微 操 挑 挑 地

Figure 18. Additional generated online Chinese characters by our method and WriteLikeYou-v2 [43].

WriteLi. 路伦揽辕灯焯铸粥误豌蜕舜 Ours 弦伦搅税灯焯铸粥误碗烧舜 Target 密伦搅税灯焯铸粥误碗脱舜 WriteLi. 颂 戴 撇 果 锭 撤 鞭 板 傲 琢 慮 硬 Ours 颂 薇 献 课 锭 撤 鞭 板 傲 琢 慮 硬

WriteLi. 咏函瞳甥珊铅砰挪铃帆脆忧 Ours 咏西M瞳宪珊铅砰挪铃帆脆忧 Target 喻< 医心瞳螺珊铅碎 挪铃帆脆忧 WriteLi. 淤印 穆棉 秘密附 吠 喘 触 败 较 Ours 淤印 穆棉 秘密附 吠 喘 触 败 较 Target 淤印 鹅 化 明 损 拘 跪 雕 牙 哇 扫 Ours 确 呷 鹏 碾 赒 捐 拘 跪 雕 牙 哇 扫 Ours 确 呷 鹏 碾 赒 捐 拘 跪 雕 牙 哇 扫

Figure 19. Additional generated online Chinese characters by our method and WriteLikeYou-v2 [43].

WriteLi.	飯	争户	醜	陳	膈	禅	銀	嚴	汰	記	謹	樺	
Ours	飯	重力	的鬼	陳	腸	禅	銀	厳	汰	説	誰	樺	
Target	飯	動	回鬼	陳	局	禅	假	厳	汰	説	篚	樺	
WriteLi.	涯	轄	南	(193) 19	船	衡	般	畲	衝	二四	#P	報	
Ours	涯	轄	靖	界水	艦	衡	鍛	鍿	衝	禪	鞭	報	
Target	涯	轄	埔	将水	船	衡	鍜	鐺	衝	禪	鞭	载	
WriteLi.		\mathcal{O}	帅泉	瑳	飽	錐	質	BE	211-	ht	野	模	
Ours	E	\bigcirc	幌	瑳	飽	金生	所見	A B	- En	HT U	騒	機	
Target	Eñ	\bigcirc	幌	菦	PP	鉅	簢	PFO BFO	上百百百百百百百百百百百百百百百百百百百百百百百百百百百百百百百百百百百百百百	FH H	黀	樔	
WriteLi.	ele o		zz	ß	J	. ~~~~~~~~~~~~~~~~~~~~~~~~~~~~~~~~~~~~	R	0000	É		H	H	
Ours	ಉ್ರಾ	0	uPu	G	M	19	(\mathbf{f})	001	5	Π	S	\mathcal{C}	
Target	ബ പ	5	Br	C	Ð	rg	\mathcal{P}	001	0	TF	5	R	
WriteLi.	K	G	f	ŀ	ď	C	A	Z	W	'V	γ	P	
Ours	k	G7	f	e	d	\bigcirc	, A	\square	W	^{\$} //	\bigvee	P	
Target	k	67	ſ	V	Л	\mathcal{O}	A	Z	W	\bigvee	\bigvee	p	

Figure 20. Additional generated online characters, covering Japanese, Indic and English scripts, by our method and WriteLikeYou-v2 [43].