Particle Mean Field Variational Bayes

Minh-Ngoc Tran*

Paco Tseng[†]

Robert Kohn[‡]

March 27, 2023

Abstract

The Mean Field Variational Bayes (MFVB) method is one of the most computationally efficient techniques for Bayesian inference. However, its use has been restricted to models with conjugate priors or those that require analytical calculations. This paper proposes a novel particle-based MFVB approach that greatly expands the applicability of the MFVB method. We establish the theoretical basis of the new method by leveraging the connection between Wasserstein gradient flows and Langevin diffusion dynamics, and demonstrate the effectiveness of this approach using Bayesian logistic regression, stochastic volatility, and deep neural networks.

Key words: Bayesian computation, optimal transport, Bayesian deep learning

1 Introduction

The main challenge of Bayesian statistics is to conduct inference of a computationally intractable posterior distribution, $\pi(x) \propto \exp(-U(x))$, $x \in \mathbb{R}^d$, generally only known up a normalising constant. To solve this problem, there are two main classes of computational methods that provide different approaches to approximate π . The first one is Markov chain Monte Carlo (MCMC) methods (Metropolis et al., 1953; Hastings, 1970; Robert and Casella, 1999). For many years, MCMC has been the standard approach for Bayesian analysis because of its theoretical soundness. The method constructs a Markov chain to produce simulation consistent samples from the target distribution π . A general MCMC approach is the Metropolis-Hastings algorithm that generates a Markov chain by first generating a proposed state from a proposal distribution, then using an acceptance rule to decide whether to accept the proposal or stay at the current state (Robert and Casella, 1999).

Another, and often more efficient, class of MCMC methods is based on the Langevin dynamics (sec. 2.2)

$$dX_t = -\frac{1}{2}\nabla U\left(X_t\right)dt + dB_t \tag{1}$$

where $\{B_t\}_{t\geq 0}$ is the Brownian process on \mathbb{R}^d . This stochastic differential equation (SDE) characterises the dynamics of the process $\{X_t\}_{t\geq 0}$ whose distribution, under some regularity

^{*} Discipline of Business Analytics, The University of Sydney Business School

[†]ARC Centre for Data Analytics for Resources and Environments (DARE)

[‡]School of Economics, UNSW Business School

conditions on the potential energy U(x), converge to π as the stationary distribution. In practice, however, it is necessary to work with a discretisation of the SDE in (1), whose the distribution might not converge to π (Roberts and Tweedie, 1996). The Metropolis-Hastings acceptance rule is then needed to correct for the error produced by the discretisation. This method is known as the Metropolis-adjusted Langevin algorithm (MALA) (Besag, 1994; Roberts and Tweedie, 1996).

The Metropolis-Hastings acceptance rule is necessary to guarantee for convergence of MCMC methods, but it also prevents the use of MCMC in big data and big model settings. This is because calculating the Metropolis-Hastings acceptance probability requires the full data (however, see, e.g. Quiroz et al. (2019) for speeding up MCMC using data subsampling), and that this probability can easily get close to zero when the dimension d is high. Other limitations of MCMC methods include the need for a sufficient burn-in period for the generated Markov chain to be distributed as π , and the absence of effective stopping criteria for checking convergence. These limitations can be circumvented by the Variational Bayes method at the cost of some approximation accuracy.

Variational Bayes (VB) (Waterhouse et al., 1996; Attias, 1999; Blei et al., 2017) emerges as an alternative approach to inference in complex posterior distributions with large datasets. More recently, it grown in popularity due to its ability to scale up in terms of both the model complexity and data size. Different to MCMC, the VB method proposes a family of distributions Q, called the variational family, and then identifies within Q the closest variational distribution to π with respect to KL-divergence, i.e.,

$$q^* \in \arg\min_{q \in \mathcal{Q}} \left\{ \mathrm{KL}\left(q | | \pi\right) \right\}.$$
⁽²⁾

A representative example is Mean-Field VB (MFVB) (sec. 3) which imposes a factorisation structure on the variational distributions, i.e. $\mathcal{Q} = \{q = \prod q_i\}$, and q^* , if it exists and is unique, is called the mean-field approximation of π . An obvious limitation of MFVB is that it fails to capture the posterior dependence between the factorized blocks. Despite this limitation, MFVB has been widely used in applications; see, e.g. Wand et al. (2011), Giordani et al. (2013), Wang and Blei (2013) and Zhang and Zhou (2017). Implementation of MFVB relies on conjugate priors and the ability to calculate the associated expectations (sec. 3). As a result, it is challenging to apply standard MFVB for some simple models such as Bayesian logistic regression.

Our work aims at extending the scope of MFVB to makes it widely applicable by combining MFVB with the Langevin dynamics and circumventing the main issues of either method while maintaining the strengths of both, that is providing a scalable Bayesian inference algorithm with theoretical guarantees. The new method, called Particle Mean field VB (PMFVB) leverages the Langevin dynamics to bypass the limitations in standard MFVB, and employs the theory of Wasserstein gradient flows to establish the theoretical guarantee. Wasserstein gradient flows are a fundamental element of the Optimal Transport (OT) theory (Ambrosio et al., 2005; Villani et al., 2009), that quantifies the dissimilarity between probability measures and introduces a differential structure into the space of probability measures. Inspired by fluid dynamics, Jordan et al. (1998) introduce the concept of the gradient flow of a functional defined on this space, which is a continuous curve of probability measures along which the functional is optimised. It turns out that the gradient flow of KL-divergence functional is identical to the Langevin dynamics (sec. 2). This important connection between Wasserstein gradient flows and the Langevin dynamics, and Stochastic Differential Equation (SDE) theory in general, provides the theoretical foundation for our PMFVB procedure.

Our contribution. We study the KL-divergence functional on the space of factorised distributions Q equipped with the 2-Wasserstein distance, and show that the MFVB optimisation problem (2) has an unique solution q^* . We propose an algorithm for approximating the optimal mean field distribution q^* by particles that are moved by combining classical MFVB framework with the Langevin diffusion. We show that the distribution of these particles converges to q^* . We also study the posterior consistency of q^* in terms of the data size. The numerical performance of PMFVB is demonstrated using Bayesian logistic regression and Stochastic Volatility - the statistical models that classical MFVB methods, to the best of our knowledge, have not been successfully applied to. We then develop a variant of PMFVB for inference in Bayesian deep learning, in which ingredients are introduced to make PMFVB suitable for deep neural networks. For Bayesian inference in deep neural networks, Stochastic Gradient Langevin Dynamics (SGLD) of Welling and Teh (2011) is among the most commonly used methods. We discuss connections between PMFVB and SGLD, and numerically compare their performance using both simulated and real datasets. Code implementing the examples is available at https://github.com/VBayesLab/PMFVB.

Related work. Our work builds on recent advances in the Optimal Transport theory and Langevin dynamics. The most closely related work to ours is Yao and Yang (2022) who, by focusing on a particular MFVB framework for statistical models with local latent variables¹, combine Wasserstein gradient flows with MFVB for dealing with the intractability of the optimal MFVB factorised distribution. Our PMFVB framework is more general than earlier works, which assumes only regular condition for the framework, that is, in principle our work can be applied to any statistical models including deep learning. Galy-Fajou et al. (2021) develop a particle-based Gaussian approximation that uses a flow of linear transformations for moving the particles; the resulting curve of Gaussian distributions can be viewed as an approximation of the Wasserstein gradient flow of the KL divergence functional. Lambert et al. (2022) study convergence results of Gaussian Variational Inference (VI) using the theory of Bures-Wasserstein gradient flow and close the theoretical gap between Gaussian VI and MCMC. They use particles to realise the flow of Gaussian approximations, and also extend the theory to mixtures of Gaussian.

The variant of PMFVB for neural networks is related to SGLD and its variants (Welling and Teh, 2011; Chen et al., 2014; Li et al., 2016; Kim et al., 2022).

Notations. $\nabla f(x)$ denotes the gradient vector of scalar function f defined on \mathbb{R}^d . For a vector-valued function v defined on \mathbb{R}^d , $\nabla \cdot v(x)$ denotes its divergence, i.e. $\nabla \cdot v(x) = \sum_j \frac{\partial v_j(x)}{\partial x_j}$. $\Delta f(x)$ is the Laplacian of f, $\Delta f(x) = \nabla \cdot (\nabla f(x)) = \sum_j \frac{\partial^2 f(x)}{\partial x_j^2}$. For a generic set $\mathcal{X} \subset \mathbb{R}^d$, we denote by $\mathcal{P}(\mathcal{X})$ the set of probability measures on \mathcal{X} ; and for a measure q, with some abuse of notation, we will denote by q(dx) and q(x) the probability measure and density function, respectively.

¹In this setting, each observed data point y_i , i = 1, ..., n, conditional on a local latent z_i and model parameters θ , has a tractable distribution $p(y_i|z_i, \theta)$.

2 Preliminaries

This section collects the preliminaries on optimal transport theory and Langevin diffusion that are used in the paper.

2.1 Wasserstein space and gradient flow

Consider a generic set $\mathcal{X} \subset \mathbb{R}^d$, let $\mathcal{P}_2(\mathcal{X})$ be the set of absolutely continuous probability measures on \mathcal{X} with finite second moments. For any $p, q \in \mathcal{P}_2(\mathcal{X})$, let

$$W_2(p,q) = \min_{\gamma \in \Gamma(p,q)} \left\{ \left(\int_{\mathcal{X} \times \mathcal{X}} \|x - y\|^2 \gamma(dx \times dy) \right)^{1/2} \right\}$$
(3)

$$= \min_{T:T_{\#}p=q} \left\{ \left(\int_{\mathcal{X}} \|x - T(x)\|^2 p(dx) \right)^{1/2} \right\}$$
(4)

be the 2-Wasserstein metric on $\mathcal{P}_2(\mathcal{X})$. Here, $\Gamma(p,q)$ denotes the set of joint probability measures on $\mathcal{X} \times \mathcal{X}$ with the marginals p and q, and $T_{\#}(p)$ is the push forward measure of p, i.e.

$$T_{\#}(p)(A) = p(x:T(x) \in A), \ A \subset \mathcal{X}.$$

The existence of (3) and (4) and their equivalence is well studied; see, e.g., Ambrosio et al. (2005). It is well-known that, equipped with this metric, $\mathcal{P}_2(\mathcal{X})$ becomes a metric space, often called the *Wasserstein space*, denoted by $\mathbb{W}_2(\mathcal{X})$. The Wasserstein space $\mathbb{W}_2(\mathcal{X})$ has many attractive properties (Ambrosio et al., 2005; Villani et al., 2009) that make it possible to perform some form of calculus on this space. In particular, $\mathbb{W}_2(\mathcal{X})$ can viewed as a Riemannian manifold (Otto, 2001) whose rich geometry structure can be exploited to efficiently solve optimisation problems such as (2).

Consider the functional $F(q) = \operatorname{KL}(q \| \pi)$ defined on $\mathbb{W}_2(\mathcal{X})$, with some fixed measure $\pi \in \mathbb{W}_2(\mathcal{X})$. Jordan et al. (1998) propose the following iterative scheme, known as the JKO scheme, to optimize F(q). Let $q^{(0)} \in \mathbb{W}_2(\mathcal{X})$ be some initial measure and $\epsilon > 0$. At step $k \ge 0$, define

$$q^{(k+1)} := \arg\min_{q \in \mathbb{W}_2(\mathcal{X})} \Big\{ F(q) + \frac{1}{2\epsilon} W_2^2(q, q^{(k)}) \Big\}.$$
 (5)

Denote by $\frac{\delta F}{\delta q}(q): \mathbb{R}^d \mapsto \mathbb{R}$ a first variation at q of the functional F, i.e.

$$\lim_{\epsilon \to 0} \frac{F(q + \epsilon\xi) - F(q)}{\epsilon} = \int \frac{\delta F}{\delta q}(q) \mathrm{d}\xi \tag{6}$$

for all $\xi \in \mathbb{W}_2(\mathcal{X})$ such that $F(q+\epsilon\xi)$ is defined. The first variation, defined up to an additive constant, characterises the change of F at q. Let $v^{(k)}(x) = \nabla \frac{\delta F}{\delta q}(q^{(k)})(x) : \mathbb{R}^d \mapsto \mathbb{R}^d$; from (6), it can be shown that

$$v^{(k)}(x) = \nabla \log \pi(x) - \nabla \log q^{(k)}(x).$$
(7)

It is proved that (see, e.g., (Santambrogio, 2015, Chapter 8) and (Ambrosio et al., 2005, Chapter 10)), as $\epsilon \to 0$, the discrete-time solution $\{q^{(k)}\}_{k=0,1,\dots}$ from (5) converges to the continuous-time solution $\{q_t\}_{t\geq 0}$ of the continuity equation

$$\frac{\partial q_t(x)}{\partial t} + \nabla \cdot \left(q_t(x) v_t(x) \right) = 0 \tag{8}$$

with $v_t(x) = \nabla \frac{\delta F}{\delta q}(q_t)(x) = \nabla \log \pi(x) - \nabla \log q_t(x)$. For $\psi_t(x) = \log(q_t(x)/\pi(x))$, by noting that $\int (\mathrm{dlog} q_t(x)/\mathrm{d}t) q_t(x) dx = 0$, we have

$$\frac{\mathrm{d}F(q_t)}{\mathrm{d}t} = \int \psi_t(x) \frac{\partial q_t(x)}{\partial t} dx = -\int \psi_t(x) \nabla \cdot (q_t(x)v_t(x)) \mathrm{d}x$$
$$= \mathbb{E}_{q_t} < \nabla \psi_t, v_t >$$
$$= -\mathbb{E}_{q_t} \left(\|v_t(x)\|^2 \right) < 0,$$

which justifies that $\{q_t\}_{t\geq 0}$ is a gradient flow minimizing the KL functional F(q).

2.2 Langevin Monte Carlo diffusion

Let $\pi(dx)$ be a target probability measure defined on $\mathcal{X} \subset \mathbb{R}^d$ with density $\pi(x)$. The Langevin diffusion is the stochastic process $\{L_t\}_{t\geq 0}$ governed by the SDE

$$L_0 \sim p_0$$

$$dL_t = \frac{1}{2} \nabla \log \pi(L_t) dt + dB_t, \quad t > 0$$
(9)

where B_t is the *d*-dimensional Brownian motion and p_0 is an initial distribution on $\mathcal{X} \subset \mathbb{R}^d$. Under some regularity conditions on $U(x) = -\log \pi(x)$, this SDE has an unique solution which is an ergodic Markov process with the invariant distribution $\pi(dx)$ (Pavliotis, 2014, Chapter 4).

Let $q_t(x)$ be the probability density (w.r.t. the Lebesgue measure on \mathbb{R}^d) of L_t , then $\{q_t\}_{t\geq 0}$ is the unique solution of the *Fokker-Planck equation* (often called the forward Kolmogorov equation in the probability literature)

$$\frac{\partial q_t(x)}{\partial t} = -\nabla \cdot \left(q_t(x) \nabla \log \pi(x) \right) + \Delta q_t(x), \quad t > 0$$
(10)

$$q_0(x) = p_0(x).$$
 (11)

See Pavliotis (2014), Chapter 4. One can easily check that

$$\nabla \cdot \left(q_t(x) \nabla \log \pi(x) \right) - \Delta q_t(x) = \nabla \cdot \left(q_t(x) v_t(x) \right),$$

with $v_t(x) = \nabla \log \pi(x) - \nabla \log q_t(x)$; hence, the Fokker-Planck equation (10) is identical to the continuity equation in (8). Therefore the curve $\{q_t\}_{t\geq 0}$ induced by the Langevin dynamics can be viewed as a gradient flow that minimises some sort of discrepancy between q_t and π ; see, Dalalyan (2017) and Cheng and Bartlett (2018).

For a fixed h > 0, consider the following Langevin Monte Carlo (LMC) diffusion which is a discretisation approximation of (9)

$$dX_{t}^{h} = \frac{1}{2} \nabla \log \pi(X_{\tau(t)}^{h}) dt + dB_{t}, \quad t \ge 0,$$
(12)

where $\tau(t) := kh$ if $t \in [kh, (k+1)h)$. It implies from (12) that, at the time points kh, k=0,1,..., we have

$$X_{(k+1)h}^{h} = X_{kh}^{h} + \frac{h}{2} \nabla \log \pi(X_{kh}^{h}) + \sqrt{h} \eta_{k}, \quad \eta_{k} \stackrel{iid}{\sim} N(0, I_{d}).$$
(13)

Denote by μ_t^h the distribution of X_t^h , $t \ge 0$. The following lemma is proved in Cheng and Bartlett (2018), which says that the functional $F(\cdot)$ is reduced along the curve $\{\mu_t^h\}_{t\ge 0}$.

Lemma 1. [Cheng and Bartlett, 2018, Lemma 1] Suppose that $U(x) = -\log \pi(x)$ is strongly convex and has a Lipschitz continuous gradient. That is, there exist constants c > 0 and C > 0 such that

$$cI_d \leq \nabla^2 U(x) \leq CI_d$$
, for all $x \in \mathcal{X}$

Let $F(\mu_t^h) = \mathrm{KL}(\mu_t^h || \pi)$. Then, when the step size h is sufficiently small

$$\frac{\mathrm{d}F(\mu_t^h)}{\mathrm{d}t} \le 0, \quad t > 0.$$
(14)

The Langevin dynamics in (9) converges to the invariant distribution $\pi(dx)$, however, its convergence rate is not optimal. Many studies have aimed to improve the speed of convergence. A simple yet effective method is to add a momentum term to the drift coefficient $\nabla \log \pi(x)$; see, e.g., Hwang et al. (2005) and Kim et al. (2022). We will use accelerated Langevin dynamics in our implementation of the PMFVB method in Section 7.

3 Mean Field Variational Bayes

We are concerned with the problem of approximating a target probability measure $\pi(dx \times dy)$ defined on $\Theta = \mathcal{X} \times \mathcal{Y} \subset \mathbb{R}^{d_x} \times \mathbb{R}^{d_y}$ with density $\pi(x,y)$ (with respect to some reference measure such as the Lebesgue measure). The methodology proposed in this paper can be easily extended to cases of more than two blocks, $\Theta = \mathcal{X}_1 \times \mathcal{X}_2 \times \cdots \times \mathcal{X}_k$, k > 2. MFVB approximates $\pi(\cdot)$ by a probability measure $q(dx \times dy) = q_x(dx)q_y(dy)$ where $q_x(dx) \in \mathcal{P}(\mathcal{X})$ and $q_y(dy) \in \mathcal{P}(\mathcal{Y})$. Consider the following optimisation problem

$$q^* \in \arg \min_{q \in \mathcal{P}(\mathcal{X}) \otimes \mathcal{P}(\mathcal{Y})} \Big\{ F(q) = \mathrm{KL}(q \| \pi) \Big\}.$$
(15)

We study in Section 5.1 conditions under which the problem in (15) is well-defined and has the unique solution. Define

$$q_x^*(x) \propto \exp\left(\mathbb{E}_{q_y}\left[\log \pi(x,y)\right]\right), \quad q_y^*(y) \propto \exp\left(\mathbb{E}_{q_x}\left[\log \pi(x,y)\right]\right).$$
 (16)

MFVB turns the optimisation problem (15) into the following coordinate-descent-type problem:

Given
$$q_y$$
 solve: $\min_{q_x \in \mathcal{P}(\mathcal{X})} \left\{ \mathrm{KL}(q_x \| q_x^*) \right\},$ (17)

and

Given
$$q_x$$
 solve: $\min_{q_y \in \mathcal{P}(\mathcal{Y})} \left\{ \mathrm{KL}(q_y \| q_y^*) \right\}.$ (18)

Assuming that $q_x^*(x)$ and $q_y^*(y)$ have a standard form and that the expectations in (16) can be computed, the solutions in (17)-(18) are simply $q_x^*(x)$ and $q_y^*(y)$ respectively. These assumptions limit the use of MFVB to simple cases. For example, even in the simple Bayesian logistic regression model, MFVB cannot be used as the assumptions above are not satisfied. We propose in the next section a method for solving (15) without making those assumptions, and study in Section 5.1 the theoretical properties of F(q) and its minima q^* .

Particle Mean Field Variational Bayes 4

We now present our particle MFVB procedure. The key idea is that, whenever the optimal solutions $q_x^*(x)$ and $q_y^*(y)$ of (17) and (18) are not available in closed form, we use Langevin Monte Carlo diffusions to iteratively approximate them. We assume below that both $q_x^*(x)$ and $q_{y}^{*}(y)$ are intractable; in MFVB applications where the variational distribution is factorized into K blocks, $q = \prod_{k=1}^{K} q_k$, one only needs to use Langevin Monte Carlo diffusions to approximate those optimal solutions q_k^* that are intractable. Lemma 1 indicates that the KL functional F(q) is reduced after each iteration, together with the results that F(q) has the unique solution (c.f. Corollary 3), this justifies our particle MFVB procedure. Theorem 4 provides a formal proof.

We use a set of particles $\{X_i^{(t)}, i=1,...,M\}$ to approximate $q_x^*(x)$ at iteration t, and $\{Y_i^{(t)}, i=1,...,M\}$ to approximate $q_y^*(y), t \ge 1$. We note that, unlike in Section 2 where t denoted continuous time, in this section t denotes the tth iteration in the PMFVB algorithm. Given $q_y^{(t)}(\mathrm{d}y)$ which is approximated by $\hat{q}_y^{(t)}(\mathrm{d}y) = \frac{1}{M} \sum_i \delta_{Y_i^{(t)}}(\mathrm{d}y)$, a Langevin Monte Carlo diffusion is used to approximate $q_x^*(x) \propto \exp\left(\mathbb{E}_{q_x^{(t)}}\left[\log \pi(x,y)\right]\right)$:

$$X_{i}^{(t+1)} = X_{i}^{(t)} + \frac{h_{x}}{2} \mathbb{E}_{q_{y}^{(t)}} \left[\nabla_{x} \log \pi(X_{i}^{(t)}, y) \right] + \sqrt{h_{x}} \eta_{x,i}, \quad i = 1, ..., M$$
(19)

with $\eta_{x,i} \sim N_{d_x}(0,I)$. The term $\mathbb{E}_{q_u^{(t)}}\left[\nabla_x \log \pi(X_i^{(t)},y)\right]$ can be approximated using a subset of $\{Y_i^{(t)}, i=1,...,M\}$ by $\frac{1}{m}\sum_{k=1}^m \nabla_x \log \pi(X_i^{(t)}, Y_{i_k}^{(t)})$, where $\{Y_{i_k}^{(t)}, k=1,...,m\}$ is a random subset of size m from $\{Y_i^{(t)}, i=1,...,M\}$. That is,

$$X_{i}^{(t+1)} = X_{i}^{(t)} + \frac{h_{x}}{2m} \sum_{k=1}^{m} \nabla_{x} \log \pi(X_{i}^{(t)}, Y_{i_{k}}^{(t)}) + \sqrt{h_{x}} \eta_{x,i}, \quad i = 1, ..., M.$$
(20)

Similarly, given $q_x^{(t+1)}(dx)$ approximated by the particles $\{X_i^{(t+1)}, i=1,...,M\}$, we use a Langevin Monte Carlo diffusion to approximate $q_y^*(y) \propto \exp\left(\mathbb{E}_{q_x^{(t+1)}}\left[\log \pi(x,y)\right]\right)$:

$$Y_i^{(t+1)} = Y_i^{(t)} + \frac{h_y}{2m} \sum_{k=1}^m \nabla_y \log \pi(X_{i_k}^{(t+1)}, Y_i^{(t)}) + \sqrt{h_y} \eta_{y,i}, \quad i = 1, ..., M$$
(21)

with $\eta_{u,i} \sim N_{d_u}(0,I)$. Algorithm 1 summarises the procedure.

Algorithm 1 Particle MFVB

1: procedure PMFVB $(M, \epsilon, q_x^0, q_y^0)$

- Input: number of particles M, tolerance $\epsilon > 0$, initial distributions $q_x^{(0)}, q_y^{(0)}$. 2:
- Initialise $X_i \sim q_x^{(0)}$ and $Y_i \sim q_y^{(0)}$, $i = 1, \dots M$. $t \leftarrow 0$. 3:
- while Not $S(\epsilon)$ do 4:

```
5:
```

- Update $\{X_i^{(t+1)}, i=1,...,M\}$ as in (20) Update $\{Y_i^{(t+1)}, i=1,...,M\}$ as in (21) 6:
- 7: $t \leftarrow t + 1.$
- 8: end while
- 9: end procedure

In Algorithm 1, $S(\epsilon)$ denotes a stopping rule as a function of some tolerance $\epsilon > 0$. The computational complexity in each iteration is O(mM). Once the subset $\{Y_{i_k}^{(t)}, k = 1, ..., m\}$ has been selected, the update in (20) can be parallelised across the particles *i* as there is no communication required between the particles. Similarly, the update in (21) can also be parallelised.

We now discuss the stopping rule. When a validation data set is available, as is typically the case in deep learning applications, one can use a stopping rule based on the validation error and stop the iteration in Algorithm 1 if the validation error, or a rolling window smoothed version of it, no longer decreases. This stopping rule is recommended in Section 7 where PMFVB is used for training deep neural networks. Alternatively, the update in Algorithm 1 can be stopped using the lower bound. Let $\pi(x,y) = \tilde{\pi}(x,y)/C$ with C the normalising constant. Then,

$$\mathrm{KL}(q||\pi) = -\mathcal{L}(q) + \log C,$$

where $\mathcal{L}(q)$ is the lower bound term

$$\mathcal{L}(q) = \int \log \widetilde{\pi}(x, y) q(\mathrm{d}x, \mathrm{d}y) + H(q), \quad H(q) = -\int \log q(x, y) q(\mathrm{d}x, \mathrm{d}y).$$

The entropy term H(q) encourages the spread of the particles to avoid their collapse to a degenerate distribution. However, as the LMC diffusion already spreads the particles by adding a Gaussian noise to them (c.f. (13)), hence circumvent the convergence to a degenerate measure. At the *t*th iteration, given the *M* particles $\{X_i^{(t)}, Y_i^{(t)}\}_{i=1}^M$ approximating *q*, we suggest approximating the entropy H(q) by $\log(M)$. The lower bound term at iteration *t*th can then be approximated by

$$\widehat{\mathcal{L}} = \frac{1}{M} \sum_{i} \log \widetilde{\pi}(X_i^{(t)}, Y_i^{(t)}) + \log(M).$$
(22)

5 Theoretical analysis of particle MFVB

In order to avoid technical complications, we will assume in this section that \mathcal{X} and \mathcal{Y} are compact sets in \mathbb{R}^{d_x} and \mathbb{R}^{d_y} , respectively. All proofs of the theorems and corollaries are in the Appendix.

5.1 Properties of functional F(q) on the Wasserstein space

We first study the properties of the KL functional F(q) on the Wasserstein space $\mathcal{Q} = \mathbb{W}_2(\mathcal{X}) \otimes \mathbb{W}_2(\mathcal{Y})$.

Theorem 2. Assume that \mathcal{X} and \mathcal{Y} are compact sets and that $\pi(x,y)$ is continuous in both x and y. Then,

- (i) F(q) is lower semi-continuous (w.r.t. the weak convergence on Q).
- (ii) F(q) is convex.

Corollary 3. Under the assumptions in Theorem 2, F(q) has an unique minima on Q.

5.2 Convergence of the particle MFVB algorithm

As the number of particles $M \to \infty$, Algorithm 1 defines a sequence of measures $\{q^{(t)}(dx \times dy) = q_x^{(t)}(dx)q_y^{(t)}(dy), t = 1, 2, ...\}$ on Q. The theorem below shows that the KL functional $F(q^{(t)})$ is non-increasing over t, and hence $q^{(t)}$ converges to the solution q^* .

Theorem 4. Assume that, for each fixed y, $U(x) = -\log \pi(x,y)$ is strongly convex and has a Lipschitz continuous gradient w.r.t. x. That is, there exist constants $c_1 > 0$ and $C_1 > 0$ such that

$$c_1 I_{d_x} \leq \nabla^2 U(x) \leq C_1 I_{d_y}$$
, for all x.

Similarly, for each fixed x, $V(y) = -\log \pi(x,y)$ is strongly convex and has a Lipschitz continuous gradient w.r.t. y. That is, there exist constants $c_2 > 0$ and $C_2 > 0$ such that

$$c_2 I_{d_y} \leq \nabla^2 V(y) \leq C_2 I_{d_y}, \text{ for all } y$$

Then, if the step sizes h_x and h_y are sufficiently small and $M \to \infty$, $F(q^{(t)})$ is non-increasing over t, and $q^{(t)}$ converges to the unique minima q^* of F(q).

5.3 Posterior consistency of q^*

This section studies the properties of the particle MFVB solution $q^* = q_n^*$ in the context of Bayesian inference where the target $\pi(x,y) = \pi_n(\theta)$ is a posterior distribution

$$\pi_n(\theta) = p(\theta | X^{(n)})$$

of a model parameter $\theta \in \mathbb{R}^d$, and $X^{(n)}$ denotes the data of size n. Is the PMFVB approximation q_n^* posterior consistent? i.e. does $q_n^*(d\theta)$ concentrate on a small neighborhood of the true parameter as the sample size $n \to \infty$? We look at this problem from the frequentist point of view where we assume that the true data generating parameter exists. To study these questions, we first define some notation.

Let $p_{\theta}^{(n)}(\mathrm{d}X^{(n)})$ be the distribution of data $X^{(n)}$ under the model, parameterized by $\theta \in \Theta$. Assume that $X^{(n)}$ is generated under some true parameter $\theta_0 \in \Theta$, and denote by $p_0^{(n)}(\mathrm{d}X^{(n)})$ the true underlying distribution of $X^{(n)}$. Let $\pi_0(\mathrm{d}\theta) \in \mathcal{P}(\Theta)$ be the prior distribution of θ . The posterior distribution is

$$\pi_n(\mathrm{d}\theta) \propto \pi_0(\mathrm{d}\theta) p_{\theta}^{(n)}(X^{(n)}).$$

We shall study the asymptotic behavior of the PMFVB variational posterior

$$q_n^* = \arg\min_{q \in \mathcal{Q}} \mathrm{KL}(q \| \pi_n)$$

with the space of probability measures \mathcal{Q} having the factorised form in Section 3, $\mathcal{Q} = \mathcal{P}(\mathcal{X}) \otimes \mathcal{P}(\mathcal{Y})$, $\Theta = \mathcal{X} \times \mathcal{Y}$. We note that we do not need to equip \mathcal{Q} with the Wassterstein distance in this section.

The asymptotic behavior and convergence rate of the posterior $\pi_n(d\theta)$ are well studied in the Bayesian statistics literature; see, e.g., Ghosal et al. (2000). The asymptotic behavior of the conventional VB approximation was studied recently in Zhang and Gao (2019) and Alquier and Ridgway (2019), who study the conditions on the variational family (also the prior π_0 and the likelihood $p_{\theta}^{(n)}$) to characterize the convergence properties of the variational posterior. The predicament with conventional VB is that the variational family should not be too large, so that the VB optimization is solvable; but it should not be too small either, so that the variational posterior can still achieve some sort of posterior consistency. It turns out that the variational family Q in our particle MFVB is general enough; using the results in Zhang and Gao (2019), we will show that the PMFVB approximation q_n^* shares the posterior consistency as the posterior $\pi_n(d\theta)$ does.

We need the following assumptions on the prior π_0 and likelihood $p_{\theta}^{(n)}$.

Assumption 5. Let ε_n be a sequence of positive numbers such that $\varepsilon_n \to 0$ and $n\varepsilon_n^2 \ge 1$, and C_1, C_2 and C are constants such that $C > C_2 + 2$.

(A1) Testing condition: For any $\varepsilon > \varepsilon_n$, there exist a set $\Theta_n(\varepsilon) \subset \Theta$ and a test function $\phi_n = \phi_n(X^{(n)}) \in [0,1]$ such that

$$\mathbb{E}_{p_0^{(n)}}(\phi_n) \le \exp(-Cn\varepsilon^2) \quad and \quad \sup_{\substack{\theta \in \Theta_n(\varepsilon), \\ \|\theta - \theta_0\|_2^2 > C_1\varepsilon^2}} \mathbb{E}_{p_{\theta}^{(n)}}(1 - \phi_n) \le \exp(-Cn\varepsilon^2)$$

(A2) Prior mass conditions:

$$\pi_0(\Theta_n(\varepsilon)^c) \le \exp(-Cn\varepsilon^2)$$

and, for some $\rho > 1$,

$$\pi_0\Big(\theta: D_\rho(p_0^{(n)} \| p_\theta^{(n)}) \le C_2 n \varepsilon_n^2\Big) > 0, \quad \text{for any } n.$$

(A3) Smoothness:

$$|\log \pi_0(\theta) - \log \pi_0(\theta')| \le C_3 ||\theta - \theta'||_2, \, \forall \theta, \theta' \in \Theta$$

for some $C_3 > 0$, and

$$\begin{aligned} |\log p_{\theta}^{(n)}(X^{(n)}) - \log p_{\theta'}^{(n)}(X^{(n)})| \leq C_4(X^{(n)}) ||\theta - \theta'||_2, \ \forall \theta, \theta' \in \Theta \\ with \ C_5 := \mathbb{E}_{p_0^{(n)}} \left[C_4(X^{(n)}) \right] < \infty. \end{aligned}$$

Here, $D_{\rho}(p||q)$ denotes the ρ -Rényi divergence between two probability measures p and q,

$$D_{\rho}(p||q) = \begin{cases} \frac{1}{\rho-1} \log \int \left(\frac{\mathrm{d}p}{\mathrm{d}q}\right)^{\rho} \mathrm{d}q, & \rho \neq 1, \\ \mathrm{KL}(p||q), & \rho = 1. \end{cases}$$

Assumptions (A1) and (A2) are standard assumptions in the Bayesian statistics literature (Ghosal et al., 2000; Zhang and Gao, 2019), that are used to characterize the convergence rate of the posterior distribution. Assumption (A1) states that, restricted to a subset $\Theta_n(\varepsilon)$ of Θ , there exists a test function that is able to distinguish the true probability measure from the complement of its neighborhood. Assumption (A2) requires that the prior distribution concentrates on $\Theta_n(\varepsilon)$ and puts a positive mass on "good" values of θ in the sense that $p_{\theta}^{(n)}$ is close enough to the true measure $p_0^{(n)}$ in terms of the ρ -Rényi divergence. Under these assumptions, one can prove that the convergence rate of the posterior $\pi_n(d\theta)$ to the true data generating measure is ε_n^2 (Ghosal et al., 2000; Zhang and Gao, 2019). Typically, $\varepsilon_n = 1/\sqrt{n}$. Assumption (A3) requires some smoothness of the prior and likelihood with respect to θ . The theorem below shows that q_n^* is posterior consistent. **Theorem 6.** Suppose that conditions (A1), (A2) and (A3) are satisfied. Then, for any $\epsilon > 0$,

$$q_n^* \Big(\|\theta - \theta_0\|_2^2 > \epsilon \Big) = o(1) \xrightarrow{n \to \infty} 0, \quad p_0^{(n)} - a.s.$$

$$\tag{23}$$

6 Numerical examples

6.1 Bayesian logistic regression

Although Bayesian logistic regression is a benchmark model in statistics, given the lack of a conjugate prior in this problem, it is not straightforward to use the classical MFVB method. We demonstrate in this section that it is straightforward to use the PMFVB method for Bayesian logistic regression. Consider the model

$$\beta \sim N(0, \sigma_0^2 I_d), \quad y_i \sim \text{Binomial}(1, \sigma(x_i^\top \beta)), \quad \sigma(x_i^\top \beta) = \frac{1}{1 + \exp(-x_i^\top \beta)},$$
(24)

where $\beta = (\beta_0, \beta_1, \beta_2, \beta_3)^{\top}$ and $x_i = (1, x_{i,1}, x_{i,2}, x_{i,3})^{\top}$. We generated a dataset of size n = 200 from (24) with d = 4 and $\sigma_0^2 = 4$. The likelihood is

$$L(\beta) = \prod_{i=1}^{n} \left(\sigma(x_i^{\top}\beta) \right)^{y_i} \left(1 - \left(\sigma(x_i^{\top}\beta) \right) \right)^{1-y_i}$$

with posterior

$$\pi(\beta) \propto p(\beta) L(\beta).$$

We consider the PMFVB procedure with the model parameters β factorized into two blocks $\theta_1 = (\beta_0, \beta_1)^\top$ and $\theta_2 = (\beta_2, \beta_3)^\top$. Write $x_i^{(1)} = (1, x_{i,1})^\top$ and $x_i^{(2)} = (x_{i,2}, x_{i,3})^\top$. The gradient of the log posterior with respect to θ_1 and θ_2 is given by

$$\nabla_{\theta_1} \log \pi(\theta_1, \theta_2) = \sum_{i=1}^n \left(y_i - \sigma \left(x_i^{(1)^\top} \theta_1 + x_i^{(2)^\top} \theta_2 \right) \right) x_i^{(1)} - \frac{1}{\sigma_0^2} \theta_1$$

and

$$\nabla_{\theta_2} \log \pi(\theta_1, \theta_2) = \sum_{i=1}^n \left(y_i - \sigma \left(x_i^{(1)^\top} \theta_1 + x_i^{(2)^\top} \theta_2 \right) \right) x_i^{(2)} - \frac{1}{\sigma_0^2} \theta_2,$$

respectively.

The PMFVB algorithm 1 maintains a set of M particles $\{\theta_{1,i}^{(t)}, \theta_{2,i}^{(t)}\}_{i=1,\dots,M}$ over iterations $t \ge 0$. At iteration t+1, according to (20), the first block of the particles is updated as

$$\theta_{1,i}^{(t+1)} = \theta_{1,i}^{(t)} + \frac{h}{2m} \sum_{k=1}^{m} \nabla_{\theta_1} \log \pi(\theta_{1,i}^{(t)}, \theta_{2,i_k}^{(t)}) + \sqrt{h} N(0, I_2),$$
(25)

where $\{\theta_{2,i_k}^{(t)}\}_{k=1,\dots,m}$ is a random subset of size m from $\{\theta_{2,i}^{(t)}\}_{i=1,\dots,M}$, and h>0 is a step size. The second block of particles is updated as

$$\theta_{2,i}^{(t+1)} = \theta_{2,i}^{(t)} + \frac{h}{2m} \sum_{k=1}^{m} \nabla_{\theta_2} \log \pi(\theta_{1,i_k}^{(t+1)}, \theta_{2,i}^{(t)}) + \sqrt{h} N(0, I_2),$$
(26)

where $\{\theta_{1,i_k}^{(t+1)}\}_{k=1,\dots,m}$ is a random subset from $\{\theta_{1,i}^{(t+1)}\}_{i=1,\dots,M}$. The PMFVB procedure for approximating the posterior $\pi(\beta)$ iterates between (25) and (26) until stopping.

Below, we implemented the PMFVB algorithm using M = 3000 particles, and the optimisation time took 18 seconds. In comparison, the MCMC (Halmitonian Monte Carlo) was conducted using PyMC with standard setup, 10,000 samples and 1,000 burn-in period, and the sampling procedure took 54 seconds. Both algorithms were run on the same Dell Optiplex 7490 AIO (i7-11700) computer. The trace plot in Figure 1 shows the lower bound (22) over the iterations. Figure 2 plots the marginal posteriors using kernel density estimation based

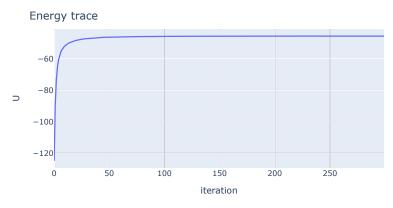
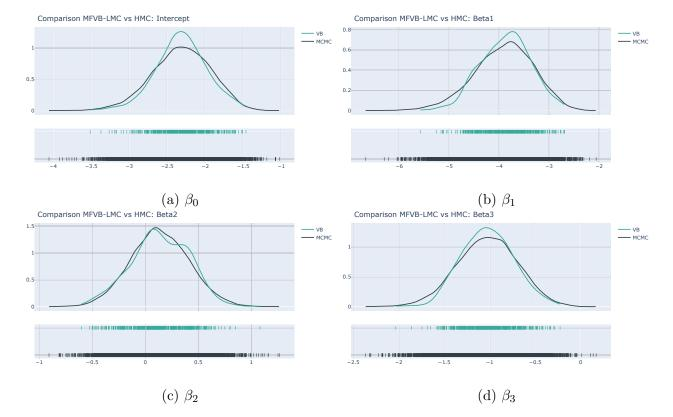


Figure 1: The trace plot of the PMFVB lower bound in Bayesian logistic regression.



on the PMFVB particles and Hamiltonian MC, and we can see that the results are similar.

Figure 2: The estimated posterior density curves and rug plots of Bayesian logistic regression: the green is of the PMFVB and black of HMC (generated using PyMC).

6.2 Stochastic volatility

This section applies the PMFVB method to Bayesian inference in the Stochastic Volatility (SV) model (Taylor, 1982). Let $\{y_t, t=1,2,...\}$ be an asset return time series. The SV model is

$$y_t \sim N(0, e^{x_t}), \ t = 1, 2, ..., T$$
 (27)

$$x_t \sim N(\mu(1-\phi)+\phi x_{t-1},\sigma^2), \ t=2,...,T, \ x_1 \sim N(\mu,\sigma^2/(1-\phi^2)),$$
 (28)

with $\mu \in \mathbb{R}, \phi \in (-1,1)$ and $\sigma^2 > 0$ being the model parameters. Write $\theta = (\mu, \phi, \sigma^2)$. Following Kim et al. (1998) we use the prior $\mu \sim N(0, \sigma_0^2)$ with $\sigma_0^2 = 10$, $\tau = (1+\phi)/2 \sim \text{Beta}(a_0, b_0)$ with $a_0 = 20$ and $b_0 = 1.5$, and $\sigma^2 \sim \text{inverse-Gamma}(\alpha_0, \beta_0)$ with $\alpha_0 = 2.5$ and $\beta_0 = 0.025$. It is challenging to perform Bayesian inference for the SV model because the likelihood $p(y|\theta)$ is a high-dimensional integral over the latent variables $x = x_{1:T}$. A number of Bayesian methods are available for estimating the SV model including SMC² (Chopin et al., 2013; Gunawan et al., 2022) and fixed-form Variational Bayes (Tran et al., 2020). However, to the best of our knowledge, MFVB has never been successfully used for SV.

To apply the PMFVB for SV, we use the following factorized variational distribution

$$q(\theta, x) = q(\mu)q(\sigma^2)q(\phi, x).$$
⁽²⁹⁾

This factorization leads to an analytical update for $q(\mu)$ and $q(\sigma^2)$, and we only need one LMC procedure to update $q(\phi, x)$, see Appendix A for the derivation. One could also use

$$q(\theta, x) = q(\theta)q(x), \tag{30}$$

but then two LMC procedures are needed to update $q(\theta)$ and q(x) as $q(\theta)$ cannot be updated analytically.

We generate a return time series of T=500 observations from the SV model (27)-(28) with $\mu=1, \phi=0.8$ and $\sigma=0.5$. Figure 3 plots the posterior densities for θ estimated by the PMFVB and SMC methods. We use 500 particles in both methods. The CPU time taken by PMFVB and SMC was 8.2 and 29.3 minutes, respectively. The running time for SMC depends on many factors such as the number of particles used in the particle filter for estimating the likelihood and the number of Markov moves. We select these numbers following what is typically used in the literature; see, e.g., Gunawan et al. (2022). Figure 3 shows that the PMFVB estimates for μ and ϕ are almost identical to that of SMC except the estimate of σ^2 where PMFVB underestimates the posterior variance. This is the well-known problem for the MFVB method due to the factorization (29) it imposes on the variational distribution. Section 8 suggests a possible solution.

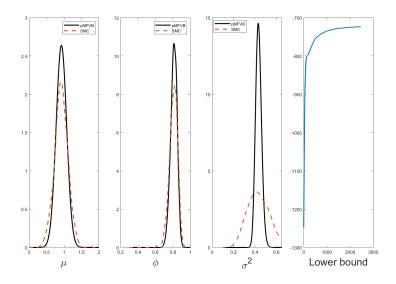


Figure 3: The posterior density curves for the SV model parameters estimated by PMFVB (solid line) and SMC (dashed line). The fist panel from the right shows the smoothed lower bound in PMFVB over a window of size 50.

7 Particle MFVB for Bayesian neural networks

This section presents a variant of the PMFVB approach for Bayesian inference in big models like deep neural networks. One of the most commonly used method for Bayesian inference in deep learning is perhaps the Stochastic Gradient Langevin Dynamics (SGLD) method of Welling and Teh (2011) and its variants. Let $\theta \in \mathbb{R}^d$ be the model parameters and $\pi(d\theta)$ their posterior distribution. The SGLD algorithm is based on the discretisation of the Langevin diffusion (9)

$$\theta^{(t+1)} = \theta^{(t)} + \frac{h}{2} \nabla \widehat{\log \pi(\theta^{(t)})} + \sqrt{h} \eta_t, \quad \eta_t \stackrel{i.i.d}{\sim} N(0, I_d),$$
(31)

where $\nabla \log \pi(\theta)$ is an unbiased estimator of the gradient $\nabla \log \pi(\theta)$, often computed from a data mini-batch. There is a large literature aiming at improving SGLD by exploiting the curvature structure of the log-target density function. For example, Li et al. (2016) propose a preconditioned Stochastic Gradient Langevin Dynamics (pSGLD) that rescales the gradient of the log target density by a diagonal matrix learnt using the second moments of the previous gradients. Kim et al. (2022) introduce several SGLD schemes that add an adaptive drift to the noisy log-gradient estimator. See also Girolami and Calderhead (2011) and Chen et al. (2014).

7.1 The algorithm

We introduce three ingredients to make the PMFVB approach computationally efficient in big-data and complex-model situations.

First, we propose to choose the updating block randomly in each iteration t and for each particle i. Let $\iota = \{1 \le j_1 < j_2 < ... j_m \le d\}$ be an index subset of size m from $\{1, 2, ..., d\}$. We

denote by $\theta(\iota) = (\theta_{j_1}, ..., \theta_{j_m})$ the sub-vector obtained from θ corresponding to the index set ι ; and by $\theta(\backslash \iota)$ the vector from θ after removing the components in $\theta(\iota)$. For iteration t and for each particle i, the index set ι_i is randomly selected (we suppress the dependence on t for notational simplicity), the corresponding block of m components $\theta_i^{(t)}(\iota_i)$ of $\theta_i^{(t)}$ is updated via LMC

$$\theta_i^{(t+1)}(\iota_i) = \theta_i^{(t)}(\iota_i) + \frac{h}{2} \mathbb{E}_{q_{\theta(\backslash \iota)}^{(t)}} \left[\nabla_{\theta(\iota_i)} \log \pi \left(\theta_i^{(t)}(\iota_i), \theta(\backslash \iota_i) \right) \right] + \sqrt{h} \eta_i,$$
(32)

with $\eta_i \sim N_m(0,I)$. Here, $q_{\theta(\backslash \iota_i)}^{(t)}$ denotes the marginal distribution of the particles $\theta_i^{(t)}$ w.r.t. the $\theta(\backslash \iota_i)$ components.

Second, we propose to approximate the integral $\mathbb{E}_{q_{\theta(\backslash \iota_i)}^{(t)}} \left[\nabla_{\theta(\iota_i)} \log \pi \left(\theta_i^{(t)}(\iota_i), \theta(\backslash \iota_i) \right) \right]$ in (32) by $\nabla_{\theta(\iota_i)} \log \pi \left(\theta_i^{(t)}(\iota_i), \bar{\theta}^{(t)}(\backslash \iota_i) \right)$, where $\bar{\theta}^{(t)}$ is the sample mean of the particles $\{\theta_i^{(t)}, i=1,...,M\}$. This leads to a significant reduction in computational time, compared to an alternative that averages over a subset of particles as in (20).

Third, it is desirable to incorporate an adaptive SGLD scheme into the LMC update in PMFVB. Our work uses the ADAM-based adaptive-drift SGLD scheme of Kim et al. (2022). Algorithm 2 summarises the method.

Algorithm 2 Particle MFVB for neural networks

procedure PMFVB-NN(h, β₁,β₂,a,λ,ε)
 Input: step size h, smoothing weights β₁,β₂, tolerance ε>0, scale factor a and λ>0.
 Initialise particles θ_i⁽⁰⁾ ~ p₀, i=1,...,M, m₀=0, v₀=0, t=0.

4: while Not $S(\epsilon)$ do

5:
$$g_t \leftarrow m_t \oslash \sqrt{v_t + \lambda} \text{ and } \bar{\theta}^{(t)} \leftarrow \frac{1}{M} \sum_{i=1}^M \theta_i^{(t)}$$

6: for i in [M] do

7:

$$\iota_i \leftarrow \{1 \leq j_1 < j_2 < \dots j_m \leq d\}, \ j_i \in \{1, \dots, d\}$$
 are randomly selected.

8: Update:
$$\tilde{g}_t := \left(\nabla_{\theta(\iota_i)} \log \pi \left(\theta_i^{(t)}(\iota_i), \bar{\theta}^{(t)}(\backslash \iota_i) \right) + a g_t(\iota_i) \right)$$

$$\theta_i^{(t+1)}(\iota_i) \leftarrow \theta_i^{(t)}(\iota_i) + \frac{h}{2}\tilde{g}_t + \sqrt{h}\eta_i, \ \eta_i \sim N_m(0, I)$$

$$\theta_i^{(t+1)} \leftarrow \left(\theta_i^{(t+1)}(\iota_i), \theta_i^{(t)}(\backslash \iota_i)\right)$$
(33)

9: $g_i^{(t)} \leftarrow \nabla_{\theta} \log \pi(\theta_i^{(t+1)})$, new gradient 10: Update the adaptive drift

$$\bar{g}_t \leftarrow \frac{1}{M} \sum_{i=1}^M g_i^{(t)}, \quad \bar{v}_t \leftarrow \sqrt{\frac{1}{M} \sum_i (g_i^{(t)} - \bar{g}_t) \odot (g_i^{(t)} - \bar{g}_t)} \\ m_{t+1} \leftarrow \beta_1 m_t + (1 - \beta_1) \bar{g}_t, \quad v_{t+1} \leftarrow \beta_2 v_t + (1 - \beta_2) \bar{v}_t.$$

11: **end for**

12: t = t + 1.

13: end while14: end procedure

In Algorithm 2, \oslash and \odot denote the component-wise division and multiplication operator, respectively.

The implementation below follows Kim et al. (2022) and sets $\beta_1 = 0.9$, $\beta_2 = 0.99$, a = 100 and $\lambda = 10^{-8}$. The block size *m* is 10% of the length *d* of θ . The step size *h* is typically 0.001.

7.2 Applications

7.2.1 Bayesian neural networks for regression

Consider the neural network regression model

$$y_i = \eta(x_i, w) + \epsilon_i, \ \epsilon_i \sim N(0, \sigma^2), \ i = 1, ..., n,$$
(34)

where $\eta(x_i, w)$ is the output from a neural network with the input x_i and weights $w = \{w_j, j = 1, ..., d_w\}$. Neural networks are prone to overfitting and the Bayesian framework provides a principle way for dealing with this problem by using a regularization prior on the weights. We consider the following adaptive ridge-type regularization prior on the weights

$$\begin{aligned} w_j | \tau_j &\sim N(0, \tau_j), \, j = 1, \dots, d_w, \\ \tau_i &\sim \text{Inverse Gamma}(\alpha_0, \beta_0). \end{aligned}$$

$$(35)$$

We set $\alpha_0 = 1$ and $\beta_0 = 0.01$ in all the examples below. For the variance σ^2 , we use the improper prior $p(\sigma^2) \sim 1/\sigma^2$ (Park and Casella, 2008). The model parameters include $\theta = (w, \tau = \{\tau_j, j = 1, ..., d_w\}, \sigma^2)$. Given the different roles of w, τ and σ^2 , it is natural to use the following factorized variational distribution in PMFVB

$$q(\theta) = q(w)q(\tau)q(\sigma^2).$$
(36)

It can be seen that, the optimal MFVB distribution for τ is $q(\tau) = \prod_j q(\tau_j)$, where $q(\tau_j)$ has an Inverse-Gamma density with scale $\alpha_0 + 1/2$ and rate $\beta_0 + \langle w_j^2 \rangle/2$. Here, as common in the MFVB literature, $\langle \cdot \rangle$ denotes the expectation with respect to the variational distribution q. The optimal MFVB distribution for σ^2 is Inverse-Gamma with scale n/2 and shape $\frac{1}{2} \langle \sum_{i=1}^n (y_i - \eta(x_i, w))^2 \rangle$. The terms $\langle w_j^2 \rangle$ and $\langle \sum_{i=1}^n (y_i - \eta(x_i, w))^2 \rangle$ can be approximated using the *w*-particles. The optimal MFVB distribution for the weights w has the log-density

$$\log q(w) = -\frac{1}{2} \sum_{j=1}^{d_w} \langle \frac{1}{\tau_j} \rangle w_j^2 - \frac{1}{2} \langle \frac{1}{\sigma^2} \rangle \sum_{i=1}^n (y_i - \eta(x_i, w))^2,$$
(37)

which indicates that q(dw) cannot be updated analytically. Note that the expectation terms $\langle \frac{1}{\tau_j} \rangle$ and $\langle \frac{1}{\sigma^2} \rangle$ can be computed analytically. Based on (37), a Langevin MC procedure in Algorithm 2 is used to approximate the distribution q(dw).

A simulation study

We simulate data from the following non-linear model (Tran et al., 2020)

$$y = 5 + 10x_1 + \frac{10}{x_2^2 + 1} + 5x_3x_4 + 2x_4 + 5x_4^2 + 5x_5 + 2x_6 + \frac{10}{x_7^2 + 1} + 5x_8x_9 + 5x_9^2 + 5x_{10} + \epsilon,$$

where $\epsilon \sim \mathcal{N}(0,1)$, $(x_1,...,x_{20})^{\top}$ are generated from a multivariate normal distribution with mean zero and covariance matrix $(0.5^{|i-j|})_{i,j}$; the last ten variables are not in the regression. The training data has 100,000 observations, the validation and test dataset each has 10,000 observations.

We compare the predictive performance of PMFVB with Gaussian VB of Tran et al. (2020), SGLD of Welling and Teh (2011), preconditioned SGLD of Li et al. (2016) and the ADAM-based adaptive drift SGLD of Kim et al. (2022). We use 300 particles in PMFVB. For the SGLD methods, one must first transform τ and σ^2 into an unconstrained space, then apply the Langevin MC to jointly sample both the weights w, the transformed σ^2 and the latent (transformed) τ . The dimension of this LMC is double that of the LMC used in the PMFVB method where one needs to sample w only. We set the tuning parameters in the SGLD methods following the suggestion in the papers where these methods are proposed.

The performance metrics include the best validation-data partial predictive score (PPS) and the test-data PPS,

$$PPS = -\frac{1}{|D|} \sum_{(x,y)\in D} p(y|x,\widehat{\theta})$$

where D is the validation and test data, respectively, $\hat{\theta}$ is the posterior mean estimate of the model parameters. We also report the test-data MSE and the CPU running time (in minutes). For each method, the Bayesian neural network model is trained until the validation PPS no longer decreases after 100 iterations. Table 1 summarizes the result, which is based on 10 different runs for each algorithm. The PMFVB method achieves the best predictive performance; it is also stable across different runs as reflected by the standard deviations. In terms of the running time, the precondioned SGLD is the most efficient. We note, however, that the PMFVB is parallelisable and the running time can be greatly reduced if multiple-core computers are used.

Method	Validation PPS	Test PPS	Test MSE	CPU
Gaussian VB	1.2305(0.0678)	1.2513(0.0714)	4.3795(0.6384)	18.78
SGLD	$1.3751 \ (0.1060)$	$1.3881 \ (0.1055)$	4.9997 (1.1608)	2.74
Precondioned SGLD	1.0527(0.1274)	1.0676(0.1335)	3.1517(0.8158)	1.36
Adam SGLD	1.1849(0.0485)	$1.2021 \ (0.0487)$	3.7987(0.4874)	4.26
PMFVB	0.8239 (0.0642)	0.8598 (0.0640)	2.0631 (0.2603)	16.29

Table 1: Simulation data: Predictive performance in term of the partial predictive score (PPS), the mean squared error (MSE) and CPU time, averaged over 10 different runs. The numbers in brackets are the standard deviation across the replicates. The best scores for each performance metric are highlighted in bold. The structure of the neural net is (20,20,20,1), i.e., one input layer of 20 units, two hidden layers each of 20 units and one output unit.

The HILDA data

The Household, Income and Labour Dynamics in Australia (HILDA) Survey² data consists of many household-based variables about economic and personal well-being. We apply the Bayesian neural network model to predict the Income, using 43 covariates many of which are dummy variables used to encode the categorical variables. The dataset was randomly divided into a training set of 14,010 observations, a validation and test dataset each of 1751 observations (training for fitting, validation for tuning, test for final performance evaluation). We use a neural network with three hidden layers, each having 50 units. We use the same algorithm settings as in the previous simulation example. Table 2 summarizes the result which shows that the PMFVB algorithm achieves the best predictive performance together with the highest stability (across different runs).

Method	Validation PPS	Test PPS	Test MSE	CPU
Gaussian VB	-0.0957(0.0071)	-0.1474(0.0143)	0.2739(0.0078)	10.62
SGLD	-0.1272(0.0035)	$-0.1850 \ (0.0051)$	$0.2541 \ (0.0026)$	2.40
Precondioned SGLD	-0.1065(0.0141)	-0.1621(0.0190)	0.2612(0.0037)	5.42
Adam SGLD	-0.1321(0.0035)	-0.1897(0.0022)	0.2516(0.0011)	1.57
PMFVB	-0.1331 (0.0019)	-0.1932 (0.0014)	0.2498(0.0007)	9.07

Table 2: HILDA data: Predictive performance in term of the partial predictive score (PPS), the mean squared error (MSE) and CPU time, averaged over 10 different runs. The numbers in brackets are the standard deviation across the replicas. The best scores for each performance metric are highlighted in bold. The structure of the neural net is (43,50,50,50,1), i.e. three hidden layers each of 50 units.

7.2.2 Bayesian neural networks for classification

Consider the neural network binary classification model

$$y_i \sim \text{Binomial}(1, p(x_i, w)),$$

$$p(x_i, w) = \frac{1}{1 + \exp(-\eta(x_i, w))}, \quad i = 1, ..., n$$

where $\eta(x_i, w)$ is the output from a neural network with the input x_i and weights $w = \{w_j, j = 1, ..., d_w\}$. We use the same regularisation prior as in regression (35). The model parameters are $\theta = (w, \tau = \{\tau_j, j = 1, ..., d_w\})$. We consider the following factorization in the PMFVB

$$q(\theta) = q(w)q(\tau).$$

The optimal MFVB distribution for τ is $q(\tau) = \prod_j q(\tau_j)$, where $q(\tau_j)$ has an Inverse-Gamma density with scale $\alpha_0 + 1/2$ and rate $\beta_0 + \langle w_j^2 \rangle/2$. The term $\langle w_j^2 \rangle$ can be approximated from

²The HILDA Survey was conducted by the Australian Government Department of Social Services (DSS). The findings and views reported in this paper, however, are those of the authors and should not be attributed to the Australian Government, DSS, or any of DSS' contractors or partners.

the w-particles. The optimal MFVB distribution for the weights w has the log-density

$$\log q(w) = -\frac{1}{2} \sum_{j=1}^{d_w} \langle \frac{1}{\tau_j} \rangle w_j^2 + \sum_{i=1}^n \left(y_i \eta(x_i, w) - \log(1 + e^{\eta(x_i, w)}) \right).$$
(38)

The expectation term $\langle \frac{1}{\tau_j} \rangle$ can be computed analytically. Based on (38), a Langevin MC procedure in Algorithm 2 is used to approximate the distribution q(dw).

The census data

The census dataset conducted by the U.S. Census Bureau is available on the UCI Machine Learning Repository. The task is to classify whether a person's income is over \$50K per year, based on 14 covariates including age, work class, race, etc. Using dummy variables to represent the categorical variables, there are totally 103 input variables in our Bayesian neural network model. The full dataset of 45,221 observations is divided into a training set (53%), validation set (14%) and test set (33%). We use 200 particles in the PMFVB method. Table 3 summarizes the result which shows that the PMFVB obtains the best predictive performance compared with the other methods.

Method	Validation PPS	Test PPS	Test MCR	CPU
SGLD	$0.3153\ (0.0046)$	$0.4304\ (0.0348)$	$0.1990\ (0.0033)$	3.83
Precondioned SGLD	0.3133(0.0012)	$0.4407 \ (0.0251)$	$0.2034 \ (0.0051)$	3.47
Adam SGLD	0.3109(0.0011)	0.4422(0.0211)	0.2097 (0.0079)	3.20
PMFVB	0.3052 (0.0008)	$0.4217 \ (0.0069)$	0.1958 (0.0030)	18.30

Table 3: Census data: Predictive performance in term of the partial predictive score (PPS), miss-classification rate (MCR), and CPU time, averaged over 10 different runs. The numbers in brackets are the standard deviation across the runs. The best scores for each performance metric are highlighted in bold. The structure of the neural net is (103,100,100,1).

8 Discussion

We propose a particle-based MFVB procedure for Bayesian inference. The PMFVB method extends the scope of classical MFVB, is widely applicable and enjoys attractive theoretical properties. The new method can also be used for training Bayesian deep learning models.

The main limitation of MFVB methods including PMFVB is the use of factorized variational distributions, which might fail to capture the dependence structure between the blocks of variables. This limitation can be mitigated using the reparametrisation method of Tan (2021). Write the target distribution as $\pi(x,y) = \pi_x(x)\pi_{y|x}(y|x)$. Let b(x) and H(x) be the gradient and minus Hessian of $\log \pi_{y|x}(y|x)$ at some point $y=y_0$. Assume that H(x) is positive definite, consider the transformation $\tilde{y} = H(x)^{1/2}(y-\mu(x))$ with $\mu(x) = H(x)^{-1}b(x)+y_0$. The joint density of x and \tilde{y} is

$$\widetilde{\pi}(x,\widetilde{y}) = |H(x)|^{-1/2} \pi_x(x) \pi_{y|x} \big(H(x)^{-1/2} \widetilde{y} + \mu(x)|x \big).$$

The motivation is that, if $\pi_{y|x}(y|x) \sim N(\mu(x), H(x)^{-1})$, then $\tilde{y} \sim N(0, I)$ and is independent of x. In general, we can expect that the dependence between x and \tilde{y} is reduced and much less than the dependence between x and y. Tan (2021) considers this reparametrisation approach in Gaussian Variational Bayes and documents significant improvement in posterior approximation accuracy. Coupling the reparametrisation approach with PMFVB could lead to an efficient technique for Bayesian inference. This research is in progress.

Appendix A: Derivation for the SV example

The joint posterior of θ and latent x is

$$\pi(\theta, x) \propto p(\theta)p(x|\theta)p(y|x, \theta) \\ = p(\mu)p(\phi)p(\sigma^2)N(x_1|\mu, \frac{\sigma^2}{1-\phi^2})\prod_{t=2}^T N(x_t|\mu(1-\phi) + \phi x_{t-1}, \sigma^2)\prod_{t=1}^T N(y_t|0, e^{x_t}),$$

where $p(\mu) = N(\mu|0,\sigma^2)$, $p(\phi) \propto ((1+\phi)/2)^{a_0-1} ((1-\phi)/2)^{b_0-1}$, and $p(\sigma^2) \propto (\sigma^2)^{-(1+\alpha_0)} \exp(-\beta_0/\sigma^2)$. Using (16), the optimal MFVB distribution $q(\mu)$ is $N(\mu_q,\sigma_q^2)$ with $\mu_q = B/A$ and $\sigma_q^2 = 1/A$, where

$$A = \frac{1}{\sigma_0^2} + \frac{\alpha_{\sigma^2}}{\beta_{\sigma^2}} \langle 1 - \phi^2 \rangle + (T - 1) \frac{\alpha_{\sigma^2}}{\beta_{\sigma^2}} \langle (1 - \phi)^2 \rangle$$

and

$$B = \frac{\alpha_{\sigma^2}}{\beta_{\sigma^2}} \langle (1 - \phi^2) x_1 \rangle + (T - 1) \frac{\alpha_{\sigma^2}}{\beta_{\sigma^2}} \langle (1 - \phi) \sum_{t=2}^T (x_t - \phi x_{t-1}) \rangle,$$

with α_{σ^2} and β_{σ^2} given below. Recall that $\langle \cdot \rangle$ denotes the expectation with respect to the variational distribution q. The optimal MFVB distribution $q(\sigma^2)$ is Inverse-Gamma $(\alpha_{\sigma^2}, \beta_{\sigma^2})$, where $\alpha_{\sigma^2} = \alpha_0 + T/2$ and

$$\beta_{\sigma^2} = \beta_0 + \frac{1}{2} \Big\langle (1 - \phi^2) \big[(x_1 - \mu_q)^2 + \sigma_q^2 \big] + \sum_{t=2}^T \big[(x_t - \mu_q (1 - \phi) - \phi x_{t-1})^2 + (1 - \phi)^2 \sigma_q^2 \big] \Big\rangle.$$

All the expectations $\langle \cdot \rangle$ in the expressions above are with respect to $q(\phi, x)$, which can be estimated from the (ϕ, x) -particles. The logarithm of the optimal MFVB density for (ϕ, x) is

$$\log q(\phi, x) = \left\langle \log p(\phi) + \log p(x_1|\theta) + \sum_{t=2}^{T} \log p(x_t|x_{t-1}, \theta) + \sum_{t=1}^{T} \log p(y_t|x_t) \right\rangle + C$$

$$= \left\langle (a_0 - 1) \log(1 + \phi) + (b_0 - 1) \log(1 - \phi) + \frac{1}{2} \log(1 - \phi^2) - \frac{1 - \phi^2}{2\sigma^2} (x_1 - \mu)^2 - \sum_{t=2}^{T} \frac{1}{2\sigma^2} (x_t - \mu(1 - \phi) - \phi x_{t-1})^2 - \sum_{t=1}^{T} \left(\frac{x_t}{2} + \frac{1}{2} y_t^2 e^{-x_t}\right) \right\rangle + C,$$

where C is a constant independent of ϕ and x. For the LMC step, we need the gradient $\nabla_{\phi} \log q(\phi, x)$ and $\nabla_{x} \log q(\phi, x)$.

$$\nabla_{\phi} \log q(\phi, x) = \frac{a_0 - 1}{1 + \phi} - \frac{b_0 - 1}{1 - \phi} - \frac{\phi}{1 - \phi^2} + \phi \frac{\alpha_{\sigma^2}}{\beta_{\sigma^2}} \left[(x_1 - \mu_q)^2 + \sigma_q^2 \right] \\ + \frac{\alpha_{\sigma^2}}{\beta_{\sigma^2}} \sum_{t=2}^T \left[(x_{t-1} - \mu_q)(x_t - \mu_q) - \phi (x_{t-1} - \mu_q)^2 + (1 - \phi)\sigma_q^2 \right],$$

$$\nabla_{x_1} \log q(\phi, x) = -\frac{\alpha_{\sigma^2}}{\beta_{\sigma^2}} (1 - \phi^2) (x_1 - \mu_q) - \frac{1}{2} + \frac{y_1^2}{2} e^{-x_1} + \phi \frac{\alpha_{\sigma^2}}{\beta_{\sigma^2}} (x_2 - (1 - \phi)\mu_q - \phi x_1),$$

 $\nabla_{x_t} \log q(\phi, x) = -\frac{1}{2} + \frac{y_t^2}{2} e^{-x_t} - \frac{\alpha_{\sigma^2}}{\beta_{\sigma^2}} \left(x_t - (1 - \phi) \mu_q - \phi x_{t-1} \right) + \phi \frac{\alpha_{\sigma^2}}{\beta_{\sigma^2}} \left(x_{t+1} - (1 - \phi) \mu_q - \phi x_t \right),$ for t = 2, ..., T - 1, and finally,

$$\nabla_{x_T} \log q(\phi, x) = -\frac{1}{2} + \frac{y_T^2}{2} e^{-x_T} - \frac{\alpha_{\sigma^2}}{\beta_{\sigma^2}} \left(x_T - (1 - \phi) \mu_q - \phi x_{T-1} \right).$$

Appendix B: Technical proof

Proof of Theorem 2. Consider two measures in $\mathcal{Q} = \mathbb{W}_2(\mathcal{X}) \otimes \mathbb{W}_2(\mathcal{Y})$: $q^{(1)}(\mathrm{d}x \times \mathrm{d}y) = q_x^{(1)}(\mathrm{d}x)q_y^{(1)}(\mathrm{d}y)$ and $q^{(2)}(\mathrm{d}x \times \mathrm{d}y) = q_x^{(2)}(\mathrm{d}x)q_y^{(2)}(\mathrm{d}y)$. Then,

$$W_2^2(q^{(1)}, q^{(2)}) = W_2^2(q_x^{(1)}, q_x^{(2)}) + W_2^2(q_y^{(1)}, q_y^{(2)}).$$
(39)

With a generic measure $q(\mathrm{d}x \times \mathrm{d}y) = q_x(\mathrm{d}x)q_y(\mathrm{d}y) \in \mathcal{Q}$, write F(q) as

$$F(q) = F_x(q_x) + F_y(q_y) + F_{xy}(q)$$
(40)

where

$$F_x(q_x) = \int_{\mathcal{X}} q_x(x) \log q_x(x) dx, \ F_y(q_y) = \int_{\mathcal{Y}} q_y(y) \log q_y(y) dy$$

and

$$F_{xy}(q) = \int_{\mathcal{X} \times \mathcal{Y}} \left(-\log \pi(x, y) \right) q(x, y) dx \times dy.$$

To show that F(q) is lower semi-continuous (l.s.c), consider a sequence of measures $\{q^n(\mathrm{d}x \times \mathrm{d}y) = q_x^n(\mathrm{d}x)q_y^n(\mathrm{d}y)\}_{n\geq 1} \subset \mathbb{W}_2(\mathcal{Q})$ weakly converging to $q^*(\mathrm{d}x \times \mathrm{d}y) = q_x^*(\mathrm{d}x)q_y^*(\mathrm{d}y)$, i.e.

$$W_2(q^n,q^*) \rightarrow 0$$
, as $n \rightarrow \infty$.

Then (39) implies that

$$W_2(q_x^n, q_x^*) \to 0$$
, and $W_2(q_y^n, q_y^*) \to 0$,

hence

$$q_x^n \xrightarrow{w} q_x^*$$
, and $q_y^n \xrightarrow{w} q_y^*$

By Proposition 7.7 of Santambrogio (2015), $F_x(q_x)$ and $F_y(q_y)$ are l.s.c; hence we have

$$\liminf_{n} F_x(q_x^n) \ge F_x(q_x^*), \quad \text{and} \quad \liminf_{n} F_y(q_y^n) \ge F_y(q_y^*).$$
(41)

As $\log \pi(x,y)$ is continuous, and hence bounded, on the compact set $\mathcal{X} \times \mathcal{Y}$, by definition of weak convergence, we have that

$$\lim_{n} F_{xy}(q^n) = F_{xy}(q^*).$$
(42)

From (41)-(42),

$$\liminf_{n} F(q^{n}) \ge F(q^{*}), \tag{43}$$

which proves that F(q) is l.s.c.

We now prove the convexity of F(q). Consider two measures $q^{(1)}, q^{(2)} \in \mathcal{Q}$ and any $t \in (0,1)$. Because $f(z) = z \log(z)$ is convex, $F_x(q_x) = \int f(q_x) dx$ and $F_y(q_y) = \int f(q_y) dy$ are convex. Also, $F_{xy}(q)$ is linear and hence convex. Therefore,

$$F(tq^{(1)} + (1-t)q^{(2)}) = F_x(tq_x^{(1)} + (1-t)q_x^{(2)}) + F_y(tq_y^{(1)} + (1-t)q_y^{(2)}) + F_{xy}(tq^{(1)} + (1-t)q^{(2)})$$

$$\leq t \left(F_x(q_x^{(1)}) + F_y(q_y^{(1)}) + F_{xy}(q^{(1)})\right) + (1-t) \left(F_x(q_x^{(2)}) + F_y(q_y^{(2)}) + F_{xy}(q^{(2)})\right)$$

$$= tF(q^{(1)}) + (1-t)F(q^{(2)}).$$

Proof of Corollary 3. As \mathcal{X} and \mathcal{Y} are compact, by the Prokhorov theorem, $\mathcal{P}(\mathcal{X})$ and $\mathcal{P}(\mathcal{Y})$ are compact (w.r.t. to the weak convergence, and also w.r.t the Wasserstein metric). As $\mathcal{P}_2(\mathcal{X}) \subset \mathcal{P}(\mathcal{X})$, for any sequence of measures $\{\mu_n\}$ in $\mathcal{P}_2(\mathcal{X})$, there must exist a subsequence $\{\mu_{n_k}\}$ weakly converging to some measure $\mu \in \mathcal{P}(\mathcal{X})$. As \mathcal{X} is compact, $\int_{\mathcal{X}} |x|^2 \mu(\mathrm{d}x) < \infty$, hence $\mu \in \mathcal{P}_2(\mathcal{X})$. This implies that $\mathcal{P}_2(\mathcal{X})$ is compact. Similarly, $\mathcal{P}_2(\mathcal{Y})$ is compact, and therefore the product space $\mathcal{Q} = \mathbb{W}_2(\mathcal{X}) \otimes \mathbb{W}_2(\mathcal{Y})$ is compact. Recall that $\mathbb{W}_2(\mathcal{X})$ (res. $\mathbb{W}_2(\mathcal{Y})$) is $\mathcal{P}_2(\mathcal{X})$ (res. $\mathcal{P}_2(\mathcal{Y})$) equipped with the Wasserstein distance. From Theorem 2, F(q) is l.s.c on the compact space \mathcal{Q} , by the Weierstrass theorem, there exists $q^* \in \mathcal{Q}$ such that $F(q^*) = \min\{F(q) : q \in \mathcal{Q}\}$. The uniqueness of q^* is implied by the fact that F(q) is convex.

Proof of Theorem 4. Given $q_y^{(t)}$, define

$$q_x^*(x) = \exp\left(\mathbb{E}_{q_y^{(t)}}\left[\log \pi(x, y)\right] + C(q_y^{(t)})\right)$$

where $C(q_y^{(t)})$ is the normalising constant. We have that

$$F(q^{(t)}) = \mathrm{KL}(q_x^{(t)}q_y^{(t)} \| \pi) = \int q_x^{(t)}(x)q_y^{(t)}(y)\log\frac{q_x^{(t)}(x)q_y^{(t)}(y)}{\pi(x,y)}\mathrm{d}x \times \mathrm{d}y$$

= $\int q_x^{(t)}(x)\Big(\log q_x^{(t)}(x) - \mathbb{E}_{q_y^{(t)}}\big(\log \pi(x,y)\big)\Big)\mathrm{d}x + E(q_y^{(t)})$
= $\mathrm{KL}(q_x^{(t)} \| q_x^*) + E(q_y^{(t)}) + C(q_y^{(t)})$

with $E(q_y^{(t)}) = \int q_y^{(t)}(y) \log q_y^{(t)}(y) dy$. If the step size h_x is sufficiently small, Lemma 1 guarantees that

$$\mathrm{KL}(q_x^{(t+1)} \| q_x^*) \le \mathrm{KL}(q_x^{(t)} \| q_x^*)$$

; hence

$$F(q_x^{(t+1)}q_y^{(t)}) \le F(q_x^{(t)}q_y^{(t)}) = F(q^{(t)}).$$
(44)

Given $q_x^{(t+1)}$, define

$$q_y^*(y) = \exp\left(\mathbb{E}_{q_x^{(t+1)}}\left[\log \pi(x,y)\right] + C(q_x^{(t+1)})\right).$$

We have that

$$F(q_x^{(t+1)}q_y^{(t)}) = \mathrm{KL}(q_y^{(t)} \| q_y^*) + E(q_x^{(t+1)}) + C(q_x^{(t+1)})$$

Lemma 1 guarantees that

$$\operatorname{KL}(q_y^{(t+1)} \| q_y^*) \leq \operatorname{KL}(q_y^{(t)} \| q_y^*)$$

and hence

$$F(q^{(t+1)}) = F(q_x^{(t+1)}q_y^{(t+1)}) \le F(q_x^{(t+1)}q_y^{(t)}).$$
(45)

From (44)-(45), $F(q^{(t)})$ is reduced over t. By Corollary 3, $q^{(t)}$ must converge to the unique minima q^* of F(q).

Proof of Theorem 6. Under the conditions (A1) and (A2), by Theorem 1 of Zhang and Gao (2019),

$$\mathbb{E}_{p_0^{(n)}} \left[\mathbb{E}_{q_n^*} \left(\|\theta - \theta_0\|_2^2 \right) \right] = O(\varepsilon_n^2 + \gamma_n^2)$$
(46)

with

$$\gamma_n^2 = \frac{1}{n} \min_{q \in \mathcal{Q}} \mathbb{E}_{p_0^{(n)}} \Big[\mathrm{KL}(q \| \pi_n) \Big].$$
(47)

Denote by

$$p^{(n)}(X^{(n)}) = \int p_{\theta}^{(n)}(X^{(n)}) \pi_0(\mathrm{d}\theta)$$

the marginal likelihood. For any $q \in \mathcal{Q}$, we have

$$\begin{split} \gamma_{n}^{2} &\leq \frac{1}{n} \mathbb{E}_{p_{0}^{(n)}} \Big[\int \log \frac{q(\theta) p^{(n)}(X^{(n)})}{\pi_{0}(\theta) p_{\theta}^{(n)}(X^{(n)})} q(\mathrm{d}\theta) \Big] \\ &= \frac{1}{n} \mathrm{KL}(q \| \pi_{0}) + \frac{1}{n} \int \left(p_{0}^{(n)}(X^{(n)}) \int \log \frac{p^{(n)}(X^{(n)})}{p_{\theta}^{(n)}(X^{(n)})} q(\mathrm{d}\theta) \right) \mathrm{d}X^{(n)} \\ &= \frac{1}{n} \mathrm{KL}(q \| \pi_{0}) + \frac{1}{n} \mathbb{E}_{q} \Big(\int p_{0}^{(n)}(X^{(n)}) \log \frac{p_{0}^{(n)}(X^{(n)})}{p_{\theta}^{(n)}(X^{(n)})} \mathrm{d}X^{(n)} - \int p_{0}^{(n)}(X^{(n)}) \log \frac{p_{0}^{(n)}(X^{(n)})}{p^{(n)}(X^{(n)})} \mathrm{d}X^{(n)} \Big) \\ &= \frac{1}{n} \mathrm{KL}(q \| \pi_{0}) + \frac{1}{n} \mathbb{E}_{q} \Big(\mathrm{KL}(p_{0}^{(n)} \| p_{\theta}^{(n)}) - \mathrm{KL}(p_{0}^{(n)} \| p^{(n)}) \Big) \\ &\leq \frac{1}{n} \mathrm{KL}(q \| \pi_{0}) + \frac{1}{n} \mathbb{E}_{q} \Big(\mathrm{KL}(p_{0}^{(n)} \| p_{\theta}^{(n)}) \Big). \end{split}$$
(48)

Select $q(\theta) = N(\theta_0, 1/nI_d)$, and estimate the first term in (48).

$$\frac{1}{n} \mathrm{KL}(q \| \pi_0) \le \frac{1}{n} |\mathbb{E}_q \log q(\theta)| + \frac{1}{n} |\mathbb{E}_q \log \pi_0(\theta)|.$$

We have that

$$\frac{1}{n} |\mathbb{E}_q \log q(\theta)| \leq \frac{1}{n} \left(\frac{d}{2} \log(2\pi) + \frac{d}{2} \log n + \frac{d}{2} \right) = o(1).$$

By Assumption (A3),

$$\begin{aligned} \frac{1}{n} |\mathbb{E}_q \log \pi_0(\theta)| &\leq \frac{1}{n} \Big(|\log \pi_0(\theta_0)| + \mathbb{E}_q |\log \pi_0(\theta) - \log \pi_0(\theta_0)| \Big) \\ &\leq \frac{1}{n} \Big(|\log \pi_0(\theta_0)| + C_3 \mathbb{E}_q ||\theta - \theta_0||_2 \Big) \\ &\leq \frac{1}{n} \Big(|\log \pi_0(\theta_0)| + C_3 \sqrt{\frac{d}{n}} \Big) = o(1). \end{aligned}$$

Therefore,

$$\frac{1}{n} \mathrm{KL}(q \| \pi_0) = o(1). \tag{49}$$

We now estimate the second term in (48). By Assumption (A3),

$$\frac{1}{n} \mathbb{E}_{q} \left(\mathrm{KL} \left(p_{0}^{(n)} \| p_{\theta}^{(n)} \right) \right) \leq \frac{1}{n} \mathbb{E}_{q} \left(\mathbb{E}_{p_{0}^{(n)}} \left| \log p_{\theta}^{(n)}(X^{(n)}) - \log p_{\theta_{0}}^{(n)}(X^{(n)}) \right| \right) \\
\leq \frac{1}{n} C_{5} \mathbb{E}_{q} \left(\| \theta - \theta_{0} \|_{2} \right) \\
\leq \frac{1}{n} C_{5} \sqrt{\frac{d}{n}} = o(1).$$
(50)

(48),(49) and (50) imply that $\gamma_n^2 = o(1)$. Therefore, from (46) and noting that $\varepsilon_n^2 = o(1)$, we have that

$$\mathbb{E}_{p_0^{(n)}}\left[\mathbb{E}_{q_n^*}\left(\|\theta-\theta_0\|_2^2\right)\right] = o(1).$$

By Markov's inequality

$$\mathbb{E}_{p_0^{(n)}}\left[q_n^*\left(\|\theta - \theta_0\|_2^2 > \epsilon\right)\right] \le \frac{\mathbb{E}_{p_0^{(n)}}\left[\mathbb{E}_{q_n^*}\left(\|\theta - \theta_0\|_2^2\right)\right]}{\epsilon} \to 0.$$

This implies

$$q_n^* \Big(\|\theta - \theta_0\|_2^2 > \epsilon \Big) \xrightarrow{n \to \infty} 0, \quad p_0^{(n)} - a.s.$$

References

- Alquier, P. and Ridgway, J. (2019). Concentration of tempered posteriors and of their variational approximations. *Annals of Statistics (to appear)*.
- Ambrosio, L., Gigli, N., and Savaré, G. (2005). Gradient Flows In Metric Spaces and in the Space of Probability Measures. Birkhauser.
- Attias, H. (1999). Inferring parameters and structure of latent variable models by variational Bayes. In Proceedings of the 15th Conference on Uncertainty in Artificial Intelligence, pages 21–30.
- Besag, J. (1994). Comments on "representations of knowledge in complex systems" by U. Grenander and MI Miller. J. Roy. Statist. Soc. Ser. B, 56(591-592):4.

- Blei, D. M., Kucukelbir, A., and McAuliffe, J. D. (2017). Variational inference: A review for statisticians. *Journal of the American Statistical Association*, 112(518):859–877.
- Chen, T., Fox, E., and Guestrin, C. (2014). Stochastic gradient hamiltonian monte carlo. In Xing, E. P. and Jebara, T., editors, *Proceedings of the 31st International Conference* on Machine Learning, volume 32,2 of Proceedings of Machine Learning Research, pages 1683–1691, Bejing, China. PMLR.
- Cheng, X. and Bartlett, P. (2018). Convergence of Langevin MCMC in KL-divergence. In Janoos, F., Mohri, M., and Sridharan, K., editors, *Proceedings of Algorithmic Learning Theory*, volume 83 of *Proceedings of Machine Learning Research*, pages 186–211. PMLR.
- Chopin, N., Jacob, P. E., and Papaspiliopoulos, O. (2013). Smc2: an efficient algorithm for sequential analysis of state space models. *Journal of the Royal Statistical Society: Series B* (Statistical Methodology), 75(3):397–426.
- Dalalyan, A. S. (2017). Theoretical guarantees for approximate sampling from a smooth and log-concave density. J. R. Stat. Soc. B, 79:651–676.
- Galy-Fajou, T., Perrone, V., and Opper, M. (2021). Flexible and efficient inference with particles for the variational Gaussian approximation. *Entropy*, 23(8).
- Ghosal, S., Ghosh, J. K., and van der Vaart, A. W. (2000). Convergence rates of posterior distributions. *Ann. Statist.*, 28(2):500–531.
- Giordani, P., Mun, X., Tran, M.-N., and Kohn, R. (2013). Flexible multivariate density estimation with marginal adaptation. *Journal of Computational and Graphical Statistics*, 22(4):814–829.
- Girolami, M. and Calderhead, B. (2011). Riemann manifold langevin and hamiltonian monte carlo methods. Journal of the Royal Statistical Society: Series B (Statistical Methodology), 73(2):123–214.
- Gunawan, D., Kohn, R., and Tran, M. (2022). Flexible and robust particle density tempering for state space models. *Econometrics and Statistics*.
- Hastings, W. K. (1970). Monte carlo sampling methods using markov chains and their applications. *Biometrika*.
- Hwang, C.-R., Hwang-Ma, S.-Y., and Sheu, S.-J. (2005). Accelerating diffusions. *The Annals of Applied Probability*, 15(2):1433 1444.
- Jordan, R., Kinderlehrer, D., and Otto, F. (1998). The variational formulation of the fokker-planck equation. *SIAM journal on mathematical analysis*, 29(1):1–17.
- Kim, S., Shephard, N., and Chib, S. (1998). Stochastic volatility: likelihood inference and comparison with arch models. *The review of economic studies*, 65(3):361–393.
- Kim, S., Song, Q., and Liang, F. (2022). Stochastic gradient langevin dynamics with adaptive drifts. Journal of Statistical Computation and Simulation, 92(2):318–336.

- Lambert, M., Chewi, S., and Silvere Bonnabel, F. B., and Rigollet, P. (2022). Variational inference via Wasserstein gradient flows. *NeurIPS 2022*.
- Li, C., Chen, C., Carlson, D., and Carin, L. (2016). Preconditioned stochastic gradient langevin dynamics for deep neural networks. In *Thirtieth AAAI Conference on Artificial Intelligence*.
- Metropolis, N., Rosenbluth, A. W., Rosenbluth, M. N., Teller, A. H., and Teller, E. (1953). Equation of state calculations by fast computing machines. *The journal of chemical physics*, 21(6):1087–1092.
- Otto, F. (2001). The geometry of dissipative evolution equations: the porous medium equation. Comm. Partial Differential Equations, 26:101–174.
- Park, T. and Casella, G. (2008). The bayesian lasso. Journal of the American Statistical Association, 103(482):681–686.
- Pavliotis, G. A. (2014). Stochastic Processes and Applications: Diffusion Processes, the Fokker-Planck and Langevin Equations. Springer.
- Quiroz, M., Villani, M., Kohn, R., and Tran, M. (2019). Speeding up MCMC by efficient data subsampling. *Journal of the American Statistical Association*, 114:831–843.
- Robert, C. P. and Casella, G. (1999). Monte Carlo statistical methods, volume 2. Springer.
- Roberts, G. O. and Tweedie, R. L. (1996). Exponential convergence of langevin distributions and their discrete approximations. *Bernoulli*, pages 341–363.
- Santambrogio, F. (2015). Optimal Transport for Applied Mathematicians. Birkhauser.
- Tan, L. S. (2021). Use of model reparametrization to improve variational bayes. Journal of the Royal Statistical Society Series B, 83(1):30–57.
- Taylor, S. J. (1982). Financial returns modelled by the product of two stochastic processes
 a study of daily sugar prices 1961-79. In Anderson, O. D., editor, *Time Series Analysis: Theory and Practice*, page 203–226. Amsterdam: North-Holland.
- Tran, M.-N., Nguyen, N., Nott, D., and Kohn, R. (2020). Bayesian deep net glm and glmm. Journal of Computational and Graphical Statistics, 29(1):97–113.
- Villani, C. et al. (2009). Optimal transport: old and new, volume 338. Springer.
- Wand, M. P., Ormerod, J. T., Padoan, S. A., and Frühwirth, R. (2011). Mean field variational bayes for elaborate distributions. *Bayesian Anal.*, 6(4):847–900.
- Wang, C. and Blei, D. M. (2013). Variational inference in nonconjugate models. Journal of Machine Learning Research.
- Waterhouse, S., MacKay, D., and Robinson, T. (1996). Bayesian methods for mixtures of experts. In Touretzky, M. C. M. D. S. and Hasselmo, M. E., editors, Advances in Neural Information Processing Systems, pages 351–357. MIT Press.

- Welling, M. and Teh, Y. W. (2011). Bayesian learning via stochastic gradient langevin dynamics. In *Proceedings of the 28th international conference on machine learning (ICML-11)*, pages 681–688.
- Yao, R. and Yang, Y. (2022). Mean-field variational inference via wasserstein gradient flow. arXiv:2207.08074v1.
- Zhang, A. Y. and Zhou, H. H. (2017). Theoretical and computational guarantees of mean field variational inference for community detection. *The Annals of Statistics* 48(5).
- Zhang, F. and Gao, C. (2019). Convergence rates of variational posterior distributions. *Annals of Statistics (to appear)*.