Associated Random Neural Networks for Collective Classification of Nodes in Botnet Attacks

Erol Gelenbe^{a,b,c,*}, Mert Nakıp^a

^aInstitute of Theoretical and Applied Informatics, Polish Academy of Sciences (PAN), Bałtycka 5, Gliwice, 44–100, Poland ^bLab. 13S, Université Côte d'Azur, Cedex 2, Nice, 06103, France ^cYaşar University, Bornova, Izmir, 35100, Turkey

Abstract

Botnet attacks are a major threat to networked systems because of their ability to turn the network nodes that they compromise into additional attackers, leading to the spread of high volume attacks over long periods. The detection of such Botnets is complicated by the fact that multiple network IP addresses will be simultaneously compromised, so that Collective Classification of compromised nodes, in addition to the already available traditional methods that focus on individual nodes, can be useful. Thus this work introduces a collective Botnet attack classification technique that operates on traffic from a n-node IP network, with a novel Associated Random Neural Network (ARNN) that identifies the nodes which are compromised. The ARNN is a recurrent architecture that incorporates two mutually associated, interconnected and architecturally identical n-neuron random neural networks, that act simultneously as mutual critics to reach the decision regarding which of n nodes have been compromised. A novel gradient learning descent algorithm is presented for the ARNN, and is shown to operate effectively both with conventional off-line training from prior data, and with on-line incremental training without prior off-line learning. Real data from a 107 node packet network is used with other well-known state of the art methods using the same learning and testing datasets, show that the ARNN offers significantly better performance.

Keywords: Collective Classification, Botnet Attack Detection, Associated Random Neural Networks, The Internet, Nodes Compromised by Botnets, Random Neural Networks, ARNN Learning

1. Introduction

Many classification problems, such as identifying a given individual's face in a large dataset of face images of people [1], associate a binary label to data items [2]. This is also the usual case for network network node has been compromised by an attack [4]. Such problems are often solved with Machine Learning (ML) algorithms that learn off-line from one or more datasets that contain the

items [2]. This is also the usual case for network attack detection from traffic data [3] that attemps to can then be tested on datasets that have not been used for learning, and then used online with previously unseen or new data. Typically, the online usage of such attack detection algorithms is carried out "one node at a time", i.e. as an individual classification problem for a specific node that may be concerned by possible attacks [5, 6].

When we need to classify each individual node in a set $V = \{v_1, \dots, v_n\}$ of interconnected nodes in a

^{*}This research was supported by the IoTAC Research and Innovation Action, funded by the European Commission (EC) under H2020 Call SU-ICT-02-2020 "Building blocks for resilience in evolving ICT systems", under Grant Agreement No. 952684.

^{*}Corresponding author Email addresses: seg@iitis.pl (Erol Gelenbe), mnakip@iitis.pl (Mert Nakıp)

network as being "compromised" or uncompromised (i.e., "safe") we obviously face with a Binary *Individual* Classification Problem for each of the *n* nodes. However, when the attacking entity is a Botnet which induces a compromised node to attack several other nodes with which it is able to directly communicate, then we are faced with a *Collective Binary Classification Problem* where the classification of the distinct nodes is correlated, even though we cannot be sure that a compromised node has sufficient bandwidth or processing capacity to actually compromise other nodes.

Indeed let $A = [A_{ij}]_{n \times n}$ be the (deterministic) adjacency matrix where $A_{ij} = 1$ indicates that node v_i has opened a connection to node v_j and therefore can send packet traffic to it, while $A_{ij} = 0$ indicates that node v_i is unable to send packets to node v_j . Then during a Botnet attack, nodes that can receive traffic from compromised nodes are themselves likely to become compromised, and to become in turn attackers against other nodes, so that one needs to classify nodes by taking account both the local atack traffic at each node, and their patterns of communication between nodes.

Collective (also known as "relational") classification problems have been widely studied [7, 8] using a variety of techniques linked to ML. As indicated in the literature [9], collective classification may use a collection of local conditional classifiers which classify an individual's label conditionally on the label value of others, and then fuses the overall sets of outputs, or may try to solves the problem either as a global optimization or a global relaxation problem [10, 11], with the global approach being often computationally more costly.

Botnet attack detection has been discussed in numerous papers, mainly using single node attack detection techniques [12, 13, 14] which can identify individually comprimised nodes, except for some studies that analyze relations between nodes to detect the existence or spread of a Botnet [15, 16, 17].

Thus in this paper we address the Collective Classification problem of detecting all the nodes in a given network which have been compromised by a Botnet. In particular, we introduce a ML method that combines supervised learning by a novel Random Neural Network [18] architecture – which

we call the Associated Random Neural Network (ARNN) – that learns from a sample taken from the traffic flowing among a set of network nodes, to classify them as being either compromised by a Botnet, or as non-compromised.

The Random Neural Network is a bio-inspired spiking Neural Network that has a convenient mathematical solution, and has been applied by numerous authors, including [19, 20, 21, 22, 23, 24, 25, 26, 27, 28, 29, 30, 31, 32, 33, 34, 35, 36, 37, 38, 39], in diverse problems that can be addressed with ML such as video compression, tumor recognition from MRI images, video quality evaluation, smart building climate management, enhanced reality, voice quality evaluation over the internet, wireless channel modulation, climate control in buildings, the detection of network viruses and other cyberattacks.

In the case of Botnet detection, the ARNN is trained off-line with data that is certified as containing Botnet attacks, and with data that is attack free, and the trained ARNN is then used online to monitor a network's traffic to collectively classfy which nodes – if any – are compromised by a Botnet.

In the sequel, Section 2 surveys previous research on Botnet attacks. In Section 3 the proposed ARNN is described; to improve readability its gradient learning algorithm is detailed separately in Appendix A.

Section 4 presents the experimental work based on a large MIRAI Botnet dataset involving 107 network nodes and over 760,000 packets [40] that is used for training and evaluating the proposed method. The evaluation of the ARNN using this dataset is detailed in Section 5, where we have also compared our results with other well known ML methods. Finally, conclusions and suggestions for further work are presented in Section 6.

2. Recent Work on Botnet Attack Detection

In networked systems the cost of not meeting security requirements can be very high [41, 42, 43], hence much effort has been devoted to developing techniques that **detect attacks** against network components such as hosts, servers, routers, switches, IoT

devices, mobile devices and various network applications.

Botnet attacks are particularly harmful, since they induce their victims to become sources of further attacks against third parties [44, 45, 46]. Recent Botnet reports include the 2016 MIRAI attack [47], and the MERIS type attacks from 2021 and 2022 that can generate some 46 million requests per second, lasting more than 60 minutes, exploiting over 5,000 source IP addresses as Bots from over 130 countries [48, 49], which is a similar rate of requests as all the Wikimedia daily requests made in ten seconds. Another MERIS attack generated 17.2 million requests per second against a commercial web site, and such attacks have been observed to target some 50 web sites per day, with over 100 Distributed Denial of Service (DDoS) attacks, of which one third appear to occur in China, and 13% in the USA, involving a number of Bots sometimes ranging between 30,000 up to 250,000.

Botnet attack detection techniques typically examine incoming traffic streams and identify sub-streams that are benign or "normal", and those that may contain attacks [50, 51, 52], and often classify attacks into "types" [53] based on signatures [54, 55] that exploit prior knowledge about attack patterns. In addition, false alarms should also be minimized so that useful network traffic is not eliminated by mistake. However, such methods can also be overwhelmed by attack generators [56] that have been designed to adaptively modify their behaviour.

Defense techniques for Botnets based on the smart location of counter-attacks by "white hat" worm launchers have also been suggested [57, 58], while refined deep learning (DL) techniques have been investigated to recognize constantly evolving Botnet traffic [59], and transfer learning can improve detection accuracy, without concatenating large datasets having different characteristics [60].

Recent work has also created a taxonomy of Botnet communication patterns including encryption and hiding [61] with some authors examining how Internet Service Providers (ISP) can participate collectively to mitigate their effect [62]. Other work suggests that traditional Botnet detection techniques in the Internet are not well adapted to emerging

applications such as the IoT [63], some studies have addressed Botnet apps in specific operating system contexts such as Android [64] or Botnet detection for specific applications such as Peer to Peer Systems (P2P) [65], or Vehicular Networks for which specific detection and protection mechanisms are suggested [66].

Some recent research has focused on the manner in which Botnet variability can be reflected in intrusion detection software that is designed for a given host [67]. Universal sets of features that may be applicable to attack detection [68] have also been suggested, and detection techniques for specific types of Botnets such as the ones based on the Domain Generation Algorithm [69] have been proposed.

Most of the previous literature on Botnets, as well as our recent work, has focused on single node detection with off-line learning. We developed detection techniques for Distributed Denial of Service (DDoS) attacks using gradient descent learning with the RNN [4, 70], because Botnets often use DDoS as the means of bringing down their The system-level remedial actions that should be taken after an attack is detected [71] were also analyzed. To avoid learning all possible types of attack patterns, an auto-associative approach based on Deep Learning of "normal" patterns with a dense multi-layer RNN [72] was developed to detect malicious attacks by identifying deviations from normal traffic [73, 74, 75]. It was also shown that a single trained auto-associative dense RNN can provide detection of multiple types of attacks (i.e. not just Botnets) [76], and that learning can be partially conducted on-line, with less need for long and computationally costly off-line training [6].

2.1. Approach Developed in this Paper

While it is possible to accurately detect malicious attacks by processing traffic at a given node, it is difficult to certify that the detected attack is indeed a Botnet by observing a single node since Botnets are based on the propagation of attack patterns through multiple nodes. Furthermore, many attack detectors detect anomalies in the incoming traffic rather that pointing to a specific attack [76]. Thus the present paper develops a Collective Classification approach

to secifically address the Botnet detection problem in the following manner:

- 1. A finite set of *n* interconnected network IP (Internet Protocol) addresses is considered,
- Some of these addresses are equipped with a Local Attack Detector (LAD), so that a local evaluation is available at some of the nodes about whether they are being attacked. Note that the fact that a node is attacked does not necessarily imply that it has been compromised,
- 3. A specific neural network architecture, the Associated RNN (ARNN) with 2n neurons, is designed to deduce which (if any) of the IP addresses have been compromised by Botnet(s), using the available decisions from the LADs regarding individual nodes. The ARNN is trained, using the algorithm detailed in Appendix A, on a small subset of data taken from a large open access Botnet dataset [40] containing over 760,000 packets exchanged among 107 IP (Internet Protocol) addresses.
- 4. Then using the remaining large dataset (not used for training) we determine which of the 107 IP addresses have been compromised and become Botnet attackers, resulting in a high level of accuracy regarding which IP addresses are compromised.
- 5. Two other well established ML methods are also used to identify which of the 107 nodes have been compromised. The results show that the ARNN provides significantly better accuracy concerning both True Positives and True Negatives.

3. The ARNN Decision System

The decision system presented in this paper, the "self-critical" ARNN with 2n neurons, is shown schematically in Figure 1. The ARNN carries out a Collective Classification of the compromised nodes (if any) for a n-node IP network denoted $V = \{v_1, \ldots, v_n\}$. For each network node v_i , the ARNN has two neurons X_i and Y_i that represent opposite views. X_i indicates that v_i is compromised,

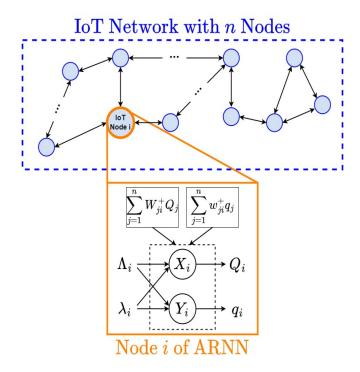


Figure 1: A schematic diagram of the 2n-neuron ARNN that carries out a Collective Classification of the compromised nodes (if any) for a n-node IoT network denoted V = $\{v_1, \ldots, v_n\}$. The ARNN has two neurons X_i and Y_i that represent opposite views for each network node v_i : X_i indicates that v_i is compromised, while Y_i indicates that v_i is not compromised. The corresponding numerical decision variables are Q_i , $q_i \in [0,1]$, where Q_i is the probability that X_i is excited and q_i is the probability that Y_i is excited. X_i has an excitatory connection W_{ij}^+ to each other neuron X_j and an inhibitory connection W_{ij}^- to all other Y_j neurons, and Y_i has an excitatory connection w_{ij}^+ to each other neuron Y_j and an inhibitory connection w_{ii}^- to all other X_j neurons. A neuron does not excite or inhibit its own self. Thus inside the ARNN, the neurons of type X excite other neurons of type X and inhibit all neurons of type Y, and vice-versa for the neurons of type Y. The ARNN is "self-critical" in the sense that neurons of type X try to supress the neurons of type Y, and vice-versa. Λ_i represents the output from the LAD (local attack detector) at node v_i stating that v_i has been compromised while λ_i represents the LAD output at node v_i stating that it has not been compromised. Λ_i , λ_i act as an excitatory and inhibitory external input, respectively, for X_i , while they act as an inhibitory, excitatory input for Y_i .

while Y_i indicates that v_i is not compromised. Their corresponding numerical decision variables are Q_i , $q_i \in [0, 1]$, where Q_i is the probability that X_i is excited and q_i is the probability that Y_i is excited. X_i has an excitatory connection W_{ij}^+ to every other

neuron X_j and an inhibitory connection W_{ij} to all Y_j neurons, and Y_i has an excitatory connection w_{ij}^+ to every other neuron Y_i and an inhibitory connection w_{ij}^- to all X_j neurons. None of the neuron can directly excite or inhibit themselves. Thus inside the ARNN, the neurons of type X excite other neurons of type X and inhibit all neurons of type Y, and vice-versa for the neurons of type Y. The ARNN is "self-critical" in the sense that neurons of type Xtry to supress the neurons of type Y, and vice-versa. Λ_i , is a non-negative real number that represents the output from the LAD (local attack detector) at v_i stating that v_i has been compromised while λ_i represents the LAD output at node v_i stating that it has not been compromised. Λ_i , λ_i can be chosen from the corresponding probabilities outputted from the LADs acting as excitatory and inhibitory external input, respectively, for each X_i , while they have the opposite effect as inhibitory and excitatory input for Y_i , respectively.

The two neurons X_i and Y_i have internal states $K_i(t) \ge 0$ and $k_i(t) \ge 0$, respectively. If its internal state $K_i(t)$ is strictly positive, then the RNN neuron X_i will fire spikes at exponentially distributed successive intervals, sending excitatory and/or inhibitory spikes at rates W_{ij}^+ , $W_{ij}^- \ge 0$ to the other neurons in the ARNN. Similarly when $k_i(t) > 0$ neuron Y_i will fire spikes at rates and W_{ij}^+ , $W_{ij}^- \ge 0$ for Y_i , respectively, to the other neurons X_j and Y_j in the ARNN. These firing rates are the "weights" that are learned with the training dataset using the algorithm described in Appendix A.

When any of the neurons $\{X_i, Y_i, i = 1, ... n\}$ receives an excitatory spike either from its external input or from another neuron, say at time t, its internal state will increase by 1, i.e. $K_i(t^+) = K_i(t) + 1$ or $k_i(t^+) = k_i(t) + 1$. Similarly if a neuron receives an inhibitory spike then its internal state decreases by 1 provided it was previously at a positive state value, and its state does not change if it was previously at the zero value, i.e. $K_i(t^+) = max[0, K_i(t) - 1]$ or $k_i(t^+) = max[0, k_i(t) - 1]$. Also when a neuron fires, its internal state drops by 1, i.e. $K_i(t^+) = K_i(t) - 1$ or $k_i(t^+) = k_i(t) - 1$; note that a neuron can only fire if its state was previously positive.

We thus define the probability that these 2n neu-

rons are "excited" or firing by:

For
$$X_i$$
: $Q_i = \lim_{t \to \infty} Prob[K_i(t) > 0],$ (1)

For
$$Y_i$$
: $q_i = \lim_{t \to \infty} Prob[k_i(t) > 0],$ (2)

and Q_i is the variable that "advocates" that node i is compromised, while the role of q_i is to advocate the opposite.

Consider the following system of 2n equations for Q_i , q_i , obtained from the RNN equations [77]:

$$Q_{i} = \frac{\Lambda_{i} + \sum_{j=1}^{n} W_{ji}^{+} Q_{j}}{\lambda_{i} + \sum_{j=1}^{n} [W_{ij}^{+} + W_{ij}^{-}] + \sum_{j=1}^{n} w_{ji}^{-} q_{j}}, \qquad (3)$$
$$q_{i} = \frac{\lambda_{i} + \sum_{j=1}^{n} w_{ji}^{+} q_{j}}{\Lambda_{i} + \sum_{j=1}^{n} [w_{ij}^{+} + w_{ij}^{-}] + \sum_{j=1}^{n} W_{ii}^{-} Q_{j}},$$

where

$$W_{ii}^{+} = W_{ii}^{-} = w_{ii}^{+} = w_{ii}^{-} = 0. (4)$$

Let $K(t) = (K_1(t), \dots, K_n(t))$ and $k(t) = (k_1(t), \dots, k_n(t))$, and define the vectors of non-negative integers $H = (H_1, \dots, H_n)$ and $h = (h_1, \dots, h_n)$. From [77], we know that if the solution to the equations (3) satisfy $0 \le Q_i$, $q_i < 1$ for $1 \le i \le n$, then the joint stationary distribution of the ARNN's state is:

$$\lim_{t \to \infty} Prob[K(t) = H, \ k(t) = h]$$

$$= \prod_{i=1}^{n} Q_i^{H_i} (1 - Q_i). q_i^{h_i} (1 - q_i) .$$
(5)

Note: From (5) we can see that if $Q_i > q_i$ then:

$$\lim_{t \to \infty} Prob[K_i(t) > k_i(t)] = \frac{Q_i(1 - q_i)}{q_i(1 - Q_i)} > 1.$$
 (6)

To simplify the learning algorithm, we restrict the weights in the following manner:

$$W = W_{ij}^+ + W_{ij}^- = w_{ij}^+ + w_{ij}^-, i, j \in \{1, ... n\}, i \neq j, (7)$$

where W > 0 is a constant representing the total firing or spiking rate any neuron X_i or Y_i towards other neurons. This restriction also avoids having weights which take very large values. We can write

the 2n RNN equations (3) as:

$$Q_{i} = \frac{\Lambda_{i} + \sum_{j=1}^{n} W_{ji}^{+} Q_{j}}{\lambda_{i} + (n-1)W + \sum_{j=1}^{n} w_{ji}^{-} q_{j}},$$

$$q_{i} = \frac{\Lambda_{i} + \sum_{j=1}^{n} w_{ji}^{+} q_{j}}{\Lambda_{i} + (n-1)W + \sum_{j=1}^{n} W_{ii}^{-} Q_{j}}.$$
(8)

On the other hand, the learning algorithm detailed in Appendix A computes the values of W_{ij}^+ , w_{ij}^+ for all the neuron pairs $i, j, i \neq j$ so as to minimize an error based cost function **E** using an appropriate training dataset such as Kitsune [78, 40].

4. Network Learning and Accuracy of Botnet Attack Prediction

The data we use concerns the MIRAI Botnet Attack [79]. documented in the Kitsune dataset [78, 40] which contains a total of 764, 137 individual packets. The dataset contains 107 network nodes identified by IP addresses, and a given node may be both a source node for some packets, and a destination for other packets.

This publicly available dataset, which is already partially processed (by the providers of the dataset) contains the ground-truth that the providers held, regarding the packets which are Botnet attack packets, and those which are not attack packets. Thus each packet is labeled as either an "attack" (a=1) or a "normal" packet (a=0), so that the Kitsune dataset already contains the "ground truth". Since the dataset is quite large, some parts of the data may be used for training the attack detection algorithms, while other parts may be used for evaluating the effectiveness of them.

The data items in this dataset are the individual packets, where each packet can be denoted as pk(t, s, d, a), where:

- *t* is a time-stamp indicating when the packet is sent,
- *s*, *d* are the source and destination nodes of the packet,
- a is the binary variable with a = 1 for a packet that has been identified as an attack packet, and a = 0 for a packet that has been identified as a benign non-attack packet.

It is interesting to note that this dataset is time varying. The obvious reason is that in the course of a Botnet attack the number of nodes that are compromised increases with the number of attacks which occur, and the number of attack packets obviously also increases as the number of compromised nodes increases. The Kitsune dataset does not incorporate the consequences of attack detection. Indeed if an attack is detected and the compromised nodes are progressively blacklisted, then the number of attack packets and the number of nodes that are compromised, may eventually decrease, but this is not incorporated in the Kitsune dataset.

Thus, since this data is based on an attack that is going unchecked, the initial part of the data contains hardly any attack packets, while the latter part contains many more attack packets, as would be expected. Whether a given node is compromised or not also depends on the amount of traffic it receives from compromised nodes, as this traffic may contain attack packets capable of compromising the destination node. Thus detecting whether a network node is compromised or not, does not only depend on its own behaviour, i.e. on whether it sends attack packets, but also on whether it has received traffic from other compromised nodes.

4.1. Processing the MIRAI Botnet Data

These 764, 137 packets in [40] cover a consecutive time period of roughly 7137 seconds (approximately 2 hours). Thus we aggregate the data in a more compact form by grouping packets into successive time 10 second time slots whose length is denoted by τ . The choice of $\tau = 10$ secs is based on the need to have a significant number of \approx 713 time slots, and to have a statistically significant number of packets in each slot. Since we have 107 nodes, the average number of packets per node in each slot is also approximately 10.

The packets within each successive slot are thus grouped into "buckets", where B^l denotes the l-th bucket, i.e. the set of packets whose time stamp lies between $(l-1)\tau$ and $l\tau$ seconds:

$$B^{l} = \{pk(t, s, d, a), (l-1)\tau \le t < l\tau\}, \tau = 10 \text{ secs.}$$

Let $S^{l}(s)$ denote the set of packets that have been transmitted by node *s until the end of the l - th time*

slot:

$$S^{l}(s) = \{ pk(t, s, d, a), \forall d, \forall a, 0 \le t < l\tau \},$$
 (9)

and, let $R^l(d)$ denote the set of packets that have been received by node d in the same time frame:

$$R^{l}(d) = \{ pk(t, s, d, a), \forall s, \forall a, 0 \le t < l\tau \}.$$
 (10)

Then A_d^l is the *attack ratio* which represents the ratio of attack packets, among all packets received by node d at the end of l - th slot and is computed as

$$If |R^{l}(d)| > 0:$$

$$A_{d}^{l} = \frac{|\{pk(t, s, d, 1), \forall s, 0 \le t < l\tau\}|}{|R^{l}(d)|}, \quad (11)$$

$$Else A_{d}^{l} = 0,$$

while K_s^l is the proportion of compromised packets which is the ratio of attack packets sent by node s at the end of the same slot, given by:

$$If |S^{l}(s)| > 0:$$

$$K_{s}^{l} = \frac{|\{pk(t, s, d, 1), \forall d, 0 \le t < l\tau\}|}{|S^{l}(s)|}, \quad (12)$$

$$Else K_{s}^{l} = 0.$$

Since any node i may be a source or destination, or both a source and destination, of packets, A_i^l and K_i^l are, respectively, the input and output ground truth data regarding which nodes are attacked, and which nodes are compromised at the end of l-th time slot.

In addition, for each node i, we define the binary variable regarding the *ground truth*, denoted by G_i^l as:

$$G_i^l = \mathbf{1} \left[K_i^l > \Theta \right], \tag{13}$$

where $\mathbf{1}[L] = 1$ if L is true and 0 otherwise, where $\Theta \in [0, 1]$ is a threshold. Thus, at the end of the l-th slot, if $G_i^l = 1$ the ground truth indicates that node i has been compromised. If $G_i^l = 0$ then node i is considered not to be compromised.

4.2. The ARNN Error Functio E

Let us call "**TrainData**" the subset of time slots used for Training the ARNN. The manner in which this subset is selected from the MIRAI dataset is detailed below. Since we wish to predict whether each of the *n* nodes has been compromised given the data

about attacks, the error function to be minimized by the learning algorithm takes the form:

$$\mathbf{E} = \frac{1}{2} \sum_{l \in \mathbf{TrainData}} \sum_{i=1}^{n} \left[(Q_i^l (A_i^l) - K_i^l)^2 + (q_i^l (1 - A_i^l) - (1 - K_i^l))^2 \right], \quad (14)$$

where the functions $Q_i^l(A_i^l)$ and $q_i^l(1 - A_i^l)$ are computed by the ARNN using equation (8) as follows:

$$\begin{split} Q_{i}^{l}(A_{i}^{l}) &= \\ \frac{A_{i}^{l} + \sum_{j=1}^{n} W_{ji}^{+} Q_{j}^{l}(A_{i}^{l})}{(1 - A_{i}^{l}) + (n - 1)W + \sum_{j=1}^{n} w_{ji}^{-} q_{j}^{l}(1 - A_{i}^{l})}, \\ q_{i}^{l}(1 - A_{i}^{l}) &= \\ \frac{(1 - A_{i}^{l}) + \sum_{j=1}^{n} w_{ji}^{+} q_{j}^{l}(1 - A_{i}^{l})}{A_{i}^{l} + (n - 1)W + \sum_{j=1}^{n} W_{ij}^{-} Q_{i}^{l}(A_{i}^{l})}. \end{split}$$

For each node i, we define the **binary decision** of the output of the ARNN, denoted by the binary variable Z_i as

$$Z_{i}^{l} = \mathbf{1} \left[L_{i}^{l} = \frac{Q_{i}^{l} (1 - q_{i}^{l})}{q_{i}^{l} (1 - Q_{i}^{l})} > \gamma \right], \tag{15}$$

where $\gamma \in [0, \infty]$ is a "decision threshold". Thus, at l - th slot, if $Z_i^l = 1$ the ARNN indicates that node i has been compromised, while if $Z_i^l = 0$ then ARNN considers that node i is not compromised.

Then, we perform two distinct experiments:

4.2.1. Experiment I: Offline Training of ARNN

To construct a balanced training dataset **TrainData** for the ARNN, the sequence of slots was scanned chronologically from the beginning of the whole MIRAI dataset until the first slot was found that contained some nodes that had been compromised. Specifically, this was in $l^* - th$ slot with $l^* = 445$ in the MIRAI dataset.

Then, the training set **TrainData** with a total of 25 time slots was constructed as follows:

TrainData =

$$\{(A_i^l, K_i^l), l = l^* - 12, ..., l^* + 12; i = 1, ..., n\},\$$

of which the first 12 have very few attack packets, while the following 13 all contain a significant number of attack packets.

The test set, denoted by **TestData**, is composed of *all the remaining* time slots which have not used for training the ARNN:

TestData =

$$\{(A_i^l, K_i^l), l = \{1, ..., l^* - 13\} \cup \{l^* + 13, ..., 713\};$$

 $i = 1, ..., n\},$

4.2.2. Experiment II: Online (Incremental) Training of ARNN

In this part, ARNN's training took place online, along with testing, which represents the case where there is no available training set offline. To this end, it was used for prediction on every slot l and also if mod(l, 6) = 0 it was trained at the end of slot l. That is, we perform testing for 10 second slots and training for 1 minute slots.

Accordingly, on each "training slot" l for which mod(l, 6) = 0, the training set **TrainData** for incremental learning was constructed as follows:

TrainData =
$$\{(A_i^{l'}, K_i^{l'}), l' = l - 5, ..., l; i = 1, ..., n\}.$$

Recall that **TrainData** is updated for each l such that mod(l, 6) = 0, so that the ARNN's weights $(W_{ij}^+$ and $w_{ij}^+)$ are updated based on **TrainData** at the end of slot l, without reinitializing the weights.

4.3. Other Machine Learning Models Used for Comparison

For both Experiments I and II, the performance of the ARNN is also compared with those obtained with two well-known ML models: the Multi-Layer Perceptron (MLP) and the Long-Short Term Memory (LSTM) neural network. We now briefly present the specific architectures of these models which we use during our experimental work, and Figure 2 displays the inputs and outputs which are common to the ML models.

Then, based on these input-output sets, each ML model is used as follows:

• MLP, which is a feedforward (fully-connected) neural network, is comprised of three hidden layers and an output layer, where there are *n* neurons at each layer. A sigmoidal activation function is used for each neuron in the network.



Figure 2: High-level architecture that shows the inputs and outputs at each slot l for the ML techniques that are used in the comparison with the ARNN, where \hat{K}_i^l denotes the predicted compromised ratio of IP Address i at slot l by any considered ML model.

• **LSTM**, which is a recurrent neural network, is comprised of an 1stm layer, two hidden layers and an output layer, where there are *n* 1stm units or neurons at each layer. A sigmoidal activation function is used for each neuron in the network.

5. Experimental Results

We now evaluate the performance of the ARNN model and compare it with the performance of some existing techniques for Experiment I and Experiment II, respectively. Note that we set the learning rate $\eta = 0.1$ in the algorithm of Appendix A.

5.1. Experiment I - Offline Training of the ARNN

We set $\Theta = 0.3$ and $0.96 \le \gamma \le 1$, and summarize the statistics of Accuracy, True Negative Rate (TNR) and True Positive Rate (TNR) performances of ARNN, which are presented in detail in Figures 4, 5, and 6, respectively. Figure 3 displays a box-plot that shows the statistics over all the IP Addresses. These results show that ARNN achieves a high performance with very few outliers in regards of Accuracy, TNR, and TPR. The median accuracy is about 92% while the first quartile is at 87%; that is, accuracy is above 87% for 75% of IP addresses. The median of TNR is almost 100%; that is, there are almost no false alarms (TNR= 100%) for more than 50% of IP addresses. Also, the median of TPR equals 100% and the first quartile is about 62%. Thus the TPR equals 100% for more than 50% of IP addresses while it is lower than 62% for only less than 25% of addresses.

Figure 4 displays the average decision accuracy for each IP Address $i \in \{1, ..., 107\}$. The results

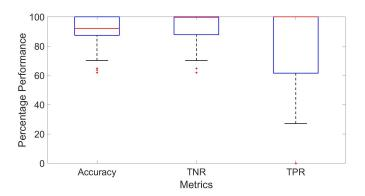


Figure 3: Box-plots of the Accuracy, TNR and TPR performance of ARNN over IP Addresses, where each of box-plot shows the calculated statistics (e.g. median) based on the results presented in Figures 4, 5, and 6, respectively

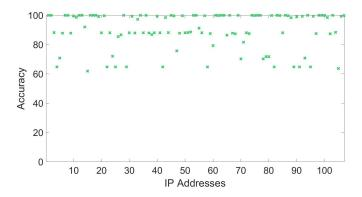


Figure 4: Evaluation of the average accuracy over all packets of each IP Address $i \in \{1, ..., 107\}$ in **TestData**. The accuracy is computed by comparing the binary decision in the ground truth G_i^l and the binary decision of ARNN Z_i^l .

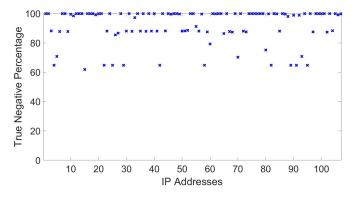


Figure 5: Evaluation of the average percentage TNR over all packets of each IP Address $i \in \{1, ..., 107\}$ in **TestData**. For each i, TNR is computed by comparing G_i^l and Z_i^l for the values of l where $G_i^l = 0$.

in this figure show that the accuracy of ARNN is above 95% for 50% of the IP Addresses while it is between 62% and 80% for only 20% of addresses and does not decrease below 62%. Next, Figure 5

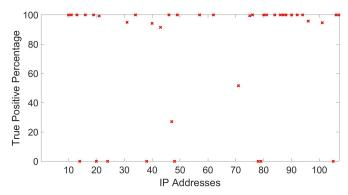


Figure 6: Evaluation of the average percentage TPR over all packets of each IP Address $i \in \{1, ..., 107\}$ in **TestData**. For each i, TPR is computed by comparing G_i^l and Z_i^l for the values of l where $G_i^l = 1$. Note that if $G_i^l = 0$ for an IP Address i for any l in **TestData** (that is, the ground truth indicates that IP Address i has not been compromised within the observation period of the dataset), TPR does not exist for i. Accordingly, in the considered dataset TPR exists for 39 IP Address.

presents average percentage TNR of ARNN for each IP Address. The results in this figure show that TNR is above 95% for 59% of all IP Addresses, and it is between 62% and 80% for 15% of addresses. Lastly, Figure 6 displays the percentage average TPR for 39 IP Addresses for which are considered compromised at least once in the ground truth. The results in this figure show that TPR is greater than 95% for 64% of IP addresses while it is above 90% for more than 74% of the addresses.

5.2. Online (Incremental) Training of the ARNN

Having set $\Theta = 0.3$ and $0.96 \le \gamma \le 1$, we obtain the Accuracy, TNR, and TPR of ARNN with online training shown in Figure 10 in the form of box-plots. In this figure, we see that median accuracy equals 92% while the first quartile equals 87%. That is, the accuracy is above 87% for 75% of all IP Addresses. The TNR is above 99% for at least 50% of IP Addresses. The median TPR equals 100%; that is, at least 50% (exactly 62%) of IP Addresses are 100% accurately identified as compromised. When the results in Experiment II in Figure 7 are compared with those of Experiment I of Figure 3, we see that TPR increases slightly with online training and TNR remains almost the same. In addition, recall that online training is simpler since it does not require data collection, as offline training does.

Figure 8 presents the average accuracy of ARNN

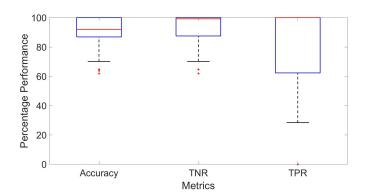


Figure 7: Box-plots of the Accuracy, TNR and TPR performance of ARNN over all IP Addresses, where each box-plot shows the calculated statistics (e.g. median) based on the results presented in Figures 8, 9, and 10, respectively

for each IP Address i is displayed. The results in this figure show that the accuracy of ARNN is above 95% for 50% of IP Addresses while it is between 62% and 80% for only 20% of addresses and does not decrease below 62%. Next, we present the average percentage TNR in Figure 9, and show that the TNR is above 95% for 59% of IP Addresses. Moreover, Figure 10 displays the average percentage TPR for individual IP Addresses, where for IP Address i, TPR is presented only if $G_i^l = 1$ for at least a single value of *l*. The results in this figure show that percentage TPR is greater than 95% for 72% of IP Addresses, while TPR under offline training is shown (in Fig. 6) to be above 95% for 64% of IP Addresses. Hence, one may observe that ARNN achieves significantly higher TPR when it is trained online.

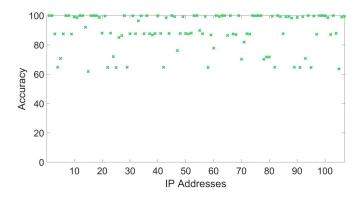


Figure 8: Evaluation of the average accuracy over all packets of each IP Address $i \in \{1, ..., 107\}$. The accuracy is computed by comparing the binary decision in the ground truth G_i^l and the binary decision of ARNN Z_i^l .

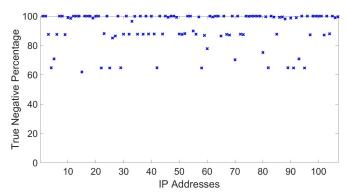


Figure 9: Evaluation of the average percentage TNR over all packets of each IP Address $i \in \{1, ..., 107\}$. For each i, TNR is computed by comparing G_i^l and Z_i^l for the values of l where $G_i^l = 0$.

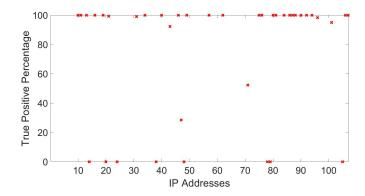


Figure 10: Evaluation of the average percentage TPR over all packets of each IP Address $i \in \{1, \ldots, 107\}$ in **TestData**. For each i, TPR is computed by comparing G_i^l and Z_i^l for the values of l where $G_i^l = 1$. Note that if $G_i^l = 0$ for an IP Address i for any l (that is, the ground truth indicates that IP Address i has not been compromised within the observation period of the dataset), TPR does not exist for i. Accordingly, in the considered dataset TPR exists for 39 IP Address.

5.3. Performance Comparison

We now compare the performance of ARNN with that of MLP and LSTM neural networks with respect to the mean of each Accuracy, TNR, TPR, and F1 Score. The traditional F-measure or F_1 score is computed as

$$F_1 = 2 \frac{Precision.Recall}{Precision + Recall} = \frac{TP}{TP + \frac{1}{2}(FP + FN)}, \tag{16}$$

First, Figure 11 presents the performance comparison of neural network models for Experiment I (offline training), where the results show that the ARNN model significantly outperforms all of the other techniques with respect

to all Accuracy, F1 Score, TNR, and TPR. In addition, we also see that LSTM is more successful than MLP for identifying uncompromised nodes (Figure 11 (bottom left)) while MLP identifies the compromised nodes more successfully than LSTM (Figure 11 (bottom right)). However, ARNN outperforms LSTM by 24% with respect to TNR and MLP by 13% with respect to TPR.

Then, in Figure 12, the comparison of the neural network models for Experiment II (online training) with respect to the mean of each Accuracy, F1 Score, TNR and TPR is presented. The results in this figure show that ARNN significantly outperforms both MLP and LSTM with respect to any measure by at least 27%. Moreover, we see that although the overall performances of both MLP and LSTM have been significantly decreased under online training compared with offline training, the performance of ARNN is almost the same under both online and offline training.

5.4. Training and Execution Times

Finally, in Table 1, we present the average training and execution time. Note that these results are collected on a workstation with 32 Gb RAM and an AMD 3.7 GHz (Ryzen 7 3700X) processor. The second row of this table displays the average training time that has been spent for a single data sample in a single training step. Thus, during the discussion of the results on training time, we shall calculate the total training time during Experiment I and that for one training window during Experiment II. One should note that both the number of inputs and the number of outputs of ARNN are twice those of MLP and LSTM. One should also note that the implementation of ARNN can be optimized to achieve lower training and execution time, and both MLP and LSTM have been implemented by using Keras library in Python.

Table 1: Average Training Time per Sample per Step and Average Execution Time per Sample of ARNN, MLP and LSTM

	ARNN	MLP	LSTM
Training (s)	40.02	3.82×10^{-4}	0.01
Execution (ms)	8.4	0.17	0.78

During Experiment I, ARNN, MLP and LSTM

have been trained on 25 samples for 20 epochs, 1000 epochs and 1000 epochs, respectively. Accordingly, the total training time of these models are $40.02 \times 25 \times 20 = 20010 \ s$, $3.82 \times 10^{-4} \times 25 \times 1000 = 9.55 \ s$, and $0.01 \times 25 \times 1000 = 250 \ s$, respectively. We see that the training time of ARNN is much higher than those of the other models. However, ARNN can be selected as identification method while the training of all models in Experiment I is performed offline and ARNN achieves significantly higher accuracy than MLP and LSTM.

During Experiment II, all three models have been trained online on 1 minute windows (6 samples) for 3 epochs, 100 epochs and 100 epochs respectively. Accordingly, the total training time of these models for each window are $40.02 \times 6 \times 3 = 720.36 \ s$, $3.82 \times 10^{-4} \times 6 \times 100 = 0.23 \ s$, and $0.01 \times 6 \times 100 = 6 \ s$, respectively. Although the training time results show that MLP and LSTM are suitable for training once in 1 minute, the performance of either MLP or LSTM has shown not to be acceptable for practical usage. On the other hand, ARNN with its current implementation achieves high accuracy but can be trained once in 720.36 seconds ($\approx 12 \ \text{minutes}$) on 1 minute of data.

Furthermore, the third row of this table displays the average execution time that has been spent to make a prediction for a single sample. The results in this row show that the execution time of ARNN is one order of magnitude higher than the execution times of MLP and LSTM.

6. Conclusions

In a network of IP addresses, when n individual node is attacked by a Botnet and becomes compromised, it can then compromise other network nodes and turn them into attackers. Thus attacks may propagate across the system and affect other nodes and IP addresses. There is a large prior literature regarding Botnet attacks, but most of the work has addressed attacks against a specific network node, while the collective detection of Botnet attacks has received less attention.

Thus in this paper we have developed a ML based decision method, that identifies all the nodes of a given interconnected set of nodes, that are

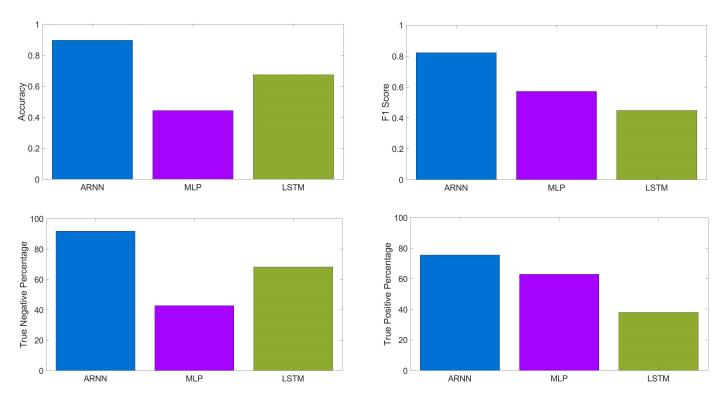


Figure 11: Performance comparison between ARNN, MLP and LSTM for Experiment I (where each model is trained offline) with respect to (**top left**) Accuracy, (**top right**) F1 Score, (**bottom left**) percentage TNR, and (**bottom right**) percentage TPR

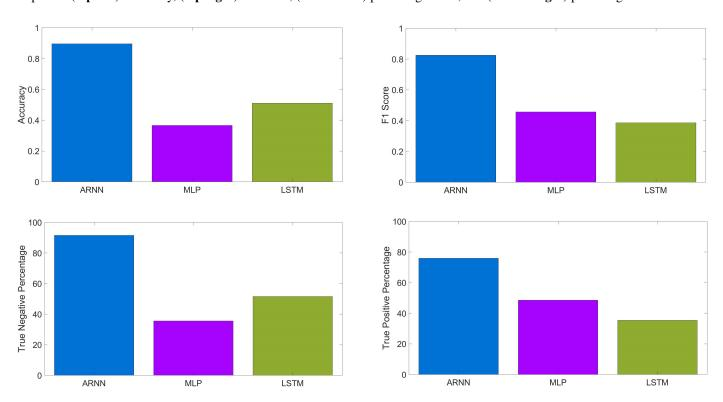


Figure 12: Performance comparison between ARNN, MLP and LSTM for Experiment II (where each model is trained online) with respect to (**top left**) Accuracy, (**top right**) F1 Score, (**bottom left**) percentage TNR, and (**bottom right**) percentage TPR

compromised by a Botnet attack. The approach is based on designing an Associated Random Neural

Network that incorporates two connected and recurrent Random Neural Networks (RNN), where

each RNN offers a contradictory recommendation regarding whether any one of the IP addresses or network nodes in the system are compromised. The final decision is taken by the ARNN based on which of the two recommendations for each of the nodes appears to be stronger. We have also developed a gradient based learning algorithm for the ARNN, which learns based on linear-algebraic operations on the network weights. If the system is composed of n IP addresses or nodes, then the resulting learning algorithm is of time complexity $O(n^3)$ since all computations are based on the inversion of $n \times n$ matrices.

In this paper, the ARNN and its learning algorithm have been described and tested on real Botnet data involving some 760,000 packets. The experimental results show that the ARNN provides very accurate predictions of the order of 92% for a 107 node network. For comparison purposes, we have also implemented and tested two well known ML approaches for the same training and testing datasets, showing that the ARNN results provide significantly much better accuracy.

In future work, we plan to develop a generalization of the ARNN for multiple valued binary collective decision making and classification in other significant areas with datasets that contain inter-related or inter-dependent data items, such as social networks and the analysis of epidemics.

Appendix A. Appendix: ARNN Learning Algorithm

In this Appendix, we focus on the ARNN's learning algorithm, recalling that the ARNN is a specific ML structure based on the Random Neural Network (RNN), which has been proven to be an effective approximator in the sense of [80] for continuous and bounded functions [81]. It was generalized to G-Networks in the framework of queueing theory [82, 83, 84]. Gradient learning for the RNN was initially designed for both feedforward and recurrent (feedback) RNNs [77], and other RNN learning algorithms have also been proposed [37, 85, 72].

Prior to running the learning algorithm, the ARNN parameters are set to "neutral" values

which express the fact that *initially* the ARNN does not know whether any of the network nodes are compromised. To this effect, we:

- Initialize all the weights between X_i and Y_i to zero: $W_{ii}^+ = w_{ii}^+ = W_{ii}^- = w_{ii}^- = 0$.
- Set $W_{ij}^+ = W_{ij}^- = w_{ij}^+ = w_{ij}^- = 0.5W$ for $i \neq j$, and choose $Q_i = q_i = 0.5$ to represent the perfect ignorance of the ARNN.
- Set the external inputs of the ARNN to $\Lambda_i = \lambda_i = L(n-1)$, L > 0, so that the *external* excitatory and inhibitory inputs are all initially set to an identical value.
- Keep W constant in the learning procedure, and only learn W_{ij}^+ , w_{ij}^+ for each $i \neq j$.
- Accordingly (8) becomes:

$$q_{i} = Q_{i} = 0.5$$

$$= \frac{L(n-1) + 0.25(n-1)W}{L(n-1) + (n-1)W + 0.25(n-1)W},$$

$$or \ 0.5 = \frac{L + 0.25W}{L + W + 0.25W},$$

$$yielding \ L = 0.75W \ .$$
(A.1)

• Taking W = 1 and L = 0.75, all the neuron states are initialized with the values $Q_i = q_i = 0.5$, i = 1, ..., n.

Now for any given value of the data, we use gradient descent to update the ARNN weights so as to search for a local minimum of the error \mathbf{E} in equation (14). We drop the notation regarding the l-th data item for simplicity, and compute \mathbf{E} 's derivative with respect to each of the ARNN weights:

$$E^{U,V} \equiv \frac{\partial \mathbf{E}}{\partial W_{U,V}^{+}}$$

$$= \sum_{i=1}^{n} \left[(Q_{i} - K_{i})Q_{i}^{U,V} + (q_{i} - 1 + K_{i})q_{i}^{U,V} \right], \quad (A.3)$$

$$E^{u,v} \equiv \frac{\partial \mathbf{E}}{\partial w_{u,v}^{+}}$$

$$= \sum_{i=1}^{n} \left[(Q_{i} - K_{i})Q_{i}^{u,v} + (q_{i} - 1 + K_{i})q_{i}^{u,v} \right], \quad (A.4)$$

where the derivatives of the ARNN state values are denoted:

$$\begin{aligned} Q_{i}^{U,V} &= \frac{\partial Q_{i}}{\partial W_{U,V}^{+}}, \ Q_{i}^{u,v} &= \frac{\partial Q_{i}}{\partial w_{u,v}^{+}}, \\ q_{i}^{U,V} &= \frac{\partial q_{i}}{\partial W_{U,V}^{+}}, \ q_{i}^{u,v} &= \frac{\partial q_{i}}{\partial w_{u,v}^{+}}. \end{aligned}$$

We can then use the expressions (A.3) and (A.4) to update the ARNN weights iteratively for successive values of d = 1, ..., |TrainData|, with the Gradient Descent Rule with some $\eta > 0$:

$$W_{new,U,V}^{+} \leftarrow W_{U,V}^{+} - \eta E^{U,V}|_{(V^{d},v^{d})},$$

$$w_{new,U,V}^{+} \leftarrow w_{u,v}^{+} - \eta E^{u,v}|_{(V^{d},v^{d})}.$$
 (A.5)

Appendix A.1. Derivatives of the ARNN State Probabilities

Now consider the ARNN with generic inputs $\Lambda = (\Lambda_1, ..., \Lambda_n)$ and $\lambda = (\lambda_1, ..., \lambda_n)$. In order to obtain the derivatives needed for the gradient descent expression (A.5), we use (8) to write:

$$Q_{i}^{U,V} = \frac{Q_{U}}{D_{V}} 1[i = V] + \sum_{j=1}^{n} \frac{W_{ji}^{*}}{D_{i}} Q_{j}^{U,V}$$

$$- \sum_{j=1}^{n} \frac{Q_{i}[W - W_{ji}^{+}]}{D_{i}} q_{j}^{U,V}, \qquad (A.6)$$

$$q_{i}^{U,V} = \sum_{j=1}^{n} \frac{W_{ji}^{+}}{d_{i}} q_{j}^{U,V} - \sum_{j=1}^{n} \frac{q_{i}[W - W_{ji}^{+}]}{d_{i}} Q_{j}^{U,V}$$

$$+ \frac{q_{U}}{d_{V}} 1[i = V], \qquad (A.7)$$

where D_i and d_i are the denominators of Q_i and q_i respectively, in (8):

$$D_{i} = \Lambda_{i} + \sum_{j=1, j \neq i}^{n} W + \sum_{j=1, j \neq i}^{n} [W - w_{ji}^{+}] . q_{j}, (A.8)$$

$$d_{i} = \lambda_{i} + \sum_{j=1, i \neq i}^{n} W + \sum_{j=1, i \neq i}^{n} [W - W_{ji}^{+}] . Q_{j}.$$

Define the vectors $Q=(Q_1,\ldots,Q_n)$ and $q=(q_1,\ldots,q_n)$ and the corresponding vectors of derivatives $Q^{U,V}=(Q_1^{U,V},\ldots,Q_n^{U,V})$ and $q^{U,V}=(q_1^{U,V},\ldots,q_n^{U,V})$. Similarly we define the $n\times n$

matrices:

$$\begin{split} B^{+} &= \{\frac{W_{ij}^{+}}{D_{j}}\}, \ C &= \{\frac{Q_{j}[W-w_{ij}^{+}]}{D_{j}}\}, \qquad \text{(A.9)} \\ F^{+} &= \{\frac{w_{ij}^{+}}{d_{i}}\}, \ G &= \{\frac{q_{j}[W-W_{ij}^{+}]}{d_{j}}\}. \end{split}$$

We use the vector δ_V whose elements are zero everywhere, except in position V where the value is 1, and write (A.6) and (A.7) in vector form:

$$Q^{U,V} = B^{+}Q^{U,V} - Cq^{U,V} + \delta_{V} \cdot \frac{Q_{U}}{D_{V}},$$

$$q^{U,V} = F^{+}q^{U,V} - GQ^{U,V} + \frac{q_{U}}{d_{V}}\delta_{V},$$

$$= [-GQ^{U,V} + \frac{q_{U}}{d_{V}}\delta_{V}][I - F^{+}]^{-1}, \quad (A.10)$$

which yields:

$$Q^{U,V} = B^{+}Q^{U,V} + [CGQ^{U,V} - \frac{q_{U}}{d_{V}}C\delta_{V}][1 - F^{+}]^{-1} + \delta_{V} \cdot \frac{Q_{U}}{D_{V}},$$

and hence:

$$Q^{U,V} = \{ -\frac{q_U}{d_V} C \delta_V [I - F^+]^{-1} + \frac{Q_U}{D_V} \delta_V \}.$$

$$.\{ I - B^+ - CG[I - F^+]^{-1} \}^{-1}$$
 (A.11)

Also define the matrices:

$$B_{*}^{+} = \{\frac{w_{ij}^{+}}{d_{j}}\}, C_{*} = \{\frac{q_{j}[W - W_{ij}^{+}]}{d_{j}}\}, \quad (A.12)$$

$$F_{*}^{+} = \{\frac{W_{ij}^{+}}{D_{i}}\}, G_{*} = \{\frac{Q_{j}[W - w_{ij}^{+}]}{D_{i}}\}.$$

Since $Q^{U,V}$ and $q^{u,v}$ are symmetric with respect to each other, as are $Q^{u,v}$ and $q^{U,V}$, we also obtain:

$$q^{u,v} = \{ -\frac{Q_u}{D_v} C_* \delta_v [I - F_*^+]^{-1} + \frac{q_u}{d_v} \delta_v \}.$$

$$. \{ I - B_*^+ - C_* G_* [I - F_*^+]^{-1} \}^{-1}, \quad (A.13)$$

and

$$Q^{u,v} = \{-G_* q^{u,v} + \frac{Q_u}{D_v} \delta_v\} [I - F_*^+]^{-1} . \tag{A.14}$$

This completes the computation of all the needed derivatives of the ARNN state probability vectors Q and q.

References

- [1] W. R. Schwartz, H. Guo, J. Choi, L. S. Davis, Face identification using large feature sets, IEEE Transactions on Image Processing 21 (4) (2012) 2245–2255. doi: 10.1109/TIP.2011.2176951.
- [2] A. Ortner, Top 10 binary classification algorithms [a beginner's guide] (May 2020).
 URL https://github.com/alexortner/teaching/tree/master/binary_classification
- [3] T. A. Tuan, H. V. Long, L. H. Son, R. Kumar, I. Priyadarshini, N. T. K. Son, Performance evaluation of botnet ddos attack detection using machine learning, Evolutionary Intelligence (October 2019). URL https://doi.org/10.1007/ s12065-019-00310-w
- [4] K. Filus, J. Domańska, E. Gelenbe, Random neural network for lightweight attack detection in the IoT, in: Symposium on Modelling, Analysis, and Simulation of Computer and Telecommunication Systems, Springer, Cham, 2021, pp. 79–91.
- [5] M. Alshamkhany, W. Alshamkhany, M. Mansour, M. Khan, S. Dhou, F. Aloul, Botnet attack detection using machine learning, in: 14th International Conference on Innovations in Information Technology (IIT), 2020, pp. 203–208. doi:10.1109/IIT50501.2020.9299061.
- [6] E. Gelenbe, M. Nakip, Traffic based sequential learning during Botnet attacks to identify compromised iot devices, IEEE Access 10 (2022) 126536–126549. doi: 10.1109/ACCESS.2022.3226700.
- [7] M. Bilgic, G. M. Namata, L. Getoor, Combining collective classification and link prediction, in: Seventh IEEE International Conference on Data Mining Workshops (ICDMW 2007), 2007, pp. 381–386. doi:10.1109/ICDMW.2007.35.
- [8] P. Sen, G. Namata, M. Bilgic, L. Getoor, Collective Classification, in: C. Sammut, G. I. Webb (Eds.), Encyclopedia of Machine Learning, Springer US, Boston, MA, 2010, pp. 189–193. doi:10.1007/978-0-387-30164-8_140. URL https://doi.org/10.1007/ 978-0-387-30164-8_140
- [9] P. Sen, G. Namata, M. Bilgic, L. Getoor,
 B. Galligher, T. Eliassi-Rad, Collective classification
 in network data, AI Magazine 29 (3) (2008) 93.
 doi:10.1609/aimag.v29i3.2157.
 URL https://ois.aaai.org/index.php/
 - URL https://ojs.aaai.org/index.php/
 aimagazine/article/view/2157
- [10] B. London, L. Getoor, Collective classification of network data, Data Classification: Algorithms and Applications 29 (2014) 399–416.
- [11] T. Kajdanowicz, P. Kazienko, Collective classification, in: Encyclopedia of Social Network Analysis and Mining, 2018, p. 253–265. doi:10.1007/978-1-4939-7131-2_45.ISBN978-1-4939-7130-5.
- [12] M. Bailey, E. Cooke, F. Jahanian, Y. Xu, M. Karir, A survey of botnet technology and defenses.

- [13] S. García, A. Zunino, M. Campo, Survey on network-based botnet detection methods, Secur. Commun. Netw. (7) (2014) 878–903.
- [14] H. Owen, J. Zarrin, S. M. Pour, A survey on botnets, issues, threats, methods, detection and prevention, Journal of Cybersecurity and Privacy 2 (1) (2022) 74–88. doi: 10.3390/jcp2010006. URL https://www.mdpi.com/2624-800X/2/1/6
- [15] G. Gu, J. Zhang, W. Lee, Botsniffer: Detecting botnet command and control channels in network traffic, in: Proceedings of the 15th Annual Network and Distributed System Security Symposium (NDSS'08).
- [16] H. Joshi, M. Bennison, R. Dutta, Collaborative botnet detection with partial communication graph information, in: Proceedings of the 2017 IEEE 38th Sarnoff Symposium.
- [17] Z. Yang, B. Wang, P2p botnet detection based on nodes correlation by the mahalanobis distance, Information 10 (5) (2019). doi:10.3390/info10050160. URL https://www.mdpi.com/2078-2489/10/5/160
- [18] E. Gelenbe, Random neural networks with negative and positive signals and product form solution, Neural Computation 1 (4) (1989) 502–510.
- [19] C. E. Cramer, E. Gelenbe, Video quality and traffic qos in learning-based subsampled and receiver-interpolated video sequences, IEEE Journal on Selected Areas in Communications 18 (2) (2000) 150–167.
- [20] G. Aiello, S. Gaglio, G. Lo-Re, P. Storniolo, A. Urso, The random neural network model for the on-line multicast problem, in: B. Apolloni, M. Marinaro, T. R. (Eds.), Biological and Artificial Intelligence Environments, Springer, Dordrecht, 2005.
 - URL https://doi.org/10.1007/1-4020-3432-6_
- [21] E. Gelenbe, K. F. Hussain, Learning in the multiple class random neural network, IEEE Transactions on Neural Networks 13 (6) (2002) 1257–1267.
- [22] K. F. Hussain, V. Kaptan, Modeling and simulation with augmented reality, Int. J. Oper. Res. 38 (2) (2004) 89–103.
- [23] K. F. Hussain, G. S. Moussa, On road vehicle classification based on random neural network and bag of visual words, Probability in the Engineering and Informational Sciences 30 (2016) 403–412. doi:doi:10.1017/S0269964816000073.
- [24] K. F. Hussain, E. Radwan, G. S. Moussa, Augmented reality experiment: Drivers' behavior at an unsignalized intersection, IEEE Transactions on Intelligent Transportation Systems 14 (2) (2013) 608–617.
- [25] J. Ahmad, A. Tahir, H. Larijani, F. Ahmed, S. A. Shah, A. J. Hall, W. J. Buchanan, Energy demand forecasting of buildings using random neural networks, J. Intell. Fuzzy Syst. 38 (4) (2020) 4753–4765. URL https://doi.org/10.3233/JIFS-191458
- [26] T. Ghalut, H. Larijani, Content-aware and QOE optimization of video stream scheduling over LTE networks using genetic algorithms and random neural networks, J. Ubiquitous Syst. Pervasive Networks 9 (2) (2018) 21–33.

- URL https://doi.org/10.5383/JUSPN.09.02.003
- [27] A. Qureshi, H. Larijani, J. Ahmad, N. Mtetwa, A novel random neural network based approach for intrusion detection systems, in: 2018 10th Computer Science and Electronic Engineering Conference, CEEC 2018, University of Essex, Colchester, UK, September 19-21, 2018, IEEE, 2018, pp. 50–55.
 - URL https://doi.org/10.1109/CEEC.2018. 8674228
- [28] A. Adeel, H. Larijani, A. Ahmadinia, Random neural network based cognitive engines for adaptive modulation and coding in LTE downlink systems, Comput. Electr. Eng. 57 (2017) 336–350.
 - $\begin{array}{ll} URL & \texttt{https://doi.org/10.1016/j.compeleceng.} \\ 2016.11.005 \end{array}$
- [29] A. Javed, H. Larijani, A. Ahmadinia, R. Emmanuel, M. Mannion, D. Gibson, Design and implementation of a cloud enabled random neural network-based decentralized smart controller with intelligent sensor nodes for HVAC, IEEE Internet Things J. 4 (2) (2017) 393–403.
 - URL https://doi.org/10.1109/JIOT.2016. 2627403
- [30] A. Javed, H. Larijani, A. Ahmadinia, D. Gibson, Smart random neural network controller for HVAC using cloud computing technology, IEEE Trans. Ind. Informatics 13 (1) (2017) 351–360.
 - URL https://doi.org/10.1109/TII.2016.
- [31] J. Ahmad, H. Larijani, R. Emmanuel, M. Mannion, A. Javed, M. Phillipson, Energy demand prediction through novel random neural network predictor for large non-domestic buildings, in: 2017 Annual IEEE International Systems Conference, SysCon 2017, Montreal, QC, Canada, April 24-27, 2017, IEEE, 2017, pp. 1–6. URL https://doi.org/10.1109/SYSCON.2017.
- [32] K. Radhakrishnan, H. Larijani, Evaluating perceived voice quality on packet networks using different random neural network architectures, Perform. Evaluation 68 (4) (2011) 347–360.

7934803

6923884

- URL https://doi.org/10.1016/j.peva.2011.01.
- [33] T. Ghalut, H. Larijani, Non-intrusive method for video quality prediction over LTE using random neural networks (RNN), in: 9th International Symposium on Communication Systems, Networks & Digital Signal Processing, CSNDSP 2014, Manchester, UK, July 23-25, 2014, IEEE, 2014, pp. 519–524. URL https://doi.org/10.1109/CSNDSP.2014.
- [34] E. Gelenbe, Dealing with software viruses: a biological paradigm, Information Security Technical Report 12 (4) (2007) 242–250.
- [35] G. Rubino, P. Tirilly, M. Varela, Evaluating users' satis-

- faction in packet networks using random neural networks, in: S. D. Kollias, A. Stafylopatis, W. Duch, E. Oja (Eds.), Artificial Neural Networks ICANN 2006, 16th International Conference, Athens, Greece, September 10-14, 2006. Proceedings, Part I, Vol. 4131 of Lecture Notes in Computer Science, Springer, 2006, pp. 303–312. URL https://doi.org/10.1007/11840817_32
- [36] M. Martínez, A. Moròn, F. Robledo, P. Rodríguez-Bocca, H. Cancela, G. Rubino, A grasp algorithm using rnn for solving dynamics in a p2p live video streaming network, in: 2008 Eighth International Conference on Hybrid Intelligent Systems, Barcelona, 2008, pp. 447–452. doi: 10.1109/HIS.2008.23.
- [37] S. Basterrech, S. Mohamed, G. Rubino, M. A. Soliman, Levenberg-marquardt training algorithms for random neural networks, Comput. J. 54 (1) (2011) 125–135. URL https://doi.org/10.1093/comjnl/bxp101
- [38] I. Grenet, Y. Yin, J.-P. Comet, G-networks to predict the outcome of sensing of toxicity, Sensors (10) (2018) 3483.
- [39] Y. Yin, Random neural network methods and deep learning, Probability in the Engineering and Informational Sciences 34 (1) (2021) 6–35.
- [40] Kitsune Network Attack Dataset (August 2020).

 URL https://www.kaggle.com/ymirsky/network-attack-dataset-kitsune
- [41] Cisco Cybersecurity Series 2019. Consumer Privacy Survey, [online], available: https://www.cisco.com/c/dam/en_us/about/annual-report/cisco-annual-report-2019.pdf [Accessed: 2020-08-05] (Cisco 2019).
- [42] Cisco, Cisco 2018 annual cybersecurity report (2018).

 URL https://www.cisco.com/c/
 dam/en_us/about/annual-report/
 2018-annual-report-full.pdf
- [43] O. Drexler, The Most Recent Botnet Attacks: The 2022 Edition.
 - URL https://www.clickguard.com/blog/recent-botnet-attacks-2022/
- [44] S. N. Thanh Vu, M. Stege, P. I. El-Habr, J. Bang, N. Dragoni, A survey on botnets: Incentives, evolution, detection and current trends, Future Internet 13 (8) (2021). doi: 10.3390/fi13080198.
 - URL https://www.mdpi.com/1999-5903/13/8/198
- [45] X. Dong, J. Hu, Y. Cui, Overview of botnet detection based on machine learning, in: 2018 3rd International Conference on Mechanical, Control and Computer Engineering (ICMCCE), 2018, pp. 476–479. doi:10.1109/ ICMCCE.2018.00106.
- [46] S. N. Thanh Vu, M. Stege, P. I. El-Habr, J. Bang, N. Dragoni, A survey on botnets: Incentives, evolution, detection and current trends, Future Internet 13 (8) (2021). doi: 10.3390/fi13080198.
 - URL https://www.mdpi.com/1999-5903/13/8/198
- [47] CLOUDFLARE, What is the mirai botnet (December 2022).
 - URL https://www.cloudflare.com/learning/

- ddos/glossary/mirai-botnet/
- [48] V. Ganti, O. Yoachimik, A brief history of the meris botnet (September 2021). URL https://blog.cloudflare.com/ meris-botnet/
- [49] Google blocks "largest ever" web ddos attack.

 URL https://www.cshub.com/attacks/news/
 google-blocks-largest-ever-web-ddos-attack
- [50] P. Jeatrakul, K. W. Wong, Comparing the performance of different neural networks for binary classification problems, in: 2009 Eighth International Symposium on Natural Language Processing, 2009, pp. 111–115.
- [51] W. Zhang, Y.-J. Wang, X.-L. Wang, A survey of defense against p2p botnets, in: 2014 IEEE 12th International Conference on Dependable, Autonomic and Secure Computing, 2014, pp. 97–102. doi:10.1109/DASC.2014. 26.
- [52] H. Dhayal, J. Kumar, Botnet and p2p botnet detection strategies: A review, in: 2018 International Conference on Communication and Signal Processing (ICCSP), 2018, pp. 1077–1082. doi:10.1109/ICCSP.2018.8524529.
- [53] C. Yin, Y. Zhu, J. Fei, X. He, A deep learning approach for intrusion detection using recurrent neural networks, IEEE Access 5 (2017) 21954–21961.
- [54] F. M. Cortés, N. G. Gómez, A hybrid alarm management strategy in signature-based intrusion detection systems, in: 2019 IEEE Colombian Conference on Communications and Computing (COLCOM), 2019, pp. 1–6.
- [55] W. Li, S. Tug, W. Meng, Y. Wang, Designing collaborative blockchained signature-based intrusion detection in iot environments, Future Generation Computer Systems 96 (2019) 481–489.
- [56] A. Guerra-Manzanares, J. Medina-Galindo, H. Bahsi, S. Nõmm, MedBIoT: Generation of an IoT botnet dataset in a medium-sized IoT network., in: 6th International Conference on Information Systems Security and Privacy, 2020, pp. 207–218.
- [57] M. H. B. Kamilin, S. Yamaguchi, White-hat worm launcher based on deep learning in botnet defense system, in: 2020 IEEE International Conference on Consumer Electronics - Asia (ICCE-Asia), 2020, pp. 1–2. doi: 10.1109/ICCE-Asia49877.2020.9277358.
- [58] S. Yamaguchi, A basic command and control strategy in botnet defense system, in: 2021 IEEE International Conference on Consumer Electronics (ICCE), 2021, pp. 1–5. doi:10.1109/ICCE50685.2021.9427667.
- [59] S.-C. Chen, Y.-R. Chen, W.-G. Tzeng, Effective botnet detection through neural networks on convolutional features, in: 2018 17th IEEE International Conference On Trust, Security And Privacy In Computing And Communications/ 12th IEEE International Conference On Big Data Science And Engineering (Trust-Com/BigDataSE), 2018, pp. 372–378. doi:10.1109/ TrustCom/BigDataSE.2018.00062.
- [60] B. Alothman, P. Rattadilok, Towards using transfer learning for botnet detection, in: 2017 12th International Con-

- ference for Internet Technology and Secured Transactions (ICITST), 2017, pp. 281–282. doi:10.23919/ICITST. 2017.8356400.
- [61] G. Vormayr, T. Zseby, J. Fabini, Botnet communication patterns, IEEE Communications Surveys Tutorials 19 (4) (2017) 2768–2796. doi:10.1109/COMST.2017. 2749442.
- [62] J. Pijpker, H. Vranken, The role of internet service providers in botnet mitigation, in: 2016 European Intelligence and Security Informatics Conference (EISIC), 2016, pp. 24–31. doi:10.1109/EISIC.2016.013.
- [63] A. Woodiss-Field, M. N. Johnstone, Assessing the suitability of traditional botnet detection against contemporary threats, in: 2020 Workshop on Emerging Technologies for Security in IoT (ETSecIoT), 2020, pp. 18–21. doi:10.1109/ETSecIoT50046.2020.00008.
- [64] S. Y. Yerima, M. K. Alzaylaee, Mobile botnet detection: A deep learning approach using convolutional neural networks, in: 2020 International Conference on Cyber Situational Awareness, Data Analytics and Assessment (CyberSA), 2020, pp. 1–8. doi:10.1109/CyberSA49311. 2020.9139664.
- [65] M. Thangapandiyan, P. M. R. Anand, An efficient botnet detection system for p2p botnet, in: 2016 International Conference on Wireless Communications, Signal Processing and Networking (WiSPNET), 2016, pp. 1217–1221. doi:10.1109/WiSPNET.2016.7566330.
- [66] M. T. Garip, J. Lin, P. Reiher, M. Gerla, Shieldnet: An adaptive detection mechanism against vehicular botnets in vanets, in: 2019 IEEE Vehicular Networking Conference (VNC), 2019, pp. 1–7. doi:10.1109/VNC48660.2019. 9062790.
- [67] Y. Aleksieva, H. Valchanov, V. Aleksieva, An approach for host based Botnet detection system, in: 2019 16th Conference on Electrical Machines, Drives and Power Systems (ELMA), 2019, pp. 1–4. doi:10.1109/ELMA. 2019.8771644.
- [68] F. Hussain, S. G. Abbas, U. U. Fayyaz, G. A. Shah, A. Toqeer, A. Ali, Towards a universal features set for iot botnet attacks detection, in: 2020 IEEE 23rd International Multitopic Conference (INMIC), 2020, pp. 1–6. doi: 10.1109/INMIC50486.2020.9318106.
- [69] Y. Chen, B. Pang, G. Shao, G. Wen, X. Chen, Dga-based botnet detection toward imbalanced multiclass learning, Tsinghua Science and Technology 26 (4) (2021) 387–402. doi:10.26599/TST.2020.9010021.
- [70] S. Evmorfos, G. Vlachodimitropoulos, N. Bakalos, E. Gelenbe, Neural network architectures for the detection of syn flood attacks in iot systems, in: Proceedings of the 13th ACM International Conference on PErvasive Technologies Related to Assistive Environments, no. 69, ACM; https://doi.org/10.1145/3389189.3398000, 2020, pp. 1–4.
- [71] E. Gelenbe, J. Domanska, P. Fröhlich, M. Nowak, S. Nowak, Self-aware networks that optimize security, qos and energy, Proceedings of the IEEE 108 (7) (2020)

- 1150-1167. doi:10.1109/JPROC.2020.2992559.
- [72] E. Gelenbe, Y. Yin, Deep learning with dense random neural networks, in: International Conference on Man–Machine Interactions, Springer, Cham, 2017, pp. 3–18.
- [73] O. Brun, Y. Yin, E. Gelenbe, Deep learning with dense random neural network for detecting attacks against iot-connected home environments, Procedia Computer Science 134 (2018) 458–463.
 - URL https://doi.org/10.1016/j.procs.2018.
 07.183
- [74] M. Nakip, E. Gelenbe, Mirai botnet attack detection with auto-associative dense random neural network, in: 2021 IEEE Global Communications Conference (GLOBECOM), 2021, pp. 01–06. doi:10.1109/GL0BEC0M46510.2021.9685306.
- [75] M. Nakip, E. Gelenbe, Botnet attack detection with incremental online learning, in: Security in Computer and Information Sciences: Second International Symposium, EuroCybersec 2021, Nice, France, October 25–26, 2021, Revised Selected Papers, Springer, 2022, pp. 51–60.
- [76] E. Gelenbe, M. Nakip, G-networks can detect different types of cyberattacks.
- [77] E. Gelenbe, Learning in the recurrent random neural network, Neural Computation 5 (1993) 154–164.
- [78] Y. Mirsky, T. Doitshman, Y. Elovici, A. Shabtai, Kitsune: An ensemble of autoencoders for online network intrusion detection, in: The Network and Distributed System Security Symposium (NDSS) 2018, 2018.
- [79] J. Soldatos, S. A. Kyriazakos, P. Ziafati, A. D. Mihovska, Securing iot applications with smart objects: Framework and a socially assistive robots case study, Wirel. Pers. Commun. 117 (1) (2021) 261–280.
- [80] G. Cybenko, Approximations by superpositions of sigmoidal functions, Mathematics of Control, Signals, and Systems 2 (4) (1989) 303–314. doi:10.1007/BF02551274.
- [81] E. Gelenbe, Z.-H. Mao, Y. Li, Function approximation with spiked random networks, IEEE Transactions on Neural Networks 10 (1) (1999) 3–9.
- [82] P. G. Harrison, E. Pitel, Response time distributions in tandem g-networks, Journal of Applied Probability 32 (1) (1995) 224—246. doi:10.2307/3214932.
- [83] P. G. Harrison, G-networks with propagating resets via RCAT, SIGMETRICS Performance Evaluation Review 31 (2) (2003) 3–5.
 - URL http://doi.acm.org/10.1145/959143.
- [84] J.-M. Fourneau, K. Wolter, P. Reinecke, T. Krauß, A. Danilkina, Multiple class g-networks with restart, in: ACM/SPEC International Conference on Performance Engineering, ICPE'13, Prague, Czech Republic - April 21 - 24, 2013, 2013, pp. 39–50. URL http://doi.acm.org/10.1145/2479871.
 - URL http://doi.acm.org/10.1145/2479871
- [85] S. Timotheou, A novel weight initialization method for

the random neural network, Neurocomputing 73 (1) (2009) 160 - 168.