Generalized data thinning using sufficient statistics

Ameer Dharamshi¹, Anna Neufeld², Keshav Motwani¹, Lucy L. Gao³, Daniela Witten^{1,2}, and Jacob Bien⁴

¹Department of Biostatistics, University of Washington ²Department of Statistics, University of Washington ³Department of Statistics, University of British Columbia ⁴Department of Data Sciences and Operations, University of Southern California

June 13, 2023

Abstract

Our goal is to develop a general strategy to decompose a random variable X into multiple independent random variables, without sacrificing any information about unknown parameters. A recent paper showed that for some well-known natural exponential families, X can be thinned into independent random variables $X^{(1)}, \ldots, X^{(K)}$, such that $X = \sum_{k=1}^{K} X^{(k)}$. These independent random variables can then be used for various model validation and inference tasks, including in contexts where traditional sample splitting fails. In this paper, we generalize their procedure by relaxing this summation requirement and simply asking that some known function of the independent random variables exactly reconstruct X. This generalization of the procedure serves two purposes. First, it greatly expands the families of distributions for which thinning can be performed. Second, it unifies sample splitting and data thinning, which on the surface seem to be very different, as applications of the same principle. This shared principle is sufficiency. We use this insight to perform generalized thinning operations for a diverse set of families.

1 Introduction

Suppose that we want to *fit* and *validate* a model using a single dataset. Two example scenarios are as follows:

Scenario 1. We want to use the data both to generate and to test a hypothesis.

Scenario 2. We want to use the data both to fit a complicated model, and to obtain an accurate estimate of the expected prediction error.

In either case, a naive approach that fits and validates a model on the same data is deeply problematic. In Scenario 1, testing a hypothesis on the same data used to generate it will lead to hypothesis tests that do not control the type 1 error, and to confidence intervals that do not attain the nominal coverage (Fithian et al. 2014). And in Scenario 2, estimating the expected prediction error on the same data used to fit the model will lead to massive downward bias (see Tian 2020, Oliveira et al. 2021, for recent reviews).

In the case of Scenario 1, recent interest has focused on *selective inference*, a framework that enables a data analyst to generate and test a hypothesis on the same data (see, e.g., Taylor & Tibshirani 2015). The main idea is as follows: to test a hypothesis generated from the data, we should condition on the event that we selected this particular hypothesis. Despite promising applications of this framework to a number of problems, such as inference after regression (Lee et al. 2016), changepoint detection (Jewell et al. 2022, Hyun et al. 2021), clustering (Gao et al. 2022, Chen & Witten 2022, Yun & Barber 2023), and outlier detection (Chen & Bien 2020), it suffers from some drawbacks:

- 1. To perform selective inference, the procedure used to generate the null hypothesis must be fully-specified in advance. For instance, if a researcher wishes to cluster the data and then test for a difference in means between the clusters, as in Gao et al. (2022) and Chen & Witten (2022), then they must fully specify the clustering procedure (e.g., hierarchical clustering with squared Euclidean distance and complete linkage, cut to obtain K clusters) in advance.
- 2. Finite-sample selective inference typically requires multivariate Gaussianity, though in some cases this can be relaxed to obtain asymptotic results (Taylor & Tibshirani 2018, Tian & Taylor 2017, Tibshirani et al. 2018, Tian & Taylor 2018).

Thus, selective inference is not a flexible, "one-size-fits-all" approach to Scenario 1.

In the case of Scenario 2, proposals to de-bias the "in-sample" estimate of expected prediction error tend to be specialized to simple models, and thus do not provide an allpurpose tool that is broadly applicable (Oliveira et al. 2021).

Sample splitting (Cox 1975) is an intuitive approach that applies to a variety of settings, including Scenarios 1 and 2; see the left-hand panel of Figure 1. We split a dataset containing n observations into two sets, containing n_1 and n_2 observations (where $n_1 + n_2 = n$). Then we can generate a hypothesis based on the first set and test it on the second (Scenario 1), or we can fit a model to the first set and estimate its error on the second (Scenario 2). Sample splitting also forms the basis for cross-validation (Hastie et al. 2009).

However, sample splitting suffers from some drawbacks:

- 1. If the data contain outliers, then each outlier is assigned to a single subsample.
- 2. If the observations are not independent (for instance, if they correspond to a time series) then the subsamples from sample splitting are not independent, and so sample splitting does not provide a solution to either Scenario 1 or Scenario 2.

- 3. Sample splitting does not enable conclusions at a per-observation level. For example, if sample splitting is applied to a dataset of the 50 states of the United States, then one can only conduct inference or perform validation on the states not used in fitting.
- 4. If the model of interest is fit using unsupervised learning, then sample splitting may not provide an adequate solution in either Scenario 1 or 2. The issue relates to #3 above. See Gao et al. (2022), Chen & Witten (2022), and Neufeld et al. (2022).

In recent work, Neufeld et al. (2023) proposed convolution-closed data thinning to address these drawbacks. They consider splitting, or thinning, a random variable X drawn from a convolution-closed family into K independent random variables $X^{(1)}, \ldots, X^{(K)}$ such that $X = \sum_{k=1}^{K} X^{(k)}$, and $X^{(1)}, \ldots, X^{(K)}$ come from the same family of distributions as X (see the right-hand panel of Figure 1). For instance, they show that $X \sim N(\mu, \sigma^2)$ can be thinned into two independent $N(\epsilon\mu, \epsilon\sigma^2)$ and $N((1 - \epsilon)\mu, (1 - \epsilon)\sigma^2)$ random variables that sum to X. Further, if X is drawn from a Gaussian, Poisson, negative binomial, binomial, multinomial, or gamma distribution, then they can thin it even when parameters of its distribution are unknown. Because the thinned random variables are independent, this provides a new approach to tackle Scenarios 1 and 2: after thinning the data into independent parts, we fit a model to one part, and validate it on the rest.

On the surface, it is quite remarkable that one can break up a random variable X into two or more *independent* random variables that sum to X without knowing some (or sometimes any) of the parameters. In this paper, we explain the underlying principles that make this possible. We also show that convolution-closed data thinning can be generalized to increase its flexibility and applicability. The convolution-closed data thinning property $X = \sum_{k=1}^{K} X^{(k)}$ is desirable because it ensures that no information has been lost in the thinning process. However, clearly this would remain true if we were to replace the summation by any other deterministic function. Likewise, the fact that $X^{(1)}, \ldots, X^{(K)}$ are from the same family as X, while convenient, is nonessential.

Our generalization of convolution-closed data thinning is thus a procedure for splitting X into K random variables such that the following two properties hold:

(i)
$$X = T(X^{(1)}, ..., X^{(K)})$$
; and (ii) $X^{(1)}, ..., X^{(K)}$ are mutually independent.

This generalization is broad enough to simultaneously encompass both convolution-closed data thinning and sample splitting. Furthermore, it greatly increases the scope of distributions that can be thinned. In the K = 2 case, this generalized goal has been stated before (see Leiner et al. 2022, "P1" property). However, we are the first to develop a widely applicable strategy for achieving this goal. Not only can we thin exponential families that were not previously possible (such as the beta family), but we can even thin outside of the exponential family. For example, generalized thinning enables us to thin $X \sim \text{Unif}(0, \theta)$ into $X^{(k)} \stackrel{\text{iid}}{\sim} \theta \cdot \text{Beta}\left(\frac{1}{K}, 1\right)$, for $k = 1, \ldots, K$, in such a way that $X = \max\{X^{(1)}, \ldots, X^{(K)}\}$.

The primary contributions of our paper are as follows:

- 1. We propose generalized data thinning, a general strategy for thinning a single random variable X into two or more independent random variables, $X^{(1)}, \ldots, X^{(K)}$, without knowledge of the parameter value(s). Importantly, we show that sufficiency is the key property underlying the choice of the function $T(\cdot)$.
- 2. We apply generalized data thinning to distributions far outside the scope of consideration of Neufeld et al. (2023): these include the beta, uniform, and shifted exponential, among others. A summary of distributions covered by this work is provided in Table 1. In light of results by Darmois (1935), Koopman (1936), and Pitman (1936) (see the end of Section 2), we believe our examples are representative of the full range of cases to which this approach can be applied.
- 3. We show that sample splitting which, on its surface, bears little resemblance to convolution-closed data thinning is in fact based on the same principle: both are special cases of generalized data thinning with different choices of the function $T(\cdot)$. In other words, our proposal is a direct generalization of sample splitting.

We are not the first to generalize sample splitting. Inspired by Tian & Taylor (2018)'s use of randomized responses, Rasines & Young (2022) introduce the "(U, V)-decomposition", which injects independent noise W to create two independent random variables U = u(X, W)and V = v(X, W) that together are jointly sufficient for the unknown parameters. However, they do not describe how to perform a (U, V)-decomposition other than in the special case of a Gaussian random vector with known covariance. Our generalized thinning framework achieves the goal set out in their paper, providing a concrete recipe for finding such decompositions in a broad set of examples. The "data fission" proposal of Leiner et al. (2022) seeks random variables f(X) and g(X) for which the distributions of f(X) and g(X) | f(X) are known and for which X = h(f(X), g(X)). When these two random variables are independent (the "P1" property), their proposal aligns with generalized thinning. However, they do not provide a general strategy for performing P1-fission, and the only two examples they provide are the Gaussian vector with known covariance and the Poisson.

The rest of our paper is organized as follows. In Section 2, we define generalized data thinning, present our main theorem, and provide a simple recipe for thinning that is followed throughout the paper. In Section 3, we consider the case of thinning natural exponential families; this section also revisits the convolution-closed data thinning proposal of Neufeld et al. (2023), and clarifies the class of distributions that can be thinned using that approach. In Section 4, we apply data thinning to general exponential families. We consider distributions outside of the exponential family in Section 5. Section 6 contains examples of distributions that *cannot* be thinned using the approaches in this paper. Section 7 presents an application of data thinning to changepoint detection. Finally, we close with a discussion in Section 8; additional technical details are deferred to the supplementary materials.

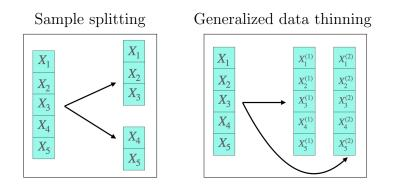


Figure 1: Left: Sample splitting assigns each observation to either a training or a test set. Right: Generalized data thinning splits each observation into two parts that are independent and that can be used to recover the original observation $T(X^{(1)}, X^{(2)}) = X$.

| Family | Distribution P_{θ} , | Distribution $Q_{\theta}^{(k)}$ | Sufficient statistic T | Reference / notes |
|--|---|---|--|----------------------------|
| | where $X \sim P_{\theta}$. | where $X^{(k)} \stackrel{ind.}{\sim} Q_{\theta}^{(k)}$. | (sufficient for θ) | |
| Natural exponential family (in parameter θ) | $N(\theta, \sigma^2)$ | $N(\epsilon_k \theta, \epsilon_k \sigma^2)$ | $\sum_{k=1}^{K} X^{(k)}$ | |
| | $Poisson(\theta)$ | $\operatorname{Poisson}(\epsilon_k \theta)$ | | |
| | $\operatorname{NegBin}(r, \theta)$ | $\operatorname{NegBin}(\epsilon_k r, \theta)$ | | |
| | $\operatorname{Binomial}(r,\theta)$ | $\operatorname{Binomial}(\epsilon_k r, \theta)$ | | Neufeld et al. (2023) |
| | $\operatorname{Gamma}(\alpha, \theta)$ | $\operatorname{Gamma}(\epsilon_k \alpha, \theta)$ | | |
| | $N_p(\theta, \Sigma)$ | $N_p(\epsilon_k \theta, \epsilon_k \Sigma)$ | | |
| | $Multinomial_p(r,\theta)$ | $Multinomial_p(\epsilon_k r, \theta)$ | | |
| | $\operatorname{Gamma}(K/2,\theta)$ | $N(0, \frac{1}{2\theta})$ | $\sum_{k=1}^{K} \left(X^{(k)} \right)^2$ | Example 3.3 |
| | $\operatorname{Gamma}(K, \theta)$ | Weibull $(\theta^{-\frac{1}{\nu}},\nu)$ | $\sum_{k=1}^{K} \left(X^{(k)} \right)^{\nu}$ | Example C.1 |
| | $Beta(\theta, \beta)$ | Beta $\left(\frac{1}{K}\theta + \frac{k-1}{K}, \frac{1}{K}\beta\right)$ | $\left(\Pi_{k=1}^K X^{(k)}\right)^{1/K}$ | Example 4.1 |
| General | $Beta(\alpha, \theta)$ | Beta $\left(\frac{1}{K}\alpha, \frac{1}{K}\theta + \frac{k-1}{K}\right)$ | $\left(\Pi_{k=1}^{K} \left(1 - X^{(k)}\right)\right)^{1/K}$ | Text below Example 4.1 |
| exponential | $\operatorname{Gamma}(\theta,\beta)$ | $\operatorname{Gamma}(\frac{1}{K}\theta + \frac{k-1}{K}, \frac{1}{K}\beta)$ | $\left(\Pi_{k=1}^K X^{(k)}\right)^{1/K}$ | Example 4.2 |
| family | Weibull(θ, ν) | $\operatorname{Gamma}(\frac{1}{K}, \theta^{-\nu})$ | $\left(\sum_{k=1}^{K} X^{(k)}\right)^{1/\nu}$ | Example 4.4 |
| (in parameter θ) | $Pareto(\nu, \theta)$ | $\operatorname{Gamma}(\frac{1}{K}, \theta)$ | $\nu \times \operatorname{Exp}\left(\sum_{k=1}^{K} X^{(k)}\right)$ | Example 4.4 |
| | $N(\mu, \theta)$ | $\operatorname{Gamma}(\frac{1}{2K}, \frac{1}{2\theta})$ | $(X - \mu)^2 = \sum_{k=1}^{K} X^{(k)}$ | Indirect only; Example 4.4 |
| | $\mathbf{N}_{K}(\theta_{1}1_{K},\theta_{2}I_{K})$ | $N(heta_1,	heta_2)$ | sample mean and variance | Indirect only; Example 4.3 |
| Truncated | $\operatorname{Unif}(0, \theta)$ | $\theta \cdot \text{Beta}(\frac{1}{K}, 1)$ | $\max\left(X^{(1)},\ldots,X^{(K)}\right)$ | Example 5.1 |
| support | $\theta \cdot \text{Beta}(\alpha, 1)$ | $\theta \cdot \operatorname{Beta}(\frac{\alpha}{K}, 1)$ | | Example C.2 |
| family | $\theta + \operatorname{Exp}(\lambda)$ | $\theta + \operatorname{Exp}(\lambda/\mathrm{K})$ | $\min\left(X^{(1)},\ldots,X^{(K)}\right)$ | Example C.3 |
| Non-parametric | F^n | F^{n_k} | See Example 5.2 | Example 5.2 |

Table 1: Examples of named families (indexed by an unknown parameter θ) that can be thinned into K components, where K is a positive integer, without knowledge of θ . In cases where they are used, $\epsilon_k > 0$ is a tuning parameter such that $\sum_{k=1}^{K} \epsilon_k = 1, n_1, \ldots, n_K$ are integers that sum to n, and all other parameters are constrained appropriately. Note that Examples C.1, C.2, and C.3 are discussed in the supplementary materials.

2 The generalized thinning proposal

We write X to denote a random variable that can be scalar-, vector-, or matrix-valued (and likewise for $X^{(1)}, \ldots, X^{(K)}$). We define generalized data thinning as follows.

Definition 1 (Generalized data thinning). Consider a family of distributions $\mathcal{P} = \{P_{\theta} : \theta \in \Omega\}$. Suppose that there exists a distribution G_t , not depending on θ , and a deterministic function $T(\cdot)$ such that when we sample $(X^{(1)}, \ldots, X^{(K)})|X$ from G_X , for $X \sim P_{\theta}$, the following properties hold:

- 1. $X^{(1)}, \ldots, X^{(K)}$ are mutually independent (with distributions depending on θ), and
- 2. $X = T(X^{(1)}, \dots, X^{(K)}).$

Then we say that \mathcal{P} is thinned by the function $T(\cdot)$.

When clear from context, sometimes we will say that " P_{θ} is thinned" or "X is thinned," by which we mean that the corresponding family \mathcal{P} is thinned. Intuitively, we can think of thinning as breaking X up into K independent pieces, but in a very particular way that ensures that none of the information about θ is lost. The fact that no information is lost is evident from the requirement that $X = T(X^{(1)}, \ldots, X^{(K)})$.

Sample splitting (Cox 1975) can be viewed as a special case of generalized data thinning.

Remark 1 (Sample splitting). Sample splitting, in which a sample of n independent and identically distributed random variables is partitioned into K subsamples, is a special case of generalized thinning. Here, $T(\cdot)$ is the function that takes in the subsamples as arguments, and concatenates and sorts their elements. For more details, see Section 5.2.

Furthermore, Definition 1 is closely related to the proposal of Neufeld et al. (2023).

Remark 2 (Thinning convolution-closed families of distributions). Neufeld et al. (2023) show that some well-known families of convolution-closed distributions, such as the binomial, negative binomial, gamma, Poisson, and Gaussian, can be thinned, in the sense of Definition 1, by addition: $T(x^{(1)}, \ldots, x^{(K)}) = \sum_{k=1}^{K} x^{(k)}$.

The two examples above do not resemble each other: the first involves a non-parametric family of distributions and applies quite generally, while the second depends on a specific property of the family of distributions. Furthermore, the functions $T(\cdot)$ are quite different from each other. It is natural to ask: How can we find families \mathcal{P} that can be thinned? Is there a unifying principle for the choice of $T(\cdot)$? How can we ensure that there exists a distribution G_t as in Definition 1 that does not depend on θ ? The following theorem answers these questions, and indicates that *sufficiency* is the key principle required to ensure that the distribution G_t does not depend on θ .

Theorem 1 (Main theorem). Suppose \mathcal{P} is thinned by a function $T(\cdot)$ and, for $X \sim P_{\theta}$, let $Q_{\theta}^{(1)} \times \cdots \times Q_{\theta}^{(K)}$ denote the distribution of the mutually independent random variables, $(X^{(1)}, \ldots, X^{(K)})$, sampled as in Definition 1. Then, the following hold:

- (a) $T(X^{(1)}, \ldots, X^{(K)})$ is a sufficient statistic for θ based on $(X^{(1)}, \ldots, X^{(K)})$.
- (b) The distribution G_t in Definition 1 is the conditional distribution

$$(X^{(1)}, \dots, X^{(K)})|T(X^{(1)}, \dots, X^{(K)}) = t$$

where $(X^{(1)}, \ldots, X^{(K)}) \sim Q_{\theta}^{(1)} \times \cdots \times Q_{\theta}^{(K)}$.

Theorem 1 is proven in Supplement A.1. Further, there is a simple algorithm for finding families of distributions \mathcal{P} and functions $T(\cdot)$ such that \mathcal{P} can be thinned by $T(\cdot)$.

Algorithm 1 (Finding distributions that can be thinned).

- 1. Choose K families of distributions, $\mathcal{Q}^{(k)} = \{Q^{(k)}_{\theta} : \theta \in \Omega\}$ for $k = 1, \dots, K$.
- 2. Let $(X^{(1)}, \ldots, X^{(K)}) \sim Q_{\theta}^{(1)} \times \cdots \times Q_{\theta}^{(K)}$, and let $T(X^{(1)}, \ldots, X^{(K)})$ denote a sufficient statistic for θ .
- 3. Let P_{θ} denote the distribution of $T(X^{(1)}, \ldots, X^{(K)})$.

By construction, the family $\mathcal{P} = \{P_{\theta} : \theta \in \Omega\}$ is thinned by $T(\cdot)$.

This recipe gives us a very succinct way to describe the distributions that can be thinned: we can thin the distributions of sufficient statistics. In particular, the recipe takes as input a joint distribution $Q_{\theta}^{(1)} \times \cdots \times Q_{\theta}^{(K)}$, and requires us to choose a sufficient statistic for θ . Then, that statistic's distribution is the P_{θ} that can be thinned.

The next three sections of this paper focus on demonstrating the utility of Theorem 1 and Algorithm 1 in a series of examples. Outside of the exponential family, the sufficient statistic grows in dimension with the sample size, except for some distributions that have support controlled by a parameter (Darmois 1935, Koopman 1936, Pitman 1936). Motivated by this result, we focus on exponential families in Sections 3 and 4, and on examples outside of the exponential family in Section 5. The full set of examples considered in this paper is listed in Table 1 and a subset is verified numerically in Supplement D.

3 Thinning natural exponential families

In Section 3.1, we show how to thin a natural exponential family into two or more natural exponential families. In Section 3.2, we show how the convolution-closed thinning proposal of Neufeld et al. (2023) can be understood in light of natural exponential family thinning. Finally, in Section 3.3, we show how natural exponential families can be thinned into more general (i.e., not necessarily natural) exponential families.

3.1 Thinning natural into natural exponential families

A natural exponential family (Lehmann & Romano 2005) starts with a known probability distribution H, and then forms a family of distributions $\mathcal{P}^{H} = \{P_{\theta}^{H} : \theta \in \Omega\}$ based on H, as follows:

$$dP_{\theta}^{H}(x) = e^{x^{\top}\theta - \psi_{H}(\theta)} dH(x).$$
(1)

The normalizing constant $e^{-\psi_H(\theta)}$ ensures that P_{θ} is a probability distribution, and we take Ω to be the set of θ for which this normalization is possible (i.e. for which $\psi_H(\theta) < \infty$).

The next theorem presents a property of H that is necessary and sufficient for the resulting natural exponential family \mathcal{P}^H to be thinned by addition into K natural exponential families. To streamline the statement of the theorem, we start with a definition.

Definition 2 (*K*-way convolution). A probability distribution *H* is the *K*-way convolution of distributions H_1, \ldots, H_K if $\sum_{k=1}^K Y_k \sim H$ for $(Y_1, \ldots, Y_K) \sim H_1 \times \cdots \times H_K$.

Theorem 2 (Thinning natural exponential families by addition). The natural exponential family \mathcal{P}^H can be thinned by $T(x^{(1)}, \ldots, x^{(K)}) = \sum_{k=1}^{K} x^{(k)}$ into K natural exponential families $\mathcal{P}^{H_1}, \ldots, \mathcal{P}^{H_K}$ if and only if H is the K-way convolution of H_1, \ldots, H_K .

The K natural exponential families in Theorem 2 can be different from each other, but they are all indexed by the same $\theta \in \Omega$ that was used in the original family \mathcal{P}^{H} . The proof of Theorem 2 is in Supplement A.2.

Neufeld et al. (2023) show that it is possible to thin a Gaussian random variable by addition into K independent Gaussians. We now see that this result follows from Theorem 2.

Example 3.1 (Thinning $N_n(\theta, I_n)$). The family of $N_n(\theta, I_n)$ distributions is a natural exponential family indexed by $\theta \in \mathbb{R}^n$. It can be written in the notation of this section as \mathcal{P}^H , where H represents the $N_n(0_n, I_n)$ distribution. Furthermore, H is the K-way convolution of $H_k = N_n(0_n, \epsilon_k I_n)$ for $k = 1, 2, \ldots, K$, where $\epsilon_1, \ldots, \epsilon_K > 0$ and $\sum_{k=1}^{K} \epsilon_k = 1$. Thus, by Theorem 2, we can thin \mathcal{P}^H by addition into $\mathcal{P}^{H_1}, \ldots, \mathcal{P}^{H_K}$, where $P_{\theta}^{H_k} = N_n(\epsilon_k \theta, \epsilon_k I_n)$.

In Supplement B, we show that Example 3.1 is closely connected to a randomization strategy that has been frequently used in the literature.

Not all natural exponential families satisfy the condition of Theorem 2. We prove in Section 6.1 that the distribution H = Bernoulli(0.5) cannot be written as the sum of two independent, non-constant random variables. Since $\mathcal{P}^{\text{Bernoulli}(0.5)}$ is the Bernoulli $([1 + e^{-\theta}]^{-1})$ natural exponential family, Theorem 2 implies that Bernoulli random variables cannot be thinned by addition into natural exponential families. In Section 6.1 we will further prove that no function $T(\cdot)$ can thin the Bernoulli family.

3.2 Connections to Neufeld et al. (2023)

Neufeld et al. (2023) focus on convolution-closed families, i.e., those for which convolving two or more distributions (see Definition 2) in the family produces a distribution that is

in the family. They provide a recipe for decomposing a random variable X drawn from a distribution in such a family into independent random variables $X^{(1)}, \ldots, X^{(K)}$ that sum to yield X. We now show that their decompositions of exponential dispersion families are encompassed by Theorem 2.

Exponential dispersion families (Jørgensen 1992, Jørgensen & Song 1998) are a subclass of convolution-closed families. Given a distribution H with $\psi_H(\theta) < \infty$ for $\theta \in \Omega$ (as in (1)), we identify the set of distributions H_{λ} for which $\psi_{H_{\lambda}}(\cdot) = \lambda \psi_H(\cdot)$ (i.e., distributions whose cumulant generating function is a multiple of H's cumulant generating function). We define Λ to be the set of λ for which such a distribution H_{λ} exists. Then, an (additive) exponential dispersion family is $\mathcal{P} = \bigcup_{\lambda \in \Lambda} \mathcal{P}^{H_{\lambda}}$, where $\mathcal{P}^{H_{\lambda}}$ is the natural exponential family generated by H_{λ} (see (1)). The distributions in \mathcal{P} are indexed over $(\theta, \lambda) \in \Omega \times \Lambda$ and take the form $dP_{\theta}^{H_{\lambda}}(x) = e^{x^{\top}\theta - \lambda \psi_H(\theta)} dH_{\lambda}(x)$.

In words, an exponential dispersion family results from combining a collection of related natural exponential families. For example, starting with H = Bernoulli(1/2), we can take $\Lambda = \mathbb{Z}^+$ since for any positive integer λ , $H_{\lambda} = \text{Binomial}(\lambda, 1/2)$ satisfies the necessary cumulant generating function relationship. Then, $\mathcal{P}^{\text{Binomial}(\lambda, 1/2)}$ corresponds to the binomial natural exponential family that results from fixing λ . Finally, allowing λ to vary gives the full binomial exponential dispersion family, which is the set of all binomial distributions (varying both of the parameters of the binomial distribution).

By construction, for any $\lambda_1, \ldots, \lambda_K \in \Omega$, convolving $P_{\theta}^{H_{\lambda_1}}, \ldots, P_{\theta}^{H_{\lambda_K}}$ gives the distribution $P_{\theta}^{H_{\lambda}}$, where $\lambda = \sum_{k=1}^{K} \lambda_k$. The next corollary is an immediate application of Theorem 2 in the context of exponential dispersion families. Notably, the distributions $Q_{\theta}^{(k)}$ themselves still belong to the exponential dispersion family \mathcal{P} to which the distribution of X belongs.

Corollary 1 (Thinning while remaining inside an exponential dispersion family). Consider an exponential dispersion family $\mathcal{P} = \bigcup_{\lambda \in \Lambda} \mathcal{P}^{H_{\lambda}}$ and suppose $\lambda_1, \ldots, \lambda_K \in \Lambda$. Then for $\lambda = \sum_{k=1}^{K} \lambda_k$, we can thin the natural exponential family $\mathcal{P}^{H_{\lambda}}$ by $T(x^{(1)}, \ldots, x^{(K)}) = \sum_{k=1}^{K} x^{(k)}$ into the natural exponential families $\mathcal{P}^{H_{\lambda_1}}, \ldots, \mathcal{P}^{H_{\lambda_K}}$.

This result corresponds exactly to the data thinning proposal of Neufeld et al. (2023). We see from Corollary 1 that that proposal thins a natural exponential family, $\mathcal{P}^{H_{\lambda}}$, into a *different* set of natural exponential families, $\mathcal{P}^{H_{\lambda_1}}, \ldots, \mathcal{P}^{H_{\lambda_K}}$. However, from the perspective of exponential dispersion families, it thins an exponential dispersion family into the same exponential dispersion family. Continuing the binomial example from above, the corollary tells us that we can thin the binomial family with λ as the number of trials into two or more binomial families with smaller numbers of trials, provided that $\lambda > 1$.

Neufeld et al. (2023) focus on convolution-closed families, not exponential dispersion families. However, Jørgensen & Song (1998) note that all convolution-closed families that have moment-generating functions can be written as exponential dispersion families. The Cauchy distribution is convolution-closed, but does not have a moment generating function and thus is not an exponential dispersion family. As we will see in Example 6.1, the Cauchy(θ_1, θ_2) distribution cannot be thinned by addition: decomposing it using the recipe of Neufeld et al. (2023) requires knowledge of both unknown parameters. Thus, not all convolution-closed distributions can be thinned by addition in the sense of Definition 1. However, Neufeld et al. (2023) claim that all convolution-closed distributions *can* be thinned. This apparent discrepancy is due to a slight difference in the definition of thinning between our paper and theirs: in Definition 1, we require that G_t not depend on θ ; however, Neufeld et al. (2023) have no such requirement. In practice, data thinning is useful only if G_t does not depend on θ , and so there is no meaningful difference between the two definitions.

3.3 Thinning natural into general exponential families

In this section, we apply Algorithm 1 in the case that $\mathcal{Q}^{(k)}$ are (possibly non-natural) exponential families, for which the sufficient statistic need not be the identity. In particular, for $k = 1, \ldots, K$, we let $\mathcal{Q}^{(k)} = \{Q^{(k)}_{\theta} : \theta \in \Omega\}$ denote an exponential family based on a known distribution H_k and sufficient statistic $T^{(k)}(\cdot)$:

$$dQ_{\theta}^{(k)}(x) = \exp\{[T^{(k)}(x)]^{\top} \eta(\theta) - \psi_k(\theta)\} dH_k(x).$$
(2)

As in Section 3.1, $e^{-\psi_k(\theta)}$ is the normalizing constant needed to ensure that $\int dQ_{\theta}^{(k)}(x) = 1$ and Ω is the set of θ for which $\psi_k(\theta) < \infty$. The function $\eta(\cdot)$ maps θ to the natural parameter. We note that $\sum_{k=1}^{K} T^{(k)}(X^{(k)})$ is a sufficient statistic for θ based on $(X^{(1)}, \ldots, X^{(K)}) \sim Q_{\theta}^{(1)} \times \cdots \times Q_{\theta}^{(K)}$. Then Algorithm 1 tells us that we can thin the distribution of this sufficient statistic. This leads to the next result.

Proposition 1 (Thinning natural exponential families with more general functions $T(\cdot)$). Let $X^{(1)}, \ldots, X^{(K)}$ be independent random variables with $X^{(k)} \sim Q_{\theta}^{(k)}$ for $k = 1, \ldots, K$ from any (i.e., possibly non-natural) exponential families $\mathcal{Q}^{(k)}$ as in (2). Let P_{θ} denote the distribution of $\sum_{k=1}^{K} T^{(k)}(X^{(k)})$. Then, $\mathcal{P} = \{P_{\theta} : \theta \in \Omega\}$ is a natural exponential family, and we can thin it into $X^{(1)}, \ldots, X^{(K)}$ using the function $T(x^{(1)}, \ldots, x^{(K)}) = \sum_{k=1}^{K} T^{(k)}(x^{(k)})$.

The fact that \mathcal{P} in this result is a natural exponential family follows from recalling that the sufficient statistic of an exponential family follows a natural exponential family (Lehmann & Romano 2005, Lemma 2.7.2(i)). Many named exponential families are not natural exponential families, involving non-identity functions $T^{(k)}(\cdot)$, such as the logarithm or polynomials. Therefore, to thin into those families, Proposition 1 will be useful.

Proposition 1 implies that many natural exponential families *can* be thinned by a function of the form $T(x^{(1)}, \ldots, x^{(K)}) = \sum_{k=1}^{K} T^{(k)}(x^{(k)})$. The next theorem states that if a natural exponential family can be thinned, then the thinning function *must* take this form.

Theorem 3 (Thinning functions for natural exponential families). Suppose $X \sim P_{\theta}$, where $\mathcal{P} = \{P_{\theta} : \theta \in \Omega\}$ is a full-rank natural exponential family with density/mass function $p_{\theta}(x) = \exp(\theta^{\top}x - \psi(\theta))h(x)$. If \mathcal{P} can be thinned by $T(\cdot)$ into $X^{(1)}, \ldots, X^{(K)}$, then:

- 1. The function $T(x^{(1)}, \ldots, x^{(K)})$ is of the form $\sum_{k=1}^{K} T^{(k)}(x^{(k)})$.
- 2. $X^{(k)} \stackrel{ind}{\sim} Q_{\theta}^{(k)}$ where $Q_{\theta}^{(k)}$ is an exponential family with sufficient statistic $T^{(k)}(X^{(k)})$.

The proof of Theorem 3 is provided in Supplement A.3.

To illustrate the flexibility provided by Proposition 1 and Theorem 3, we demonstrate that a natural exponential family \mathcal{P} can be thinned by different functions $T(\cdot)$, leading to families of distributions $\mathcal{Q}^{(1)}, \ldots, \mathcal{Q}^{(K)}$ different from \mathcal{P} . Specifically, we consider three possible K-fold thinning strategies for a gamma distribution when the shape, α , is known but the rate¹ θ , is unknown.

Example 3.2 (Thinning Gamma (α, θ) with α known, approach 1). Following Algorithm 1, we start with $X^{(k)} \stackrel{iid}{\sim} Gamma\left(\frac{\alpha}{K}, \theta\right)$ for $k = 1, \ldots, K$, and note that $T(X^{(1)}, \ldots, X^{(K)}) = \sum_{k=1}^{K} X^{(k)}$ is sufficient for θ . Thus, we can thin the distribution of $\sum_{k=1}^{K} X^{(k)}$. A well-known property of the gamma distribution tells us that this is a Gamma (α, θ) distribution. Sampling from G_t as in Theorem 1 corresponds exactly to the multi-fold gamma data thinning recipe of Neufeld et al. (2023) where $\epsilon_k = \frac{1}{K}$.

Alternatively, when α can be expressed as half of a natural number, we can apply Proposition 1 to decompose the gamma family into centred normal data.

Example 3.3 (Thinning Gamma (α, θ) with $\alpha = K/2$ known, approach 2). Starting with $X^{(k)} \stackrel{iid}{\sim} N(0, \frac{1}{2\theta})$, notice that $T^{(k)}(x^{(k)}) = (x^{(k)})^2$. We thus apply Proposition 1 using $T(x^{(1)}, \ldots, x^{(K)}) = \sum_{k=1}^{K} (x^{(k)})^2$ to thin the sufficient statistic, $\sum_{k=1}^{K} (X^{(k)})^2 \sim \frac{1}{2\theta} \chi_K^2 = Gamma\left(\frac{K}{2}, \theta\right)$, into $(X^{(1)}, \ldots, X^{(K)})$. The function G_t from Theorem 1 is the conditional distribution $(X^{(1)}, \ldots, X^{(K)})|\sum_{k=1}^{K} (X^{(k)})^2 = t$. By rotational symmetry of the $N_K(0, (2\theta)^{-1}I_K)$ distribution (the joint distribution of $(X^{(1)}, \ldots, X^{(K)})$), G_t is the uniform distribution on the (K-1)-sphere of radius $t^{1/2}$. To sample from this conditional distribution, we generate $Z \sim N_K(0, I_K)$ and then take $(X^{(1)}, \ldots, X^{(K)})|X$ to be $X^{1/2} \frac{Z}{\|Z\|_2}$.

If α is a natural number, applying a similar logic leads to a family of decompositions indexed by a hyperparameter $\nu > 0$ that thin the gamma family with unknown rate into the Weibull family with unknown scale. See Example C.1 in Supplement C.1.1.

4 Indirect thinning of general exponential families

Sometimes rather than thinning X, we may choose to thin a function S(X). When S(X) is sufficient for θ based on X, the next proposition tells us that thinning S(X) rather than X does not result in a loss of information about θ . We emphasize that we are using the concept of sufficiency in two ways here: (i) S(X) is sufficient for θ based on $X \sim P_{\theta}$, and (ii) $T(X^{(1)}, \ldots, X^{(K)})$ is sufficient for θ based on $(X^{(1)}, \ldots, X^{(K)}) \sim Q_{\theta}^{(1)} \times \cdots \times Q_{\theta}^{(K)}$.

Proposition 2 (Thinning a sufficient statistic preserves information). Suppose $X \sim P_{\theta} \in \mathcal{P}$ has a sufficient statistic S(X) for θ , and we thin S(X) by $T(\cdot)$. That is, conditional on S(X) (and without knowledge of θ) we sample $X^{(1)}, \ldots, X^{(K)}$ that are mutually independent

¹Although θ is often used in the gamma distribution to denote the scale parameter, here we use it to denote the rate parameter.

and satisfy $S(X) = T(X^{(1)}, \ldots, X^{(K)})$. Under regularity conditions on the distributions of X, S(X), and $X^{(1)}, \ldots, X^{(K)}$ needed for Fisher information to exist, we have that $I_X(\theta) = \sum_{k=1}^{K} I_{X^{(k)}}(\theta)$.

This proposition shows that thinning S(X), rather than X, does not result in a loss of information about θ . Its proof (provided in Supplement A.4) follows easily from multiple applications of the fact that sufficient statistics preserve information.

We formalise this strategy in the following definition.

Definition 3 (Indirect thinning). Consider $X \sim P_{\theta} \in \mathcal{P}$. Suppose we thin a sufficient statistic S(X) for θ by a function $T(\cdot)$. We say that the family \mathcal{P} is indirectly thinned through $S(\cdot)$ by $T(\cdot)$.

In light of Proposition 2, indirect thinning does not result in a loss of information.

When $S(\cdot)$ is invertible, then $X = S^{-1}(T(X^{(1)}, \ldots, X^{(K)}))$, which implies that we can thin X directly by $S^{-1}(T(\cdot))$. It turns out that, regardless of whether we thin X by $S^{-1}(T(\cdot))$ or indirectly thin X through $S(\cdot)$ by $T(\cdot)$, there is little difference between the resulting form of G_t in Theorem 1. In the former case, G_t is the conditional distribution of $(X^{(1)}, \ldots, X^{(K)})$ given $S^{-1}(T(X^{(1)}, \ldots, X^{(K)})) = t$. In the latter case, it is the conditional distribution of $(X^{(1)}, \ldots, X^{(K)})$ given $T(X^{(1)}, \ldots, X^{(K)}) = t$. Since $S(\cdot)$ is invertible, these two conditional distributions are identical following a reparameterization.

We now return to the setting of Proposition 2, where $S(\cdot)$ may or may not be invertible.

Remark 3 (Indirect thinning of general exponential families). Let $\mathcal{P} = \{P_{\theta} : \theta \in \Omega\}$ be a general exponential family. That is, $dP_{\theta}(x) = \exp\{[S(x)]^{\top}\eta(\theta) - \psi(\theta)\}dH(x)$, where $e^{-\psi(\theta)}$ is the normalising constant. Since S(X) is sufficient for θ , we can indirectly thin X through $S(\cdot)$ without a loss of Fisher information (Proposition 2). Furthermore, S(X) belongs to a natural exponential family (Lehmann & Romano 2005, Lemma 2.7.2(i)). We can thus indirectly thin X through $S(\cdot)$ as follows:

- 1. Provided that the necessary and sufficient condition of Theorem 2 holds for S(X), we can indirectly thin X through $S(\cdot)$ by addition into $X^{(1)}, \ldots, X^{(K)}$ that follow natural exponential families, i.e. (2) where $T^{(k)}(\cdot)$ is the identity.
- 2. We now consider $X^{(1)}, \ldots, X^{(K)}$ that belong to a general exponential family, where $T^{(k)}(\cdot)$ in (2) is not necessarily the identity. Suppose further that $S(X) \stackrel{D}{=} \sum_{k=1}^{K} T^{(k)}(X^{(k)})$. Then, by Proposition 1, we can indirectly thin X through $S(\cdot)$ into $X^{(1)}, \ldots, X^{(K)}$, by $T(x^{(1)}, \ldots, x^{(K)}) = \sum_{k=1}^{K} T^{(k)}(x^{(k)})$.

We see that 1) is a special case of 2).

We now demonstrate indirect thinning with some examples. First, we consider a Beta (θ, β) random variable, with β a known parameter. This is not a natural exponential family, and so the results in Section 3 are not directly applicable. The beta family also differs from the other examples that we have seen in the following ways: (i) it is not convolution-closed; (ii) it has finite support; and (iii) the sufficient statistic for an independent and identically distributed sample has an unnamed distribution.

Example 4.1 (Thinning Beta (θ, β) with β known). We start with $X^{(k)} \stackrel{ind}{\sim} Beta\left(\frac{1}{K}\theta + \frac{k-1}{K}, \frac{1}{K}\beta\right)$, for $k = 1, \ldots, K$; this is a general exponential family (2) with $T^{(k)}(x^{(k)}) = \frac{1}{K}\log(x^{(k)})$. Since $\sum_{k=1}^{K} T^{(k)}(X^{(k)}) \text{ is sufficient for } \theta \text{ based on } X^{(1)}, \ldots, X^{(K)}, \text{ we can apply Proposition 1 to thin the distribution of } \sum_{k=1}^{K} T^{(k)}(X^{(k)}) \text{ by the function}$

$$T(x^{(1)}, \dots, x^{(K)}) = \sum_{k=1}^{K} T^{(k)}(x^{(k)}) = \frac{1}{K} \sum_{k=1}^{K} \log(x^{(k)}) = \log\left[\left(\prod_{k=1}^{K} x^{(k)}\right)^{1/K}\right].$$
 (3)

Furthermore, we show in Supplement C.1.2 that $\exp\left(T(X^{(1)},\ldots,X^{(K)})\right) = \left(\prod_{k=1}^{K} X^{(k)}\right)^{1/K}$, the geometric mean of $X^{(1)}, \ldots, X^{(K)}$, follows a $Beta(\theta, \beta)$ distribution. Therefore, we can indirectly thin a $Beta(\theta, \beta)$ random variable through $S(x) = \log(x)$ by $T(\cdot)$ defined in (3). This results in $X^{(k)} \stackrel{ind}{\sim} Beta\left(\frac{1}{K}\theta + \frac{k-1}{K}, \frac{1}{K}\beta\right)$, for $k = 1, \dots, K$. Furthermore, since $S(x) = \log(x)$ is invertible, we can directly thin $X \sim Beta(\theta, \beta)$ by

$$T'(x^{(1)}, \dots, x^{(K)}) = S^{-1}(T(x^{(1)}, \dots, x^{(K)})) = \left(\prod_{k=1}^{K} x^{(k)}\right)^{1/K}.$$
 (4)

To apply either of these thinning strategies, we need to sample from G_t defined in Theorem 1. This can be done using numerical methods, as detailed in Supplement C.1.2.

By symmetry of the beta distribution, we can also apply the thinning operations detailed in Example 4.1 to thin a Beta(α, θ) random variable with α known.

Next, we consider thinning the gamma distribution with unknown shape parameter.

Example 4.2 (Thinning Gamma(θ, β) with β known). We start with $X^{(k)} \stackrel{ind}{\sim} Gamma\left(\frac{1}{K}\theta + \frac{k-1}{K}, \frac{1}{K}\beta\right)$, for $k = 1, \ldots, K$; this is a general exponential family (2) with $T^{(k)}(X^{(k)}) = \frac{1}{K}\log(x^{(k)})$. Note that $T(X^{(1)}, \ldots, X^{(K)}) = \sum_{k=1}^{K} T^{(k)}(X^{(k)})$ is sufficient for θ based on $X^{(1)}, \ldots, X^{(K)}$. As $T^{(k)}(\cdot)$ is shared with Example 4.1, we can apply Proposition 1 to thin the distribution of $\sum_{k=1}^{K} T^{(k)}(X^{(k)}) \text{ by the function defined in (3).}$

In Supplement C.1.3 we show that $\exp\left(T(X^{(1)},\ldots,X^{(K)})\right) = \left(\prod_{k=1}^{K} X^{(k)}\right)^{1/K}$ follows a $Gamma(\theta, \beta)$ distribution. Thus, we can indirectly thin a $Gamma(\theta, \beta)$ random variable through $S(x) = \log(x)$ by $T(\cdot)$ defined in (3). This produces independent random variables $X^{(k)} \sim Gamma(\frac{1}{K}\theta + \frac{k-1}{K}, \frac{1}{K}\beta) \text{ for } k = 1, \dots, K. \text{ Once again, noting that } S(\cdot) \text{ is invertible,}$ we can instead directly thin $X \sim Gamma(\theta, \beta)$ by the function defined in (4).

To apply either of these thinning strategies to a $Gamma(\theta,\beta)$ random variable, we must sample from G_t as defined in Theorem 1. See Supplement C.1.3.

We emphasize that Example 4.2 is different from the gamma thinning example from Neufeld et al. (2023): that involves thinning a Gamma(α, θ) random variable with α known, whereas here we thin a Gamma(θ, β) random variable with β known.

Examples 4.1 and 4.2 enable us to thin a random variable into an arbitrary number of independent random variables. However, unlike in the examples in Section 3, the resulting folds are not identically distributed.

In Examples 4.1 and 4.2, the function $S(\cdot)$ through which we indirectly thin X is invertible. We now consider a case in which $S(\cdot)$ is neither invertible, nor scalar-valued. Specifically, let $X = (X_1, \ldots, X_n)$ represent a sample of n independent and identically distributed normal observations with unknown mean θ_1 and variance θ_2 . Using ideas from Theorem 2 and Proposition 1, we thin X through the sample mean and sample variance.

Example 4.3 (Indirect thinning of $N_n(\theta_1 1_n, \theta_2 I_n)$ through the sample mean and sample variance). Suppose $X \sim N_n(\theta_1 1_n, \theta_2 I_n)$. Then S(X) is sufficient for $\theta = (\theta_1, \theta_2)$, where

$$S(x) = \left(\frac{1}{n}\sum_{i=1}^{n} x_i, \frac{1}{n-1}\sum_{i=1}^{n} \left(x_i - \frac{1}{n}\sum_{i'=1}^{n} x_{i'}\right)^2\right).$$

We will indirectly thin X through $S(\cdot)$ into K = n univariate normals. To do so, we start with $X^{(k)} \stackrel{iid}{\sim} N(\theta_1, \theta_2)$ for $k = 1, \ldots, K$. A sufficient statistic for θ based on $(X^{(1)}, \ldots, X^{(K)})$ is $T(X^{(1)}, \ldots, X^{(K)})$, where $T(x^{(1)}, \ldots, x^{(K)}) = S((x^{(1)}, \ldots, x^{(K)})^{\top})$, i.e., we concatenate the K entries into a vector and apply $S(\cdot)$. Furthermore, $T(X^{(1)}, \ldots, X^{(K)})$ has the same distribution as S(X), since $(X^{(1)}, \ldots, X^{(K)})^{\top}$ and X have the same distribution. This establishes that we can indirectly thin X through $S(\cdot)$ by $T(\cdot)$.

By Theorem 1, we define G_t to be the conditional distribution of $(X^{(1)}, \ldots, X^{(K)})$ given $T(X^{(1)}, \ldots, X^{(K)}) = t$, i.e. it is the distribution of a $N_K(\theta_1 1_K, \theta_2 I_K)$ random vector conditional on its sample mean and sample variance equalling $t = (t_1, t_2)$. This conditional distribution is uniform over the set of points in \mathbb{R}^K with sample mean t_1 and sample variance t_2 . To see this, note that G_t cannot depend on θ (by sufficiency), so we can take $\theta = (t_1, t_2)$ and equivalently describe G_t as the distribution of a $N_K(t_1 1_K, t_2 I_K)$ random vector conditional on its sample mean and sample variance equalling $t = (t_1, t_2)$. Such a distribution has constant density on a sphere centered at $t_1 1_K$. Thus, the conditional distribution G_t is uniform over the set of points in \mathbb{R}^K with sample mean t_1 and sample variance t_2 . Finally, we obtain $(X^{(1)}, \ldots, X^{(K)})$ by sampling from G_X .

In effect, Example 4.3 shows that given a realization of $X \sim N_n(\theta_1 1_n, \theta_2 I_n)$, we can generate a new random vector $(X^{(1)}, \ldots, X^{(n)})^{\top}$ with the identical distribution, and with the same sample mean and sample variance, without knowledge of the true mean or true variance. This might have applications in cases where the true values of the observations cannot be shared. Furthermore, the ideas in Example 4.3 can be applied in settings where only the sufficient statistics of a realization of $X \sim N_n(\theta_1 1_n, \theta_2 I_n)$ are available, and we wish to generate a "plausible" sample that could have led to those sufficient statistics.

We briefly list a few more examples illustrating the flexibility of indirect thinning.

Example 4.4 (Additional examples of indirect thinning).

- 1. Suppose we observe $X \sim N(\mu, \theta)$ where μ is known; here μ denotes the mean and θ the variance. Then $S(X) = (X \mu)^2 \sim \theta \chi_1^2 = Gamma\left(\frac{1}{2}, \frac{1}{2\theta}\right)$. Thus, by applying the Gamma thinning strategy of Neufeld et al. (2023) discussed in Example 3.2 to S(X), we can indirectly thin a normal distribution with unknown variance through $S(\cdot)$.
- 2. Suppose we observe $X \sim Weibull(\theta, \nu)$ where ν is known. Then, $S(X) = X^{\nu} \sim Exp(\theta^{-\nu})$. Thus, by applying the Gamma thinning strategy of Example 3.2 or 3.3 to S(X), we can indirectly thin a Weibull distribution with unknown rate through $S(\cdot)$.
- 3. Suppose we observe $X \sim Pareto(\nu, \theta)$ where ν is known. Then $S(X) = \log(X/\nu) \sim Exp(\theta)$. Thus, by applying the Gamma thinning strategy of Example 3.2 or 3.3 to S(X), we can indirectly thin a Pareto distribution with unknown shape through $S(\cdot)$.

5 Thinning outside of exponential families

In this section, we focus on thinning outside of exponential families. Outside of the exponential family, only certain distributions with domains that vary with the parameter of interest have sufficient statistics that are bounded as the sample size increases (Darmois 1935, Koopman 1936, Pitman 1936). Thus, we first consider a setting where θ alters the support of the distribution (Section 5.1), and then one where the sufficient statistic's dimension grows as the sample size increases (Section 5.2).

5.1 Thinning distributions with varying support

We consider examples in which the parameter of interest, θ , changes the support of a distribution. In Example 5.1, θ scales the support.

Example 5.1 (Thinning Unif $(0, \theta)$). We start with $X^{(k)} \stackrel{iid}{\sim} \theta \cdot Beta\left(\frac{1}{K}, 1\right)$ for $k = 1, \ldots, K$, and note that $T(X^{(1)}, \ldots, X^{(K)}) = \max(X^{(1)}, \ldots, X^{(K)})$ is sufficient for θ . Furthermore, $\max(X^{(1)}, \ldots, X^{(K)}) \sim Unif(0, \theta)$. Thus, we define G_t to be the conditional distribution of $(X^{(1)}, \ldots, X^{(K)})$ given $\max(X^{(1)}, \ldots, X^{(K)}) = t$. Then, by Theorem 1, we can thin $X \sim$ $Unif(0, \theta)$ by sampling from G_X . To do this, we first draw $C \sim Categorical_K(1/K, \ldots, 1/K)$. Then, $X^{(k)} = C_k X + (1 - C_k)Z_k$ where $Z_k \stackrel{iid}{\sim} X \cdot Beta\left(\frac{1}{K}, 1\right)$.

This is a special case of Example C.2 in Supplement C.2.1, in which we thin the scale family $\theta \cdot \text{Beta}(\alpha, 1)$ where α is known. Setting $\alpha = 1$ yields Example 5.1.

Similar thinning results can be identified for distributions in which θ shifts the support. In Supplement C.2.2, we show that $X \sim \text{SExp}(\theta, \lambda)$, the location family generated by shifting an exponential random variable by θ , can be thinned by the minimum function.

5.2 Sample splitting as a special case of generalized data thinning

We now consider sample splitting, a well-known approach for splitting a sample of observations into two or more sets (Cox 1975). We show that sample splitting can be viewed

as an instance of generalized thinning. In this setting, $X = (X_1, \ldots, X_n)$ is a sample of independent and identically distributed random variables, $X_i \in \mathcal{X}$, each having distribution $F \in \mathcal{F}$, where \mathcal{F} is some (potentially non-parametric) family of distributions and \mathcal{X} is the set of values that the random variable X_i can take (most commonly $\mathcal{X} = \mathbb{R}^p$). That is, $X \sim P_F \in \mathcal{P}$, where $\mathcal{P} = \{F^n : F \in \mathcal{F}\}$, and $F^n = F \times \cdots \times F$ denotes the joint distribution of *n* independent random variables drawn from *F*.

Example 5.2 (Sample splitting is a special case of generalized data thinning). We begin with $X^{(k)} := (X_1^{(k)}, \ldots, X_{n_k}^{(k)}) \stackrel{iid}{\sim} F^{n_k}$, for $k = 1, \ldots, K$. Here, $n_1, \ldots, n_K > 0$, and $\sum_{k=1}^K n_k = n$. That is, for $k = 1, \ldots, K$, $X^{(k)} \in \mathcal{X}^{n_k}$ denotes a set of n_k independent and identically distributed draws from F.

Our goal is to thin S(X), where $S: \mathcal{X}^n \to \mathcal{X}^n$ sorts the entries of its input based on their values. We define $T: \mathcal{X}^{n_1} \times \cdots \times \mathcal{X}^{n_K} \to \mathcal{X}^n$ as $T(x^{(1)}, \ldots, x^{(K)}) = S((x^{(1)}, \ldots, x^{(K)}))$, the function that concatenates its arguments and then applies $S(\cdot)$. Then $T(X^{(1)}, \ldots, X^{(K)})$ is a sufficient statistic for F, and furthermore, $T(X^{(1)}, \ldots, X^{(k)}) \stackrel{D}{=} S(X)$.

We define G_t to be the conditional distribution of $(X^{(1)}, \ldots, X^{(K)})$ given $T(X^{(1)}, \ldots, X^{(K)}) = t$. t. Suppose we observe $X \sim F^n$. Then, by Theorem 1, we can indirectly thin X through $S(\cdot)$ by $T(\cdot)$ by sampling from G_X . This conditional distribution is uniform over all $\frac{n!}{n_1!\cdots n_K!}$ assignments of n items to K groups of sizes n_1, \ldots, n_K . Thus, to sample from G_X , we randomly partition the sample of size n into K groups of sizes n_1, \ldots, n_K . This is precisely the same as sample splitting.

6 Counterexamples

We now present two examples in which thinning strategies do not work. The first involves a natural exponential family that is based on a distribution that *cannot* be written as the convolution of two distributions. In this case, Theorem 2 implies that we cannot thin it by addition. In fact, we will prove a stronger statement: namely, that there does not exist any function $T(\cdot)$ that can thin it. The second example involves a convolution-closed family outside of the natural exponential family in which addition is not sufficient. In this case, taking $T(\cdot)$ to be addition does not enable thinning, as Theorem 1 does not apply.

6.1 The Bernoulli family cannot be thinned

Let P_{θ} denote the Bernoulli(θ) distribution, where θ is the probability of success. Recall that this distribution can be written as a natural exponential family (with natural parameter $\log\left(\frac{\theta}{1-\theta}\right)$). By Theorem 3, if P_{θ} can be thinned, then the thinning function must be a convolution. However, as the next theorem shows, the Bernoulli distribution cannot be written as a convolution of independent, non-constant random variables.

Theorem 4 (The Bernoulli is not a convolution). If $Z^{(1)}$ and $Z^{(2)}$ are independent, nonconstant random variables, then $Z^{(1)} + Z^{(2)}$ cannot be a Bernoulli random variable. Theorem 4 is proven in Supplement A.5.

As the Bernoulli distribution cannot be written as a convolution of non-constant random variables, it cannot achieve the two conclusions of Theorem 3 simultaneously. Thus, a contrapositive argument applied to Theorem 3 leads to the next result.

Corollary 2. The Bernoulli family cannot be thinned by any function $T(\cdot)$.

This corollary of Theorems 3 and 4 is proven in Supplement A.6. A similar argument reveals that the categorical distribution also cannot be thinned.

6.2 The Cauchy family cannot be thinned by addition

Suppose now that our interest lies in a random variable $X = T(X^{(1)}, X^{(2)})$, where $T(X^{(1)}, X^{(2)})$ is *not* sufficient for the parameter θ based on $(X^{(1)}, X^{(2)})$. This means that the conditional distribution of $(X^{(1)}, X^{(2)})$ given $T(X^{(1)}, X^{(2)})$ depends on θ , and thus that we cannot thin X by $T(\cdot)$. We see this in the following example.

Example 6.1 (The trouble with thinning Cauchy(θ_1, θ_2) by addition). Recall that the Cauchy family, Cauchy(θ_1, θ_2), indexed by $\theta = (\theta_1, \theta_2)$, is convolution-closed. In particular, if $X^{(1)}, X^{(2)} \stackrel{iid}{\sim} Cauchy(\frac{1}{2}\theta_1, \frac{1}{2}\theta_2)$, then $X^{(1)} + X^{(2)} \sim Cauchy(\theta_1, \theta_2)$. It is tempting therefore to try thinning this family by $T(x^{(1)}, x^{(2)}) = x^{(1)} + x^{(2)}$. However, the sum $X^{(1)} + X^{(2)}$ is not sufficient for θ , which means that Theorem 1 does not apply and in particular G_t , the conditional distribution of $(X^{(1)}, X^{(2)})$ given $X^{(1)} + X^{(2)} = t$, is a function of θ . Therefore, we cannot thin the Cauchy family with unknown parameters by addition.

We can take this result a step further: given Cauchy random variables, the only sufficient statistic for θ is a permutation of the data (Casella & Berger 2002, p. 275). Thus, there is no family \mathcal{P} and corresponding function $T(\cdot)$ that reduces the data for which thinning will produce independent Cauchy random variables. However, we can apply sample splitting (which, as shown in Section 5.2, is based on a $T(\cdot)$ that does not reduce the data) to thin a vector of independent and identically distributed Cauchy random variables.

7 Changepoint detection in wind speed data

To demonstrate the utility of generalized data thinning, we consider detecting changepoints in the variance of wind speed data. We use a wind speed dataset (Haslett & Raftery 1989) collected in the Irish town of Claremorris, available in the R package gstat (Pebesma 2004). Killick & Eckley (2014) took first differences to remove the periodic mean, and then modeled the resulting X_i for i = 1, ..., n as independent observations with $X_i \sim \text{Normal}(0, \theta_i)$. They then estimated changepoints in the variance $\theta_1, ..., \theta_n$. Here, we take their analysis a step further by testing for a difference in variance on either side of each estimated changepoint.

First, we consider a naive approach. Naive approach that uses the same data for estimation and validation:

- 1. We compute $Z_i := X_i^2$. Note that $Z_i \sim \text{Gamma}\left(\frac{1}{2}, \frac{1}{2\theta_i}\right)$.
- 2. We estimate changepoints in Z_1, \ldots, Z_n .
- 3. We fit a gamma GLM to test for a change in the rate of Z_i on either side of each estimated changepoint.

To estimate changepoints in Step 2, we use the nonparametric changepoint detection method of Haynes et al. (2017), implemented in the changepoint.np R package, with a manual penalty of 10 and a minimum segment length of 10 days.

However, using the same data to estimate and test changepoints will lead to many false discoveries, as has been pointed out by Hyun et al. (2021) and Jewell et al. (2022) in a related setting. Generalized data thinning offers a solution to this problem. *Generalized data thinning approach:*

- 1. We indirectly thin each X_i through the function $S(x_i) = x_i^2$, as in Example 4.4.1 (with $\mu = 0$). This yields $X_1^{(1)}, \ldots, X_n^{(1)}$ and $X_1^{(2)}, \ldots, X_n^{(2)}$, where $X_i^{(1)}, X_i^{(2)} \sim \text{Gamma}\left(\frac{1}{4}, \frac{1}{2\theta_i}\right)$ and $X_i^{(1)}$ and $X_i^{(2)}$ are independent.
- 2. We estimate changepoints in $X_1^{(1)}, \ldots, X_n^{(1)}$.
- 3. We fit a gamma GLM to test whether there is a change in the rate of $X_1^{(2)}, \ldots, X_n^{(2)}$ on either side of each estimated changepoint.

In Step 2, we once again apply the nonparametric changepoint detection method of Haynes et al. (2017) with a manual penalty of 10 and a minimum segment length of 10 days.

In Figures 4, 5, and 6 of Supplement E, we demonstrate in a simulation that the naive approach fails to control the type 1 error rate, whereas our generalized data thinning approach does control the type 1 error rate. Turning back to the actual data, the top two panels of Figure 2 show the results of applying the naive and data thinning approaches. We see that the naive method's p-values are below the 0.05 threshold for nearly half of the estimated changepoints. By contrast, the data thinning approach's p-values are below the 0.05 threshold for only three of 53 estimated changepoints. In light of the results in Supplement E, we believe that most of the changepoints for which we rejected the null hypothesis using the naive approach are false positives.

Yu (2020) point out that it is important for the findings of a data analysis to be stable across perturbations of the data; a similar argument underlies the stability selection proposal of Meinshausen & Bühlmann (2010). In this spirit, we repeat the thinning procedure 100 times. The third panel of Figure 2 displays, for each 10-day window, the percentage of replicates in which at least one changepoint was estimated using the training set. The fourth panel displays, for each 10-day window, the percentage of replicates for which there was at least one changepoint estimated using the training set, and that estimated changepoint had a test set p-value below 0.05.

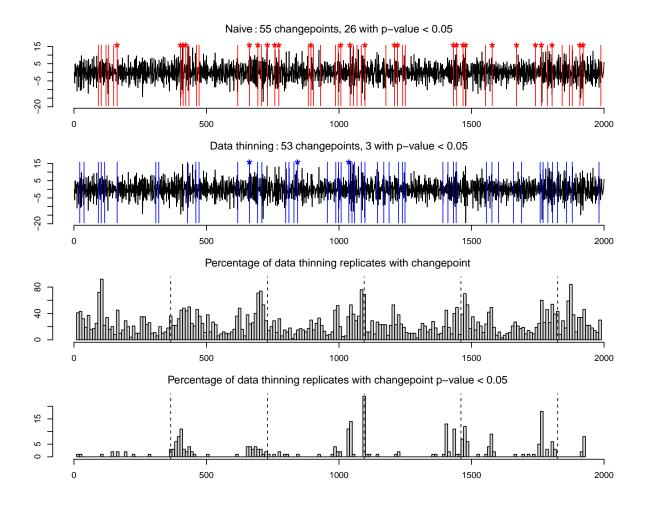


Figure 2: Results for the wind speed data analysis described in Section 7. In each panel, the x-axis indexes the days. *First row:* Wind speed data over time, as well as results of the naive approach: red lines indicate changepoints estimated using all of the data, and red asterisks indicate the estimated changepoints for which the p-value computed using all of the data was below the 0.05 threshold. *Second row:* Same as the first row, but for the data thinning approach: blue lines indicate changepoints estimated using the training set, and blue asterisks indicate those with test set p-values below 0.05. *Third row:* We binned the 2,000 days into 10-day windows. For each 10-day window, we display the percentage of replicates of data thinning for which at least one changepoint was estimated on the training set. Dashed lines are drawn every 365 days. *Fourth row:* We binned the 2,000 days into 10-day window, we display the percentage of replicates of data thinning for which at least one changepoint was estimated on the training set and that thinning for which at least one changepoint was estimated on the training set and that thinning for which at least one changepoint was estimated on the training set and that estimated changepoint had a test set p-value below 0.05.

We conclude by noting that data thinning has a substantial advantage over sample splitting in this example. As noted in Section 5.2, sample splitting assumes that the observations are independent and identically distributed, which is explicitly not the case in this setting. An approach that is sometimes used in this context is to assign alternate points to train and test sets. However, such a deterministic splitting rule would not allow for a stability analysis such as the one displayed in the two lower panels of Figure 2.

8 Discussion

Our generalized data thinning proposal encompasses a diverse set of existing approaches for splitting a random variable into independent random variables, from convolution-closed data thinning (Neufeld et al. 2023) to sample splitting (Cox 1975). It provides a lens through which these existing approaches follow from the same simple principle — sufficiency — and can be derived through the same simple recipe (Algorithm 1).

The principle of sufficiency is key to generalized data thinning, as it enables a sampling mechanism that does not depend on unknown parameters. When no sufficient statistic that reduces the data is available, as in the non-parametric setting of Section 5.2 and the Cauchy example of Section 6.2, then sample splitting is still possible, provided that the observations are independent and identically distributed. Conversely, in a setting with n = 1 or where the elements of $X = (X_1, \ldots, X_n)$ are not independent and identically distributed, sample splitting may not be possible, but other generalized thinning approaches may be available.

For example, consider a regression setting with a fixed design, in which each response Y_i has a potentially distinct distribution determined by its corresponding feature vector x_i , for i = 1, ..., n. It is typical to recast this as random pairs $(x_1, Y_1), ..., (x_n, Y_n)$ that are independent and identically distributed from some joint distribution, thereby justifying sample splitting. However, this amounts to viewing the model as arising from a random design, which may not match the reality of how the design matrix was generated, and may not be well-aligned with the goals of the data analysis. For instance, recall the example given in the introduction: given a dataset consisting of the n = 50 states of the United States, it is unrealistic to treat each state as an independent and identically distributed draw, and undesirable to perform inference only on the states that were "held out" of training. In this example, generalized data thinning could provide a more suitable alternative to sample splitting that stays true to the fixed design model underlying the data.

The starting place for any generalized thinning strategy—whether sample splitting or otherwise—is the assumption that the data are drawn from a distribution belonging to a family \mathcal{P} . An important topic of future study is the effect of model misspecification. In particular, if we falsely assume that $X \sim P_{\theta} \in \mathcal{P}$, what goes wrong? The random variables $X^{(1)}, \ldots, X^{(K)}$ generated by thinning will still satisfy the property that $X = T(X^{(1)}, \ldots, X^{(K)})$; however, $X^{(1)}, \ldots, X^{(K)}$ may not be independent and may no longer have the intended marginals $Q_{\theta}^{(1)}, \ldots, Q_{\theta}^{(K)}$. Can we quantify the effect of the model misspecification? I.e., if the true family is "close" to the assumed family, will $X^{(1)}, \ldots, X^{(K)}$ be only weakly dependent, and will the marginals be close to $Q_{\theta}^{(1)}, \ldots, Q_{\theta}^{(K)}$? Some initial answers to these questions can be found in Neufeld et al. (2023) and Rasines & Young (2022).

In the introduction, we noted that generalized thinning with K = 2 is a (U, V)-decomposition,

as defined in Rasines & Young (2022). We elaborate on that connection here. The (U, V)decomposition seeks independent random variables U = u(X, W) and V = v(X, W) such that U and V are jointly sufficient for the unknowns, where W is a random variable possibly depending on X. Suppose we can indirectly thin X through $S(\cdot)$ by $T(\cdot)$. This means we have produced independent random variables $X^{(1)}$ and $X^{(2)}$ for which $S(X) = T(X^{(1)}, X^{(2)})$. Since S(X) is sufficient for θ on the basis of X, this implies that $(X^{(1)}, X^{(2)})$ is jointly sufficient for θ . It follows that $(X^{(1)}, X^{(2)})$ is a (U, V)-decomposition of X. It is of interest to investigate whether there are (U, V)-decompositions that cannot be achieved through either direct or indirect generalized thinning.

In Section 6.1, we provided an example of a family for which it is impossible to perform (non-trivial) thinning. In such situations, one may choose to drop the requirement of independence between $X^{(1)}$ and $X^{(2)}$. We expand on this extension in Supplement F.

The data thinning strategies outlined in this paper will be implemented in the datathin R package, available at https://anna-neufeld.github.io/datathin/.

Acknowledgments

We thank Nicholas Irons for identifying a problem with a previous version of the proof about Bernoulli thinning (Section 6.1). We acknowledge funding from the following sources: NIH R01 EB026908, NIH R01 DA047869, ONR N00014-23-1-2589, a Simons Investigator Award in Mathematical Modeling of Living Systems, and the Keck Foundation to DW; NIH R01 GM123993 to DW and JB; an Natural Sciences and Engineering Research Council of Canada Discovery Grant to LG.

References

- Abramowitz, M., Stegun, I. A. & Romer, R. H. (1972), Handbook of Mathematical Functions with Formulas, Graphs, and Mathematical Tables, American Association of Physics Teachers.
- Casella, G. & Berger, R. (2002), *Statistical Inference*, Thomson Learning.
- Chen, S. & Bien, J. (2020), 'Valid inference corrected for outlier removal', *Journal of Computational and Graphical Statistics* **29**(2), 323–334.
- Chen, Y. T. & Witten, D. M. (2022), 'Selective inference for k-means clustering', arXiv preprint arXiv:2203.15267.
- Cox, D. R. (1975), 'A note on data-splitting for the evaluation of significance levels', *Biometrika* **62**(2), 441–444.
- Darmois, G. (1935), 'Sur les lois de probabilité à estimation exhaustive', *Comptes Rendus de l'Académie des Sciences* **200**, 1265–1266.
- Feller, W. (1971), An Introduction to Probability Theory and Its Applications. Vol. 2, J. Willey and Sons, New York.
- Fithian, W., Sun, D. & Taylor, J. (2014), 'Optimal inference after model selection', arXiv preprint arXiv:1410.2597.
- Gao, L. L., Bien, J. & Witten, D. (2022), 'Selective inference for hierarchical clustering', Journal of the American Statistical Association.
- Haslett, J. & Raftery, A. E. (1989), 'Space-time modelling with long-memory dependence: Assessing ireland's wind power resource', Journal of the Royal Statistical Society: Series C (Applied Statistics) 38(1), 1–21.
- Hastie, T., Tibshirani, R., Friedman, J. H. & Friedman, J. H. (2009), *The Elements of Statistical Learning: Data Mining, Inference, and Prediction*, Vol. 2, Springer.
- Haynes, K., Fearnhead, P. & Eckley, I. A. (2017), 'A computationally efficient nonparametric approach for changepoint detection', *Statistics and computing* 27, 1293–1305.
- Hyun, S., Lin, K. Z., G'Sell, M. & Tibshirani, R. J. (2021), 'Post-selection inference for changepoint detection algorithms with application to copy number variation data', *Biometrics* 77(3), 1037–1049.
- Jewell, S., Fearnhead, P. & Witten, D. (2022), 'Testing for a change in mean after changepoint detection', Journal of the Royal Statistical Society Series B: Statistical Methodology 84(4), 1082–1104.

- Jørgensen, B. (1992), 'Exponential dispersion models and extensions: A review', International Statistical Review/Revue Internationale de Statistique pp. 5–20.
- Jørgensen, B. & Song, P. X.-K. (1998), 'Stationary time series models with exponential dispersion model margins', *Journal of Applied Probability* **35**(1), 78–92.
- Killick, R. & Eckley, I. (2014), 'changepoint: An R package for changepoint analysis', Journal of Statistical Software 58(3), 1–19.
- Koopman, B. O. (1936), 'On distributions admitting a sufficient statistic', Transactions of the American Mathematical Society 39(3), 399–409.
- Lee, J. D., Sun, D. L., Sun, Y. & Taylor, J. E. (2016), 'Exact post-selection inference, with application to the lasso', *The Annals of Statistics* 44(3), 907 927.
- Lehmann, E. L. & Romano, J. P. (2005), *Testing Statistical Hypotheses: Third Edition*, Vol. 3, Springer.
- Leiner, J., Duan, B., Wasserman, L. & Ramdas, A. (2022), 'Data fission: sample splitting a single sample', arXiv preprint arXiv:2112.11079.
- Meinshausen, N. & Bühlmann, P. (2010), 'Stability selection', Journal of the Royal Statistical Society: Series B (Statistical Methodology) 72(4), 417–473.
- Metropolis, N., Rosenbluth, A. W., Rosenbluth, M. N., Teller, A. H. & Teller, E. (1953), 'Equation of state calculations by fast computing machines', *The journal of chemical physics* 21(6), 1087–1092.
- Neufeld, A., Dharamshi, A., Gao, L. L. & Witten, D. (2023), 'Data thinning for convolutionclosed distributions', arXiv preprint arXiv:2301.07276.
- Neufeld, A., Gao, L. L., Popp, J., Battle, A. & Witten, D. (2022), 'Inference after latent variable estimation for single-cell RNA sequencing data', To appear in Biostatistics; arXiv preprint arXiv:2207.00554.
- Oliveira, N. L., Lei, J. & Tibshirani, R. J. (2021), 'Unbiased risk estimation in the normal means problem via coupled bootstrap techniques', arXiv preprint arXiv:2111.09447.
- Pebesma, E. J. (2004), 'Multivariable geostatistics in S: the gstat package', Computers & Geosciences **30**(7), 683–691.
- Pitman, E. J. G. (1936), 'Sufficient statistics and intrinsic accuracy', Mathematical Proceedings of the Cambridge Philosophical Society 32(4), 567–579.
- Rasines, D. G. & Young, G. A. (2022), 'Splitting strategies for post-selection inference', *Biometrika*.

- Taylor, J. & Tibshirani, R. (2018), 'Post-selection inference for-penalized likelihood models', Canadian Journal of Statistics 46(1), 41–61.
- Taylor, J. & Tibshirani, R. J. (2015), 'Statistical learning and selective inference', Proceedings of the National Academy of Sciences 112(25), 7629–7634.
- Tian, X. (2020), 'Prediction error after model search', *The Annals of Statistics* **48**(2), 763 784.
- Tian, X. & Taylor, J. (2017), 'Asymptotics of selective inference', Scandinavian Journal of Statistics 44(2), 480–499.
- Tian, X. & Taylor, J. (2018), 'Selective inference with a randomized response', *The Annals of Statistics* 46(2), 679–710.
- Tibshirani, R. J., Rinaldo, A., Tibshirani, R. & Wasserman, L. (2018), 'Uniform asymptotic inference and the bootstrap after model selection', *The Annals of Statistics* **46**(3), 1255–1287.
- Yu, B. (2020), Veridical data science, in 'Proceedings of the 13th International Conference on Web Search and Data Mining', pp. 4–5.
- Yun, Y. & Barber, R. F. (2023), 'Selective inference for clustering with unknown variance', arXiv preprint arXiv:2301.12999.

Supplementary Materials

A Proofs

A.1 Proof of Theorem 1

Proof. By their construction in Definition 1, the random variables $(X^{(1)}, \ldots, X^{(K)}) \sim Q_{\theta}^{(1)} \times \cdots \times Q_{\theta}^{(K)}$ have conditional distribution

$$(X^{(1)}, \dots, X^{(K)}) | \{X = t\} \sim G_t.$$

Furthermore, Definition 1 tells us that $X = T(X^{(1)}, \ldots, X^{(K)})$. This means that

$$(X^{(1)}, \dots, X^{(K)}) | \{T(X^{(1)}, \dots, X^{(K)}) = t\} \sim G_t,$$

which establishes part (b) of the theorem.

The distribution G_t in Definition 1 does not depend on θ (note that it is associated with the entire family \mathcal{P} , not a particular distribution P_{θ}). By the definition of sufficiency, the fact that the conditional distribution $(X^{(1)}, \ldots, X^{(K)})|T(X^{(1)}, \ldots, X^{(K)})$ does not depend on θ implies that $T(X^{(1)}, \ldots, X^{(K)})$ is sufficient for θ . This proves (a).

A.2 Proof of Theorem 2

Proof. We start by proving the \Leftarrow direction. Suppose *H* is the convolution of H_1, \ldots, H_K . We follow the recipe given in Algorithm 1:

- 1. We choose $\mathcal{Q}^{(k)} = \mathcal{P}^{H_k}$ for $k = 1, \ldots, K$.
- 2. Let $(X^{(1)}, \ldots, X^{(K)}) \sim P_{\theta}^{H_1} \times \cdots \times P_{\theta}^{H_K}$. This joint distribution satisfies

$$\prod_{k=1}^{K} dP_{\theta}^{H_{k}}(x^{(k)}) = \exp\left\{\left(\sum_{k=1}^{K} x^{(k)}\right)^{\top} \theta - \sum_{k=1}^{K} \psi_{H_{k}}(\theta)\right\} \prod_{k=1}^{K} dH_{k}(x^{(k)}).$$

By the factorization theorem, we find that $T(X^{(1)}, \ldots, X^{(K)}) = \sum_{k=1}^{K} X^{(k)}$ is sufficient for θ .

3. It remains to determine the distribution of $U = T(X^{(1)}, \ldots, X^{(K)})$. This random variable is the convolution of $P_{\theta}^{H_1} \times \cdots \times P_{\theta}^{H_K}$, and its distribution μ is defined by the

following K-way integral:

$$d\mu(u) = \int \cdots \int 1\left\{\sum_{k=1}^{K} x^{(k)} = u\right\} \prod_{k=1}^{K} dP_{\theta}^{H_{k}}(x^{(k)})$$
$$= \exp\left\{u^{\top}\theta - \sum_{k=1}^{K} \psi_{H_{k}}(\theta)\right\} \int \cdots \int 1\left\{\sum_{k=1}^{K} x^{(k)} = u\right\} \prod_{k=1}^{K} dH_{k}(x^{(k)})$$
$$= \exp\left\{u^{\top}\theta - \psi_{H}(\theta)\right\} dH(u)$$
$$= dP_{\theta}^{H}(u),$$

where in the second-to-last equality we use the assumption that H is the K-way convolution of H_1, \ldots, H_K and the fact that the moment generating function of a convolution is the product of the individual moment generating functions (and recalling that ψ_H is the logarithm of the moment generating function of H). This establishes that $T(X^{(1)}, \ldots, X^{(K)}) \sim P_{\theta}^{H}$. By Theorem 1, the family \mathcal{P}^{H} is thinned by this choice of $T(\cdot)$.

We now prove the \implies direction. Suppose that \mathcal{P}^H can be K-way thinned into $\mathcal{P}^{H_1}, \ldots, \mathcal{P}^{H_K}$ using the summation function. Then applying Definition 1 with $\theta = 0$, we can take $X \sim P_0^H$ and produce $(X^{(1)}, \ldots, X^{(K)}) \sim P_0^{H_1} \times \cdots \times P_0^{H_K}$ for which $X = X^{(1)} + \cdots + X^{(K)}$. Noting that $P_0^{H_k} = H_k$ for all k and $P_0^H = H$, this proves that H is a K-way convolution of H_1, \ldots, H_K .

A.3 Proof of Theorem 3

Proof. Suppose that $X \sim P_{\theta}$ is a natural exponential family with *d*-dimensional parameter θ that can be thinned by $T(\cdot)$ into $X^{(k)} \stackrel{ind}{\sim} Q_{\theta}^{(k)}$ for $k = 1, \ldots K$. By Theorem 1, $T(X^{(1)}, \ldots, X^{(K)})$ is a sufficient statistic for θ on the basis of $X^{(1)}, \ldots, X^{(K)}$, which implies that the conditional distribution $(X^{(1)}, \ldots, X^{(K)})|T(X^{(1)}, \ldots, X^{(K)})| = t$ does not depend on θ . We can write the conditional density with respect to the appropriate dominating measure as

$$\begin{split} f_{X^{(1)},\dots,X^{(K)}|T(X^{(1)},\dots,X^{(K)})=t}(x^{(1)},\dots,x^{(K)}) \\ &= \frac{f_{X^{(1)},\dots,X^{(K)}}(x^{(1)},\dots,x^{(K)})1\{T(x^{(1)},\dots,x^{(K)})=t\}}{f_{T(X^{(1)},\dots,X^{(K)})}(t)} \\ &= \frac{q_{\theta}^{(1)}(x^{(1)})\dots q_{\theta}^{(K)}(x^{(K)})1\{T(x^{(1)},\dots,x^{(K)})=t\}}{\exp(T(x^{(1)},\dots,x^{(K)})^{\top}\theta - \psi(\theta))h(T(x^{(1)},\dots,x^{(K)}))} \\ &= \frac{\prod_{k=1}^{K} q_{\theta}^{(k)}(x^{(k)})}{\exp(T(x^{(1)},\dots,x^{(K)})^{\top}\theta - \psi(\theta))} \cdot \frac{1\{T(x^{(1)},\dots,x^{(K)})=t\}}{h(T(x^{(1)},\dots,x^{(K)}))}, \end{split}$$

where in the second equality, we used that $T(X^{(1)}, \ldots, X^{(K)}) = X \sim P_{\theta}$.

As this distribution cannot depend on θ , the first fraction must be constant in θ . That is, for any fixed $\theta_0 \in \Omega$,

$$\frac{\prod_{k=1}^{K} q_{\theta}^{(k)}(x^{(k)})}{\exp(T(x^{(1)}, \dots, x^{(K)})^{\top} \theta - \psi(\theta))} = \frac{\prod_{k=1}^{K} q_{\theta_{0}}^{(k)}(x^{(k)})}{\exp(T(x^{(1)}, \dots, x^{(K)})^{\top} \theta_{0} - \psi(\theta_{0}))}$$

$$\iff \prod_{k=1}^{K} \frac{q_{\theta}^{(k)}(x^{(k)})}{q_{\theta_{0}}^{(k)}(x^{(k)})} = \exp(T(x^{(1)}, \dots, x^{(K)})^{\top} (\theta - \theta_{0}) - (\psi(\theta) - \psi(\theta_{0})))$$

$$\iff T(x^{(1)}, \dots, x^{(K)})^{\top} (\theta - \theta_{0}) = \sum_{k=1}^{K} \left[\log q_{\theta}^{(k)}(x^{(k)}) + \frac{1}{K} \psi(\theta) - \log q_{\theta_{0}}^{(k)}(x^{(k)}) - \frac{1}{K} \psi(\theta_{0}) \right].$$
(5)

To proceed, we must first confirm that the term inside the summation on the right-hand side is linear in $\theta - \theta_0$. To see this, observe that if we replace $x^{(1)}$ with $\tilde{x}^{(1)}$, then

$$\begin{bmatrix} T(x^{(1)}, x^{(2)}, \dots, x^{(K)}) - T(\tilde{x}^{(1)}, x^{(2)}, \dots, x^{(K)}) \end{bmatrix}^{\top} (\theta - \theta_0) = \log q_{\theta}^{(1)}(x^{(1)}) - \log q_{\theta_0}^{(1)}(x^{(1)}) - \log q_{\theta}^{(1)}(\tilde{x}^{(1)}) + \log q_{\theta_0}^{(1)}(\tilde{x}^{(1)}) = a^{(1)}(x^{(1)}, \theta) - a^{(1)}(x^{(1)}, \theta_0) - a^{(1)}(\tilde{x}^{(1)}, \theta) + a^{(1)}(\tilde{x}^{(1)}, \theta_0)$$

where $a^{(1)}(x,\theta) = \log q_{\theta}^{(1)}(x)$. Since the initial expression in the previous string of equalities is linear in θ , the same must be true for the final expression, implying that $a^{(1)}$ must be of the form

$$a^{(1)}(x,\theta) = T^{(1)}(x)^{\top}\theta + f^{(1)}(x) + g^{(1)}(\theta)$$

for some functions $T^{(1)}(\cdot)$, $f^{(1)}(\cdot)$, and $g^{(1)}(\cdot)$.

Substituting into the above,

$$\left[T(x^{(1)}, x^{(2)}, \dots, x^{(K)}) - T(\tilde{x}^{(1)}, x^{(2)}, \dots, x^{(K)})\right]^{\top} (\theta - \theta_0) = \left[T^{(1)}(x^{(1)}) - T^{(1)}(\tilde{x}^{(1)})\right]^{\top} (\theta - \theta_0).$$

Applying the same logic to every k = 1, ..., K in sequence, we have that for any k,

$$\left[T(\tilde{x}^{(1)}, \dots, \tilde{x}^{(k-1)}, x^{(k)}, x^{(k+1)}, \dots, x^{(K)}) - T(\tilde{x}^{(1)}, \dots, \tilde{x}^{(k-1)}, \tilde{x}^{(k)}, x^{(k+1)}, \dots, x^{(K)}) \right]^{\top} (\theta - \theta_0)$$

= $\left[T^{(k)}(x^{(k)}) - T^{(k)}(\tilde{x}^{(k)}) \right]^{\top} (\theta - \theta_0)$

for some function $T^{(k)}(\cdot)$.

Summing over $k = 1, \ldots, K$ then yields

$$\left[T(x^{(1)},\ldots,x^{(K)}) - T(\tilde{x}^{(1)},\ldots,\tilde{x}^{(K)})\right]^{\top}(\theta - \theta_0) = \left[\sum_{k=1}^{K} T^{(k)}(x^{(k)}) - \sum_{k=1}^{K} T^{(k)}(\tilde{x}^{(k)})\right]^{\top}(\theta - \theta_0).$$

Since $\mathcal{P} = \{P_{\theta} : \theta \in \Omega\}$ is a *d*-dimensional full-rank natural exponential family, there exists a $\theta_0 \in \Omega$ and $\epsilon > 0$ such that $\theta = \theta_0 + \epsilon v \in \Omega$ for every $v \in \mathbb{R}^d$ such that $\|v\|_2 = 1$.

Since the previous display is true for every pair of θ and θ_0 , selecting pairs such that $\theta - \theta_0 = \epsilon v$ simplifies the above into

$$\left[T(x^{(1)},\ldots,x^{(K)}) - T(\tilde{x}^{(1)},\ldots,\tilde{x}^{(K)})\right]^{\top}v = \left[\sum_{k=1}^{K} T^{(k)}(x^{(k)}) - \sum_{k=1}^{K} T^{(k)}(\tilde{x}^{(k)})\right]^{\top}v$$

As the above holds for all $v \in \mathbb{R}^d$ such that $||v||_2 = 1$, restricting our attention to the standard basis vectors implies that

$$T(x^{(1)}, \dots, x^{(K)}) - T(\tilde{x}^{(1)}, \dots, \tilde{x}^{(K)}) = \sum_{k=1}^{K} T^{(k)}(x^{(k)}) - \sum_{k=1}^{K} T^{(k)}(\tilde{x}^{(k)})$$

and furthermore that

$$T(x^{(1)}, \dots, x^{(K)}) = \sum_{k=1}^{K} T^{(k)}(x^{(k)}) + c.$$

Without loss of generality, c can be absorbed into the $T^{(k)}(\cdot)$ functions, thus proving the claim that if a natural exponential family can be thinned, then the function $T(\cdot)$ must be a summation of the form $T(X^{(1)}, \ldots, X^{(K)}) = \sum_{k=1}^{K} T^{(k)}(X^{(K)})$ for some functions $T^{(k)}(\cdot)$ for $k = 1, \ldots, K$.

Finally, plugging this expression into (5) gives

$$\sum_{k=1}^{K} T^{(k)}(x^{(k)})^{\top}(\theta - \theta_0) = \sum_{k=1}^{K} \left[\log q_{\theta}^{(k)}(x^{(k)}) + \frac{1}{K}\psi(\theta) - \log q_{\theta_0}^{(k)}(x^{(k)}) - \frac{1}{K}\psi(\theta_0) \right],$$

which shows that the functions $q_{\theta}^{(k)}(\cdot)$ can be characterised as

$$T^{(k)}(x^{(k)})^{\top}(\theta - \theta_0) = \log q_{\theta}^{(k)}(x^{(k)}) + \frac{1}{K}\psi(\theta) - \log q_{\theta_0}^{(k)}(x^{(k)}) - \frac{1}{K}\psi(\theta_0)$$

$$\iff \log q_{\theta}^{(k)}(x^{(k)}) = T^{(k)}(x^{(k)})^{\top}(\theta - \theta_0) - \frac{1}{K}\psi(\theta) + \log q_{\theta_0}^{(k)}(x^{(k)}) + \frac{1}{K}\psi(\theta_0)$$

$$\iff q_{\theta}^{(k)}(x^{(k)}) = q_{\theta_0}^{(k)}(x^{(k)}) \exp \left(T^{(k)}(x^{(k)})^{\top}(\theta - \theta_0) - \frac{1}{K}\psi(\theta) + \frac{1}{K}\psi(\theta_0)\right).$$

Thus, $q_{\theta}^{(k)}(\cdot)$ is the density of an exponential family with sufficient statistic $T^{(k)}(\cdot)$ and carrier density given by $h^{(k)}(x^{(k)}) \propto q_{\theta_0}^{(k)}(x^{(k)}) \exp(-T^{(k)}(x^{(k)})^{\top}\theta_0)$.

A.4 Proof of Proposition 2

Proof. The result follows from a chain of equalities:

$$I_{X}(\theta) = I_{S(X)}(\theta) = I_{T(X^{(1)},...,X^{(K)})}(\theta) = I_{(X^{(1)},...,X^{(K)})}(\theta) = \sum_{k=1}^{K} I_{X^{(k)}}(\theta).$$

The first equality is true because S(X) is sufficient for θ based on X. The second equality follows from the definition of thinning S(X) into $X^{(1)}, \ldots, X^{(K)}$ using $T(\cdot)$. The third equality follows from Theorem 1, which tells us that $T(X^{(1)}, \ldots, X^{(K)})$ is sufficient for θ based on $(X^{(1)}, \ldots, X^{(K)})$. The final equality follows from independence. \Box

A.5 Proof of Theorem 4

Proof. We begin by providing some intuition. Since $Z^{(1)}$ and $Z^{(2)}$ are non-constant random variables, their supports each must contain more than one element. Therefore, by independence, the support of $Z^{(1)} + Z^{(2)}$ must contain more than two elements and thus cannot be Bernoulli.

Formally, let $Q^{(1)}$ and $Q^{(2)}$ be the distributions of $Z^{(1)}$ and $Z^{(2)}$, respectively. If $Z^{(1)} + Z^{(2)}$ were Bernoulli, then

$$\begin{split} 1 &= \mathbb{P}(Z^{(1)} + Z^{(2)} \in \{0, 1\}) \\ &= \int \mathbb{P}(Z^{(2)} \in \{0 - z^{(1)}, \ 1 - z^{(1)}\} | Z^{(1)} = z^{(1)}) dQ^{(1)}(z^{(1)}) \\ &= \int \mathbb{P}(Z^{(2)} \in \{0 - z^{(1)}, \ 1 - z^{(1)}\}) dQ^{(1)}(z^{(1)}), \end{split}$$

where the last equality follows by independence of $Z^{(1)}$ and $Z^{(2)}$. For this integral to equal 1, we would need

$$\mathbb{P}(Z^{(2)} \in \{0 - z^{(1)}, \ 1 - z^{(1)}\}) = 1 \text{ for } Q^{(1)} \text{-almost every } z^{(1)}$$
(6)

since $P(Z^{(2)} \in \{0 - z^{(1)}, 1 - z^{(1)}\})$ is bounded above by 1. For $Z^{(1)}$ to be non-constant, there must be at least two distinct points a and b such that (6) holds with $z^{(1)} = a$ and holds with $z^{(1)} = b$. Since the intersection of two probability 1 sets is a set that holds with probability 1, we have that

$$\mathbb{P}(Z^{(2)} \in \{-a, \ 1-a\} \cap \{-b, \ 1-b\}) = 1,$$

from which it follows that $\{-a, 1-a\} \cap \{-b, 1-b\}$ is non-empty. However, there is no choice of $a \neq b$ for which this intersection has more than one element (which is required for $Z^{(2)}$ to be non-constant). Thus we arrive at a contradiction.

A.6 Proof of Corollary 2

Proof. Since the Bernoulli family is a natural exponential family, if at least one of the conclusions of Theorem 3 is always false for the Bernoulli, then the contrapositive of Theorem 3 will imply that the Bernoulli distribution cannot be thinned by any function $T(\cdot)$.

Suppose that $X \sim \text{Bernoulli}(\theta)$. Consider the first conclusion, namely that the thinning function $T(x^{(1)}, \ldots, x^{(K)})$ is of the form $\sum_{k=1}^{K} T^{(k)}(x^{(k)})$. This would imply that $\sum_{k=1}^{K} T^{(k)}(X^{(k)}) = X \sim \text{Bernoulli}(\theta)$. However, by Theorem 4, $T(\cdot)$ cannot be a convolution of independent, non-constant random variables. Therefore, the second conclusion can only be true if $X^{(1)}, \ldots, X^{(K)}$ are not mutually independent, some or all of $X^{(1)}, \ldots, X^{(K)}$ are constant, or some or all of $T^{(1)}(\cdot), \ldots, T^{(K)}(\cdot)$ are constant functions. All three cases violate the second conclusion of Theorem 3 that $X^{(k)}$ are independent exponential families. Therefore, both conclusions of Theorem 3 cannot be simultaneously true, thus proving the claim.

B Connecting Example 3.1 to prior work

Other authors have considered obtaining two independent Gaussian random variables U and V from a single Gaussian random variable $X \sim N_n(\theta, I_n)$ by generating $W \sim N_n(0_n, \gamma I_n)$ for a tuning parameter $\gamma > 0$, and then setting U = X + W and $V = X - \gamma^{-1}W$. Then, $U \sim N_n(\theta, (1 + \gamma)I_n)$ and $V \sim N_n(\theta, (1 + \gamma^{-1})I_n)$ are independent. Rasines & Young (2022) and Leiner et al. (2022) applied this decomposition to address Scenario 1 in Section 1. Additionally, Rasines & Young (2022) showed that this leads to asymptotically valid inference under certain regularity conditions, even when X is not normally distributed. Tian (2020) and Oliveira et al. (2021) applied this decomposition to address Scenario 2 in Section 1.

This decomposition is in fact identical to Example 3.1 up to scaling, with $X^{(1)} = \epsilon_1 U$, $X^{(2)} = \epsilon_2 V$, $\epsilon_1 = (1+\gamma)^{-1}$, and $\epsilon_2 = 1-\epsilon_1$. In particular, to thin $X \sim N_n(\theta, I_n)$ by addition into $(X^{(1)}, X^{(2)})$, we sample from G_X where G_t , defined in Theorem 1, can be shown to equal the singular multivariate normal distribution

$$N_{2n}\left(\begin{pmatrix}\epsilon_1t\\\epsilon_2t\end{pmatrix},\epsilon_1\epsilon_2\begin{pmatrix}I_n&-I_n\\-I_n&I_n\end{pmatrix}\right).$$

Sampling from G_X is equivalent to sampling $W \sim N_n(0_n, \gamma I_n)$ (independent of X) and then generating $X^{(1)} = \epsilon_1(X + W)$ and $X^{(2)} = \epsilon_2(X - \gamma^{-1}W)$. These ideas can easily be generalized to thin $X \sim N_n(\theta, \Sigma)$ with a known positive definite covariance matrix Σ .

C Derivations of decompositions

C.1 Exponential families

C.1.1 Weibull distribution

The gamma family with known shape α and unknown rate θ admits a collection of thinning functions, indexed by a hyperparameter $\nu > 0$, that thin the gamma family into the Weibull family.

Example C.1 (Thinning Gamma(α, θ) with $\alpha = K$ known, approach 3). Recall that the Weibull distribution with known shape parameter ν (but varying scale λ) is a general exponential family. Then, starting with $X^{(k)} \stackrel{iid}{\sim} Weibull(\lambda, \nu)$ for $k = 1, \ldots, K$, we have that $T^{(k)}(x^{(k)}) = (x^{(k)})^{\nu}$. We can thus apply Proposition 1 using the function

$$T(x^{(1)}, \dots, x^{(K)}) = \sum_{k=1}^{K} (x^{(k)})^{\nu}$$

to thin the distribution of $\sum_{k=1}^{K} (X^{(k)})^{\nu}$ into $(X^{(1)}, \ldots, X^{(K)})$. As $\sum_{k=1}^{K} (X^{(k)})^{\nu} \sim Gamma(K, \lambda^{-\nu})$, taking $\lambda = \theta^{-1/\nu}$ yields the desired result.

To generate $(X^{(1)}, \ldots, X^{(K)})$, we can first apply the K-fold gamma thinning result discussed in Example 3.2 with $\epsilon_k = \frac{1}{K}$ to generate $Y^{(k)} \stackrel{iid}{\sim} Exp(\lambda^{-\nu})$, and then compute $X^{(k)} = (Y^{(k)})^{\frac{1}{\nu}}$.

Proof of Example C.1. We must prove that if $X^{(k)} \stackrel{iid}{\sim} \text{Weibull}(\lambda, \nu)$, for $k = 1, \ldots, K$, then $\sum_{k=1}^{K} (X^{(k)})^{\nu} \sim \text{Gamma}(K, \lambda^{-\nu}).$

Recalling that the gamma distribution is convolution-closed in its shape parameter, it is sufficient to show for a single $X^{(k)} \sim \text{Weibull}(\lambda, \nu)$ random variable that $(X^{(k)})^{\nu} \sim \text{Gamma}(1, \lambda^{-\nu}) = \text{Exp}(\lambda^{-\nu})$, where $\nu > 0$. Denote $Z = (X^{(k)})^{\nu}$. Then,

$$f_{Z}(z) = f_{X^{(k)}} \left(z^{\frac{1}{\nu}} \right) \left| \frac{dx^{(k)}}{dz} \right|$$
$$\propto \left(z^{\frac{1}{\nu}} \right)^{\nu-1} \exp\left(-\left(\frac{z^{\frac{1}{\nu}}}{\lambda} \right)^{\nu} \right) \left| \frac{1}{\nu} z^{-\frac{\nu-1}{\nu}} \right|$$
$$\propto \exp\left(-\lambda^{-\nu} z \right).$$

The above implies that $(X^{(k)})^{\nu} \sim \operatorname{Exp}(\lambda^{-\nu})$, and thus $\sum_{k=1}^{K} (X^{(k)})^{\nu} \sim \operatorname{Gamma}(K, \lambda^{-\nu})$ as required.

31

C.1.2 Beta distribution

Proof of Example 4.1. We must prove the following three claims:

1. If $X^{(k)} \sim Beta\left(\frac{1}{K}\theta + \frac{k-1}{K}, \frac{1}{K}\beta\right)$, for $k = 1, \dots, K$, and $X^{(k)}$ are mutually independent, then $\left(\prod_{k=1}^{K} X^{(k)}\right)^{\frac{1}{K}} \sim Beta(\theta, \beta)$.

Recall that the beta distribution is fully characterised by its moments due to its finite support (Feller 1971). Also recall that the expectation of the *r*th power of a $X \sim \text{Beta}(\theta, \beta)$ random variable is $E[X^r] = \frac{B(\theta+r,\beta)}{B(\theta,\beta)}$ where *B* is the beta function. Finally, note that the Gauss multiplication theorem (Abramowitz et al. 1972, page 256) says that

$$\prod_{k=1}^{K} \Gamma\left(z + \frac{k-1}{K}\right) = (2\pi)^{\frac{K-1}{2}} K^{\frac{1}{2} - Kz} \Gamma(Kz).$$

Then, the *r*th moment of $\left(\prod_{k=1}^{K} X^{(k)}\right)^{\frac{1}{K}}$ is

$$\begin{split} E\left[\left(\left(\prod_{k=1}^{K}X^{(k)}\right)^{\frac{1}{K}}\right)^{r}\right] &= \prod_{k=1}^{K}E\left[\left(X^{(k)}\right)^{\frac{r}{K}}\right] \\ &= \prod_{k=1}^{K}\frac{B(\frac{1}{K}\theta + \frac{k-1}{K} + \frac{r}{K}, \frac{1}{K}\beta)}{B(\frac{1}{K}\theta + \frac{k-1}{K}, \frac{1}{K}\beta)} \\ &= \prod_{k=1}^{K}\frac{\frac{\Gamma(\frac{1}{K}\theta + \frac{k-1}{K} + \frac{r}{K})\Gamma(\frac{1}{K}\beta)}{\Gamma(\frac{1}{K}\theta + \frac{k-1}{K} + \frac{1}{K}\beta)}}{\frac{\Gamma(\frac{1}{K}\theta + \frac{k-1}{K} + \frac{1}{K}\beta)}{\Gamma(\frac{1}{K}\theta + \frac{k-1}{K} + \frac{1}{K}\beta)}} \\ &= \prod_{k=0}^{K-1}\frac{\Gamma(\frac{1}{K}\theta + \frac{r}{K} + \frac{k}{K})\Gamma(\frac{1}{K}\theta + \frac{1}{K}\beta + \frac{k}{K})}{\Gamma(\frac{1}{K}\theta + \frac{1}{K}\beta + \frac{r}{K} + \frac{k}{K})\Gamma(\frac{1}{K}\theta + \frac{1}{K}\beta + \frac{k}{K})} \\ &= \frac{\left[\prod_{k=0}^{K-1}\Gamma(\frac{1}{K}\theta + \frac{1}{K}\beta + \frac{r}{K} + \frac{k}{K})\right]\left[\prod_{k=0}^{K-1}\Gamma(\frac{1}{K}\theta + \frac{1}{K}\beta + \frac{k}{K})\right]}{\left[\prod_{k=0}^{K-1}\Gamma(\frac{1}{K}\theta + \frac{1}{K}\beta + \frac{r}{K} + \frac{k}{K})\right]\left[\prod_{k=0}^{K-1}\Gamma(\frac{1}{K}\theta + \frac{k}{K})\right]} \\ &= \frac{\left[(2\pi)^{\frac{K-1}{2}}K^{\frac{1}{2}-(\theta+r)}\Gamma(\theta + r)\right]\left[(2\pi)^{\frac{K-1}{2}}K^{\frac{1}{2}-(\theta+\beta)}\Gamma(\theta + \beta)\right]}{\left[(2\pi)^{\frac{K-1}{2}}K^{\frac{1}{2}-(\theta+\beta)}\Gamma(\theta)\right]} \\ &= \frac{\Gamma(\theta + r)\Gamma(\beta)\Gamma(\theta + \beta)}{\Gamma(\theta + \beta + r)\Gamma(\theta)\Gamma(\beta)} \\ &= \frac{B(\theta + r, \beta)}{B(\theta, \beta)}. \end{split}$$

This matches the moments of a Beta (θ, β) distribution, implying that $\left(\prod_{k=1}^{K} X^{(k)}\right)^{\frac{1}{K}} \sim$ Beta (θ, β) as required.

2. A sufficient statistic for θ in the joint distribution of $X^{(1)}, \ldots, X^{(K)}$ is

$$T(X^{(1)},\ldots,X^{(K)}) = \left(\prod_{k=1}^{K} X^{(k)}\right)^{\frac{1}{K}}.$$

By the mutual independence of $X^{(k)}$, the joint density of $X^{(1)}, \ldots, X^{(K)}$ can be written as

$$f_{X^{(1)},\dots,X^{(K)}}(x^{(1)},\dots,x^{(K)}) = \prod_{k=1}^{K} f_{X^{(k)}}(x^{(k)})$$

$$\propto \prod_{k=1}^{K} (x^{(k)})^{\frac{1}{K}\theta + \frac{k-1}{K} - 1} (1 - x^{(k)})^{\frac{1}{K}\beta - 1}$$

$$= \left[\left(\prod_{k=1}^{K} x^{(k)} \right)^{\frac{1}{K}} \right]^{\theta} \left[\prod_{k=1}^{K} (x^{(k)})^{\frac{k-1}{K} - 1} \right] \left[\prod_{k=1}^{K} (1 - x^{(k)}) \right]^{\frac{1}{K}\beta - 1}$$

By the factorization theorem, $T(X^{(1)}, \ldots, X^{(K)}) = \left(\prod_{k=1}^{K} X^{(k)}\right)^{\frac{1}{K}}$ is a sufficient statistic for θ .

3. To sample from G_t , i.e., the distribution of $(X^{(1)}, \ldots, X^{(K)})|T(X^{(1)}, \ldots, X^{(K)}) = t$, we first sample from $(X^{(1)}, \ldots, X^{(K-1)})|T(X^{(1)}, \ldots, X^{(K)}) = t$ and then recover $X^{(K)}$. We will show that the conditional density $f_{X^{(1)}, \ldots, X^{(K-1)}|T(X^{(1)}, \ldots, X^{(K)})=t}(x^{(1)}, \ldots, x^{(K-1)})$ is, up to a normalizing constant involving t,

$$\left[\prod_{k=1}^{K-1} \left(x^{(k)}\right)^{\frac{k-K}{K}-1}\right] \left[\left(\prod_{k=1}^{K-1} \left(1-x^{(k)}\right)\right) \left(1-\frac{t^K}{\prod_{k=1}^{K-1} x^{(k)}}\right)\right]^{\frac{1}{K}\beta-1}$$

We derive this as follows (where any factors not involving $x^{(1)}, \ldots, x^{(K-1)}$ are omitted, and we write $\theta_k = \frac{\theta}{K} + \frac{k-1}{K}$):

$$\begin{split} & f_{X^{(1)},\dots,X^{(K-1)}|T(X^{(1)},\dots,X^{(K)})=t}(x^{(1)},\dots,x^{(K-1)}) \\ & \propto f_{X^{(1)},\dots,X^{(K-1)},T(X^{(1)},\dots,X^{(K)})}(x^{(1)},\dots,x^{(K-1)},t) \\ & = f_{X^{(1)},\dots,X^{(K)}}\left(x^{(1)},\dots,x^{(K-1)},\frac{t^{K}}{\prod_{k=1}^{K-1}x^{(k)}}\right) \left|\frac{\partial}{\partial t}\frac{t^{K}}{\prod_{k=1}^{K-1}x^{(k)}}\right| \\ & = \left(\prod_{k=1}^{K-1}f_{X^{(k)}}\left(x^{(k)}\right)\right)f_{X^{(K)}}\left(\frac{t^{K}}{\prod_{k=1}^{K-1}x^{(k)}}\right) \left|\frac{Kt^{K-1}}{\prod_{k=1}^{K-1}x^{(k)}}\right| \\ & \propto \left(\prod_{k=1}^{K-1}\left(x^{(k)}\right)^{\theta_{k}-1}\left(1-x^{(k)}\right)^{\frac{1}{K}\beta-1}\right)\left(\frac{t^{K}}{\prod_{k=1}^{K-1}x^{(k)}}\right)^{\theta_{K}-1}\left(1-\frac{t^{K}}{\prod_{k=1}^{K-1}x^{(k)}}\right)^{\frac{1}{K}\beta-1}\frac{1}{\prod_{k=1}^{K-1}x^{(k)}} \\ & \propto \left[\prod_{k=1}^{K-1}\left(x^{(k)}\right)^{\theta_{k}-\theta_{K}-1}\right]\left[\left(\prod_{k=1}^{K-1}\left(1-x^{(k)}\right)\right)\left(1-\frac{t^{K}}{\prod_{k=1}^{K-1}x^{(k)}}\right)\right]^{\frac{1}{K}\beta-1}. \end{split}$$

It remains to note that $\theta_k - \theta_K = \frac{k-K}{K}$.

To generate $(X^{(1)}, \ldots, X^{(K)})$, first sample from $(X^{(1)}, \ldots, X^{(K-1)})|T(X^{(1)}, \ldots, X^{(K)}) = t$ with numerical sampling methods. In this example, a Metropolis algorithm with a uniform proposal over $[t^K, 1)^K$ is effective (Metropolis et al. 1953). Then, compute $X^{(K)} = \frac{t^K}{\prod_{k=1}^{K-1} X^{(k)}}$.

$$\square$$

C.1.3 Gamma distribution

Proof of Example 4.2. We must prove the following three claims:

1. If for k = 1, ..., K, $X^{(k)} \sim Gamma\left(\frac{1}{K}\theta + \frac{k-1}{K}, \frac{1}{K}\beta\right)$ and $X^{(k)}$ are mutually independent, then $\left(\prod_{k=1}^{K} X^{(k)}\right)^{\frac{1}{K}} \sim Gamma(\theta, \beta).$

Rather than work with gamma random variables directly, we will find it convenient to work with the logarithm of gamma random variables. We start by deriving the moment generating function of this distribution.

Lemma 1. Consider a random variable Y such that $e^{Y} \sim Gamma(\theta, \beta)$. Then the moment generating function of Y exists in a neighborhood around 0 and is given by

$$\Phi_Y(t) = \frac{\Gamma(\theta + t)}{\Gamma(\theta)\beta^t}.$$

Proof of Lemma 1. The density of Y is given by

$$f_{Y}(y) = f_{\text{Gamma}(\theta,\beta)}(e^{y})e^{y}$$
$$= \frac{\beta^{\theta}}{\Gamma(\theta)}e^{y(\theta-1)}e^{-\beta e^{y}}e^{y}$$
$$= \frac{\beta^{\theta}}{\Gamma(\theta)}e^{y\theta-\beta e^{y}},$$

where the extra factor of e^y in the first equality is the Jacobian of the transformation. For $t > -\theta$, the moment generating function for this random variable is given by

$$\begin{split} \Phi_Y(t) &= \mathbb{E}[e^{tY}] \\ &= \int e^{ty} \frac{\beta^{\theta}}{\Gamma(\theta)} e^{y\theta - \beta e^y} dy \\ &= \frac{\beta^{\theta}}{\Gamma(\theta)} \frac{\Gamma(\theta + t)}{\beta^{\theta + t}} \int \frac{\beta^{\theta + t}}{\Gamma(\theta + t)} e^{y(\theta + t) - \beta e^y} dy \\ &= \frac{\Gamma(\theta + t)}{\Gamma(\theta)\beta^t} \int \frac{\beta^{\theta + t}}{\Gamma(\theta + t)} e^{y(\theta + t) - \beta e^y} dy \\ &= \frac{\Gamma(\theta + t)}{\Gamma(\theta)\beta^t}. \end{split}$$

The assumption that $t > -\theta$ ensures that $\theta + t > 0$ so that the integrand in the secondto-last line is the density of the logarithm of a $\text{Gamma}(\theta + t, \beta)$ random variable. Since $\theta > 0$, we have established that the moment generating function exists in a neighborhood around 0.

Defining $Y^{(k)} = \log X^{(k)}$ and $\bar{Y}_K = \frac{1}{K} \sum_{k=1}^K Y^{(k)}$, observe that $\left(\prod_{k=1}^K X^{(k)}\right)^{\frac{1}{K}} = e^{\bar{Y}_K}.$

Thus, our goal is to prove that $e^{\bar{Y}_K} \sim \text{Gamma}(\theta, \beta)$. Since the moment generating function completely characterizes a distribution, it is sufficient to show that $\Phi_{\bar{Y}_K}(t)$ matches the expression in Lemma 1. Applying Lemma 1 to $e^{Y^{(k)}} \sim \text{Gamma}(\theta_k, \beta_k)$, where $\theta_k = \theta/K + (k-1)/K$ and $\beta_k = \beta/K$, implies that

$$\Phi_{Y^{(k)}} = \frac{\Gamma(\theta_k + t)}{\Gamma(\theta_k)\beta_k^t}$$

By independence of $Y^{(1)}, \ldots, Y^{(K)}$ and standard properties of the moment generating

function,

$$\Phi_{\bar{Y}_{K}}(t) = \prod_{k=1}^{K} \Phi_{Y_{K}/K}(t)$$
$$= \prod_{k=1}^{K} \Phi_{Y_{K}}(t/K)$$
$$= \prod_{k=1}^{K} \frac{\Gamma(\theta_{k} + t/K)}{\Gamma(\theta_{k})\beta_{k}^{t/K}}$$

Recalling the form of θ_k and β_k and applying the Gauss multiplication theorem (Abramowitz et al. 1972, page 256) to both the numerator and denominator gives

$$\Phi_{\bar{Y}_K}(t) = \frac{K^{-(\theta+t)}\Gamma(\theta+t)}{K^{-\theta}\Gamma(\theta)} \frac{1}{(\beta/K)^t} = \frac{\Gamma(\theta+t)}{\Gamma(\theta)\beta^t}.$$

This completes the proof.

2. A sufficient statistic for θ in the joint distribution of $X^{(1)}, \ldots, X^{(K)}$ is $T(X^{(1)}, \ldots, X^{(K)}) = \left(\prod_{k=1}^{K} X^{(k)}\right)^{\frac{1}{K}}$.

By the mutual independence of $X^{(k)}$, the joint density of $X^{(1)}, \ldots, X^{(K)}$ can be written as,

$$f_{X^{(1)},\dots,X^{(K)}}(x^{(1)},\dots,x^{(K)}) = \prod_{k=1}^{K} f_{X^{(k)}}(x^{(k)})$$

$$\propto \prod_{k=1}^{K} (x^{(k)})^{\frac{1}{K}\theta + \frac{k-1}{K} - 1} \exp\left(-\frac{\beta}{K}x^{(k)}\right)$$

$$= \left[\left(\prod_{k=1}^{K} x^{(k)}\right)^{\frac{1}{K}}\right]^{\theta} \left[\prod_{k=1}^{K} (x^{(k)})^{\frac{k-1}{K} - 1}\right] \exp\left(-\frac{\beta}{K}\sum_{k=1}^{K} x^{(k)}\right)$$

By the factorization theorem, $T(X^{(1)}, \ldots, X^{(K)}) = \left(\prod_{k=1}^{K} X^{(k)}\right)^{\frac{1}{K}}$ is a sufficient statistic for θ as required.

3. To sample from G_t , the conditional distribution $(X^{(1)}, \ldots, X^{(K)})|T(X^{(1)}, \ldots, X^{(K)}) = t$, we first sample from $(X^{(1)}, \ldots, X^{(K-1)})|T(X^{(1)}, \ldots, X^{(K)}) = t$ and then recover $X^{(K)}$.

The conditional density $f_{X^{(1)},\ldots,X^{(K-1)}|T(X^{(1)},\ldots,X^{(K)})=t}(x^{(1)},\ldots,x^{(K-1)})$, up to a normalizing constant depending on t, is

$$\left[\prod_{k=1}^{K-1} (x^{(k)})^{\frac{k-K}{K}-1}\right] \exp\left(-\frac{\beta}{K} \left(\sum_{k=1}^{K-1} x^{(k)} + \frac{t^K}{\prod_{k=1}^{K-1} x^{(k)}}\right)\right).$$

The derivation is as follows (where any factors not involving $x^{(1)}, \ldots, x^{(K-1)}$ are omitted and we write $\theta_k = \frac{\theta}{K} + \frac{k-1}{K}$):

$$\begin{split} & f_{X^{(1)},\dots,X^{(K-1)}|T(X^{(1)},\dots,X^{(K)})=t}(x^{(1)},\dots,x^{(K-1)}) \\ & \propto f_{X^{(1)},\dots,X^{(K-1)},T(X^{(1)},\dots,X^{(K)})}(x^{(1)},\dots,x^{(K-1)},t) \\ & = f_{X^{(1)},\dots,X^{(K)}}\left(x^{(1)},\dots,x^{(K-1)},\frac{t^{K}}{\prod_{k=1}^{K-1}x^{(k)}}\right) \left|\frac{\partial}{\partial t}\frac{t^{K}}{\prod_{k=1}^{K-1}x^{(k)}}\right| \\ & = \left(\prod_{k=1}^{K-1} f_{X^{(k)}}\left(x^{(k)}\right)\right) f_{X^{(K)}}\left(\frac{t^{K}}{\prod_{k=1}^{K-1}x^{(k)}}\right) \left|\frac{Kt^{K-1}}{\prod_{k=1}^{K-1}x^{(k)}}\right| \\ & \propto \left(\prod_{k=1}^{K-1} \left(x^{(k)}\right)^{\theta_{k}-1} \exp\left(-\frac{\beta}{K}x^{(k)}\right)\right) \left(\frac{t^{K}}{\prod_{k=1}^{K-1}x^{(k)}}\right)^{\theta_{K}-1} \exp\left(-\frac{\beta}{K}\frac{t^{K}}{\prod_{k=1}^{K-1}x^{(k)}}\right) \frac{1}{\prod_{k=1}^{K-1}x^{(k)}} \\ & \propto \left(\prod_{k=1}^{K-1} \left(x^{(k)}\right)^{\frac{k-K}{K}-1}\right) \exp\left(-\frac{\beta}{K}\left(\sum_{k=1}^{K-1}x^{(k)}+\frac{t^{K}}{\prod_{k=1}^{K-1}x^{(k)}}\right)\right), \end{split}$$

where in the last step we used that $\theta_k - \theta_K = \frac{k-K}{K}$. To generate $(X^{(1)}, \ldots, X^{(K)})$, first sample from $(X^{(1)}, \ldots, X^{(K-1)})|T(X^{(1)}, \ldots, X^{(K)}) = t$ with numerical sampling methods. In this example, MCMC methods work well though the choice of proposal distribution should consider K and β . Then, compute $X^{(K)} = \frac{t^K}{\prod_{k=1}^{K-1} X^{(k)}}$.

C.2 Families with support controlled by an unknown parameter

C.2.1 Scaled beta distribution

We consider the family of distributions obtained by scaling a Beta(α , 1) distribution (with α fixed) by an unknown scale parameter $\theta > 0$. In the special case that $\alpha = 1$, this corresponds to the Unif($0, \theta$) family presented in Example 5.1.

Example C.2 (Thinning $\theta \cdot \text{Beta}(\alpha, 1)$ with α known). We start with $X^{(k)} \stackrel{iid}{\sim} \theta \cdot Beta\left(\frac{\alpha}{K}, 1\right)$ for $k = 1, \ldots, K$, and note that $T(X^{(1)}, \ldots, X^{(K)}) = \max(X^{(1)}, \ldots, X^{(K)})$ is sufficient for θ .

Furthermore, $\max(X^{(1)}, \ldots, X^{(K)}) \sim \theta \cdot Beta(\alpha, 1)$. Thus, we define G_t to be the conditional distribution of $(X^{(1)}, \ldots, X^{(K)})$ given $\max(X^{(1)}, \ldots, X^{(K)}) = t$. Then, by Theorem 1, we can thin $X \sim \theta \cdot Beta(\alpha, 1)$ by sampling from G_X .

To sample from this conditional distribution, we first draw $C \sim Categorical_K(1/K, ..., 1/K)$. Then, $X^{(k)} = C_k X + (1 - C_k) Z_k$ where $Z_k \stackrel{iid}{\sim} X \cdot Beta(\frac{\alpha}{K}, 1)$.

Proof of Example C.2. We must prove the following three claims:

1. If for $k = 1, \ldots, K$, $X^{(k)} \stackrel{iid}{\sim} \theta \cdot Beta\left(\frac{\alpha}{K}, 1\right)$, then $\max(X^{(1)}, \ldots, X^{(K)}) \sim \theta \cdot Beta(\alpha, 1)$.

First, note that $\frac{1}{\theta}X^{(k)} \stackrel{iid}{\sim} \text{Beta}\left(\frac{\alpha}{K}, 1\right)$. The distribution of $\max(X^{(1)}, \ldots, X^{(K)})$ can be derived using the CDF method as follows:

$$P(\max(X^{(1)}, \dots, X^{(K)}) \le z) = P(X^{(1)} \le z, \dots, X^{(K)} \le z)$$
$$= \prod_{k=1}^{K} P(X^{(k)} \le z)$$
$$= \prod_{k=1}^{K} P\left(\frac{1}{\theta}X^{(k)} \le \frac{z}{\theta}\right)$$
$$= \prod_{k=1}^{K} \left(\frac{z}{\theta}\right)^{\frac{\alpha}{K}}$$
$$= \left(\frac{z}{\theta}\right)^{\alpha},$$

where we have used that $P(\text{Beta}(\alpha, 1) \leq x) = x^{\alpha}$ for $x \in (0, 1)$. The above implies that $\max(X^{(1)}, \ldots, X^{(K)}) \sim \theta \cdot \text{Beta}(\alpha, 1)$ as required.

2. A sufficient statistic for θ based on $X^{(1)}, \ldots, X^{(K)}$ is $\max(X^{(1)}, \ldots, X^{(K)})$. Using the independence of $X^{(k)}$, the joint distribution can be written as

$$\begin{aligned} &f_{X^{(1)},\dots,X^{(K)}}(x^{(1)},\dots,x^{(K)}) \\ &= \prod_{k=1}^{K} f_{X^{(k)}}(x^{(k)}) \\ &\propto \prod_{k=1}^{K} \left(x^{(k)}\right)^{\frac{\alpha}{K}-1} I\{0 < x^{(k)} < \theta\} \\ &= \left(\prod_{k=1}^{K} x^{(k)}\right)^{\frac{\alpha}{K}-1} I\{\min(x^{(1)},\dots,x^{(K)}) > 0\} I\{\max(x^{(1)},\dots,x^{(K)}) < \theta\}. \end{aligned}$$

By the factorization theorem, we conclude that $\max(X^{(1)}, \ldots, X^{(K)})$ is a sufficient statistic for θ as required.

3. We can sample from the conditional distribution $(X^{(1)}, \ldots, X^{(K)}) | \max(X^{(1)}, \ldots, X^{(K)}) = t$ by taking $X^{(k)} = C_k t + (1 - C_k) Z_k$ where $C \sim Categorical_K(1/K, \ldots, 1/K)$ and $Z_k \sim t \cdot Beta(\frac{\alpha}{K}, 1).$

Without loss of generality, consider $X^{(k)}$. Given that $X^{(1)}, \ldots, X^{(K)}$ are identically distributed, $P(X^{(k)} = t) = \frac{1}{K}$. Hence, in the first stage, we can draw one sample, $C \sim \text{Categorical}_K(1/K, \ldots, 1/K)$ to determine if $X^{(k)}$ is the maximum. If $X^{(k)}$ is not the maximum then we know that $X^{(k)} \leq t$. We can compute the density of $Z_k \stackrel{D}{=} (X^{(k)} | X^{(k)} \leq t)$ as follows,

$$f_{X^{(k)}|X^{(k)} \le t}(x^{(k)}) = \frac{f_{X^{(k)}}(x^{(k)})}{P(X^{(k)} \le t)} = \frac{\frac{1}{\theta^{\frac{\alpha}{K}} B(\frac{\alpha}{K}, 1)} (x^{(k)})^{\frac{\alpha}{K} - 1}}{\left(\frac{t}{\theta}\right)^{\frac{\alpha}{K}}} = \frac{1}{t^{\frac{\alpha}{K}} B(\frac{\alpha}{K}, 1)} (x^{(k)})^{\frac{\alpha}{K} - 1}$$

The above implies that $Z_k \sim t \cdot \text{Beta}\left(\frac{\alpha}{K}, 1\right)$ as required.

The result then follows from Theorem 1.

C.2.2 Shifted exponential distribution

We consider $X \sim \text{SExp}(\theta, \lambda)$, which is the location family generated by shifting an exponential random variable by an amount θ . It has density

$$p_{\theta,\lambda}(x) = \lambda e^{-\lambda(x-\theta)} \mathbb{1}\{x \ge \theta\}.$$

Example C.3 (Thinning a $\operatorname{SExp}(\theta, \lambda)$ random variable with known λ). We begin with $X^{(k)} \stackrel{iid}{\sim} \operatorname{SExp}(\theta, \lambda/K)$ for $k = 1, \ldots, K$, and note that $T(X^{(1)}, \ldots, X^{(K)}) = \min(X^{(1)}, \ldots, X^{(K)})$ is sufficient for θ . Furthermore, $\min(X^{(1)}, \ldots, X^{(K)}) \sim \operatorname{SExp}(\theta, \lambda)$. We define G_t to be the conditional distribution of $(X^{(1)}, \ldots, X^{(K)})$ given $\min(X^{(1)}, \ldots, X^{(K)}) = t$. Then, by Theorem 1, we can thin $X \sim \operatorname{SExp}(\theta, \lambda)$ by sampling from G_X .

To sample from G_X , we first draw $C \sim Categorical_K(1/K, \ldots, 1/K)$. We then take $X^{(k)} = X + (1 - C_k)Z_k$, where $Z_k \stackrel{iid}{\sim} \operatorname{Exp}(\lambda/K)$.

Proof of Example C.3. We must prove the following three claims:

1. If for $k = 1, \ldots, K$, $X^{(k)} \stackrel{iid}{\sim} SExp(\theta, \lambda/K)$, then $\min(X^{(1)}, \ldots, X^{(K)}) \sim SExp(\theta, \lambda)$.

First, note that $X^{(k)} - \theta \stackrel{iid}{\sim} \operatorname{Exp}(\lambda/K)$. The distribution of $\min(X^{(1)}, \ldots, X^{(K)})$ can be derived using the CDF method as follows,

$$P(\min(X^{(1)}, \dots, X^{(K)}) \ge z) = P(X^{(1)} \ge z, \dots, X^{(K)} \ge z)$$
$$= \prod_{k=1}^{K} P(X^{(k)} \ge z)$$
$$= \prod_{k=1}^{K} P\left(X^{(k)} - \theta \ge z - \theta\right)$$
$$= \prod_{k=1}^{K} \exp\left(-\frac{\lambda}{K}(z - \theta)\right)$$
$$= \exp\left(-\lambda(z - \theta)\right).$$

The above implies that $\min(X^{(1)}, \ldots, X^{(K)}) \sim \operatorname{SExp}(\theta, \lambda)$ as required.

2. A sufficient statistic for θ based on $X^{(1)}, \ldots, X^{(K)}$ is $\min(X^{(1)}, \ldots, X^{(K)})$. Using the independence of $X^{(k)}$, the joint distribution can be written as

$$f_{X^{(1)},...,X^{(K)}}(x^{(1)},...,x^{(K)}) = \prod_{k=1}^{K} f_{X^{(k)}}(x^{(k)}) \\ \propto \prod_{k=1}^{K} \exp\left(-\frac{\lambda}{K}(x^{(k)} - \theta)\right) I\{x^{(k)} > \theta\} \\ \propto \exp\left(-\frac{\lambda}{K}\sum_{k=1}^{K} x^{(k)}\right) I\{\min(x^{(1)},...,x^{(K)}) > \theta\}.$$

Given that the joint distribution can be written such that θ only interacts with the data through the $I\{\min(x^{(1)},\ldots,x^{(K)}) > \theta\}$ term, we conclude that $\min(X^{(1)},\ldots,X^{(K)})$ is a sufficient statistic for θ as required.

3. We can sample from the conditional distribution $X^{(1)}, \ldots, X^{(K)} | \min(X^{(1)}, \ldots, X^{(K)}) = t$ by taking $X^{(k)} = t + (1 - C_k)Z_k$ where $C \sim Categorical_K(1/K, \ldots, 1/K)$ and $Z_k \sim Exp(\lambda/K)$.

Without loss of generality, consider $X^{(k)}$. Given that $X^{(1)}, \ldots, X^{(K)}$ are identically distributed, $P(X^{(k)} = X) = \frac{1}{K}$. Hence, in the first stage, we can draw one sample, $C \sim \text{Categorical}_K(1/K, \ldots, 1/K)$ to determine if $X^{(k)}$ is the minimum. Otherwise, we require that $X^{(k)} \geq t$. We know that the density of $Z_k \stackrel{D}{=} (X^{(k)} | X^{(k)} \geq t) \stackrel{D}{=} X^{(k)}$ by the memoryless property of the exponential distribution. Thus, $Z_k \sim \text{Exp}(\lambda/K)$ as required.

The result then follows from Theorem 1.

D Numerical experiments

In this section, we illustrate some of the examples from Sections 3, 4, and 5 through numerical simulations. Specifically, we thin a Gamma(α, θ) distribution using the three different approaches described in Examples 3.2, 3.3, and C.1, a Beta(θ, β) into two non-identical beta random variables as described in Example 4.1, and a Unif($0, \theta$) into scaled betas as described in Example 5.1. We take K = 2 throughout for ease of presentation.

In Figure 3, each row corresponds to one of the examples mentioned above. In the left-hand column, we display the empirical density of B = 100,000 realizations, x_b (for $b = 1, \ldots, B$), of the $X \sim P_{\theta}$ that we wish to thin, overlaid with the true density of P_{θ} . In the center-left and center-right columns, we display B realizations of $X^{(1)}$ and $X^{(2)}$ respectively, where each realization $(x_b^{(1)}, x_b^{(2)})$ is obtained by sampling from G_{x_b} , the conditional distribution of $(X^{(1)}, X^{(2)})$ given $T(X^{(1)}, X^{(2)}) = x_b$. (This sampling is done without knowledge of θ .) We overlay the densities of the marginals $Q_{\theta}^{(1)}$ and $Q_{\theta}^{(2)}$. The right-hand column displays the empirical joint distribution of $(Q_{\theta}^{(1)}(X^{(1)}), Q_{\theta}^{(2)}(X^{(2)})$).

In each case, our empirical findings corroborate our theoretical results: we see that the empirical distribution of $X \sim P_{\theta}$ agrees with its theoretical density (left-hand column); that the empirical distributions of $X^{(1)}$ and $X^{(2)}$ sampled from G_X coincide with $Q_{\theta}^{(1)}$ and $Q_{\theta}^{(2)}$ (even though the empirical distributions were obtained without knowledge of θ ; center-left and center-right columns); and that the joint distribution of $Q_{\theta}^{(1)}(X^{(1)})$ and $Q_{\theta}^{(2)}(X^{(2)})$ resembles the independence copula (right-hand column).

E Changepoint detection simulations

First, we generate data with a common variance, specifically $X_1, \ldots, X_{2000} \stackrel{\text{iid}}{\sim} N(0, 1)$, and apply the two approaches to detecting and testing for a change in variance that were described in Section 7. We repeat this process 1000 times, and display the type 1 error rate in Figure 4. The naive approach does not control the type 1 error rate, while the thinning-based approach does.

Figure 5 displays the estimated changepoints, as well as those for which we rejected the null hypothesis of no change in variance, for a single realization of the simulated data. The naive approach resulted in a large number of false positives, while the data thinning approach did not.

Next, we generated data with two true changepoints: for $i = 1, ..., 500, X_i \stackrel{\text{iid}}{\sim} N(0, 4)$; for $i = 501, ..., 1500, X_i \stackrel{\text{iid}}{\sim} N(0, 25)$; and for $i = 1501, ..., 2000, X_i \stackrel{\text{iid}}{\sim} N(0, 1)$. We again apply the two approaches to detecting and testing for a change in variance that were described in Section 7, and display the results in Figure 6. Data thinning rejects the null hypothesis

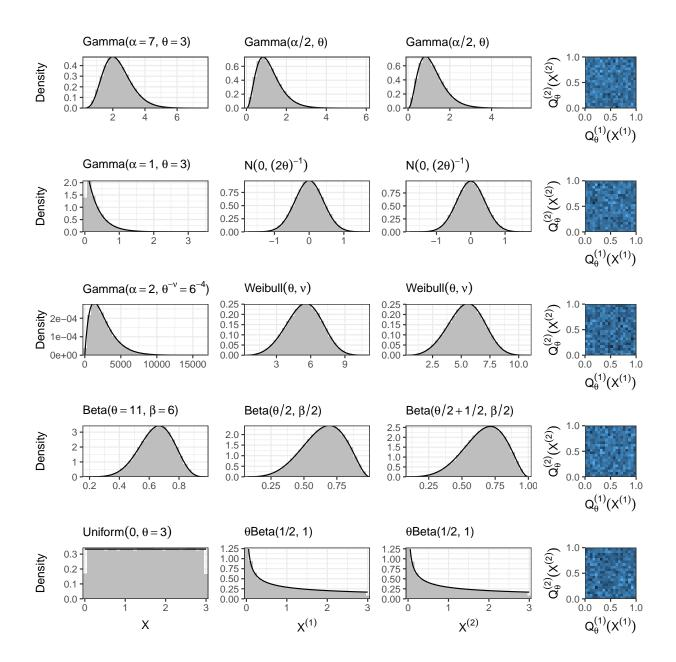


Figure 3: Numerical examples of data thinning. The left-hand column displays a sample from P_{θ} , which we wish to thin. The center-left and center-right columns display the empirical distributions of $X^{(1)}$ and $X^{(2)}$ that result from thinning, overlaid with the theoretical distributions $Q_{\theta}^{(1)}$ and $Q_{\theta}^{(2)}$. The right-hand column displays the empirical joint distribution of $(Q_{\theta}^{(1)}(X^{(1)}), Q_{\theta}^{(2)}(X^{(2)}))$, providing visual evidence that they are independent. With a slight abuse of notation, $Q_{\theta}^{1}(\cdot)$ and $Q_{\theta}^{2}(\cdot)$ represent the CDFs of their respective distributions.

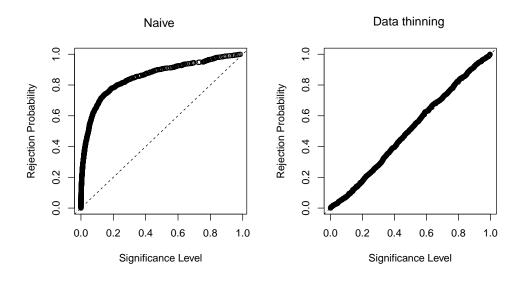


Figure 4: Type 1 error rate of naive and thinning-based approaches to testing for a change in variance, in a setting where the variance is truly constant.

of no change in variance at only three timepoints, which are located very close to the two true changepoints. However, the naive approach results in a much larger number of false rejections.

F Relaxing the independence assumption

We now consider how the generalized data thinning recipe changes if we relax the independence requirement for $X^{(1)}$ and $X^{(2)}$.

Algorithm 2 (Finding distributions that can be decomposed into non-independent components).

- 1. Choose a family of distributions $\mathcal{Q} = \{Q_{\theta} : \theta \in \Omega\}$ over $(X^{(1)}, X^{(2)})$, where $X^{(1)}$ and $X^{(2)}$ are not necessarily independent.
- 2. Let $(X^{(1)}, X^{(2)}) \sim Q_{\theta}$, and let $T(X^{(1)}, X^{(2)})$ denote a sufficient statistic for θ .
- 3. Let P_{θ} denote the distribution of $T(X^{(1)}, X^{(2)})$.

Then, given $X \sim P_{\theta}$, we can generate $(X^{(1)}, X^{(2)})$ by sampling from G_X , where G_t is defined as the conditional distribution

$$(X^{(1)}, X^{(2)})|T(X^{(1)}, X^{(2)}) = t$$

By sufficiency, the sampling mechanism G_t can be performed without knowledge of θ . The key point here is that the main ideas in this paper apply even if $X^{(1)}$ and $X^{(2)}$ are

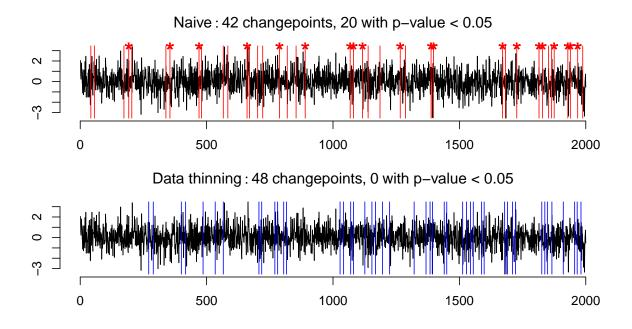


Figure 5: A simulated dataset with constant variance. Top row: Red lines indicate estimated changepoints using all of the data. Asterisks indicate the estimated changepoints for which we rejected the null hypothesis at level $\alpha = 0.05$ using the naive approach that estimates and tests changepoints using all of the data. We (falsely) rejected the null hypothesis for 20 out of 42 estimated changepoints. *Bottom row:* We applied data thinning to the data shown in the top row, to obtain equally-sized training and test sets. We estimated changepoints on the training set (blue lines) and tested them using the test set. This led to zero rejections of the null hypothesis at level $\alpha = 0.05$.

dependent; however, we focused on independence in this paper to facilitate downstream application of the decompositions that we obtain.

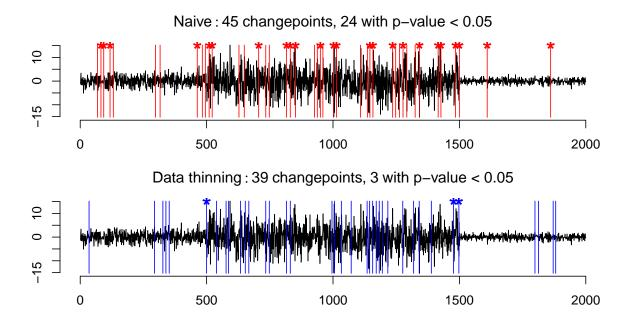


Figure 6: A simulated dataset with a change in variance at timepoints 501 and 1501. Top row: Red lines indicate estimated changepoints using all of the data. Asterisks indicate the estimated changepoints for which we rejected the null hypothesis at level $\alpha = 0.05$ using the naive approach that estimates and tests changepoints using all of the data. Bottom row: We applied data thinning to the data shown in the top row, to obtain equally-sized training and test sets. We estimated changepoints on the training set (blue lines) and tested them using the test set. This led to only three rejections of the null hypothesis at level $\alpha = 0.05$, which are located very close to the two true changepoints.