A matching principle for power transfer in Stochastic Thermodynamics

Olga Movilla Miangolarra*, Amirhossein Taghvaei[†], and Tryphon T. Georgiou*

Abstract— Gradients in temperature and particle concentration fuel many processes in the physical and biological world. In the present work we study a thermodynamic engine powered by anisotropic thermal excitation (that may be due to e.g., a temperature gradient), and draw parallels with the well-known principle of impedance matching in circuit theory, where for maximal power transfer, the load voltage needs to be half of that of the supplying power source. We maximize power output of the thermodynamic engine at steady-state and show that the optimal reactive force is precisely half of that supplied by the anisotropy.

Index Terms—Stochastic thermodynamics, Anisotropy, Impedance matching, Stochastic control, Thermodynamic engine.

I. INTRODUCTION

Imagine a windmill, with blades at an angle with respect to wind velocity, and the wind coming straight at it. The windmill draws power for rotational speeds $\omega \in (0, \omega_{\text{max}})$; clearly, if it is not rotating no power is drawn, and if it rotates too fast in the direction of the wind, power is delivered instead of drawn. At what angular velocity is the power drawn maximal? This depends on the geometry of the blades and is not the subject of our paper. However, it is intuitively clear that the "sweet spot" is somewhere in the middle, where the product of torque applied by the wind times the angular velocity, hence power, is maximal. This helps highlight a general principle.

In some detail, and in order to draw parallels later on, assume a first-order approximation for the supplied torque by the wind $\tau_S - \omega R$. The dynamics of the angular velocity of the windmill obey $J\dot{\omega} = \tau_S - \omega R - \tau_L$, where τ_L represents the torque of the load. At steady-state,

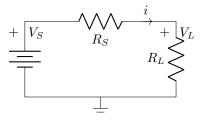
$$\omega = (\tau_S - \tau_L)/R \tag{1}$$

and the power drawn is $P = \omega \tau_L$. Clearly, the power is positive for $\omega \in (0, \omega_{\max} = \tau_S/R)$, and is maximal for $\omega^* = \omega_{\max}/2$ with an optimal load torque

$$\tau_L^* = \tau_S/2.$$

Thus, as expected, the "sweet spot" is in the middle.

This same principle is often referred to as impedance matching in circuit theory. We briefly point to a textbook



1

Fig. 1: Impedance matching example.

example. Consider a voltage source V_S with internal resistance R_S (that includes that of the transmission line) and a load with resistance R_L as in Figure 1. Then, the current is

$$i = (V_S - V_L)/R_S,$$

where $V_L = iR_L$, and the power drawn is $P = iV_L$. The power is maximal when the load resistance matches that of the source, $R_L = R_S$, equivalently, it is half of the total $R_L = (R_S + R_L)/2$. Viewing the load as reacting by producing voltage V_L , the power is maximal (irrespective of R_S) when

$$V_L^* = V_S/2.$$

The purpose of the present work is to point to a similar principle in nonequilibrium thermodynamics. We consider a thermodynamic ensemble of particles subject to anisotropic fluctuations along different degrees of freedom, and we study the problem of maximizing power output at a *nonequilibrium steady-state* (NESS). The NESS can be pictured as a whirlwind, with the thermal anisotropy constituting the power source that sustains the circulatory steady-state current. The optimal load, effected by externally actuated non-conservative forces, turns out to be half of that supplied by the anisotropy (cf. (15)).

In Section II we present a canonical example of a system subject to anisotropic temperatures. Then, Sections III and IV develop the matching principle in the case where the potential is quadratic, and in general, respectively.

II. THE BROWNIAN GYRATOR

We consider overdamped Brownian particles with two degrees of freedom in an anisotropic heat bath, and subject to a quadratic potential. The location $X_t \in \mathbb{R}^2$ of the particles obeys the Langevin dynamics

$$dX_t = \frac{1}{\gamma} \left(f(X_t) - \nabla U(X_t) \right) dt + \sqrt{\frac{2k_B T}{\gamma}} dB_t, \quad (2)$$

^{*}Mechanical and Aerospace Engineering, University of California, Irvine, CA 92697, USA; omovilla@uci.edu, tryphon@uci.edu

[†]Aeronautics and Astronautics Department, University of Washington, Seattle, Washington 98195, USA; amirtag@uw.edu

with the force term consisting of a non-conservative component $f(X_t)$ and the gradient of a potential

$$U(X_t) = \frac{1}{2} X_t' K_c X_t,$$

with K_c a positive definite 2×2 matrix and ' denoting transpose. Throughout, k_B is the Boltzmann constant, γ the friction coefficient, $\{B_t\}_{t\geq 0}$ denotes a 2-dimensional standard Brownian motion (with mean zero and covariance the identity) and $T = \text{diag}(T_1, T_2)$ a diagonal matrix with entries the temperature of thermal excitation along each of the two degrees of freedom.

The probability density function of the state X_t in (2), denoted by¹ $\rho(t, x)$, with $x \in \mathbb{R}^2$, constitutes the *state of the thermodynamic system* and represents the ensemble of particles; it satisfies the Fokker-Planck equation [1]

$$\partial_t \rho + \nabla \cdot (\rho v) = 0, \tag{3}$$

with

$$v = -\frac{1}{\gamma} (\nabla U - f + k_B T \nabla \log(\rho)),$$

The non-conservative term f, when present, is assumed to be divergence-free with respect to ρ , in that $\nabla \cdot (f\rho) = 0$. Thus, it represents a force that is not due to a potential energy and has no effect on the evolution of the state of the system.

When the initial state is Gaussian with mean zero and covariance Σ_0 , denoted $\mathcal{N}(0, \Sigma_0)$, and f is a linear function of X_t , then ρ remains Gaussian over time with mean zero and covariance that satisfies the Lyapunov equation

$$\gamma \dot{\Sigma}(t) = -K_c \Sigma(t) - \Sigma(t) K_c + 2k_B T, \qquad (4)$$

that in this case constitutes the system dynamics. The nonconservative force is of the form $f = \Omega \Sigma^{-1}(t) X_t$, with Ω a skew-symmetric matrix; it plays no role in (4) (i.e., it cancels out) due to the skew symmetry $\Omega + \Omega' = 0$.

At any point in time, the total energy of the system is $E = \int U(x)\rho(t, x)dx$. The system exchanges energy with the environment either through the external non-conservative forcing (work differential in (5)), or through heat transfer to and from the two thermal baths (heat differential in (6)). Specifically, the first of these contributions reads [2], [3],

$$dW = \mathbb{E}[f' \circ dX_t],\tag{5}$$

and represents work². Upon writing this expression in Itô form and using (2), we obtain

$$\begin{split} dW &= \frac{1}{\gamma} \int \left(f'(-\nabla U + f) + k_B \operatorname{Tr}\left[\operatorname{Jac}(f)T\right] \right) \rho dx dt \\ &= \int f' v \rho dx dt, \end{split}$$

where we have used the Itô rule and integrated by parts. Here, Jac(f) denotes the Jacobian of f. On the other hand, the heat uptake from the thermal baths is [2], [3]

$$dQ = dQ_1 + dQ_2 = \iint (\nabla U - f)' v\rho \, dx dt, \qquad (6)$$

which can be split into the contributions coming from the different heat baths, $d Q_1$ and $d Q_2$. Combining (5) and (6), we have the first law of thermodynamics,

$$dE = dW + dQ,\tag{7}$$

where the differential of internal energy is the sum of the two contributions.

Steady-state analysis

Let us assume momentarily that f = 0. Since the potential is quadratic with K_c constant and positive definite, the system eventually reaches a steady-state distribution; this is Gaussian $\mathcal{N}(0, \Sigma_{ss})$ with (steady-state) covariance satisfying the algebraic Lyapunov equation

$$K_c \Sigma_{ss} + \Sigma_{ss} K_c = 2k_B T. \tag{8}$$

The solution to (8) is unique and can be expressed in integral form as

$$\Sigma_{ss} = 2k_B \int_0^\infty e^{-\tau K_c} T e^{-\tau K_c} d\tau = 2k_B \mathcal{L}_{K_c}(T), \quad (9)$$

where, for future reference, we define the linear operator

$$X \mapsto \mathcal{L}_A(X) := \int_0^\infty e^{-\tau A} X e^{-\tau A} d\tau$$

that depends on the positive definite matrix A.

The velocity field becomes

$$v(x) = \frac{1}{\gamma} (-K_c x + k_B T \Sigma_{ss}^{-1} x) = -\frac{1}{2\gamma} (K_c \Sigma_{ss} - \Sigma_{ss} K_c) \Sigma_{ss}^{-1} x, \qquad (10)$$

where we have used the algebraic Lyapunov equation (8). Even if the system is at steady-state, the probability current $v\rho$ does not need to vanish, in general. A non-vanishing probability current induces a heat flow between the thermal baths, with $dQ_1 = -dQ_2$ [4]. When it vanishes ($v\rho = 0$), a condition known as *detailed balance* in the physics literature, the steady-state is an *equilibrium state* [3].

It is seen that in order to ensure detailed balance, K_c and Σ_{ss} must commute. In view of (8), also (9), this only happens when T and K_c commute; i.e., this happens when K_c is diagonal, since T is already diagonal. In that case, $\Sigma_{ss} = k_B T K_c^{-1}$ is also diagonal and results in zero probability current according to (10). Moreover, in that case, heat cannot transfer between the degrees of freedom. On the other hand, when K_c and T do not commute, detailed balance breaks down and a non-vanishing (stationary) probability current materializes leading to a NESS with non-vanishing heat transfer between the heat baths [5].

The system described here is known as the Brownian Gyrator. Since its conception by Filliger and Reimann in

¹We use the notation x for a vector in \mathbb{R}^2 , and X_t for the vector-valued stochastic process of position.

²Here, " \circ " denotes Stratonovich integration, while d indicates an imperfect differential, where its integral depends on the chosen path and not only on the end points.

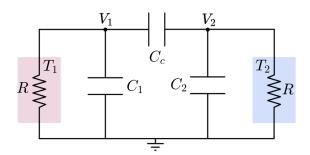


Fig. 2: Electrical emboddiment of the Brownian gyrator.

2007 [4], it has been thoroughly studied, mostly at steadystate. Several works focused on the curl-carrying probability current that mediates a heat transfer between heat baths and the torque that it generates [4], [6], [7], [8], [5]. Other works have studied optimal transitioning between states [9], maximum work extraction through periodic variation of the potential function [10], [11], the role of information flow [12], [13], the effect of external forces [14], strong coupling limits [15], the control relevance of anharmonic potentials [16], gyration for underdamped mesoscopic systems [17], the relevance of non-Markovian noise [18] and the use of active reservoirs [19].

Experimental realizations of (2) have been based on several different physical embodiments [5], [8], [6], [20], [21]. In particular, [5], [21] are based on colloidal particles suspended in a viscous medium while the anisotropy in stochastic excitation is induced through an electromagnetic field. Another embodiment is based on the electric circuit of Figure 2. Here, the two degrees of freedom are the charges in the capacitors C_1 and C_2 , and the two resistors, in contact with heat baths of different temperatures, generate Johnson-Nyquist fluctuating currents [20], [6], [8].

Specifically, the equations of motion of the system in Figure 2 can be written as [8]

$$CdV_t = -\frac{1}{R}V_t dt + \sqrt{\frac{2k_BT}{R}}dB_t,$$

where $V_t = [V_1(t), V_2(t)]'$ are voltages across the two capacitors, C is the matrix of capacitances

$$C = \left[\begin{array}{cc} C_1 + C_c & -C_c \\ -C_c & C_2 + C_c \end{array} \right],$$

and $\sqrt{2k_BT}/R \, dB_t$ models the Johnson-Nyquist noise [22] at the two resistors for temperatures T_1 and T_2 ($T = \text{diag}(T_1, T_2)$, as before). The state of this electrical-thermal system can alternatively be described in terms of the charges $q_1(t)$ and $q_2(t)$ at capacitances C_1 and C_2 , since the vector of charges is $q_t = CV_t$. Then, the charges satisfy

$$dq_t = -\frac{1}{R}C^{-1}q_t dt + \sqrt{\frac{2k_B T}{R}}dB_t.$$
 (11)

Let $U(q) = \frac{1}{2}q'C^{-1}q$ be the (potential) energy stored in the system of capacitances (C_1, C_2, C_c) . The first term in the right-hand-side of (11) is precisely the negative gradient $-\nabla U(q_t)/Rdt$. Hence, equation (11) represents a two-dimensional overdamped Langevin system (2) with nonconservative forces absent, and R playing the role of the friction coefficient. It follows that the distribution of charges $\rho(t, q_t)$ satisfies a Fokker-Planck equation (3), with velocity field v being replaced by a corresponding current field (see equation (16)).

III. MAXIMUM POWER EXTRACTION FROM THE BROWNIAN GYRATOR

In the present section, we take the next natural step and consider work extraction from the resulting circulating current. We explore the coupling of the natural gyrating motion with an external actuation, for the purpose of extracting work from the anisotropy of the temperature field. We restrict ourselves to non-conservative actuation (divergence-free), in order to maintain the system at steady-state³. Earlier studies on maximizing work output for this type of anisotropic, stationary systems [26], [21], [27] were particular to linear two-dimensional systems. Our contribution lies in a general approach that applies to higher dimensions and nonlinear forces (see Section IV), while bringing to light the aforementioned matching principle, that the velocity ensuring maximal power transfer is precisely at the midpoint of the power producing range of velocity values.

Let us picture the steady-state of the Brownian gyrator (the system described by (2) subject to a fixed quadratic potential with f = 0) as a vortex of swirling particles around the origin, which originates from the non-zero probability current at steady-state. Now imagine yourself sailing around the origin, propelled by the wind of particles, going in circles at some velocity slower than the particles, yet nonzero, slowed-down by external forces applied to the boat for the purpose of extracting work. The work extracted would correspond to the force applied on the sails times the displaced distance, in a way that is analogous to the windmill example discussed in the introduction.

Indeed, one can use non-conservative actuation to implement such an interaction. Let us consider $f = \Omega \Sigma_{ss}^{-1} X_t$, which represents the force on the sail that, due to its skewsymmetry, does not alter the stationary distribution of the state of the system (characterized by Σ_{ss}), but does affect the mean velocity v. Thus, we write

$$v = (\mathbf{f}_S - \mathbf{f}_L) / \gamma,$$

where we have defined the source and load forces by⁴

$$\mathbf{f}_S := -K_c X_t + k_B T \Sigma_{ss}^{-1} X_t \tag{12a}$$

$$\mathbf{f}_L := -\Omega \Sigma_{ss}^{-1} X_t. \tag{12b}$$

³The analysis herein differs from instances where time-varying actuation is used to extract work when a system is in contact with a single heat bath with time-varying temperature profile [23], [24], [25].

⁴The usage of boldface font aims to highlight analogies in the role played by different physical quantities, e.g., between \mathbf{f}_S and \mathbf{V}_S .

In this, as in (10), we can also write

$$\mathbf{f}_S = -\Omega_c \Sigma_{ss}^{-1} X_t,$$

for a skew symmetric matrix

$$\Omega_c := \frac{1}{2} (K_c \Sigma_{ss} - \Sigma_{ss} K_c)$$

The work output is now expressed as

$$-dW = \mathbb{E} \big[\mathbf{f}'_L (\mathbf{f}_S - \mathbf{f}_L) / \gamma \big] dt = \frac{1}{\gamma} \mathbb{E} \big[-X'_t \Sigma_{ss}^{-1} \Omega' (\Omega - \Omega_c) \Sigma_{ss}^{-1} X_t \big] dt,$$

and upon taking expectation we obtain that

$$P = -dW/dt = -\frac{1}{\gamma} \operatorname{Tr}\left[(\Omega - \Omega_c) \Sigma_{ss}^{-1} \Omega'\right].$$

Thus, the problem to maximize power P is equivalent to the static problem

$$\min \frac{1}{\gamma} \operatorname{Tr} \left[(\Omega - \Omega_c) \Sigma_{ss}^{-1} \Omega' \right],$$

where the minimum is taken over skew-symmetric Ω 's. The first-order necessary condition for optimality is found by computing the first order variation of the cost and setting it to zero, this is,

$$\operatorname{Tr} \left[\Delta_{\Omega} M \right] = 0, \quad \text{with} \quad M = (2\Omega - \Omega_c) \Sigma_{ss}^{-1}, \qquad (13)$$

and Δ_{Ω} any skew-symmetric matrix. Therefore, the firstorder necessary condition for optimality (13) implies that M must be symmetric. It follows that optimal choice⁵ Ω^* is

$$\Omega^* = \frac{1}{2}\Omega_c,$$

yielding M = 0, for otherwise M is not symmetric. Hence, we have established the following proposition.

Proposition 1: The maximum steady-state power output through non-conservative (divergence-free) forcing for the linear system in (2),

$$\max_{\mathbf{f}_{L}} \mathbb{E}[\mathbf{f}_{L}'(\mathbf{f}_{S} - \mathbf{f}_{L})/\gamma], \qquad (14)$$

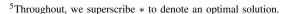
is obtained for

$$\mathbf{f}_L^* = \mathbf{f}_S / 2. \tag{15}$$

Remark 1: The maximum power output can be computed to be

$$P^* = \frac{1}{4\gamma} \operatorname{Tr} \left[\Omega_c \Sigma_{ss}^{-1} \Omega_c' \right],$$

which is quadratic in the source of power, i.e., the circulation in the velocity field v (10). Moreover, this expression for P^* can be written explicitly in terms of the parameters of our system: first solve for the steady-state covariance Σ_{ss} in (8) (which is fairly simple for a two-dimensional problem), then use it write Ω_c and finally to write P^* . Explicit derivations in a particular two-dimensional case can be found in [26], [27].



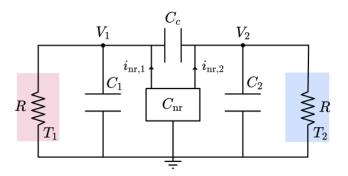


Fig. 3: Circuit realization of a steady-state Brownian gyrator engine.

Let us now return to a circuit theoretic embodiment. In order to generate a non-conservative force, a non-reciprocal capacitance is needed. To this end, we consider the circuit depicted in Figure 3, where we have introduced such a general (two-port) capacitance, with law

$$i_{\mathrm{nr}} = \begin{bmatrix} i_{\mathrm{nr},1} \\ i_{\mathrm{nr},2} \end{bmatrix} = -C_{\mathrm{nr}} \frac{dV_t}{dt},$$

and a capacitance matrix $C_{\rm nr}$ that is not necessarily symmetric (i.e., possibly non-reciprocal [28]). The state of the system is the vector of charges q_t , as before, and satisfies (11) with $\hat{C} = C + C_{\rm nr}$ replacing C. The "force" $-\hat{C}^{-1}q_t$ can be split into conservative and non-conservative components,

$$-\hat{C}^{-1}q_t = -(\hat{C}^{-1})'\hat{C}\hat{C}^{-1}q_t - (\hat{C}^{-1})'\hat{C}'_{\mathrm{nr}}\hat{C}^{-1}q_t,$$

with the non-conservative part $(\hat{C}^{-1})'C'_{nr}\hat{C}^{-1}q_t = \Omega \Sigma_{ss}^{-1}q_t$.

As noted, the probability density of the system of charges follows the Fokker-Planck equation (3), with velocity field v replaced by a current field (function of a vector⁶ q),

 $\mathbf{i} = (\mathbf{V}_S - \mathbf{V}_L)/R,$

$$\mathbf{V}_{S} = -(\hat{C}^{-1})'C\hat{C}^{-1}q + k_{B}T\Sigma_{ss}^{-1}q,$$

(16)

$$\mathbf{V}_L = -(\hat{C}^{-1})' C'_{\rm nr} \hat{C}^{-1} q,$$

and $q \in \mathbb{R}^2$.

The thermodynamic definition of power is consistent with the circuit theoretic viewpoint where $P = \mathbb{E}[V'_t \circ i_{nr}]$, for $V_t = [V_1(t) \ V_2(t)]' = \hat{C}^{-1}q_t$. Specifically,

$$Pdt = \mathbb{E}[V'_t \circ i_{\mathrm{nr}} dt] = -\mathbb{E}[V'_t \circ C_{\mathrm{nr}} dV_t]$$
$$= -\mathbb{E}[q'_t (\hat{C}^{-1})' \circ C_{\mathrm{nr}} \hat{C}^{-1} dq_t]$$
$$= \mathbb{E}[\mathbf{V}'_L \circ dq_t],$$

which, in analogy with (5), gives

$$-dW = \mathbb{E}[\mathbf{V}_L'(\mathbf{V}_S - \mathbf{V}_L)/R]dt$$

Thus, maximum power is similarly obtained by a load voltage that halves the source voltage fueled by the anisotropy in temperature of the two Johnson-Nyquist resistors, i.e.

$$\mathbf{V}_L^* = \mathbf{V}_S/2,$$

⁶Following our earlier convention, q_t represents the vector-valued stochastic process of charges, whereas q represents a vector in \mathbb{R}^2 .

akin to the standard impedance matching problem.

Remark 2: A circuit such as the one depicted in Figure 3 can be realized through controlled feedback [28]. However, this requires external energy input which is unaccounted for, constituting the main disadvantage when attempting to extract work from a system through non-conservative forcing.

IV. A GENERAL SETTING

The previous results apply more generally to a linear system with *n*-degrees of freedom. We can do even better and consider an *n*-dimensional general case where equation (2) holds with $X_t \in \mathbb{R}^n$, *T* a diagonal $n \times n$ matrix with the temperatures of the ambient heat baths as entries, B_t an *n*-dimensional standard Brownian motion, and each degree of freedom subjected to a general non-linear force $f_i - \partial_{x_i}U$. The probability density function $\rho(t, x)$ of the process X_t satisfies the Fokker-Planck equation (3), with $v = (\mathbf{f}_S - \mathbf{f}_L)/\gamma$ and

$$\mathbf{f}_S := -\nabla U - k_B T \nabla \log(\rho)$$

$$\mathbf{f}_L := -f,$$

where the latter is divergence-free with respect to ρ as before, i.e., $\nabla \cdot (\mathbf{f}_L \rho) = 0$.

Let ρ_{ss} be an admissible steady-state, i.e. such that there exists a unique time-independent potential U_c that renders ρ_{ss} stationary. Specifically, the potential and ρ_{ss} must satisfy

$$\nabla \cdot \left((\mathbf{f}_S - \mathbf{f}_L) \rho_{ss} / \gamma \right) = 0, \tag{17}$$

with

$$\mathbf{f}_S = -\nabla U_c - k_B T \nabla \log(\rho_{ss}).$$

Thus, equivalently,

$$\nabla \cdot (\rho_{ss} \nabla U_c) = -\nabla \cdot (\rho_{ss} k_B T \nabla \log(\rho_{ss})).$$
(18)

It is seen that U_c is specified by the gradient part of $k_B T \nabla \log(\rho_{ss})$, in that U_c must satisfy the Poisson equation (18). It is assumed that (18) has a unique solution⁷ for all admissible ρ_{ss} .

With the potential fixed at U_c and the system at steadystate ρ_{ss} , the power output due to the non-conservative forcing is given by

$$P = -dW/dt = \mathbb{E}[\mathbf{f}'_L(\mathbf{f}_S - \mathbf{f}_L)/\gamma].$$

The optimal \mathbf{f}_L that maximizes the power output must be such that the first order variation of P,

$$\int (\delta_{\mathbf{f}_L})' (\mathbf{f}_S - 2\mathbf{f}_L) \rho_{ss} dx / \gamma,$$

vanishes for all admissible $\delta_{\mathbf{f}_L}$. Given that $\delta_{\mathbf{f}_L}$ must be a divergence-free field with respect to ρ_{ss} , we obtain that $\mathbf{f}_S - 2\mathbf{f}_L$ must be of gradient form, from orthogonality. Since both \mathbf{f}_L and \mathbf{f}_S must be divergence-free, the first by construction and the second due to steady-state (17), we obtain that the

⁷See [29] for sufficient conditions on ρ_{ss} for uniqueness of solution.

optimal \mathbf{f}_L must reduce the divergence-free swirling motion of the particles (induced by \mathbf{f}_S) by half, as is stated in the following proposition.

Proposition 2: The maximum steady-state power output through divergence-free, non-conservative forcing for the (non-linear) system (2) with $X_t \in \mathbb{R}^n$,

$$\max_{\mathbf{f}_L} \mathbb{E}[\mathbf{f}_L'(\mathbf{f}_S - \mathbf{f}_L)/\gamma], \tag{19}$$

is obtained by

$$\mathbf{f}_L^* = \mathbf{f}_S / 2. \tag{20}$$

Remark 3: The maximum power output is given by

$$P^* = \frac{1}{4\gamma} \mathbb{E}[\mathbf{f}'_S \, \mathbf{f}_S],$$

which is quadratic in the source force.

V. CONCLUSIONS

The purpose of this work has been to present a matching principle for maximal power extraction in diverse systems, ranging from microscopic thermodynamic heat engines to windmills and electric circuits. This principle holds in general under the assumption that the source has a linear response (e.g., voltage-current, force-velocity, etc.). This is precisely the case underlying the well-known impedance matching principle for power transfer in circuits, and the same principle is extrapolated to stochastic systems where the anisotropy in thermal fluctuations constitutes the source of energy, as explained in the body of the paper. Interest in this principle stems from the significance of power harvesting mechanisms in the physical and biological world. Thus, it appears of great importance to investigate whether naturally occurring analogues, such as those driving bacterial flagella [30], [31], have evolved to display some form of optimality that reminisces the matching principle that we discussed herein.

We would like to remark that impedance matching in classical network theory extends to dynamical loads [32], [33]. Similarly, instances where the power source may not be Markov and where the power generated is consumed by a higher-order dynamical component, are relevant in the context of thermodynamics. Finally, a thermodynamic counterpart of maximal power transfer [34], [35] is of interest, where suitably designed coupling may facilitate impedance matching between given thermodynamic components.

ACKNOWLEDGMENTS

The research was supported in part by the AFOSR under grant FA9550-20-1-0029, and ARO under W911NF-22-1-0292. O.M.M was supported by "la Caixa" Foundation (ID 100010434) with code LCF/BQ/AA20/11820047.

REFERENCES

- R. Van Handel, "Stochastic calculus, filtering, and stochastic control," *Course notes*, 2007. [Online]. Available: https://web.math.princeton. edu/\$\sim\$rvan/acm217/ACM217.pdf
- [2] K. Sekimoto, Stochastic energetics. Springer, 2010, vol. 799.
- [3] U. Seifert, "Stochastic thermodynamics, fluctuation theorems and molecular machines," *Reports on progress in physics*, 2012.
- [4] R. Filliger and P. Reimann, "Brownian gyrator: A minimal heat engine on the nanoscale," *Phys. Rev. Lett.*, vol. 99, p. 230602, Dec 2007.
- [5] A. Argun, J. Soni, L. Dabelow, S. Bo, G. Pesce, R. Eichhorn, and G. Volpe, "Experimental realization of a minimal microscopic heat engine," *Phys. Rev. E*, vol. 96, p. 052106, Nov 2017.
- [6] S. Ciliberto, A. Imparato, A. Naert, and M. Tanase, "Statistical properties of the energy exchanged between two heat baths coupled by thermal fluctuations," *Journal of Statistical Mechanics: Theory and Experiment*, vol. 2013, no. 12, p. P12014, dec 2013.
- [7] V. Dotsenko, A. Maciołek, O. Vasilyev, and G. Oshanin, "Twotemperature Langevin dynamics in a parabolic potential," *Phys. Rev. E*, vol. 87, p. 062130, Jun 2013.
- [8] K.-H. Chiang, C.-L. Lee, P.-Y. Lai, and Y.-F. Chen, "Electrical autonomous Brownian gyrator," *Phys. Rev. E*, vol. 96, p. 032123, Sep 2017.
- [9] A. Baldassarri, A. Puglisi, and L. Sesta, "Engineered swift equilibration of a Brownian gyrator," *Phys. Rev. E*, vol. 102, no. 3, p. 030105, 2020.
- [10] O. Movilla Miangolarra, A. Taghvaei, R. Fu, Y. Chen, and T. T. Georgiou, "Energy harvesting from anisotropic fluctuations," *Phys. Rev. E*, vol. 104, p. 044101, Oct 2021.
- [11] O. Movilla Miangolarra, A. Taghvaei, Y. Chen, and T. T. Georgiou, "Geometry of finite-time thermodynamic cycles with anisotropic thermal fluctuations," *IEEE Control Systems Letters*, vol. 6, pp. 3409– 3414, 2022.
- [12] A. Allahverdyan, D. Janzing, and G. Mahler, "Thermodynamic efficiency of information and heat flow," *Journal of Statistical Mechanics Theory and Experiment*, vol. 2009, 07 2009.
- [13] S. A. M. Loos and S. H. L. Klapp, "Irreversibility, heat and information flows induced by non-reciprocal interactions," *New Journal of Physics*, vol. 22, no. 12, p. 123051, dec 2020.
- [14] S. Cerasoli, V. Dotsenko, G. Oshanin, and L. Rondoni, "Asymmetry relations and effective temperatures for biased brownian gyrators," *Phys. Rev. E*, vol. 98, p. 042149, Oct 2018.
- [15] H. C. Fogedby and A. Imparato, "A minimal model of an autonomous thermal motor," *Europhysics Letters*, vol. 119, 2017.
- [16] H. Chang, C.-L. Lee, P.-Y. Lai, and Y.-F. Chen, "Autonomous brownian gyrators: A study on gyrating characteristics," *Phys. Rev. E*, vol. 103, p. 022128, Feb 2021.
- [17] Y. Bae, S. Lee, J. Kim, and H. Jeong, "Inertial effects on the brownian gyrator," *Phys. Rev. E*, vol. 103, p. 032148, Mar 2021.
- [18] E. dos S Nascimento and W. A. M. Morgado, "Stationary properties of a non-markovian brownian gyrator," *Journal of Statistical Mechanics: Theory and Experiment*, vol. 2021, no. 1, p. 013301, jan 2021.
- [19] J. S. Lee, J.-M. Park, and H. Park, "Brownian heat engine with active reservoirs," *Phys. Rev. E*, vol. 102, p. 032116, Sep 2020.
- [20] S. Ciliberto, A. Imparato, A. Naert, and M. Tanase, "Heat flux and entropy produced by thermal fluctuations," *Phys. Rev. Lett.*, vol. 110, p. 180601, Apr 2013.
- [21] I. Abdoli, R. Wittmann, J. M. Brader, J.-U. Sommer, H. Löwen, and A. Sharma, "Tunable brownian magneto heat pump," *Scientific Reports*, vol. 12, no. 1, p. 13405, 2022.
- [22] H. Nyquist, "Thermal agitation of electric charge in conductors," *Phys. Rev.*, vol. 32, pp. 110–113, Jul 1928.
- [23] T. Schmiedl and U. Seifert, "Efficiency at maximum power: An analytically solvable model for stochastic heat engines," *Europhysics Letters*, vol. 81, no. 2, 2007.
- [24] R. Fu, A. Taghvaei, Y. Chen, and T. Georgiou, "Maximal power output of a stochastic thermodynamic engine," *Automatica*, vol. 123, p. 109366, 2021.
- [25] O. Movilla Miangolarra, R. Fu, A. Taghvaei, Y. Chen, and T. T. Georgiou, "Underdamped stochastic thermodynamic engines in contact with a heat bath with arbitrary temperature profile," *Phys. Rev. E*, vol. 103, p. 062103, Jun 2021.
- [26] P. Pietzonka and U. Seifert, "Universal trade-off between power, efficiency, and constancy in steady-state heat engines," *Phys. Rev. Lett.*, vol. 120, p. 190602, May 2018.

- [27] W. Lin, Y.-H. Liao, P.-Y. Lai, and Y. Jun, "Stochastic currents and efficiency in an autonomous heat engine," *Phys. Rev. E*, vol. 106, p. L022106, Aug 2022.
- [28] H. Chang, K.-H. Chiang, Y. Jun, P.-Y. Lai, and Y.-F. Chen, "Generation of virtual potentials by controlled feedback in electric circuit systems," *Phys. Rev. E*, vol. 103, p. 042138, Apr 2021.
- [29] O. Movilla Miangolarra, A. Taghvaei, and T. T. Georgiou, "Minimal entropy production in the presence of anisotropic fluctuations," *arXiv* preprint arXiv:2302.04401, 2023.
- [30] D. F. Blair, "How bacteria sense and swim," Annual review of microbiology, vol. 49, no. 1, pp. 489–520, 1995.
- [31] N. Wadhwa and H. C. Berg, "Bacterial motility: machinery and mechanisms," *Nature reviews microbiology*, vol. 20, no. 3, pp. 161– 173, 2022.
- [32] B. D. Anderson and S. Vongpanitlerd, *Network analysis and synthesis: a modern systems theory approach.* Courier Corporation, 2013.
- [33] V. Belevitch, *Classical network theory*. Holden-day, 1968.
- [34] D. C. Youla and M. Saito, "Interpolation with positive real functions," *Journal of the Franklin Institute*, vol. 284, no. 2, pp. 77–108, 1967.
- [35] J. W. Helton, "The distance of a function to H[∞] in the Poincaré metric; electrical power transfer," *Journal of Functional Analysis*, vol. 38, no. 2, pp. 273–314, 1980.