## STELLAR MERGERS WITH HPX-KOKKOS AND SYCL: Methods of using an Asynchronous Many-Task Runtime System with SYCL

A PREPRINT

**Gregor Daiß** University of Stuttgart

Patrick Diehl<sup>D</sup>, Hartmut Kaiser<sup>D</sup> Louisiana State University

> **Dirk Pflüger** University of Stuttgart

> > May 10, 2023

#### ABSTRACT

Ranging from NVIDIA GPUs to AMD GPUs and Intel GPUs: Given the heterogeneity of available accelerator cards within current supercomputers, portability is a key aspect for modern HPC applications. In Octo-Tiger, an astrophysics application simulating binary star systems and stellar mergers, we rely on Kokkos and its various execution spaces for portable compute kernels. In turn, we use HPX, a distributed task-based runtime system, to coordinate kernel launches, CPU tasks, and communication. This combination allows us to have a fine interleaving between portable CPU/GPU computations and communication, enabling scalability on various supercomputers.

However, for HPX and Kokkos to work together optimally, we need to be able to treat Kokkos kernels as HPX tasks. Otherwise, instead of integrating asynchronous Kokkos kernel launches into HPX's task graph, we would have to actively wait for them with fence commands, which wastes CPU time better spent otherwise. Using an integration layer called HPX-Kokkos, treating Kokkos kernels as tasks already works for some Kokkos execution spaces (like the CUDA one), but not for others (like the SYCL one).

In this work, we started making Octo-Tiger and HPX itself compatible with SYCL. To do so, we introduce numerous software changes most notably an HPX-SYCL integration. This integration allows us to treat SYCL events as HPX tasks, which in turn allows us to better integrate Kokkos by extending the support of HPX-Kokkos to also fully support Kokkos' SYCL execution space.

We show two ways to implement this HPX-SYCL integration and test them using Octo-Tiger and its Kokkos kernels, on both an NVIDIA A100 and an AMD MI100. We find modest, yet noticeable, speedups (1.11x to 1.15x for the relevant configurations) by enabling this integration, even when just running simple single-node scenarios with Octo-Tiger where communication and CPU utilization are not yet an issue. We further find that the integration using event polling within the HPX scheduler works far better than the alternative implementation using SYCL host tasks.

Keywords SYCL, Kokkos, HPX, AMT, GPU, CUDA, HIP, SIMD

#### **1** Introduction

Modern GPU-supercomputers like ANL's Aurora, NERSC's Perlmutter and ORNL's Frontier contain thousands of compute nodes each, but use different GPUs, ranging from NVIDIA® GPUs to AMD® GPUs and Intel<sup>®</sup> GPUs. Developing portable High-Performance-Computing (HPC) applications for these kinds of systems requires both compute kernels that can efficiently target all these different GPUs (and ideally still work well on CPUs), as well as efficient communication and work scheduling to avoid bottlenecks when scaling to more GPU nodes, enabling distributed scalability. In Octo-Tiger, an C++ astrophysics code used to simulate binary star systems and stellar mergers [21], we address this by using a combination of Kokkos [27] and the C++ standard library for parallelism and concurrency (HPX) [16]. With Kokkos, we can write portable compute kernels running on both CPU and GPU thanks to the various memory and execution spaces within. We further use HPX, a distributed asynchronous many-task runtime system, to express dependencies between kernels with HPX futures, call methods on remote compute nodes, overlap communication and computation, and ultimately scale to thousands of compute nodes on machines like CSCS's Piz Daint [6] or ORNL's Summit [10].

In previous work, we integrated Kokkos with HPX, allowing us to obtain HPX futures for asynchronous Kokkos kernel launches and deep copies, thus embedding them into the HPX task graph seamlessly [7]. With this integration, we do not need to explicitly synchronize the GPU when we need the results on the host. Instead, we simply create a continuation for the respective HPX futures, using the results automatically when they are available (for instance, post-processing on the host or communication).

However, this HPX-Kokkos integration only works for some Kokkos execution spaces (the CUDA<sup>®</sup>, HIP and HPX execution spaces to be precise). For it to function, there needs to be a deeper integration between HPX and the respective underlying API, allowing us to obtain an HPX future for asynchronous API calls (for example for cudaLaunchKernel).

On unsupported execution spaces, the HPX-Kokkos integration has to wait (fence) for the GPU results to arrive first and then return a ready dummy future (for compatibility, even though at this point it is not asynchronous anymore). This wastes CPU time, as the wait is actively blocking the CPU thread calling it until the GPU kernel and associated memory copies are done, which in turn delays other CPU tasks such as communication or working on more GPU kernel launches. Notably, Kokkos already contains a SYCL<sup>™</sup> execution space to support Intel GPUs, however, it is not yet supported by HPX-Kokkos.

In this work, we address this by introducing an **HPX-SYCL** integration, therefore extending the number of supported execution spaces of HPX-Kokkos by the SYCL execution space and test it and its performance with OctoTiger on both NVIDIA and AMD GPUs (as we lack access to current Intel GPUs).

Of course, this integration also allows using SYCL and HPX together without using Kokkos, as it makes the HPX task graph aware of asynchronous SYCL operations. This allows a user to, for instance, define an entire graph of operations with SYCL as usual, but in the end also to get one HPX future for the final result, which can be used to asynchronously schedule communication, or arbitrary other CPU tasks, with an HPX continuation.

We investigate two alternative methods of implementing this HPX-SYCL integration: SYCL already contains a way to asynchronously schedule CPU work within its own graph using host tasks depending on SYCL events. One way to integrate HPX and SYCL is to directly use such a SYCL host\_task to set an associated HPX future to the ready state once the events it depends on are completed. However, we also show an additional way of integrating the frameworks which does not rely on these SYCL host tasks and instead uses event polling implemented within the HPX scheduler, as we found that this vastly outperforms the host\_task alternative.

Therefore, the contributions of this work are as follows:

- 1. We added an HPX-SYCL integration.
- 2. We made Octo-Tiger compatible with SYCL, using the Kokkos SYCL execution space and our HPX-SYCL integration. This required additional modifications in other repositories (and adaptations within Octo-Tiger itself).
- 3. We collected runtime data using Octo-Tiger on an AMD MI100 and an NVIDIA A100, using not only the SYCL execution space, but also the same Kokkos compute kernels running on the respective native execution spaces (CUDA and HIP), as well as their predecessor kernels which are implemented in pure CUDA and HIP. We collected some of this data with the HPX-SYCL integration turned on, and other data with it turned off.

These contributions yield multiple benefits: Octo-Tiger users benefit from an additional Kokkos execution space being fully available (asynchronous instead of blocking), potentially allowing it to run on Intel GPUs and Aurora in the future. HPX application developers benefit from the HPX-SYCL integration because of the ability to fully incorporate SYCL into their own applications (either by using the Kokkos SYCL execution space and HPX-Kokkos or by using pure SYCL). Although combining HPX with pure SYCL might seem like an odd combination at first, since both frameworks include task-based capabilities, they can actually complement each other well, with SYCL taking care of performance-portable compute kernels and the data dependencies between them, and HPX taking care of synchronizing the results via futures and distributing the application onto multiple compute nodes.

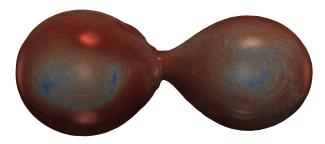


Figure 1: Snapshot of a double white dwarf merger with Octo-Tiger. Between the two stars, an aggregation belt is formed and mass from the smaller right star is transferred to the larger star on the left. The color shows the velocity magnitude of the stream, with red being high velocities.

In turn, SYCL application developers seeking to add distributed capabilities to their applications may benefit by having HPX as a viable alternative to pure MPI (or frameworks like Celerity [26]).

The remainder of the work is structured as follows: As we focus on Octo-Tiger as a motivating example, we first introduce Octo-Tiger and its software dependencies (no-tably HPX and Kokkos) as well as its execution model in the next section. Subsequently, in Section 3, we focus on SYCL and the required software additions (notably the HPX-SYCL integration) to make it work asynchronously with HPX, HPX-Kokkos and, thus, with Octo-Tiger. We then benchmark and test this integration with Octo-Tiger in Section 4. In Section 5 we outline related work. Finally, we finish with a conclusion and ideas for future work in Section 6.

## 2 Real-World Application as a Benchmark: Octo-Tiger

The application driving our development efforts in this work is Octo-Tiger, as we aim to run it on the Kokkos SYCL execution space. Octo-Tiger, itself, benefits from the work shown here by gaining an additional execution space, allowing it to target a wider range of platforms in the future.

Octo-Tiger is also an ideal benchmark to test integrations like the HPX-SYCL one planned here, due to the tight interleaving of GPU and CPU work. Even in small, singlenode scenarios, we launch thousands of GPU compute kernels each time step, tightly interleaved with CPU preand post-processing. Furthermore, it still contains CUDA and HIP kernels for the main solvers, allowing us to compare performance using multiple backends.

In the following, we introduce Octo-Tiger and briefly outline its solvers, data structure and required software dependencies. Afterward, we describe its execution model, based on all the required software, in more detail.

#### 2.1 Octo-Tiger: Scientific Application, Data-Structure and Solvers

Octo-Tiger is a C++ astrophysics code, used to study binary star systems and their eventual outcomes, such as stellar mergers [21]. These star systems contain two stars, bound together by gravity. When close enough, they interact by slowly exchanging mass. This can either be a stable transfer, occurring over millions of years, or on unstable one which will disrupt one of the stars. Depending on the system, this can lead to various outcomes, ranging from a Type Ia supernovae, to the formation of another star. Figure 1 shows a snapshot of a binary-star simulation done with Octo-Tiger at a point where there's visible mass transfer occurring. In the past, Octo-Tiger was already used to investigate R Coronae Borealis stars [24] and the merger of bipolytropic stars [15].

The stars are modeled as self-gravitating astrophysical fluids, using the inviscid Navier-Stokes equation and Newtonian gravity. Hence, Octo-Tiger contains two coupled solvers: A hydrodynamics solver using finite volumes and a gravity solver [20] using the fast-multipole-method (FMM). These solvers operate on a 3D grid. Octo-Tiger uses adaptive mesh refinement, maximizing the refinement for the area of interest, which usually is the atmosphere between the stars. The data structure utilized for this is an adaptive octree. For efficiency, instead of having just one cell per tree-node, we use an entire sub-grid of cells per tree-node. The size of these sub-grids is configurable at compile time, but the default we use is  $8 \times 8 \times 8$ giving us 512 per sub-grid (as larger sub-grids have adverse effects regarding adaptivity, data-distribution, and FMM performance as the FMM uses the tree-structure for approximations).

Highlighting its portability, Octo-Tiger was previously used on supercomputers such as NERSC's Cori [13], Piz Daint [6] and ORNL's Summit [10]. Recently, we began to target NERSC's Perlmutter and Riken's Supercomputer Fugaku. It achieves this portability by using a mixture of HPX, Kokkos and other frameworks as will be outlined in the next section.

#### 2.2 Octo-Tiger's Software-Stack

#### 2.2.1 Tasks and Distributed Computing with HPX

HPX is an Asynchronous Many-Task Runtime system (AMT) [16]. It is itself implemented in C++, and also implements all C++ 20 APIs regarding parallelism and concurrency (including for example functionality like hpx::mutex). With HPX, we can build an explicit task graph using HPX futures. Asynchronous operations return futures, which can be chained together using continuations to form such a graph. This way, subsequent work and communication is triggered automatically whenever a task finishes. HPX also works in distributed scenarios, allowing us to call functions on remote components asynchronously, getting futures in return. Once their respec-

tive task dependencies are fulfilled, the HPX tasks within this task graph are executed by a pool of HPX worker threads (each task by a single worker), with us usually using one worker thread per available CPU core. This means, while we may have a lot of tasks available, we just have a few worker threads executing them over time.

Octo-Tiger is built entirely upon HPX, using the task-based programming framework for efficient tree-traversals and for distributed computing. To this end, each of the aforementioned sub-grids in the octree is a HPX component. This component contains all required data for its sub-grid and communicates with other sub-grids using remote function calls (via HPX) and HPX channels to fill its ghost layers and coordinate computing. This makes each sub-grid as self-contained unit for computing, easing distribution.

Consequently, all compute kernels only operate on one sub-grid (and its ghost layers) at a time. However, we can usually invoke the compute kernels concurrently for different sub-grids.

# 2.2.2 Portable Compute Kernel with Kokkos and HPX-Kokkos

Octo-Tiger's compute kernels themselves were originally written for single-core execution, with multiple kernels usually running at the same time for different sub-grids. Over time, they were ported to support Vc [19, 22], CUDA and HIP. To unify these separate kernels, we finally settled on Kokkos. Kokkos implements a programming model for developing portable kernels [27]. It contains multiple execution and memory spaces, allowing us to run kernels on various devices (such as AMD and NVIDIA GPUs). Kokkos also already includes an experimental SYCL execution and memory space, allowing its users to target Intel GPUs.

Moreover, Kokkos is tightly integrated with HPX: Both an HPX execution space (using HPX worker threads to execute a Kokkos kernel) and an HPX-Kokkos integration layer exist, the latter allows returning futures for Kokkos kernels running on supported execution spaces (the CUDA, HIP and HPX execution space) [7]. With the HPX-SYCL integration introduced in this work, the list of supported execution spaces now also includes the SYCL execution space (as HPX-Kokkos directly utilizes the get\_future functionality developed in this work).

## 2.2.3 SIMD - Kokkos SIMD and

std::experimental::simd

Kokkos kernels allow using explicit SIMD vectorization with C++ types [23]. In our own kernels, we use this with the Kokkos SIMD types<sup>1</sup>, enabling us to instantiate the types with, for example, AVX512 types when compiling for CPUs and scalar double types when compiling for GPUs. The same implementation also works using std::experimental::simd on various CPUs. In previous work, we investigated the performance difference between these two type libraries and added SVE types [9] for Fujitsu A64FX<sup>TM</sup> CPUs.

#### 2.2.4 Work Aggregation and Memory Optimizations - CPPuddle

Given the small, default size of the sub-grids with 512 cells each, and the fact that the compute kernels only work on one sub-grid at a time, the workload per compute kernel is of essential importance for our GPU performance. Invoking just one such kernel is too little work to even come close to fully utilize a GPU. As new sub-grids might be created over the duration of the simulation and old ones may be deleted or migrated (all depending on the adaptive mesh refinement as the simulation evolves), a static work aggregation approach (defining sets of sub-grids to always be executed as one kernel) would not work well for Octo-Tiger either.

Short of increasing the size of the sub-grids itself (negatively impacting refinement), there are two ways of dealing with this: We can either rely on executing enough GPU kernels concurrently (using multiple GPU executors) or dynamically aggregate kernels as they are scheduled, depending on the load of the GPU. For dynamic aggregation, we introduced work aggregation executors in Octo-Tiger [8]. As these can be used in other HPX applications, we extracted them into another software dependency, CPPuddle. This library also contains memory pools for device-side buffers, which proved to be handy when running the same task repeatedly for different subgrids. If the underlying GPU executor is currently busy, these aggregation executors will start to bunch up compatible kernels (usually the same kernel but running on a different sub-grid) as they are being scheduled. These will be launched as one larger kernel when either an user-defined maximum number of aggregated kernels is reached or the underlying GPU executor becomes idle and can work on it immediately. For more details we refer to [8].

#### 2.2.5 Other Dependencies

Octo-Tiger uses some other dependencies, such as HDF5 and Silo, for the input and output files. Dependencies like HWLOC and Boost are also indirectly included in HPX. Also, there are some older parts of Octo-Tiger that still use Vc, however, we are in the process of removing those since we deprecated the Vc support within Octo-Tiger in favor of using Kokkos kernels with explicit SIMD types.

#### 2.3 Octo-Tiger's Execution Model

During solver iterations, for instance with the gravity solver, Octo-Tiger traverses the oct-tree that contains its grid-structure. To do so, we simply call the methods executing the solver of neighboring (or child) tree-nodes. Thanks to HPX, it does not matter whether they are actually located on the current compute node or a remote

<sup>&</sup>lt;sup>1</sup>https://github.com/kokkos/simd-math

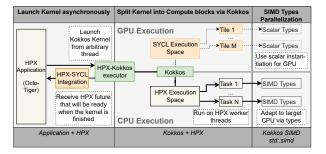


Figure 2: Octo-Tiger's execution model, adapted from [9] for the SYCL integration and associated execution space.

node, as each tree-node is an HPX component. Calling these methods via HPX returns futures, which we can use to chain dependent tasks together. For example, we can first collect the data from neighboring tree-nodes to fill the ghost layer of the current node, using the associated future to chain an asynchronous Kokkos kernel launch.

In turn, the compute kernels work on the sub-grid of the current tree-node and its ghost layer. The Kokkos kernel itself is launched asynchronously using HPX-Kokkos, giving us yet another future. Each kernel is executed on either a CPU execution space, usually the Kokkos HPX execution space which splits the kernel into HPX tasks that will be executed by one or more of the worker threads, or a GPU execution space, such as the Kokkos CUDA execution space. Depending on the execution location, we instantiate the appropriate SIMD types within the kernel, either with scalar types on GPUs or types using the appropriate SIMD instructions on CPUs to make use of SIMD operations and masks. We outline this execution model, and where to plug in the HPX-SYCL integration, in Figure 2. Of course, we could already use the Kokkos SYCL execution space without any further integration, albeit only synchronously. However, to make the whole machinery described above work with SYCL as it does with the supported execution spaces, we need HPX-Kokkos to be able to return a future for the underlying SYCL kernel, hence we need the HPX-SYCL integration. Otherwise, the asynchronous creation of the task graph using the futures would become synchronous, impacting the overall performance.

Lastly, also part of Octo-Tiger's execution model but not shown in this figure: We usually use a pre-allocated pool of GPU executors, each being able to work on GPU data-transfers/kernels independently. We can either use only one of those (disabling concurrent GPU kernels altogether) or up to 128 (theoretically more are possible but yield no further benefits). As working on one sub-grid at a time might not be enough work to fully utilize some devices, even given concurrent GPU kernels, we further employ the aforementioned dynamic work aggregation by using the aggregation executors that can dynamically aggregate kernel launches of the same kernel on different sub-grids. As shown in [8], this is beneficial on NVIDIA A100 GPUs and crucial on AMD MI100 GPUs.

# **3** Integrating SYCL with HPX and Octo-Tiger

In this section, we describe how we integrated SYCL with HPX, HPX-Kokkos, and ultimately, Octo-Tiger. We start with a short SYCL introduction before moving to the actual integrations in the following subsections. There, we first cover the two variations of HPX-SYCL integrations that we tested and afterward the changes to Octo-Tiger and its other dependencies.

#### 3.1 SYCL

SYCL, a single source embedded domain-specific language (eDSL) aligned with the C++ 17 standard, provides high-level abstractions for various acceleration cards and other devices. The SYCL specification is handled by the Khronos group, and various implementations are available, for instance Compute  $CPP^{TM}$  which is developed by Codeplay Software. hipSYCL (currently in the process of being renamed into Open SYCL) is developed at the University of Heidelberg [1] and supports all CPU architectures using OpenMP and Intel GPUs using Level Zero; AMD GPUs using ROCm; and NVIDIA GPUs using CUDA. DPC++ is part of Intel OneAPI and supports Intel CPUs using OpenCL and Intel GPUs using Level Zero or OpenCL; AMD GPUs using AMD ROCm<sup>™</sup>; and NVIDIA GPUs using CUDA. It is notable that hipSYCL and DPC++ are the only implementations supporting all three GPU architectures. triSYCL is developed by Xilinx and supports Intel and AMD CPUs using OpenMP or Intel Thread Building Blocks (TBB) and ARM CPUs using OpenMP. In addition, Xilinx FPGAs are supported using OpenCL. For our purposes, we require at least a SYCL implementation that supports the SYCL 2020 specification [12]. Specifically, we need support for USM and in\_ order queues. Support for SYCL host tasks is actually optional, as only one of our integration implementations relies on it. As Kokkos uses various OneAPI-specific extensions in its SYCL execution space, we focus on DPC++ in the rest of the paper. However, we also tested the HPX-SYCL integration itself with hipSYCL.

#### 3.2 HPX-SYCL Integration

Here, we take a closer look at the HPX-SYCL integration. In its most basic form, what we need is the functionality to create HPX futures from SYCL events. If an event is not yet complete, the associated future should not be ready. Once the event is completed, and thus all SYCL operations required for this event are complete, the HPX future should eventually become ready, and thus trigger all subsequent tasks depending on this future. The creation of this future needs to be low-overhead and completely nonblocking as otherwise we lose the advantage gained by having asynchronous SYCL kernel launches.

#### Listing 1: Using the basic HPX-SYCL integration.

```
sycl::event event = queue.submit([&](sycl::handler& h) {
     /* insert SYCL dependencies */
     h.parallel_for(num_items, [=](auto i) {
                /* insert numeric code here */ });/
}):
// Call HPX-SYCL integration
hpx::future<void> my_future =
  hpx::sycl::experimental::detail::get_future(event);
  Add task to be executed once the event is done
hpx::future<void> continuation_future =
  my_future.then([&continuation_triggered](auto&& fut) {
     /* insert CPU work/communication/post-processing */
   });
/* Suspend the current HPX task if kernel and continuation
are not yet done. This does not block the worker thread,
it merely moves to work on another available task*/
continuation_future.get()
```

There are two distinct ways to implement this: We can either use SYCL host tasks directly or implement an event polling scheme within the HPX scheduler.

#### 3.2.1 Integration using SYCL Host Tasks

SYCL itself allows creating host tasks that depend on SYCL events. Once the required events enter the status info::event\_command\_status::complete, the host\_task is triggered and executed on the CPU by a thread managed by the SYCL runtime. This SYCL host\_task may include arbitrary C++ code, hence we can use it to trigger an HPX future. Essentially, given a SYCL event, we simply need to create a future that is not yet ready. By setting the internal future data, we can set the future to the ready state, automatically triggering all potential continuations defined by the user. Hence, we use the host\_task as a sort of callback that will set this internal future data when triggered.

This is the simplest form of integration. However, it comes with the downside of having to rely on the SYCL runtime to handle the execution of these asynchronous host tasks efficiently. Therefore, this method may come with great overhead (as all CPU cores should be busy with HPX worker threads already). Nevertheless, we include this method here, as it seems to be the most straightforward way to achieve the integration. However, in the results, we show that (at least for Octo-Tiger) it is not a viable solution due to the aforementioned overhead.

#### 3.2.2 Integration via Event Polling

Instead of using SYCL host tasks, we can make use of HPX runtime itself here. As we already have the HPX scheduler that is repeatedly called by worker threads in between tasks (to get a new task), we can use it to poll SYCL events periodically, and, depending on the execution status of the events, trigger associated callbacks. When we want a future for a given SYCL event, we sim-

ply construct a future (not ready yet) and create a struct that contains the event and a callback lambda that sets the data of the future when it is executed (again, turning the future ready and triggering potential continuations). We add this event\_callback struct to the scheduler. To keep the overhead low, we use an ConcurrentQueue for this as HPX already provides this data-structure. Using this, all threads can add their own event\_callbacks for different events without unnecessary locking.

The polling function that is called by the scheduler is a different matter: This will be executed by only one thread at a time. That being said, other threads trying to enter will not wait on the mutex, but instead return immediately, as it is enough for one thread to do the polling at a time so other threads trying to poll might as well work on other tasks (as there will always be another thread visiting eventually as long as the HPX runtime is alive). The thread executing the poll function tries to get all events from the concurrent queue and checks each one for completion. If completed, the associated callback is executed. If not, the event\_callback is moved to a vector to be polled again at a later visit (inside the poll function, all events of the vector are polled once as well). This way, an HPX future for a completed SYCL event will be ready eventually, without ever having to call any blocking methods such as the event wait() method. Instead, we merely have to poll the events in-between other tasks which is handled automatically by our integration inside the scheduler. This procedure is exemplified for one future in Figure 3. In Listing 1 is an example of how this functionality can be used.

In case we need a future for an in\_order SYCL queue without having any SYCL event available, we provide an overload for get\_future that inserts a dummy SYCL single\_task and uses its SYCL event to get a future. It is checked that the queue is in\_order as only in this case the dummy kernel will be executed after all previous operations submitted to the queue, allowing us to use this future to check if previously submitted commands are done even if we do not have their events anymore (as can be the case when those commands are submitted inside an external library).

We implemented this integration (see pull request<sup>2</sup>) and initially tested it with DPC++ and with hipSYCL using some basic vector add and stream examples. For it to work, the first hurdle was compiling HPX with the respective SYCL implementation. For DPC++, we simply had to pass the -fsycl flag for the SYCL-related source files (such as tests and the source files that implement the event polling) and -fno-sycl for all other files. Our initial attempt to do the same with hipSYCL's syclcc wrapper failed. Here, we use hipSYCL's CMake integration instead, which worked out-of-the-box.

However, for the integration to work properly, the hipSYCL default configuration needs to be considered. First, the hipSYCL runtime needs to be kept alive. Without this, the entire SYCL runtime might be created and destroyed inside the poll function if there are no other SYCL objects alive at this point, as the poll function creates a temporary event\_callback (containing a SYCL event), which would cause re-creation of the hipSYCL runtime. Second, one must ensure the kernels are actually being launched: hipSYCL's default scheduler supports automatic work distribution across multiple devices, causing it to potentially delay launching a kernel since we will never wait on either the event or the command queue.

Both issues can be addressed simply by properly configuring hipSYCL for this usage, as the behavior can be oriented with the appropriate environment variables. We can set the scheduler to the direct one, directly launching any kernel/command, with HIPSYCL\_RT\_ SCHEDULER=direct and make sure that the hipSYCL runtime remains alive with HIPSYCL\_PERSISTENT\_RUNTIME=1. However, to be certain that the user does not need to remember setting these, we added an extra command queue inside the HPX scheduler, keeping the runtime alive as long as the HPX runtime itself is alive. Furthermore, we can use this queue to trigger the flush method inside hipSYCL to make the integration work with its default scheduler as well.

#### 3.2.3 HPX SYCL Executor

On top of this basic get\_future integration, we added a SYCL HPX executor. This executor wraps an in\_ order SYCL command queue and allows the dispatch of function calls by wrapping them in either hpx::async (two-way execution, which means that it returns an hpx::future) or hpx::apply (one-way execution without a future). This executor only accepts SYCL queue member functions and passes them directly to the underlying SYCL queue (eliminating the need to manually obtain the future for these calls). This is done mostly for user convenience. It also brings parity of features with the

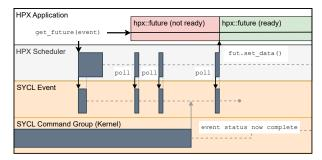


Figure 3: Outline of how the event polling works. The poll function is triggered by in between other tasks. The HPX future will become ready once the associated SYCL event is complete and the next poll detects it. Setting the future to ready will automatically trigger any potential HPX continuations.

CUDA and HIP executors within HPX that also support hpx::async and hpx::apply. In fact, we use an in\_order command queue for the SYCL executor to keep the behavior the same as for these other executors.

Like the basic integration described in the last section, this executor also needed some adaptations when compiled with specific SYCL implementations. This time, we needed to adapt it for DPC++, as picking the correct member function overloads here requires taking into account the internal code location parameter DPC++ uses (requiring additional overloads taking this parameter into account when compilation with DPC++ is detected).

#### 3.2.4 Differences to other HPX GPU Executors

HPX also contains a CUDA executor (which doubles as a HIP executor when compiled with hipcc). This executor also supports event polling (and, of course, hpx::async and hpx::apply). It also supports using CUDA callback functions directly. In fact, we used this executor as a blueprint for implementing the SYCL executor and the event polling SYCL integration. However, there are some differences: In addition to getting everything compiled with SYCL and changing the SYCL API calls, the SYCL executor (and integration) need to work with different SYCL implementations and thus need additional logic to adapt to this (as with the aforementioned workarounds where we had to adapt to hipSYCL or DPC++). Furthermore, we cannot implement an event pool such as the one that the CUDA executor uses, as SYCL itself lacks the functionality to make use of our own events in calls (which would allow us to reuse events, avoiding potentially expensive constructions and destructions). Here, we have to simply use whatever events the SYCL queue is returning, and hope the utilized SYCL implementation is using event pooling internally to reduce the required overhead. On the one hand, this is beneficial when the utilized SYCL runtime actually supports this, as it frees us from implementing it ourselves: In fact, hipSYCL has event pooling for CUDA and HIP events as of release 0.9.3. On

<sup>&</sup>lt;sup>2</sup>https://github.com/STEllAR-GROUP/hpx/pull/ 6085

the other hand, in the case where the runtime does not support event pools, we have no way of adding our own within HPX.

#### 3.3 Additional Software Changes

To get Octo-Tiger working with SYCL, we need more software additions.

#### 3.3.1 HPX-Kokkos

First, we need to modify HPX-Kokkos itself (see pull request<sup>3</sup>). As mentioned, HPX-Kokkos can return HPX futures for Kokkos kernel launches, but only for supported execution spaces. Hence, we need to add the SYCLexecution space to this list of supported spaces. This requires adding overloads, calling the correct get\_future method from HPX instead of fencing and returning a dummy future which is the default behavior for unsupported execution spaces. To do so, we need to hook into the basic HPX-SYCL integration described in Section 3.2.3, simply by mapping the get\_future call here to the one described there. We also need to correctly construct the HPX-Kokkos SYCL executor instances. Not to be confused with the HPX-SYCL executor mentioned above, such an executor is merely a wrapper around a Kokkos SYCL execution space. To keep the behavior the same as for other Kokkos execution spaces, we use an in\_ order command queue to construct each SYCL execution space. Lastly, we add an additional overload for deep\_ copy\_async which directly uses the SYCL event from the memcpy to get the associated future.

#### 3.3.2 CPPuddle

Furthermore, we need to modify CPPuddle (see pull request<sup>4</sup>). Octo-Tiger uses CPPuddle to manage device memory pools to avoid unnecessary allocations by reusing old allocations that are no longer in use. This is handy for repeated GPU tasks that require similarly sized input buffers. Here, we merely need to add the appropriate allocators to get the device/host memory pools using SYCL USM mallocs.

#### 3.3.3 Octo-Tiger

Finally, Octo-Tiger itself requires some modifications before being able to work with SYCL (see pull request<sup>5</sup>). Here, we switch to the appropriate HPX-Kokkos executor (using the Kokkos SYCL execution space underneath) and the CPPuddle allocators using SYCL USM memory. However, when running Octo-Tiger's standard test suite, we still noticed the results being off when running with SYCL. Using the SYCL math functions over the std ones (*i.e.* using sycl::sqrt instead of std::sqrt) fixed this issue.

#### 3.3.4 Kokkos

While not necessarily required to get Octo-Tiger working with SYCL, we also experimented with some changes to Kokkos. First, since we are using in\_order queues, we noticed that we can remove some barriers within the SYCL execution space in Kokkos. Moreover, to use the Kokkos SYCL execution space on AMD GPUs, we needed to make some modifications to the Kokkos CMake configuration to correctly pass the arguments. These changes are not yet upstreamed as we want to refine and test them further first. However, both the patch removing some of the fences is available<sup>6</sup> as is the other one<sup>7</sup> enabling Kokkos builds with AMD GPUs.

#### 4 **Results**

Here, we evaluate the performance impact of our software changes and additions introduced in Section 3. First, we introduce the test setup, specifically we introduce the utilized Octo-Tiger scenario, hardware and software versions. Then we cover the parameters and patches used in our experiments and follow with the performance tests.

#### 4.1 Test Setup

#### 4.1.1 Scenario and Hardware:

As a benchmark scenario, we choose the Sedov-Taylor blast wave. This scenario is one of the benchmarks originally used to verify Octo-Tiger's output. It only uses the hydrodynamic solver and has an analytical solution, making it ideal for testing codes like Octo-Tiger. For our purposes, being limited to the hydrodynamic solver is useful, since this is the module that currently fully supports the dynamic work aggregation. This allows us to finely tune the size of the compute kernels launched (by bunching up sub-grids while the GPU executor is busy and launching them as one kernel once said executor is done with previous work). Hence, we can more easily take a look at the overheads of our integration for differently sized kernels. The support within the gravity solver for this kind of work aggregation is not yet complete, causing us to rely on the hydro-only scenario.

The computational effort required for this scenario is as follows: It includes 512 leaf sub-grids, resulting in 262144 cells overall. Per time-step we call 15 GPU kernels per leaf sub-grid, giving us 7680 GPU kernel calls per time-step overall (with 15360 CPU-GPU data-transfers).

<sup>&</sup>lt;sup>3</sup>https://github.com/STEllAR-GROUP/hpx-kokkos/ pull/13

<sup>&</sup>lt;sup>4</sup>https://github.com/SC-SGS/CPPuddle/pull/15

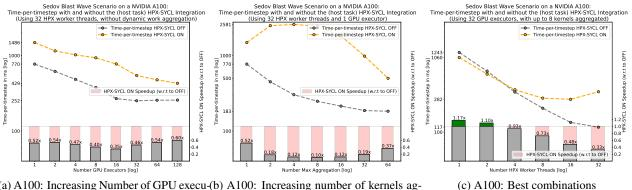
<sup>&</sup>lt;sup>5</sup>https://github.com/STEllAR-GROUP/octotiger/ pull/432

<sup>&</sup>lt;sup>6</sup>https://github.com/STEllAR-GROUP/

OctoTigerBuildChain/blob/sycl\_toolchain/kokkos\_ sycl\_less\_fencing.patch

<sup>&</sup>lt;sup>7</sup>https://github.com/STEllAR-GROUP/

OctoTigerBuildChain/blob/sycl\_toolchain\_hip/kokkos\_hip\_arch.patch



(a) A100: Increasing Number of GPU execu-(b) A100: Increasing number of kernels agtors gregated

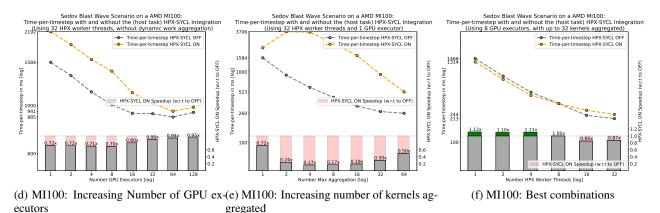


Figure 4: Runs with the SYCL-Integration (host task version) turned on (orange) and turned off (gray). In 4a and 4d we do not use the dynamic work aggregation and instead only increase the number of GPU executors. In 4b and 4e we only use one executor, but increase the maximum number of kernels aggregated into one kernel launch. In 4c and 4f we see the best combinations. The Kokkos optimization patch is applied to all runs.

This assumes we have the dynamic work aggregation described above turned off and further highlights why we need it within the hydro module in the first place. The measured runtime per time-step is the average over 15 time-steps, and we use double precision for all simulations. The best compute time reached for this exact scenario (on the same hardware) in previous work was 86.6 ms on an NVIDIA<sup>®</sup> A100 [8]. This runtime includes not just all GPU kernels, but also things like CPU-GPU datatransfers, post-processing on the CPU, scheduling of the GPU kernels, determination of the time-step size and notably, all logic required for the work aggregation. Hence, it is a scenario that tries to run a large amount of small kernels, with the GPU busy running them and the CPU busy scheduling and potentially aggregating them.

We run this scenario on two nodes: The first node contains a NVIDIA A100 GPU, and an Intel<sup>®</sup> Xeon<sup>®</sup> Platinum 8358 CPU. The second node contains an AMD MI100 GPU and an AMD EPYC<sup>TM</sup> 7H12 CPU. We use 32 HPX worker threads on both CPUs to keep the runs more comparable to each other (by thus limiting HPX to 32 CPU cores on both machines). The software versions (*git com*- *mits*) we use can be found in Table 1. In particular, we use DPC++ (OneAPI) as a compiler and SYCL implementation, since the Kokkos SYCL execution space makes use of OneAPI extensions such as sycl\_ext\_oneapi\_enqueue\_barrier and sycl\_ext\_intel\_usm\_address\_spaces.

#### 4.1.2 Parameters and Configurations:

We run Octo-Tiger in multiple software configurations by applying patches to its dependencies.

The first patch<sup>8</sup> simply turns off the HPX-SYCL integration within HPX to allow us to judge its benefits. To make everything compile correctly, the interface needs to stay the same, hence return an HPX future for a given SYCL event. With the patch to turn off the integration, HPX waits for the SYCL event and only then returns a ready future via hpx::make\_ready\_future(), effectively turning it from an asynchronous operation to a synchronous one.

<sup>&</sup>lt;sup>8</sup>https://github.com/STEllAR-GROUP/

OctoTigerBuildChain/blob/sycl\_toolchain/remove\_ hpx\_sycl\_integration.patch

Boost	1.75.0	HWLOC	2.7.1
HDF5	1.8.12	Silo	4.10.2
Kokkos	$23a5e94^{1}$	HPX-Kokkos	6f6b655 <sup>2</sup>
JEMALLOC	5.2.1	HPX	$5641895^3$
CPPuddle	969902 $f^4$	Octo-Tiger	e969470 <sup>5</sup>
ROCm	5.2.0	CUDA	11.7
DPC++/Intel OneAPI	44c6437684d6		

Table 1: Software versions used in the experiments. As we use multiple experimental pull requests, we added the exact git commits and associated PRs.

1 part of https://github.com/kokkos/kokkos/pull/5628

2 part of https://github.com/STEllAR-GROUP/hpx-kokkos/pull/13

3 part of https://github.com/STEllAR-GROUP/hpx/pull/6085

4 part of https://github.com/SC-SGS/CPPuddle/pull/15

5 part of https://github.com/STEllAR-GROUP/octotiger/pull/432

By default, this patch is not applied for the following tests, unless stated otherwise (HPX-SYCL OFF).

The second patch contains the Kokkos optimizations mentioned previously. In early tests of our integration we found that the Kokkos SYCL backend contains multiple barriers (sycl\_ext\_oneapi\_enqueue\_barrier), reducing the benefits we gain with our integration. Fortunately, we also found that we can get rid of some of those barriers when using in\_order queues, as this queue property already enforces the same kind of ordering. By default, this patch is applied for the following tests unless stated otherwise.

The third change we apply is switching between the host\_task based HPX-SYCL integration and the event polling based integration. This is done at compile time within HPX-Kokkos, as this is the point where we call the basic get\_future functionality. Depending on the configuration here, we either call the event polling version or the host\_task version.

Other parameters we consider are the number of HPX worker threads, the number of GPU executors, and the maximum number of GPU kernels that may be aggregated together by one executor. Firstly, the number of HPX worker threads defines how many overall CPU threads are working on the available HPX tasks, thus this parameter effectively steers how many CPU cores are used by HPX. Secondly, the number of GPU executors steers the number of concurrent GPU kernels/data-transfers that are possible. Lastly, the maximum number of aggregated GPU kernels requires a more detailed explanation: When we encounter a kernel that is compatible for aggregation (as marked by the programmer), we suspend the current task and wait for other threads to hit the same kernel on different sub-grids. We then launch all of them as one bigger, aggregated kernel if we either hit a maximum number of tasks encountering the kernel (this is the maximum aggregation parameter), or if the underlying GPU executor becomes idle which may trigger the aggregated kernel to launch sooner (avoiding deadlocks caused by odd numbers of sub-grids). This aggregation increases the size

of the actual kernels running on the GPU, thus avoiding starving the GPU with numerous but tiny compute kernels, and decreases the load on the GPU runtime as we need fewer overall API calls.

The dynamic work aggregation also influences how often the get\_future functionality is called. For each leaf subgrid we run five separate GPU kernels before we have to transfer the results back to the host for post-processing and communicating them to the neighbors.

With the work aggregation turned on (*i.e.* a maximum larger than one kernel), we have one additional get\_future call at the beginning of the first sub-grid encountered when aggregating (as this future is used internally by the aggregation executor to notice when the GPU stream it uses becomes idle). However, this is only done once per aggregated kernel.

The other get\_future call is to communicate the results of the aggregated kernel. This means that we effectively decrease the number calls to our HPX-SYCL integration when going beyond a maximum of two aggregated kernels.

#### 4.2 Performance Tests

For our first two performance tests, we run Octo-Tiger with the HPX-SYCL integration turned on (using host tasks for the first test and event polling for the second test), and then run it again with the HPX patch that disables the integration altogether for comparison. Afterward, we look at the performance with and without our experimental Kokkos optimizations mentioned in Section 3.3.4. Finally, we take a short look at how the performance of these Kokkos SYCL runs relate to the same runs using the Kokkos CUDA/HIP execution spaces and the native CUDA/HIP kernels still within Octo-Tiger.

#### 4.2.1 Test 1 - Performance Impact of the Host Task Based HPX-SYCL Integration

For our first test, we take a look at the host\_task version of our integration as described in Section 3.2.1. We run the Sedov Blast Wave scenario with and without the integration turned on. The results can be found in Figure 4. As we will do in the following tests, we usually look at three different configurations: For the first graph (4a), the number of HPX worker threads (and thus CPU cores used by HPX) were fixed to 32 and the dynamic work aggregation was disabled. We then increase the number of GPU executors until we reach 128. This way we can see the effects of multiple CPU cores trying to use the integration on a varying number of SYCL command queues (as each GPU executor contains one underlying in\_order SYCL command queue).

In the second graph (4b), we use only one GPU executor, but enable the dynamic work aggregation. This allows the aggregation of up to 64 kernels into one larger aggregated GPU kernel. Although, usually the number of kernels being aggregated into a single kernel ends up being smaller than this maximum number, as the aggregated kernel is being launched immediately when the executor becomes idle (even if it has not reached maximum aggregation capacity yet).

Lastly, in the third graph (4c), we take a look at the best combination of the previous two parameters that we found (32 GPU executors with up to eight kernels aggregated on the A100). We then run this combination not only with 32 HPX worker threads but also try fewer threads. This is usually the most interesting test, as it not only tests the configuration we are most likely to use in production runs, but also begins to artificially weaken the CPU performance (by using less workers), which in turn should make the HPX-SYCL integration more valuable, as waiting on SYCL results (with the integration turned off) blocks the CPU threads. The other three graphs (4d, 4e, 4f) work accordingly for the MI100 node, showing the same experiments done for this machine. This part of the experiment setup will stay the same for the next two tests as well. While we change the software configuration for those tests, the parameters we vary stay the same.

Overall, looking at the speedup bars in each of the graphs in test 1, it becomes apparent that the integration actually significantly decreases performance, most likely due to the host tasks being handled by different threads internally by the SYCL runtime. This can be seen in two ways: We get better (integration) speedups when using less HPX worker threads in graphs 4c and 4f as there is less contention between the HPX worker threads and the threads of the SYCL runtime. We further see a more severe slowdown in scenarios which rely heavily on the dynamic work aggregation (4b, 4e), as the CPU has to manage the work aggregation scheduling here as well. Interestingly, the run with the best combination of GPU executors and work aggregation on the MI100 (4f), performs better than the one on the A100 (4c) when the integration is turned on. We plan to investigate this further in future work. However, even here this integration is not too beneficial: We only see a benefit when using few HPX worker threads (and thus few cores). In most configurations, this host\_task integration is detrimental to the performance.

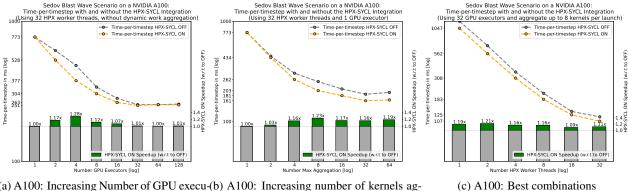
#### 4.2.2 Test 2 - Performance Impact of the Event Polling HPX-SYCL Integration

Given the disappointing results of the host\_task integration, it is clear that we need an alternative. The event polling version we implemented does not suffer from the same drawbacks, as everything is handled by the HPX threads themselves in a way that is optimized for multi-threaded usage. However, the continuous polling is adding a different kind of overhead, making it important to also check this integration by running Octo-Tiger once with it enabled and once while it is disabled.

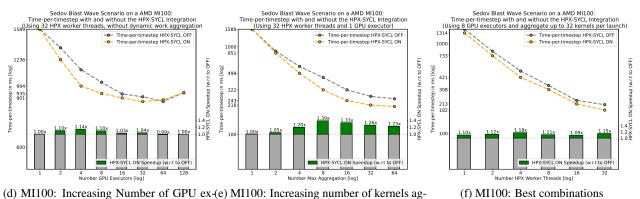
Hence, we are now repeating the same tests as in the previous section, but using the event polling version of our integration. The results can be found in Figure 5. This time, we can achieve clear speedups, especially for the graphs that only use one GPU executor (5b, 5e) but with the work aggregation enabled. Here, we benefit from the aggregation the most, as CPU-time becomes increasingly more valuable as the worker threads are busy coordinating the work aggregation on top of their other tasks. Even for the graphs with the best combinations (5c, 5f) we see clear benefits. Slightly more so when using fewer HPX worker threads, however, even when using all 32 workers with the best combination, we see a speedup of 1.11x on the A100 node and one of 1.15x on the MI100 node. Note that the best combination on the MI100 node is different from the A100 one, as we benefit less from concurrent GPU executors on the AMD GPU, and instead just use 8 GPU executors with up to 32 kernels aggregated. We have seen a similar effect in previous tests using HIP on this machine, which was one of the original triggers for us to implement the dynamic work aggregation executor [8].

# 4.2.3 Test 3 - Performance Impact of the Kokkos Modifications

The last two tests were about the HPX-SYCL integration, but always had the Kokkos optimization patch applied (both the runs with and without integration). In this test, we always have the (event polling) HPX-SYCL integration enabled, but toggle whether we use the Kokkos modification patch. As mentioned, this patch basically just skips a few barriers in case the Kokkos SYCL execution space is using an in\_order queue. When using it with Octo-Tiger we did not notice any deviation in the actual results of our tests. However, it made a performance impact. The results can be found in Figure 6. The patch is consistently beneficial, with us reaching speedups of around 1.06 and 1.12 for the best combination runs. The speedup on the A100 node without dynamic work aggregation (6a) stands out. We benefit more from the concurrent GPU executors on NVIDIA hardware, so keeping



(a) A100: Increasing Number of GPU execu-(b) A100: Increasing number of kernels agtors gregated



ecutors gregated

Figure 5: Runs with the SYCL-Integration (event polling version) turned on (orange) and turned off (gray). In 5a and 5d we do not use the dynamic work aggregation and instead only increase the number of GPU executors. In 5b and 5e we only use one executor, but increase the maximum number of kernels aggregated into one kernel launch. In 5c and 5f we see the best combinations. The Kokkos optimization patch is applied to all runs.

them better fed with kernels (without any blocking) yields a larger advantage. Overall, applying the patch is beneficial in all tested configurations.

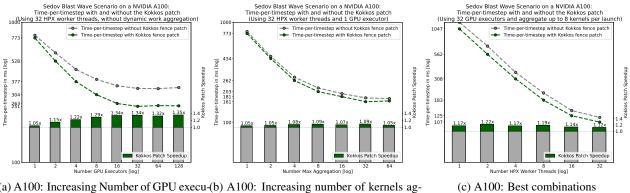
#### 4.2.4 Test 4 - Performance Using Different Execution Backends

On the A100 node we can now use multiple backends for the kernels: plain CUDA, Kokkos using the CUDA execution space, and Kokkos using the SYCL execution space. This warrants a closer look at how these different backends perform with Octo-Tiger using the same scenario and the same hardware. The results for this can be found in Figure 7 (both for the A100 and MI100 node). The (event polling) HPX-SYCL integration is ON and the Kokkos optimization patch is applied. Interestingly, in this scenario, the Kokkos SYCL backend seems to be competitive compared to its CUDA equivalent. From what we are able to tell from the profiler output, the average runtime per kernel is actually better with SYCL. However, we are losing some runtime again in the overhead, since the HPX-CUDA integration is using an event pool, while we have to get our SYCL events from the SYCL runtime, resulting in frequent creation and destruction of these SYCL events. Notably, the Kokkos CUDA execution space version here is a bit slower than it was in previous work, where we used Clang 12 instead of DPC++ [8] and an older version of Octo-Tiger which did not yet include the SIMD types within the Kokkos kernels (which might add a bit of overhead to the GPU execution). It is noteworthy, that independent of the GPU backend used, Octo-Tiger performs better on the A100 GPU than it does on the MI100 one. This shows that the kernels themselves need more optimization for the AMD GPU.

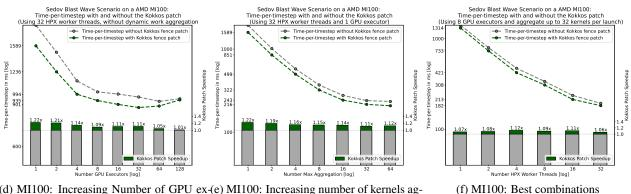
#### 5 Related work

From the application perspective, other astrophysics codes support SYCL's abstraction layer as well. *DPE-cho*<sup>9</sup>, a code for general relativistic magneto hydrodynamics, uses Intel MPI and hipSYCL. *ARGOT*, a radiative transfer code, uses Intel DPC++ to support GPUs (Intel CPU + NVIDIA GPU) and Intel FPGAs [18]. However,

<sup>&</sup>lt;sup>9</sup>https://github.com/LRZ-BADW/DPEcho

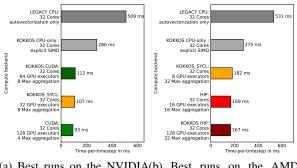


(a) A100: Increasing Number of GPU execu-(b) A100: Increasing number of kernels agtors gregated



(d) MI100: Increasing Number of GPU ex-(e) MI100: Increasing number of kernels agecutors gregated

Figure 6: Runs with the applied Kokkos optimization patch (green) and without the patch (gray). In 6a and 6d we do not use the dynamic work aggregation and instead only increase the number GPU executors. In 6b and 6e we only use one executor but increase the maximum number of kernels aggregated into one kernel launch. In 6c and 6f, we see the best combinations. The HPX-SYCL integration (event polling version) is on for all runs.



(a) Best runs on the NVIDIA(b) Best runs on the AMD A100 **MI100** 

Figure 7: Sedov Blast Scenario with Octo-Tiger using all the available backends on both the A100 node (7a) and the MI100 node (7b). We used the best combinations for each backend and added CPU-only runs for comparison.

the applications, e.g. black holes and cosmology, of these two codes are different from Octo-Tiger.

From the integration of SYCL within asynchronous multitask systems, we focus on the integration of the asynchronous tasks of the SYCL API. One could just call the SYCL API on one thread, block the thread while waiting for the event. However, we are interested in integrating the SYCL API call into the asynchronous execution graph. Chapel [4] supports Intel DPC++ as one of their GPU API modules since October 21. Unitah [11] support SYCL via Kokkos SYCL [14]. Chiu et al. compared the SYCL default task graph with the CUDA graph execution model<sup>10</sup> for large-scale machine learning work loads [5]. Other notable AMTs are: Charm++ [17], Legion [2], and PaRSEC [3]. A detailed comparison is given in [25]. Focusing on the programming model, Charm++ and HPX are very close; however, HPX conforms to the C++ standard and Charm++ is a library that uses the C++ programming language. The overheads using HPX and Charm++ are compared with MPI and OpenMP in [28].

<sup>&</sup>lt;sup>10</sup>https://docs.nvidia.com/cuda/ cuda-c-programming-guide/index.html#cuda-graphs

#### 6 Conclusion and Future Work

For this work, we began making Octo-Tiger and HPX itself compatible with SYCL. To do so, we introduced multiple software changes, most important of which is the HPX-SYCL integration.

Integrating these two frameworks certainly seems like an odd choice initially, as both contain similar functionality for expressing execution graphs (one using SYCL events, the other using HPX futures). However, there are advantages, as both frameworks have their own specialties: With SYCL we can quickly build the asynchronous dependencies between GPU kernels and data-transfers, as shown in Octo-Tiger's hydro solver, where we first schedule 5 GPU kernels and their associated CPU-GPU data transfers for each sub-grid, before HPX gets involved again. HPX, on the other hand, excels in scheduling asynchronous CPU work, whether it is on the local computenode or a remote one. For instance, after scheduling the GPU work with SYCL, we use HPX by getting a future when the GPU work for a sub-grid is done, then use this future to schedule the CPU post-processing and the communication with neighboring sub-grids without ever blocking the CPU host threads. Although we only looked at single-node runs in this work, this should become even more important in distributed runs, as the interleaving of computation and communication becomes increasingly more important the more nodes we use, especially in treebased codes like Octo-Tiger.

While we implemented the HPX-SYCL integration using both the host\_task SYCL feature and event polling, in the end, the version using event polling within the HPX scheduler proved to be clearly superior in our tests. Overall, the speedups in Octo-Tiger when using the integration are modest, yet noticeable, ranging from 1.11x to 1.15x for the best configurations (using 32 HPX worker threads and the best combination of GPU executors and maximum number of aggregated kernels). Furthermore, the Kokkos optimization patch we used shows promise, though at the point of submission, we think it requires further testing with codes beyond Octo-Tiger before upstreaming it. Between these Kokkos changes and the SYCL integration, Octo-Tiger's overall runtime behavior when using the Kokkos SYCL execution space becomes comparable to the one using the Kokkos CUDA execution space.

For future work, we would like to make use of two opportunities that the groundwork in this paper enables: First, since we updated and optimized Octo-Tiger's toolchain to work with SYCL, we can now realistically target the upcoming Intel GPUs for future Octo-Tiger runs. Hence, we would like to re-run the tests shown here on the respective Intel hardware in the future. Secondly, one of the major advantages of using HPX is that it enables distributed runs. We would like to revisit the benefit of the HPX-SYCL integration in more complex, distributed scenarios on Perlmutter, as blocking the cores by waiting for SYCL

results (without the integration) should have a more profound negative performance impact here as it can impact the interleaving of computation and communication.

### References

- [1] Aksel Alpay and Vincent Heuveline. Sycl beyond opencl: The architecture, current state and future direction of hipsycl. In *Proceedings of the International Workshop on OpenCL*, pages 1–1, 2020.
- [2] Michael Bauer et al. Legion: Expressing locality and independence with logical regions. In *SC'12: Proceedings of the International Conference on High Performance Computing, Networking, Storage and Analysis*, pages 1–11. IEEE, 2012.
- [3] George Bosilca et al. Parsec: Exploiting heterogeneity to enhance scalability. *Computing in Science & Engineering*, 15(6):36–45, 2013.
- [4] Bradford L Chamberlain et al. Parallel programmability and the chapel language. *The International Journal of High Performance Computing Applications*, 21(3):291–312, 2007.
- [5] Cheng-Hsiang Chiu et al. An Experimental Study of SYCL Task Graph Parallelism for Large-Scale Machine Learning Workloads. In Euro-Par 2021: Parallel Processing Workshops: Euro-Par 2021 International Workshops, Lisbon, Portugal, August 30-31, 2021, Revised Selected Papers, pages 468–479. Springer, 2022.
- [6] Gregor Daiß et al. From Piz Daint to the Stars: Simulation of Stellar Mergers Using High-Level Abstractions. In Proceedings of the International Conference for High Performance Computing, Networking, Storage and Analysis, SC '19, New York, NY, USA, 2019. Association for Computing Machinery.
- [7] Gregor Daiß et al. Beyond fork-join: Integration of performance portable Kokkos kernels with HPX. In 2021 IEEE International Parallel and Distributed Processing Symposium Workshops (IPDPSW), pages 377–386. IEEE, 2021.
- [8] G. Daiß, P. Diehl, D. Marcello, A. Kheirkhahan, H. Kaiser, and D. Pflüger. From task-based gpu work aggregation to stellar mergers: Turning fine-grained cpu tasks into portable gpu kernels. In 2022 IEEE/ACM International Workshop on Performance, Portability and Productivity in HPC (P3HPC), pages 89–99, Los Alamitos, CA, USA, nov 2022. IEEE Computer Society.
- [9] G. Daiß, S. Singanaboina, P. Diehl, H. Kaiser, and D. Pflüger. From merging frameworks to merging stars: Experiences using hpx, kokkos and simd types. In 2022 IEEE/ACM 7th International Workshop on Extreme Scale Programming Models and Middleware (ESPM2), pages 10–19, Los Alamitos, CA, USA, nov 2022. IEEE Computer Society.

- [10] Patrick Diehl et al. Octo-tiger's new hydro module and performance using hpx+ cuda on ornl's summit. In 2021 IEEE International Conference on Cluster Computing (CLUSTER), pages 204–214. IEEE, 2021.
- [11] J Davison de St Germain et al. Uintah: A massively parallel problem solving environment. In *Proceedings the Ninth International Symposium on High-Performance Distributed Computing*, pages 33–41. IEEE, 2000.
- [12] The Khronos SYCL Working Group. Sycl 2020 specification (revision 6), 2021.
- [13] Thomas Heller et al. Harnessing billions of tasks for a scalable portable hydrodynamic simulation of the merger of two stars. *The International Journal of High Performance Computing Applications*, 33(4):699–715, 2019.
- [14] John K. Holmen et al. Porting uintah to heterogeneous systems. In *Proceedings of the Platform for Advanced Scientific Computing Conference*, PASC '22, New York, NY, USA, 2022. Association for Computing Machinery.
- [15] Kundan Kadam et al. Numerical simulations of mass transfer in binaries with bipolytropic components. *Monthly Notices of the Royal Astronomical Society*, 481(3):3683–3707, 2018.
- [16] Hartmut Kaiser et al. HPX-the C++ standard library for parallelism and concurrency. *Journal of Open Source Software*, 5(53):2352, 2020.
- [17] Laxmikant V Kale and Sanjeev Krishnan. Charm++ a portable concurrent object oriented system based on C++. In Proceedings of the eighth annual conference on Object-oriented programming systems, languages, and applications, pages 91–108, 1993.
- [18] Ryuta Kashino et al. Multi-hetero acceleration by gpu and fpga for astrophysics simulation on oneapi environment. In *International Conference* on High Performance Computing in Asia-Pacific Region, pages 84–93, 2022.
- [19] Matthias Kretz and Volker Lindenstruth. Vc: A c++ library for explicit vectorization. *Software: Practice and Experience*, 42(11):1409–1430, 2012.
- [20] Dominic C Marcello. A very fast and angular momentum conserving tree code. *The Astronomical Journal*, 154(3):92, 2017.
- [21] Dominic C Marcello, Sagiv Shiber, Orsola De Marco, Juhan Frank, Geoffrey C Clayton, Patrick M Motl, Patrick Diehl, and Hartmut Kaiser. Octo-Tiger: a new, 3D hydrodynamic code for stellar mergers that uses HPX parallelization. *Monthly Notices of the Royal Astronomical Society*, 504(4):5345–5382, 2021.
- [22] David Pfander et al. Accelerating Octo-Tiger: Stellar Mergers on Intel Knights Landing with HPX. In *Proceedings of the International Workshop on*

*OpenCL*, IWOCL '18, pages 19:1–19:8, New York, NY, USA, 2018. ACM.

- [23] Damodar Sahasrabudhe, Eric T Phipps, Sivasankaran Rajamanickam, and Martin Berzins. A portable SIMD primitive using Kokkos for heterogeneous architectures. In *International Workshop* on Accelerator Programming Using Directives, pages 140–163. Springer, 2019.
- [24] Jan E Staff et al. The role of dredge-up in double white dwarf mergers. *The Astrophysical Journal*, 862(1):74, 2018.
- [25] Peter Thoman, , et al. A taxonomy of taskbased parallel programming technologies for highperformance computing. *The Journal of Supercomputing*, 74(4):1422–1434, 2018.
- [26] Peter Thoman et al. The celerity high-level api: C++ 20 for accelerator clusters. *International Journal of Parallel Programming*, 50(3-4):341–359, 2022.
- [27] Christian R. Trott et al. Kokkos 3: Programming Model Extensions for the Exascale Era. *IEEE Transactions on Parallel and Distributed Systems*, 33(4):805–817, 2022.
- [28] Nanmiao Wu et al. Quantifying Overheads in Charm++ and HPX using Task Bench, 2022.

#### A Supplementary materials

The Octo-Tiger build scripts are available on GitHub<sup>11</sup>. For the runs on the A100 node we used the git branch *sycl\_toolchain* of this repository, for the ones on the MI100 node *sycl\_toolchain\_hip*.

<sup>&</sup>lt;sup>11</sup>https://github.com/STEllAR-GROUP/ OctoTigerBuildChain