# **GoNet: An Approach-Constrained Generative Grasp Sampling Network**

Zehang Weng, Haofei Lu, Jens Lundell, and Danica Kragic



Fig. 1: The shelf-picking setup. Left: The green areas represent collision-free grasp directions. Middle: the grasps generated by our GoNet with the best grasp highlighted in red. Right: the robot successfully reaches the red grasp pose.

Abstract— This work addresses the problem of learning approach-constrained data-driven grasp samplers. To this end, we propose GoNet: a generative grasp sampler that can constrain the grasp approach direction to a subset of SO(3). The key insight is to discretize SO(3) into a predefined number of bins and train GoNet to generate grasps whose approach directions are within those bins. At run-time, the bin aligning with the second largest principal component of the observed point cloud is selected. GoNet is benchmarked against GraspNet, a state-of-the-art unconstrained grasp sampler, in an unconfined grasping experiment in simulation and on an unconfined and confined grasping experiment in the real world. The results demonstrate that GoNet achieves higher success-over-coverage in simulation and a 12%–18% higher success rate in real-world table-picking and shelf-picking tasks than the baseline.

#### I. INTRODUCTION

To date, many state-of-the-art data-driven grasp sampling methods have achieved high grasp success rates on completely unknown objects by learning distributions of successful grasps all over the object [1]–[6]. Although impressive, it is worth highlighting that the grasping conditions for these methods are very favorable as the workspace for the robot is often only restricted by the surface the robot and the object rest on. If the focus is instead shifted towards grasping from confined spaces, such as the example of picking from the shelf shown in Fig. 1, the grasp success rate falls. One reason the success rate falls when grasping an object resting on a shelf is that the often highly successful top-down approach direction is now impossible to reach, and the robot should instead grasp the object from the side.

In this work, we address the problem of generating approach-constrained grasps. Towards such a goal, we propose GoNet: the first Deep Learning (DL)-based data-driven grasp sampler capable of generating approach-constrained grasps in all of SO(3), and a geometrical method to extract

All authors are with the division of Robotics, Perception, and Learning (RPL) at KTH, Stockholm, Sweden. {zehang,haofeil,jelundel,dani}@kth.se the specific grasp approach directions automatically from the object's point cloud. To train GoNet, we first discretize SO(3) into a preset number of bins, each associated with a pitch-and-yaw angle. Then, from a given object point cloud and bin, GoNet is trained to reconstruct successful grasps on that object with approach directions within that bin. Together, GoNet and the Principal Component (PC)-based bin selection approach can be seen as a geometrical approach-constrained data-driven grasp sampler.

We empirically evaluate the performance of GoNet to the unconstrained state-of-the-art 6-Degrees of Freedom (DoF) GraspNet [7] on over 17 million grasps in simulation, and over 100 grasps in two real-world experiments. The simulation results indicate that our method with the PC inspired sampling direction generally achieves higher success-overcoverage than the baseline. Furthermore, in the real world, our method achieves a 12% higher grasp success rate on a shelf-picking task and an 18% higher grasp success rate on a table-picking task.

To summarize, the main contributions of this work are:

- GoNet: a novel 6-DoF generative grasp sampler that can constrain grasps to approach the object from specific directions in SO(3) (Section IV-A).
- A geometrically inspired approach for choosing the specific approach directions (Section IV-B).
- A dataset for training GoNet and a thorough discussion on the choice of coordinate systems for representing the grasps in the dataset (Section V).
- Extensive simulation and real-world experiments of GoNet and state-of-the-art 6-DoF GraspNet, highlighting specific benefits and drawbacks of our constrained grasp sampler to an unconstrained sampler (Section VI).

# II. RELATED WORK

Most constrained grasp sampling works either fall into task-based grasping, 4-DoF data-driven grasping, or geometrically constrained grasping. As these three categories are generally unrelated, we will review them separately.

# A. 4-DoF Grasping

4-DoF grasp samplers restrict the approach direction of the grasps to be perpendicular to a specific grasping plane [1]–[6]. As such, these methods are constrained by construction. One of the apparent benefits of constraining grasps to 4-DoF instead of 6 is that it restricts the space of possible grasps, which facilitates learning. If, additionally, grasps are constrained to a top-down direction, the surface the objects rest on hinders the gripper from tilting the object while approaching it, which generally improves grasp success rates substantially [8]. However, if grasps are generated from a camera plane that is not top-down, which is the case in this work, grasp success deteriorates drastically [8]. Therefore, we do not restrict the approach direction by construction and instead propose constraining it to *any* subset of SO(3).

### B. Task-based Grasping

As the name suggests, task-based grasp samplers address how to sample grasps for completing tasks. Early such approaches used numerical methods to find grasps that could achieve specific task wrenches [9], [10]. Although these solutions are computationally efficient and mathematically sound, specifying a task in the abstract wrench space is non-trivial. To avoid the need for specifying task wrenches, later work focused on learning to sample task-specific grasps from data [11]–[17]. The main difference between these datadriven methods is in the model for learning the task-specific grasps, which ranged from Bayesian networks [14], [15], kernel methods [12], to Deep Neural Networks (DNNs) [11], [13]. Compared to task-based grasping methods, our method is more flexible because it can generate grasps not only for completing tasks but also grasps that can, for example, avoid parts of the environment that the robot would otherwise risk colliding with.

## C. Geometrically Constrained Grasping

In geometrically constrained grasping, grasps are constrained to align with the geometry of the object model [18], [19]. One of the primary reasons for aligning grasps to the geometry of the object was found in the seminal work by Balasubramanian et al. [20] where they experimentally demonstrated that in highly successful human-planned robotic grasps, the robot's wrist was mainly aligned to the first PCs of the object or the plane normal to the first PC.

Our work does not explicitly constrain the sampled grasps to the object's geometry. Nevertheless, we do draw inspiration from these as we select bins that constrain the generated grasp directions to lie in the plane normal to the largest PC and along the second largest PC of the observed point cloud.

## **III. PROBLEM FORMULATION**

In this work, we address the problem of synthesizing successful (S=1) parallel-jaw grasps G on partially observed object point clouds  $\mathbf{O} \in \mathbb{R}^{N \times 3}$  where the approach directions

 $\vec{a} \in \mathbb{R}^3$  of the grasps are constrained to a subset  $C \subset SO(3)$  of the rotation group SO(3). Mathematically, the objective is to learn the joint distribution  $P(\mathbf{G}, \mathbf{S} = 1 | \mathbf{O}, \mathbf{C})$ .

We define a grasp as successful if it can pick and hold the target object. Based on that definition, **G** and **O** fully determine the grasp success probability. Thus, the success of a grasp S is conditionally independent of C given **G**. Using this independence, we can factorize  $P(\mathbf{G}, \mathbf{S} = 1 | \mathbf{O}, \mathbf{C})$ into  $P(\mathbf{S} = 1 | \mathbf{G}, \mathbf{O}) P(\mathbf{G} | \mathbf{O}, \mathbf{C})$ , where the first distribution  $P(\mathbf{S} = 1 | \mathbf{G}, \mathbf{O})$  is a grasp discriminator and the second  $P(\mathbf{G} | \mathbf{O}, \mathbf{C})$  is a grasp generator. We approximate these distributions with separate DNNs  $\mathcal{Q}_{\theta}(\mathbf{G} | \mathbf{O}, \mathbf{C}) \approx P(\mathbf{G} | \mathbf{O}, \mathbf{C})$ and  $\mathcal{Q}_{\psi}(\mathbf{S} = 1 | \mathbf{G}, \mathbf{O}) \approx P(\mathbf{S} = 1 | \mathbf{G}, \mathbf{O})$ , each with their own trainable parameters  $\theta$  and  $\psi$ .

In this work, we represent grasp poses  $\mathbf{G} = [\mathbf{R}, \mathbf{T}] \in \mathbb{R}^7$  by a rotation  $\mathbf{R}$  expressed as a 4-D quaternion and a translation  $\mathbf{T}$  represented as a 3-D vector. It is also possible to express the rotation  $\mathbf{R}$  as a unit length approach vector  $\vec{a} \in \mathbb{R}^3$  and a hand orientation angle  $\alpha$  or, in terms of Euler angles, as a roll ( $\alpha$ ), pitch ( $\beta$ ) and yaw ( $\gamma$ ) angle, both of which are visualized in Fig. 2. Out of these components, the approach vector (pitch and yaw angles) is explicitly constrained by C, while the hand orientation (roll angle) is learned.

#### IV. METHOD

As formalized in the previous section, two DNNs are required: a generative grasp sampler and a grasp discriminator. Next, we describe, in detail, GoNet our novel generative approach-constrained grasp sampling network and the automatic PC-based bin selection process. Finally, we introduce the grasp discriminator from [7] for completeness but refer the reader to the original work in [7] for specific details.

#### A. GoNet

GoNet is an approach-constrained deep generative grasp sampling network  $\mathscr{Q}_{\theta}(\mathbf{G}|\mathbf{O},\mathbf{C})$  that approximates  $\mathsf{P}(\mathbf{G}|\mathbf{O},\mathbf{C})$ , where  $\mathbf{O} \in \mathbb{R}^{N\times3}$  is the object point cloud and  $\mathbf{C} \subset \mathsf{SO}(3)$  is a subset of the rotation group  $\mathsf{SO}(3)$ . As discussed in the previous section, the idea behind conditioning the network on  $\mathbf{C}$  is to constrain the approach vector  $\vec{a}$  or the pitch and yaw Euler angles to lie within some subset of  $\mathsf{SO}(3)$ .

Unfortunately, designing DNNs that operates on sets is non-trivial. To alleviate this problem, we propose to discretize SO(3) into B bins using the yaw and pitch of the Euler angles where each bin  $b_i \in B$  is represented by a two-integer label  $b_i = [c^i_\beta, c^i_\gamma] \in \mathbb{Z}^2_+$ . The constraint C then becomes one of the bins  $b_i \in B$ . Mathematically, the discretization is realized by first choosing a range of values for each of the two Euler angles pitch ( $\beta \in [0, \pi]$ ) and yaw ( $\gamma \in [0, 2\pi]$ ). Next, these ranges are divided into equally spaced intervals of size  $N_\beta$  and  $N_\gamma$ , respectively. Finally, a query Euler angle  $\beta_i$  and  $\gamma_i$  is mapped into the correct label  $b_i = [c^i_\beta, c^i_\gamma]$  by:

$$\mathbf{c}_{\beta}^{\mathbf{i}} = \lfloor \frac{\mathbf{N}_{\beta} \beta_{\mathbf{i}}}{\pi} \rfloor, \ \mathbf{c}_{\gamma}^{\mathbf{i}} = \lfloor \frac{\mathbf{N}_{\gamma} \gamma_{\mathbf{i}}}{2\pi} \rfloor. \tag{1}$$

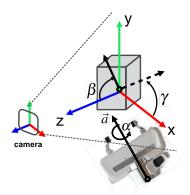


Fig. 2: The camera-centric grasp orientation representation. Here,  $\vec{a}$  is the gasp approach direction,  $\alpha$  the roll angle,  $\beta$  the pitch angle, and  $\gamma$  the yaw angle, all represented in the camera coordinate system.

An example discretization using the above process is shown in Fig. 3.

Using the two-integer constraint C, we design GoNet similarly to [7], [21] as a Conditional Variational Autoencoder (CVAE) [22] but with both **O** and C as the conditional variables. The CVAE consists of an encoder  $q_{\zeta}(z \mid O, C, G)$  and a decoder  $p_{\chi}(G \mid O, C, z)$ , where  $z \in \mathbb{R}^L$  is a latent vector of size L. As we want to operate directly on point clouds, we choose PointNet++ [23] as the backbone of GoNet. The input point cloud  $X \in \mathbb{R}^{N \times (3+K)}$  to the encoder consist of the object point cloud  $O \in \mathbb{R}^{N \times 3}$  with the constraint C and the grasp pose G as the K additional point-wise features. The decoder uses the same input point cloud as the encoder but with z instead of G as additional point-wise features.

For optimizing the parameters of GoNet we use the standard Variational Autoencoder (VAE) loss:

$$\mathscr{L}_{\text{VAE}} = \mathscr{L}(\mathbf{G}^*, \hat{\mathbf{G}}) + \eta \mathscr{D}_{\text{KL}}[\mathsf{q}_{\zeta}(\mathbf{z} \mid \mathbf{O}, \mathbf{C}, \mathbf{G}^*), \ \mathscr{N}(\mathbf{0}, \mathbf{I})],$$
(2)

where  $\eta$  is a scalar,  $\mathbf{G}^*$  is a ground truth stable grasp, and  $\mathscr{D}_{\text{KL}}$  is the KL-divergence. Similarly to [7], [21] we define the reconstruction loss  $\mathscr{L}(\mathbf{G}^*, \hat{\mathbf{G}})$  as

$$\mathscr{L}(\mathbf{G}^*, \hat{\mathbf{G}}) = \left\| \mathbf{h}(\mathbf{G}^*) - \mathbf{h}(\hat{\mathbf{G}}) \right\|_1,$$
(3)

where  $\hat{\mathbf{G}}$  is a generated grasp from the decoder  $p_{\chi}$ , and  $h : \mathbb{R}^7 \to \mathbb{R}^{6\times3}$  is a function that maps a 7-dimensional grasp pose into a point cloud representation of the gripper  $\mathbf{P} \in \mathbb{R}^{6\times3}$ . The benefit of a point cloud representation for the gripper pose is to combine orientation and translation into one loss function.

Although both the encoder and the decoder are used for training GoNet, only the decoder is used for sampling grasps on an unknown point cloud. Specifically, to generate M grasps on an unknown object point cloud **O** with the approach direction constrained to a yaw and pitch angle of  $\beta_j$  and  $\gamma_j$  the first step is to sample M iid latent vectors from the zero mean Gaussian  $\mathbf{z}_{0,...,M} \sim \mathcal{N}(\mathbf{0}, \mathbf{I})$ . Next, the yaw

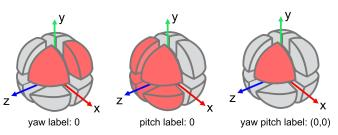


Fig. 3: An example of discretizing SO(3) into 8 bins  $(N_{\beta} = 2, N_{\gamma} = 4)$ . Yaw and pitch labels are generated for  $\gamma$  and  $\beta$  in Fig. 2.

and pitch angles are mapped into the two-integer bin value  $b_j$  using (1). Finally, M copies of the object point cloud are created, where each point cloud copy  $O_i$  is concatenated with a unique latent vector  $\mathbf{z}_i$  and the constraint labels  $b_j$ , and passed through the decoder to produce the M grasps.

# B. PC-based Bin Selection

As described above, the main downside of GoNet is the need to a-priori specify the approach direction constraint C. Two options for specifying C are to use a human or to learn it. Unfortunately, both of these options are expensive to realize. Therefore, we propose selecting bins that align with some easy-to-estimate latent features of the object's geometry.

The features we use in this work are the PCs of the object's point cloud as these have been used in similar non-learningbased grasping works discussed in Section II-C. To calculate the PCs, we ultilize the Principal Component Analysis (PCA) using the covariance matrix  $\Sigma_{\mathbf{O}} = \frac{1}{N} (\mathbf{O} - \bar{\mathbf{O}})^T (\mathbf{O} - \bar{\mathbf{O}})$  of the object point cloud  $\mathbf{O}$  with the barycenter  $\bar{\mathbf{O}}$ . This results in three ordered eigenvalues  $\lambda_1, \lambda_2, \lambda_3$  and corresponding eigenvectors,  $\hat{v}_1, \hat{v}_2, \hat{v}_3$ , where  $\lambda_1 \ge \lambda_2 \ge \lambda_3$ . The eigenvectors are also known as the PC. Following prior work [20], we select the second largest PC  $\hat{v}_2$  to constrain the approach direction.

Due to the symmetry of the PCs, we need to find the bins that intersect with  $\pm \hat{v}_2$ . For that, we first calculate the roll, pitch, and yaw separately for  $\pm \hat{v}_2$  using

$$\begin{aligned} \alpha &\in [0, 2\pi], \\ \gamma &= \arctan(\hat{v}_{2,y}, \hat{v}_{2,x}) \in [0, 2\pi], \\ \beta &= \arccos(\hat{v}_{2,z}) \in [0, \pi], \end{aligned}$$

$$(4)$$

where  $\hat{v}_{2,x}$ ,  $\hat{v}_{2,y}$ , and  $\hat{v}_{2,z}$  represent the x-, y-, and z-component of the vector  $\hat{v}_2$  respectively. Then, for each  $\pm \hat{v}_2$ , the pitch  $(\beta)$  and yaw  $(\gamma)$  angles are mapped into the corresponding two-integer label using (1). These two two-integer labels are then used one after the other to generate grasps with the approach vector constrained to  $\pm \hat{v}_2$ .

## C. Grasp Discriminator

GoNet can generate unsuccessful grasps between modes because it is only trained on distributions of successful grasps [7]. To avoid executing poor grasps, we used the grasp discriminator introduced in [7] to score how likely the sampled grasps were to succeed.

Mathematically, the grasp discriminator  $\mathscr{D}_{\psi}(\mathbf{S} = 1 | \mathbf{G}, \mathbf{O})$  is optimized to approximates  $\mathsf{P}(\mathbf{S} = 1 | \mathbf{G}, \mathbf{O})$ . It is based on the same PointNet++ [23] architecture as GoNet. However, the input point cloud  $\mathbf{Y} \in \mathbb{R}^{(N+6) \times (3+1)}$  to the evaluator differs significantly from the generator in that the object point cloud  $\mathbf{O} \in \mathbb{R}^{N \times 3}$  is concatenated with a grasp point cloud  $\mathbf{K} \in \mathbb{R}^{6 \times 3}$  and an additional one-dimensional binary feature is added to the input point cloud  $\mathbf{Y}$  to distinguish between the two point clouds  $\mathbf{O}$  and  $\mathbf{K}$ . The grasp discriminator is optimized to distinguish between successful and unsuccessful grasps using the binary cross-entropy loss:

$$\mathscr{L}_E = (-S^* \log(S) + (1 - S^*) \log(1 - S)), \quad (5)$$

where  $S^*$  is the ground-truth success of a grasp and S is the predicted success.

#### V. DATASET

Training GoNet requires a dataset of successful grasps where the approach direction is labeled according to the discrete bins of SO(3). However, due to the discretization of SO(3) using the Euler angles, our dataset depends on which coordinate system we express the grasps in. Therefore, in this section, we first discuss the choice of the coordinate system and then introduce the dataset.

#### A. Camera-Centric Coordinate System

Prior DL-based grasping works have generally not discussed the coordinate system used for expressing their training data. The reason is that there is no need for such a discussion, as the training data can seamlessly be transformed from one coordinate system to another without influencing the grasp labels. Unfortunately, this is not the case in our work, as the labels C are coordinate-specific.

Two commonly used coordinate systems for expressing the grasp poses are the global and camera-centric coordinate systems. We choose to express the grasp poses in the cameracentric coordinate system because of two benefits. Firstly, in a camera-centric coordinate system, the object point cloud is always aligned with the camera axes. Secondly, the cameracentric coordinate system enables a human-like way of communicating the grasp approach direction. For instance, with the camera-centric coordinate system, we can express grasp approach directions similar to a human from the left, right, above, below, behind, or in front of the object. Neither of these benefits applies when using a global coordinate frame unless the global coordinate system coincides with the camera coordinate system, which is rarely the case.

# B. The Approach-Constrained Grasping Dataset

To train GoNet, we need a large-scale grasping dataset containing object point clouds **O** and successful grasps **G** where each grasp  $\mathbf{g} \in \mathbf{G}$  has a specific constraint label C depending on its yaw and pitch angle. To date, no such grasping dataset exists. Still, instead of generating and labeling a completely new grasping dataset, we convert the grasps

in the already established large-scale Acronym dataset [24] that consists of 17.7 million simulated parallel-jaw grasps on 8872 objects from ShapeNet [25] to fit our needs.

The steps for curating our dataset from the Acronym data are similar to the one presented in [21], but with some key differences stemming from the need to discretize the space of rotations and label grasps accordingly. In detail, the steps we follow to create the dataset used in this work are:

- (i) Discretize the space of rotations SO(3) into B bins using (1).
- (ii) For each object, randomize 100 camera poses pointing toward the object and render a point cloud  $\mathbf{O} \in \mathbb{R}^{N \times 3}$  from each pose as done in [21].
- (iii) Transform 1000 random grasps G on each object from Acronym to the camera-centric coordinate system and then label them according to one of the B bins using (4).

The above process was carried out on all the 8872 Acronym objects. From the final dataset, 112 random objects were held out for evaluation while the rest were used for training GoNet.

## VI. EXPERIMENT

We quantitatively evaluate the performance of GoNet in both simulated and real-world scenarios. Our evaluations aim to answer the following three key questions:

- 1) How efficient is GoNet at sampling successful approach-constrained grasps compared to an unconstrained grasp sampler?
- 2) What is the impact on grasp success rate when sampling a direction bin based on the PC direction over a random bin?
- 3) How successful is GoNet compared to an unconstrained generative grasp sampler in grasping real-world objects in an unconfined and confined space?

To answer these questions, we conducted three experiments, one in simulation and two in the real world. In the simulation, we benchmark GoNet with several discretization resolutions, while only one discretization resolution is used in the real-world experiments. GoNet is trained on Acroym with discretized labels, while GraspNet is trained on the same dataset without such labels. Both methods are trained with a latent space size L = 4.

We use the grasp success metric, a binary variable evaluating 1 for a successful and 0 for an unsuccessful grasp, to quantify whether a grasp was successful. In all experiments, a grasp was deemed successful if the object was picked and remained within the gripper during a predefined movement. Moreover, to only evaluate grasps from specific directions, we removed all grasps outside the specified bins before evaluation. Consequently, if a particular direction is given and all generated grasps fall outside the specified bin, we deem that grasp trial unsuccessful.

#### A. Simulation Experiments

In the simulation experiments, we used the Issac-Gym simulator [26] to evaluate all methods. In this simulator, we

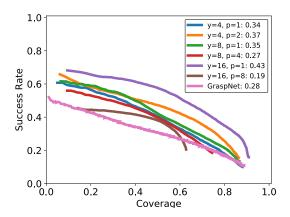


Fig. 4: The comparison of varying discretization resolutions for yaw (y) and pitch (p). The Area Under the Curve (AUC) for each method is depicted in the image legend (best viewed in color).

initialized the test object as free-floating, used a side-facing depth camera to capture point clouds, and a virtual 7-DoF Franka Panda robot for grasping. Gravity was activated after the object was grasped.

Besides evaluating the grasp success rate, we also assessed the success-over-coverage rate in simulation, a metric originally proposed for grasping in [7]. To assess the coverage, we first discretized SO(3) for each test object into 128 socalled ground-truth bins. Then, we associated each groundtruth grasp for each object with the correct ground-truth bin based on the approach direction, forming 128 different grasp subsets  $\mathbf{G}^* = {\mathbf{G}_1^*, \mathbf{G}_2^*, \ldots, \mathbf{G}_{128}^*}$ . Bins with no groundtruth grasps were ignored. These split allowed us to evaluate grasp coverage between grasps from ground-truth bins that overlap with the bin in GoNet that grasps were generated from. A generated grasp covers a ground-truth one if the angle between their approach vectors is less than 10 degrees and the translation distance is less than 2 cm.

We first compared different discretization resolutions in the simulator to study their effect on the success-overcoverage rate. To this end, we evaluated the following 6 GoNet models with varying numbers of yaw and pitch (y/p) bins: (4/1), (4/2), (8/1), (8/4), (16/1), and (16/8). For each object, 1000 grasps were sampled and scored by the discriminator.

The results are presented in Fig. 4. These results clearly indicate that GoNet with all resolutions achieve a much higher success-over-coverage rate than the GraspNet baseline. The reason GraspNet scores a much lower successover-coverage rate is that it generates grasps all over the object, while GoNet leveraged orientation information to only generate approach-constrained grasps in the bins. We observed that GoNet with large pitch resolutions generally performed worse than the other methods. One reason for this is that the pitch bins could be placed in occluded regions on the object point cloud, and grasps sampled from such directions with large pitch resolutions naturally had lower

Ours (GoNet-PC) Ours (GoNet- Rand) GraspNet

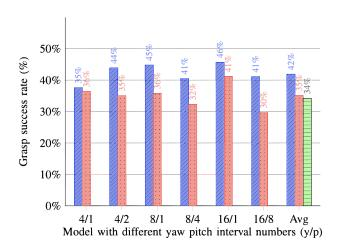


Fig. 5: The per model grasp success rates with varying yaw and pitch (y/p) resolution. The last column shows the average grasp success rate for all constrained models and GraspNet.

quality and tended to align with the mean grasping pose from the training data. Interestingly, GoNet (16/8) with the highest pitch and yaw resolution performed even worse than GraspNet, which we hypothesize stems from many lowquality grasps sampled from the occluded regions.

Finally, we compared the success rates of GoNet with the PC-based bin selection, random bin selection, and GraspNet. We sampled and evaluated 400 grasps for each model and executed the 20 best grasps according to their grasp score. The results, presented in Fig. 5, demonstrate that GoNet with the PC-based bin selection consistently outperforms the other models, achieving, on average, a 7% higher grasp success rate than a random bin and an 8% better success rate than GraspNet, highlighting, once again, the effectiveness of generating grasps from geometrically meaningful approach directions as discussed in [20]. Interestingly, the average success rate of GoNet with random bin selection is on par with GraspNet, indicating that our method can find good grasps even from random approach directions.

#### B. Real-world Experiments

In the real-world experiments, we conducted two experiments: a table-picking experiment and a shelf-picking experiment. The table picking experiments shown in Fig. 7 is an example of an unconfined picking environment, while the shelf picking experiment is an example of a confined picking environment. In both experiments, we used a 7-DoF Franka Panda robot for grasping and a Kinect V2 for capturing point clouds of the objects. An Aruco marker [27] placed on the table was used for extrinsic camera calibration. The objects used in the experiments are shown in Fig. 6 and were selected due to their diverse geometries. All these objects except the blue metal mug were from the YCB dataset [28]. In both experiments, each object was



Fig. 6: Experimental objects. From 1 to 10: bleach cleanser, mustard bottle, sugar box, cracker box, Windex bottle, metal bowl, tennis ball, metal mug, banana, and spring clamp.

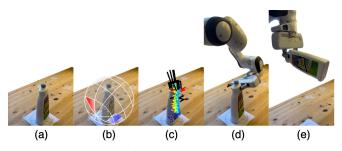


Fig. 7: An example of GoNet generating and picking the bleach cleanser from the table. (a) The object is placed in a specific pose. (b) The SO(3) space around the object is discretized into a pre-defined yaw and pitch resolution where the red bin is the PC one, and the blue is the top-down one. (c) The sampled grasps with the highest-scoring one in red. (d) The robot successfully reaches the red grasp pose, and (e) moves back to its start pose.

placed on the plane in five equally distributed orientations  $(0^{\circ}, 72^{\circ}, 144^{\circ}, 216^{\circ}, \text{ and } 288^{\circ})$ . For each object orientation, we sampled 200 grasps and removed all that would collide with the environment. We then scored the remaining grasps using the grasp discriminator and executed the first reachable grasp of the top 10 scoring grasps. In total, this amounts to 50 grasp trials per method per experiment. A grasp trial was successful if the object remained within the gripper after the robot returned to the starting position and rotated the hand by  $\pm 90$  degrees. If the object dropped or no reachable grasps were found, the trial failed.

We compare the 8/4 GoNet from the simulation experiments against two GraspNet versions: one where all sampled grasps were kept, and another one where all grasps with approach directions outside the bins specified by GoNet were removed. In both real-world experiments, we evaluated the grasp success rate and the ratio of grasps kept, which measures the sample efficiency of the methods. In the tablepicking experiment, the bins aligned with the second PC of the object point cloud and the top-down bin were selected. In the shelf-picking experiment, we selected the bins in Fig. 1 that would result in collision-free grasps.



Fig. 8: Some successful and failed grasp examples for tablepicking (top row) and shelf-picking (bottom row). The first three columns depict successful grasps, while the last column shows two different failure cases: collision (top image) and slip (bottom image).

Experiment	Table-picking				Shelf-picking		
Object	GN	GN-tp	GoNet-t	GoNet-tp	GN	GN-cf	GoNet-cf
1. Bleach cleanser	4/5	1/5	1/5	4/5	0/5	3/5	3/5
2. Mustard bottle	1/5	1/5	1/5	3/5	1/5	2/5	1/5
3. Sugar box	5/5	4/5	5/5	5/5	0/5	1/5	4/5
4. Cracker box	4/5	5/5	5/5	5/5	1/5	0/5	3/5
5. Windex bottle	4/5	4/5	5/5	5/5	0/5	1/5	0/5
6. Metal bowl	5/5	5/5	5/5	5/5	1/5	5/5	4/5
7. Tennis ball	1/5	4/5	4/5	5/5	1/5	0/5	3/5
8. Metal mug	5/5	5/5	5/5	5/5	3/5	3/5	3/5
9. Banana	0/5	2/5	3/5	3/5	0/5	0/5	0/5
10. Spring clamp	0/5	2/5	2/5	2/5	0/5	0/5	0/5
Avg. success rate	58%	66%	72%	84%	14%	30%	42%
Ratio grasps kept	-	8.63%	99.80%	100%	_	13.28%	99.59%

TABLE I: Results for table-picking and shelf-picking. GNtp denotes GraspNet with top-down and PC-based filtering, GoNet-t denotes GoNet with top-down only grasping, GoNet-tp denotes GoNet with top-down and PC-based grasping, GN-cf denotes GraspNet with collision-free filtering and GoNet-cf denotes GoNet with collision-free bin grasping.

The results for both experiments are presented in Table I, and some example grasps are shown in Fig. 8. Overall, GoNet outperformed GraspNet, with an 18% higher average grasp success rate on table-picking and 12% higher on shelf-picking. We attribute this improvement to GoNet's ability to efficiently generate successful grasps in specific directions, highlighted by a 99.5% ratio of grasps kept compared to less than 13.3% for GraspNet.

It is worth highlighting that the grasp success rates of our experimental results are significantly lower than those reported in [7]. This difference can be attributed to three factors. First, including rotational and linear acceleration tests increases the risk of object slippage, as depicted in Figure 8. Second, we validate the sampling methods without incorporating grasp refinement, which likely reduces success rates further. Lastly, our side-viewing camera also impacts the success rate negatively, which aligns with the findings in [8] where the effect viewing angle has on grasp success was investigated.

Another interesting finding is that GoNet with top-down and PC-based bins achieved a higher success rate on the Bleach cleanser and Mustard bottle in table picking than when the top-down only bin was used. For such objects, the grasps approaching along the second PC are more stable than the top-down direction. However, the combination of PC and top-down does not improve the success rate on box-shaped objects, as both approach directions are good for grasping such objects.

# VII. CONCLUSION

We proposed GoNet, the first deep learning-based datadriven grasp sampler that can generate approach-constrained grasps in all of SO(3) together with a geometrical method to automatically extract specific grasp approach directions from the object's point cloud. In simulation and real-world experiments, GoNet reached an 8–18% higher grasp success rate and kept more than 7 times as many grasps as an unconstrained data-driven grasp sampler. The real-world shelfpicking experiment highlighted GoNet's ability to pick from confined spaces by constraining grasp approach directions to collision-free directions instead of sampling all around the object.

In the future, we envision GoNet to constrain complete grasp poses to subsets of SE(3), including subsets that are easy to reach and have high manipulability. However, for that to become a reality, we believe that the discrete constraint needs to be replaced with a continuous one and that the orientation constraint should be combined with the position constraint from [21], both of which are non-trivial but exciting future work directions.

#### REFERENCES

- D. Morrison, J. Leitner, and P. Corke, "Closing the Loop for Robotic Grasping: A Real-time, Generative Grasp Synthesis Approach," in *Robotics: Science and Systems XIV.* Robotics: Science and Systems Foundation, Jun. 2018.
- [2] J. Mahler, J. Liang, S. Niyaz, M. Laskey, R. Doan, X. Liu, J. Aparicio, and K. Goldberg, "Dex-Net 2.0: Deep Learning to Plan Robust Grasps with Synthetic Point Clouds and Analytic Grasp Metrics," in *Robotics: Science and Systems XIII*. Robotics: Science and Systems Foundation, Jul. 2017.
- [3] X. Zhou, X. Lan, H. Zhang, Z. Tian, Y. Zhang, and N. Zheng, "Fully convolutional grasp detection network with oriented anchor box," in 2018 IEEE/RSJ International Conference on Intelligent Robots and Systems (IROS). IEEE, 2018, pp. 7223–7230.
- [4] V. Satish, J. Mahler, and K. Goldberg, "On-policy dataset synthesis for learning robot grasping policies using fully convolutional deep networks," *IEEE Robotics and Automation Letters*, vol. 4, no. 2, pp. 1357–1364, 2019.
- [5] S. Kumra, S. Joshi, and F. Sahin, "Antipodal robotic grasping using generative residual convolutional neural network," in 2020 IEEE/RSJ International Conference on Intelligent Robots and Systems (IROS). IEEE, 2020, pp. 9626–9633.
- [6] X. Zhu and D. Wang, "Sample efficient grasp learning using equivariant models," in *Robotics science and systems*, 2022.
- [7] A. Mousavian, C. Eppner, and D. Fox, "6-dof graspnet: Variational grasp generation for object manipulation," in *Proceedings of the IEEE/CVF International Conference on Computer Vision*, 2019, pp. 2901–2910.
- [8] J. Lundell, F. Verdoja, and V. Kyrki, "Beyond top-grasps through scene completion," in 2020 IEEE International Conference on Robotics and Automation (ICRA). IEEE, 2020, pp. 545–551.
- [9] C. Borst, M. Fischer, and G. Hirzinger, "Grasp planning: How to choose a suitable task wrench space," in *IEEE International Conference on Robotics and Automation, 2004. Proceedings. ICRA'04. 2004*, vol. 1. IEEE, 2004, pp. 319–325.

- [10] R. Haschke, J. J. Steil, I. Steuwer, and H. Ritter, "Task-oriented quality measures for dextrous grasping," in 2005 International Symposium on Computational Intelligence in Robotics and Automation. IEEE, 2005, pp. 689–694.
- [11] A. Murali, W. Liu, K. Marino, S. Chernova, and A. Gupta, "Same object, different grasps: Data and semantic knowledge for task-oriented grasping," in *Conference on Robot Learning*. PMLR, 2021, pp. 1540– 1557.
- [12] R. Antonova, M. Kokic, J. A. Stork, and D. Kragic, "Global Search with Bernoulli Alternation Kernel for Task-oriented Grasping Informed by Simulation," in *Proceedings of The 2nd Conference on Robot Learning*. PMLR, Oct. 2018, pp. 641–650.
- [13] M. Kokic, J. A. Stork, J. A. Haustein, and D. Kragic, "Affordance detection for task-specific grasping using deep learning," in 2017 IEEE-RAS 17th International Conference on Humanoid Robotics (Humanoids). IEEE, 2017, pp. 91–98.
- [14] D. Song, K. Huebner, V. Kyrki, and D. Kragic, "Learning task constraints for robot grasping using graphical models," in 2010 IEEE/RSJ International Conference on Intelligent Robots and Systems. IEEE, 2010, pp. 1579–1585.
- [15] D. Song, C. H. Ek, K. Huebner, and D. Kragic, "Task-based robot grasp planning using probabilistic inference," *IEEE transactions on robotics*, vol. 31, no. 3, pp. 546–561, 2015.
- [16] K. Fang, Y. Zhu, A. Garg, A. Kurenkov, V. Mehta, L. Fei-Fei, and S. Savarese, "Learning task-oriented grasping for tool manipulation from simulated self-supervision," *The International Journal of Robotics Research*, vol. 39, no. 2-3, pp. 202–216, 2020.
- [17] R. Detry, J. Papon, and L. Matthies, "Task-oriented grasping with semantic and geometric scene understanding," in 2017 IEEE/RSJ International Conference on Intelligent Robots and Systems (IROS). IEEE, 2017, pp. 3266–3273.
- [18] A. t. Pas and R. Platt, "Localizing handle-like grasp affordances in 3d point clouds," in *Experimental Robotics: The 14th International Symposium on Experimental Robotics*. Springer, 2016, pp. 623–638.
- [19] T. Stoyanov, R. Krug, R. Muthusamy, and V. Kyrki, "Grasp envelopes: Extracting constraints on gripper postures from online reconstructed 3d models," in 2016 IEEE/RSJ International Conference on Intelligent Robots and Systems (IROS). IEEE, 2016, pp. 885–892.
- [20] R. Balasubramanian, L. Xu, P. D. Brook, J. R. Smith, and Y. Matsuoka, "Physical human interactive guidance: Identifying grasping principles from human-planned grasps," *IEEE Transactions on Robotics*, vol. 28, no. 4, pp. 899–910, 2012.
- [21] J. Lundell, F. Verdoja, T. N. Le, A. Mousavian, D. Fox, and V. Kyrki, "Constrained generative sampling of 6-dof grasps," *arXiv preprint* arXiv:2302.10745, 2023.
- [22] K. Sohn, H. Lee, and X. Yan, "Learning Structured Output Representation using Deep Conditional Generative Models," in *Advances in Neural Information Processing Systems*, vol. 28. Curran Associates, Inc., 2015.
- [23] C. R. Qi, L. Yi, H. Su, and L. J. Guibas, "PointNet++: Deep Hierarchical Feature Learning on Point Sets in a Metric Space," in Advances in Neural Information Processing Systems, vol. 30. Curran Associates, Inc., 2017.
- [24] C. Eppner, A. Mousavian, and D. Fox, "Acronym: A large-scale grasp dataset based on simulation," in 2021 IEEE International Conference on Robotics and Automation (ICRA). IEEE, 2021, pp. 6222–6227.
- [25] A. X. Chang, T. Funkhouser, L. Guibas, P. Hanrahan, Q. Huang, Z. Li, S. Savarese, M. Savva, S. Song, H. Su *et al.*, "Shapenet: An information-rich 3d model repository," *arXiv preprint arXiv:1512.03012*, 2015.
- [26] V. Makoviychuk, L. Wawrzyniak, Y. Guo, M. Lu, K. Storey, M. Macklin, D. Hoeller, N. Rudin, A. Allshire, A. Handa *et al.*, "Isaac gym: High performance gpu-based physics simulation for robot learning," *arXiv preprint arXiv:2108.10470*, 2021.
- [27] S. Garrido-Jurado, R. Muñoz-Salinas, F. Madrid-Cuevas, and M. Marín-Jiménez, "Automatic generation and detection of highly reliable fiducial markers under occlusion," *Pattern Recognition*, vol. 47, p. 2280–2292, 06 2014.
- [28] B. Calli, A. Singh, J. Bruce, A. Walsman, K. Konolige, S. Srinivasa, P. Abbeel, and A. M. Dollar, "Yale-cmu-berkeley dataset for robotic manipulation research," *The International Journal of Robotics Research*, vol. 36, no. 3, pp. 261–268, 2017.