BOUNDED-CONFIDENCE MODELS OF OPINION DYNAMICS WITH ADAPTIVE CONFIDENCE BOUNDS*

GRACE J. LI[†], JIAJIE LUO[†], AND MASON A. PORTER[‡]

Abstract. People's opinions change with time as they interact with each other. In a boundedconfidence model (BCM) of opinion dynamics, individuals (which are represented by the nodes of a network) have continuous-valued opinions and are influenced by neighboring nodes whose opinions are sufficiently similar to theirs (i.e., are within a confidence bound). In this paper, we formulate and analyze discrete-time BCMs with heterogeneous and adaptive confidence bounds. We introduce two new models: (1) a BCM with synchronous opinion updates that generalizes the Hegselmann-Krause (HK) model and (2) a BCM with asynchronous opinion updates that generalizes the Deffuant-Weisbuch (DW) model. We analytically and numerically explore our adaptive BCMs' limiting behaviors, including the confidence-bound dynamics, the formation of clusters of nodes with similar opinions, and the time evolution of an "effective graph", which is a time-dependent subgraph of a network with edges between nodes that are currently receptive to each other. For a variety of networks and a wide range of values of the parameters that control the increase and decrease of confidence bounds, we demonstrate numerically that our adaptive BCMs result in fewer major opinion clusters and longer convergence times than the baseline (i.e., nonadaptive) BCMs. We also show that our adaptive BCMs can have adjacent nodes that converge to the same opinion but are not receptive to each other. This qualitative behavior does not occur in the associated baseline BCMs.

Key words. bounded-confidence models, opinion dynamics, adaptive networks, dynamical systems, social networks, stochastic processes

AMS subject classifications. 91D30, 05C82, 37H05

1. Introduction. Social interactions play an important role in shaping the opinions of individuals, communities of people, and society at large [4]. An individual's opinion on a topic is often influenced by the people with whom they interact [33], and researchers in many disciplines study such interactions and how they change opinions and actions [58]. In an agent-based model of opinion dynamics, each agent represents an individual and a network encodes which agents are able to interact with each other. Each node (i.e., agent) of a network has an opinion in some opinion space. Studying opinion models allows researchers to examine the evolution of opinions on social networks with time, leading to insights into the spread of ideas [24,34], when communities of individuals reach consensus and when they do not [75], and the formation of "opinion clusters" (i.e., clusters of nodes with similar opinions) [50].

Individuals are often influenced most by people and other sources whose opinions are similar to theirs [12]. This phenomenon is encapsulated in a simple form in bounded-confidence models (BCMs) [19,28,59] of opinion dynamics, in which the nodes of a network have continuous-valued opinions and interacting nodes influence each others' opinions if and only if their opinions are sufficiently similar. A key feature of BCMs is the presence of a "confidence bound", which is a parameter that determines

^{*}Submitted to the editors DATE.

Funding: GJL and JL acknowledge funding from NSF grant number 1829071. GJL and MAP acknowledge financial support from the National Science Foundation (grant number 1922952) through the Algorithms for Threat Detection (ATD) program

[†]These two authors contributed equally.

Department of Mathematics, University of California, Los Angeles, CA, USA (graceli@math.ucla.edu, jerryluo8@math.ucla.edu).

[‡]Department of Mathematics, University of California, Los Angeles, CA, USA; Department of Sociology, University of California, Los Angeles, CA, USA; Santa Fe Institute, Santa Fe, NM, USA (mason@math.ucla.edu).

which nodes can influence each other. A node can only influence and be influenced by its neighbors when the difference in their opinions is less than their confidence bound.

The two most popular BCMs are the Hegselmann–Krause (HK) model [28,42] and the Deffuant–Weisbuch (DW) model [19]. Both of these models use discrete time. The HK model updates synchronously; at each time, every node updates its opinions based on the opinions of all of its neighbors. The DW model updates asynchronously; at each time, one selects a dyad (i.e., a pair of adjacent nodes and the edge between them), and the two nodes in the dyad interact and potentially influence each others' opinions. The DW model also has a compromise parameter, which controls how much nodes in a dyad influence each other when they compromise their opinions. In both the HK model and the DW model, the confidence bound is traditionally a single fixed scalar parameter that is the same for all dyads. In subsection 1.1, we discuss generalizations of these baseline models.

In the present paper, we formulate and study adaptive-confidence BCMs that generalize the HK and DW models by incorporating distinct, time-dependent confidence bounds for each dyad. The choice of modeling interactions synchronously (as in the HK model) or asynchronously (as in the DW model) impacts a BCM's tendency towards consensus [73]. Because the synchronous updates of the HK model yield faster convergence times than asynchronous updates, they allow us to more feasibly study our adaptive-confidence HK model on larger networks than for our adaptive-confidence DW model. Therefore, we concentrate more on our adaptive-confidence HK model than on our adaptive-confidence DW model, although we do discuss some analytical and computational results for the latter.

The confidence bounds in our adaptive-confidence BCMs change after nodes interact with each other. These changes highlight the idea that the quality of an interaction between individuals can affect how much they trust each other [16, 26, 46]. For example, in online marketplaces, trust between users depends on their past experiences with each other and on the reported experiences of other users in reputation systems [64,65,69]. The word "trust" can have different meanings in different disciplines; one interpretation is that trust represents an expectation about future behavior [69]. Rather than considering trust, our BCMs use a notion of "receptiveness", which encodes the willingness of an individual to consider the future opinions of another individual. When two nodes interact with each other, their mutual receptiveness changes. See [3, 60, 78] for other opinion models with interaction-influenced receptiveness.

In our adaptive-confidence BCMs, when two nodes successfully compromise their opinions in an interaction (i.e., they have a "positive interaction"), they become more receptive to each other. Likewise, when two nodes interact but do not change their opinions (i.e., they have a "negative interaction"), they become less receptive to each other. When nodes i and j interact and influence each others' opinions (i.e., their current opinion difference is smaller than their current confidence bound), we increase their confidence bound c_{ij} . When nodes i and j interact and do not influence each others' opinions (i.e., their current opinion difference is at least as large as their current confidence bound), we decrease their confidence bound c_{ij} . In our adaptiveconfidence BCMs, each dyad has a distinct confidence bound and interactions are symmetric (i.e., either both nodes influence each other or neither node influences the other). One can interpret the increase of a dyadic confidence bound in our BCMs as nodes becoming more receptive to nodes with whom they compromise, and one can interpret the decrease of a dyadic confidence bound as nodes becoming less receptive to nodes with whom they do not compromise. When nodes in our BCMs have a negative interaction, they adapt their dyadic confidence bounds, but their opinions stay the same. Other researchers have considered BCMs with "repulsion", in which the opinions of interacting nodes with sufficiently different opinions move farther apart from each other [2, 32, 36].

In the present paper, we study the time evolution and long-term behaviors of our adaptive-confidence HK and DW models. We examine the formation of "limit opinion clusters" (i.e., sets of nodes that converge to the same opinion), the dynamics of the confidence bounds, and the convergence rate of the opinions. We simulate our models on various networks (see subsection 4.1) and study the time evolution of their associated "effective graphs", which are time-dependent subgraphs of a network with edges only between nodes that are receptive to each other (see section 3). We show numerically that our adaptive-confidence BCMs tend to have less "opinion fragmentation" than their associated baseline (i.e., nonadaptive) BCMs. In our numerical simulations, we study "final" opinion clusters (see subsection 4.2) to approximate limit opinion clusters. We demonstrate numerically that the connected components of the final effective graphs in our BCMs can have more complicated structures than those of the baseline BCMs.

1.1. Related work. There has been much research on standard (i.e., nonadaptive) HK and DW models on networks through numerical simulations [22,28,49,53] and both heuristic analytical arguments and mathematically rigorous proofs [5,28,48,50]. The DW model was studied initially on both a fully-mixed population (i.e., a complete network) and on a square-lattice network [19], and the HK model was studied initially only on a fully-mixed population [28]. Subsequently, the DW and HK models have been studied on a variety of networks [23,53,67]. See [6,58,59] for reviews of research on the standard DW and HK models and their generalizations.

Many researchers have generalized the HK and DW models by incorporating heterogeneity into the confidence bounds. Lorenz [51] extended these BCMs so that each node has its own confidence bound, which can result in asymmetric influence and opinion updates. Using numerical simulations, Lorenz demonstrated that these BCMs are more likely than the baseline BCMs to reach a consensus state when there are both open-minded and close-minded nodes (which have large and small confidence bounds, respectively). By analyzing the heterogeneous-confidence DW model of [51] on complete graphs, Chen et al. [14] proved almost-sure convergence of opinions for certain parameter values and derived sufficient conditions for the nodes of a network to eventually reach a consensus. In a related work, Chen et al. [13] examined a heterogeneous HK model with "environmental noise" (e.g., from media sources) and showed that heterogeneous confidence bounds in this setting can yield larger differences in node opinions in the infinite-time limit. Su et al. [70] examined the heterogeneous-confidence HK model of [51] and proved that at least some nodes of a network converge to a steady-state opinion in finite time.

Researchers have also incorporated edge-based heterogeneities in the confidence bounds of BCMs. Etesami [21] examined an HK model on networks with time-independent edge-heterogeneous confidence bounds and proved that their model is Lyapunov stable. Shang [68] studied a DW model in which each edge has a confidence bound that takes a value from an independent and identically distributed Poisson process. They derived sufficient conditions for consensus to occur almost surely for a one-dimensional lattice graph.

¹In our study, "opinion fragmentation" signifies the existence of at least two "major" opinion clusters, which include more than 1% of the nodes of a network. In subsection 4.3, we give more detail about how we define opinion fragmentation and major opinion clusters.

Other generalizations of BCMs and related opinion models generalize the model parameters by making them time-dependent or adaptive. Weisbuch et al. [77] studied a generalized DW model in which each node has a heterogeneous, time-dependent confidence bound that is proportional to the standard deviation of the opinions that that node observed in all prior interactions. They also considered a variant of their model that places more weight on the observed opinions from recent interactions. Deffuant et al. [18] examined a DW model with "relative agreement". In their model, each node has an uncertainty parameter that determines (1) whether it and the node with which it interacts influence each other and (2) the amount by which they influence each other. A node changes both its opinion and its uncertainty when another node influences it. Bagnoli et al. [3] considered a BCM on complete graphs in which each pair of adjacent nodes (i.e., each dyad) has an associated time-dependent affinity value (which determines whether or not they can influence each other) that depends on the magnitude of their opinion difference. Chacoma and Zanette [11] examined opinion and confidence changes in a questionnaire-based experiment, and they then proposed an agent-based opinion model based on the results of their experiment. Their model is not a BCM, but it does incorporate a notion of time-dependent confidence between nodes. Bernardo, Vasca, and Iervolino [7,75] developed variants of the HK model in which nodes have individual, time-dependent confidence bounds² that depend on the opinions of neighboring nodes. In their models, nodes adapt their confidence bounds through a heterophilic mechanism (i.e., they seek neighboring nodes whose opinions differ from theirs). By contrast, in our models, nodes do not actively seek neighbors with different opinions. Instead, their mutual receptiveness increases when their opinions are sufficiently close to each other.

In our paper, we incorporate adaptivity into the confidence bounds of BCMs, but one can instead incorporate adaptivity in the network structures of BCMs [20, 35, 40, 41].³ Kozma and Barrat [40, 41] modified the DW model to allow rewiring of "discordant" edges, which occur between nodes whose opinions differ from each other by more than the confidence bound. In their model, rewired edges connect to new nodes uniformly at random. Recently, Kan et al. [35] generalized this model by including both a confidence bound and an opinion-tolerance threshold, with discordant edges occurring between nodes whose opinions differ by more than that threshold. They incorporated opinion homophily into the rewiring probabilities, so nodes are more likely to rewire to nodes with more similar opinions. They observed in numerical simulations that it is often harder to achieve consensus in their adaptive DW model than in an associated baseline DW model.

There has been much theoretical development of models of opinion dynamics, and it is important to empirically validate these models [25, 76]. Some researchers have used questionnaires [11,71,74] or data from social-media platforms [37,39] to examine how opinions change in controlled experimental settings. Another approach is to develop models of opinion dynamics that infer model parameters [17,38] or opinion trajectories [54] from empirical data. There are many challenges to developing and validating models of opinion dynamics that represent real-world situations [4,52], but mechanistic modeling is valuable, as it (1) forces researchers to clearly specify relationships and assumptions during model development and (2) provides a framework to explore complex social phenomena [29,76].

²The confidence bounds update with time in different ways in the models in [75] and [7].

³See the reviews [8,66] for discussions of various notions of adaptivity in dynamical systems.

- 1.2. Organization of our paper. Our paper proceeds as follows. In section 2, we introduce our adaptive-confidence BCMs and discuss the associated baseline BCMs. In section 3, we give theoretical guarantees for our adaptive-confidence BCMs. We describe the specifications of our numerical simulations in section 4 and the results of our numerical simulations in section 5. In section 6, we summarize our main results and discuss possible avenues of future work. In Appendix A and Appendix B, we prove the results of subsection 3.2. We present additional numerical results for our adaptive-confidence HK model in Appendix C, and we present additional numerical results for our adaptive-confidence DW model in Appendix D. Our code and plots are available at https://gitlab.com/graceli1/Adaptive-Confidence-BCM.
- **2.** Baseline and adaptive BCMs. We extend the HK and DW models by introducing adaptive confidence bounds. For both the HK and DW models, which we study on networks, we first present the baseline BCM and then introduce our adaptive-confidence generalization of it. The nodes in our BCMs represent agents that have opinions that lie in the closed interval [0,1]. Let G=(V,E), where V is the set of nodes and E is the set of edges, denote a time-independent, unweighted, and undirected graph without self-edges or multi-edges. The edges in the set E specify which pairs of nodes can interact with each other at each discrete time t. Let N=|V| denote the number of nodes of the graph (i.e., network), $x_i(t)$ denote the opinion of node i at time i, and i denote the vector of the opinions of all nodes at time i (i.e., the entry i = i). We denote the edge that is attached to adjacent nodes i and i by i, i.
- **2.1. The HK model.** The baseline HK model [28, 42] is a discrete-time synchronous BCM on a time-independent, unweighted, and undirected graph G = (V, E) with no self-edges or multi-edges.⁴ At each time t, we update the opinion of each node i by calculating

(2.1)
$$x_i(t+1) = |I(i,x(t))|^{-1} \sum_{j \in I(i,x(t))} x_j(t),$$

where⁵ $I(i, x(t)) = \{i\} \cup \{j \mid |x_i(t) - x_j(t)| < c \text{ and } (i, j) \in E\} \subseteq \{1, 2, \dots, N\}$. The confidence bound $c \in [0, 1]$ controls the "open-mindedness" of nodes to different opinions. We say that adjacent nodes i and j are receptive to each other at time t if their opinion difference is less than the confidence bound c (i.e., $|x_i(t) - x_j(t)| < c$). Accordingly, I(i, x(t)) is node i itself along with all adjacent nodes to which i is receptive.⁶ The confidence bound c in the baseline HK model is homogeneous (i.e., the confidence bound is the same for all dyads) and time-independent.

2.2. Our HK model with adaptive confidence bounds. Our HK model with adaptive confidence bounds is similar to the baseline HK model with update rule (2.1), but now each edge $(i,j) \in E$ has a dyadic confidence bound $c_{ij}(t) \in [0,1]$ that is time-dependent and changes after each interaction between the nodes in that dyad. We refer to this model as our *adaptive-confidence HK model*. Instead of a fixed confidence bound, there is an initial confidence bound $c_0 \in (0,1)$ and we initialize

⁴The HK model was examined initially on a fully-mixed population [28], but we use its extension to networks (see, e.g., [23, 62, 67]) as our "baseline HK model".

⁵In [28, 42], $I(i, x(t)) = \{i\} \cup \{j \mid |x_i(t) - x_j(t)| \le c \text{ and } (i, j) \in E\}$. We use a strict inequality to be consistent with the strict inequality in the DW model.

 $^{^6}$ An alternative interpretation is that each node has a self-edge. We do not use this interpretation.

all of the confidence bounds⁷ to $c_{ij}(0) = c_0$ for each edge $(i, j) \in E$. There is also a confidence-increase parameter $\gamma \in [0, 1]$ and a confidence-decrease parameter $\delta \in [0, 1]$, which control how much $c_{ij}(t)$ increases and decreases, respectively, after each interaction.

At each time t, we update the opinion of each node i by calculating

(2.2)
$$x_i(t+1) = |I(i,x(t))|^{-1} \sum_{j \in I(i,x(t))} x_j(t),$$

where⁸ $I(i, x(t)) = \{i\} \cup \{j \mid |x_i(t) - x_j(t)| < c_{ij}(t) \text{ and } (i, j) \in E\} \subseteq \{1, 2, ..., N\}$. Adjacent nodes i and j are receptive to each other at time t if their opinion difference is less than their dyadic confidence bound c_{ij} (i.e., $|x_i(t) - x_j(t)| < c_{ij}(t)$). At each time, we also update each confidence bound c_{ij} by calculating

(2.3)
$$c_{ij}(t+1) = \begin{cases} c_{ij}(t) + \gamma(1 - c_{ij}(t)), & \text{if } |x_i(t) - x_j(t)| < c_{ij}(t) \\ \delta c_{ij}(t), & \text{if } |x_i(t) - x_j(t)| \ge c_{ij}(t). \end{cases}$$

That is, if the opinion difference between adjacent nodes i and j is smaller than their confidence bound at time t, their associated dyadic confidence bound c_{ij} increases; otherwise, their dyadic confidence bound decreases. Larger values of γ correspond to sharper increases in the receptiveness between nodes when nodes compromise their opinions. Smaller values of δ correspond to sharper drops in the receptiveness between nodes when nodes interact but do not compromise.

Because $c_0 \in (0, 1)$ and $\gamma, \delta \in [0, 1]$, the update rule (2.3) preserves $c_{ij}(t) \in (0, 1)$ for each edge (i, j) and all times t. If $(\gamma, \delta) = (0, 1)$, then $c_{ij}(t) = c_0$ for all t and all edges $(i, j) \in E$. That is, the confidence bounds are homogeneous and time-independent, so our adaptive-confidence HK model reduces to the baseline HK model.

2.3. The DW model. The baseline DW model [19] is a discrete-time asynchronous BCM on a time-independent, unweighted, and undirected graph G = (V, E) with no self-edges or multi-edges. At each time t, we choose an edge $(i, j) \in E$ uniformly at random. If nodes i and j are receptive to each other (i.e., if the opinion difference $|x_i(t) - x_j(t)|$ is less than the confidence bound c), we update the opinions of these nodes by calculating

(2.4)
$$x_i(t+1) = x_i(t) + \mu(x_j(t) - x_i(t)),$$

$$x_j(t+1) = x_j(t) + \mu(x_i(t) - x_j(t)),$$

where $\mu \in (0, 0.5]$ is the compromise parameter⁹. Otherwise, the opinions x_i and x_j remain the same. At a given time t, we do not update the opinions of any nodes other than i and j. The confidence bound $c \in [0, 1]$ in the baseline DW model is homogeneous (i.e., the confidence bound is the same for all dyads) and time-independent. As in the HK model, the confidence bound c controls the open-mindedness of nodes

⁷When $c_0 = 0$, nodes are never receptive to their neighbors (i.e., $c_{ij}(t) = 0$ for all adjacent nodes i and j at all times t). When $c_0 = 1$, all nodes are always receptive to all of their neighbors (i.e., $c_{ij}(t) = 1$ for all adjacent nodes i and j at all times t). We do not examine these values of c_0 .

⁸Although equations (2.1) and (2.2) look the same, they use different definitions of the quantity I(i, x(t)). Equation (2.1) has a homogeneous and time-independent confidence bound, whereas equation (2.2) has heterogeneous and adaptive confidence bounds.

⁹Alternatively, one can consider $\mu \in (0,1)$ as in Meng et al. [53], although this is an uncommon choice. When $\mu > 0.5$, nodes "overcompromise" when they change their opinions; they overshoot the mean opinion and change which side of the mean opinion they are on.

to different opinions. The compromise parameter μ indicates how much nodes adjust their opinions when they interact with a node to whom they are receptive. When $\mu = 0.5$, two interacting nodes that are receptive to each other precisely average their opinions; when $\mu \in (0,0.5)$, interacting nodes that are receptive to each other move towards each others' opinions, but they do not adopt the mean opinion. Unlike in the HK model, the asynchronous update rule (2.4) of the DW model incorporates only pairwise opinion updates.

2.4. Our DW model with adaptive confidence bounds. We refer to our DW model with adaptive confidence bounds as our adaptive-confidence DW model. As in the baseline DW model, there is a compromise parameter $\mu \in (0, 0.5]$. As in our adaptive-confidence HK model, we initialize the confidence bounds in our adaptive-confidence DW model to be $c_{ij}(0) = c_0$, where $c_0 \in (0,1)$ is the initial confidence bound. There again is a confidence-increase parameter $\gamma \in [0,1]$ and a confidence-decrease parameter $\delta \in [0,1]$, which control how much $c_{ij}(t)$ increases and decreases, respectively, after each interaction.

At each time t, we select an edge $(i,j) \in E$ uniformly at random. If nodes i and j are receptive to each other (i.e., if $|x_i(t) - x_j(t)| < c_{ij}(t)$), we update the opinions of nodes i and j using the DW update rule (2.4). Otherwise, the opinions x_i and x_j remain the same. We also update the dyadic confidence bound c_{ij} using equation (2.3). That is, if the opinions of nodes i and j differ by less than their current dyadic confidence bound at time t, the confidence bound increases; otherwise, it decreases. The update rules preserves $c_{ij}(t) \in (0,1)$ for each edge (i,j) and all times t. All other opinions and confidence bounds remain the same. Our adaptive-confidence DW model reduces to the baseline DW model when $(\gamma, \delta) = (0, 1)$.

3. Theoretical results. We now discuss some theoretical guarantees of our BCMs. We study them on time-independent, unweighted, and undirected graphs without self-edges or multi-edges.

As a consequence of Theorem 1 (which we state shortly), the opinion of each node in our BCMs converges to some limit value. We define the *limit opinion* x^i of node i as $\lim_{t\to\infty} x_i(t)$. We say that nodes i and j are in the same *limit opinion cluster* if

(3.1)
$$\lim_{t \to \infty} x_i(t) = \lim_{t \to \infty} x_j(t).$$

Therefore, equation (3.1) gives an equivalence relation on the set of nodes; the limit opinion clusters are the equivalence classes.

A graph G = (V, E) in a BCM has an associated time-dependent effective graph $G_{\text{eff}}(t)$, which is a subgraph of G with edges only between nodes that are receptive to each other at time t.¹¹ That is,

(3.2)
$$G_{\text{eff}}(t) = (V, E_{\text{eff}}(t)),$$

$$E_{\text{eff}}(t) = \{(i, j) \in E \text{ such that } |x_i(t) - x_j(t)| < c_{ij}(t)\}.$$

Consider the following theorem, which was stated and proved by Lorenz [48].

 $^{^{10}}$ As in our adaptive-confidence HK model, when $c_0 = 0$, nodes are never receptive to any of their neighbors (i.e., $c_{ij}(t) = 0$ for all adjacent nodes i and j at all times t). When $c_0 = 1$, nodes are always receptive to all of their neighbors (i.e., $c_{ij}(t) = 1$ for all adjacent nodes i and j at all times t). We do not examine these values of c_0 .

¹¹Other researchers have referred to the effective graph as a "confidence graph" [6], a "communication graph" [9], and a "corresponding graph" [79].

Theorem 1. Let $\{A(t)\}_{t=0}^{\infty} \in \mathbb{R}_{\geq 0}^{N \times N}$ be a sequence of row-stochastic matrices. Suppose that each matrix satisfies the following properties:

- (1) The diagonal entries of A(t) are positive.
- (2) For each $i, j \in \{1, ..., N\}$, we have $[A(t)]_{ij} > 0$ if and only if $[A(t)]_{ji} > 0$.
- (3) There is a constant $\alpha > 0$ such that the smallest positive entry of A(t) for each t is larger than α .

Given times t_0 and t_1 with $t_0 < t_1$, let

(3.3)
$$A(t_0, t_1) = A(t_1 - 1) \times A(t_1 - 2) \times \cdots \times A(t_0).$$

If conditions (1)-(3) are satisfied, then there exists a time t' and pairwise-disjoint classes $\mathcal{I}_1 \cup \cdots \cup \mathcal{I}_p = \{1, \ldots, N\}$ such that if we reindex the rows and columns of the matrices in the order $\mathcal{I}_1, \ldots, \mathcal{I}_p$, then

(3.4)
$$\lim_{t \to \infty} A(0,t) = \begin{bmatrix} K_1 & 0 \\ & \ddots & \\ 0 & K_p \end{bmatrix} A(0,t') ,$$

where each K_q , with $q \in \{1, 2, ..., p\}$, is a row-stochastic matrix of size $|\mathcal{I}_q| \times |\mathcal{I}_q|$ whose rows are all the same.

As stated in [48], Theorem 1 guarantees that the opinion of each node convergences to a limit opinion in the baseline HK and DW models. Because the node opinions in our adaptive-confidence HK and DW models update in the same way as in the corresponding baseline BCMs (see (2.1) and (2.4), respectively), it follows that the node opinions in our models also converge to a limit opinion.

3.1. Adaptive-confidence HK model.

3.1.1. Confidence-bound analysis. In Theorem 2, we give our main result about the behavior of the confidence bounds (which update according to (2.3)) in our adaptive-confidence HK model.

THEOREM 2. In our adaptive-confidence HK model (with update rules (2.2) and (2.3)) with parameters $\gamma \in (0,1]$ and $\delta \in [0,1)$, the dyadic confidence bound $c_{ij}(t)$ of each pair of adjacent nodes, i and j, converges either to 0 or to 1. Furthermore, if i and j are in different limit opinion clusters, then $c_{ij}(t)$ converges to 0.

We prove Theorem 2 by proving Lemma 3.1, Lemma 3.2 and Lemma 3.3, which we state shortly. Because $c_{ij}(t) \in [0,1]$, Lemma 3.2 gives convergence (because an eventually monotone¹² sequence in [0,1] must converge). By Lemma 3.3, we then have convergence either to 0 or to 1. Furthermore, by Lemma 3.2, if nodes i and j are in different limit opinion clusters, then $c_{ij}(t)$ must eventually be strictly decreasing and hence must converge to 0. However, if adjacent nodes i and j are in the same limit opinion cluster, then c_{ij} does not necessarily converge to 1. In fact, as we discuss in section 5, our numerical simulations suggest that it is possible for the confidence bound of adjacent nodes in the same limit opinion cluster to instead converge to 0.

In Theorem 2, Lemma 3.2, and Lemma 3.3, we consider our adaptive-confidence HK model with parameters $\gamma \in (0,1]$ and $\delta \in [0,1)$. These parameter restrictions

 $^{^{12} \}text{We}$ say that a discrete time series a(t) is "eventually monotone increasing" (respectively, "eventually monotone decreasing") if there exists a time T such that $a(t+1) \geq a(t)$ (respectively, $a(t+1) \leq a(t)$) for all $t \geq T$. Additionally, we say that a(t) is "eventually strictly increasing" (respectively, "eventually strictly decreasing") if there exists a time T such that a(t+1) > a(t) (respectively, a(t+1) < a(t)) for all times $t \geq T$.

preclude the baseline HK model (which is equivalent to our adaptive-confidence HK model with $(\gamma, \delta) = (0, 1)$). However, in Lemma 3.1, we consider $\gamma \in [0, 1]$ and $\delta \in [0, 1]$. Therefore, Lemma 3.1 also applies to the baseline HK model, so we use it in our proof of Theorem 4 for the baseline HK model.

LEMMA 3.1. Consider our adaptive-confidence HK model (with update rules (2.2) and (2.3)) with parameters $\gamma \in [0,1]$ and $\delta \in [0,1]$. There is a time T such that no adjacent nodes i and j in different limit opinion clusters (i.e., $x^i \neq x^j$) are receptive to each other at any time $t \geq T$. That is, for all pairs of adjacent nodes i and j with $x^i \neq x^j$, we have $|x_i(t) - x_j(t)| \geq c_{ij}(t)$ for all times $t \geq T$.

Proof. Consider a pair of adjacent nodes, i and j, that are in different limit opinion clusters (i.e., $x^i \neq x^j$). Let d be 1 more than the largest degree of a node of the graph G; that is, $d = 1 + \max_{i \in V} \deg(i)$. Choose T such that the inequalities

$$(3.5) |x_k(t) - x^k| < \frac{1}{4d} \min_{x^m \neq x^n} |x^m - x^n|,$$

$$(3.6) |x_k(t) - x_k(t')| < \frac{1}{4d} \min_{x^m \neq x^n} |x^m - x^n|$$

hold for each node k and for all $t' > t \ge T$.

We claim that nodes i and j are not receptive to each other at any time $t \geq T$. Suppose the contrary. There then must exist some time $t \geq T$ and adjacent nodes i and j with $x^i \neq x^j$ and $|x_i(t) - x_j(t)| < c_{ij}(t)$. Fix such a time t and choose a node i that gives the smallest limit opinion value x^i such that there is a neighboring node j with $x^j \neq x^i$ and $|x_i(t) - x_j(t)| < c_{ij}(t)$.

For this node i, let $q = |I(i, x(t))| \le d$. Because of our choice of x^i , we have

(3.7)
$$\frac{1}{q} \left| \sum_{\substack{j \in I(i,x(t)) \\ j \neq i}} (x^i - x^j) \right| = \frac{1}{q} \sum_{\substack{j \in I(i,x(t)) \\ j \neq i}} (x^j - x^i) \ge \frac{1}{d} \min_{x^m \neq x^n} |x^m - x^n|.$$

Using (3.5), we obtain

$$\frac{1}{q} \left| \sum_{\substack{j \in I(i,x(t)) \\ j \neq i}} (x^{i} - x^{j}) \right| \leq \frac{1}{q} \sum_{\substack{j \in I(i,x(t)) \\ j \neq i}} \left| x_{i}(t) - x^{i} \right| + \frac{1}{q} \left| \sum_{\substack{j \in I(i,x(t)) \\ j \neq i}} (x_{i}(t) - x_{j}(t)) \right| + \frac{1}{q} \sum_{\substack{j \in I(i,x(t)) \\ j \neq i}} \left| x_{j}(t) - x^{j} \right|$$

$$\leq 2 \left(\frac{q-1}{q} \right) \left(\frac{1}{4d} \right) \min_{x^{m} \neq x^{n}} \left| x^{m} - x^{n} \right| + \frac{1}{q} \left| \sum_{\substack{j \in I(i,x(t)) \\ j \neq i}} (x_{i}(t) - x_{j}(t)) \right|$$

$$\leq \frac{1}{2d} \min_{x^{m} \neq x^{n}} \left| x^{m} - x^{n} \right| + \frac{1}{q} \left| \sum_{\substack{j \in I(i,x(t)) \\ j \neq i}} (x_{i}(t) - x_{j}(t)) \right| .$$

$$(3.8)$$

Combining (3.7) and (3.8) yields

(3.9)
$$\frac{1}{q} \left| \sum_{\substack{j \in I(i,x(t)) \\ j \neq i}} (x_i(t) - x_j(t)) \right| > \frac{1}{2d} \min_{x^m \neq x^n} |x^m - x^n|.$$

Using the HK opinion-update rule (2.2) and the inequality (3.6), we also have

(3.10)
$$\frac{1}{q} \left| \sum_{\substack{j \in I(i,x(t))\\j \neq i}} (x_i(t) - x_j(t)) \right| = |x_i(t+1) - x_i(t)| < \frac{1}{4d} \min_{x^m \neq x^n} |x^m - x^n|.$$

The relations (3.9) and (3.10) cannot hold simultaneously, so nodes i and j are not receptive to each other at any time $t \geq T$.

LEMMA 3.2. In our adaptive-confidence HK model (with update rules (2.2) and (2.3)) with parameters $\gamma \in (0,1]$ and $\delta \in [0,1)$, the dyadic confidence bound $c_{ij}(t)$ of each pair of adjacent nodes, i and j, is eventually either strictly increasing or strictly decreasing. That is, there is a time T such that exactly one of the inequalities $c_{ij}(t_1) < c_{ij}(t_2)$ and $c_{ij}(t_1) > c_{ij}(t_2)$ holds for all times $t_2 > t_1 \ge T$. Furthermore, if nodes i and j are in different limit opinion clusters (i.e., if $x^i \ne x^j$), then $c_{ij}(t)$ is eventually strictly decreasing.

Proof. We first consider c_{ij} for adjacent nodes i and j that are in different limit opinion clusters (i.e., $x^i \neq x^j$). By Lemma 3.1, there is a time T such that nodes i and j are mutually unreceptive at all times $t \geq T$. Consequently, $c_{ij}(t)$ cannot increase at any time $t \geq T$ and must be monotone decreasing.

Because the adaptive-confidence HK model updates synchronously and the initial confidence bound $c_0 \in (0,1)$, each confidence bound c_{ij} must change at each time t. That is, for all pairs of adjacent nodes i and j and all times t, we have $c_{ij}(t+1) \neq c_{ij}(t)$. Consequently, for all adjacent nodes i and j in distinct limit opinion clusters and for all times $t \geq T$, we have that c_{ij} is strictly decreasing (i.e., $c_{ij}(t+1) < c_{ij}(t)$).

Now consider adjacent nodes i and j that are in the same limit opinion cluster (i.e., $x^i = x^j$). Choose T > 0 such that

$$(3.11) |x_k(t) - x^k| < \frac{\gamma}{2}$$

for each node k and all $t \geq T$. We claim that there exists some $T_{ij} \geq T$ such that the dyadic confidence bound c_{ij} is either strictly decreasing (i.e., $c_{ij}(t+1) < c_{ij}(t)$) or strictly increasing (i.e., $c_{ij}(t+1) > c_{ij}(t)$) for all times $t \geq T_{ij}$.

If c_{ij} is strictly decreasing for all $t \geq T$, we choose $T_{ij} = T$. If c_{ij} is not strictly decreasing for all $t \geq T$, there must exist some time $T_{ij} \geq T$ at which $|x_i(T_{ij}) - x_j(T_{ij})| < c_{ij}(T_{ij})$; therefore, $c_{ij}(T_{ij} + 1) > c_{ij}(T_{ij})$. Without loss of generality, let T_{ij} be the earliest such time. We will show by induction that $c_{ij}(t+1) > c_{ij}(t)$ for all $t \geq T_{ij}$. By assumption, this inequality holds for the base case $t = T_{ij}$.

Suppose that $c_{ij}(t+1) > c_{ij}(t)$ for some value of $t \ge T_{ij}$. We must then also have $|x_i(t) - x_j(t)| < c_{ij}(t)$ and

(3.12)
$$c_{ij}(t+1) = c_{ij}(t) + \gamma(1 - c_{ij}(t)) \ge \gamma.$$

By the inequality (3.11), we have

$$(3.13) |x_k(t') - x_{k'}(t')| \le |x_k(t') - x^k| + |x^k - x^{k'}| + |x^{k'} - x_{k'}(t')| < \gamma$$

for each node pair k and k' with $x^k = x^{k'}$ and all times $t' \ge T$. Because $t+1 > T_{ij} \ge T$, it follows that

$$(3.14) |x_i(t+1) - x_j(t+1)| < \gamma < c_{ij}(t+1),$$

so $c_{ij}(t+2) > c_{ij}(t+1)$. Consequently, by induction, if c_{ij} increases at $t = T_{ij}$, then c_{ij} is strictly increasing (i.e., $c_{ij}(t+1) > c_{ij}(t)$) for all $t \ge T_{ij}$. Therefore, there exists some time T_{ij} such that c_{ij} is either strictly decreasing or strictly increasing for all $t \ge T_{ij}$.

In summary, we have shown that c_{ij} is eventually strictly decreasing for all adjacent nodes i and j in different limit opinion clusters. Additionally, for all adjacent nodes i and j in the same limit opinion cluster, we have shown that c_{ij} is eventually either strictly decreasing or strictly increasing.

LEMMA 3.3. Consider our adaptive-confidence HK model (with update rules (2.2) and (2.3)) with parameters $\gamma \in (0,1]$ and $\delta \in [0,1)$. Suppose that $c^{ij} = \lim_{t \to \infty} c_{ij}(t)$ exists. It then follows that either $c^{ij} = 0$ or $c^{ij} = 1$.

Proof. Given $\epsilon > 0$, choose a time T so that the inequalities

$$(3.15) |c_{ij}(t) - c^{ij}| < \epsilon/2,$$

(3.16)
$$|c_{ij}(t_1) - c_{ij}(t_2)| < \frac{1}{2} \left(\min\{1 - \delta, \gamma\} \right) \epsilon$$

hold for all times $t, t_1, t_2 \geq T$. Fix some time $t \geq T$. It must be the case that either

$$(3.17) c_{ij}(t+1) = \delta c_{ij}(t)$$

or

(3.18)
$$c_{ij}(t+1) = c_{ij}(t) + \gamma(1 - c_{ij}(t)).$$

Suppose first that $c_{ij}(t+1) = \delta c_{ij}(t)$. In this case, we claim that $c^{ij} = 0$. To verify this claim, first note that $c_{ij}(t) - c_{ij}(t+1) = (1-\delta)c_{ij}(t)$. Because $c_{ij}(t) - c_{ij}(t+1) < \frac{1}{2}(1-\delta)\epsilon$, we see that $c_{ij}(t) < \epsilon/2$. Therefore,

$$0 \le c^{ij} \le |c^{ij} - c_{ij}(t)| + |c_{ij}(t)|$$
$$< \epsilon/2 + \epsilon/2$$
$$= \epsilon,$$

which implies that $c^{ij} = 0$.

Now suppose that $c_{ij}(t+1) = c_{ij}(t) + \gamma(1 - c_{ij}(t))$. Note that $c_{ij}(t+1) - c_{ij}(t) = \gamma(1 - c_{ij}(t)) < \frac{1}{2}\gamma\epsilon$, which implies that $1 - c_{ij}(t) < \epsilon/2$. Additionally,

$$0 \le 1 - c^{ij} \le |1 - c_{ij}(t)| + |c_{ij}(t) - c^{ij}|$$
$$< \epsilon/2 + \epsilon/2$$
$$= \epsilon,$$

which implies that $c^{ij} = 1$.

Therefore, it follows that either $c^{ij} = 0$ or $c^{ij} = 1$.

3.1.2. Effective-graph analysis. In this section, we discuss the convergence of effective graphs in our adaptive-confidence HK model (see Theorem 3) and the baseline HK model (see Theorem 4). Our proofs of convergence employ some results from subsection 3.1.1.

Theorem 3. In our adaptive-confidence HK model with parameters $\gamma \in (0,1]$ and $\delta \in [0,1)$, the effective graph $G_{\text{eff}}(t)$ is eventually constant with respect to time. That is, there is some time T such that $G_{\text{eff}}(t) = G_{\text{eff}}(T)$ for all times $t \geq T$. Moreover, all of the edges of the limit effective graph $\lim_{t \to \infty} G_{\text{eff}}(t)$ are between nodes in the same limit opinion cluster.

Proof. By Lemma 3.2, we can choose a time T such that each dyadic confidence bound c_{ij} is either strictly increasing or strictly decreasing for all times $t \geq T$.

For $t \geq T$, if $c_{ij}(t)$ is strictly decreasing, then we necessarily have that $|x_i(t) - x_j(t)| \geq c_{ij}(t)$ for all $t \geq T$, so $(i,j) \notin E_{\text{eff}}(t)$ for all $t \geq T$. If $c_{ij}(t)$ is strictly increasing, then $|x_i(t) - x_j(t)| < c_{ij}(t)$ for all $t \geq T$, so $(i,j) \in E_{\text{eff}}(t)$ for all $t \geq T$. Therefore, the set $E_{\text{eff}}(t)$ of edges of the effective graph is constant for all $t \geq T$, so the effective graph is constant for $t \geq T$.

For nodes i and j in different limit opinion clusters (i.e., $x^i \neq x^j$), Lemma 3.2 guarantees that the confidence bound c_{ij} is strictly decreasing for all times $t \geq T$. Therefore, $|x_i(t) - x_j(t)| \geq c_{ij}(t)$ for all $t \geq T$, so $(i, j) \notin E_{\text{eff}}(t)$ for all $t \geq T$.

Theorem 3 states that all edges of a limit effective graph are between nodes in the same limit opinion cluster. However, the edges between nodes in the same limit opinion cluster do not have to exist in the limit effective graph. As we will discuss in subsection 4.3 and section 5, our numerical simulations suggest that our adaptive-confidence BCMs can have adjacent nodes in the same limit opinion cluster whose associated dyadic confidence bound converges to 0. The associated edge is thus not in the limit effective graph.

Theorem 4 guarantees that the effective graphs in the baseline HK model converge in the limit $t \to \infty$. Unlike in our adaptive-confidence HK model, all edges between nodes in the same limit opinion cluster in the baseline HK model must exist in the limit effective graph. Therefore, the limit opinion values in the baseline HK model fully determine the structure of the limit effective graph.

THEOREM 4. In the baseline HK model (with update rule (2.1)), the effective graph $G_{\text{eff}}(t)$ is eventually constant with respect to time. That is, there is some time T such that $G_{\text{eff}}(t) = G_{\text{eff}}(T)$ for all times $t \geq T$. Moreover, the edge $(i, j) \in E$ exists in the limit effective graph if and only if this edge is between two nodes in the same limit opinion cluster (i.e., $x^i = x^j$).

Proof. We first consider adjacent nodes, i and j, that are in different limit opinion clusters (i.e., $x^i \neq x^j$). By Lemma 3.1, because our adaptive-confidence HK model with $\gamma = 0$ and $\delta = 1$ reduces to the baseline HK model, there exists a time T_1 such that nodes i and j are not receptive to each other (i.e., $|x_i(t) - x_j(t)| \geq c$) at any time $t \geq T_1$. Therefore, the edge $(i, j) \notin E_{\text{eff}}(t)$ at any time $t \geq T_1$.

Now consider adjacent nodes, i and j, that are in the same limit opinion cluster (i.e., $x^i = x^j$). Choose a time T_2 such that $|x_k(t) - x^k| < c/2$ for each node k and all times $t \ge T_2$. For all $t \ge T_2$, we then have

$$|x_i(t) - x_j(t)| \le |x_i(t) - x^i| + |x^i - x^j| + |x^j - x_j(t)| < c/2 + 0 + c/2 = c.$$

Therefore, at any time $t \geq T_2$, nodes i and j are receptive to each other and the edge $(i,j) \in E_{\text{eff}}(t)$. By taking $T = \max\{T_1, T_2\}$, for any time $t \geq T$, we have that

 $(i,j) \notin E_{\text{eff}}(t)$ for all edges (i,j) with $x^i \neq x^j$ and that $(i,j) \in E_{\text{eff}}(t)$ for all edges (i,j) with $x^i = x^j$.

- **3.2.** Adaptive-confidence DW model. In this section, we discuss our theoretical results for the confidence bounds and effective graphs in our adaptive-confidence DW model. Both the baseline DW model and our adaptive-confidence DW model are asynchronous and stochastic. At each discrete time, we uniformly randomly select one pair of adjacent nodes to interact. Because of the stochasticity in the baseline and adaptive-confidence DW models, our theoretical results for them are in an "almost sure" sense. By contrast, our theoretical results (see subsection 3.1) are deterministic for the baseline and adaptive HK models.
- **3.2.1.** Confidence-bound analysis. We now give our main result about the behavior of the confidence bounds in our adaptive-confidence DW model (which has the update rules (2.4) and (2.3)). This result mirrors the main result for our adaptive-confidence HK model in subsection 3.1.1.

Theorem 5. In our adaptive-confidence DW model (with update rules (2.4) and (2.3)) with parameters $\gamma \in (0,1]$ and $\delta \in [0,1)$, the dyadic confidence bound $c_{ij}(t)$ of each pair of adjacent nodes, i and j, converges either to 0 or to 1 almost surely. Moreover, if nodes i and j are in different limit opinion clusters (i.e., $x^i \neq x^j$), then $c_{ij}(t)$ converges to 0 almost surely.

We prove Theorem 5 by proving Lemma 3.4 and Lemma 3.5, which we state shortly and prove in Appendix A.1. Because our adaptive-confidence DW model updates asynchronously, Lemma 3.4 guarantees eventual monotone increase or decrease of the confidence bounds. This result differs from the eventual strict increase or decrease in the confidence bounds in our adaptive-confidence HK model (see Lemma 3.2). (See Footnote 12 for our usage of the terms "eventual monotone increase" (and decrease) and "eventual strict increase" (and decrease).) Because $c_{ij}(t) \in [0,1]$, Lemma 3.4 implies convergence (because an eventually monotone sequence in [0,1] must converge). By Lemma 3.5, we have almost sure convergence to 0 or to 1. Moreover, if nodes i and j are in different limit opinion clusters, then Lemma 3.4 guarantees that $c_{ij}(t)$ is monotone decreasing. By Lemma 3.5, $c_{ij}(t)$ thus almost surely converges to 0.

LEMMA 3.4. In our adaptive-confidence DW model (with update rules (2.4) and (2.3)) with parameters $\gamma \in (0,1]$ and $\delta \in [0,1)$, the dyadic confidence bound $c_{ij}(t)$ of each pair of adjacent nodes, i and j, is eventually monotone increasing or monotone decreasing. That is, there is a time T such that exactly one of the inequalities $c_{ij}(t_1) \leq c_{ij}(t_2)$ and $c_{ij}(t_1) \geq c_{ij}(t_2)$ holds for all times $t_2 > t_1 \geq T$.

Furthermore, if nodes i and j are in different limit opinion clusters, then $c_{ij}(t)$ is eventually monotone decreasing.

- LEMMA 3.5. Consider our adaptive-confidence DW model (with update rules (2.4) and (2.3)) with parameters $\gamma \in (0,1]$ and $\delta \in [0,1)$. Suppose that $c_{ij} = \lim_{t \to \infty} c_{ij}(t)$ exists. It then follows that, almost surely, either $c_{ij} = 0$ or $c_{ij} = 1$.
- **3.2.2.** Effective-graph analysis. We now present Theorem 6, which is our main result about effective graphs in our adaptive-confidence DW model. In Appendix A.2, we present its proof, which uses results from subsection 3.2.1.

THEOREM 6. In our adaptive-confidence DW model (with update rules (2.4) and (2.3)) with parameters $\gamma \in (0,1]$ and $\delta \in [0,1)$, the effective graph $G_{\rm eff}(t)$ almost

surely eventually has edges only between nodes of the same limit opinion cluster. That is, there is almost surely some time T such that for all times $t \geq T$, we have that $(i,j) \in E_{\text{eff}}(t)$ implies that nodes i and j are in the same limit opinion cluster (i.e., $x^i = x^j$).

Unlike in our adaptive-confidence HK model, $\lim_{t\to\infty}G_{\rm eff}(t)$ may not exist in our adaptive-confidence DW model. When the limit does exist, we refer to $\lim_{t\to\infty}G_{\rm eff}(t)$ as the limit effective graph.

For completeness, we now state Theorem 7, which guarantees the almost-sure convergence of the effective graphs as $t \to \infty$ in the baseline DW model. In Appendix B, we prove Theorem 7 by first proving Lemma B.1 and Lemma B.2. Because the baseline DW model has a time-independent confidence bound c, our proof of Theorem 7 uses different ideas than our proof of Theorem 6.

THEOREM 7. Consider the baseline DW model (with update rule (2.4)). Almost surely, the effective graph $G_{\rm eff}(t)$ is eventually constant with respect to time. That is, there is almost surely a time T such that $G_{\rm eff}(t) = G_{\rm eff}(T)$ for all times $t \geq T$.

Furthermore, suppose that the limit effective graph $\lim_{t\to\infty} G_{\text{eff}}(t)$ exists. If adjacent nodes i and j have the same limit opinion (i.e., if $x^i = x^j$), then the edge (i,j) is in the limit effective graph. Additionally, if the edge (i,j) is in the limit effective graph, then $x^i = x^j$ almost surely.

- 4. Details of our numerical simulations. We now discuss the details of our numerical simulations of our adaptive-confidence HK and DW models.
- **4.1. Network structures.** We first simulate our adaptive-confidence HK and DW models on complete graphs, and we then examine our models on a variety of networks and study how different network structures affect their behaviors. We simulate our adaptive-confidence HK model on synthetic networks that we generate using random-graph models, and we simulate both adaptive-confidence BCMs on networks from empirical data. Because of computational limitations, we consider larger networks for the adaptive-confidence HK model than for the adaptive-model DW model.

We simulate our adaptive-confidence HK model on a complete graph, G(N,p) Erdős–Rényi (ER) random graphs, and two-community stochastic-block-model (SBM) random graphs. In each case, we consider graphs with 1000 nodes. We also simulate our adaptive-confidence HK model on social networks from the FACEBOOK100 data set [63, 72].

A G(N,p) ER graph has N nodes and independent probability p of an edge between each pair of distinct nodes [57]. When p=1, this yields a complete graph. We consider G(N,p) graphs with $p \in \{0.1,0.5\}$ to vary the sparsity of the graphs while still yielding connected graphs for our simulations. All of the ER graphs in our simulations are connected.

To determine how a network with an underlying community structure affects the dynamics of our adaptive-confidence HK model, we consider undirected SBM networks [57] with a 2×2 block structure in which each block corresponds to an ER graph. To construct these SBMs, we partition a network into two sets of nodes; one set (which we denote by A) has 75% of the nodes, and the other set (which we denote by B) has the remaining 25% of the nodes. Our choice is inspired by the two-community SBM that was considered in [44]. We define a symmetric edge-probability matrix

$$(4.1) P = \begin{bmatrix} P_{\text{AA}} & P_{\text{AB}} \\ P_{\text{AB}} & P_{\text{BB}} \end{bmatrix},$$

where P_{AA} and P_{BB} are the probabilities of an edge between two nodes within the sets A and B, respectively, and P_{AB} is the probability of an edge between a node in set A and a node in set B. In our simulations, $P_{AA} = P_{BB} = 1$ and $P_{AB} = 0.01$.

In addition to synthetic networks, we also simulate our adaptive-confidence HK model on several real-world networks. For each network, we use the largest connected component¹³ (LCC). In Table 1, we give the numbers of nodes and edges in the LCCs of these networks, which are social networks from the FACEBOOK100 data set [63,72]. In each of these networks, the nodes are the Facebook pages of individuals at a university and the edges encode Facebook "friendships" between individuals in a one-day snapshot of the network from fall 2005 [63,72]. The numbers of nodes in the LCCs of the examined Facebook networks range from 962 to 14,917.

For our adaptive-confidence DW model, we examine a complete graph and one real-world network. We simulate our adaptive-confidence DW model on a 100-node complete graph, which is one tenth of the size of the complete graph that we consider for our adaptive-confidence HK model. We use this smaller size because of computational limitations. Our simulations of our adaptive-confidence DW model on a 100-node complete graph frequently reach our "bailout time" (see subsection 4.2 and Table 5) for small initial confidence bounds. We also simulate our adaptive-confidence DW model on the LCC of the real-world NETSCIENCE network of coauthorships between researchers in network science [56].

Table 1

The real-world networks on which we simulate our adaptive-confidence BCMs. For each network, we use the largest connected component and indicate the numbers of nodes and edges in that component.

Network	Number of Nodes	Number of Edges	Model
NETSCIENCE	379	914	DW
Reed	962	18,812	HK
SWARTHMORE	1657	61,049	HK
OBERLIN	2920	89,912	HK
Pepperdine	3440	152,003	HK
RICE	4083	184,826	HK
UC SANTA BARBARA	14,917	482,215	HK

4.2. Simulation specifications. In Table 2, we indicate the values of the model parameters that we examine in our simulations of our BCMs. The BCM parameters are the confidence-increase parameter γ , the confidence-decrease parameter δ , the initial confidence bound c_0 , and (for the adaptive-confidence DW model only) the compromise parameter μ . For both our HK and DW models, the parameter pair $(\gamma, \delta) = (0, 1)$ corresponds to the associated baseline BCM.

Our BCM simulations include randomness both from the initial opinions of the nodes and from generating specific networks in random-graph ensembles. The adaptive-confidence DW model also has randomness from the selection of nodes at each time step. We use Monte Carlo simulations to mitigate the effects of noise. For each parameter set of a random-graph model (i.e., the ER and SBM graphs), we generate 5 graphs. Additionally, for each graph, we generate 10 sets of initial opinions uniformly at random and reuse these sets of opinions for all BCM parameter values.

 $[\]overline{^{13}}$ A connected component [57] of an undirected network G is a maximal subgraph with a path

Table 2

The BCM parameter values that we examine in simulations of our adaptive-confidence BCMs. We consider more parameter values for complete graphs than for the other networks. We consider all of the indicated values for complete graphs, and we consider values without the asterisk (*) for the ER, SBM, and real-world networks.

Model	BCM Parameters			
	$\gamma \in \{0, 0.0001^*, 0.0005^*, 0.001, 0.005, 0.01, 0.05, 0.1^*\}$			
Adaptive-Confidence HK	$\delta \in \{0.01^*, 0.1^*, 0.5, 0.9, 0.95, 0.99, 1\}$			
	$c_0 \in \{0.02, 0.03, \dots, 0.19, 0.20, 0.30, 0.40, 0.50\}$			
	$\gamma \in \{0.1, 0.3, 0.5^*\}$			
Adaptive-Confidence DW	$\delta \in \{0.3^*, 0.5, 0.7^*\}$			
Adaptive-Confidence DW	$c_0 \in \{0.1, 0.2, 0.3, 0.4, 0.5, 0.6, 0.7, 0.8, 0.9\}$			
	$\mu \in \{0.1, 0.3, 0.5\}$			

^{*} We consider these parameter values only for complete graphs.

For our numerical simulations, we need a stopping criterion, as it can potentially take arbitrarily long for nodes to reach their limit opinions in a BCM simulation. We consider the effective graph $G_{\rm eff}(t)$, which we recall (see section 3) is the subgraph of the original graph G with edges only between nodes that are receptive to each other at time t. In our simulations, each of the connected components of $G_{\rm eff}(t)$ is an "opinion cluster" $K_r(t)$ at time t. Our stopping criterion checks that the maximum difference in opinions between nodes in the same opinion cluster is less than some tolerance. That is,

(4.2)
$$\max\{|x_i(t) - x_j(t)| \text{ such that } i, j \in K_r(t) \text{ for some } r\} < \text{tolerance}.$$

We use a tolerance value of 1×10^{-6} for our adaptive-confidence HK model. Because of computational limitations, we use a tolerance value of 0.02 for our adaptive-confidence DW model. We refer to the time T_f at which we reach our stopping criterion as the "convergence time" of our simulations. In our simulations, the "final effective graph" is the effective graph at the convergence time (i.e., the time T_f that a simulation reaches our stopping criterion). We refer to the connected components of the final effective graph as the "final opinion clusters" of a simulation; they approximate the limit opinion clusters.

Our theoretical results about effective graphs inform our stopping criterion. Theorem 3 and Theorem 4 give theoretical guarantees for our adaptive-confidence HK model and the baseline HK model, respectively, that eventually the only edges of an effective graph are those between adjacent nodes in the same limit opinion cluster. Theorem 6 and Theorem 7 give similar but weaker guarantees for our adaptive-confidence DW model and the baseline DW model. Consequently, if one of our simulations runs for sufficiently many time steps, its final opinion clusters are a good approximation of the limit opinion clusters. However, instead of imposing a set number of time steps for our simulations, we use a tolerance value as a proxy to determine a "sufficient" number of time steps.

The final and limit opinion clusters in our models may not be the same, as our choice of tolerance values can lead to simulations stopping before we can determine

their limit opinion clusters. Additionally, if two distinct connected components in an effective graph converge to the same limit opinion value, the nodes in those connected components are in the same limit opinion cluster. However, the sets of nodes that constitute these connected components are distinct final opinion clusters. In practice, our simulations are unlikely to have distinct opinion clusters that converge to the same opinion in the infinite-time limit. Therefore, for small tolerance values, our final opinion clusters are a good approximation of the limit opinion clusters.

To ensure that our simulations stop after a reasonable amount of time, we use a bailout time of 10^6 time steps. Our simulations of the adaptive-confidence HK model in the present paper never reach this bailout time. However, our simulations of the adaptive-confidence DW model frequently reach the bailout time for small values of c_0 . See Appendix D.1 and Table 5.

4.3. Quantifying model behaviors. In our numerical simulations, we investigate the convergence time and characterize the final opinions. To examine the convergence time, we record the number T_f of time steps that it takes for simulations to reach our stopping criterion. To characterize opinions, we determine whether there is consensus or opinion fragmentation (which we define shortly), quantify the opinion fragmentation using Shannon entropy, and examine the numbers of nodes and edges in each opinion cluster.

In models of opinion dynamics, it is common to investigate whether or not nodes eventually reach a consensus (i.e., arrive at the same opinion) [59]. In practice, to determine whether a simulation reaches a consensus state, we use notions of "major" and "minor" clusters. Consider a 1000-node network in which 998 nodes have one steady-state opinion but the remaining 2 nodes have a different steady-state opinion. In applications, it does not seem appropriate to characterize this situation as opinion polarization or fragmentation. Therefore, we use notions of major and minor opinion clusters [45,50], which we characterize in an ad hoc way. We define a "major" opinion cluster as a final opinion cluster with strictly more than 1% of the nodes of a network. A final opinion cluster that is not a major cluster is a "minor" cluster. We say that a simulation that results in one major cluster yields a "consensus" state and that a simulation that results in at least two major clusters yields "opinion fragmentation" (i.e., a "fragmented" state). We track the numbers and sizes of all major and minor clusters, and we use all clusters (i.e., both major and minor clusters) to quantify opinion fragmentation.

There are many ways to quantify opinion fragmentation [1,10,55]. We distinguish situations in which the final opinion clusters (major or minor) are of similar sizes from situations in which these clusters have a broad range of sizes. Following Han et al. [27], we calculate Shannon entropy to quantify opinion fragmentation. ¹⁵ At some time t, suppose that there are R opinion clusters, which we denote by $K_r(t)$ for $r \in \{1, 2, ..., R\}$. We refer to the set $\{K_r(t)\}_{r=1}^R$, which is a partition of the set of nodes of a network, as an "opinion-cluster profile". The fraction of nodes in opinion cluster $K_r(t)$ is $|K_r(t)|/N$, where N is the number of nodes of a network.

¹⁴In studies of opinion dynamics, it is common to use the term "fragmentation" to refer to situations with three or more opinion clusters and to use the term "polarization" to refer to situations with exactly two opinion clusters. In the present paper, it is convenient to quantify any state other than consensus as a fragmented state.

¹⁵See [47] for another study that followed [27] by calculating Shannon entropy to help quantify opinion fragmentation in a BCM.

The Shannon entropy H(t) of an opinion-cluster profile is

(4.3)
$$H(t) = -\sum_{r=1}^{R} \frac{|K_r(t)|}{N} \ln \left(\frac{|K_r(t)|}{N} \right).$$

We calculate $H(T_f)$, which is the Shannon entropy of the opinion-cluster profile of final opinion clusters at convergence time. Computing Shannon entropy allows us to use a scalar value to quantify the distribution of opinion-cluster sizes, with larger entropies indicating greater opinion fragmentation. The Shannon entropy is larger when there are more opinion clusters. Additionally, for a fixed number R of opinion clusters, the Shannon entropy is larger when the opinion clusters are evenly sized than when the sizes are heterogeneous. When comparing two opinion-cluster profiles, we consider both the numbers of major clusters and the Shannon entropies. When there are sufficiently few minor clusters, we expect the number of major clusters to follow the same trend as the Shannon entropy.

To examine the structure of final opinion clusters, we study the properties of final effective graphs. Our theoretical results allow the possibility that some adjacent nodes converge to the same opinion without being mutually receptive. We observe this phenomenon in our numerical simulations. (See section 5 for more discussion.) To quantify this behavior, we calculate a weighted average of the fractions of edges (which we call the "weighted-average edge fraction") that are in each opinion cluster of the final effective graph. In an opinion-cluster profile $\{K_i(t)\}_{r=1}^R$, let E(r) denote the set of edges of the original graph G between nodes in opinion cluster r and let $E_{\text{eff}}(t,r)$ denote the set of edges of the effective graph $G_{\text{eff}}(t)$ that are in opinion cluster r. That is,

$$E(r) = \{(i, j) \in E \text{ such that } i, j \in K_r(t)\},$$

$$E_{\text{eff}}(t, r) = \{(i, j) \in E_{\text{eff}}(t) \text{ such that } i, j \in K_r(t)\}.$$

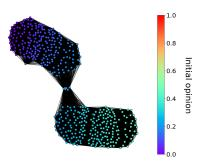
The weighted average of the fractions of edges (i.e., the weighted-average edge fraction) that are in the effective graph for each opinion cluster is

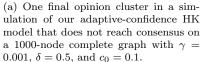
(4.4)
$$W(t) = \sum_{\substack{r=1\\E(r)\neq 0}}^{R} \left(\frac{|K_r(t)|}{N-\ell}\right) \left(\frac{|E_{\text{eff}}(t,r)|}{|E(r)|}\right),$$

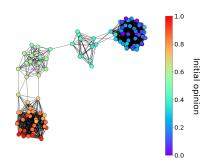
where ℓ is the number of isolated nodes of the effective graph. An isolated node is an opinion cluster with E(r)=0. We are interested in the value of W(t) at the convergence time T_f . Therefore, we calculate the weighted-average edge fraction $W(T_f)$. If each opinion cluster of an effective graph has all of its associated original edges of G, then W=1. The value of W is progressively smaller when there are progressively fewer edges between nodes in the same opinion cluster of the effective graph. In Figure 1, we show examples of effective graphs with $W(T_f) < 1$.

5. Results of our numerical simulations. We now present the results of numerical simulations of our adaptive-confidence BCMs. We consider various values of the BCM parameters, which are the confidence-increase parameter γ , the confidence-decrease parameter δ , the initial confidence bound c_0 , and (for the adaptive-confidence

¹⁶ If every component of an effective graph is an isolated node (i.e, $N = \ell$), then one can take either W(t) = 0 or W(t) = 1. In our simulations, this situation never occurred.







(b) The final effective graph in a simulation of our adaptive-confidence DW model that reaches consensus on a 100-node complete graph with $\gamma=0.1,\ \delta=0.5,\ c_0=0.1,$ and $\mu=0.1.$

Fig. 1. Examples of final effective graphs with $W(T_f) < 1$. We color the nodes by their initial opinion values.

DW model only) the compromise parameter μ . We use the BCM-parameter values in Table 2, including the values that correspond to the baseline models (i.e., $(\gamma, \delta) = (0,1)$). Our code and plots are available in our code repository.

As we described in subsection 4.3, for both of our adaptive-confidence BCMs, we examine the number of major clusters (which we use to determine whether a simulation reaches a consensus state or a fragmented state), the number of minor clusters, the Shannon entropy $H(T_f)$ (see equation (4.3)), the weighted-average edge fraction $W(T_f)$ (see equation (4.4)), and the convergence time T_f . When the Shannon entropy and the number of major clusters follow similar trends, we only show results for the number of major clusters, as it is easier to interpret than the entropy. To avoid drowning readers with too much repetition, we include some of our plots of our adaptive-confidence HK model and adaptive-confidence DW model in Appendix C and Appendix D, respectively. Furthermore, we do not show plots for all of our numerical results; the omitted plots are available in our code repository.

Our simulation results and theoretical results about effective graphs complement each other. In Theorem 2, we proved for our adaptive-confidence HK model that all dyadic confidence bounds converge either to 0 or to 1. We also proved that the dyadic confidence bounds for node pairs in different limit opinion clusters must converge to 0. However, we have not proven whether or not the dyadic confidence bounds for nodes in the same limit opinion cluster converge to 1, so it is possible for such confidence bounds to converge to 0. (We first mentioned this point in subsection 3.1.1.) If a dyadic confidence bound convergences to 0, then the corresponding edge is absent in the limit effective graph (which is guaranteed to exist by Theorem 3). Our numerical simulations suggest that a final opinion cluster can include adjacent nodes whose dyadic confidence bound converges to 0. In particular, in many simulations, we observe that the weighted-average edge fraction $W(T_f) < 1$, which corresponds to absent edges of the final effective graph between nodes that are in the same final opinion cluster. For our adaptive-confidence DW model, we prove analogous theoretical results (see Theorem 5 and Theorem 6) and we again observe simulations with $W(T_f) < 1.$

5.1. Adaptive-confidence HK model.

5.1.1. Summary of our simulation results. For our adaptive-confidence HK model, all of our numerical simulations reach a consensus state for $c_0 \geq 0.3$. (As we discussed in subsection 4.3, a consensus state has exactly one major opinion cluster.) We show our simulation results for $c_0 \in \{0.02, 0.03, \dots, 0.20\}$; we include the results for the other examined values of c_0 (see Table 2) in our code repository. We examine the numbers of major and minor clusters, the Shannon entropy $H(T_f)$ (see equation (4.3)), the weighted-average edge fraction $W(T_f)$ (see equation (4.4)), and the convergence time T_f . We plot each of these quantities versus the initial confidence bound c_0 . For each value of the confidence-increase parameter γ , we generate one plot; each plot has one curve for each value of the confidence-decrease parameter δ . Each point in our plots is a mean of our numerical simulations for the associated values of the BCM parameter set $(\gamma, \delta, \text{ and } c_0)$. We also show one standard deviation from the mean. For our simulations on a complete graph and the FACEBOOK100 networks, each point in our plots is a mean of 10 simulations (from 10 sets of initial opinions). For our simulations on G(N, p) ER random graphs and SBM random graphs, each point in our plots is a mean of 50 simulations (from 5 random graphs that each have 10 sets of initial opinions). We include all plots — including those that we do not present in the present section (i.e., subsection 5.1) or in Appendix C — in our code repository. In Table 3, we summarize the trends that we observe in our simulations.

In all of our simulations of our adaptive-confidence HK model, we observe that $\gamma \geq 0.001$ results in fewer major clusters than in the baseline HK model. For a fixed initial confidence bound c_0 , our adaptive-confidence HK model tends to yield fewer major opinion clusters and less opinion fragmentation as either (1) we increase γ for fixed δ or (2) we decrease δ for fixed γ . Intuitively, one expects larger values of γ to encourage consensus because a larger γ entails a larger increase in a dyadic confidence bound after a positive interaction. Less intuitively, smaller values of δ , which entail a larger decrease in a dyadic confidence bound after a negative interaction, also seem to encourage consensus. In our adaptive-confidence HK model, we update opinions synchronously, with each node interacting with of all its neighboring nodes at each time. When two adjacent nodes are mutually unreceptive, their dyadic confidence bound decreases. Given the synchronous updates in our adaptive-confidence HK model, we hypothesize that small values of δ yield a faster decrease than large values of δ in the dyadic confidence bound between mutually unreceptive nodes. For small values of δ , pairs of nodes may quickly become mutually unreceptive and remain mutually unreceptive. Meanwhile, individual nodes can be receptive to (and thus average) fewer "conflicting" opinions¹⁷, possibly aiding in reaching a consensus.

In the baseline HK model, the number of major opinion clusters tends to decrease as we increase c_0 . For intermediate values of γ (e.g., $\gamma \in \{0.005, 0.01\}$ for a complete graph; see panels (E) and (F) in Figure 2), we do not observe this trend in our adaptive-confidence HK model. Instead, as we increase c_0 , we observe an increase and then a decrease in the number of major clusters; unlike for the baseline HK model, small values of c_0 tend to promote more consensus (i.e., it tends to yield fewer major clusters). For smaller values of c_0 , it seems that nodes tend to be receptive to fewer nodes early in a simulation, so fewer opinions can influence them. Therefore, for these values of c_0 , nodes that are mutually receptive may quickly approach a consensus when γ is sufficiently large. Our calculations of the weighted-average edge

¹⁷When the neighbors to which a node is receptive have large differences in opinions with each other, we say that that node is receptive to "conflicting" opinions.

Table 3

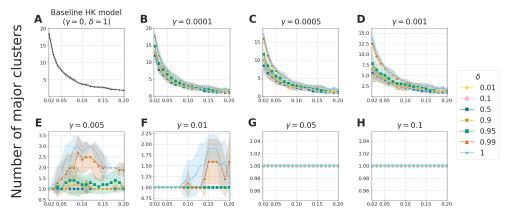
Summary of the observed trends in our adaptive-confidence HK model. Unless we note otherwise, we observe these trends for the complete graph, all examined random-graph models, and all examined real-world networks.

Quantity	Trends
	• For fixed values of the initial confidence bound c_0 , our adaptive-confidence HK model tends to converge more slowly than the baseline HK model.
Convergence Time	• When our simulations reach a consensus state, for fixed values of c_0 and the confidence-increase parameter γ , our model converges faster when the confidence-decrease parameter $\delta = 1$ than when $\delta \leq 0.9$. For $\delta \in \{0.95, 0.99\}$, the convergence time transitions from the $\delta \leq 0.9$ behavior to the $\delta = 1$ behavior as we increase c_0 .
Opinion Fragmentation	• Our adaptive-confidence HK model yields consensus for $\gamma \geq 0.05$.
	• For fixed values of c_0 , our adaptive-confidence HK model tends to yield fewer major clusters than the baseline HK model. When we fix the other BCM parameters, the number of major clusters tends to decrease as either (1) we decrease δ or (2) we increase γ .
	• For our synthetic networks, we observe that the trends in Shannon entropy match the trends in the numbers of major clusters and that our adaptive-confidence HK model tends to yield less opinion fragmentation than the baseline HK model.*
	• For the baseline HK model, as we increase c_0 , the number of major clusters tends to decrease. In our adaptive-confidence HK model, for simulations without consensus and for sufficiently large γ , the number of major clusters tends to first increase and then decrease as we increase c_0 .
$W(T_f)$	• When $\delta = 1$, both our adaptive-confidence HK model and the baseline HK model yield $W(T_f) = 1$.
	• For fixed γ and c_0 , as we increase δ , the weighted-average edge fraction $W(T_f)$ tends to decrease.
	• For simulations that reach a consensus state, we observe two qualitative behaviors for $W(T_f)$: for $\delta \leq 0.9$, we observe that $W(T_f) < 1$ and that there is a seemingly linear relationship between $W(T_f)$ and c_0 ; for $\delta = 1$, we observe that $W(T_f) = 1$. Additionally, for $\delta \in \{0.95, 0.99\}$, the behavior of $W(T_f)$ transitions from the $\delta \leq 0.9$ behavior to the $\delta = 1$ behavior as we increase c_0 .

^{*} For the Facebook100 networks, we do not observe this trend, seemingly because of the large numbers of minor clusters (which are incorporated in our calculation of Shannon entropy in (4.3)) for these networks.

fraction $W(T_f)$ support this hypothesis. For sufficiently large γ , small values of c_0 yield small values of $W(T_f)$, indicating that final opinion clusters tend to have many pairs of mutually unreceptive nodes.

5.1.2. A complete graph. We now discuss the simulations of our adaptive-confidence HK model on a complete graph. We summarize the observed trends in Table 3.



Initial confidence bound (c_0)

Fig. 2. The numbers of major clusters in simulations of our adaptive-confidence HK model on a 1000-node complete graph for various combinations of the BCM parameters γ , δ , and c_0 . In this and subsequent figures, we plot the mean value of our simulations for each set of BCM parameters. The bands around each curve indicate one standard deviation around the mean values. For clarity, in this figure and in subsequent figures, the vertical axes of different panels have different scales.

In Figure 2, we observe for a 1000-node complete graph that our adaptive-confidence HK model yields fewer major clusters (i.e., it encourages more consensus) than the baseline HK model for a wide range of BCM parameter values. Our adaptive-confidence HK model always reaches a consensus state for $\gamma \geq 0.05$. In our simulations that do not reach consensus, we tend to observe progressively more major clusters and more opinion fragmentation as either (1) we decrease γ for fixed δ and c_0 or (2) we increase δ for fixed γ and c_0 . For the baseline HK model and our adaptive-confidence HK model with small values of γ (specifically, $\gamma \in \{0.0001, 0.0005, 0.001\}$), the number of major opinion clusters tends to decrease as we increase c_0 . We do not observe this trend for larger values of γ (specifically, $\gamma \in \{0.005, 0.01\}$). Instead, for these values of γ , small values of c_0 tend to promote more consensus. For example, simulations always reach a consensus state when $\gamma = 0.01$ and $c_0 \leq 0.08$. At the end of subsection 5.1.1, we discussed our hypothesis behind this observation.

We observe very few minor clusters in our simulations of our adaptive-confidence HK model on a 1000-node complete graph. For each value of the BCM parameter set (γ, δ, c_0) , the mean number of minor clusters in our 10 simulations is bounded above by 1. Because there are few minor clusters, the Shannon entropy (which accounts for both major clusters and minor clusters; see equation (4.3)) and the number of major clusters follow similar trends for a 1000-node complete graph.

In Figure 3, we show $W(T_f)$ (see equation (4.4)), which is the weighted average of the fractions of edges in the opinion clusters of the final effective graph. When $\delta = 1$,

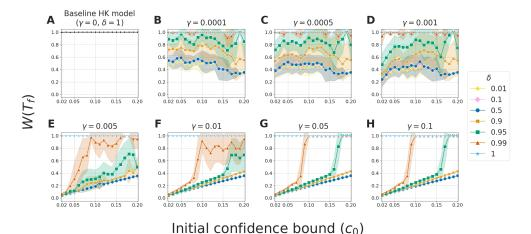


Fig. 3. The weighted-average edge fraction $W(T_f)$ (see equation (4.4)) in simulations of our adaptive-confidence HK model on a 1000-node complete graph for various combinations of the BCM parameters γ , δ , and c_0 .

both our adaptive-confidence HK model and the baseline HK model yield $W(T_f)=1$. This indicates that all final opinion clusters (i.e., the connected components of the effective graph at time T_f) are complete subgraphs (i.e., cliques). By contrast, in our adaptive-confidence HK model, when $\delta < 1$ and for a wide range of the other BCM parameters, we observe that $W(T_f) < 1$. This indicates that some nodes that are adjacent in the graph G and in the same final opinion cluster do not have an edge between them in the final effective graph $G_{\rm eff}(T_f)$. The nodes in these dyads are thus not receptive to each other (and hence do not influence each other's opinions), but they nevertheless converge to the same opinion. When δ is sufficiently small (specifically, $\delta \leq 0.9$), we observe that our adaptive-confidence HK model can reach a consensus with $W(T_f) < 1$. For sufficiently large values of γ (specifically, $\gamma \geq 0.05$), even though the nodes in some dyads are not receptive to each other, most nodes (at least 99% of them, based on our definition of major cluster) still converge to the same final opinion and hence reach a consensus.

For fixed values of γ and c_0 , we observe that $W(T_f)$ tends to decrease as we decrease δ . For $\gamma \in \{0.05, 0.1\}$, our simulations always reach a consensus state. In these simulations, for each fixed δ , we observe that $W(T_f)$ appears to increase monotonically with respect to c_0 . Additionally, for these values of γ , we observe a transition in $W(T_f)$ as a function of δ . For $\delta \leq 0.9$, we observe that $W(T_f) < 1$ and that there is a seemingly linear relationship between $W(T_f)$ and c_0 . When $\delta = 1$, we observe that $W(T_f) = 1$. For $\delta \in \{0.95, 0.99\}$, the behavior of $W(T_f)$ transitions from the $\delta \leq 0.9$ behavior to the $\delta = 1$ behavior as we increase c_0 . This transition between behaviors occurs for smaller c_0 for $\delta = 0.99$ than for $\delta = 0.95$.

In Figure 4, for fixed c_0 , we observe that our adaptive-confidence HK model takes longer to converge than the baseline HK model. For a 1000-node complete graph and fixed BCM parameters (i.e., γ , δ , and c_0), we observe that the logarithm $\log_{10}(T_f)$ of the convergence time T_f for our adaptive-confidence HK model can be up to 4 more than the logarithm of the convergence time for the baseline HK model. That is, the convergence time can be as much as 10^4 times larger. The convergence time tends

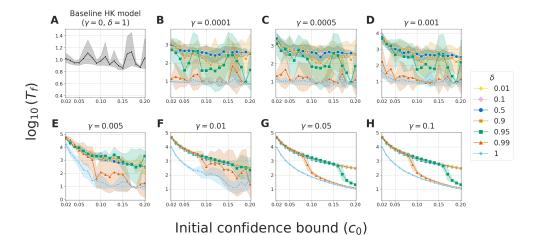


Fig. 4. The convergence times (in terms of the number of time steps) on a logarithmic scale in simulations of our adaptive-confidence HK model on a 1000-node complete graph for various combinations of the BCM parameters γ , δ , and c_0 .

to increase as either (1) we increase γ for fixed δ and c_0 or (2) we decrease δ for fixed γ and c_0 . For large values of γ (as is especially evident for $\gamma \in \{0.05, 0.1\}$), the convergence time decreases with c_0 . As with $W(T_f)$, for these values of γ , we observe a transition in the convergence time as a function of δ . In Figure 4, the curves of $\log_{10}(T_f)$ versus c_0 for $\delta \leq 0.9$ overlay each other and indicate larger convergence times than the curve for $\delta = 1$. The curves for $\delta = 0.95$ and $\delta = 0.99$ transition from the $\delta \leq 0.9$ behavior to the $\delta = 1$ behavior as we increase c_0 . By contrast, for the baseline HK model and for our model with small values of γ , we observe no clear pattern between the convergence time and initial confidence bound. When our adaptive-confidence HK model reaches a consensus state, we observe from the behavior of $W(T_f)$ (see Figure 3) and the convergence times (see Figure 4) in our simulations that there is qualitative transition in the model behavior as we vary δ . We are not aware of previous discussions of similar transitions in variants of the HK model.

5.1.3. Erdős–Rényi (ER) and two-community stochastic-block-model (SBM) graphs. We now discuss our simulations of our adaptive-confidence HK model on G(N,p) ER random graphs and two-community SBM random graphs. As in our simulations on the complete graph, we observe the trends in Table 3. We briefly discuss how our observations for these random graphs differ from our observations for the complete graph. We give additional details about our ER simulations in Appendix C.1, and we give additional details about our SBM simulations in Appendix C.2.

For fixed BCM parameters (namely, γ , δ , and c_0), we tend to observe fewer major opinion clusters for G(1000, 0.1) graphs than for the 1000-node complete graph. Additionally, for small initial confidence bounds (specifically, $c_0 \leq 0.04$), we observe more minor clusters for the G(1000, 0.1) graphs than the G(1000, 0.5) graphs and the 1000-node complete graph. (For G(1000, 0.1) graphs, once we take the mean for each BCM parameter set, we sometimes observe as many as 20 minor clusters.) The expected mean degree of a G(N, p) ER graph is p(N-1) [57]. Therefore, for small

probability p, we expect more nodes to have small degrees. For small initial confidence bounds, we hypothesize that many nodes with small degrees quickly disconnect to form minor opinion clusters in the effective graph.

For our two-community SBM graphs, for fixed BCM parameters, the numbers of major clusters and Shannon entropies are similar to those for the complete graph. Each of our SBM graphs consists of two complete graphs that are joined by a small number of edges (see subsection 4.1) to yield a two-community structure. It seems that this two-community structure does not significantly impact the simulation results of our adaptive-confidence HK model.

5.1.4. FACEBOOK100 university networks. We now discuss our simulations of our adaptive-confidence HK model on FACEBOOK100 networks (see subsection 4.1) [63, 72]. We show plots of the number of major clusters and Shannon entropy for the UC Santa Barbara network. In Appendix C.3, we show a plot of the number of major clusters for Reed College. In our code repository, we include all plots for our simulations on FACEBOOK100 networks (including plots for the other examined quantities and the other four universities in Table 1).

The six Facebook100 networks (see Table 1) mostly exhibit the same trends.¹⁸ Except for the trends in Shannon entropy, we observe the same trends (see Table 3) for the Facebook100 networks that we observed for the synthetic networks. For the Facebook100 networks, most of the final opinion clusters for both our adaptive-confidence HK model and the baseline HK model are minor opinion clusters. Our simulations on the UC Santa Barbara network yield more minor clusters than our simulations on the other Facebook100 networks; when $c_0 = 0.02$ and $\delta \leq 0.9$, the UC Santa Barbara network has more than 4000 minor clusters. Our calculation of Shannon entropy (see (4.3)) includes contributions from minor opinion clusters. Therefore, because of the large numbers of minor clusters for the Facebook100 networks, the Shannon entropy and numbers of major opinion clusters follow different trends. For these networks, they thus give complementary views of opinion fragmentation.

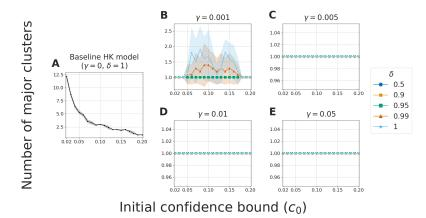


Fig. 5. The numbers of major clusters in simulations of our adaptive-confidence HK model on the UC Santa Barbara network for various combinations of the BCM parameters γ , δ , and c_0 .

 $^{^{18}}$ The Reed College network is a notable exception. For small initial confidence bounds $c_0 \leq 0.04$ and fixed values of the BCM parameters, it tends to have more major clusters and larger Shannon entropies than the other five Facebook100 networks. We hypothesize that this observation, which we discuss further in Appendix C.3, arises from finite-size effects.

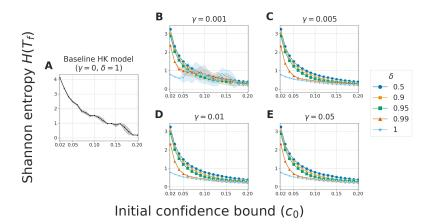


Fig. 6. The Shannon entropies in simulations of our adaptive-confidence HK model on the UC Santa Barbara network for various combinations of the BCM parameters γ , δ , and c_0 .

In Figure 5, we observe for the UC Santa Barbara network that our adaptive-confidence HK model always yields consensus (the number of major clusters is exactly 1) when $\gamma \geq 0.005$. For these values of γ , the Shannon entropy (see Figure 6) tends to decrease as we increase c_0 for fixed values of γ and δ . This trend occurs because the number of minor opinion clusters also tends to decrease as we increase c_0 for fixed values of γ and δ . This observation contrasts with our simulations of our adaptive-confidence HK model on synthetic networks (see subsections 5.1.2 and 5.1.3), for which we observed that the Shannon entropy follows similar trends as the number of major clusters as we vary one of γ , δ , or c_0 while fixing the other BCM parameters. We believe that one reason for this difference is that the FACEBOOK100 networks have many small-degree nodes, which allow more minor opinion clusters to form.

5.2. Adaptive-confidence DW model. We now briefly discuss our simulations of our adaptive-confidence DW model on a 100-node complete graph and the NETSCIENCE network [56]. In Table 4, we summarize the trends that we observe in these simulations. Because of the long computation times, we consider much smaller graphs and fewer BCM parameter values for our adaptive-confidence DW model than we did for our adaptive-confidence HK model. Notably, the value of the compromise parameter μ (which is in the DW models but is not the HK models) affects our simulation results.

Our adaptive-confidence DW model yields some of the same trends that we obtained in our adaptive-confidence HK model. One of these trends is that, for both the 100-node complete graph and the Netscience network, the weighted-average edge fraction $W(T_f) < 1$ for some BCM parameters. Another trend is that our adaptive-confidence DW model has longer convergence times than the baseline DW model in our simulations on the 100-node complete graph. Additionally, for the 100-node complete graph, we observe less opinion fragmentation as we increase γ . We do not observe these latter two trends in our simulations on the Netscience network. In Appendix D, we give a detailed discussion of the results of our simulations of our adaptive-confidence DW model.

6. Conclusions and discussion.

 $Table \ 4 \\ Summary \ of \ the \ observed \ trends \ in \ our \ adaptive-confidence \ DW \ model.$

O+:t	T 1-
Quantity	Trends
Convergence Time	• For the complete graph, for fixed values of the compromise parameter μ and initial confidence bound $c_0 \leq 0.3$, our adaptive-confidence DW model tends to converge more slowly than the baseline DW model.
	• For the Netscience network, for fixed values of μ and c_0 , our adaptive-confidence DW model and the baseline DW model have similar convergence times.
Number of Major Clusters	• For the complete graph, when we fix the other BCM parameters, we (1) tend to observe fewer major clusters as we increase the confidence-increase parameter γ and (2) observe little effect on the numbers of major clusters when we vary the confidence-decrease parameter δ .
	• For the complete graph, for a fixed value of $c_0 \leq 0.3$, our adaptive-confidence DW model yields fewer major clusters when $\mu = 0.1$ than when $\mu \in \{0.3, 0.5\}$. The baseline DW model does not have this behavior.
	• For the Netscience network, for a fixed value of c_0 , our adaptive-confidence DW model yields at least as many major clusters as the baseline DW model. For this network, μ has little effect on the number of major clusters.
$W(T_f)$	• The baseline DW model always yields $W(T_f) = 1$. Our adaptive-confidence DW model also yields $W(T_f) = 1$ for the complete graph with $c_0 \geq 0.4$ and the NETSCIENCE network with $c_0 \in \{0.8, 0.9\}$.
	• When $W(T_f) < 1$, for fixed values of the parameters γ , δ , and c_0 , decreasing μ tends to also decrease $W(T_f)$ for both the complete graph and the NETSCIENCE network.

6.1. Summary and discussion of our results. We developed two bounded-confidence models (BCMs) — a synchronously-updating one that generalizes the Hegselmann–Krause (HK) model and an asynchronously-updating one that generalizes the Deffuant–Weisbuch (DW) model — with adaptive confidence bounds. The confidence bounds in our adaptive-confidence BCMs are distinct for each dyad (i.e., pair of adjacent nodes) of a network and change when nodes interact with each other. One can interpret the changes in confidence bounds as changes in receptiveness between nodes. We demonstrated that incorporating time-dependent, adaptive confidence bounds in our BCMs yields a variety of interesting behaviors, such as adjacent nodes that converge to the same limit opinion but are eventually unreceptive to each other.

For both our adaptive-confidence HK model and our adaptive-confidence DW model, we proved convergence properties for the dyadic confidence bounds and the limiting behaviors of effective graphs, which track which nodes of a network are able to influence each other. We demonstrated using numerical simulations that our BCMs have fewer major opinion clusters and take longer to converge than the associated

baseline BCMs. See Table 3 for a summary of the trends in our adaptive-confidence HK model, and see Table 4 for a summary of the trends in our adaptive-confidence DW model.

The results of our numerical simulations of our adaptive-confidence BCMs complement our theoretical results (which informed the stopping criteria in our computations). For our adaptive-confidence HK model, we proved that (1) all dyadic confidence bounds must converge either to 0 or to 1 and (2) the dyadic confidence bounds between nodes in different limit opinion clusters must converge to 0 (see Theorem 2). For our adaptive-confidence DW model, we proved that analogous results hold almost surely (see Theorem 5). However, in both of our adaptive-confidence BCMs, the dyadic confidence bounds between nodes in the same limit opinion cluster do not necessarily converge to 1, as it is possible for them to instead converge to 0. Indeed, when the confidence-decrease parameter $\delta < 1$, our numerical simulations of both of our adaptive-confidence BCMs demonstrate for a wide range of the other BCM parameter values that some dyads in the same final opinion cluster have confidence bounds that converge to 0. Although the nodes in these dyads are unreceptive to each other, they still converge to the same opinion. The nodes in these dyads do not have an edge between them in the final effective graph, so the final opinion clusters (i.e., the connected components of the final effective graph) in our BCMs can have a richer structure than those in the baseline BCMs.

6.2. Future work. Our investigation lays groundwork and provides a point of comparison for the study of more complicated adaptive-confidence mechanisms in BCMs. Future investigations of adaptive-confidence BCMs include establishing additional theoretical guarantees, examining and validating such BCMs in sociological contexts, and generalizing these models in various ways.

It is worthwhile to further explore the theoretical guarantees of our adaptive-confidence BCMs. We showed (see Theorem 6) that, almost surely, the effective graph in our adaptive-confidence DW model eventually only has edges between nodes in the same limit opinion cluster. However, unlike for our adaptive-confidence HK model (see Theorem 3), we did not prove any guarantee that the effective graph of our adaptive-confidence DW model is eventually constant (not even almost surely). Further theoretical analysis of our adaptive-confidence DW model can help strengthen knowledge of its properties, including the structural properties of the limit effective graphs.

It is also relevant to analytically and numerically study the mutual receptiveness of nodes in our BCMs when they reach a consensus state. In our numerical simulations of our adaptive-confidence BCMs, when the confidence-decrease parameter $\delta < 1$, some adjacent nodes in the same final opinion cluster eventually are not receptive to each other. More specifically, our numerical simulations suggest that some adjacent nodes can converge to the same limit opinion without having an edge between them in the limit effective graph. One can explore this behavior of our BCMs and determine how the model parameters influence the existence of edges between adjacent nodes with the same limit opinion in limit effective graphs. It is also interesting to examine the effects of different initial conditions. In our simulations, we observed for uniformly distributed initial opinions that our adaptive-confidence BCMs yield fewer major opinion clusters than the corresponding baseline models. It is worth exploring whether or not this is also the case when different network communities have different initial opinion distributions.

It is also important to consider how the behaviors of our BCMs connect to real-life

social situations. One can interpret the opinion values in our models as representing outwardly expressed opinions, which may differ from internally held beliefs [43]. The achievement of a "consensus" can represent agents arriving at the same outwardly expressed behavior or decision, rather than achieving an actual agreement of their internal values [30]. Researchers have studied models with both internal and expressed opinions [15,31,58], and one can incorporate such considerations into adaptive-confidence BCMs.

In our adaptive-confidence BCMs, adjacent agents that are unreceptive to each other's opinions can still interact with each other. Alternatively, a pair of agents can eventually stop interacting with each other — effectively changing the network structure — after repeated negative interactions. Researchers have modeled such ideas, along with network restructuring to consider new social interactions, using adaptive networks with edge rewiring [35,61]. A possible area of further study is the investigation of which models effectively have "mediator" nodes that assist in bringing together the opinions of agents that are unreceptive to each other or no longer interact. If there are such mediator nodes, one can examine whether or not they share common characteristics or are identifiable from network structure and initial agent opinions.

There are many possible areas to explore in the study of adaptive opinion models. In research on opinion dynamics, it is important to incorporate network adaptivity, which provides fertile ground for theoretical, computational, and empirical investigations of opinion dynamics.

Appendix A. Proofs of our theoretical results for our adaptive-confidence DW model. We now prove the results for our adaptive-confidence DW model that we presented in subsection 3.2.

A.1. Proofs of our confidence-bound results. We first prove Lemma 3.4, which states that each confidence bound $c_{ij}(t)$ is eventually monotone.

Proof of Lemma 3.4. We first consider $c_{ij}(t)$ for adjacent nodes, i and j, that are in different limit opinion clusters (i.e., $x^i \neq x^j$). Choose a time T such that the inequalities

(A.1)
$$|x_k(t) - x^k| < \frac{1}{4} \min_{x^m \neq x^n} |x^m - x^n|,$$

(A.2)
$$|x_k(t) - x_k(t')| < \frac{\mu}{4} \min_{x^m \neq x^n} |x^m - x^n|$$

hold for each node k and all times $t' > t \ge T$.

We claim that $c_{ij}(t)$ is monotone decreasing (i.e., $c_{ij}(t+1) \le c_{ij}(t)$) for all $t \ge T$. Note that

(A.3)
$$|x^i - x^j| \ge \min_{x^m \ne x^n} |x^m - x^n|.$$

By the triangle inequality and (A.1), we have

$$|x^{i} - x^{j}| \leq |x^{i} - x_{i}(t)| + |x_{i}(t) - x_{j}(t)| + |x_{j}(t) - x^{j}|$$

$$< \frac{1}{2} \min_{x^{m} \neq x^{n}} (|x^{m} - x^{n}|) + |x_{i}(t) - x_{j}(t)|.$$

Rearranging terms and using (A.3) yields

(A.4)
$$|x_i(t) - x_j(t)| > \frac{1}{2} \min_{x^m \neq x^n} |x^m - x^n|.$$

Suppose that $c_{ij}(t)$ increases (i.e., $c_{ij}(t+1) > c_{ij}(t)$) at time $t \ge T$. This implies that $x_j(t+1) = x_j(t) + \mu(x_i(t) - x_j(t))$, which in turn implies that

(A.5)
$$|x_j(t+1) - x_j(t)| = \mu |x_i(t) - x_j(t)|.$$

By (A.2), we have

(A.6)
$$|x_j(t+1) - x_j(t)| < \frac{\mu}{4} \min_{x^m \neq x^n} |x^m - x^n|,$$

and (A.5) and (A.6) together imply that

(A.7)
$$|x_i(t) - x_j(t)| < \frac{1}{4} \min_{x^m \neq x^n} |x^m - x^n|.$$

The inequalities (A.4) and (A.7) cannot hold simultaneously. Therefore, any interactions between nodes i and j for times $t \geq T$ must result in a decrease of c_{ij} . Consequently, for all adjacent nodes i and j from distinct limit opinion clusters, c_{ij} is monotone decreasing (i.e., $c_{ij}(t+1) \leq c_{ij}(t)$) for all $t \geq T$.

Now consider adjacent nodes, i and j, that are in the same limit opinion cluster (i.e., $x^i = x^j$). Choose a time T > 0 such that

$$(A.8) |x_k(t) - x^k| < \frac{\gamma}{2}$$

for each node k and all times $t \geq T$. We claim that there is some time $T_{ij} \geq T$ such that either $c_{ij}(t)$ is monotone decreasing (i.e., $c_{ij}(t+1) \leq c_{ij}(t)$) or it is monotone increasing (i.e., $c_{ij}(t+1) \geq c_{ij}(t)$) for all $t \geq T_{ij}$.

If $c_{ij}(t)$ is monotone decreasing for all $t \geq T$, choose $T_{ij} = T$. If $c_{ij}(t)$ is not monotone decreasing for all $t \geq T$, there must exist a time $T_{ij} \geq T$ at which $|x_i(T_{ij}) - x_j(T_{ij})| < c_{ij}(T_{ij})$. This implies that

(A.9)
$$c_{ij}(T_{ij}+1) = c_{ij}(T_{ij}) + \gamma(1-c_{ij}(T_{ij})) \ge \gamma.$$

We claim that $c_{ij}(t)$ only increases or remains constant for times $t \geq T_{ij}$. By (A.8), we have

(A.10)
$$|x_k(t) - x_{k'}(t)| \le |x_k(t) - x^k| + |x^k - x^{k'}| + |x^{k'} - x_{k'}(t)| < \gamma$$

for each node pair k and k' with $x^k = x^{k'}$ and all times $t \geq T$. Therefore,

$$(A.11) |x_i(t) - x_j(t)| < \gamma$$

for all times $t \geq T_{ij} \geq T$, which implies that subsequent interactions between nodes i and j increase $c_{ij}(t)$ (because $c_{ij}(t) \geq \gamma$). Consequently, if $c_{ij}(t)$ increases at a certain time $T_{ij} \geq T$, then it subsequently either increases or remains constant. If $c_{ij}(t)$ never increases after time T, then by definition it is eventually monotone decreasing. This implies that $c_{ij}(t)$ is either eventually monotone increasing (i.e., $c_{ij}(t_2) \geq c_{ij}(t_1)$ for all $t_2 > t_1 \geq T$) or eventually monotone decreasing.

We now prove Lemma 3.5, which states that if $c_{ij}(t)$ converges, then its limit $c^{ij} = \lim_{t \to \infty} c_{ij}(t)$ is either 0 or 1 almost surely.

Proof of Lemma 3.5. We prove this lemma using an argument that is similar to the one that we used to prove Lemma 3.3. Unlike in an HK model, adjacent nodes in a DW model need not interact with each other at each discrete time. In fact, it is possible (although it occurs with probability 0) that there exists a pair of adjacent nodes that only interact a finite number of times.

Given $\epsilon > 0$, choose a time T such that the inequalities

$$(A.12) |c_{ij}(t) - c^{ij}| < \epsilon/2,$$

(A.13)
$$|c_{ij}(t_1) - c_{ij}(t_2)| < \frac{1}{2} (\min\{1 - \delta, \gamma\}) \epsilon$$

hold for all times $t, t_1, t_2 \ge T$. Suppose that we choose the adjacent nodes i and j to interact at some time $t \ge T$. It then follows that either $c_{ij}(t+1) = \delta c_{ij}(t)$ or $c_{ij}(t+1) = c_{ij}(t) + \gamma(1 - c_{ij}(t))$.

Suppose that $c_{ij}(t+1) = \delta c_{ij}(t)$. In this case, we claim that $c^{ij} = 0$. To verify this claim, note that $c_{ij}(t) - c_{ij}(t+1) = (1-\delta)c_{ij}(t)$. We know from (A.13) that $c_{ij}(t) - c_{ij}(t+1) < \frac{1}{2}(1-\delta)\epsilon$, so $c_{ij}(t) < \epsilon/2$. Therefore, with (A.12), we obtain

$$0 \le c^{ij} \le |c^{ij} - c_{ij}(t)| + |c_{ij}(t)|$$
$$< \epsilon/2 + \epsilon/2$$
$$= \epsilon.$$

which implies that $c^{ij} = 0$.

Now suppose that $c_{ij}(t+1) = c_{ij}(t) + \gamma(1-c_{ij}(t))$. Rearranging terms yields $c_{ij}(t+1) - c_{ij}(t) = \gamma(1-c_{ij}(t)) < \frac{1}{2}\gamma\epsilon$, which implies that $1-c_{ij}(t) < \epsilon/2$. Therefore,

$$0 \le 1 - c^{ij} \le |1 - c_{ij}(t)| + |c_{ij}(t) - c^{ij}|$$
$$< \epsilon/2 + \epsilon/2$$
$$= \epsilon,$$

which implies that $c^{ij} = 1$.

Consequently, if nodes i and j interact infinitely often, c^{ij} must be either 0 or 1. By the Borel-Cantelli lemma, nodes i and j interact infinitely many times with probability 1. Therefore, it is almost surely the case that either $c^{ij} = 0$ or $c^{ij} = 1$. \square

A.2. Proof of the effective-graph theorem for our adaptive-confidence **DW model.** We now prove Theorem 6, which is our main result about effective graphs in our adaptive-confidence DW model. It states that, almost surely, an effective graph in our adaptive-confidence DW model eventually has edges only between adjacent nodes in the same limit opinion cluster.

Proof of Theorem 6. By Theorem 5, for adjacent nodes i and j that are in different limit opinion clusters, $c_{ij}(t)$ almost surely converges to 0. Therefore, almost surely, there is some T_1 such that

(A.14)
$$c_{ij}(t) < \frac{1}{2} \min_{x^m \neq x^n} |x^m - x^n|$$

for all times $t \geq T_1$. We also choose T_2 such that

(A.15)
$$|x_k(t) - x^k| < \frac{1}{4} \min_{x^m \neq x^n} |x^m - x^n|$$

for each node k and all times $t \geq T_2$.

Let $T = \max\{T_1, T_2\}$, and fix adjacent nodes i and j that are in different limit opinion clusters. The time T exists almost surely because T_1 exists almost surely. For all times $t \geq T$, the inequality (A.15) implies that

$$|x^{i} - x^{j}| \leq |x_{i}(t) - x^{i}| + |x_{i}(t) - x_{j}(t)| + |x_{j}(t) - x^{j}|$$

$$\leq \frac{1}{2} \min_{x^{m} \neq x^{n}} |x^{m} - x^{n}| + |x_{i}(t) - x_{j}(t)|.$$

Because $\min_{x^m \neq x^n} |x^m - x^n| \leq |x^i - x^j|$, it follows that

(A.16)
$$\min_{x^m \neq x^n} |x^m - x^n| \le \frac{1}{2} \min_{x^m \neq x^n} |x^m - x^n| + |x_i(t) - x_j(t)|.$$

Therefore, with (A.14), we obtain

$$c_{ij}(t) < \frac{1}{2} \min_{x^k \neq x^{k'}} |x^k - x^{k'}| \le |x_i(t) - x_j(t)|.$$

That is, $|x_i(t) - x_j(t)| \ge c_{ij}(t)$ for all $t \ge T$, so the edge (i, j) is not in the effective graph at time t for all $t \ge T$. Therefore, the only edges in the effective graph for times $t \ge T$ are between nodes in the same limit opinion cluster.

The effective-graph theorem for our adaptive-confidence DW model (see Theorem 6) is weaker than that for our adaptive-confidence HK model (see Theorem 3). In particular, we are unable to conclude for the adaptive-confidence DW model that the effective graph is eventually constant (or even almost surely eventually constant). The obstruction to obtaining such a guarantee is the stochasticity that arises from the asynchronous opinion updating of the adaptive-confidence DW model. In particular, consider adjacent nodes i and j in the same limit opinion cluster. By Lemma 3.4, there exists a time T such that c_{ij} is monotone for all times $t \geq T$. Suppose that c_{ij} is monotone decreasing for all $t \geq T$. If nodes i and j interact at time $t \geq T$, then $c_{ij}(t)$ decreases and the edge (i,j) is not in the effective graph (i.e., $(i,j) \notin E_{\text{eff}}(t)$). However, if nodes i and j do not interact at time t, it is possible that edge $(i,j) \in E_{\text{eff}}(t)$. (By contrast, for our adaptive-confidence HK model, which updates synchronously, the existence of a time T such that c_{ij} is strictly decreasing for all times $t \geq T$ implies that the edge $(i,j) \notin E_{\text{eff}}(t)$ for times $t \geq T$.) Suppose that t_1, t_2, \ldots are successive times at which nodes i and j interact after time T. For each s, it can be the case that both the inequality $|x_i(t_s) - x_j(t_s)| \ge c_{ij}(t_s)$ holds and there is a time t_s between t_s and t_{s+1} such that $|x_i(\tilde{t}_s) - x_j(\tilde{t}_s)| < c_{ij}(\tilde{t}_s) = c_{ij}(t_s)$. That is, between each pair of interaction times t_s and t_{s+1} , the opinions of nodes i and j can (because of other adjacent nodes) first become close enough so that the difference between their opinions is less than their confidence bound and then subsequently become sufficiently far apart so that the difference between their opinions exceeds their confidence bound. In this situation, the effective graph is not eventually constant.

Although the example in the previous paragraph may seem pathological, it is unclear whether and how frequently such situations can occur. There also may be other scenarios in which an effective graph is not eventually constant. This issue does not arise in the proof of Theorem 3 because the nodes in each dyad interact at every time in the adaptive-confidence HK model.

Appendix B. Proof of the effective-graph theorem for the baseline DW model. We now prove Theorem 7, which is our convergence result for effective graphs in the baseline DW model. To do this, we first prove Lemma B.1 and Lemma B.2.

LEMMA B.1. Consider the baseline DW model (with update rule (2.4)). There is a time T_1 and there is almost surely a time T_2 such that the following statements hold for all adjacent nodes i and j.

- (1) If $|x^i x^j| < c$, then $|x_i(t) x_j(t)| < c$ and the edge (i, j) is in the effective graph for all times $t \ge T_1$.
- (2) If $|x^i x^j| > c$, then $|x_i(t) x_j(t)| > c$ and the edge (i, j) is not in the effective graph at any time $t \geq T_1$.
- (3) If $|x^i x^j| = c$, then $|x_i(t) x_j(t)| \ge c$ and the edge (i, j) is not in the effective graph at any time $t \ge T_2$.

Proof. Consider adjacent nodes i and j, and let $\Delta_{ij} = |x^i - x^j|$ denote the difference between their opinions.

We first consider the case in which $\Delta_{ij} \neq c$. Choose a time T_{ij} such that

(B.1)
$$|x_k(t) - x^k| < \frac{1}{2}|c - \Delta_{ij}|$$

for node $k \in \{i, j\}$ and all times $t \geq T_{ij}$.

Suppose that $\Delta_{ij} < c$. For all times $t \geq T_{ij}$, we have

$$|x_i(t) - x_j(t)| \le |x_i(t) - x^i| + |x^i - x^j| + |x_j(t) - x^j|$$

$$< 2\left(\frac{1}{2}\right)(c - \Delta_{ij}) + \Delta_{ij}$$

$$= c.$$

Therefore, the edge (i, j) is in the effective graph for all $t \geq T_{ij}$.

Now suppose that $\Delta_{ij} > c$. Without loss of generality, let $x^i > x^j$. For all times $t \geq T_{ij}$, we have

$$x_i(t) - x_j(t) > \left(x^i - \frac{1}{2}|c - \Delta_{ij}|\right) - \left(x^j + \frac{1}{2}|c - \Delta_{ij}|\right)$$

$$= (x^i - x^j) - |c - \Delta_{ij}|$$

$$= \Delta_{ij} - \Delta_{ij} + c$$

$$= c.$$

Therefore, the edge (i, j) is not in the effective graph at any time $t \geq T_{ij}$.

If there are no adjacent nodes i and j with $|x^i - x^j| \neq c$, then let $T_1 = 0$. Otherwise, let

(B.2)
$$T_1 = \max_{(i,j) \in E} \{ T_{ij} \text{ such that } |x^i - x^j| \neq c \}.$$

We have shown that statements (1) and (2) hold for all times $t \geq T_1$.

We now consider the case $\Delta_{ij} = c$. Without loss of generality, let $x^i > x^j$. Choose a time \tilde{T}_{ij} so that

(B.3)
$$|x^k - x_k(t)| < \frac{\mu c}{2(1+2\mu)}$$

for node $k \in \{i, j\}$ and all times $t \geq \tilde{T}_{ij}$. We will show that, almost surely, there are a finite number of times $t \geq \tilde{T}_{ij}$ such that $|x_i(t) - x_j(t)| < c$. Suppose on the contrary that there is a sequence t_1, t_2, \ldots of times such that $t_k \geq \tilde{T}_{ij}$ and $|x_i(t_k) - x_j(t_k)| < c$ for all k. At each time t, nodes i and j interact with probability 1/|E| > 0, where |E| is the number of edges in the graph. Therefore, with probability 1, nodes i and j interact at some time $t_k \geq \tilde{T}_{ij}$ with $|x_i(t_k) - x_j(t_k)| < c$. Nodes i and j compromise their opinions at time t_k , so the inequality (B.3) implies that

$$|x_{i}(t+1) - x_{i}(t)| = \mu |x_{i}(t) - x_{j}(t)| \ge \mu \left[\left(x^{i} - \frac{\mu c}{2(1+2\mu)} \right) - \left(x^{j} + \frac{\mu c}{2(1+2\mu)} \right) \right]$$

$$= \mu \left[c - 2 \left(\frac{\mu c}{2(1+2\mu)} \right) \right]$$

$$= \frac{\mu c \left[(1+2\mu) - \mu \right]}{1+2\mu}$$

$$= (1+\mu) \frac{\mu c}{1+2\mu}$$

$$> \frac{\mu c}{1+2\mu}.$$
(B.4)

From the inequality (B.3), we have

$$|x_i(t+1) - x_i(t)| \le |x_i(t+1) - x^i| + |x^i - x_i(t)| < 2\left(\frac{\mu c}{2(1+2\mu)}\right) = \frac{\mu c}{1+2\mu}$$

which cannot hold simultaneously with inequality (B.4). Therefore, with probability 1, there are a finite number of times $t \geq \tilde{T}_{ij}$ such that $|x_i(t) - x_j(t)| < c$. Consequently, there almost surely exists some time $T_{ij} \geq \tilde{T}_{ij}$ such that $|x_i(t) - x_j(t)| \geq c$ and the edge (i, j) is not in the effective graph for any $t \geq T_{ij}$.

If there are no adjacent nodes i and j with $|x^i - x^j| \neq c$, then let $T_2 = 0$. Otherwise, let

(B.5)
$$T_2 = \max_{(i,j) \in E} \{ T_{ij} \text{ such that } |x^i - x^j| = c \},$$

where T_2 exists almost surely because each T_{ij} exists almost surely. We have shown that statement (3) holds for all times $t \geq T_2$ if T_2 exists.

LEMMA B.2. For adjacent nodes i and j with $|x^i - x^j| < c$, we have $x^i = x^j$ almost surely.

Proof. Fix adjacent nodes i and j with $|x^i - x^j| < c$, and let $\Delta_{ij} = |x^i - x^j|$ denote the distance between their opinions. Without loss of generality, let $x^i > x^j$. We want to show that $\Delta_{ij} = 0$ almost surely. Suppose instead that $\Delta_{ij} > 0$. Fix ϵ so that $0 < \epsilon < \min\{\frac{1}{4}(c - \Delta_{ij}), \frac{\Delta_{ij}}{2(1+1/\mu)}\}$ and choose T_{ij} so that

$$(B.6) |x^k - x_k(t)| < \epsilon$$

for each node k and all times $t \geq T_{ij}$.

By the Borel-Cantelli lemma, there is almost surely some time $t \geq T_{ij}$ at which

nodes i and j interact. The inequality $\epsilon < \frac{1}{4}(c - \Delta_{ij})$ implies that

$$|x_i(t) - x_j(t)| \le |x_i(t) - x^i| + |x^i - x^j| + |x^j - x_j(t)|$$

$$< \frac{1}{4}(c - \Delta_{ij}) + \Delta_{ij} + \frac{1}{4}(c - \Delta_{ij}) = \frac{1}{2}(\Delta_{ij} + c)$$

$$< c,$$

so nodes i and j are receptive to each other at time t. Consequently, if they interact at time t, they update their opinions and

$$(B.7)$$

$$x_{j}(t+1) = x_{j}(t) + \mu[x_{i}(t) - x_{j}(t)]$$

$$\geq x_{j}(t) + \mu[x^{i} - \epsilon - (x^{j} + \epsilon)]$$

$$= x_{j}(t) + \mu(\Delta_{ij} - 2\epsilon)$$

$$\geq (x^{j} - \epsilon) + \mu(\Delta_{ij} - 2\epsilon)$$

$$> x^{j} + \epsilon,$$

where the last inequality holds because $\epsilon < \frac{\Delta_{ij}}{2(1+1/\mu)}$, which we rearrange to obtain $2\epsilon < \mu(\Delta_{ij} - 2\epsilon)$. The inequality (B.6) implies that

$$(B.8) |x^j - x_i(t+1)| < \epsilon,$$

which cannot hold simultaneously with the inequality (B.7). Therefore, if $0 < x^i - x^j < c$, then nodes i and j cannot interact at times $t \ge T_{ij}$. However, by the Borel–Cantelli lemma, nodes i and j almost surely interact infinitely often. Consequently, $0 < x^i - x^j < c$ with probability 0. Therefore, we almost surely have $x^i = x^j$.

We now use Lemma B.1 and Lemma B.2 to prove Theorem 7.

Proof of Theorem 7. There is a time T_1 such that statements (1) and (2) of Lemma B.1 hold, and there is almost surely a time T_2 such that statement (3) of Lemma B.1 holds. Therefore, there is almost surely a time $T = \max\{T_1, T_2\}$ such that all three statements (1)–(3) of Lemma B.1 hold for all times $t \geq T$. Consequently, the edges of the effective graph satisfy $E_{\rm eff}(t) = E_{\rm eff}(T)$ for all $t \geq T$. The effective graph is thus eventually constant with respect to time for all $t \geq T$.

Suppose that the limit effective graph $\lim_{t\to\infty} G_{\rm eff}(t)$ exists. For adjacent nodes i and j with the same limit opinion (i.e., $x^i=x^j$), we know that $|x^i-x^j|=0 < c$. By statement (1) of Lemma B.1, there thus exists a time T_1 such that the edge (i,j) is in the effective graph for all times $t \geq T_1$. Therefore, the edge (i,j) is in the limit effective graph.

Now suppose that the edge (i,j) is in the limit effective graph. We seek to show that $x^i = x^j$ almost surely. Because the edge (i,j) is in the limit effective graph, there exists a time \tilde{T} such that $(i,j) \in E_{\text{eff}}(t)$ for all times $t \geq \tilde{T}$. Consequently, by statement (2) of Lemma B.1, it cannot be the case that $|x^i - x^j| > c$. Therefore, by statement (3) of Lemma B.1, it almost surely cannot be the case that $|x^i - x^j| = c$. Consequently, we almost surely have $|x^i - x^j| < c$. By Lemma B.2, it is almost surely the case that $x^i = x^j$.

Appendix C. Additional results and discussion of our numerical simulations of our adaptive-confidence HK model.

In this appendix, we show additional numerical results for our adaptive-confidence HK model on ER graphs (see Appendix C.1), two-community SBM graphs (see Appendix C.2), and the Reed College network (see Figure 9). We again examine the numbers of major and minor clusters, the Shannon entropy $H(T_f)$ (see equation (4.3)), the weighted-average edge fraction $W(T_f)$ (see equation (4.4)), and the convergence time T_f . We consider the values of the BCM parameters (namely, the confidence-increase parameter γ , confidence-decrease parameter δ , and initial confidence bound c_0) in Table 2. Each point in our plots is a mean of our numerical simulations for the associated values of the BCM parameter set (γ, δ, c_0) . All plots, including those that we do not include in this appendix, are in our code repository.

C.1. ER graphs. We now discuss additional results of our simulations of our adaptive-confidence HK model on G(N,p) ER random graphs. We generate 5 ER random graphs for each value of $p \in \{0.1, 0.5\}$. Each point in our plots is a mean of 50 simulations (from 5 random graphs that each have 10 sets of initial opinions). For fixed BCM parameters (namely, γ , δ , and c_0), our results for G(1000, 0.5) graphs are more similar than those for G(1000, 0.1) graphs to our results for the 1000-node complete graph.

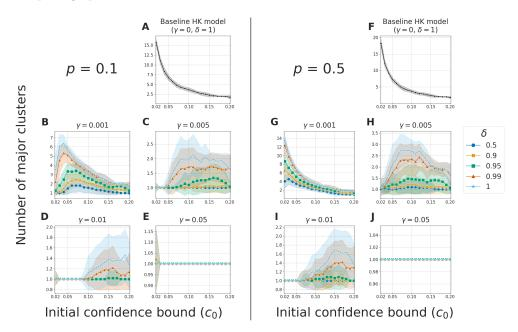


Fig. 7. The numbers of major clusters in simulations of our adaptive-confidence HK model on G(1000,p) ER random graphs with (A-E) p=0.1 and (F-J) p=0.5 for various combinations of the BCM parameters γ , δ , and c_0 .

In Figure 7, we show the numbers of major clusters in our simulations of our adaptive-confidence HK model on ER graphs. For the 1000-node complete graph and G(1000, 0.5) graphs, for fixed values of γ and δ , the number of major clusters tends to decrease as we increase c_0 . For the G(1000, 0.1) graphs, when $\gamma = 0.001$, small values of c_0 tend to yield few major clusters. As we increase c_0 , we observe an initial increase in the number of major clusters followed by a decrease in that number. By contrast, for the 1000-node complete graph, small values of c_0 tend to yield the most

major clusters. As we discussed in subsection 5.1.3, G(1000, 0.1) graphs have more small-degree nodes than the complete graph. These small-degree nodes can easily form minor opinion clusters, especially for small values of c_0 . We hypothesize that these minor clusters form quickly in a simulation and that the nodes in them quickly become unreceptive to the other nodes of a network. It is thus possible that the nodes that are not in these minor clusters become receptive to fewer neighbors with conflicting opinions.¹⁹

As we discussed in subsection 5.1.3, for small values of c_0 , our simulations of the adaptive-confidence HK model on the G(1000, 0.1) graphs yield more minor clusters than our simulations on the G(1000, 0.5) graphs and the 1000-node complete graph. Nevertheless, although Shannon entropy (see equation (4.3)) accounts for minor clusters, we still observe that it follows similar trends as the number of major clusters for both p = 0.1 and p = 0.5. Specifically, the Shannon entropy tends to increase as either (1) we decrease γ for fixed δ and c_0 or (2) we increase δ for fixed γ and c_0 .

For our simulations on ER graphs with both p=0.1 and p=0.5, we observe the convergence-time trends in Table 3. For fixed values of γ , δ , and c_0 , the mean convergence time for p=0.1 is at least as long as that for p=0.5. Unlike for the complete graph, the ER graphs do not have a clear trend in the dependence of the convergence time either on γ (with fixed δ and c_0) or on δ (with fixed γ and c_0). As with the 1000-node complete graph, our fastest convergence times for ER graphs typically occur for $\delta=1$. For fixed γ and c_0 , we often observe that the convergence time increases as we decrease δ . However, we do not always observe this trend; for some values of γ and γ 0, smaller values of γ 0 yield faster convergence than larger values of δ 0.

C.2. Two-community SBM graphs. We now discuss additional results of our simulations of our adaptive-confidence HK model on two-community SBM graphs. Each of our SBM graphs consists of two complete graphs that are joined by a small number of edges (see subsection 4.1). This yields a two-community structure.

In Figure 8, we show the numbers of major clusters in our simulations on SBM graphs. For fixed values of the BCM parameters (namely, γ , δ , and c_0), these simulations yield similar numbers of major clusters as in our simulations on the 1000-node complete graph (see Figure 2) and G(1000,0.5) ER graphs (see Figure 7). We observe few minor clusters; for each BCM parameter set, the mean number of minor clusters is bounded above by 3. Consequently, the Shannon entropy and the number of major clusters follow similar trends.

The convergence times in our simulations on SBM graphs follow the trends in Table 3. For fixed values of γ and c_0 , we do not observe a clear trend in how the convergence time changes as we vary δ . One commonality between the SBM graphs, the ER graphs, and the complete graph is that $\delta = 1$ gives the fastest convergence times. For a wide range of fixed values of γ and δ , we also observe that the convergence time tends to decreases as we increase c_0 for both our adaptive-confidence HK model and the baseline HK model.

C.3. Number of major clusters in simulations on the Reed College network. In our simulations of our adaptive-confidence HK model on the FACEBOOK 100 networks, the Reed College network (see Figure 9) has more major opinion clusters

¹⁹When the neighbors to which a node is receptive have very different opinions, recall (see Footnote 17) that that node is receptive to "conflicting" opinions, resulting in more consensus (i.e., fewer major opinion clusters).

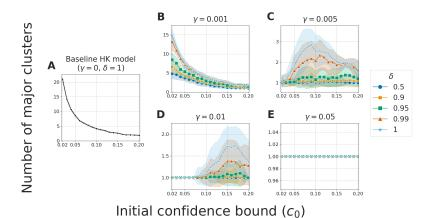


Fig. 8. The numbers of major clusters in simulations of our adaptive-confidence HK model on 1000-node SBM random graphs with connection probabilities $p_{aa} = p_{bb} = 1$ and $p_{ab} = 0.01$ for various combinations of the BCM parameters γ , δ , and c_0 .

than the other universities for very small initial confidence bounds c_0 (specifically, $c_0 \in \{0.02, 0.03, 0.04\}$). This difference may arise from the small size of the Reed College network in concert with our definition of major cluster. For example, a final opinion cluster with 20 nodes is a major cluster for the Reed College network (which has 962 nodes in its LCC), but an opinion cluster of that size is a minor cluster for the UC Santa Barbara network (which has 14,917 nodes in its LCC).

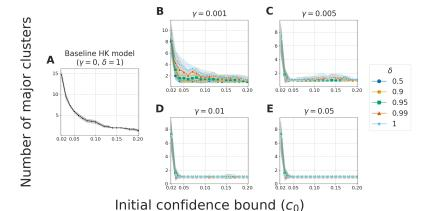


Fig. 9. The numbers of major clusters in simulations of our adaptive-confidence HK model on the Reed College network for various combinations of the BCM parameters γ , δ , and c_0 .

Appendix D. Additional results and discussion of our numerical simulations of our adaptive-confidence DW model.

We now further discuss our simulations of our adaptive-confidence DW model. We simulate this model a 100-node complete graph and the Netscience network. We simulate our adaptive-confidence DW model with the values of the BCM parameters (namely, the confidence-increase parameter γ , the confidence-decrease parameter δ , the initial confidence bound c_0 , and the compromise parameter μ) in Table 2. See Table 4 for a summary of the trends for the two networks.

We explore the dependence of the numbers of major and minor clusters, the Shannon entropy $H(T_f)$ (see equation (4.3)), the weighted-average edge fraction $W(T_f)$ (see equation (4.4)), and the convergence time T_f on the initial confidence bound c_0 . For each value of (γ, δ) , we generate one plot; each plot has one curve for each value of the compromise parameter μ . Each point in our plots is the mean of 10 numerical simulations (from 10 sets of initial opinions) with one BCM parameter set $(\gamma, \delta, c_0, \mu)$. We also show one standard deviation from the mean. All plots, including those that we do not present in this appendix, are available in our code repository.

D.1. A complete graph. We first discuss our simulations of our adaptive-confidence DW model on a 100-node complete graph. In the present section, we show plots of the numbers of major opinion clusters (see Figure 10) and the weighted-average edge fractions $W(T_f)$ (see Figure 11).

Table 5

Summary of the numbers of simulations of our adaptive-confidence DW model that reach the bailout time of 10^6 time steps. For each combination of the BCM parameters $(\gamma, \delta, c_0, and \mu)$, we run 10 simulations, which each have a different set of initial opinions. In each table entry, the focal number is the number of simulations that reach the bailout time and the number in parentheses is the number of those simulations for which we are also unable determine the final opinion clusters. We run our simulations with $(\gamma, \delta) = (0.1, 0.5)$ to convergence (i.e., without a bailout time); for those simulations, we do not track the number of opinion clusters at the bailout time.

		Number of simulations that reach bailout					
			(number of simulations for which we are also				
		unable to determine the final opinion clusters)					s)
		$\mu = 0.1$		$\mu = 0.3$		$\mu = 0.5$	
		$c_0 = 0.1$	$c_0 = 0.2$	$c_0 = 0.3$	$c_0 = 0.1$	$c_0 = 0.2$	$c_0 = 0.1$
$\gamma = 0.1$	$\delta = 0.3$	9 (7)	2(2)	1 (1)	0	0	0
	$\delta = 0.5$	8	1	0	1	0	0
	$\delta = 0.7$	9 (6)	2(2)	1 (1)	2 (0)	0	0
$\gamma = 0.3$	$\delta = 0.3$	9 (5)	0	0	2 (1)	0	2 (0)
	$\delta = 0.5$	8 (7)	0	0	2 (2)	0	0
	$\delta = 0.7$	7 (4)	0	0	5 (3)	2(1)	0
$\gamma = 0.5$	$\delta = 0.3$	9 (6)	0	0	2(2)	1 (0)	0
	$\delta = 0.5$	8 (4)	0	0	2 (1)	0	0
	$\delta = 0.7$	6 (4)	0	0	7 (4)	0	1 (1)

Our adaptive-confidence DW model tends to converge more slowly than both the baseline DW model and our adaptive-confidence HK model. Our simulations of our adaptive DW model often reach the bailout time, particularly for small values of c_0 and μ . In Table 5, we indicate the numbers of simulations that reach the bailout time. In some simulations, despite reaching the bailout time, we are still able to identify the final opinion clusters. However, the maximum difference in the opinions of the nodes in these clusters is not within our tolerance value (see (4.2)) of 0.02 for our adaptive-confidence DW model. In those instances, we still use the cluster information to calculate the numbers of major and minor opinion clusters, the Shannon entropy $H(T_f)$, and the weighted-average edge fraction $W(T_f)$. For our simulations of our adaptive-confidence DW model with $(\gamma, \delta) = (0.1, 0.5)$, we run each simulation to convergence (i.e., until we reach the stopping condition that we described in subsection 4.2). We plot the results of these simulations in Figure 10E and Figure 11B. Although some simulations reach the bailout time, the information that we are able to obtain about the opinion clusters (from both the simulations

that we run to convergence and the simulations that reach the bailout time) give us confidence in the trends in Table 4.

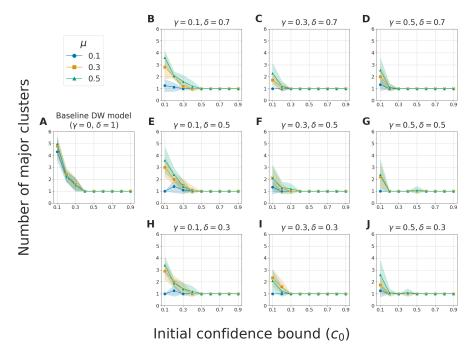


Fig. 10. The numbers of major clusters in simulations of (A) the baseline DW model and (B–J) our adaptive-confidence DW model on a 100-node complete graph for various combinations of the BCM parameters γ , δ , c_0 , and μ . In this figure and subsequent figures, we do not use simulations in which we are unable to determine the final opinion clusters (see Table 5) to calculate the means and standard deviations. In (E), in which we show our simulations with $(\gamma, \delta) = (0.1, 0.5)$, we run all of our simulations to convergence (i.e., we ignore the bailout time) and use all of our simulations to calculate the mean numbers of major opinion clusters.

In Figure 10, we observe for a wide range of BCM parameter values that our adaptive-confidence DW model yields fewer major clusters (i.e., it encourages more consensus) than the baseline DW model. When $c_0 \geq 0.5$, our adaptive-confidence DW model and the baseline DW model always reach consensus. For fixed values of γ , δ , and c_0 , when our adaptive-confidence DW model does not reach consensus, decreasing the compromise parameter μ tends to result in fewer major clusters. By contrast, μ has little effect on the number of major clusters in the baseline DW model. Increasing γ with the other BCM parameters (i.e., δ , c_0 , and μ) fixed also tends to result in fewer major clusters. Changing δ with the other parameters fixed has little effect on the number of major clusters. In fact, changing δ with the other parameters fixed appears to have little effect on any of the computed quantities, so we show results only for $\delta = 0.5$ in our subsequent figures. In our code repository, we include plots for the other examined values of δ .

We observe very few minor clusters in our simulations of our adaptive-confidence DW model on the 100-node complete graph. For each BCM parameter set $(\gamma, \delta, c_0, \mu)$, the mean number of minor clusters in our 10 simulations is bounded above by 1. Consequently, the number of major clusters and Shannon entropy follow similar trends. Overall, in our simulations on the 100-node complete graph, our adaptive-confidence DW model encourages more consensus than the baseline DW model and this differ-

ence between these two models becomes more pronounced for larger values of the confidence-increase parameter γ and smaller values of the compromise parameter μ .

In Figure 11, we show the weighted-average edge fraction $W(T_f)$ (see (4.4)). The baseline DW model always has $W(T_f) = 1$. By contrast, for sufficiently small initial confidence values c_0 , our adaptive-confidence DW model yields $W(T_f) < 1$. For $\mu = 0.1$ and small c_0 (specifically, $c_0 \le 0.3$), our adaptive-confidence DW model can reach consensus with $W(T_f) < 1$. As in our adaptive-confidence HK model (see our discussion in subsection 5.1.2), this observation indicates that some adjacent nodes in the same final opinion cluster are not receptive to each other.

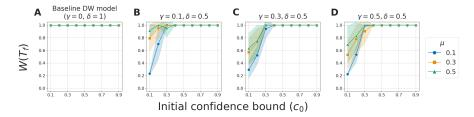


Fig. 11. The weighted-average edge fraction $W(T_f)$ (see equation (4.4)) in simulations of (A) the baseline DW model and (B-D) our adaptive-confidence DW model on a 100-node complete graph for various combinations of the BCM parameters γ , δ , c_0 , and μ . In (E), in which we show our simulations with $(\gamma, \delta) = (0.1, 0.5)$, we run all of our simulations to convergence (i.e., we ignore the bailout time) and use the resulting final opinion clusters.

For fixed values of $c_0 \leq 0.3$ and μ , our adaptive-confidence DW model tends to converge more slowly than the baseline DW model. Additionally, when we fix the other BCM parameters (i.e., γ , δ , and μ), the convergence time tends to increase as we decrease c_0 . As we showed in Table 5, for small values of c_0 (specifically, $c_0 \in \{0.1, 0.2\}$), more simulations reach the bailout time as we decrease μ . In both our adaptive-confidence DW model and the baseline DW model, $\mu = 0.1$ yields longer convergence times than $\mu \in \{0.3, 0.5\}$ for fixed values of γ , δ , and c_0 .

D.2. Network of network-scientist coauthorships. We now discuss our simulations of our adaptive-confidence DW model on the Netscience network [56], which is a network of network scientists with unweighted and undirected edges that encode paper coauthorships.

For the NETSCIENCE network and fixed values of c_0 and μ , our adaptive-confidence DW model tends to have at least as many major opinion clusters (see Figure 12) and minor opinion clusters (see Figure 13) as the baseline DW model. In Figure 13, we see for $c_0 \leq 0.5$ that both our adaptive-confidence DW model and the baseline DW model yield many more minor clusters for the NETSCIENCE network than for the 100-node complete graph. For values of c_0 that are near the transition between consensus and opinion fragmentation (specifically, $c_0 \in \{0.3, 0.4, 0.5\}$), our adaptive-confidence DW model yields noticeably more major clusters and minor clusters than the baseline DW model. The transition between consensus and fragmentation appears to occur for a larger threshold in our adaptive-confidence DW model than in the baseline DW model. For the NETSCIENCE network (and unlike for the 100-node complete graph), changing the value of μ with the other BCM parameters fixed appears to have little effect on the numbers of major and minor opinion clusters.

For the NETSCIENCE network and fixed values of c_0 and μ , our adaptive-confidence DW model has convergence times that are similar to those of the baseline DW model. All of our simulations of our adaptive-confidence DW model on the NETSCIENCE net-

work converge before reaching the bailout time. We obtain the longest convergence times for $c_0 = 0.3$. By contrast, for the 100-node complete graph, the convergence time increases as we decrease c_0 and many simulations reach the bailout time for $c_0 \in \{0.1, 0.2\}$. In both our adaptive-confidence DW model and the baseline DW model, $\mu = 0.1$ yields longer convergence times than $\mu \in \{0.3, 0.5\}$ for fixed values of γ , δ , and c_0 . We do not observe a clear trend in how the convergence time changes either as a function of γ (with fixed δ , c_0 , and μ) or as a function of δ (with fixed γ , c_0 , and μ).

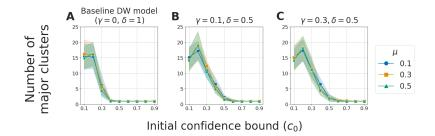


Fig. 12. The numbers of major clusters in simulations of (A) the baseline DW model and (B, C) our adaptive-confidence DW model on the NetScience network for various combinations of the BCM parameters γ , δ , c_0 , and μ .

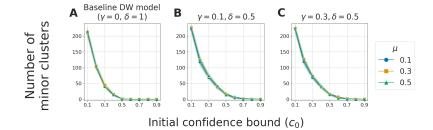


Fig. 13. The numbers of minor clusters in simulations of (A) the baseline DW model and (B, C) our adaptive-confidence DW model on the NetScience network for various combinations of the BCM parameters γ , δ , c_0 , and μ .

Acknowledgements. We thank Weiqi Chu, Gillian Grindstaff, Abigail Hickok, and the participants of UCLA's Networks Journal Club for helpful discussions and comments. Additionally, we thank Weiqi Chu for her ideas and helpful discussions for the proof of Theorem 7. We also thank two anonymous referees for their helpful comments, and we thank Carmela Bernardo, Damon Centola, PJ Lamberson, and Jim Moody for pointers to helpful references.

REFERENCES

- J. A. Adams, G. White, and R. P. Araujo, Mathematical measures of societal polarisation, PLoS ONE, 17 (2022), e0275283.
- [2] M. ALIZADEH AND C. CIOFFI-REVILLA, Activation regimes in opinion dynamics: Comparing asynchronous updating schemes, J. Artif. Soc. Soc. Simul., 18 (2015), 8.
- [3] F. BAGNOLI, T. CARLETTI, D. FANELLI, A. GUARINO, AND A. GUAZZINI, Dynamical affinity in opinion dynamics modeling, Phys. Rev. E, 76 (2007), 066105.

- [4] J. B. Bak-Coleman, M. Alfano, W. Barfuss, C. T. Bergstrom, M. A. Centeno, I. D. Couzin, J. F. Donges, M. Galesic, A. S. Gersick, J. Jacquet, A. B. Kao, R. E. Moran, P. Romanczuk, D. I. Rubenstein, K. J. Tombak, J. J. Van Bavel, and E. U. Weber, Stewardship of global collective behavior, Proc. Natl. Acad. Sci. USA, 118 (2021), e2025764118.
- [5] E. Ben-Naim, P. L. Krapivsky, and S. Redner, Bifurcations and patterns in compromise processes, Phys. D, 183 (2003), pp. 190–204.
- [6] C. Bernardo, C. Altafini, A. Proskurnikov, and F. Vasca, Bounded confidence opinion dynamics: A survey, Automatica, 159 (2024), 111302.
- [7] C. Bernardo, F. Vasca, and R. Iervolino, Heterogeneous opinion dynamics with confidence thresholds adaptation, IEEE Trans. Control Netw. Syst., 9 (2022), pp. 1068–1079.
- [8] R. Berner, T. Gross, C. Kuehn, J. Kurths, and S. Yanchuk, Adaptive dynamical networks, Phys. Rep., 1031 (2023), pp. 1–59.
- [9] A. BHATTACHARYYA, M. BRAVERMAN, B. CHAZELLE, AND H. L. NGUYEN, On the convergence of the Hegselmann-Krause system, in Proceedings of the 4th Conference on Innovations in Theoretical Computer Science, ITCS '13, New York City, NY, USA, 2013, Association for Computing Machinery, p. 61–66.
- [10] A. Bramson, P. Grim, D. J. Singer, S. Fisher, W. Berger, G. Sack, and C. Flocken, Disambiguation of social polarization concepts and measures, J. Math. Sociology, 40 (2016), pp. 80–111.
- [11] A. CHACOMA AND D. H. ZANETTE, Opinion formation by social influence: From experiments to modeling, PLoS ONE, 10 (2015), e0140406.
- [12] D. CHANDLER AND R. MUNDAY, A Dictionary of Media and Communication, Oxford University Press, Oxford, UK, 2011.
- [13] G. Chen, W. Su, S. Ding, and Y. Hong, Heterogeneous Hegselmann-Krause dynamics with environment and communication noise, IEEE Trans. Automat. Control, 65 (2020), pp. 3409-3424.
- [14] G. CHEN, W. Su, W. Mei, and F. Bullo, Convergence properties of the heterogeneous Deffuant-Weisbuch model, Automatica, 114 (2020), 108825.
- [15] C. CHENG, Y. Luo, AND C. Yu, Consensus for expressed and private opinions under self-persuasion, IFAC-PapersOnLine, 53 (2020), pp. 2483–2488. 21st IFAC World Congress.
- [16] G. S. Choi and V. H. Storr, Market interactions, trust and reciprocity, PLoS ONE, 15 (2020), e0232704.
- [17] W. Chu, Q. Li, and M. A. Porter, Inference of interaction kernels in mean-field models of opinion dynamics, SIAM J. App. Math., 84 (2024), pp. 1096-1115.
- [18] G. Deffuant, F. Amblard, G. Weisbuch, and T. Faure, How can extremism prevail? A study based on the relative agreement interaction model, J. Artif. Soc. Soc. Simul., 5(4) (2002), 1.
- [19] G. Deffuant, D. Neau, F. Amblard, and G. Weisbuch, Mixing beliefs among interacting agents, Adv. Complex Syst., 03 (2000), pp. 87–98.
- [20] M. DEL VICARIO, A. SCALA, G. CALDARELLI, H. E. STANLEY, AND W. QUATTROCIOCCHI, Modeling confirmation bias and polarization, Sci. Rep., 7 (2017), 40391.
- [21] S. R. Etesami, A simple framework for stability analysis of state-dependent networks of heterogeneous agents, SIAM J. Control Optim., 57 (2019), pp. 1757–1782.
- [22] S. FORTUNATO, Universality of the threshold for complete consensus for the opinion dynamics of Deffuant et al., Internat. J. Modern Phys. C, 15 (2004), pp. 1301–1307.
- [23] S. FORTUNATO, On the consensus threshold for the opinion dyanamics of Krause-Hegselmann, Internat. J. Modern Phys. C, 16 (2005), pp. 259-270.
- [24] N. E. FRIEDKIN AND E. C. JOHNSEN, Social influence and opinions, J. Math. Sociology, 15 (1990), pp. 193–206.
- [25] M. GALESIC, H. OLSSON, J. DALEGE, T. VAN DER DOES, AND D. L. STEIN, Integrating social and cognitive aspects of belief dynamics: Towards a unifying framework, J. R. Soc. Interface, 18 (2021), 20200857.
- [26] J. L. GLANVILLE, M. A. ANDERSSON, AND P. PAXTON, Do social connections create trust? An examination using new longitudinal data, Social Forces, 92 (2013), pp. 545–562.
- [27] W. Han, Y. Feng, X. Qian, Q. Yang, and C. Huang, Clusters and the entropy in opinion dynamics on complex networks, Phys. A, 559 (2020), 125033.
- [28] R. Hegselmann and U. Krause, Opinion dynamics and bounded confidence models, analysis and simulation, J. Artif. Soc. Soc. Simul., 5(3) (2002), 2.
- [29] P. Holme and F. Liljeros, Mechanistic models in computational social science, Front. Phys., 3 (2015), 78.
- [30] I. L. Horowitz, Consensus, conflict and cooperation: A sociological inventory, Social Forces,

- 41 (1962), pp. 177-188.
- [31] J. Hou, W. Li, and M. Jiang, Opinion dynamics in modified expressed and private model with bounded confidence, Phys. A, 574 (2021), 125968.
- [32] S. Huet, G. Deffuant, and W. Jager, A rejection mechanism in 2D bounded confidence provides more conformity, Adv. Complex Syst., 11 (2008), pp. 529–549.
- [33] M. O. Jackson, Social and Economic Networks, Princeton University Press, Princeton, NJ, USA, 2008.
- [34] P. Jia, A. Mirtabatabaei, N. E. Friedkin, and F. Bullo, *Opinion dynamics and the evolution of social power in influence networks*, SIAM Rev., 57 (2015), pp. 367–397.
- [35] U. KAN, M. FENG, AND M. A. PORTER, An adaptive bounded-confidence model of opinion dynamics on networks, J. Complex Net., 11 (2023), cnac055.
- [36] C. Kann and M. Feng, Repulsive bounded-confidence model of opinion dynamics in polarized communities. Preprint arXiv:2301.02210, 2023.
- [37] I. V. Kozitsin, Formal models of opinion formation and their application to real data: Evidence from online social networks, J. Math. Sociology, 46 (2022), pp. 120–147.
- [38] I. V. Kozitsin, Linking theory and empirics: A general framework to model opinion formation processes, Sci. Rep., 12 (2022), 5543.
- [39] I. V. KOZITSIN, Opinion dynamics of online social network users: A micro-level analysis, J. Math. Sociology, 47 (2023), pp. 1–41.
- [40] B. KOZMA AND A. BARRAT, Consensus formation on adaptive networks, Phys. Rev. E, 77 (2008), 016102.
- [41] B. Kozma and A. Barrat, Consensus formation on coevolving networks: Groups' formation and structure, J. Phys. A Math. Theor., 41 (2008), 224020.
- [42] U. Krause, A discrete nonlinear and non-autonomous model of consensus, in Communications in Difference Equations: Proceedings of the Fourth International Conference on Difference Equations, S. N. Elaydi, J. Popenda, and J. Rakowski, eds., CRC Press, Amsterdam, The Netherlands, 2000, pp. 227–236.
- [43] T. Kuran, Private Truths, Public Lies, Harvard University Press, Cambridge, MA, USA, 1995.
- [44] Y. H. Kureh and M. A. Porter, Fitting in and breaking up: A nonlinear version of coevolving voter models, Phys. Rev. E, 101 (2020), 062303.
- [45] M. F. LAGUNA, G. ABRAMSON, AND D. H. ZANETTE, Minorities in a model for opinion formation, Complexity, 9 (2004), pp. 31–36.
- [46] D. Li, L. Meng, and Q. Ma, Who deserves my trust? Cue-elicited feedback negativity tracks reputation learning in repeated social interactions, Front. Hum. Neurosci., 11 (2017), 307.
- [47] G. J. LI AND M. A. PORTER, Bounded-confidence model of opinion dynamics with heterogeneous node-activity levels, Phys. Rev. Res., 5 (2023), 023179.
- [48] J. LORENZ, A stabilization theorem for dynamics of continuous opinions, Phys. A, 355 (2005), pp. 217–223.
- [49] J. LORENZ, Consensus strikes back in the Hegselmann-Krause model of continuous opinion dynamics under bounded confidence, J. Artif. Soc. Soc. Simul., 9(1) (2006), 8.
- [50] J. LORENZ, Continuous opinion dynamics under bounded confidence: A survey, Internat. J. Modern Phys. C, 18 (2008), pp. 1819–1838.
- [51] J. LORENZ, Heterogeneous bounds of confidence: Meet, discuss and find consensus!, Complexity, (2009), pp. 43–52.
- [52] M. Mäs, Challenges to simulation validation in the social sciences. A critical rationalist perspective, in Computer Simulation Validation: Fundamental Concepts, Methodological Frameworks, and Philosophical Perspectives, C. Beisbart and N. J. Saam, eds., Springer International Publishing, Cham, Switzerland, 2019, pp. 857–879.
- [53] X. F. Meng, R. A. Van Gorder, and M. A. Porter, Opinion formation and distribution in a bounded-confidence model on various networks, Phys. Rev. E, 97 (2018), 022312.
- [54] C. Monti, G. De Francisci Morales, and F. Bonchi, Learning opinion dynamics from social traces, in Proceedings of the 26th ACM SIGKDD International Conference on Knowledge Discovery & Data Mining, KDD '20, New York, NY, USA, 2020, Association for Computing Machinery, pp. 764–773.
- [55] C. Musco, I. Ramesh, J. Ugander, and R. T. Witter, Quantifying polarization in models of opinion dynamics, in Proceedings of the 17th International Workshop on Mining and Learning with Graphs (MLG), Washington, DC, USA, 2022, Association for Computing Machinery.
- [56] M. E. J. Newman, Finding community structure in networks using the eigenvectors of matrices, Phys. Rev. E, 74 (2006), 036104.
- [57] M. E. J. Newman, Networks, Oxford University Press, Oxford, UK, 2nd ed., 2018.
- [58] H. NOORAZAR, Recent advances in opinion propagation dynamics: A 2020 survey, Eur. Phys.

- J. Plus, 135 (2020), 521.
- [59] H. NOORAZAR, K. R. VIXIE, A. TALEBANPOUR, AND Y. Hu, From classical to modern opinion dynamics, Internat. J. Modern Phys. C, 31 (2020), 2050101.
- [60] A. NUGENT, S. N. GOMES, AND M.-T. WOLFRAM, On evolving network models and their influence on opinion formation, Phys. D, 456 (2023), 133914.
- [61] V. Pansanella, G. Rossetti, and L. Milli, Modeling algorithmic bias: Simplicial complexes and evolving network topologies, Appl. Netw. Sci., 7 (2022), 57.
- [62] R. Parasnis, M. Franceschetti, and B. Touri, Hegselmann-Krause dynamics with limited connectivity, in 2018 IEEE Conference on Decision and Control (CDC), 2018, pp. 5364– 5369.
- [63] V. Red, E. D. Kelsic, P. J. Mucha, and M. A. Porter, Comparing community structure to characteristics in online collegiate social networks, SIAM Rev., 53 (2011), pp. 526–543.
- [64] P. RESNICK, K. KUWABARA, R. ZECKHAUSER, AND E. FRIEDMAN, Reputation systems, Commun. ACM, 43 (2000), pp. 45–48.
- [65] S. RUOHOMAA, L. KUTVONEN, AND E. KOUTROULI, Reputation management survey, in The Second International Conference on Availability, Reliability and Security (ARES'07), Vienna, Austria, 2007, pp. 103–111.
- [66] J. Sawicki, R. Berner, S. A. M. Loos, M. Anvari, R. Bader, W. Barfuss, N. Botta, N. Brede, I. Franović, D. J. Gauthier, S. Goldt, A. Hajizadeh, P. Hövel, O. Karin, P. Lorenz-Spreen, C. Miehl, J. Mölter, S. Olmi, E. Schöll, A. Seif, P. A. Tass, G. Volpe, S. Yanchuk, and J. Kurths, Perspectives on adaptive dynamical systems, Chaos, 33 (2023), 071501.
- [67] H. Schawe, S. Fontaine, and L. Hernández, When network bridges foster consensus. Bounded confidence models in networked societies, Phys. Rev. Res., 3 (2021), 023208.
- [68] Y. Shang, An agent based model for opinion dynamics with random confidence threshold, Commun. Nonlin. Sci. Numer. Simul., 19 (2014), pp. 3766-3777.
- [69] W. Sherchan, S. Nepal, and C. Paris, A survey of trust in social networks, ACM Comput. Surv., 45 (2013), 47.
- [70] W. Su, Y. Gu, S. Wang, and Y. Yu, Partial convergence of heterogeneous Hegselmann– Krause opinion dynamics, Sci. China Technol. Sci., 60 (2017), pp. 1433–1438.
- [71] K. Takács, A. Flache, and M. Mäs, Discrepancy and disliking do not induce negative opinion shifts, PLoS ONE, 11 (2016), e0157948.
- [72] A. L. TRAUD, P. J. MUCHA, AND M. A. PORTER, Social structure of Facebook networks, Phys. A, 391 (2012), pp. 4165–4180.
- [73] D. Urbig, J. Lorenz, and H. Herzberg, Opinion dynamics: The effect of the number of peers met at once, J. Artif. Soc. Soc. Simul., 11(2) (2008), 4.
- [74] C. VANDE KERCKHOVE, S. MARTIN, P. GEND, P. J. RENTFROW, J. M. HENDRICKX, AND V. D. BLONDEL, Modelling influence and opinion evolution in online collective behaviour, PLoS ONE, 11 (2016), e0157685.
- [75] F. VASCA, C. BERNARDO, AND R. IERVOLINO, Practical consensus in bounded confidence opinion dynamics, Automatica, 129 (2021), 109683.
- [76] F. VAZQUEZ, Modeling and analysis of social phenomena: Challenges and possible research directions, Entropy, 24 (2022), 491.
- [77] G. Weisbuch, G. Deffuant, F. Amblard, and J.-P. Nadal, Meet, discuss, and segregate!, Complexity, 7 (2002), pp. 55–63.
- [78] F. XIONG, Y. LIU, AND J. CHENG, Modeling and predicting opinion formation with trust propagation in online social networks, Commun. Nonlinear Sci. Numer. Simul., 44 (2017), pp. 513–524.
- [79] Y. YANG, D. V. DIMAROGONAS, AND X. Hu, Opinion consensus of modified Hegselmann– Krause models, Automatica, 50 (2014), pp. 622–627.