ChatGPT Asks, BLIP-2 Answers: Automatic Questioning Towards Enriched Visual Descriptions

Deyao Zhu Jun Chen* Kilichbek Haydarov* Xiaoqian Shen Wenxuan Zhang Mohamed Elhoseiny King Abdullah University of Science and Technology

{deyao.zhu, jun.chen, kilichbek.haydarov,

xiaoqian.shen, wenxuan.zhang, mohamed.elhoseiny}@kaust.edu.sa

Abstract

Asking insightful questions is crucial for acquiring knowledge and expanding our understanding of the world. However, the importance of questioning has been largely overlooked in AI research, where models have been primarilv developed to answer questions. With the recent advancements of large language models (LLMs) like ChatGPT, we discover their capability to ask high-quality questions when provided with a suitable prompt. This discovery presents a new opportunity to develop an automatic questioning system. In this paper, we introduce ChatCaptioner, a novel automatic-questioning method deployed in image captioning. Here, ChatGPT is prompted to ask a series of informative questions about images to BLIP-2, a strong vision question-answering model. By keeping acquiring new visual information from BLIP-2's answers, ChatCaptioner is able to generate more enriched image descriptions. We conduct human-subject evaluations on common image caption datasets such as COCO, Conceptual Caption, and WikiArt, and compare ChatCaptioner with BLIP-2 as well as ground truth. Our results demonstrate that ChatCaptioner's captions are significantly more informative, receiving three times as many votes from human evaluators for providing the most image information. Besides, ChatCaptioner identifies 53% more objects within the image than BLIP-2 alone measured by WordNet synset matching. Code is available at https://github.com/Vision-CAIR/ ChatCaptioner

1. Introduction

"The important thing is not to stop questioning." Albert Einstein




Figure 1: **Example of the dialog between ChatGPT and BLIP-2:** BLIP-2 fails to provide a detailed description in the first message exchange. More details about the image highlighted in red are obtained through multiple conversational interactions between the two models. Eventually, the questioner is able to produce a *more detailed* caption about the image by focusing on multiple aspects of the image.

Asking good questions is not only an essential component of effectively acquiring knowledge, but also plays a pivotal role in enhancing our intelligence and expanding our understanding of the world. Taking medical diagnoses as an example, doctors must ask patients targeted questions about their symptoms to gather relevant information and make accurate diagnoses. Likewise, in scientific research, asking insightful questions is paramount to advancing knowledge

Preprint. * Equal contribution.

and discovering new findings that may have far-reaching implications.

However, the primary focus in recent AI research has been on developing models that can better answer questions, like InstructGPT [32] in Open-Domain Question Answering [50, 35, 20] and BLIP-2 [22] in Visual Question Answering [4, 15, 17]. Despite the significant progress in the question-answering models, their effectiveness in providing useful information is heavily reliant on the quality of the questions they receive. In essence, these models depend on humans to ask insightful questions that can direct their generation of informative answers. If we have an automatic questioning machine that keeps asking informative questions, the human questioners can be replaced and the question-answering models can be guided to provide more valuable knowledge automatically.

Recent studies [46, 32, 48, 21] have highlighted the impressive zero-shot learning abilities of Large Language Models (LLMs) that are fine-tuned to follow instructions. These LLMs can perform new tasks in a zero-shot manner when presented with well-crafted instruction prompts. We discover that such LLMs like ChatGPT [31] have the ability to keep asking new and contextually relevant questions when properly designed prompts are given. With this capability in place, building an effective automatic questioning machine is now a feasible task.

Based on our findings, we design an automatic questioning system on ChatGPT and integrate it into image captioning, where strong vision-language models like BLIP-2 [22] are available to answer image-related questions. Our method, named ChatCationer, generates more informative and enriched image captions by asking relevant questions to incrementally gain more information. In detail, we design a prompting system that encourages ChatGPT to ask a series of informative questions that maximize its knowledge of the image, building on previous questions and answers. Note that ChatGPT is a pure language model and cannot "see" any visual information. We present the inquired image to BLIP-2 and set it as the question answerer. At the end of the conversation, ChatGPT is prompted to summarize the discussion into a few sentences as the final enriched image description. An example of the conversation between Chat-GPT and BLIP-2 and the final caption is shown in Fig.1.

We evaluate ChatCaptioner's captions on sampled images from COCO [26], WikiArt [37], and CC [38] datasets based on the human subject evaluation experiment. Compared to BLIP-2's state-of-the-art direct captioning performance, ChatCaptioner receives three times as many votes from human evaluators for providing richer image information. Besides, ChatCaptioner identifies 53% more objects than BLIP-2 alone within the image. Results verify the benefit of good questions to acquire more knowledge from existing AI models and the effectiveness of modern LLMs to serve as zero-shot automatic questioners.

2. Related Works

Learning to Ask Questions Question generation [30, 16] is the task of generating a question from a given passage and an answer. Recent methods like [19, 49, 27, 14, 44] have explored different neural network architectures and training strategies for better performance. However, in cases when we do not have the answer and need to ask questions for the answers, such methods are not applicable. Visual Question Generation [29, 51] is a task aimed at generating natural and engaging questions for a given image. Several works like [34, 33, 24, 18, 43, 39] have been proposed to solve this task. They focus on generating independent questions only and do not have the ability to keep asking new questions based on the previous questions. Our work differs from previous studies significantly. First, we focus on acquiring more knowledge via the generated questions, instead of just generating them. Secondly, our method can keep asking new and relevant questions based on previously questions. Third, our approach leverages modern large language models and requires zero training for questioning.

Large Language Model and Prompting Recent research [7, 21, 48, 47, 46, 11, 32] has revealed the abilities of Large Language Models (LLMs) like GPT-3 [7] or PaLM [9] to solve versatile tasks specified by prompting. For example, GPT-3 [7] shows the capability to learn new tasks by providing a few task examples provided in the prompt, named in-context learning. Moreover, Chain-of-Thought methods [21, 48] demonstrate that explicitly asking LLM to solve tasks step-by-step in the prompt improves the performance significantly. Additionally, FLAN [46, 11] demonstrates that LLMs with instruction tuning can accomplish new tasks in a zero-shot manner. Further studies, including InstructGPT [32] and ChatGPT [31], show that the performance of LLMs can be enhanced even further by using reinforcement learning from human feedback [10, 40]. In our work, we leverage the instruction-following ability of LLMs and design prompts that enable ChatGPT to keep asking new questions about images.

Image Captioning and Visual Question Answering Recent research in vision and language pertaining [8, 41, 3, 45, 23, 22] has advanced the performance for image captioning and visual question answering (VQA) by a large margin. For example, VisualGPT [8] shows the benefits of initialization with pretrained language models for more data-efficient training. Frozen [41] extend it by finetuning a vision encoder and aligning it with a frozen LLM. BEiT-3 [45] and BLIP [23] pretrain models using unified transformer architecture. Flamingo [3] proposes a cross-

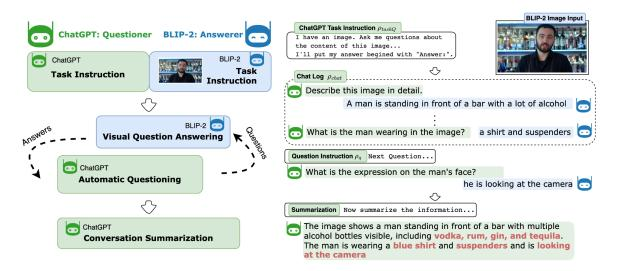


Figure 2: ChatCaptioner contains a questioner ChatGPT and an answerer BLIP-2. We start with a task instruction to set the context and outline the problem for ChatGPT. Once the answer from BLIP-2 is received, we prompt the chat log and question instruction to ChatGPT to continue asking information-acquiring questions. Finally, we provide a summarization instruction to ChatGPT to conclude the conversation as the image captions. Enriched details are highlighted in red.

attention design to align vision and language. BLIP-2 [22] introduces a lightweight Q-Former that converts visual features into tokens that can be directly understood by a frozen LLM, and achieves impressive results on both image captioning and VQA tasks. In our work, our automatic questioning mechanism leverages the VQA capability of BLIP-2 to extract additional image information and enrich the image captions beyond the original BLIP-2 captions.

3. ChatCaptioner

In ChatCaptioner, we design an automatic questioning mechanism based on ChatGPT's zero-shot instructionfollowing ability to keep asking informative questions about images. BLIP-2, the vision-language model, then provides new image information according to the asked questions. Finally, ChatGPT is prompted to summarize the chat history and generate the final image captions with rich details. An overview of our method is demonstrated in Fig.2.

3.1. Automatic Questioning

To activate the questioning ability of ChatGPT, we design a prompting system that enables ChatGPT to generate questions based on previous chat logs. Our prompting system for ChatGPT contains three components: a task instruction for explaining the task ρ_{taskQ} , a chat log to store previous questions and answers ρ_{chat} , a question instruction for generating high-quality questions ρ_q . Each question is generated given the context $\rho_{taskQ} + \rho_{chat} + \rho_q$. In addition, we design a question-trimming mechanism for the automatic post-processing of the generated questions.

ChatGPT Task Instruction ρ_{taskQ} The task instruction ρ_{taskQ} sets the context and outlines the task that ChatGPT is required to perform. ρ_{taskQ} directs ChatGPT to generate questions that aim to extract as much information as possible about an image. ρ_{taskQ} is designed as follows:

I have an image. Ask me questions about the content of this image. Carefully asking me informative questions to maximize your information about this image content. Each time ask one question only without giving an answer. Avoid asking yes/no questions. I'll put my answer beginning with "Answer:".

The prompt "Each time ask one question only without giving an answer" in ρ_{taskQ} is designed to instruct Chat-GPT to generate only one question per round. Without this prompt, ChatGPT may generate a set of questions at once, rather than generating them one by one in response to each answer.

Chat Log ρ_{chat} After the task instruction ρ_{taskQ} , we include a chat log ρ_{chat} containing all the previous questions and answers. ρ_{chat} follows a template for each Question-Answer round, which is as follows:

Question: $\langle question \rangle$ Answer: $\langle answer \rangle$

Note that we hard-code the first question as "Describe the image in detail" to start the conversation. Based on the first response of BLIP-2, which provides a brief initial description of the image, ChatGPT is prompted to ask followup questions to extract more information about the image.



Describe this image in detail. A dog is looking out the window of a car What breed is the dog in the image? not sure What color is the dog's fur? white What type of car is the dog in? a truck What is the scenery outside the car? a city What time of the day is it in the image? not sure What is the expression on the dog's face? curious What is the dog looking at outside the window? traffic light What is the color of the traffic

green What is the dog's position in the car?

light the dog is look at?

the back window

The image is of a white dog looking out of the back window of a truck. The dog is looking at a green traffic light in a city. The dog looks curious.



Describe this image in detail. A group of children are running around a white chair in a yard What is the gender of the children in the image? boys and girls What is the age range of the children in the image? between 3 and 10 years old What is the ethnicity of the children in the image? white What is the background of the image? a yard What is the weather like in the image? sunny What is the children's clothing like in the image? They are wearing shorts and shirts What is the color of the chair in the image? white What is the expression on the children's faces in the image? happy What is the pose of the children in the image? running

The image shows a group of boys and girls, aged between 3 and 10 years old, running around a white chair in a sunny yard. The children are wearing shorts and shirts and

appear to be happy



Describe this image in detail. A man is surfing in the ocean What is the weather like in the image? it is a sunny day What is the color of the water in the image? blue What is the man wearing in the image? a yellow shirt What is the man holding in his hand while surfing? a surfboard What is the man's position on the surfboard? he is surfing What is the color of the surfboard? white What is the man's facial expression in the image? he is smiling What is the distance between e man and the sho he is far from shore What are the other things visible in the background apart from the man and the ocean? a beach The image shows a man surfing on a sunny day in the blue ocean. He is wearing a yellow shirt and holding a white surfboard. He is far from shore and is seen smiling. In the background, there is a beach.



Describe this image in detail.				
A boy is driving a car through a fence				
What is the age of the boy in the image?				
not sure				
What type of car is the boy driving in the image?				
a green car				
What is the condition of the fence after the car passed through it?				
damaged				
What is the ethnicity of the boy in the image?				
Asian				
What is the approximate time of day in the image?				
morning				
What is the boy wearing in the image?				
a shirt				
What is the color of the fence that was damaged by the boy driving the car?				
brown				
What is the location of the scene depicted in the image?				
a road				
What is the make and model of the car that the boy is driving in the image?				
a green car				
The image depicts a young Asian boy driving a green car through a brown fence in the morning on a road. The fence was damaged by the car. The boy is wearing a shirt. The make and model of the car is unknown.				



Describe this image in detail. A painting with red, blue and black paint What is the subject matter of the painting? abstract painting What are the dominant colors in the painting? black, red, blue What is the size of the painting? not sure Are there any identifiable shapes or objects in the painting? no What is the style of the painting? abstract What is the texture of the paint in the painting? smooth What is the overall mood or feeling conveyed by the painting? a sense of mystery What is the composition of the painting like? a black and red painting What is the arrangement of colors in the painting?

black, red, and blue This is an abstract painting with dominant This is an abstract painting with dominant colors of black, red, and blue. The painting has no identifiable shapes or objects and has a smooth texture. The overall mood conveyed by the painting is a sense of mystery. The composition of the painting is mainly black and red.



	Describe this image in detail.		Describe th		
i.	a statue of a lion in front of a	building	A man is p		
	What is the color of the lion statue?		What is the		
		gray	playing the		
	What kind of building is in the background of the image?		What is the		
		a temple	watching th		
	What is the pose of the lion statue?		What is the		
	a lion statue is standing in front of	a temple	the man pla		
	What is the size of the lion statue in relation to the temple?				
	the lion statue	a is small	What type of		
	What is the position of the statue in				
	relation to the temple?	What is the playing the			
	the statue is in front of the temple				
	What is the expression on the face of the lion statue?		What is the		
	a lion statue in front of a	man playin			
	What is the material used to		What is the		
	make the lion statue?	stone	crowd watc		
	What is the style of the temple				
	in the background of the image?	chinese	What is the		
	What is the name or location of the	chinese			
	temple in the image?		What is the		
	chinese	e temple			
	The image shows a small gray ston statue standing in front of a Chinese temple. The temple has a Chineses the lion statue has a standing pose expression on the face of the lion s	e style and . The	The image red electric evening. H a happy ex watching h		



Describe this image in detail. A woman in a black dress sitting in a chair What is the woman doing in the image? She is sitting in a chair

What is the color of the woman's hair in the image? dark brown What type of chair is the woman sitting in?

a chair with a red cushion What is the woman's facial expression?

she is looking at the viewer What is the woman's posture like?

she is sitting in a chair What is the background of

the image like? a red wall What is the woman's age

What is the woman's hair

length in the image?

range in the image? between 40 and 50

What is the woman's ethnicity in the image?

French

long

The image depicts a woman in a black dress with dark brown long hair sitting on a chair with a red cushion. She is looking at the viewer and appears to be in her 40s or 50s. The background of the image is a red wall. The woman is of French ethnicity.



nis image in detail playing a quitar in front of a crowd e man wearing while guitar? a blue shirt e gender of the crowo he man play the guitar? female e expression on the face of aying the guitar? happy of guitar is the man playing? a red electric guitar e hair color of the man quitar? brown e ethnicity of the ig the guitar? Hispanic age range of the people in the ching the man play the guitar? 20 to 40 e setting of the image? a park e time of the day in the image? early evening e depicts a Hispanic man playing a c guitar in a park during early te is wearing a blue shirt and has xpression on his face. The crowd im consists of females in the age not mentioned. The location or name of the range of 20 to 40.

Figure 3: Qualitative examples of the chat log and the captions from ChatCaptioner in various images from COCO [26], WikiArt [37], and CC [38]. Compared to the initial description from BLIP-2, questions from ChatGPT extract additional image information and lead to enriched final captions.

temple is not given

Question Instruction ρ_q To guide ChatGPT in generating new questions, we provide a question instruction ρ_q before each question generation. ρ_q , located after the chat log, cues ChatGPT to generate a new question and aims to ensure that the questions are of high quality. It's designed as follows:

Next Question. Avoid asking yes/no questions. Question: The prompt "Next Question" in ρ_q is critical to ensure that ChatGPT continues to ask questions. Without it, ChatGPT may produce undesired sentences after a few Question-Answer rounds. Additionally, we notice that ChatGPT prefers asking yes/no questions which are usually not as informative as other questions. We therefore add the prompt "Avoid asking yes/no questions" to reduce the generation of yes/no questions.

Question Trimming Despite our explicit instruction to not answer the question itself, we observe that sometimes ChatGPT fabricates an answer after asking the question. Fortunately, we find that these fabricated answers always begin with the text "Answer:", following the template specified in the prompt. Therefore, we automatically remove these fabricated answers by discarding the generated text starting from "Answer:".

3.2. Question Answering

Similar to ChatGPT, our BLIP-2 prompting mechanism consists of three components: a task instruction ρ_{taskA} , the chat log ρ_{chat} same as the ChatGPT one, and an answer instruction ρ_a . Each answer generation is prompted by $\rho_{taskA} + \rho_{chat} + \rho_a$. Also, we have an answer-trimming mechanism for post-processing.

BLIP-2 Task Instruction ρ_{taskA} We design the BLIP-2 task instruction ρ_{taskA} to alleviate the issue of hallucinating non-existent information in the image. ρ_{taskA} includes an uncertainty prompt "If you are not sure about the answer, say you don't know honestly" that encourages BLIP-2's honest admission of lack of knowledge. The instruction is as follows:

Answer given questions. If you are not sure about the answer, say you don't know honestly. Don't imagine any contents that are not in the image.

Answer Instruction ρ_a After the chat log ρ_{chat} , we provide a straightforward answer instruction to guide BLIP-2's answering process. The instruction is structured as follows:

Question: (question) Answer:

Answer Trimming Similar to ChatGPT, BLIP-2 occasionally generates a question after providing an answer. As the LLM backend of BLIP-2, the FLAN-T5 model [11], has



Figure 4: An example of the limitation of traditional image caption metrics. Although ChatCaptioner extracts more image details highlighted in red compared to BLIP-2, it receives much lower scores under traditional metrics.

a much weaker questioning ability than ChatGPT shown later in Sec.4.3, we automatically filter out these questions by discarding any texts starting with "Question:".

3.3. Context Summarizing

To obtain a concise summary of the conversation between ChatGPT and BLIP-2 as the final image caption, we use a summarization instruction after the conversation. This instruction, located after the chat log, prompts ChatGPT to generate a summary using the following structure:

Now summarize the information you get in a few sentences. Ignore the questions with answers no or not sure. Don't add information. Don't miss information. Summary:

4. Experiments

In this section, we explore ChatCaptioner from various perspectives through a series of experiments, including an assessment of the informativeness and accuracy of its captions, as well as an analysis of the quality of its generated questions. Qualitative results including chat logs and final captions on various images from different datasets are shown in Fig.3.

Details of Model Deployment. For our experiments, we use the ChatGPT model "gpt-3.5-turbo" available on the OpenAI API [1]. This model is the most powerful GPT-3.5 model accessible through the API during our project. For BLIP-2, we use the biggest version containing a FLAN-T5 [11] language model with 11 billion parameters and a ViT-G/14 model from EVA-CLIP [13]. In all experiments, BLIP-2 answers 10 questions per image, with the first question being hard-coded as "Describe the image in detail.". The remaining 9 questions are from ChatGPT, unless otherwise specified.

Limitation of Traditional Metrics. The conventional image captioning metrics such as[42], ROUGE [25], and ME-TEOR [5] are frequently employed to measure the quality of captions. However, the usage of these metrics to evaluate ChatCaptioner can be limiting, because these metrics

Table 1: Human votes on the captions containing the most image information.

Methods	сосо	WikiArt	CC	Avg.
GT	26%	14%	8.5%	16.2%
BLIP-2	21%	12.5%	23%	18.8%
Ours	53%	73.5%	68.5%	65%

are designed to measure the similarity between the tested caption and reference captions, assuming that the reference captions are perfect image descriptions. Since ChatCaptioner generates captions that contain a greater level of detail than the reference captions, the metrics may yield low similarity scores, leading to inferior overall performance scores compared to other image captioning approaches like BLIP-2. This issue is depicted in Fig. 4. Thus, in our experiments, we primarily rely on human assessments to comprehensively analyze the performance of ChatCaptioner from various perspectives. The design of all the human evaluation interfaces is presented in Appendix.

4.1. Information Analysis

Does ChatCaptioner extract more information from the image? We design an experiment to evaluate whether ChatCaptioner is able to generate captions with more information about the image than BLIP-2 alone and ground truth captions. We randomly selected 100 photos from the COCO [26] validation set, 100 artworks from WikiArt [37] dataset with ground truth captions from ArtEmis [2], and 100 internet images from the CC [38] validation dataset. Human evaluators on Amazon Mechanical Turk are presented with an image and four captions - one from our method, one from BLIP-2, one ground truth caption, and one fake caption for quality control. Evaluators are asked to pick the caption that offers the richest information about the image. Results are demonstrated in Tab.1. On average, ChatCaptioner receives three to four times as many votes as pure BLIP-2's captions and ground truth captions, demonstrating the effectiveness of using an Automatic Question-Asking machine to enhance image information extraction from a VQA model. How many objects in images can ChatCaptioner discover? Here, we randomly sampled 200 images from the Pascal VOC [12] dataset and considered all class labels included in the segmentation masks as the ground truth objects. We then assessed how many of these objects are included in the captions. We utilize WordNet from the Natural Language Toolkit (NLTK) [6] to find words with similar semantic meanings. Specifically, we match two words if the Wu-Palmer Similarity of their synsets is greater than 0.9 or if one word's synset is included in the other's closure. Tab.2 presents the experimental results, where 1154 objects are identified in the 200 sampled images. BLIP-2 covers only 383 of them, while with the help of automatic questioning, ChatCaptioner increases the coverage by 53% to

Table 2: Numbers of objects discovered by captions.

Methods	Covered/All	Ratio	Improved
BLIP-2	383/1154	33.2%	-
Ours	586 /1154	50.8%	53.0%

Table 3: Correctness Analysis of ChatCaptioner. Overall, BLIP-2 can correctly answer about 66.7% of ChatGPT's questions. 81% of the final captions are deemed correct by human evaluators. Besides, 94% of the wrong captions are caused by BLIP-2's wrong answers.

	сосо	WikiArt	CC	Avg.
Answer Correct Rate	64%	73%	63%	66.7%
Caption Correct Rate	77%	78%	88%	81%
Issues From BLIP-2	100%	82%	100%	94%

586, suggesting that the automatically generated questions help BLIP-2 find more objects in the images.

4.2. Correctness Analysis

How accurate are the captions from ChatCaptioner? To evaluate the correctness of ChatCaptioner's captions, we conducted a human evaluation where evaluators were presented with an image and a generated caption, as well as all questions and answers between ChatGPT and BLIP-2. The evaluators were asked to verify the correctness of the caption with respect to the image, select any incorrect answers from BLIP-2, and judge whether the incorrectness of the caption can be attributed to the wrong answers. The experiments were performed on samples from COCO [26], WikiArt [37], and CC [38] datasets, similar to previous experiments, and each image was evaluated by 4 different evaluators. Results are presented in Tab.3. Our findings reveal that approximately 80% of the generated captions are deemed correct. Moreover, BLIP-2 is able to provide correct answers to around 67% of the questions asked by ChatGPT. Among the incorrect captions, 94% of them are caused by BLIP-2's wrong answers, suggesting that BLIP-2 is the primary source of incorrectness. This implies that using a more powerful visual question-answering (VQA) model may help to enhance the overall performance of the system in the future.

Does BLIP-2 know it doesn't know? BLIP-2 usually makes up answers if the question cannot be answered based on the given image. In other words, BLIP-2 doesn't know that it doesn't know this information. To mitigate this issue, we incorporate an uncertainty prompt "*If you are not sure about the answer, say you don't know honestly.*" in our BLIP-2 task instruction ρ_{taskA} . This prompt encourages the model to say it doesn't know when it is not confident in its response. Two examples are demonstrated in Fig.5. In the first example, BLIP-2 is presented with an image that only shows two hands and is asked to determine the gender and age of the person. With the uncertainty prompt, BLIP-




Figure 5: Examples of BLIP-2's answers with and without the uncertainty prompt. The uncertainty prompt helps BLIP-2 avoid making up an answer when it encounters questions that cannot be answered based on the image.

Table 4: Analysis on questions that BLIP-2 is unsure about. 60% deemed unanswerable by humans. 20% cannot be correctly answered by BLIP-2. Overall, BLIP-2 makes mistakes on 80% of these questions.

	Total Uncertain	Unanswerable	Answerable	Avoided Bad
	Questions	Questions	But Wrong	Answers
Num.	147	88	30	118
Ratio		60%	20%	80%

2 changes its answer from guessing a young male to honestly saying "Don't know". In the second example, BLIP-2 initially thought that the unrecognizable store in the photo was a gas station, but with the addition of the uncertainty prompt, it changes the answer to "Not sure". More examples can be found in Fig.3 and Appendix.

How effective is the uncertainty prompt? To investigate whether the questions that BLIP-2 is unsure about can be answered by humans, we randomly selected 200 images from the CC [38] dataset and collected 1,800 questions based on these images. We then identify 147 questions that BLIP-2 is uncertain about, present these questions to human evaluators, and ask them to answer based on the image content. Results presented in Tab.4 demonstrate that approximately 60% of these questions are deemed unanswerable based on the image content. For the remaining answerable questions, BLIP-2 cannot correctly answer 30 of them. In total, without the uncertainty prompt, BLIP-2 will generate 118 incorrect answers out of 147 uncertain questions, resulting in an error rate of approximately 80%. In addition, out of the original 1800 questions, BLIP-2 has 674 wrong answers. Taking the 147 potential wrong answers avoided by the uncertainty prompt into account, the uncertainty prompt reduces about 15% of the wrong answers.




Figure 6: Visualization of question embeddings and question examples printed at the corresponding positions. Our method can ask diverse questions focusing on various perspectives of the image.

4.3. Question Analysis

How diverse are the automatic generated questions? To investigate whether ChatGPT-based Automatic Question Asking mechanism can produce diverse questions, we analyze 1800 generated questions on 200 random image samples from the CC [38] dataset. After filtering out the repeated ones, we have in total of 1419 unique questions.

To visualize the diversity of the generated questions, we compute the sentence embedding of each question using Sentence-BERT [36] and reduce their dimensions to two for visualization using UMAP [28]. The resulting visualization is presented in Fig.6 with question examples plotted at corresponding positions.

Our analysis shows that the questions generated by Chat-Captioner are diverse and cover various perspectives, including high-level information like "What is the overall mood of this image?", object properties like "What material are the clothes in the closet made of?", numbers of objects like "How many chandeliers are in the lobby?", facial expression like "What is the expression on the girl's face?", environmental information like "What is the sky in the image like?", and so on.

Overall, our findings suggest that our ChatGPT-based automatic questioning mechanism is able to generate diverse questions, explore various aspects of the image, and acquire more informative responses.

Can we use other LLMs as questioners? In addition to ChatGPT, we evaluate the automatic questioning capabilities of several other large language models (LLMs), including InstructGPT [32], the original GPT-3 [7] without instruction finetuning, FLAN-T5 11B [11] (11B parameters), and OPT 6.7B [52] (6.7B parameters). Fig.7 showcases the different question-asking abilities given the initial description from BLIP-2. We observe that InstructGPT shows a similar question-asking ability as ChatGPT and is

BLIP-2: A man in a hard	OPT 6.7B BLIP-2 📼
hat is looking at a yellow valve	What is the name of the man in
	the hard hat?
	What is the name of the man in
	the hard hat?
	I don't know What is the name of the man in
	the hard hat?
	I don't know
	What is the name of the man in the hard hat?
A HAR	I don't know
	What is the name of the man in
	the hard hat?
FLAN-T5 11B BLIP-2 📼	GPT-3 BLIP-2
What is the man wearing?	A yellow
a hard hat	valve
What is the man looking at?	Next Question. Program an
a piece of paper	industrial control system
What is the man holding?	How many messages were put on twitter yesterday
a clipboard	340 million
What is the man wearing?	http
a hard hat	http
What is the man wearing?	When an express train
a hard hat	is a train that travels at a high speed
InstructGPT BLIP-2	ChatGPT BLIP-2 What is the man doing with the
What is the man wearing?	valve?
a hard hat	inspecting it
What color is the valve?	What is the color of the man's
What tool is the man holding in	hard hat?
his hand?	What is the material of the valve?
a clipboard	metal
Is the man wearing any other protective gear?	What is the size of the valve?
no	small
What is the man doing in the image?	Is the man indoors or outdoors?
inspecting a large yellow tank	indoors

Figure 7: Examples of questions from various language models based on initial image descriptions. ChatGPT and InstructGPT demonstrate their ability to ask new and informative questions automatically. In contrast, FLAN-T5 11B and OPT 6.7B tend to repeat old questions, indicating weaker questioning abilities. The original GPT-3 struggles the most and fails to ask any related questions.

able to generate meaningful and diverse questions. While FLAN-T5 11B and OPT 6.7B also exhibits the ability to ask questions, it repeats a single question several times. Interestingly, the original GPT-3 model shows the worst question generation ability and fails to generate any meaningful questions related to the image.

We further analyze their 1800 generated questions on 200 CC [38] samples, at a rate of 9 questions per image. We skip the original GPT-3 model here as it is not able to

Table 5: Number of unique questions per dialogue and in total. InstructGPT and ChatGPT excel at generating diverse questions, rarely repeating questions within a dialogue, and outperforming OPT 6.7B and FLAN-T5 11B.

Unique Q/Total Q	OPT 6.7B	FLAN-T5	InstructGPT	ChatGPT
Per Dialogue	1.75/9	2.03/9	9/9	8.98/9
All Questions	166/1800	169/1800	1400/1800	1419/1800

generate any meaningful questions in our early exploration. The tested LLMs' questioning abilities are evaluated in two ways. Firstly, we measure the average number of unique questions per image, which indicates whether the model can keep asking new questions in a single dialogue. Secondly, we count the unique questions over all the 1800 asked questions to see if the questioner could customize the questions according to the given contexts or just ask fixed predefined questions.

Our findings, as shown in Tab.5, reveal that ChatGPT and InstructGPT almost never repeat their question in a single nine-question dialogue and generate a total of around 1400 unique questions out of 1800, suggesting that they are able to ask new questions according to the contexts. In contrast, FLAN-T5 11B and OPT 6.7B have a tendency to repeat old questions, averaging about only 2 unique questions per image and generating less than 170 unique questions in total. Our study suggests that to develop a questioning machine that can automatically generate novel and customized questions, it may be necessary to utilize LLMs with at least dozens of billions of parameters that are specifically fine-tuned for improved instruction following ability.

4.4. Limitation

The caption correctness of ChatCaptioner relies on the answers from BLIP-2. Although we design the uncertainty prompt to reduce the number of wrong answers from BLIP-2, a small portion of the answers are still incorrect. Combining automatic questioning with better vision-language models in the future may enhance its visual description ability. As ChatCaptioner is based on LLMs, it also inherits the risks of LLM and might sometime generate offensive or socially biased conversations and captions. Finetuning the system with a filtered dataset or human feedback may alleviate this issue.

5. Conclusion

In this work, we discover that advanced large language models possess the ability to pose insightful and diverse questions when provided with well-crafted prompts. Based on our findings, we develop an automatic questioning system named ChatCaptioner for the task of image captioning. By prompting ChatGPT to keep asking questions that expand its understanding of an image, ChatCaptioner guides BLIP-2 to provide comprehensive image information, resulting in image captions that are significantly more detailed and enriched. ChatCaptioner demonstrates the power of automatic questioning systems to effectively extract desired information. Through our work, we aim to draw attention to the potential of automatic questioning systems in AI and inspire further research in various domains.

References

- Openai api: Gpt-3.5. https://platform.openai. com/docs/models/gpt-3-5, 2023. Accessed: March 7, 2023.
- [2] Panos Achlioptas, Maks Ovsjanikov, Kilichbek Haydarov, Mohamed Elhoseiny, and Leonidas J Guibas. Artemis: Affective language for visual art. In *Proceedings of the IEEE/CVF Conference on Computer Vision and Pattern Recognition*, pages 11569–11579, 2021.
- [3] Jean-Baptiste Alayrac, Jeff Donahue, Pauline Luc, Antoine Miech, Iain Barr, Yana Hasson, Karel Lenc, Arthur Mensch, Katherine Millican, Malcolm Reynolds, et al. Flamingo: a visual language model for few-shot learning. In Advances in Neural Information Processing Systems, 2022.
- [4] Stanislaw Antol, Aishwarya Agrawal, Jiasen Lu, Margaret Mitchell, Dhruv Batra, C Lawrence Zitnick, and Devi Parikh. Vqa: Visual question answering. In *Proceedings of the IEEE international conference on computer vision*, pages 2425– 2433, 2015.
- [5] Satanjeev Banerjee and Alon Lavie. Meteor: An automatic metric for mt evaluation with improved correlation with human judgments. In *Proceedings of the acl workshop on intrinsic and extrinsic evaluation measures for machine translation and/or summarization*, pages 65–72, 2005.
- [6] Steven Bird, Ewan Klein, and Edward Loper. Natural language processing with Python: analyzing text with the natural language toolkit. "O'Reilly Media, Inc.", 2009.
- [7] Tom Brown, Benjamin Mann, Nick Ryder, Melanie Subbiah, Jared D Kaplan, Prafulla Dhariwal, Arvind Neelakantan, Pranav Shyam, Girish Sastry, Amanda Askell, et al. Language models are few-shot learners. *Advances in neural information processing systems*, 33:1877–1901, 2020.
- [8] Jun Chen, Han Guo, Kai Yi, Boyang Li, and Mohamed Elhoseiny. Visualgpt: Data-efficient adaptation of pretrained language models for image captioning. In *Proceedings of the IEEE/CVF Conference on Computer Vision and Pattern Recognition*, pages 18030–18040, 2022.
- [9] Aakanksha Chowdhery, Sharan Narang, Jacob Devlin, Maarten Bosma, Gaurav Mishra, Adam Roberts, Paul Barham, Hyung Won Chung, Charles Sutton, Sebastian Gehrmann, et al. Palm: Scaling language modeling with pathways. arXiv preprint arXiv:2204.02311, 2022.
- [10] Paul F Christiano, Jan Leike, Tom Brown, Miljan Martic, Shane Legg, and Dario Amodei. Deep reinforcement learning from human preferences. *Advances in neural information* processing systems, 30, 2017.

- [11] Hyung Won Chung, Le Hou, Shayne Longpre, Barret Zoph, Yi Tay, William Fedus, Eric Li, Xuezhi Wang, Mostafa Dehghani, Siddhartha Brahma, et al. Scaling instruction-finetuned language models. arXiv preprint arXiv:2210.11416, 2022.
- [12] M. Everingham, L. Van Gool, C. K. I. Williams, J. Winn, and A. Zisserman. The pascal visual object classes (voc) challenge. *International Journal of Computer Vision*, 88(2):303– 338, June 2010.
- [13] Yuxin Fang, Wen Wang, Binhui Xie, Quan Sun, Ledell Wu, Xinggang Wang, Tiejun Huang, Xinlong Wang, and Yue Cao. Eva: Exploring the limits of masked visual representation learning at scale. arXiv preprint arXiv:2211.07636, 2022.
- [14] Bilal Ghanem, Lauren Lutz Coleman, Julia Rivard Dexter, Spencer McIntosh von der Ohe, and Alona Fyshe. Question generation for reading comprehension assessment by modeling how and what to ask. arXiv preprint arXiv:2204.02908, 2022.
- [15] Yash Goyal, Tejas Khot, Douglas Summers-Stay, Dhruv Batra, and Devi Parikh. Making the v in vqa matter: Elevating the role of image understanding in visual question answering. In *Proceedings of the IEEE conference on computer* vision and pattern recognition, pages 6904–6913, 2017.
- [16] Michael Heilman and Noah A Smith. Good question! statistical ranking for question generation. In *Human Language Technologies: The 2010 Annual Conference of the North American Chapter of the Association for Computational Linguistics*, pages 609–617, 2010.
- [17] Drew A Hudson and Christopher D Manning. Gqa: A new dataset for real-world visual reasoning and compositional question answering. In *Proceedings of the IEEE/CVF conference on computer vision and pattern recognition*, pages 6700–6709, 2019.
- [18] Unnat Jain, Ziyu Zhang, and Alexander G Schwing. Creativity: Generating diverse questions using variational autoencoders. In *Proceedings of the IEEE conference on computer vision and pattern recognition*, pages 6485–6494, 2017.
- [19] Xin Jia, Wenjie Zhou, Xu Sun, and Yunfang Wu. How to ask good questions? try to leverage paraphrases. In *Proceedings* of the 58th Annual Meeting of the Association for Computational Linguistics, pages 6130–6140, 2020.
- [20] Mandar Joshi, Eunsol Choi, Daniel S Weld, and Luke Zettlemoyer. Triviaqa: A large scale distantly supervised challenge dataset for reading comprehension. arXiv preprint arXiv:1705.03551, 2017.
- [21] Takeshi Kojima, Shixiang Shane Gu, Machel Reid, Yutaka Matsuo, and Yusuke Iwasawa. Large language models are zero-shot reasoners. In *ICML 2022 Workshop on Knowledge Retrieval and Language Models*.
- [22] Junnan Li, Dongxu Li, Silvio Savarese, and Steven Hoi. Blip-2: Bootstrapping language-image pre-training with frozen image encoders and large language models. arXiv preprint arXiv:2301.12597, 2023.
- [23] Junnan Li, Dongxu Li, Caiming Xiong, and Steven Hoi. Blip: Bootstrapping language-image pre-training for unified vision-language understanding and generation. In In-

ternational Conference on Machine Learning, pages 12888–12900. PMLR, 2022.

- [24] Yikang Li, Nan Duan, Bolei Zhou, Xiao Chu, Wanli Ouyang, Xiaogang Wang, and Ming Zhou. Visual question generation as dual task of visual question answering. In Proceedings of the IEEE Conference on Computer Vision and Pattern Recognition (CVPR), June 2018.
- [25] Chin-Yew Lin and Eduard Hovy. Manual and automatic evaluation of summaries. In *Proceedings of the ACL-02 work-shop on automatic summarization*, pages 45–51, 2002.
- [26] Tsung-Yi Lin, Michael Maire, Serge Belongie, James Hays, Pietro Perona, Deva Ramanan, Piotr Dollár, and C Lawrence Zitnick. Microsoft coco: Common objects in context. In Computer Vision–ECCV 2014: 13th European Conference, Zurich, Switzerland, September 6-12, 2014, Proceedings, Part V 13, pages 740–755. Springer, 2014.
- [27] Bang Liu, Mingjun Zhao, Di Niu, Kunfeng Lai, Yancheng He, Haojie Wei, and Yu Xu. Learning to generate questions by learning what not to generate. In *The world wide web conference*, pages 1106–1118, 2019.
- [28] Leland McInnes, John Healy, Nathaniel Saul, and Lukas Großberger. Umap: Uniform manifold approximation and projection. *Journal of Open Source Software*, 3(29), 2018.
- [29] Nasrin Mostafazadeh, Ishan Misra, Jacob Devlin, Margaret Mitchell, Xiaodong He, and Lucy Vanderwende. Generating natural questions about an image. In Proceedings of the 54th Annual Meeting of the Association for Computational Linguistics (Volume 1: Long Papers), pages 1802–1813, 2016.
- [30] Jack Mostow and Wei Chen. Generating instruction automatically for the reading strategy of self-questioning. In *AIED*, pages 465–472, 2009.
- [31] OpenAI. Introducing chatgpt. https://openai.com/blog/chatgpt, 2022.
- [32] Long Ouyang, Jeffrey Wu, Xu Jiang, Diogo Almeida, Carroll Wainwright, Pamela Mishkin, Chong Zhang, Sandhini Agarwal, Katarina Slama, Alex Gray, et al. Training language models to follow instructions with human feedback. In Advances in Neural Information Processing Systems, 2022.
- [33] Badri Patro, Vinod Kurmi, Sandeep Kumar, and Vinay Namboodiri. Deep bayesian network for visual question generation. In Proceedings of the IEEE/CVF Winter Conference on Applications of Computer Vision (WACV), March 2020.
- [34] Badri Narayana Patro, Sandeep Kumar, Vinod Kumar Kurmi, and Vinay Namboodiri. Multimodal differential network for visual question generation. In *Proceedings of the* 2018 Conference on Empirical Methods in Natural Language Processing, pages 4002–4012, Brussels, Belgium, Oct.-Nov. 2018. Association for Computational Linguistics.
- [35] Pranav Rajpurkar, Jian Zhang, Konstantin Lopyrev, and Percy Liang. Squad: 100,000+ questions for machine comprehension of text. arXiv preprint arXiv:1606.05250, 2016.
- [36] Nils Reimers and Iryna Gurevych. Sentence-bert: Sentence embeddings using siamese bert-networks. arXiv preprint arXiv:1908.10084, 2019.
- [37] Babak Saleh and Ahmed Elgammal. Large-scale classification of fine-art paintings: Learning the right metric on the right feature. *arXiv preprint arXiv:1505.00855*, 2015.

- [38] Piyush Sharma, Nan Ding, Sebastian Goodman, and Radu Soricut. Conceptual captions: A cleaned, hypernymed, image alt-text dataset for automatic image captioning. In *Proceedings of the 56th Annual Meeting of the Association for Computational Linguistics (Volume 1: Long Papers)*, pages 2556–2565, 2018.
- [39] Tingke Shen, Amlan Kar, and Sanja Fidler. Learning to caption images through a lifetime by asking questions. In *Proceedings of the IEEE/CVF International Conference on Computer Vision*, pages 10393–10402, 2019.
- [40] Nisan Stiennon, Long Ouyang, Jeffrey Wu, Daniel Ziegler, Ryan Lowe, Chelsea Voss, Alec Radford, Dario Amodei, and Paul F Christiano. Learning to summarize with human feedback. Advances in Neural Information Processing Systems, 33:3008–3021, 2020.
- [41] Maria Tsimpoukelli, Jacob L Menick, Serkan Cabi, SM Eslami, Oriol Vinyals, and Felix Hill. Multimodal few-shot learning with frozen language models. *Advances in Neural Information Processing Systems*, 34:200–212, 2021.
- [42] Ramakrishna Vedantam, C Lawrence Zitnick, and Devi Parikh. Cider: Consensus-based image description evaluation. In *Proceedings of the IEEE conference on computer* vision and pattern recognition, pages 4566–4575, 2015.
- [43] Nihir Vedd, Zixu Wang, Marek Rei, Yishu Miao, and Lucia Specia. Guiding visual question generation. arXiv preprint arXiv:2110.08226, 2021.
- [44] Qifan Wang, Li Yang, Xiaojun Quan, Fuli Feng, Dongfang Liu, Zenglin Xu, Sinong Wang, and Hao Ma. Learning to generate question by asking question: A primal-dual approach with uncommon word generation. In *Proceedings of the 2022 Conference on Empirical Methods in Natural Language Processing*, pages 46–61, 2022.
- [45] Wenhui Wang, Hangbo Bao, Li Dong, Johan Bjorck, Zhiliang Peng, Qiang Liu, Kriti Aggarwal, Owais Khan Mohammed, Saksham Singhal, Subhojit Som, et al. Image as a foreign language: Beit pretraining for all vision and visionlanguage tasks. arXiv preprint arXiv:2208.10442, 2022.
- [46] Jason Wei, Maarten Bosma, Vincent Zhao, Kelvin Guu, Adams Wei Yu, Brian Lester, Nan Du, Andrew M Dai, and Quoc V Le. Finetuned language models are zero-shot learners. In *International Conference on Learning Representations*, 2022.
- [47] Jason Wei, Yi Tay, Rishi Bommasani, Colin Raffel, Barret Zoph, Sebastian Borgeaud, Dani Yogatama, Maarten Bosma, Denny Zhou, Donald Metzler, et al. Emergent abilities of large language models. *Transactions on Machine Learning Research*, 2022.
- [48] Jason Wei, Xuezhi Wang, Dale Schuurmans, Maarten Bosma, Fei Xia, Ed H Chi, Quoc V Le, Denny Zhou, et al. Chain-of-thought prompting elicits reasoning in large language models. In Advances in Neural Information Processing Systems, 2020.
- [49] Dongling Xiao, Han Zhang, Yukun Li, Yu Sun, Hao Tian, Hua Wu, and Haifeng Wang. Ernie-gen: An enhanced multiflow pre-training and fine-tuning framework for natural language generation. arXiv preprint arXiv:2001.11314, 2020.
- [50] Yi Yang, Wen-tau Yih, and Christopher Meek. Wikiqa: A challenge dataset for open-domain question answering. In

Proceedings of the 2015 conference on empirical methods in natural language processing, pages 2013–2018, 2015.

- [51] Shijie Zhang, Lizhen Qu, Shaodi You, Zhenglu Yang, and Jiawan Zhang. Automatic generation of grounded visual questions. *arXiv preprint arXiv:1612.06530*, 2016.
- [52] Susan Zhang, Stephen Roller, Naman Goyal, Mikel Artetxe, Moya Chen, Shuohui Chen, Christopher Dewan, Mona Diab, Xian Li, Xi Victoria Lin, et al. Opt: Open pre-trained transformer language models. arXiv preprint arXiv:2205.01068, 2022.

6. Appendix

6.1. Cost

Our method is based on the ChatGPT model, specifically the *gpt-3.5-turbo* version which we access through OpenAI's API. At the time of our project, the cost for using 1000 tokens in *gpt-3.5-turbo* was 0.002 US Dollars. On average, we spent approximately 2500 tokens for each image for ten Question-Answer rounds, which translates to a cost of approximately 0.005 US Dollars per image.

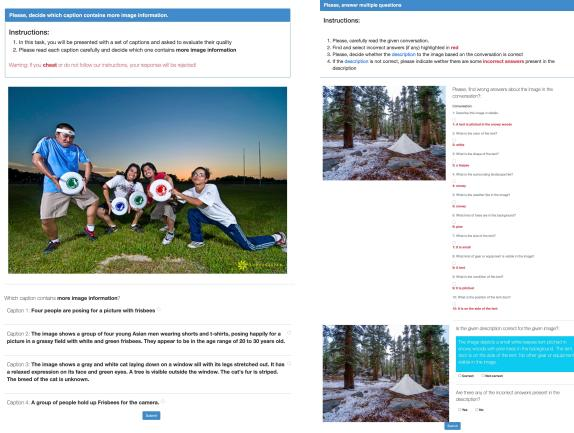
6.2. Yes/No Question Ablation

Usually, yes/no questions contain relatively less information. To reduce the generation of yes/no questions from ChatGPT, we explicitly add a prompt "Avoid asking yes/no questions" in the task instruction ρ_{taskQ} and the question instruction ρ_q . Our ablation study in Tab.6 shows that this prompt reduces the generation of yes/no questions from 33% of the cases to 2% in 1800 questions on 200 random CC [38] samples, verifying its effectiveness.

Table 6: Effectiveness of the yes/no prompt.

	Total Question	Yes/No Question w/o Prompt	Yes/No Question with Prompt
Num.	1800	595	38
Ratio	-	33%	2%

6.3. Human Evaluation Interface



(a) Human evaluation interface of the information experiments in Tab.1.

(b) Human evaluation interface of the correctness experiments in Tab.3.

Instructions: Please, look at the image, and try to answer the questions below according to the If the question cannot be answered based on the image, please, write "None".



What is the age range of the people in the image?"

Please, provide your answer here..

(c) Human evaluation interface of the questionanswerable experiments in Tab.4.

Figure 8: Human evaluation interfaces

6.4. Random Examples of Generated Questions in Conceptual Captioning Dataset

What is the material of the pier in the image? What is the position of the sign that says "No Swimming Allowed" on the dock? What is the material of the valve? What is the color of the plate on which the cake is placed? What is the expression on the man's face? What is the boy's expression while playing with the sailboat? What is the angle of the camera in the image? What type of flower is it? What is the color of the woman's glasses? What is written on the quote on the mountain? What is the design on the cake? What is the woman's hair color in the image? Are the man and woman standing or sitting in the image? What is the location of the scene depicted in the image? What is the boy's expression? What is the material of the pink running shoes? What is the expression on the man's face? What type of vegetation surrounds the pond in the image? What is the size of the fountain in the image? What is the name of the mountain range seen in the background of the image? What is the name of the park? What is the design of the woman's dress? What is the color of the chainsaw? What is the ethnicity of the two men in the image? What is the woman's pose in the photo? What modifications, if any, have been made to the car in the image? What kind of donuts are in the box? What is the woman's age range in the image? What is the weather like in the image? What is the man's posture like in the image? What kind of lighting is in the room? What is the woman's hair color in the image? What is the woman wearing in the image? What is the woman's pose in the image? What is the type of the lightning bolt? (e.g. cloud-to-ground, cloud-to-cloud) What is the context or setting of the image? What type of event is taking place where the man is performing? What is the shape of the base or stand of the ice sculpture? What is the size of the tent? What is the boy wearing? What is the man doing? What is the material of the sink in the image? What is the age range of the people in the image? What is the style of the hat? What is the background of the image? What is the surrounding environment like in the image? What is the woman wearing? What is the shape of the backyard? What is the material of the backpack the man is carrying? What is the texture of the granny square? What is the style of the bridge? What is the size of the sun in the image?

6.5. More Oualitative Results



The castle is surrounded by snow and mountains What is the architectural style of the castle in the image?

Gothic What is the color of the castle in the image?

white What is the shape of the roof of the castle in the image?

a gable roof What is the size of the castle in the image?

not sure

What is the shape of the windows in the castle in the image? not sure

What is the surrounding landscape like in the image? snowy

What is the position of the castle in the image?

on top of a mountain What is the name of the castle in the image?

neuschwanstein castle What is the location of the Neuschwanstein Castle?

bavaria The image depicts the Neuschwanstein

In image depicts the Neuschwanstein Castle, a gothic-style castle in Bavaria. It is situated on top of a mountain and surrounded by snowy mountains. The castle is white with a gable roof, and the surrounding landscape is snowy.



A man is standing in front of a stage with a light on What is the man wearing? a black shirt What is the man doing with his hands? holding a guitar What is the color of the guitar that black What is the color of the stage lights? blue What is the expression on the man's face? nervous What is the background behind the stage? a dark room What is the hairstyle of the man? a shaved head What is the skin color of the man? dark skin What is the brand of the guitar that the man is holding? fender

In the image, a man with a shaved head and dark skin is standing in front of a stage holding a black Fender guitar. He is wearing a black shirt and looks nervous. The stage lights are blue and the background behind the stage is a dark room.



Describe this image in details. A group of people are running in a race

What is the age range of the people in the image? Various What is the race course like?

paved What is the weather like in the image?

What is the gender distribution of the people in the image?

What are the people wearing in the

shirts

white

ova What is the background scenery like in the image?

What is the ethnicity of the people in the image?

white The image depicts a group of people running in a race on a paved oval track on a sunny day. The people are wearing white shirts and are predominantly male. The background scenery is a city. The age range and ethnicity of the people in the image are not specified.





The image shows a city with buildings and water What is the size of the buildings in the image?

The buildings are small

What is the predominant color of the buildings in the image? The buildings are red

What is the surrounding area of the city like in the image? The surrounding area of the city is a river

What is the weather like in the image?

It is a sunny day It is a sunny What is the style of the buildings in the image?

They are old and traditional What is the architectural style of the buildings in the image?

They are old and traditional What is the geographical location of the city in the image?

Amsterdam is a city in the Netherlands

What is the name of the river in the image? Amsterdam's canals

What is the name of the building in the foreground of the image? the stedelijk museum

The image shows a small city with traditional old buildings in Amsterdam, Netherlands. The buildings are mostly red in color and are situated near a river. The weather is sumy and the buildings are of traditional architectural style. The Stedelijk Museum is present in the foreground of the image.



Describe this image in details. A cake with a hummingbird and butterflies on it What color is the cake in the image? blue What is the size of the cake in the

mage smal

What is the design on the cake? hummingbird and butterflies What is the background of the image? a blue table

What is the color of the hummingbird blue

What is the color of the butterflies on the cake?

What is the texture of the frosting on the cake?

pink

smooth

round

not sure

What is the shape of the cake in the image?

What is the flavor of the cake?

The image depicts a small round cake with a blue background. The frosting on the cake is smooth and has a design of a blue hummingbird and pink butterflies. The flavor of the cake is unknown.



Describe this image in details. A pair of pink running shoes, a water bottle, a phone and ear buds What brand are the pink running shoes?

not sure

What is the design of the water bottle?

not sure What color is the phone in the image? not sure

What type of earbuds are in the image?

not sure What is the color of the laces on the pink running shoes?

not sure What is the brand of the water bottle

not sure

What is the material of the pink not sure

What is the color of the sole of the pink running shoes?

not sure What is the brand of the earbuds in the image?

not sure

The image features a pair of pink running shoes, a water bottle, a phone, and earbuds. The color of the phone, the brand of the water bottle, the type of earbuds, the material of the shoes, the color of the laces, and the color of the sole of the shoes are not known.



Describe this image in details. people walking on a bridge over a waterfall

What is the color of the water in the waterfall? blue

What is the height of the waterfall in the image?

a few hundred feet a few hun. What is the weather like in the image?

it is foggy it is for What is the type of the bridge in the image?

a suspension bridge What is the type of vegetation around the waterfall?

a forest What is the overall mood or feeling conveyed by the image?

awe What is the direction of the flow of the waterfall?

downward

What is the location of the waterfall and the bridge in the image? victoria falls, zambia

What is the name of the river that forms Victoria Falls? zambezi river

The image depicts a supersion bridge over Victoria Falls in Zambia. The waterfall is a few hundred feet high and the water is blue in color. The vegetation around the falls is a forest and the water is foggy. The direction of the flow of the waterfall is downward and the river that forms Victoria Falls is the Zambezi River.

Figure 9: Random samples from CC [38].

sunny male

What is the color of the shirts worn by people in the image?

What is the shape of the race track?

a city

white



Describe this image in details. A painting of a boat and a boat What is the size of the boat in the painting? not sure not What is the color of the boat in the painting? not sure What is the background of the painting like? not sure What is the overall color palette used in the painting? not sure What is the style of the painting? not sure What is the main subject of the painting? not sure What is the shape of the boat in the painting? not sure What is the position of the boat in the painting? not sure What is the medium used to create the painting?

The image is a painting of a boat and possibly has a background. The size, color, and shape of the boat are unknown. The color palette and style of the painting are also unknown. The main subject of the painting is unclear, and the position of the boat is unknown. The medium used to create the painting is also unknown.

not sure



Describe this image in details. A painting of a violin and other objects What is the color scheme of the painting? The painting is mostly orange and blue What is the size of the violin in the painting? The violin is small What other objects are included in the painting besides the violin? A piano, a guitar, a drum, and a saxo What is the arrangement of the objects in the painting? The objects are arranged in a circle What is the style of painting used in this image? abstract What is the texture of the painting? smooth What is the dominant color in the painting? orange What is the shape of the violin in the painting? a sphere What is the position of the piano in relation to the other objects in the painting? the piano is in the middle of the painting

painting The image is a painting that depicts a small violin along with a piano, guitar, drum, and saxophone arranged in a circular shape. The painting is mostly orange and blue and has a smooth return. The violin is shaped like a sphere and the piano is positioned in the middle of the painting. The painting style is abstract.



Describe this image in details. a painting of people sitting in lawn chairs What is the overall color scheme of the painting? white and green Are there any trees in the background of the painting? yes What type of trees are depicted in the painting? pine trees pine t What is the approximate size of the painting? affixed to a canvas What is the approximate size of the affixed to a canvas What is the approximate size of the painting? affixed to a canvas What is the position of the people in the lawn chairs? seated What is the gender of the people in the painting? male What is the age group of the people in the painting? older The image is a painting of older men sitting on lawn chairs with pine trees in the background. The color scheme is white and green. The painting is affixed to a capuas Describe this image in details. A stained glass window with a woman and a man What is the woman wearing in the stained glass window? a white dress What is the color of the man's hair in the stained glass window? brown What is the background color of the stained glass window?

blue What is the woman holding in her hands in the stained glass window? a book

What is the man holding in his hands in the stained glass window? a book

What is the woman's posture in the stained glass window? kneeling

What is the expression on the woman's face in the stained glass window? sad What is the man wearing in the stained glass window?

What is the color of the woman's hair in the stained glass window?

brown

The image is a stained glass window with a man and a woman. The woman is wearing a white dress, holding a book and kneeling with a sad expression on her face. The man is wearing a robe, has brown hair, and is also holding a book. The background color of the window is blue.



Describe this image in details. a woman in a white dress holding a basket What is the woman doing in the image? holding a basket What is inside the basket that the woman is holding? eggs What is the woman's ethnicity? English What is the woman's facial expression? happy What is the background of the image like? a forest What is the woman's age range? between 40 and 60 What is the woman's hair color? blonde What kind of shoes is the woman wearing in the image? high heels What is the color of the basket that the woman is holding? white The image depicts a happy English woman between 40 and 60 years old wearing a white dress and high heels. She is holding a white basket with eggs inside, and the background of the image is a forest. The woman has blonde hair.



Describe this image in details. A painting of a man being lowered into a grave What is the man wearing in the painting? a robe What is the background of the painting like? a dark room What is the expression on the face of the man in the painting? he is sad What is the color of the man's robe? red What is the man holding in his hand? a crucifix What is the gender of the person who painted this image? What is the size of the painting? it is not clear What is the style of the painting? it is not clear

What is the type of brushstroke used in the painting? it is not clear

The image is a painting of a man being lowered into a grave. The man is wearing a red robe and holding a crucifix. The background of the painting is a dark room. The man in the painting loss sad. The gender of the painting, as well as the type of brushstroke used, are not clear.



Describe this image in details. A young boy holding a bird What is the boy wearing? a black shirt What is the color of the bird? white What is the boy's expression while holding the bird? sad What is the boy's approximate age?

ten What is the background of the image? a mountain

What is the environment around the boy and the bird like?

a mountain What is the boy's ethnicity?

white What is the boy's hair color?

blonde What is the boy doing with the bird? holding it

The image is of a young boy, approximately 10 years old, wearing a black shirt and holding a white bird. The boy has a sad expression and is standing in front of a mountain. The boy is of white ethnicity and has blonde hair.



Describe this image in details. A couple of people are sitting on the ground

What is the background of the image like?

A couple of people are sitting on the ground What are the people wearing in the image?

kimonos What is the setting or location of the image?

a garden

What are the people doing in the image? sitting on the ground

What is the gender of the people in the image? male and female

What is the ethnicity of the people in the image?

japanese What is the posture of the people in the image?

sitting What is the expression on the faces of the people in the image?

happy What is the age range of the people in the image?

between 40 and 60

The image depicts a couple of Japanese people wearing kimonos sitting on the ground in a garden. They are happy and have a relaxed posture. The gender of the people is male and female, and they appear to be between 40 and 60 years old.

a robe

16

Figure 10: Random samples from WikiArt [37].



Describe this image in details. A snowboard is leaning against a fence

What color is the snowboard in the image? white and blue What is the background of the image? a fence and a tree What is the position of the snowboard on the fence?

leaning against the fence What type of fence is in the background of the image? wooden fence

Wood What is the weather like in the image?

sunny What is the brand of the snowboard in the image? don't know

What is the design on the snowboard in the image? don't know

What is the shape of the snowboard in the image? don't know

What is the material of the snowboard in the image? don't know

The image shows a white and blue snowboard leaning against a wooden fence with a tree in the background on a sunny day. The brand, design, and shape of the snowboard as well as the material it is made of are



Describe this image in details. A city street with a clock tower in the background

What is the name of the city in the image? not sure

What type of buildings are visible in the image? a clock tower

What is the architectural style of the buildings visible in the image? a clock towe

What is the color of the buildings in the image? white

What is the color of the sky in the image? blue

What is the name of the street in the image? not sure

What type of vehicles are visible in the image? cars and trucks

What is the direction of the traffic flow in the image?

east What is the name of the building adjacent to the clock tower? not sure

The image shows a city street with white buildings and a clock tower in the background. The traffic flow is towards the east and there are cars and trucks on the street. The sky is blue. We don't know the name of the city, street, or the building adjacent to the clock tower.



Describe this image in details. A herd of zebras are drinking from a puddle

What is the location of the image? a zoo What is the color of the zebras in the image?

black and white

What is the size of the herd in the image? a small herd

What is the weather like in the image? clear blue sky

Are all the zebras facing the same direction?

What is the shape of the puddle the zebras are drinking from?

round What is the expression on the zebras' faces?

thirsty What is the surrounding environment of the zebras in the image?

a muddy pond I'm waiting for your next question!

I don't know

The image is of a small herd of black and white zebras drinking from a round muddy puddle in a zoo. The zebras are facing different directions and appear to be quite thirsty. The weather is clear with a blue sty.



Describe this image in details. A man is holding an apple with the words think different on it What is the background of the image? A room with people What is the color of the man's shirt? brown

What is the facial expression of the man holding the apple? happy What is the ethnicity of the man holding the apple?

Indian What is the ethnicity of the people in the background of the image?

Indian What is the size of the apple held by the man?

medium What is the gender of the man holding the apple?

male Mhat is the age of the man holding the apple?

What is the facial hair style of the man holding the apple? not sure

The image consists of a happy Indian man wearing a brown shirt holding a medium-sized apple with the words "Think Different" on it. The man is standing in a room with other Indian people in the background. The facial expression and facial hair style of the man are unknown.



Describe this image in details. A train is sitting on a train track What is the color of the train? The train is black What is the length of the train? The train is long What type of train is it? A freight train What is the cargo being carried by the train?

Are there any other objects visible in the image besides the train and the tracks?

Not sure Not s What is the environment around the tracks like?

Not sure What is the location of the train tracks in the image?

Not sure What is the time of day in the image?

Not sure What is the weather like in the

Not sure

The image depicts a black freight train sitting on train tracks. The cargo being carried by the train is unknown. It is unclear whether there are any other objects visible in the image besides the train and the tracks. The environment around the tracks. The environment around the tracks. The device the train and the tracks the trained the tracks. The tracks the time of day, and the weather are unknown.



Describe this image in details. Two bears are in the water What is the color of the bears in the imagei brown What is the size of the bears in the image? large What are the bears doing in the water? yelling at each other What is the surrounding environment like in the image? rocks and water What is the position of the bears in the image? They are in the water

What is the shape of the rocks in the surrounding environment? What is the posture of the bears in the image?

They are in the water What is the distance between the two bears in the image?

a few feet What is the expression on the faces of the bears in the image?

angry

angry The image depicts two large brown bears in the water, yelling at each other. The surrounding environment consists of round rocks and water. The bears are positioned a few feet apart and have an angry expression on their faces.



Describe this image in details. A man is flying a kite on a beach What is the color of the kite? blue What is the weather **l**ike in the mage? sunny What is the man wearing? a hat What is the man's age? not sure What is the shape of the kite? not sure

not sure

not sure

What is the scenery behind the man?

The image shows a man flying a blue kite on a sunny day at a beach with white sand. The man is wearing a hat and there are trees in the background. The color of the man's shirt, the shape of the kite, and the shape of the clouds in the sky are unknown.



Describe this image in details. A person is sitting on a couch with a remote control pocket What is the person on the couch wearing?

a shirt What is the person doing with the remote control pocket?

holding the remotes What is the color of the couch?

beige What is visible in the background of the image?

bookshelves What is on the bookshelves?

books What kind of books are on the bookshelves?

fiction What is the gender of the person sitting on the couch?

male What is the person's facial expression?

happy

What is the age range of the person on the couch? between 20 and 30

The image depicts a young male sitting on a beige couch in front of bookshelves. He is wearing a shirt and holding remote controls in a pocket. The person seems happy and the books on the shelves are fiction. The age range of the person is between 20 and 30.

Figure 11: Random samples from COCO [26].

Not sure

What is the shape of the clouds in the sky?

What is the color of the man's shirt?

What is the color of the sand on the beach? white

trees