Scale-aware Two-stage High Dynamic Range Imaging

Hui Li, Xuyang Yao, Wuyuan Xie, Miaohui Wang

Abstract

Deep high dynamic range (HDR) imaging as an image translation issue has achieved great performance without explicit optical flow alignment. However, challenges remain over content association ambiguities especially caused by saturation and large-scale movements. To address the ghosting issue and enhance the details in saturated regions, we propose a scale-aware two-stage high dynamic range imaging framework (STHDR) to generate high-quality ghost-free HDR image. The scale-aware technique and two-stage fusion strategy can progressively and effectively improve the HDR composition performance. Specifically, our framework consists of feature alignment and two-stage fusion. In feature alignment, we propose a spatial correct module (SCM) to better exploit useful information among non-aligned features to avoid ghosting and saturation. In the first stage of feature fusion, we obtain a preliminary fusion result with little ghosting. In the second stage, we conflate the results of the first stage with aligned features to further reduce residual artifacts and thus improve the overall quality. Extensive experimental results on the typical test dataset validate the effectiveness of the proposed STHDR in terms of speed and quality.

Introduction

The dynamic range of natural scenes is much higher than what ordinary digital cameras can capture in one single shot. Therefore, overexposure or underexposure often occurs in the photographic experience, resulting in poor imaging results and serious information loss. Extensive attempts have been made to solve the problem of limited dynamic range in both hardware improvement and advanced algorithm design. Due to the expensive hardware implementation of HDR imaging, computational photography techniques are commonly used to generate HDR images in mobile terminals. A typical approach is to take multiple exposure sequences and then fuse them to produce a high dynamic range imaging result.

With multi-exposure images, there are generally two strategies to obtain HDR-like images: Multiple Exposure Fusion (MEF) in the image domain, and intra-HDR reconstruction (CRF) via the camera response function followed by tonal reproduction in the radiometric domain. Due to the nonlinearity of the image domain, algorithms that reject motion pixels in misaligned regions in the image domain are often prone to artifacts such as ghosting as shown in Figure. 1. Therefore, more attention has been paid to achieving HDR imaging in the linear domain. With the success of deep learning on low-level problems, State-of-the-art high dynamic range imaging results are achieved in the linear domain through deep learning. In (Kalantari, Ramamoorthi et al. 2017), they were the first to use deep learning to merge LDR inputs. They were prone to generate ghosting artifacts due to unreliable optical flow. (Wu et al. 2018) removed optical flow registration and directly learn the transform relationship via an end-to-end network. Subsequent work about high dynamic range imaging based on deep learning is mainly to continue Wu's (Wu et al. 2018) method by designing better networks to achieve better high dynamic range imaging results. However, a common problem of these deep HDR imaging is the introduction of ghosting artifacts and detail loss in saturated regions (see Figure. 1).

To tackle these challenges in deep HDR, we propose a scale-aware two-stage high dynamic range imaging framework in this work. Our main contributions can be summarized as:

- We propose an implicit feature alignment method called Spatial Correct Module (SCM) that can robustly leverage the useful information in the presence of large movement and saturation.
- Two-stage fusion strategy are used to progressively improve the fusion performance.
- Multi-scale implementation are employed to gain both coarse and fine details.

Related work

In the existing mainstream mobile phone imaging pipelines, dynamic range fusion mainly occurs in the linear high-bit radiance domain or non-linear 8-bit image domain. Therefore, we divide HDR methods into two broad categories: fusion in image domain and radiance domain.

Fusion in image domain

MEF methods(Qu et al. 2022; Zhu et al. 2020) in 8-bit image domain have been proposed over the past few decades. These kind of methods differs on weight calculation, weight

Copyright © 2022, Association for the Advancement of Artificial Intelligence (www.aaai.org). All rights reserved.




Figure 1: Visual quality comparison of HDR synthesis results via conventional ((Li et al. 2020), (Sen et al. 2012)) and deep-learning based methods ((Yan et al. 2019), (Niu et al. 2021), (Kalantari, Ramamoorthi et al. 2017), (Wu et al. 2018), (Tan et al. 2021)). Deep-learning based methods have less artifacts and more details in saturated regions than conventional methods. The proposed network tends to generate HDR results with more consistency than other deep-learning based methods.

map smoothing, multi-scale implementation and detail enhancement. MEF directly fuses image sequences into one image, which is simple to operate, but has ghosting artifacts. Specifically, the classic MEF method by (Mertens, Kautz, and Van Reeth 2009) calculate the weight map using contrast, color saturation, and exposure measurements. The fusion is done in a multi-scale framework, where the input image is decomposed into a Laplacian Pyramid and weight map smoothed within Gaussian pyramid. While computationally efficient, this approach suffers detail lost. (Li, Zheng, and Rahardja 2012) enhanced detail results of Mertens solving quadratic optimization problem. (Kou et al. 2018) replace Gaussian smoothing using gradient domain guided smoothing in further to reduce halo effect. (Ancuti et al. 2016) provides a fast single-scale approximate by applying Gaussian filtering to the weight map and adding back using the extracted details second order Laplacian filter. (Ma et al. 2017) proposed a structural patch decomposition method that decomposes image patches into three parts: intensity, structure and average intensity. Three patch component are processed separately and merged finally. (Li et al. 2020) further enhances this structural patch decomposition by reducing halos and preserving edges. When dealing with dynamic scenes, explicit motion pixel detection or alignment is required, such as optical flow (Sen et al. 2012), image gradients (Zhang and Cham 2010), SIFT (Liu and Wang 2015), Shannon entropy (Jacobs, Loscos, and Ward 2008), and structural similarity. Due to the difficulty in detecting moving pixels in the nonlinear domain, these methods are prone to ghosting effects in complex scenes.

Fusion in radiance domain

Previous HDR reconstruction methods (Debevec and Malik 2008) in radiance domain first build a radiation map by recovering CRF, also known as inverse tone mapping and then fuse the radiometric values via weighted sum. However, the calculation of CRF is complex and prone to reconstruction errors (Chakrabarti et al. 2014). Fortunately, as sensor response sensitivity increases, popular camera senor in mobile phones can have easy access to high-bit raw data without sophisticated CRF recovery.

In recent years, advances in these methods lie in deep network design (Niu et al. 2021; Wu et al. 2018; Yan et al. 2019, 2020, 2021, 2022) with the available public training set established by (Kalantari, Ramamoorthi et al. 2017). They aim to learn to align and fuse demosaiced images in an end-toend fashion. In 2017, (Kalantari, Ramamoorthi et al. 2017) first introduced convolutional neural network (CNN) to predicts irradiance from three low dynamics range (LDR) images with different exposures, and camera and object motion. This method needs the optical flow algorithm to align inputs, which is prone to inaccuracy owing to different exposure levels. (Wu et al. 2018) removed prior optical alignment and translated HDR imaging into a image translation problem by end-to-end learning. (Yan et al. 2019) leveraged attention mechanism to improve the deghosting performance of (Wu et al. 2018). (Niu et al. 2021) added Generative adversarial network (GAN) loss to enhance the details, but introduce unusual textures and color distortion. In addition, CNN-based methods for single-image HDR have also been studied in inverse tone-mapping (Eilertsen et al. 2017; Endo, Kanamori, and Mitani 2017; Liu et al. 2020; Santos, Ren, and Kalantari 2020). They rely on deep network to restore missing details in the darkest and saturated areas of tonemapped images. Although much progress has been made in deep HDR, it is still important to design lightweight networks to address ghosting and loss of detail in complicated scene.

Method

Given a series of LDR inputs, $I = \{I_1, I_2, I_3\}$, we first use gamma correction to map them into linear domain for eliminating the domain gap.

$$H_i = \frac{I_i^{\gamma}}{t_i}, i = 1, 2, 3 \tag{1}$$

where t_i and H_i represent exposure time and mapping result in linear domain corresponding to LDR inputs respectively. In this paper, we set $\gamma = 2.2$ for a simple linear domain transformation following (Kalantari, Ramamoorthi et al. 2017). Besides, we treat I_2 as the reference frame. After correction, we concatenate LDR inputs and their HDR version together before feeding inputs to the network.

$$X_i = \{I_i, H_i\}, i = 1, 2, 3$$
(2)

The target of this paper is to take X_i as inputs and finally generate a detailed HDR prediction with little ghosts. We can use a formula to describe this process.

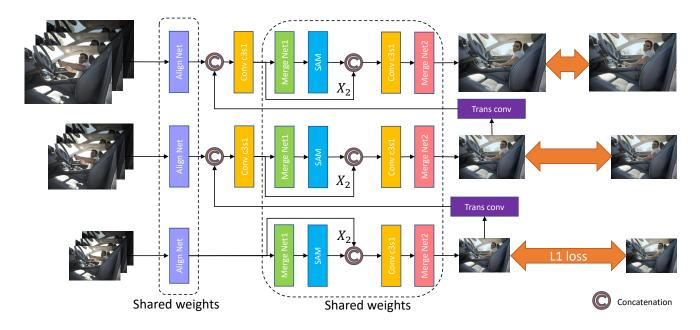


Figure 2: The overview of our framework. There are three scales in our network. Each scale contains alignment and two fusion steps. The two fusion stages are connected by a SAM(Zamir et al. 2021).

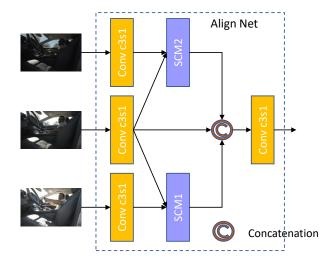


Figure 3: The Align Net in our framework, which contains two SCM and two Convolutions.

$$\hat{H} = f(X_1, X_2, X_3, \theta) \tag{3}$$

where $f(\cdot)$ denotes our STHDR network and θ is the learnable weights in our framework.

Overview

In this section, we introduce the proposed scale-aware twostage framework illustrated in Figure. 2. Our framework has n scales with three different input sizes. For the coarsest n-th scale, an Align Net is first used to align non-reference frames to the reference in feature space. Then, we concatenate the aligned features with the reference feature together as $Z_0 = \{AF_1, X_2, AF_3\}$, where AF_i are the aligned feature from SCM_i , i = 1, 3. Then, we put the features into two-stage Merge Net for fusion. We employ the supervised attention module (SAM) from (Zamir et al. 2021) to produce an initially predicted HDR output and SAM features in first stage. The initial output has some obvious artifacts, which will be reduced in the second stage. The SAM features are combined with output of Align Net and fed into another Align Net for finer merging. Finally, we calculate loss using supervisory signal and result of second Align Net. For other scales, for example k - th layer, $1 \le k \le n$, we concatenate the feature of Align Net and upsampled output of k + 1 - th layer. In this way, previous scale results will guide current scale for a better result than a single scale. In this paper, we set n = 3, which means there are two feature passing across scales.

Align Net

The target of our Align Net as shown in Figure. 3 is to align the non-reference feature to the middle reference feature. For achieving this goal, we apply two SCM to align X_1 and X_3 with X_2 respectively, $AF_i = SCM(X_i, X_2), i = 1, 3$. After we get these well aligned features, we concatenate them together and compress channels for a cheaper computation cost, $Z = conv(AF_1, X_2, AF_3)$.

Specifically, in SCM as shown in Figure. 4, we treat reference image as a template and try to extract useful feature from non-reference images and generate a well aligned feature AF_i , i = 1, 3. First, SCM contains two inputs using a convolution layer: $X = conv(X_i, X_2)$. Then we use a

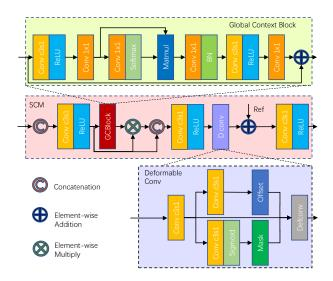


Figure 4: The details of the SCM, which contains a GCBlock and a Deformable Conv. The GCBlock takes account of all information of two inputs. The Deformable Conv find useful details in deformable area. Then add these details into original reference image.

Global Context Block(GCB) (Cao et al. 2019) to put global information together which takes into account all of two inputs' values, W = GCB(X). We treat the result W as an importance estimate value for feature of each channel, and use it to choose useful channel like channel attention mechanism, $X_i = X_i \cdot W$, where \cdot means element-wise multiplication. After that, we use a convolution operation to reducing the channel number of X_i and X_2 , which makes network focus on these useful information, $X_i = conv(\{X_2, X_i\})$. The followed deformable convolution (Zhu et al. 2019) tries to find corresponding parts between X_i and X_2 . And the skip connection in the last convolution layer will guide the previous parts of SCM to find the different but useful information, which can help to enhance the details in the final result. The middle results of SCM can be found in Figure. 5. From Figure. 5(a) to Figure. 5(d), we can see that SCM first discards those useless feature maps, then it tries to search meaningful texture and put them to the reference. For different exposures, SCM could find different details which can be observed in Figure. 5(d).

Merge Net

With the aligned features extracted by Align Net above, we use the encoder-decoder architecture for translation relationship learning. Inspired by latest advances in image restoration (Zamir et al. 2021; Chen et al. 2021), a two-stage network is employed. The output of Stage 1 includes preliminary predicted output and SAM feature. The SAM feature and the features of the reference are concatenated as input of Stage 2, which could further enhance the details and alleviate the artifacts.

Multi-scale Loss Function

The HDR results predicted by our network are in linear domain, and they need to be reproduced before display in 8-bit image domain. Following previous work, for an HDR image H, we utilize a μ -law tonemapper to compress the dynamic range and calculate the loss in tone mapped images.

$$\tau(H) = \frac{\log(1+\mu H)}{\log(1+\mu)} \tag{4}$$

where τ is the tonemapper. We set $\mu = 5000$ and keep H in a range of [0, 1]. In our framework, the output contains HDR predictions among all scales. We hope that HDR prediction \hat{H} gets as close to HDR ground truth H as possible in each scale. So we exploit average absolute distance for each gray value.

$$L = \sum_{i=1}^{k} \lambda_i ||\tau(\hat{H}) - \tau(H)||_1$$
(5)

where k means the number of scale layers, and we set k = 3 as a simple yet effective implementation. λ_i represents the weights for loss in *i*-th layer. Considering that each scale can reflect the information of its own frequency band, we set $\lambda_i = 1, i = 1, 2, 3$.

Implementation

We implement the proposed framework using Pytorch. The channel numbers of all convolution layers are 32, and kernel sizes are 3×3 or 1×1 . We use LeakyReLU as our activation function. We apply Adam optimizer (Kingma and Ba 2014) in training. We set the batch size as 16, and initial learning rate as 1e-4 which decreases in a cosine annealing strategy(Loshchilov and Hutter 2016). We set β from 0.9 to 0.999. We set max epoch as 80000, minimum learning rate as 1e-6. For each group of input images, we random crop them to the size of 256×256 for training. After training, we reduce the batch size to 8, and increase the input size to 384×384 for fine-tuning. We fine-tuned 2000 epochs. Our model runs on an NVIDIA RTX 3090 GPU.

Experiments

Settings

We use Kal's HDR dataset(Kalantari, Ramamoorthi et al. 2017) for training and test. This dataset has 74 groups of training data and 15 for testing. There are three LDR images with different exposure bias like -3, 0, 3 or -2, 0, 2 and an HDR ground-truth in each group data. To prevent overfitting, we train patches using flip and rotation augmentation.

Comparative experiments

Since traditional methods are generally worse than deep learning-based methods, we compare our network with five other state-of-the-art learning-based methods. Specifically, we choose the direct mode in (Kalantari, Ramamoorthi et al. 2017), which is a fully convolutional network with gradually decreasing kernel size. The method in (Wu et al. 2018) is a UNet-like architecture which contains several encoders




Figure 5: Some middle results of our SCM. (a) is the result of first combination of Conv and LeakyReLU, which has severe ghost shadows. (b) is the compressed result of weighted feature and original one. (c) is the supplementary details produced by deformable conv. (d) is the final combination of conv and LeakyReLU in SCM.



Figure 6: We compare our method in kal's HDR video dataset(Kalantari and Ramamoorthi 2019) with other deep-learning based methods. Our network can also work well in HDR video generation.

for each LDR inputs. (Niu et al. 2021) introduces GAN for detail exhibition. (Yan et al. 2019) applies attention mechanism for better deghosting. (Tan et al. 2021) combines superresolution and HDR imaging tasks (We use the results in normal resolution). For the above methods, we use the officially released code and the given pre-trained model.

Qualitative Comparison

In Figure. 7, most methods performs well in deghosting, but get poor results in backgrounds. In the contrast, our method could get a better smoothing result in background. Kal's method sometimes could not get a clear result when occlusion or saturation happens in reference frame. Wu's will introduce some holes or highlight regions on background. Our method could get a better and smoothing textures. However, sine our network prefers similar details rather than correct details, it also causes some blur results if the areas in the reference are saturate. We also validate our methods on kal's video database (Kalantari and Ramamoorthi 2019) as shown in Figure. 6. Our method also could produce competitive results. As we mentioned before, our method also generates smooth results on this dataset when the saturation occurs in the reference image.

Quantitative Comparison

We use PSNR and SSIM (Wang et al. 2004) values for each HDR prediction of test images as shown in Table. 1. The name of PSNR- μ and SSIM- μ represent the PSNR and SSIM values of tonemapped results using μ -law (Kalantari, Ramamoorthi et al. 2017). PSNR-L and SSIM-L are results in HDR domain. And we calculate the HDR-VDP-2 (Man-




Figure 7: This is the comparison of state-of-arts models on Kal's test data set(Kalantari, Ramamoorthi et al. 2017). Our method prefers to generate a smoothing result when there are wrong details or occlusion in non-reference frames.




Figure 8: This is the Ablation experiment which shows the characters of strategies and modules.

tiuk et al. 2011) after μ -law processing. We also calculate IL-NIQE (Zhang, Zhang, and Bovik 2015) scores which do not need reference images as shown in Table. 2. Our method also get comparative scores with these state-of-art methods.

Table 1: Quantitative comparisons with different state-of-art methods. All values are the average across results of 15 test data groups

Method	PSNR- μ	PSNR-L	SSIM- μ	SSIM-L	HDR-VDP-2
PatchBased	41.1074	38.8008	0.9830	0.9749	60.6268
AHDR	41.8726	41.1964	0.9892	0.9856	62.6731
HDR-GAN	43.9585	41.7556	0.9906	0.9869	63.3366
CNN(Kal)	40.1515	40.2723	0.9807	0.9857	64.3389
DHDR	42.6703	40.8064	0.9905	0.9882	54.3389
HDR-SR	42.7387	41.2738	0.9887	0.9857	64.3426
Ours	42.8409	40.4269	0.9893	0.9853	62.2958

Table 2: Quantitative comparisons in IL-NIQE with different state-of-art methods.

Images	CNN(Kal)	HDRGAN	AHDR	DHDR	Ours
001	19.3265	20.1267	20.3609	19.8337	19.6031
002	19.1800	20.2549	19.8961	20.1478	19.4825
003	21.6377	21.6353	21.0743	21.3740	21.6295
004	20.8817	22.2027	22.4030	21.9445	22.2576
005	15.6507	15.9832	16.0110	16.0153	15.8310
006	17.3841	18.4503	18.2891	18.2964	18.2346
007	19.0970	20.7697	20.4151	20.4129	20.9783
008	18.8723	18.5262	18.6848	18.6493	18.4129
009	21.5188	21.4812	21.6147	22.2079	22.1798
010	18.2286	18.2972	18.9030	18.7812	18.8854
BarbequeDay	17.1350	17.3294	16.9995	16.7762	17.1796
LadySitting	21.1568	21.8552	21.6551	21.6015	21.5995
ManStanding	18.4690	19.3215	19.4111	19.6164	19.4073
PeopleStanding	15.7115	15.9554	15.9943	15.9693	15.7968
PeopleTalking	20.9976	22.2353	22.2870	22.6154	22.5687
Avg	19.0165	19.6283	19.5999	19.6161	19.6031

Ablation Experiment

We validate the proposed framework and estimate the importance of each module. We explore improvement brought by each component by finishing this ablation experiment.

- HSS. This is the baseline in our experiment, which is a simple UNet with HIBlocks.
- SS. SS means a single-scale two-stage network.
- **MS**. MS represents a multi-scale two-stage network. It consists of a two-stage merge net and several convolutions for controlling channels. Note that, merge net and some convolution are shared weights across scales.
- SCM_SS. This is an SS plus an Align Net.
- SCM_MS. This is the complete version of our framework, which contains an Align Net and two-stage Merge Net. The SCMs and Merge Net are shared weights across scales.

The ablation study results are shown in Table. 3 and Figure. 8. By comparing HSS and SS, we can find that two-stage strategy brings twice parameters and computation cost. However, this pays off with a significant performance boost. The multi-scale implementation brings a significant

improvement to the quality of HDR results at the cost of a small number of parameters and a $1.5 \times$ computational cost, especially in HDR-VDP-2. In the ablation experiment, we find that scale-aware multi-stage strategies not only bring improvement in test scores, but also enhance the detail performance. However, because they lack specialized alignment modules, the saturated areas and occluded regions are not handled well. Our Align Net can effectively solve this problem. It could offer an well-aligned feature with abundant details and without ghosts.

Table 3: Quantitative comparisons with different models. All values are the average across results of 15 test data groups.

Method	PSNR- μ	PSNR-L	SSIM- μ	SSIM-L	HDR-VDP-2
HSS	39.3389	38.7547	0.9809	0.9809	54.9542
SS	41.6693	39.8216	0.9869	0.9833	59.3218
MS	42.1188	40.2144	0.9882	0.9844	61.7550
SCM_SS	42.1324	40.2872	0.9889	0.9846	60.2071
SCM_MS	42.8409	40.4269	0.9893	0.9853	62.2958

Table 4: Quantitative comparisons with different models. All values are the average across results of 15 test data groups.

Madla al	D	$ELOD_{-}(C)$	
Method	Parameters(M)	FLOPs(G)	running time(sec)
AHDR	1.4412	379.7866	3.2300
HDRGAN	0.6633	90.0631	3.5399
CNN(Kal)	0.3836	100.4932	3.4692
DHDR	16.6063	254.8668	3.5227
SCM_MS	1.5641	48.1668	2.3028
SCM_SS	1.5514	36.7321	2.3006
HSS	0.6793	13.4207	2.1166
SS	1.4195	27.2021	2.1262
MS	1.4598	37.1876	2.1337

Parameters and Speed

Given that our model needs to take input images with resolution of $2^x \times 2^x$, we set input as 512×512 for all methods to test running time and FLOPs. Note that, the models of (Niu et al. 2021; Kalantari, Ramamoorthi et al. 2017; Wu et al. 2018) are implemented in TensorFlow. For getting a clearer result, we implement them in Pytorch which is only used to calculate the parameters and time cost. In our implementation, they attain same numbers of parameter as Tensorflow versions. Although our models contains similar parameters with (Yan et al. 2019), we do not apply some modules with large computation and get less FLOPs and time cost. Benefiting from our multi-scale multi-stage strategy and modeling ability of HIBlock, we achieve similar performance with less computation.

The number of parameters of our methods is similar to AHDR, but our FLOPs is one seventh of it. Even though our net are not the smallest framework, but the fastest. Our FLOPs is about half of HDRGAN and CNN, one fifth of DHDR. Not only the fast theoretical performance, our actual running speed is also the fastest among the comparison methods.

Conclusion

In this paper, we propose a scale-aware two-stage deep neural framework for HDR imaging. The proposed SCM in alignment can sufficiently exploits useful information among different frames by effectively aligning similar features. The combined scale-aware technique and two-stage fusion strategy eventually lead to good deghosting and detail-preserving capacity. The weight-share coding strategy guarantee that our network is computationally efficient. Extensive quantitative and qualitative experiments are conducted to validate the proposed framework can work well in presence of large movements and serious saturation.

References

Ancuti, C. O.; Ancuti, C.; De Vleeschouwer, C.; and Bovik, A. C. 2016. Single-scale fusion: An effective approach to merging images. *IEEE Transactions on Image Processing*, 26(1): 65–78.

Cao, Y.; Xu, J.; Lin, S.; Wei, F.; and Hu, H. 2019. Gcnet: Non-local networks meet squeeze-excitation networks and beyond. In *Proceedings of the IEEE/CVF International Conference on Computer Vision Workshops*, 0–0.

Chakrabarti, A.; Xiong, Y.; Sun, B.; Darrell, T.; Scharstein, D.; Zickler, T.; and Saenko, K. 2014. Modeling radiometric uncertainty for vision with tone-mapped color images. *IEEE Transactions on Pattern Analysis and Machine Intelligence*, 36(11): 2185–2198.

Chen, L.; Lu, X.; Zhang, J.; Chu, X.; and Chen, C. 2021. HINet: Half instance normalization network for image restoration. In *Proceedings of the IEEE/CVF Conference on Computer Vision and Pattern Recognition*, 182–192.

Debevec, P. E.; and Malik, J. 2008. Recovering high dynamic range radiance maps from photographs. In *ACM SIG-GRAPH 2008 classes*, 1–10.

Eilertsen, G.; Kronander, J.; Denes, G.; Mantiuk, R. K.; and Unger, J. 2017. HDR image reconstruction from a single exposure using deep CNNs. *ACM transactions on graphics* (*TOG*), 36(6): 1–15.

Endo, Y.; Kanamori, Y.; and Mitani, J. 2017. Deep reverse tone mapping. *ACM Trans. Graph.*, 36(6): 177–1.

Jacobs, K.; Loscos, C.; and Ward, G. 2008. Automatic highdynamic range image generation for dynamic scenes. *IEEE Computer Graphics and Applications*, 28(2): 84–93.

Kalantari, N. K.; and Ramamoorthi, R. 2019. Deep hdr video from sequences with alternating exposures. In *Computer graphics forum*, volume 38, 193–205. Wiley Online Library.

Kalantari, N. K.; Ramamoorthi, R.; et al. 2017. Deep high dynamic range imaging of dynamic scenes. *ACM Trans. Graph.*, 36(4): 144–1.

Kingma, D. P.; and Ba, J. 2014. Adam: A method for stochastic optimization. *arXiv preprint arXiv:1412.6980*.

Kou, F.; Li, Z.; Wen, C.; and Chen, W. 2018. Edgepreserving smoothing pyramid based multi-scale exposure fusion. *Journal of Visual Communication and Image Representation*, 53: 235–244. Li, H.; Ma, K.; Yong, H.; and Zhang, L. 2020. Fast multiscale structural patch decomposition for multi-exposure image fusion. *IEEE Transactions on Image Processing*, 29: 5805–5816.

Li, Z. G.; Zheng, J. H.; and Rahardja, S. 2012. Detailenhanced exposure fusion. *IEEE Transactions on Image Processing*, 21(11): 4672–4676.

Liu, Y.; and Wang, Z. 2015. Dense SIFT for ghost-free multi-exposure fusion. *Journal of Visual Communication and Image Representation*, 31: 208–224.

Liu, Y.-L.; Lai, W.-S.; Chen, Y.-S.; Kao, Y.-L.; Yang, M.-H.; Chuang, Y.-Y.; and Huang, J.-B. 2020. Single-image HDR reconstruction by learning to reverse the camera pipeline. In *Proceedings of the IEEE/CVF Conference on Computer Vision and Pattern Recognition*, 1651–1660.

Loshchilov, I.; and Hutter, F. 2016. Sgdr: Stochastic gradient descent with warm restarts. *arXiv preprint arXiv:1608.03983*.

Ma, K.; Li, H.; Yong, H.; Wang, Z.; Meng, D.; and Zhang, L. 2017. Robust multi-exposure image fusion: a structural patch decomposition approach. *IEEE Transactions on Image Processing*, 26(5): 2519–2532.

Mantiuk, R.; Kim, K. J.; Rempel, A. G.; and Heidrich, W. 2011. HDR-VDP-2: A calibrated visual metric for visibility and quality predictions in all luminance conditions. *ACM Transactions on graphics (TOG)*, 30(4): 1–14.

Mertens, T.; Kautz, J.; and Van Reeth, F. 2009. Exposure fusion: A simple and practical alternative to high dynamic range photography. In *Computer graphics forum*, volume 28, 161–171. Wiley Online Library.

Niu, Y.; Wu, J.; Liu, W.; Guo, W.; and Lau, R. W. 2021. HDR-GAN: HDR image reconstruction from multi-exposed ldr images with large motions. *IEEE Transactions on Image Processing*, 30: 3885–3896.

Qu, L.; Liu, S.; Wang, M.; and Song, Z. 2022. Transmef: A transformer-based multi-exposure image fusion framework using self-supervised multi-task learning. In *Proceedings of the AAAI Conference on Artificial Intelligence*, volume 36, 2126–2134.

Santos, M. S.; Ren, T. I.; and Kalantari, N. K. 2020. Single image HDR reconstruction using a CNN with masked features and perceptual loss. *arXiv preprint arXiv:2005.07335*.

Sen, P.; Kalantari, N. K.; Yaesoubi, M.; Darabi, S.; Goldman, D. B.; and Shechtman, E. 2012. Robust patch-based hdr reconstruction of dynamic scenes. *ACM Trans. Graph.*, 31(6): 203–1.

Tan, X.; Chen, H.; Xu, K.; Jin, Y.; and Zhu, C. 2021. Deep SR-HDR: Joint Learning of Super-Resolution and High Dynamic Range Imaging for Dynamic Scenes. *IEEE Transactions on Multimedia*.

Wang, Z.; Bovik, A. C.; Sheikh, H. R.; and Simoncelli, E. P. 2004. Image quality assessment: from error visibility to structural similarity. *IEEE transactions on image processing*, 13(4): 600–612.

Wu, S.; Xu, J.; Tai, Y.-W.; and Tang, C.-K. 2018. Deep high dynamic range imaging with large foreground motions. In

Proceedings of the European Conference on Computer Vision (ECCV), 117–132.

Yan, Q.; Gong, D.; Shi, J. Q.; van den Hengel, A.; Shen, C.; Reid, I.; and Zhang, Y. 2022. Dual-attention-guided network for ghost-free high dynamic range imaging. *International Journal of Computer Vision*, 130(1): 76–94.

Yan, Q.; Gong, D.; Shi, Q.; Hengel, A. v. d.; Shen, C.; Reid, I.; and Zhang, Y. 2019. Attention-guided network for ghost-free high dynamic range imaging. In *Proceedings of the IEEE/CVF Conference on Computer Vision and Pattern Recognition*, 1751–1760.

Yan, Q.; Wang, B.; Zhang, L.; Zhang, J.; You, Z.; Shi, Q.; and Zhang, Y. 2021. Towards accurate HDR imaging with learning generator constraints. *Neurocomputing*, 428: 79–91.

Yan, Q.; Zhang, L.; Liu, Y.; Zhu, Y.; Sun, J.; Shi, Q.; and Zhang, Y. 2020. Deep HDR imaging via a non-local network. *IEEE Transactions on Image Processing*, 29: 4308–4322.

Zamir, S. W.; Arora, A.; Khan, S.; Hayat, M.; Khan, F. S.; Yang, M.-H.; and Shao, L. 2021. Multi-stage progressive image restoration. In *Proceedings of the IEEE/CVF conference on computer vision and pattern recognition*, 14821– 14831.

Zhang, L.; Zhang, L.; and Bovik, A. C. 2015. A featureenriched completely blind image quality evaluator. *IEEE Transactions on Image Processing*, 24(8): 2579–2591.

Zhang, W.; and Cham, W.-K. 2010. Gradient-directed composition of multi-exposure images. In 2010 IEEE Computer Society Conference on Computer Vision and Pattern Recognition, 530–536. IEEE.

Zhu, M.; Pan, P.; Chen, W.; and Yang, Y. 2020. Eemefn: Low-light image enhancement via edge-enhanced multiexposure fusion network. In *Proceedings of the AAAI Conference on Artificial Intelligence*, volume 34, 13106–13113.

Zhu, X.; Hu, H.; Lin, S.; and Dai, J. 2019. Deformable convnets v2: More deformable, better results. In *Proceedings of the IEEE/CVF Conference on Computer Vision and Pattern Recognition*, 9308–9316.