O2RNet: Occluder-Occludee Relational Network for Robust Apple Detection in Clustered Orchard Environments

Pengyu Chu^a, Zhaojian Li^a, Kaixiang Zhang^a, Dong Chen^a, Kyle Lammers^a, Renfu Lu^b

Zhaojian Li (lizhaojl@msu.edu) is the corresponding author

^aDepartment of Mechanical Engineering, Michigan State University, East Lansing, MI 48824, USA ^bDepartment of Agriculture (USDA) Agricultural Research Service (ARS), East Lansing, MI 48824, USA

Abstract

Automated apple harvesting has attracted significant research interest in recent years due to its potential to revolutionize the apple industry, addressing the issues of shortage and high costs in labor. One key technology to fully enable efficient automated harvesting is accurate and robust apple detection, which is challenging due to complex orchard environments that involve varying lighting conditions and foliage/branch occlusions. Furthermore, clustered apples are common in the orchard, which brings additional challenges as the clustered apples may be identified as one apple. This will cause issues in localization for subsequent robotic operations. In this paper, we present the development of a novel deep learning-based apple detection framework, Occluder-Occludee Relational Network (O2RNet), for robust detection of apples in such clustered environments. This network exploits the occuluder-occludee relationship modeling head by introducing a feature expansion structure to enable the combination of layered traditional detectors to split clustered apples and foliage occlusions. More specifically, we collect a comprehensive apple orchard image dataset under different lighting conditions (overcast, front lighting, and back lighting) with frequent apple occlusions. We then develop a novel occlusion-aware network for apple detection, in which a feature expansion structure is incorporated into the convolutional neural networks to extract additional features generated by the original network for occluded apples. Comprehensive evaluations are performed, which show that the developed O2RNet outperforms state-of-the-art models with a higher accuracy of 94% and a higher F1-score of 0.88 on apple detection.

Keywords: computer vision, apple detection, fruit harvesting, occlusion-aware detection, transfer learning

1. Introduction

Driven by rising costs and growing shortages in harvesting labor, robotic apple harvesting has gained increased research attention over the past decade. In the U.S. alone, fruit harvesting requires more than 10 million worker hours annually, attributing to approximately 15% of the total apple production cost (Gallardo and Galinato, 2012). Mechanization and automation promise next-gen harvesting systems with low operating cost and high efficiency, as well as the ability to assess individual fruit for quality and maturity at the point of harvest (Li et al., 2016).

As such, several research groups have been developing robotic harvesting systems (Kang and Chen, 2019; Wan and Goudos, 2020; Qingchun et al., 2012; De-An et al., 2011; Zhang et al., 2021). Despite progresses, several important challenges in developing a fully functional robotic harvesting system remain, and

no commercially-viable systems are yet available in the market. One key challenge that is pointed out by the existing works is efficient and robust fruit detection in the presence of varying light conditions and fruit/foliage occlusions. Indeed, the perception system provides the robot system with information on target fruits, which are first and foremost for subsequent planning and control tasks. In addition, fruit perception techniques have also been used in other applications of interest, including yield estimation and crop health status monitoring (Patel et al., 2011). Perception in unstructured orchard environments, however, is a daunting task as a result of variations in illumination and appearance, noisy backgrounds, and clustered environments with occlusions (Chu et al., 2021). The goal of this paper is thus to present a novel deep learning-based detection algorithm to convergently address the aforementioned challenges. We show that the developed algorithm is able to achieve state-of-the-art performance. Before describing the technical details, we review relevant backgrounds and state-of-the-art approaches to put our algorithm in better context.

1.1. Image Sensing Techniques

Vision-based perception schemes can be classified into four categories based on the sensor used: monocular camera scheme, binocular stereovision scheme, laser active visual scheme, and thermal imaging scheme, which cover both two-dimension imaging schemes and three-dimension imaging schemes (Zhao et al., 2016). Specifically, the monocular scheme uses a single camera to acquire image data, and it is widely used in fruit harvesting due to its low cost and rich information provided by the RGB images. For instance, Tian et al. (2019a) developed an improved YOLOv3 (Redmon and Farhadi, 2018) model based on a single camera to detect apples with an accuracy of 85.0%. In Kang and Chen (2020), the authors proposed a new LedNet model for apple detection that achieves an accuracy of 85.3%. The main disadvantage of the monocular scheme is that the color images are sensitive to fluctuating illumination.

Different from the monocular camera schemes, the binocular stereovision schemes exploit two cameras separated in a certain distance/angle to obtain two image data on the same scene. The point cloud of fruit can then be constructed through triangulation on extracted features (Sun et al., 2011). For instance, Si et al. (2015) used a stereo camera to detect and localize mature apples in tree canopies, and achieved an accuracy of 89.5%. In Xiang et al. (2014), the authors developed a clustered tomato detection method based on a stereo camera, and the recognition accuracy was 87.9%. Although the stereovision scheme tends to render better results, it suffers from high complexity, long computation time, and uncertainties in stereo matching (Hannan and Burks, 2004).

On the other hand, the laser active visual schemes obtain three-dimensional features using laser scans, where laser beam reflections are exploited to generate a 3D point cloud based on the time-of-flight principle. The 3D point cloud can then be used to reconstruct the scene. For example, (Tanigaki et al., 2008) utilized infrared laser scanning devices to recognize cherry on the tree. (Zhang et al., 2015) acquired a total of 200 images for independent 'Fuji' apples and developed an apple recognition method using the near-infrared linear-array structured light for 3D reconstruction. (Tsoulias et al., 2020) proposed a point cloud based apple detection method using a LiDAR laser scanner and reached a 88.2% overall accuracy on the defoliated tree dataset

(Tsoulias et al., 2020). Note the defoliated scene is significantly less challenging than the real orchard conditions during the harvest season. Furthermore, the laser point cloud is generally sparse and it is challenging to be used in real-world orchards with dense backgrounds. The high cost and complexity also limit its practical application in agricultural applications.

Finally, the thermal imaging schemes make use of the distinct thermal characteristics of fruit and leaves (e.g., the different temperature distributions) to obtain the visualization of infrared radiation (Lu et al., 2014). In Bulanon et al. (2008), citruses are successfully segmented using a thermal infrared camera according to the largest temperature difference in both day and night conditions. An enhanced approach for fruit detection (Bulanon et al., 2009) was developed using the combination of the thermal image and the color image. The results showed a promising performance under weak lighting environments. However, in the thermal imaging scheme, the accuracy of recognition is largely affected by the shadow of the tree canopy (Stajnko et al., 2004).

Considering the cost, performance, and real-time constraints, our work focuses on the monocular camera scheme, the state-of-art of which will be discussed next.

1.2. Recognition Approaches

Image-based fruit recognition approaches can be classified into feature analysis approaches and deep learning-based approaches, depending on how features are obtained. In feature analysis approaches, handcrafted features are first extracted based on the fruit characteristics, and classification approaches are then developed to recognize fruit. Slaughter and Harrell (1987); Sites and Delwiche (1988) developed thresholding methods to classify fruit from other background objects using smoothing filters that remove irrelevant noises. The large segmented regions are then recognized as fruits. This method is capable of segmenting fruit regions in simple backgrounds but it is susceptible to varying lighting conditions and complex canopies. Whittaker et al. (1987); Benady and Miles (1992) proposed a circular Hough Transform approach to obtain binary edge images and then used a voting matrix to identify fruits. This approach is sensitive to complex structured environments and it generally fails in a dense scene. In Qiu and Shearer (1992); Cardenas-Weber et al. (1991); Levi et al. (1988); Zhao et al. (2005), they combined the shape and texture of the fruit to obtain a richer set of feature representations. Then, extracted features between fruit and leaves are compared and contrasted to identify the fruits. However, this method is also sensitive to lighting conditions and occlusions.

On the other hand, deep learning-based approaches have found great successes in object detection and semantic image segmentation Sa et al. (2016); Bargoti and Underwood (2017). They can learn feature representations automatically without the need of manual feature engineering. Compared to conventional methods, Convolutional Neural Networks (CNNs) have been showing great advantages in the field of object detection in recent years. The CNN makes it possible to recognize fruits in complex situations due to its deep extraction of high-dimensional features of objects. R-CNN and its variants Fast R-CNN and Faster R-CNN (Girshick et al., 2014; Girshick, 2015; Ren et al., 2015) have enjoyed particular successes. Their key idea is to first obtain regions of interest and then perform classification in the region. The Region proposal network (RPN) is employed to reduce high computational costs so that the model can simultaneously predict and classify object boundaries at each location. The parameters of the two networks are shared, which results in much faster inference and are thus optimized for realtime purposes. Faster Region-Based CNN, proposed by Sa et al. (2016), employed transfer learning using ImageNet, and used both early fusion and late fusion to integrate RGB and NIR (near infrared) inputs. Modified Inception-ResNet (MI-ResNet) (Rahnemoonfar and Sheppard, 2017) used deep simulated learning for yield estimation. The model was developed to address challenges including the varying degree of fruit sizes and overlap, natural lighting, and foliage occlusions. The overhead for object detection and localization is optimized by utilizing synthetic data for training, and reaching the accuracy of 91% on their fruit dataset. You Only Look Once (YOLOv3) (Redmon and Farhadi, 2018), a representative of the one-stage object detector, detects the fruit on the entire image and classifies fruit variety into uncertainty retail conditions without the help of RPN. Specifically, YOLOv3 uses logistic regression to predict an objectless score for each bounding box. Due to the simple optimization pipeline, YOLOv3 enjoys much faster inference than the aforementioned regionbased methods. EfficientDet (Tan et al., 2020), an augmented variant of YOLOv3, exploits a pyramid network to enable the detection of scaling targets.

However, the aforementioned Deep CNN approaches do not address the challenge of fruit/foliage occlusions in real-world orchards. Towards that end, Compositional Convolutional Neural Network (Compositional-Net) (Kortylewski et al., 2020) was proposed to detect partially occluded objects. The framework ex-

ploits a differentiable fully compositional model that uses occluder kernels to localize occluders (the occluding objects). Bilayer Convolutional Network (BCNet) (Ke et al., 2021), another model to address the occlusion challenge, applies two Graph Convolutional Network (GCN) layers to separately infer the occluding objects (occluder) and partially occluded instance (occludee). By sharing parameters between the top and bottom GCN layers, BCNet decouples the occluder and occludee on the input image. Superior performance was reported on occluded scenarios.

1.3. Our Contributions

In this paper, we develop a novel Occluder-Occludee Relational Network (O2RNet) to enhance apple detection in the presence of occlusions in clustered apples that are frequently present in real-world orchards. Specifically, we employ ResNet (He et al., 2016) and RPN (Ren et al., 2015) to extract features of targets and utilize occluder-occludee layers to split candidates into occluder and occludee. Compared to other occlusion models, we only use bounding boxes as labels instead of pixel-level masks that contain more texture and shape information. In addition, we present a new apple dataset¹ collected in two Michigan apple orchards in multiple harvesting seasons. We evaluate the performance against state-of-the-art object detection models and demonstrate superior performances. The contributions of this paper are highlighted as follows:

- The presentation of a comprehensive apple dataset consisting of 900 images with different lighting conditions and occlusion levels collected in multiple orchards across multiple harvesting seasons.
- The development of Occluder-Occludee Relational Network (O2RNet), a novel occlusion-aware network for enhanced apple detection in the presence of occlusion due to apple clusters.
- 3. A comprehensive evaluation and benchmark of 12 state-of-the-art deep learning-based models for apple detection where we show that the developed O2RNet outperforms state-of-the-art algorithms.

2. Materials and Methods

2.1. Data Collection and Processing

In this study, apple images were taken in two orchards: the commercial orchard in Sparta, Michigan,

¹The database is open-sourced at https://github.com/pengyuchu/MSUAppleDatasetv2.git.

USA during the 2019 harvest season and the experimental orchard of Michigan State University in East Lansing, Michigan, USA during the 2021 harvest season. The apples are mainly 'Gala' that are generally red over a green/yellow background (see Fig. 1). An RGB camera with a resolution of 1280 × 720 was used to take images of apples at a distance of 1-2 meters from the tree trunks, which is the typical range of harvesting robots (De-An et al., 2011; Zhang et al., 2021, 2022). The images were collected across multiple days to cover both cloudy and sunny weather conditions. In a single day, the data were also collected at different times of the day, including 9am, noon, and 3pm, to cover different lighting angles: front-lighting, back-lighting, side-lighting, and scattered lighting. Furthermore, we also captured clustered apples with different occlusion levels including both foliage and branches occlusion. When capturing images, the camera was placed parallel to the ground and directly facing the trees to mimic the harvesting scenario. Compared to our previous work (Chu et al., 2021), an additional set of 200 images were added to extend our dataset to a total of 900 images where a few sample images are shown in Fig. 1.

We then processed the acquired raw orchard images into formats that can be used to train and evaluate deep networks. Specifically, apples in the images were annotated by rectangles using VGG Image Annotator (Dutta and Zisserman, 2019), and the annotations were then compiled into the human-readable format. Compared to polygon and mask annotations, rectangular annotation used here accelerates data preparation, particularly in dense images like our dataset. The annotated dataset was then split into training, validation, and test subsets with the apple quantities of 7522, 3001, and 3995 respectively. The processed image database is opensourced and can be accessed at https://github.com/pengyuchu/MSUAppleDatasetv2.git.

2.2. Transfer Learning

We employ transfer learning to enable faster training and improved performance. Transfer learning is a popular scheme that starts the model development with a pre-trained model on a large-scale dataset and then finetunes the model on a customized dataset from the specific domain of interest (Zhuang et al., 2020). For apple detection in this study, we used ImageNet (Deng et al., 2009) to pre-train each model and only replaced the last fully-connected layers in each model. Since there are objects of apple and alike in ImageNet, the pre-trained models converge faster in our customized apple dataset compared to randomized initial parameters.



Figure 1: Six sample images from the collected dataset: (a)-(c) apples on older trees under overcast, back-lighting, and direct lighting conditions, respectively; and (d)-(e) apples on younger trees under overcast, back-lighting, and direct lighting conditions, respectively.

2.3. Performance Metrics

For model development and evaluation, conventionally the apple dataset is randomly partitioned into training, validation, and test sets for model training and evaluation, respectively. To quantitatively evaluate the detection performance, we use performance metrics including precision, recall, and F1-score for algorithm evaluation. All detection outcomes are divided into four types: true positive (TP), false positive (FP), true negative (TN), and false negative (FN), based on the relation between the true class and predicted class. The precision (P) and recall (R) are defined as follows:

$$P = \frac{TP}{TP + FP}, \quad R = \frac{TP}{TP + FN}.$$
 (1)

The F1-score is then subsequently defined as:

$$F1 = \frac{2 \cdot P \cdot R}{P + R}.\tag{2}$$

To better evaluate the precision between the prediction and the ground truth, we also employ Microsoft Common Objects in Context (COCO) dataset (Lin et al., 2014) evaluation metrics. Specifically, after the calculation of precision and recall, we calculate the average precision (AP) and average recall (AR) based on different Intersection over Union (IoU) between the prediction and the ground truth. For example, $AP_{IoU=.50}$ or AP_{50} denotes that AP is averaged over IoU=0.50 values, which belongs to PASCAL VOC metric (Rezatofighi et al., 2019). We also use $AP_{IoU=.75}$ or AP_{75} , which is a stricter metric for model evaluations. In our study, we use a spectrum of 10 IoU thresholds ranging 0.50:0.05:0.95 to average over multiple IoUs to obtain a comprehensive set of results.

2.4. Data Augmentation

Data augmentation is a method that can be adopted to increase data diversity for achieving robust training and enhanced performance of computer vision models. For example, transformations and rotations are frequently employed to increase the number of images from a single source. It has been shown to be a powerful tool in agriculture applications (Wu et al., 2020; Su et al., 2021; Divyanth et al., 2022) as it generates additional data from existing orchard data. This is especially useful for applications with a limited dataset by detecting anomalies in images with different transformations and making it possible to generate new training examples without actually acquiring new data.

Specifically, in the considered application of apple detection in orchards, the collected dataset can only cover a limited set of scenarios. Therefore, we applied several data augmentation techniques (Chlap et al., 2021) on the collected and processed data to enhance the data diversity for improving the inference performance of our models. Specifically, besides geometric transformations including scaling, translating, rotating, reflecting, and shearing, we also applied color space augmentations such as modifying the brightness and contrast to fit different intensities. In addition, we injected Gaussian noises on the collected images by randomly modifying the pixel intensities based on a Gaussian distribution. Furthermore, we applied Mixup by randomly selecting two images from the dataset and blending the intensities of the corresponding voxels of the two images (Lu et al., 2022). Filtering is another augmentation approach we applied where we modify the intensities of each pixel using convolution (Shorten and Khoshgoftaar, 2019). Specifically, we exploited sharpening (Shorten and Khoshgoftaar, 2019) to detect and intensify the edges of objects found within the image. We applied these additional augmentation techniques on our dataset and the benefits of data augmentation will be demonstrated in the experiment section.

3. Methodology

In this section, we first present the key challenges of object detection in clustered environments and an overview of the general object detection framework. Based on those, we describe the proposed Occluder-Occludee Relational Network (O2RNet) with explicit occluder-occludee relation modeling. Finally, we specify the objective functions for the entire network optimization, followed by details on the training and inference processes.

3.1. Challenge and Main Idea




Figure 2: Eight sample images from the collected dataset show cascaded apples in different occlusion levels: (a)-(d) apples are in the normal occlusion and can be identified in most models; (e)-(h) apples are highly cascaded and usually detected as one apple.

For images with heavy occlusions, multiple overlapping objects captured in the same bounding box can result in confusing object outlines from both front objects and occlusion boundaries. In apple orchards, the apple clusters are very common (see Fig. 2 for a few examples). However, the prediction head design of Faster R-CNN directly regresses the occludee with a fully convolutional network, which neglects both the occluding instances and the overlapping relations between objects. With this limitation, Faster R-CNNs will inevitably omit some occludes due to Non-maximum Suppression (NMS). On the other hand, with a properly tuned threshold, the RPN can propose many candidates after feeding the target features from CNN (see Fig. 3), but the NMS will suppress the nearby bounding boxes and neglect occludees. Motivated by this observation, the proposed O2RNet aims at extending the existing two-stage object detection methods by adding an occlusion perception branch parallel to the original object prediction pipeline. By explicitly modeling the relationship between occluder and occludee, the interactions between objects within the Region of Interest (RoI) region can be well incorporated during the bounding box regression stage.

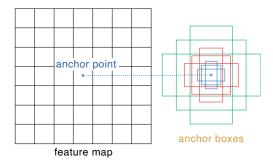


Figure 3: Illustration of how RPN works: The RPN selects anchor points on the feature map and generates anchor boxes for each anchor point. The anchor boxes are generated based on two parameters — scales and aspect ratios.

3.2. O2RNet Workflow

In this subsection, we describe our proposed O2RNet. As illustrated in Fig. 4, the O2RNet follows the twostage architecture used in Faster R-CNN (Ren et al., 2015) and consists of three main parts. First, we use a Residual Network (ResNet) (He et al., 2016) as the backbone for feature learning/extraction over the entire image. Specifically, we instantiate ResNet-101-FPN (He et al., 2017) as its backbone for feature extraction, as it outperforms other single ConvNets mainly due to its capability of maintaining strong semantic features at various resolution scales. Even though ResNet101 is a deep network, the residual blocks and dropouts function help it avoid gradient vanishing and exploding problems. Second, we employ an RPN (Ren et al., 2015) to generate object regions, which is a small convolutional network to convert feature maps into scored region proposals around where the object lies. The generated proposals with a certain height and width are called anchors, which are a set of predefined bounding boxes. The anchors are designed to capture the scale and aspect ratio of specific object classes and are typically chosen to be consistent with object sizes in the dataset. RPN is mainly used for predicting bounding boxes in Faster R-CNN but it can also provide enough anchors with different scales that will be exploited in our network as explained in the sequel. Third, we build an occlusionaware modeling head with a structure of two classification and regression branches for occluder and occludee

for decoupling overlapping relations and segments the instance proposals obtained from the RPN. Compared to the traditional class-agnostic classification, we divide this task into two complementary tasks: occluder prediction using the original classification head and occludee modeling with an additional Feature Expansion Structure (FES), where the occluder predictions provide rich foreground cues like textures and the FES predicts the positions of occluding regions to guide occludee object regression.

More specifically, an input image is first processed by the ResNet backbone to extract intermediate convolutional features for downstream processing. The object detection head (i.e., RPN) then predicts bounding box proposals, which are then consumed by the occlusion perception branches into the occluder branch and the occluee branch. For the occluder branch, we adopt the object detection head in Faster R-CNN (Ren et al., 2015) to output positions as well as categories for instance candidates and prepare the cropped RoI features for the occludee branch. In the occludee branch, the input consists of both cropped RoI features from the occluder branch and expanded features from FES, which is targeted for modeling occluded regions by jointly detecting boundaries. Essentially, the distilled occlusion features are added to the original input RoI features and passed to the next module. Finally, the occludee branch, which has a similar structure to the occluder branch, predicts the occludee guided by these expanded features and outputs classes and bounding boxes for the partially occluded instances. We next describe the occluder-occludee relational modeling in more details.

3.3. Occluder-Occludee Relationship Modeling

For highly-overlapped apples, in typical Faster-RCNN-based models, the generated region proposals corresponding to the partially occluded ones may be separated into disjoint subregions by the occluder. As such, we employ the FES to obtain boundary features from the occludee, where expansion in each direction extends the potential proposals for the occludee. In our implementation, we expand t steps in k (k = 8 in this study) directions from the original RoI proposals, and the expanded RoI proposals will contain additional boundary features. The rationale is that irregular occlusion boundaries unrelated to the occludee can cause confusion to the network, which in turn provides essential cues for decoupling occludees from occluders. Therefore, we explicitly model occlusion patterns by detecting bounding boxes of the occluders using the occluder detection branch, and since the occludee detection branch jointly predicts bounding boxes for the oc-

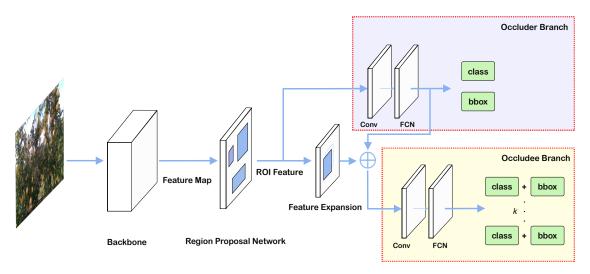


Figure 4: Network structure of the proposed Occluder-Occludee Relational Network (O2RNet). It consists of a feature learning backbone, RoI feature extraction, and object detection heads with occluder and occludee branches. The Feature Expansion Structure (FES) provides expanded RoI features along with features from the occluder branch to facilitate the detection of occludee.

cludee, the overlap between the two layers can be directly identified as occlusion boundary that can thus be distinguished from the real object bounding boxes. In order to reach this goal, the occluder modeling module is designed as a simple 3×3 convolutional layer followed by one FCN layer, the output of which is fed to the up-sampling layer and one 1×1 convolutional layer to obtain one channel feature map for occludee branch.

3.4. End-to-end Learning

As we have two separate detection heads in the occluder and the occludee branches, we define two loss functions in the following way. For the occluder branch, we adopt the loss function used in Faster R-CNN (Ren et al., 2015), which defines a multi-task loss on each sampled region of interest as

$$L_{Occluder} = L_{cls} + L_{bbox}, (3)$$

where L_{cls} and L_{bbox} are, respectively, classification loss and bounding box loss defined in Faster R-CNN Ren et al. (2015).

The final loss L is a weighted sum of the loss from occluder branch and the loss from occludee branch defined as:

$$L = \lambda_1 L_{Occluder} + \lambda_2 L_{Occludee}.$$
 (4)

Here $L_{Occludee}$ is the occludee branch loss that is the sum of the k expanded proposal losses, i.e.,

$$L_{Occludee} = \sum_{i=0}^{k} (L_{cls}^{i} + L_{bbox}^{i}).$$
 (5)

Here λ_1 and λ_2 are two positive linear weights and $\lambda_1 + \lambda_2 = 1$, which are tuned to balance the two loss functions. In our study, λ_1 was tuned to be $\{1.0, 0.75, 0.5, 0.25, 0\}$ on various trials for cross-validation.

3.5. Training and Inference

During the training process, we filter out parts of the non-occluded RoI proposals to keep occlusion cases taking up 50% for balanced sampling. SGD with momentum is employed to train the model with 60K iterations where it starts with 1K constant warm-up iterations. The batch size is set to 2 and the initial learning rate is 0.01 with a weights decay of 0.95. In our study, ResNet-101-FPN is used as the backbone and the input images are resized without changing the aspect ratio, i.e., by keeping the shorter side and longer side of no more than 1200 pixels. For inference, the occludee branch predicts bounding boxes for the occluded target object in the high-score box proposals generated by the RPN, while the occluder branch produces occlusionaware features as input for the occludee branch. The one with the highest score is then chosen as the output.

4. Experiment and Discussions

4.1. Experimental Setup

In this section, we evaluate the efficacy of the proposed O2RNet on the processed data as discussed in Section 2.1. The network hyper-parameters, including the momentum, learning rate, decay factor, training

Table 1: Performance of O2RNet on the customized apple dataset. The step is from FES, which represents how much features expanded. The evaluation uses AP, AR, and F1-score at the different IoUs.

Model	Step	AP	AP_{50}	AP_{75}	AR	AR_{50}	AR ₇₅	F1-Score
	t=1	0.511	0.945	0.935	0.351	0.938	0.803	0.864
O2RNet	t=2	0.490	0.920	0.900	0.330	0.900	0.770	0.820
	t=3	0.490	0.920	0.904	0.328	0.900	0.770	0.820

Table 2: Model parameters numbers between the state-of-the-art networks and our proposed Occluder-occludee Relational Network (O2RNet). "M" stands for a million.

Models	Parameters
FCOS	2.0M
YOLOv4	0.6M
Faster R-CNN (ResNet50)	2.0M
Faster R-CNN (ResNet101)	3.6M
EfficientDet-b0	0.1M
EfficientDet-b1	0.3M
EfficientDet-b2	1.2M
EfficientDet-b3	1.6M
EfficientDet-b4	2.4M
EfficientDet-b5	3.6M
CompNet via BBV	0.8M
CompNet via RPN	1.4M
O2RNet (ResNet50)	2.0M
O2RNet (ResNet101)	3.6M

steps, and batch size, are set as 0.9, 0.001, 0.0005, 934, and 1, respectively, through cross-validation. The input image size is 1280×720 , which is aligned with the resolution of the camera used in our data collection. To better analyze the training process, we set up 80 epochs for training. We exploit a pre-trained model on the COCO dataset (Lin et al., 2014), where we train on 2017train (115k images) and evaluate results on both 2017val and 2017test-dev to pre-train model parameters. This pre-trained model generally only takes 50 epochs to converge. By tuning the steps t in FES, different results are obtained and listed in Table 1, which shows that O2RNet with t = 1 leads to the best performance.

4.2. Performance Comparison and Analysis

To accelerate the model training on our customized dataset, we initialize parameters by transfer learning from ImageNet (Deng et al., 2009). ImageNet provides large-scale images in different fields (including apples) and large-scale ground truth annotation. During the transfer learning process, our model learns specific characteristics with an effective transfer of features

from ImageNet. Compared to randomized parameters, the results (see Fig. 5) shows that our model converges faster as benefited from the pretraining on a large-scale database.

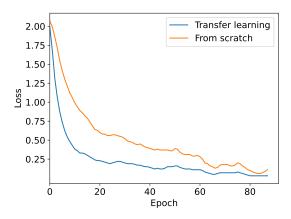


Figure 5: Training loss comparison between transfer learning and training from scratch on our model (O2RNet). The training loss with transfer learning from ImageNet apparently decreases and converges faster as compared with training from scratch.

Furthermore, data augmentation is another useful technique to optimize detection performance without increasing inference complexity. We applied five augmentation strategies, including geometric transformations (GTs), color space transformations (CSTs), Gaussian noise injection, mixup and sharpening data augmentation, to extend our dataset. The results are summarized in Table 3. It shows that GTs such as rotation, flipping and scaling - by changing the pixel position of the image and reordering apples in the image – improve the accuracy performance by around 1%. Through changing color illumination and intensity of an image, CSTs also roughly increases the performance by 1%. Due to the sparsity of apples on some images, mixup helps enlarge apple density on the image and enhances the accuracy by 2%. It turns out that Gausian noise and sharpening do not help much, as they try to change textures and increase complexities on the dataset, which generate confusing data and is not suitable for our model. Finally, the

Table 3: Performance of O2RNet on the augmented dataset. The geometric transformations consist of rotation, flipping and scaling. The color space transformations consist of brightness and contrast shifting. Finally, all of the augmentation methods are integrated to evaluate the O2RNet.

Augmentation	AP	AP_{50}	AP_{75}	AR	AR_{50}	AR_{75}	F1-Score
Base	0.51	0.92	0.90	0.35	0.91	0.80	0.84
Geometric transformations (GTs)	0.52	0.93	0.91	0.35	0.91	0.80	0.85
Color space transformations (CSTs)	0.52	0.93	0.91	0.35	0.91	0.81	0.85
Gausian noise	0.48	0.91	0.90	0.34	0.91	0.80	0.83
Mixup	0.52	0.93	0.92	0.35	0.92	0.81	0.85
Sharpening	0.52	0.92	0.90	0.35	0.91	0.80	0.84
GTs+CSTs+Mixup	0.52	0.96	0.94	0.36	0.94	0.83	0.88
All	0.52	0.94	0.92	0.36	0.92	0.83	0.86

Table 4: Performance comparison of our own models and other 12 state-of-the-art deep learning models on the customized apple dataset.

Models		AP	AP_{50}	AP_{75}	AR	AR_{50}	AR_{75}	F1-score
FCOS (Ahmad et al., 2021)		0.48	0.89	0.87	0.34	0.87	0.78	0.80
YOLOv4 (Pandey et al., 2021)		0.45	0.87	0.84	0.29	0.84	0.73	0.76
Faster R-CNN	ResNet50 (Norsworthy et al., 2012)	0.48	0.89	0.87	0.32	0.87	0.78	0.81
	ResNet101 (Norsworthy et al., 2012)	0.49	0.94	0.93	0.31	0.84	0.75	0.82
EfficientDet	EfficientDet-b0 (Oerke, 2006)	0.45	0.89	0.85	0.30	0.82	0.71	0.77
	EfficientDet-b1 (Oerke, 2006)	0.45	0.89	0.86	0.30	0.82	0.72	0.77
	EfficientDet-b2 (Oerke, 2006)	0.46	0.89	0.87	0.30	0.82	0.73	0.78
	EfficientDet-b3 (Oerke, 2006)	0.49	0.93	0.91	0.32	0.84	0.75	0.81
	EfficientDet-b4 (Oerke, 2006)	0.50	0.94	0.92	0.34	0.88	0.78	0.82
	EfficientDet-b5 (Oerke, 2006)	0.50	0.95	0.93	0.34	0.88	0.78	0.83
CompNet	CompNet via BBV (Young et al., 2014)	0.50	0.94	0.92	0.36	0.94	0.80	0.85
	CompNet via RPN (Fennimore and Cutulle, 2019)	0.51	0.95	0.94	0.35	0.94	0.80	0.86
O2RNet	O2RNet-ResNet50	0.50	0.93	0.91	0.35	0.91	0.80	0.84
	O2RNet-ResNet101	0.52	0.96	0.94	0.36	0.94	0.83	0.88

augmentation combination of GTs, CSTs and Mixup offers the best enhancement by increasing the accuracy of 4% on our dataset.

To better evaluate the performance of our model, we compare our O2RNet with the-state-of-art object detection methods on our customized apple dataset (see Table 2 for a list of benchmark models and their number of parameters). In particular, FCOS and YOLOv4 are representatives of one-stage detectors, achieving consistent improvement and demonstrating their effectiveness by outperforming the SSD method (Liu et al., 2016) on several public datasets (Tian et al., 2019b; Bochkovskiy et al., 2020). We also evaluate Faster R-CNN and EfficientDet since they are state-of-the-art models with promising performance demonstrated in fruit harvesting-related works (Mekhalfi et al., 2021; Yan et al., 2021). We also compare O2RNet with the state-of-the-art occlusion-aware network CompNet (Fennimore and Cutulle, 2019).

We then use the same experimental setup to train each model and evaluate them on the same apple test dataset.

The results are shown in Table 4, which compares the detection precision and recall over different IoUs among the 14 selected models (including our O2RNet). Notably, in addition to FCOS, EfficientDet-b5 and Faster R-CNN achieved decent F1-scores of 0.83 and 0.82, respectively. Two occlusion-aware networks, CompNet and our O2RNet clearly outperform all traditional models with F1-scores of 0.86 and 0.88, respectively, and O2RNet clearly shows superior performance over CompNet. Some representative inference results are shown in Fig. 6. It can be seen that our O2RNet can effectively separate clustered apples and thereby improves the precision and recall and subsequently the F1-score.

5. Conclusion

In this study, we collected a comprehensive apple dataset under different lighting conditions and at various occlusion levels from two real orchards. A novel Occluder-Occludee Relational Network (O2RNet) was developed to robustly detect clustered apples from the




Figure 6: Results from six models on the various lighting conditions and occlusions

dataset. Our developed O2RNet significantly reduced false detection and improved the detection rate by embedding relationships between the occluder and the occludee. State-of-art performance was demonstrated in comprehensive experiments. We also found that transfer learning and data augmentation techniques were useful tools to enhance learning efficiency and model performance.

Our future work will include the incorporation of foliage information in the network design to further improve the detection performance since the current work only focuses on the clustered apples. Furthermore, branch detection will be developed to provide necessary contextual information for the robot to maneuver, e.g., avoiding collisions with tree branches. Lastly, we will also investigate whether artificial lighting augmentation can enhance the detection performance.

Acknowledgement

This research was funded by the USDA-ARS inhouse project 5050-43640-003-000D. The authors would also like to acknowledge Michigan State University's Teaching and Research Center in Holt, Michigan and Schawllier's Country Basket in Sparta, Michigan for their support for collecting the image data in the orchards. The

authors thank Mr. Lingxuan Hao ans Wanqun Yang for helping label the orchard images.

References

- A. Ahmad, D. Saraswat, V. Aggarwal, A. Etienne, and B. Hancock. Performance of deep learning models for classifying and detecting common weeds in corn and soybean production systems. *Computers and Electronics in Agriculture*, 184:106081, 2021.
- S. Bargoti and J. P. Underwood. Image segmentation for fruit detection and yield estimation in apple orchards. *Journal of Field Robotics*, 34(6):1039–1060, 2017.
- M. Benady and G. E. Miles. Locating melons for robotic harvesting using structured light. *Paper-American Society of Agricultural Engineers (USA)*, 1992.
- A. Bochkovskiy, C.-Y. Wang, and H.-Y. M. Liao. Yolov4: Optimal speed and accuracy of object detection. arXiv preprint arXiv:2004.10934, 2020.
- D. Bulanon, T. Burks, and V. Alchanatis. Study on temporal variation in citrus canopy using thermal imaging for citrus fruit detection. *Biosystems Engineering*, 101(2):161–171, 2008.
- D. Bulanon, T. Burks, and V. Alchanatis. Image fusion of visible and thermal images for fruit detection. *Biosystems engineering*, 103 (1):12–22, 2009.
- M. Cardenas-Weber, A. Hetzroni, and G. E. Miles. Machine vision to locate melons and guide robotic harvesting. *Paper-American Society of Agricultural Engineers (USA)*, 1991.
- P. Chlap, H. Min, N. Vandenberg, J. Dowling, L. Holloway, and A. Haworth. A review of medical image data augmentation techniques for deep learning applications. *Journal of Medical Imaging* and Radiation Oncology, 65(5):545–563, 2021.

- P. Chu, Z. Li, K. Lammers, R. Lu, and X. Liu. Deep learning-based apple detection using a suppression mask r-cnn. *Pattern Recognition Letters*, 147:206–211, 2021.
- Z. De-An, L. Jidong, J. Wei, Z. Ying, and C. Yu. Design and control of an apple harvesting robot. *Biosystems engineering*, 110(2):112– 122, 2011.
- J. Deng, W. Dong, R. Socher, L.-J. Li, K. Li, and L. Fei-Fei. Imagenet: A large-scale hierarchical image database. In 2009 IEEE conference on computer vision and pattern recognition, pages 248–255. Ieee, 2009.
- L. Divyanth, D. Guru, P. Soni, R. Machavaram, M. Nadimi, and J. Paliwal. Image-to-image translation-based data augmentation for improving crop/weed classification models for precision agriculture applications. *Algorithms*, 15(11):401, 2022.
- A. Dutta and A. Zisserman. The VIA annotation software for images, audio and video. In *Proceedings of the 27th ACM International Conference on Multimedia*, MM '19, New York, NY, USA, 2019. ACM. ISBN 978-1-4503-6889-6/19/10. doi: 10.1145/3343031.3350535. URL https://doi.org/10.1145/3343031.3350535.
- S. A. Fennimore and M. Cutulle. Robotic weeders can improve weed control options for specialty crops. *Pest management science*, 75 (7):1767–1774, 2019.
- K. Gallardo and P. Galinato. 2012 cost estimates of establishing, producing, and packing red delicious apples in washington. FS099E, Washington State University Extension Fact Sheet, 2012.
- R. Girshick. Fast r-cnn. In Proceedings of the IEEE international conference on computer vision, pages 1440–1448, 2015.
- R. Girshick, J. Donahue, T. Darrell, and J. Malik. Rich feature hierarchies for accurate object detection and semantic segmentation. In *Proceedings of the IEEE conference on computer vision and pattern recognition*, pages 580–587, 2014.
- M. W. Hannan and T. F. Burks. Current developments in automated citrus harvesting. In 2004 ASAE annual meeting, page 1. American Society of Agricultural and Biological Engineers, 2004.
- K. He, X. Zhang, S. Ren, and J. Sun. Deep residual learning for image recognition. In *Proceedings of the IEEE conference on computer* vision and pattern recognition, pages 770–778, 2016.
- K. He, G. Gkioxari, P. Dollár, and R. Girshick. Mask r-cnn. In Proceedings of the IEEE international conference on computer vision, pages 2961–2969, 2017.
- H. Kang and C. Chen. Fruit detection and segmentation for apple harvesting using visual sensor in orchards. Sensors, 19(20):4599, 2019.
- H. Kang and C. Chen. Fast implementation of real-time fruit detection in apple orchards using deep learning. Computers and Electronics in Agriculture, 168:105108, 2020.
- L. Ke, Y.-W. Tai, and C.-K. Tang. Deep occlusion-aware instance segmentation with overlapping bilayers. In *Proceedings of the IEEE/CVF conference on computer vision and pattern recognition*, pages 4019–4028, 2021.
- A. Kortylewski, J. He, Q. Liu, and A. L. Yuille. Compositional convolutional neural networks: A deep architecture with innate robustness to partial occlusion. In *Proceedings of the IEEE/CVF Conference on Computer Vision and Pattern Recognition*, pages 8940–8949, 2020.
- P. Levi, A. Falla, and R. Pappalardo. Image controlled robotics applied to citrus fruit harvesting. In 7th International Conference on Robot Vision and Sensory Controls, Zurich (Switzerland), 2-4 Feb 1988. IFS Publications. 1988.
- B. Li, A. Zhou, C. Yang, and S. Zheng. The design and realization of fruit harvesting robot based on iot. In 2016 International Conference on Computer Engineering, Information Science & Application Technology (ICCIA 2016), pages 158–161. Atlantis Press, 2016

- T.-Y. Lin, M. Maire, S. Belongie, J. Hays, P. Perona, D. Ramanan, P. Dollár, and C. L. Zitnick. Microsoft coco: Common objects in context. In *European conference on computer vision*, pages 740– 755. Springer, 2014.
- W. Liu, D. Anguelov, D. Erhan, C. Szegedy, S. Reed, C.-Y. Fu, and A. C. Berg. Ssd: Single shot multibox detector. In Computer Vision–ECCV 2016: 14th European Conference, Amsterdam, The Netherlands, October 11–14, 2016, Proceedings, Part I 14, pages 21–37. Springer, 2016.
- J. Lu, N. Sang, Y. Hu, and H. Fu. Detecting citrus fruits with highlight on tree based on fusion of multi-map. *Optik*, 125(8):1903–1907, 2014
- Y. Lu, D. Chen, E. Olaniyi, and Y. Huang. Generative adversarial networks (gans) for image augmentation in agriculture: A systematic review. Computers and Electronics in Agriculture, 200:107208, 2022
- M. L. Mekhalfi, C. Nicolò, Y. Bazi, M. M. Al Rahhal, N. A. Alsharif, and E. Al Maghayreh. Contrasting yolov5, transformer, and efficientdet detectors for crop circle detection in desert. *IEEE Geo*science and Remote Sensing Letters, 19:1–5, 2021.
- J. K. Norsworthy, S. M. Ward, D. R. Shaw, R. S. Llewellyn, R. L. Nichols, T. M. Webster, K. W. Bradley, G. Frisvold, S. B. Powles, N. R. Burgos, et al. Reducing the risks of herbicide resistance: best management practices and recommendations. *Weed science*, 60(SP1):31–62, 2012.
- E.-C. Oerke. Crop losses to pests. The Journal of Agricultural Science, 144(1):31–43, 2006.
- P. Pandey, H. N. Dakshinamurthy, and S. N. Young. Autonomy in detection, actuation, and planning for robotic weeding systems. *Transactions of the ASABE*, page 0, 2021.
- H. N. Patel, R. Jain, M. V. Joshi, et al. Fruit detection using improved multiple features based algorithm. *International journal of com*puter applications, 13(2):1–5, 2011.
- F. Qingchun, Z. Wengang, Q. Quan, J. Kai, and G. Rui. Study on strawberry robotic harvesting system. In 2012 IEEE International Conference on Computer Science and Automation Engineering (CSAE), volume 1, pages 320–324. IEEE, 2012.
- W. Qiu and S. Shearer. Maturity assessment of broccoli using the discrete fourier transform. *Transactions of the ASAE*, 35(6):2057– 2062, 1992.
- M. Rahnemoonfar and C. Sheppard. Deep count: fruit counting based on deep simulated learning. Sensors, 17(4):905, 2017.
- J. Redmon and A. Farhadi. Yolov3: An incremental improvement. arXiv preprint arXiv:1804.02767, 2018.
- S. Ren, K. He, R. Girshick, and J. Sun. Faster r-cnn: Towards realtime object detection with region proposal networks. Advances in neural information processing systems, 28, 2015.
- H. Rezatofighi, N. Tsoi, J. Gwak, A. Sadeghian, I. Reid, and S. Savarese. Generalized intersection over union: A metric and a loss for bounding box regression. In *Proceedings of the IEEE/CVF* conference on computer vision and pattern recognition, pages 658–666, 2019.
- I. Sa, Z. Ge, F. Dayoub, B. Upcroft, T. Perez, and C. McCool. Deepfruits: A fruit detection system using deep neural networks. Sensors, 16(8):1222, 2016.
- C. Shorten and T. M. Khoshgoftaar. A survey on image data augmentation for deep learning. *Journal of Big Data*, 6(60):1–48, 2019.
- Y. Si, G. Liu, and J. Feng. Location of apples in trees using stereoscopic vision. *Computers and Electronics in Agriculture*, 112:68– 74, 2015.
- P. W. Sites and M. J. Delwiche. Computer vision to locate fruit on a tree. *Transactions of the ASAE*, 31(1):257–0265, 1988.
- D. C. Slaughter and R. C. Harrell. Color vision in robotic fruit harvesting. *Transactions of the ASAE*, 30(4):1144–1148, 1987.
- D. Stajnko, M. Lakota, and M. Hočevar. Estimation of number and

- diameter of apple fruits in an orchard during the growing season by thermal imaging. *Computers and Electronics in Agriculture*, 42 (1):31–42, 2004.
- D. Su, H. Kong, Y. Qiao, and S. Sukkarieh. Data augmentation for deep learning based semantic segmentation and crop-weed classification in agricultural robotics. *Computers and Electronics in Agriculture*, 190:106418, 2021.
- J. Sun, B. Lu, H. Mao, et al. Fruits recognition in complex background using binocular stereovision. *Journal of Jiangsu University-Natural Science Edition*, 32(4):423–427, 2011.
- M. Tan, R. Pang, and Q. V. Le. Efficientdet: Scalable and efficient object detection. In *Proceedings of the IEEE/CVF conference on computer vision and pattern recognition*, pages 10781–10790, 2020.
- K. Tanigaki, T. Fujiura, A. Akase, and J. Imagawa. Cherry-harvesting robot. Computers and electronics in agriculture, 63(1):65–72, 2008
- Y. Tian, G. Yang, Z. Wang, H. Wang, E. Li, and Z. Liang. Apple detection during different growth stages in orchards using the improved yolo-v3 model. *Computers and electronics in agriculture*, 157:417–426, 2019a.
- Z. Tian, C. Shen, H. Chen, and T. He. Fcos: Fully convolutional one-stage object detection. In *Proceedings of the IEEE/CVF inter*national conference on computer vision, pages 9627–9636, 2019b.
- N. Tsoulias, D. S. Paraforos, G. Xanthopoulos, and M. Zude-Sasse. Apple shape detection based on geometric and radiometric features using a lidar laser scanner. *Remote Sensing*, 12(15):2481, 2020.
- S. Wan and S. Goudos. Faster r-cnn for multi-class fruit detection using a robotic vision system. *Computer Networks*, 168:107036, 2020.
- D. Whittaker, G. Miles, O. Mitchell, and L. Gaultney. Fruit location in a partially occluded image. *Transactions of the ASAE*, 30(3): 591–0596, 1987.
- Q. Wu, Y. Chen, and J. Meng. Dcgan-based data augmentation for tomato leaf disease identification. *IEEE Access*, 8:98716–98728, 2020.
- R. Xiang, H. Jiang, and Y. Ying. Recognition of clustered tomatoes based on binocular stereo vision. *Computers and Electronics in Agriculture*, 106:75–90, 2014.
- B. Yan, P. Fan, X. Lei, Z. Liu, and F. Yang. A real-time apple targets detection method for picking robot based on improved yolov5. Remote Sensing, 13(9):1619, 2021.
- S. L. Young, G. E. Meyer, and W. E. Woldt. Future directions for automated weed management in precision agriculture. In *Automation: The future of weed control in cropping systems*, pages 249–259. Springer, 2014.
- B. Zhang, W. Huang, C. Wang, L. Gong, C. Zhao, C. Liu, and D. Huang. Computer vision recognition of stem and calyx in apples using near-infrared linear-array structured light and 3d reconstruction. *Biosystems Engineering*, 139:25–34, 2015.
- K. Zhang, K. Lammers, P. Chu, Z. Li, and R. Lu. System design and control of an apple harvesting robot. *Mechatronics*, 79:102644, 2021. doi: https://doi.org/10.1016/j.mechatronics.2021.102644.
- K. Zhang, K. Lammers, P. Chu, N. Dickinson, Z. Li, and R. Lu. Algorithm design and integration for a robotic apple harvesting system. In *IEEE/RSJ International Conference on Intelligent Robots and Systems*, pages 9217–9224, 2022. doi: 10.1109/IROS47612.2022. 9981417
- J. Zhao, J. Tow, and J. Katupitiya. On-tree fruit recognition using texture properties and color data. In 2005 IEEE/RSJ International Conference on Intelligent Robots and Systems, pages 263–268. IEEE, 2005
- Y. Zhao, L. Gong, Y. Huang, and C. Liu. A review of key techniques of vision-based control for harvesting robot. *Computers and Elec*tronics in Agriculture, 127:311–323, 2016.
- F. Zhuang, Z. Qi, K. Duan, D. Xi, Y. Zhu, H. Zhu, H. Xiong, and

Q. He. A comprehensive survey on transfer learning. *Proceedings of the IEEE*, 109(1):43–76, 2020.