Centroid-centered Modeling for Efficient Vision Transformer Pre-training

Xin Yan¹

Lefei Zhang¹ Bo Du^1

Dacheng Tao^{2,3}

¹School of Computer Science, Wuhan University ²JD Explore Academy

³School of Computer Science, University of Sydney

{xin.yan, zcli-charlie, zhanglefei, dubo}@whu.edu.cn, dacheng.tao@gmail.com

Abstract

Zuchao Li^{1*}

Masked Image Modeling (MIM) is a new self-supervised vision pre-training paradigm using Vision Transformer (ViT). Previous works can be pixel-based or token-based, using original pixels or discrete visual tokens from parametric tokenizer models, respectively. Our proposed approach, CCViT, leverages k-means clustering to obtain centroids for image modeling without supervised training of tokenizer model. The centroids represent patch pixels and index tokens and have the property of local invariance. Nonparametric centroid tokenizer only takes seconds to create and is faster for token inference. Specifically, we adopt patch masking and centroid replacement strategies to construct corrupted inputs, and two stacked encoder blocks to predict corrupted patch tokens and reconstruct original patch pixels. Experiments show that the ViT-B model with only 300 epochs achieves 84.3% top-1 accuracy on ImageNet-1K classification and 51.6% on ADE20K semantic segmentation. Our approach achieves competitive results with BEiTv2 without distillation training from other models and outperforms other methods, such as MAE.

1. Introduction

Over the past several years, the triumphs of deep learning in computer vision have been crucially hinged upon Convolutional Neural Networks (CNN)[23, 27, 29]. As indicated by search [37], these convolutional layers have demonstrated the ability to encode inductive bias of spatial equivariance, thus producing remarkable results. Motivated by the success of Transformer [42] in Natural Language Processing (NLP), an image modeling technique, Vision Transformer (ViT) [15] has been verified to produce exceptional results in image modeling and other tasks. However, empirical studies have showed that Vision Transformer requires a larger volume of data than CNN-based models.

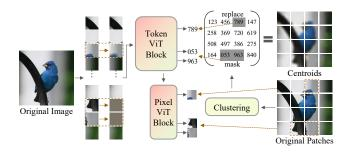


Figure 1. The proposed CCViT architecture. We view centroids as two aspects, token indices and patch pixels. Our centroid-centered pre-training aims at predicting the indices of centroids, and also implicitly reconstructing the pixels of centroids. During pre-training, we apply blockwise mask to some proportion of the patches (e.g., 40%) and replace a proportion of remained patches(e.g., 10%) with the corresponding centroids. All of the corrupted patches are fed into ViT Encoder.

The issue of large demand for labeled training data in transformer-based models has been successfully solved in NLP by self-supervised learning. Particularly, BERT [13] has proposed Masked Language Modeling (MLM) to solve the problem. Such mask-then-predict task masks out some proportion of the input data and then learns to predict the masked target, showing its superiority in leveraging largescale unlabeled data.

Inspired by the MLM method in NLP, multiple studies have attempted to introduce mask-then-predict task into computer vision. Regarding discrete visual tokens as the target, BEiT [2] proposed a pre-training task similar to MLM, namely, Masked Image Modeling (MIM). They use a visual tokenizer to convert an image into tokens, which is obtained by an extra training stage with a decoder in tokenizer model via discrete variational autoencoder (dVAE) [38] method. During pre-training, the Transformer takes corrupted images with blockwise mask as input, and learns to recover the masked tokens. Contrarily, MAE [21] reconstructs raw pixels of the image explicitly

^{*}Corresponding Author

using an additional decoder. Differently, the encoder is only applied to visible patches, and mask tokens are introduced before the decoder together with the encoded patches.

Actually, in contrast to primarily language tokens as the target in NLP, various reconstruction targets have emerged in previous works in computer vision, including visual tokens [2, 14, 31, 35, 48], high-level features [11], vanilla pixels [21] and original image features [43], due to the different information density between vision and language. We can broadly categorize these targets into two types of models: token-based MIM with tokens or high-level features as the pre-training objective, which typically requires an additional training stage of a parametric tokenizer model for image abstraction from continuous to discrete; and pixel-based MIM, which encourages the model to reconstruct raw pixels or original features such as HOG without tokenizer.

However, both of these two methods have their drawbacks. Firstly, they both introduce a redundant module to convert latent representations into raw pixels. Pixelbased MIM such as MAE needs a redundant decoder while discarding it in fine-tuning. Token-based MIM such as BEiT [2, 35] needs a tokenizer model to convert image pixels to discrete tokens, and is only utilized in pre-training stage. Moreover, the visual tokens from parametric tokenizers are incapable of representing the corresponding image patches, since the tokenizer generate visual tokens based on the abstraction of the entire image instead of a single patch, resulting in a more global perspective, rather than a local one. Thus, even if a certain patch remains unchanged, the token may be changed if pixels from other patches are modified. The actual image situation contradicts this, as there is a significant correlation between adjacent patches. Maskthen-predict relies on this correlation between tokens for masking inference. This also accounts for achieving a high token prediction accuracy in pre-training stage is typically challenging in token-based MIM models.

In this work, we introduce CCViT, which stands for Centroid-centered Vision Transformer, as shown in Figure 1. Specifically for our centroid-based tokenizer, we utilize efficient clustering method (such as k-means algorithm) to identify the index corresponding to the nearest centroid for each patch as its token id. Different from parametric tokenizers consuming large training resources before pretraining stage used in BEiT, the centroids can be easily obtained using a very small proportion of training set with only a few seconds. Also, it is faster to obtain token indices of a batch of images compared with tokenizer methods in token-based MIM. More importantly, we only perform clustering on the training set of ImageNet-1K [12] to obtain the centroids, without potentially introducing large or private dataset such as DALL-E [2, 38], or distilling from large models such as CLIP [35, 36] into the tokenizer.

We also propose a novel perspective of MIM, namely, centroid-based MIM, which more streamlines the process and is needless of additional training cost. In our centroidbased MIM, we focus on the clustering centroids, which can be both considered as centroid patch pixels and centroid index tokens. During pre-training stage, we spilt the image into several patches and mask out some proportion of image patches similar to previous MIM. Besides, we also replace some patches with the nearest corresponding centroid pixels to encourage the model to align the pixel representations of centroids with their corresponding token indices. We feed all of the corrupted patches into our backbone Vision Transformer encoder, which consists of stacked tokens ViT block and pixel ViT block. The pixel ViT block utilizes the patch representation from an intermediate layer of in the token ViT block and the CLS representation from the last layer as input. We employed two learning objectives: centroid token prediction and centroid corresponding raw pixel reconstruction. The patch representation from token ViT block is used to evaluate the cross-entropy loss with the targeted token, and the patch representation from pixel ViT block is to evaluate the mean squared error with the targeted pixels.

We conduct self-supervised pre-training on our model for base-size Vision Transformers (ViT-B) on ImageNet-1K and fine-tune our pre-trained model on two downstream tasks, i.e., image classification and semantic segmentation. Experimental results show that our method achieves excellent performance for image representation. Specifically, our efficient centroid-based MIM outperforms the prior tokenbased MIM [2] and pixel-based MIM [21] in equivalent ViT size and epochs. Ablation studies show learning together for both sides of centroids, pixels and tokens, performs better than the singular learning of either form, which indicates the model can be benefited from utilizing the dual-natured property of centroids. Further comparison show that compared to token-based MIM models, we achieve significant improvements in the training cost of a parametric tokenizer model. While compared to pixel-based MIM, by removing the decoder, pre-training is more computationally economic. Besides, we compare the performance of noise resistance for centroid tokenizer and vanilla tokenizers, and demonstrate that our proposed centroid-based MIM has better noise resistance ability.

2. Related Work

Self-supervised visual learning has been explored over years to introduce such learning paradigm into vision pretraining. Various methods use different pre-text tasks for pre-training, including jigsaw puzzle [34], colorization [28] and predicting rotation [19]. Contrastive learning is also a trend in for visual representation learning [7, 9, 20, 22, 44]. These methods typically rely on data augmentation ap-

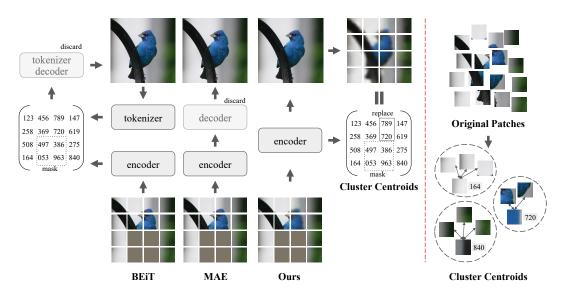


Figure 2. Comparison of pre-training architectures between BEiT, MAE and ours. Our input consists of both masked patches, replaced patches using centroids and original patches. Our model architecture does not feature a redundant decoder, which further streamlines the process. We use both tokens and pixels as our pre-training objectives via different loss functions, which is cross-entropy loss and mean squared error respectively.

proaches. Also, early studies perform clustering methods to learn vision representation [3, 4, 30, 46]. Most recently, iGPT [6] creates 9-bit color palette by clustering (R, G, B) pixel values using k-means with k = 512 and uses the clustered token sequence as the direct input via both auto-regressive and BERT objectives. In comparison, our method uses original image patches as the input, and the centroid indices as the pre-training objective. Split-Mask [16] also demonstrates effectiveness of using clustering, but they focus on pre-training on smaller datasets and transfer performance.

Masked image modeling has seen widespread application in the field of visual pre-training as a counterpart of masked language modeling method in NLP, e.g., BERT [13]. Since ViT [15] first outcomes the obstacle of architecture, masked image modeling (MIM) has achieved remarkable success rapidly [5, 8, 16]. MIM randomly masks some proportion of an image and reconstructs it in the pretraining stage. Due to different reconstruction targets in pretraining stage rather than primarily tokens as objective in NLP, there are two mainstream paradigms in MIM methods, i.e., token-based MIM and pixel-based MIM. Token-based MIM derives from prior arts, BEiT [2], and needs a parametric tokenizer to generate tokens or high-level features for pre-training targets. To be specific, BEiT and VIM-PAC [40] use an offline discrete VAE tokenizer from DALL-E [38, 39]. PeCo [14] regards MoCov3 [10] as the perceptual model in VQGAN [17] training. mc-BEiT [31] also focuses on perceptual similarity and construct a codebook for pre-training. iBOT [48], SdAE [11] and data2vec [1] use self-distillation method. BEiTv2 [35] also utilizes distillation method and introduces vector-quantized knowledge distillation [41] to train the tokenizer using CLIP [36]. Pixel-based MIM with non-parametric tokenizer such as MAE [21] and SplitMask [16], considers vanilla pixels or patches as pre-training targets instead of tokens and need a redundant decoder. MaskFeat [43] further introduces handcrafted HOG features as the targets. Different from these works, our centroid-based MIM uses non-parametric tokenizer to model both tokens and pixels in pre-training. We use k-means clustering algorithm to generate centroids which does not suffer from the training costs for tokenizer model training.

3. Masked Image Modeling

MIM, which is first proposed in BEiT, has been validated its remarkable results in recent works [2, 21, 35, 43, 48] and becomes the new paradigm in visual pre-training. MIM introduced BERT-style pre-training into computer vision and has successfully replicated the success of NLP.

Specifically, it first splits an input 2D image into a sequence of patches to match the input format of standard Transformer, and then masks out a proportion of the patches. The pre-training objective of token-based MIM is reconstructing corrupted images using the visual context in a higher semantic level, i.e., discrete visual tokens, compared to pixels. Formally, given an input image $x \in \mathbb{R}^{C \times H \times W}$, it is first split into $n = HW/P^2$ patches and flattened to $\{x_i^p\}_{i=1}^n$, where (P, P) is the resolution of a

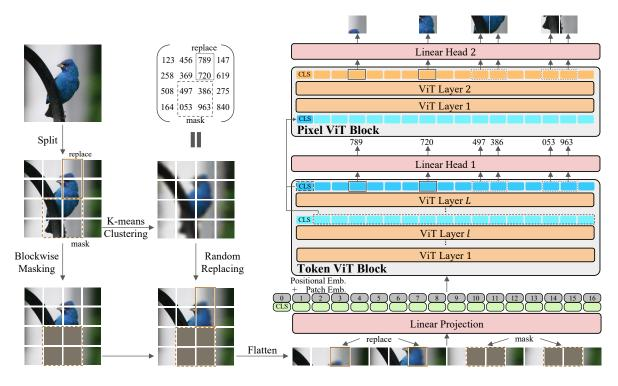


Figure 3. Overview of our CCViT. Before pre-training, we use k-means clustering to achieve the centroids and their indices. During pretraining, we mask out some patches and randomly replace some of remained patches using centroids. All the patches are flattened and fed into the encoder after embedding layers. The pre-training objectives are both centroid index tokens and original pixels.

patch and $x^p \in \mathbb{R}^{n \times C \times P^2}$. It samples a mask via the mask ratio r_m on input image x to generate the corrupted image \hat{x} according to the masked positions \mathcal{M} :

$$\hat{x} = \{x_i^p \boldsymbol{E}_p \mid i \notin \mathcal{M}\}_{i=1}^n \bigcup \{e_m \mid i \in \mathcal{M}\}_{i=1}^n \quad (1)$$

where e_m is the learnable mask token embedding, $x_i^p E_p$ indicates the process of patch embedding calculation.

The objective of pre-training is to recover the visual tokens $\{t_i\}_i^n$ obtained by the tokenizer, where $t \in \mathcal{V}^n$, $\mathcal{V} = \{1, \ldots, K\}$ is the K-size codebook of tokenizer which contains discrete token indices. The corrupted image will be encoded into $\psi(\hat{x}) \in \mathbb{R}^{n \times d}$ through ViT encoder. The representation will be fed into a linear classification head $lin. : \mathbb{R}^d \to \mathbb{R}^K$ and a softmax operator to obtain the probabilities $p_{\text{MIM}}(t_i \mid \hat{x}) = \text{softmax}_{t_i}(lin. \circ \psi(\hat{x}))$ of each token. The model are learnt by the cross-entropy loss, which is to maximize the log-likelihood of correct tokens t_i via corrupted image \hat{x} :

$$\max \sum_{x} \mathbb{E}_{\mathcal{M}} \left[\sum_{i \in \mathcal{M}} \log p_{\text{MIM}} \left(t_i \mid \hat{x} \right) \right]$$
(2)

where $p_{\text{MIM}}(t_i \mid \hat{x})$ is the softmax probability after feeding \hat{x} into the ViT encoder to predict the correct tokens t_i .

4. Our Method

In our CCViT, we propose centroid-based MIM which use clustering centroids to model the images. The centroids has two views, i.e., pixel view and token view. We can directly obtain the pixels as each centroid is a image patch. We can also obtain the tokens via the indices of centroids. And each centroid patch is corresponding to its index. It is for the dual-natured property, the output can be either pixels or tokens with different loss functions. We feed all the patches into the backbone ViT encoder, including original patches, masked patches and replaced patches with centroids. Figure 2 shows the main comparison of pre-training architectures of our CCViT and prior arts BEiT and MAE.

4.1. Centroid-based Tokenizer

Token-based MIM needs to convert the continuous images to discrete tokens first to pre-train the model with a patch classification objective implemented as a crossentropy loss. It usually employs a parametric tokenizer model trained on a large scale of dataset. Take the image tokenizer via discrete variational autoencoder (dVAE) used in BEiT as the example. Given the input image $x \in \mathbb{R}^{C \times H \times W}$, it is split into $n = HW/P^2$ patches $\{x_i^p\}_{i=1}^n$. There are two modules including tokenizer and decoder. The tokenizer $\theta(t \mid x)$ maps images to discrete tokens t and the decoder $\delta(x \mid t)$ reconstructs the original image using tokens t. As the discrete tokens are non-differentiable, BEiT employs Gumbel-softmax relaxation [24, 33] to train the parametric tokenizer. The reconstruction objective in tokenizer training stage is:

$$\mathbb{E}_{t \sim \theta(t|x)} \left[\log \delta \left(x \mid t \right) \right] \tag{3}$$

Our centroid-based tokenizer does not require extensive resources to train an additional parametric tokenizer model. We only utilize clustering method, such as the k-means algorithm, to obtain a set of centroids. The quality of the centroids via k-means algorithm does not heavily rely on a high standard and large scales for images and can be achieved by only utilizing a small proportion (e.g. 4% in ImageNet) of the training set used for pre-training, thereby circumventing the risk of introducing implicit additional datasets that often occurs in parametric tokenizer model in token-based MIM. We use k-means algorithm to partition each patch into K clusters. Given the patches $\{x_i^p\}_{i=1}^n$ they will be flattened into a vector with the dimension of $D = C \times P^2$. So the ND-dimensional vectors $\mathcal{X} = \{x_i^v \in \mathbb{R}^D\}_{i=1}^N$ will find k centroids $\{\mathcal{C}_k \in \mathbb{R}^D\}_{k=1}^K$ that minimize the following cost:

$$\mathbb{E}(\mathcal{C}_1,\ldots,\mathcal{C}_K) = \frac{1}{N} \sum_{i=1}^N \|x_i^v - \mathcal{C}_{a(i)}\|_2$$
(4)

where N is the number of training images of k-means cluster and a(i) is an assignment function and is defined by $a(i) = \arg \min_{k \in \{1,...,K\}} ||x_i^v - C_k||_2$. Our centroid-based tokenizer have the property of local invariance as we only operate on each patch separately in a local perspective.

In the process of converting continuous patches to discrete token indices, for image patch $x_i^p \in \mathbb{R}^{C \times P^2}$ and its flattened vector $x_i^v \in \mathbb{R}^D$, its index $t_i \in \{1, \ldots K\}$ can be obtained by looking up the index of nearest centroid, which is:

$$t_i = \arg\min_{k \in \{1, \dots, K\}} \|x_i^v - \mathcal{C}_k\|_2$$
(5)

Notably, as we only do clustering operations and not change the dimension of each patch, so the centroid itself is a patch that can be easily visualized. So, this enables our centroid-based non-parametric tokenizer has the dualnatured property that can be seen as both pixels and tokens. In other words, we can get an approximate version of the original pixels of the input patches based on the token indices.

4.2. Image Corruption For Modeling

The self-supervised pre-training method is essentially a process of corrupting the image and then using the internal correlation of the image to restore the original image or some form of the original image. In our CCViT, we employed two corruption strategies: blockwise masking and centroids replacement. Blockwise masking [2] is more challenging compared with random masking as it provides less visual context. In centroids replacement, we randomly replace some proportion of the remained patches with the corresponding centroids. Such technique allows model to learn the mapping relationships between centroids and indices, centroid approximate pixels and raw pixels. This makes our model more noise resistant and thus achieved better results.

Formally, given the masking ratio r_m and replacement ratio r_{re} , the masked positions can be obtained as $\mathcal{M} \in \{1, \ldots, n\}^{r_m \times n}$ and the replaced positions are $\mathcal{R} \in \{1, \ldots, n\}^{r_r \times n}$. Notice that the replaced positions are always the unmasked positions to avoid being masked, i.e., $\mathcal{M} \cap \mathcal{R} = \emptyset$. So an input image $x \in \mathbb{R}^{C \times H \times W}$ and its patches series $\{x_i^p\}_{i=1}^n$ can be corrupted into \tilde{x} :

$$\tilde{x} = \{x_i^p \boldsymbol{E}_p \mid i \notin \mathcal{M} \bigcup \mathcal{R}\}_{i=1}^n \bigcup \{e_m \mid i \in \mathcal{M}\}_{i=1}^n \bigcup \{C_{a(i)} \boldsymbol{E}_p \mid i \in \mathcal{R}\}_{i=1}^n$$
(6)

where e_m is the learnable mask token embedding and C_i is the centroid. And a(i) is an assignment function and is defined by $a(i) = \arg \min_{k \in \{1,...,K\}} ||x_i^v - C_k||_2$.

4.3. Vision Transformer Backbone

We use ViT as our backbone network as illustrated in Figure 3. The input is the corrupted image patches \tilde{x} with the corrupted positions $\mathcal{T} = \mathcal{M} \bigcup \mathcal{R}$ and is flattened and mapped to *d*-dimensional patch embeddings $\tilde{x}_i E_p$, where $E_p \in \mathbb{R}^{d \times (C \times P^2)}$ is a mapping projection implemented as a single 2D convolutional layer. We also add a learnable CLS token E_{CLS} for global representation learning. The embeddings are then fed into ViT Transformer layers for contextualized encoding. To retain positional information, we add a positional bias in the attention calculation.

Due to the local perspective of our centroid-based modeling, we need the CLS token to aggregate the global representation explicitly to compensate for the semantic damage caused by downsampling the original image patches to the centroids. We add pixel ViT block to utilize CLS token to gather global information, which has been proved to be effective in prior token-based MIM works [18, 35]. The input vectors $H_0 = [E_{\text{CLS}}, \tilde{x_1}E_p, \ldots, \tilde{x_n}E_p]$ will pass through *L*-layers token ViT block $\psi_t^L(\tilde{x})$ to predict the masked and replaced token indices. We concat the early representations from the *l*-th layer $[h_1^l, \ldots, h_n^l]$ and the CLS token from the *L*-th layer h_{CLS}^C , which is the last layer.

The concated vector $H_p = [h_{CLS}^L, h_1^l, \dots, h_n^l]$ is used as input to pixel ViT block for raw pixels reconstruction. The pixel block $\psi_p^2(H_p)$ is composed of only two layers since the token form of centroid is closely related to the

Method	Non-parametric	Pre-train Data	Supervision	Epoch	Top-1 Acc	mIoU
Supervised ViT [15, 21]	~	IN1K	Label	-	77.9	47.4^{\dagger}
Token-based with parame	tric tokenizer					
BEiT [2]	×	IN1K+DALL-E	DALL-E	300	82.9	44.7
BEiT [2]	×	IN1K+DALL-E	DALL-E	800	83.2	45.6
BEiTv2 [35]	×	IN1K+CLIP-B	CLIP-B	300	85.0	52.7
BEiTv2 [35]	×	IN1K+CLIP-B	CLIP-B	1600	85.5	53.1
mc-BEiT [31]	×	IN1K	VQGAN	300	83.9	-
mc-BEiT [31]	×	IN1K	VQGAN	800	84.1	47.0
PeCo [14]	×	IN1K	VQGAN	300	84.1	46.7
PeCo [14]	×	IN1K	VQGAN	800	84.5	48.5
iBOT [48]	×	IN1K	Self-Distillation	1600	84.0	50.0
Pixel-based						
SplitMask [16]	v	IN1K/ADE20K	Patch	300	83.6	45.7
MaskFeat [43]	v	IN1K	HOG	300	83.6	-
MaskFeat [43]	v	IN1K	HOG	1600	84.0	-
MAE [21]	~	IN1K	Pixel	1600	83.6	48.1
Centroid-based						
Ours	\checkmark	IN1K	Centroids	300	84.3	48.4

Table 1. Fine-tuning results of top-1 accuracy (%) of image classification on ImageNet-1K and mIoU (%) of semantic segmentation on ADE20K. [†]: result reproduced by MAE.

pixel form. To obtain the predicted tokens and the reconstructed image, the representations from token block and pixel block will be mapped into centroid indices space and original pixel space using two different linear heads $lin.1(\cdot)$ and $lin.2(\cdot)$.

mantic segmentation, in accordance with the standardized evaluation protocols that have been adopted in previous works [2]. We also conduct a brief ablation study on critical components of our model.

Two losses is thus computed, the cross-entropy loss is utilized to measure the likelihood between the ground-truth centroid indices and predicted index probabilities $p_{\text{CIM}}(t_i \mid \tilde{x}) = \text{softmax}_{t_i}(lin.1 \circ \psi_t^L(\tilde{x}))$, which is the output of token block. The Mean Square Error (MSE) is used to quantify the dissimilarities between the image patches generated by pixel block $\psi_p^2(\boldsymbol{H}_p)^T$, and the original image patches x^{pT} . The total loss of our CCViT pre-training can be formulated as:

$$\mathcal{L}_{CE} = -\sum_{\tilde{x}} \sum_{i \in \mathcal{T}} \log(p_{CIM} \left(t_i \mid \tilde{x} \right)))$$
$$\mathcal{L}_{MSE} = -\sum_{\tilde{x}} \sum_{i \in \mathcal{T}} \frac{1}{\lambda(\tilde{x}^{\mathcal{T}})} \| x^{p\mathcal{T}} - \psi_p^2 (\boldsymbol{H}_p)^{\mathcal{T}} \|_2 \qquad (7)$$
$$\mathcal{L}_{CIM} = \mathcal{L}_{CE} + \mathcal{L}_{MSE}$$

where $\lambda(\tilde{x}^{\mathcal{T}})$ is the number of elements and $\psi_p^2(\boldsymbol{H}_p)^{\mathcal{T}}$ means that we input the entire corrupted patches (masked, replaced and original patches) and only compute the loss on the corrupted portion (masked and replaced patches).

5. Experiments

We perform experiments on downstream tasks using our pre-trained model, including image classification and se-

5.1. Pre-training Setup

Centroids Clustering. We adopt clustering method on each patch to get the centroids and their corresponding index. We use Faiss-GPU [25] library for k-means algorithm and set number of clusters K = 8192 for fair comparison to existing works. We use a very small proportion (50K images) of the well-acknowledged ImageNet-1K training set for training centroids as it will also be used in pre-training stage and will not implicitly introduce the information from other datasets. In our experiment, each image is resized to 224×224 resolution and will be split into 14×14 image patches. So each patch as the input of k-means has the feature size of $d = 3 \times 16 \times 16 = 768$. According to the experience of conducting k-means clustering on samples from Faiss, there is no consistent improvement of the kmeans quantizer beyond 20 iterations and $1000 \times K$ training points. So we randomly choose 50 images in each class of ImageNet-1K training set to train the centroids with 20 iterations, namely 50K images and 9.8M image patches which is only 4% of it. Such clustering stage will only need about 150 seconds, which is a significant improvement compared with days of parametric tokenizer models training.

Centroid-based MIM. We follow the settings for fair comparison used in MIM methods [2, 35, 31]. We use ImageNet-1K training set without labels to pre-train our model via self-supervised learning. We set the resolution of an image as 224×224 and patch size as 16×16 , and pretrain base-size Vision Transformer (ViT-Base/16). We use block-wise masking with the ratio of 40% and replaced centroids with 10%, which is 75 patches and 20 patches of the remained respectively. The base-size ViT has L = 12 layers in token block and we append two layers of pixel block whose input is the output of the l = 9-th layer concated with the CLS token from the last L = 12-th layer of token block. We pre-train our model for 300 epochs using 4 NVIDIA GeForce RTX 3090 GPUs. To keep a same batch size to existing works, we accumulate the gradients by 4 times and resulted in a 2048 total batch size. We use AdamW [26, 32] with $\beta_1 = 0.9, \beta_2 = 0.98$ for optimization. The learning rate is set to 1.5e-3 with the warmup epochs of 10 and cosine learning rate decay. We do not use dropout in this work. More details can be found in Appendix A.

5.2. Image Classification

We only use the token ViT block module in the finetuning step for fair comparison as it is a complete ViT-Base encoder. For Image Classification task, we evaluate finetune accuracy on ImageNet-1K. We adopt top-1 accuracy after fine-tuning for 100 epochs as the metric for image classification task. More details can be found in Appendix B.

We present the image classification results in Table 1. Our base-size model only pre-train for 300 epochs and reaches 84.3% top-1 accuracy on ImageNet-1K classification task, which outperforms the MIM baseline methods BEiT by +1.4%, MAE by +0.7% even it is pre-trained for 1600 epochs. And we outperform all the pixel-based works. This verifies the effectiveness of our CCViT with centroidbased MIM as we only use ImageNet-1K dataset and a easily constructing supervision with no parameters.

We also surpass most of methods at the same 300 epochs. However, our model is 0.7% worse than BEiTv2 which uses very strong supervision from CLIP and implicitly utilizes the data from CLIP. Our model also achieves a competitive results compared with models pre-trained longer in epochs. This demonstrates that centroids as a target is a more efficient pre-training objective for classification than tokenonly and pixel-only.

5.3. Semantic Segmentation

Semantic segmentation aims to predict the class for each pixel, which can be considered as a pixel-level classification task, so it is often adopted to evaluate the pre-training models. We use ADE20k [47] benchmark and report the metric of mean intersection over union (mIoU) averaged over all semantic categories. About model architecture, we use ViT-

Table 2. Intermediate Fine-tuning on ADE20k, which is pretrained and fine-tuned on ImageNet-1K classification.

Method	Supervision	Epoch	mIoU
BEiT [2]	DALL-E	800	47.7
mc-BEiT [31]	VQGAN	800	50.8
Ours	Centroids	300	51.6

Table 3. Ablation study for different pre-training setting on ImageNet-1K classification and ADE20K segmentation. "Rep." means using random replacing strategy.

Tokens	Pixel	Rep.	Top-1 Acc	mIoU
~	X	X	84.12	47.42
✓	×	~	84.21	47.89
~	~	1	84.30	48.35

Base/16 as the backbone and UPerNet [45] as the semantic segmentation task head. For fair comparison, we conduct fine-tuning for 160k steps and set batch size to 16. We set the learning rate to 8e-5 with learning rate decay and use AdamW as the optimizer. More details can be found in Appendix C.

From Tabel 1, our method achieves 48.4% and outperforms BEiT and MAE by +3.7% and +0.3% on mIoU. We also surpass most of methods at the same 300 epochs on semantic segmentation and also fails BEiTv2 with CLIP implicitly distilled. The performance on ADE20K can be further improved by intermediate fine-tuning on ImageNet-1K according to BEiT. We also conduct the experiment and compared with BEiT and mc-BEiT. In Table 2 we report the performance of semantic segmentation after intermediate fine-tuning on ImageNet-1K for 100 epochs. Our CCViT method achieves 51.6% on mIoU, and gains +3.2% to our pre-training only model, and significantly outperforms prior arts BEiT and mc-BEiT, with the +3.9% and +0.8% on mIoU respectively.

5.4. Ablation Studies

In this section, we ablate the critical components of our model, using ViT-Base/16 model for comparison. The models are evaluated on image classification on ImageNet-1K and semantic segmentation on ADE20K. We set the pre-training epochs to 300 epochs and fine-tuning to 100 epochs in classification and 160k steps in segmentation.

First, we analyze the different pre-training targets in our model. Notice that we always use tokens, i.e. centroid indices as the target after token block, and we can use token target or pixel target after pixel block. According to Table 3, using both tokens and pixels as targets together can achieve the best results (84.30 vs 84.21 and 48.35 vs 47.89). This shows that it is beneficial to learn both token and pixel forms in centroid-based modeling. Next, we ablate the corrupting methods of random replacing operation. We find that our model with random replacing has better results than only

Table 4. Comparison of the noise resistance ability of different tokenizers. We report the ratio of unchanged tokens. We explore different mask ratios and different noise standard deviations σ in Gaussian noise and Gaussian blur. Visualization of different noises can be found in Appendix D.

Method	Mask			Gaussian Noise			Gaussian Blur		
memou	0.1	0.2	0.5	1	10	25	0.5	1	2
BEiT	34.34	14.17	1.41	88.02	32.54	9.31	61.18	25.32	6.93
BEiTv2	59.61	33.56	3.97	95.03	57.43	24.02	83.52	61.29	0.08
Ours	90.01	80.02	50.05	98.94	88.61	72.28	96.38	86.39	66.72

Table 5. Performance of different tokenizers.						
Method	Training	Inference	Accuracy	Memory		
BEiT	Days	15.7±2.5ms	4.96	13.2G		
BEiTv2	Days	$74.8{\pm}0.6\text{ms}$	9.49	21.5G		
Ours	158s	9.3±0.5ms	40.83	3.4 G		

blockwise masking on both ImageNet-1K classification and ADE20K semantic segmentation tasks, which is 84.21 vs 84.12 and 47.89 vs 47.42. This indicates that using random replacing technique will encourage the model to learn the alignment of pixels and tokens.

5.5. Further Analysis on Centroid-based Tokenizer

Performances on downstream tasks are closely related to the tokenizer. Tokenizers using more datasets (such as DALL-E [35] in BEiT [2]) and distilled from huge models (such CLIP [36] in BEiTv2 [35]) often achieve better results. Such parametric tokenizers are so large that they are able to fine-tune on downstream tasks alone even without encoders. Moreover, they consume a lot of training resources before pre-training, also they need long time to infer visual tokens. Patches from images usually has the nature of local invariance, i.e., if a patch in one image is replaced, it will not affect other patches. While previous visual tokenizers fail to maintain the property. To show the noise resistance ability of our centroid-based tokenizers, we first mask out some patches to investigate whether the remained patch tokens will be changed. Also we introduce some noises like Gaussian noise and Gaussian blur to image, to observe the ratio of token indices unchanged.

As shown in Table 4, our non-parametric centroid tokenizer is more stable in noises against BEiT and BEiTv2. Both tokenizers from BEiT and BEiTv2 will change the corresponding tokens even if the pixels of patches are not changed (only 1.41% and 3.97% tokens are kept unchanged), which means that they cannot guarantee the local correspondence between image patches and visual tokens. Therefore, the tokens from parametric tokenizers cannot independently represent a single semantic information. While in our method, we only achieve each centroid using single patch, and will not suffer the inconsistency resulted by noise, as the clustering extract the key information of the patch, which is more robust to noise. In Table 5, we also show the training and inference speed and masked token prediction accuracy of our centroid-based tokenizer and tokenizers in BEiT and BEiTv2. For the tokenizer training speed, the centroid-based tokenizer only need about 158s on a single RTX 3090 NVIDIA GPU to construct the tokenizer, while tokenizers in BEiT and BEiTv2 need spend several days¹. For the tokenizer inference speed, under the same batch size, which consists 64 images, and the same environment (a single RTX 3090), our model only used 9.3ms, while BEiT and BEiTv2 tokenizer used 15.7 and 74.8ms respectively. And it is very worth noting that our tokenizer occupies very little GPU memory, and our speed can be increased to a larger batch size to fully utilize the parallel capability of the GPU, which will make our speed advantage more obvious.

In addition, to verify our conclusion that the previous tokenizers lose the nature of local invariance, we also show the token prediction accuracy in pre-training stage. The centroid-based tokenizer outperforms BEiT and BEiTv2 tokenizers in large margins. This in the one hand indicates our model has the ability to predict tokens via visual context, on the other hand, BEiT and BEiTv2 do not learn enough inter-patch relations to perform masking inference via interpatch correlations. This reflects such a reality that the improvement of BEiTv2 is essentially brought about by discrete feature distillation.

6. Conclusion and Future Work

Existing token-based MIM with parametric tokenizer models suffers from the training cost, while pixel-based MIM needs a redundant decoder to align with the vanilla pixels. In this work, we propose a novel centroid-centered ViT pre-training framework, in which centroid-based MIM is employed to model the image. We use a simple and effective k-means clustering to obtain the centroids, and adopt the mask-then-predict paradigm to learn the token and pixel representations simultaneously. The tokenizer construction only needs several seconds and very small proportion of pre-training data (4%). Our centroid-based tokenizer also has the property of local invariant, which is more suitable for context-dependent architecture pre-training. Good fine-

¹It depends on the hardware environments and data size. BEiTv2 tokenizer cost 7 days training on a single RTX 3090 NVIDIA GPU.

tuning results of our CCViT on downstream tasks including classification and segmentation demonstrate the effectiveness. Further analysis show that our CCViT is more robust to noise. In the future, we will advance our work by scaling up the data size, model size and pre-training longer when more hardware resources available. We will also explore distillation approaches in our method to get better results due to it is orthogonal to our contribution.

References

- Alexei Baevski, Wei-Ning Hsu, Qiantong Xu, Arun Babu, Jiatao Gu, and Michael Auli. data2vec: A general framework for self-supervised learning in speech, vision and language. In *Proceedings of the 39th International Conference on Machine Learning*, volume 162, pages 1298–1312, 2022. 3
- Hangbo Bao, Li Dong, Songhao Piao, and Furu Wei. BEiT: BERT pre-training of image transformers. In *International Conference on Learning Representations*, 2022. 1, 2, 3, 5, 6, 7, 8
- [3] Mathilde Caron, Piotr Bojanowski, Armand Joulin, and Matthijs Douze. Deep clustering for unsupervised learning of visual features. In *Proceedings of the European conference on computer vision (ECCV)*, pages 132–149, 2018. 3
- [4] Mathilde Caron, Ishan Misra, Julien Mairal, Priya Goyal, Piotr Bojanowski, and Armand Joulin. Unsupervised learning of visual features by contrasting cluster assignments. In *Advances in neural information processing systems*, volume 33, pages 9912–9924, 2020. 3
- [5] Mathilde Caron, Hugo Touvron, Ishan Misra, Hervé Jégou, Julien Mairal, Piotr Bojanowski, and Armand Joulin. Emerging properties in self-supervised vision transformers. In Proceedings of the IEEE/CVF Conference on Computer Vision and Pattern Recognition, pages 9650–9660, 2021. 3
- [6] Mark Chen, Alec Radford, Rewon Child, Jeffrey Wu, Heewoo Jun, David Luan, and Ilya Sutskever. Generative pretraining from pixels. In *International Conference on Machine Learning*, pages 1691–1703, 2020. 3
- [7] Ting Chen, Simon Kornblith, Mohammad Norouzi, and Geoffrey Hinton. A simple framework for contrastive learning of visual representations. In *International conference on machine learning*, pages 1597–1607. PMLR, 2020. 2
- [8] Xiaokang Chen, Mingyu Ding, Xiaodi Wang, Ying Xin, Shentong Mo, Yunhao Wang, Shumin Han, Ping Luo, Gang Zeng, and Jingdong Wang. Context autoencoder for self-supervised representation learning. arXiv preprint arXiv:2202.03026, 2022. 3
- [9] Xinlei Chen and Kaiming He. Exploring simple siamese representation learning. In *Proceedings of the IEEE/CVF conference on computer vision and pattern recognition*, pages 15750–15758, 2021. 2
- [10] Xinlei Chen, Saining Xie, and Kaiming He. An empirical study of training self-supervised vision transformers. In *Proceedings of the IEEE/CVF International Conference on Computer Vision*, pages 9640–9649, 2021. 3
- [11] Yabo Chen, Yuchen Liu, Dongsheng Jiang, Xiaopeng Zhang, Wenrui Dai, Hongkai Xiong, and Qi Tian. Sdae: Self-

distillated masked autoencoder. In *Proceedings of European* Conference on Computer Vision, pages 108–124, 2022. 2, 3

- [12] Jia Deng, Wei Dong, Richard Socher, Li-Jia Li, Kai Li, and Li Fei-Fei. ImageNet: A large-scale hierarchical image database. In *IEEE Conference on Computer Vision and Pattern Recognition*, pages 248–255, 2009. 2
- [13] Jacob Devlin, Ming-Wei Chang, Kenton Lee, and Kristina Toutanova. BERT: pre-training of deep bidirectional transformers for language understanding. *arXiv preprint arXiv:1810.04805*, 2018. 1, 3
- [14] Xiaoyi Dong, Jianmin Bao, Ting Zhang, Dongdong Chen, Weiming Zhang, Lu Yuan, Dong Chen, Fang Wen, Nenghai Yu, and Baining Guo. Peco: Perceptual codebook for bert pre-training of vision transformers. *arXiv preprint arXiv:2111.12710*, 2021. 2, 3, 6
- [15] Alexey Dosovitskiy, Lucas Beyer, Alexander Kolesnikov, Dirk Weissenborn, Xiaohua Zhai, Thomas Unterthiner, Mostafa Dehghani, Matthias Minderer, Georg Heigold, Sylvain Gelly, et al. An image is worth 16x16 words: Transformers for image recognition at scale. In *International Conference on Learning Representations*, 2021. 1, 3, 6
- [16] Alaaeldin El-Nouby, Gautier Izacard, Hugo Touvron, Ivan Laptev, Hervé Jegou, and Edouard Grave. Are large-scale datasets necessary for self-supervised pre-training? arXiv preprint arXiv:2112.10740, 2021. 3, 6
- [17] Patrick Esser, Robin Rombach, and Bjorn Ommer. Taming transformers for high-resolution image synthesis. In *Proceedings of the IEEE/CVF Conference on Computer Vision and Pattern Recognition*, pages 12873–12883, 2021. 3
- [18] Luyu Gao and Jamie Callan. Condenser: a pre-training architecture for dense retrieval. In *Proceedings of the 2021 Conference on Empirical Methods in Natural Language Processing*, pages 981–993, 2021. 5
- [19] Spyros Gidaris, Praveer Singh, and Nikos Komodakis. Unsupervised representation learning by predicting image rotations. In *International Conference on Learning Representations*, 2018. 2
- [20] Jean-Bastien Grill, Florian Strub, Florent Altché, Corentin Tallec, Pierre Richemond, Elena Buchatskaya, Carl Doersch, Bernardo Avila Pires, Zhaohan Guo, Mohammad Gheshlaghi Azar, et al. Bootstrap your own latent-a new approach to self-supervised learning. In Advances in neural information processing systems, volume 33, pages 21271–21284, 2020. 2
- [21] Kaiming He, Xinlei Chen, Saining Xie, Yanghao Li, Piotr Dollár, and Ross Girshick. Masked autoencoders are scalable vision learners. In *Proceedings of the IEEE/CVF Conference* on Computer Vision and Pattern Recognition, pages 16000– 16009, 2022. 1, 2, 3, 6
- [22] Kaiming He, Haoqi Fan, Yuxin Wu, Saining Xie, and Ross Girshick. Momentum contrast for unsupervised visual representation learning. In *Proceedings of the IEEE/CVF Conference on Computer Vision and Pattern Recognition*, pages 9729–9738, 2020. 2
- [23] Kaiming He, Xiangyu Zhang, Shaoqing Ren, and Jian Sun. Deep residual learning for image recognition. In *IEEE Conference on Computer Vision and Pattern Recognition*, pages 770–778, 2016. 1

- [24] Eric Jang, Shixiang Gu, and Ben Poole. Categorical reparameterization with gumbel-softmax. In *International Conference on Learning Representations*, 2017. 5
- [25] Jeff Johnson, Matthijs Douze, and Hervé Jégou. Billionscale similarity search with GPUs. *IEEE Transactions on Big Data*, 7(3):535–547, 2019. 6
- [26] Diederik P Kingma and Jimmy Ba. Adam: A method for stochastic optimization. In 3rd International Conference on Learning Representations, 2015. 7
- [27] Alex Krizhevsky, Ilya Sutskever, and Geoffrey E Hinton. Imagenet classification with deep convolutional neural networks. In Advances in Neural Information Processing Systems, 2012. 1
- [28] Gustav Larsson, Michael Maire, and Gregory Shakhnarovich. Colorization as a proxy task for visual understanding. In *Proceedings of the IEEE Conference on Computer Vision and Pattern Recognition*, July 2017. 2
- [29] Yann LeCun, Léon Bottou, Yoshua Bengio, and Patrick Haffner. Gradient-based learning applied to document recognition. *Proceedings of the IEEE*, 86(11):2278–2324, 1998.
- [30] Junnan Li, Pan Zhou, Caiming Xiong, and Steven Hoi. Prototypical contrastive learning of unsupervised representations. In *International Conference on Learning Representations*, 2021. 3
- [31] Xiaotong Li, Yixiao Ge, Kun Yi, Zixuan Hu, Ying Shan, and Ling-Yu Duan. mc-BEiT: Multi-choice discretization for image BERT pre-training. In *Proceedings of European Conference on Computer Vision*, pages 231–246, 2022. 2, 3, 6, 7
- [32] Ilya Loshchilov and Frank Hutter. Decoupled weight decay regularization. In *International Conference on Learning Representations*, 2019. 7
- [33] Chris J. Maddison, Andriy Mnih, and Yee Whye Teh. The concrete distribution: A continuous relaxation of discrete random variables. In *International Conference on Learning Representations*, 2017. 5
- [34] Mehdi Noroozi and Paolo Favaro. Unsupervised learning of visual representations by solving jigsaw puzzles. In Bastian Leibe, Jiri Matas, Nicu Sebe, and Max Welling, editors, *Proceedings of European Conference on Computer Vision*, pages 69–84, 2016. 2
- [35] Zhiliang Peng, Li Dong, Hangbo Bao, Qixiang Ye, and Furu Wei. BEiT v2: Masked image modeling with vector-quantized visual tokenizers. arXiv preprint arXiv:2208.06366, 2022. 2, 3, 5, 6, 7, 8
- [36] Alec Radford, Jong Wook Kim, Chris Hallacy, Aditya Ramesh, Gabriel Goh, Sandhini Agarwal, Girish Sastry, Amanda Askell, Pamela Mishkin, Jack Clark, et al. Learning transferable visual models from natural language supervision. In *International Conference on Machine Learning*, pages 8748–8763, 2021. 2, 3, 8
- [37] Maithra Raghu, Thomas Unterthiner, Simon Kornblith, Chiyuan Zhang, and Alexey Dosovitskiy. Do vision transformers see like convolutional neural networks? In Advances in Neural Information Processing Systems, pages 12116– 12128, 2021. 1
- [38] Aditya Ramesh, Mikhail Pavlov, Gabriel Goh, Scott Gray, Chelsea Voss, Alec Radford, Mark Chen, and Ilya Sutskever.

Zero-shot text-to-image generation. In *International Conference on Machine Learning*, pages 8821–8831, 2021. 1, 2, 3

- [39] Jason Tyler Rolfe. Discrete variational autoencoders. In International Conference on Learning Representations, 2017.
 3
- [40] Hao Tan, Jie Lei, Thomas Wolf, and Mohit Bansal. Vimpac: Video pre-training via masked token prediction and contrastive learning. arXiv preprint arXiv:2106.11250, 2021.
 3
- [41] Aäron van den Oord, Oriol Vinyals, and Koray Kavukcuoglu. Neural discrete representation learning. In Advances in Neural Information Processing Systems, pages 6306–6315, 2017. 3
- [42] Ashish Vaswani, Noam Shazeer, Niki Parmar, Jakob Uszkoreit, Llion Jones, Aidan N Gomez, Łukasz Kaiser, and Illia Polosukhin. Attention is all you need. In Advances in Neural Information Processing Systems, 2017. 1
- [43] Chen Wei, Haoqi Fan, Saining Xie, Chao-Yuan Wu, Alan Yuille, and Christoph Feichtenhofer. Masked feature prediction for self-supervised visual pre-training. In *Proceedings of the IEEE/CVF Conference on Computer Vision and Pattern Recognition*, pages 14668–14678, 2022. 2, 3, 6
- [44] Zhirong Wu, Yuanjun Xiong, Stella X Yu, and Dahua Lin. Unsupervised feature learning via non-parametric instance discrimination. In *Proceedings of the IEEE conference on computer vision and pattern recognition*, pages 3733–3742, 2018. 2
- [45] Tete Xiao, Yingcheng Liu, Bolei Zhou, Yuning Jiang, and Jian Sun. Unified perceptual parsing for scene understanding. In *Proceedings of the European conference on computer vision (ECCV)*, pages 418–434, 2018. 7
- [46] Asano YM., Rupprecht C., and Vedaldi A. Self-labelling via simultaneous clustering and representation learning. In *International Conference on Learning Representations*, 2020.
 3
- [47] Bolei Zhou, Hang Zhao, Xavier Puig, Tete Xiao, Sanja Fidler, Adela Barriuso, and Antonio Torralba. Semantic understanding of scenes through the ade20k dataset. *International Journal of Computer Vision*, 127(3):302–321, 2019. 7
- [48] Jinghao Zhou, Chen Wei, Huiyu Wang, Wei Shen, Cihang Xie, Alan Yuille, and Tao Kong. iBOT: Image bert pretraining with online tokenizer. In *International Conference* on Learning Representations, 2022. 2, 3, 6

- A. Hyperparameters for Pre-training
- **B.** Hyperparameters for Image Classification Fine-tuning
- C. Hyperparameters for Semantic Segmentation Fine-tuning
- **D. Image Noises**



Figure 4. Visualization of different image noise compared in Table 4.

E. Pixel Reconstruction