# Prophet: Prompting Large Language Models with Complementary Answer Heuristics for **Knowledge-based Visual Question Answering**

Zhou Yu Member, IEEE, Xuecheng Ouyang, Zhenwei Shao, Meng Wang Fellow, IEEE, Jun Yu Senior Member, IEEE

Abstract—Knowledge-based visual question answering (VQA) req Early studies retrieve required knowledge from explicit knowledge b question, hence restricting the performance of their models. Recen (LLM) as an implicit knowledge engine to acquire the necessary knowledge the required visual information to answer the question. In this general framework designed to **prompt** LLM with answer **heuristics** model on a specific knowledge-based VQA dataset without externa answer heuristics from the VQA model: answer candidates and ans jointly encoded into a formatted prompt to facilitate the LLM's under accurate answer. By incorporating the state-of-the-art LLM GPT-3 [ methods on four challenging knowledge-based VQA datasets. To d with the combinations of different VQA models (*i.e.*, both discrimina and open-source ones). Index Terms—Visual Question Answering (VQA), large language r Stantial progress in visual question answering (VQA) which requires a machine to answer free-form questions by Abstract—Knowledge-based visual question answering (VQA) requires external knowledge beyond the image to answer the question. Early studies retrieve required knowledge from explicit knowledge bases (KBs), which often introduces irrelevant information to the question, hence restricting the performance of their models. Recent works have resorted to using a powerful large language model (LLM) as an implicit knowledge engine to acquire the necessary knowledge for answering. Despite the encouraging results achieved by these methods, we argue that they have not fully activated the capacity of the blind LLM as the provided textual input is insufficient to depict the required visual information to answer the question. In this paper, we present Prophet—a conceptually simple, flexible, and general framework designed to prompt LLM with answer heuristics for knowledge-based VQA. Specifically, we first train a vanilla VQA model on a specific knowledge-based VQA dataset without external knowledge. After that, we extract two types of complementary answer heuristics from the VQA model: answer candidates and answer-aware examples. Finally, the two types of answer heuristics are jointly encoded into a formatted prompt to facilitate the LLM's understanding of both the image and question, thus generating a more accurate answer. By incorporating the state-of-the-art LLM GPT-3 [1], Prophet significantly outperforms existing state-of-the-art methods on four challenging knowledge-based VQA datasets. To demonstrate the generality of our approach, we instantiate Prophet with the combinations of different VQA models (i.e., both discriminative and generative ones) and different LLMs (i.e., both commercial

Index Terms—Visual Question Answering (VQA), large language models (LLMs), knowledge-based VQA, multimodal learning.

which requires a machine to answer free-form questions by Geasoning about given images. Benefiting from large-scale vision-language pretraining, the state-of-the-art methods Dave even surpassed human level on several representa-Tive benchmarks [2], [3], [4]. Despite the success of these methods, their reasoning abilities are far from satisfactory, Specially when *external knowledge* is required to answer the questions. In this situation, the task of knowledge-based NQA is introduced to validate models' abilities to leverage external knowledge. Early knowledge-based VQA benchmarks additionally provide structured knowledge bases (KBs) and annotate required knowledge facts for all the questions [5], [6]. More recently, benchmarks emphasizing on open-domain knowledge have been established [7], [8], which means KBs are no longer provided and any external knowledge resource can be used for answering. We focus on the task with open-domain knowledge in this paper.

A straightforward solution for knowledge-based VQA is to retrieve knowledge entries from explicit KBs, e.g., Wikipedia and ConceptNet [9]. Then, a KB-augmented VQA model performs joint reasoning over the retrieved knowledge, image, and question to predict the answer [10], [11], [12], [13], [14]. However, the performance of these retrievalbased approaches is limited for two reasons: (i) the required knowledge may not be successfully retrieved from the KBs; and (ii) even if the required knowledge is retrieved, plenty of irrelevant knowledge is inevitably introduced, which hampers the learning of VQA models.

Apart from those studies using explicit KBs, another line of research resorts to pretrained large language models (LLMs), e.g., GPT-3 [1], as implicit knowledge engines for knowledge acquisition. A pioneering work by PICa employs the frozen GPT-3 model to answer the question with a formatted prompt as its input [15]. Given a testing imagequestion pair, PICa first translates the image into a caption using an off-the-shelf captioning model. The question, caption, and a few in-context examples are then integrated into a textual prompt that can induce GPT-3 to predict the answer directly. Thanks to the powerful knowledge reasoning ability of GPT-3, PICa achieves significant performance improvements compared to those retrieval-based methods using explicit KBs. Inspired by PICa, KAT [16] and REVIVE

1

This work was supported in part by the Zhejiang Provincial Natural Science Foundation of China under Grant LR22F020001, in part by the National Natural Science Foundation of China under Grants 62125201, 62072147, 62020106007 and 61836002, and in part by the Zhejiang Provincial Natural Science Foundation of China under Grant LDT23F02025F02. (Corresponding author: Jun Yu.)

Z. Yu, Z. Shao, J. Yu are with the Key Laboratory of Complex Systems Modeling and Simulation, the School of Computer Science, Hangzhou Dianzi University, China. (e-mail: yuz@hdu.edu.cn; shaozw@hdu.edu.cn; yujun@hdu.edu.cn)

X. Ouyang is with the HDU-ITMO Joint Institute, Hangzhou Dianzi University, China. (e-mail: ouyangxc@hdu.edu.cn)

M. Wang is with the School of Computer Science and Information Engineering, Hefei University of Technology, China. (e-mail: eric.mengwang@gmail.com)

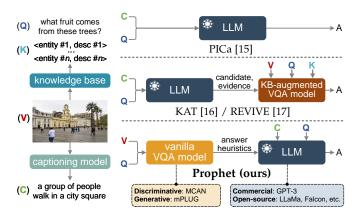


Fig. 1: Conceptual comparisons of three knowledge-based VQA frameworks using a frozen LLM model, *e.g.*, GPT-3 [1]. While PICa [15], KAT [16], and REVIVE [17] directly feed the caption (C) and question (Q) into the LLM as the prompt, we argue that the information they provide for the LLM is insufficient thus cannot fully activate the LLM's potential. In contrast, our Prophet learns a vanilla VQA model without external knowledge to produce *answer heuristics*, which endows the LLM with richer and more task-specific information for answer prediction. In contrast to the counterparts that resort to specific VQA models and LLMs, our Prophet is more general that can be instantiated with the combinations of different VQA models (*i.e.*, discriminative [18] and generative ones [19]) and different LLMs (*i.e.*, commercial [1] and open-source ones [20], [21]).

[17] learn KB-augmented VQA models to exploit both the implicit knowledge from LLMs and explicit knowledge from KBs for answer prediction. The synergy of the two knowledge resources brings further improvements to their models. Despite the promising results achieved by these methods, they have not fully activated the capability of the LLMs due to the following limitations:

- (i) The generated captions cannot cover all the necessary information in the image. Consider the example in Fig. 1, the caption "a group of people walk in a city square" contributes nothing to answering the question "what fruit comes from these trees". In this situation, the LLM has to make an aimless and biased guess to answer the question.
- (ii) LLMs like GPT-3 employ a few-shot learning paradigm that requires a few in-context examples to adapt to new tasks. Therefore, the choice of these examples is critical to model performance. As reported in [15], all its example selection strategies achieve far inferior performance to the oracle strategy that uses the similarity of ground-truth answers.

We ask: Is it possible to endow the LLM with some **heuristics** to enhance its capacity for knowledge-based VQA?

In this paper, we present **Prophet**—a conceptually simple yet effective framework designed to **prompt** LLMs with answer <u>he</u>uristics for knowledge-based  $\overline{VQA}$ . By answer heuristics, we mean some promising answers that are presented in a proper manner in the prompt. Specifically, we introduce two types of complementary answer heuristics, namely *answer candidates* and *answer-aware examples*, to over-

come the limitations in (i) and (ii), respectively. Given a testing input consisting of an image and a question, the answer candidates refer to a list of promising answers to the testing input, where each answer is associated with a confidence score. The answer-aware examples refer to a list of in-context examples, where each example has a similar answer to the testing input. Interestingly, these two types of answer heuristics can be simultaneously obtained from any vanilla VQA model trained on a specific knowledge-based VQA dataset. A schematic of Prophet is illustrated at the bottom of Fig. 1.

Without bells and whistles, Prophet surpasses previous state-of-the-art single-model results on the challenging OK-VQA and A-OKVQA datasets [7], [8], including the heavilyengineered Flamingo-80B model trained on 1.8B image-text pairs [2]. Moreover, Prophet is friendly to most researchers, as our results can be reproduced using a single GPU and a number of GPT-3 invocations.

A preliminary version of this manuscript was published in [22]. Based on that version, we have made the following contributions to further improve the performance and validate the generality of Prophet: (i) we investigate diverse types of VQA models, including the classical discriminative models trained from scratch and the latest generative VQA models pretrained on large-scale corpus; (ii) we expand the used LLM from the commercial GPT-3 model to a wide range of open-source models; (iii) apart from OK-VQA and A-OKVQA, we conduct more experiments on two other knowledge-based VQA datasets, namely ScienceQA [23] and TextVQA [24]. The source code is made available here<sup>1</sup>. We hope these studies may serve as a new baseline to inspire future research on knowledge-based VQA and universal vision-language learning.

# 2 RELATED WORK

**Visual Question Answering (VQA).** VQA has been of growing interest over the last few years. Recent studies in VQA research can be roughly divided into the following categories: better visual features [25], [26], [27], more powerful model architectures [18], [28], [29], [30], and more effective learning paradigms [31], [32], [33], [34], [35]. Most current state-of-the-art VQA methods employ the Transformer architecture [36]. By incorporating vision-language pretraining on large-scale datasets, they have approached or even surpassed human-level performance on several representative benchmarks [2], [3], [4], [37], [38]. Besides these studies on general-purpose VQA, there is also a growing trend towards exploring more granular VQA tasks with specific reasoning skills, *e.g.*, neural-symbolic reasoning [39], [40] and knowledge utilization [5], [7].

Knowledge-based VQA. The core of this task lies in knowledge acquisition and integration. Early explorations parse the inputs into structured queries and retrieve supporting knowledge from fixed knowledge bases (KBs) to obtain the answers [5], [6]. As the provided knowledge resources are not sufficient to represent general knowledge, subsequent research mainly focuses on acquiring explicit knowledge

<sup>1.</sup> https://github.com/MILVLG/prophet

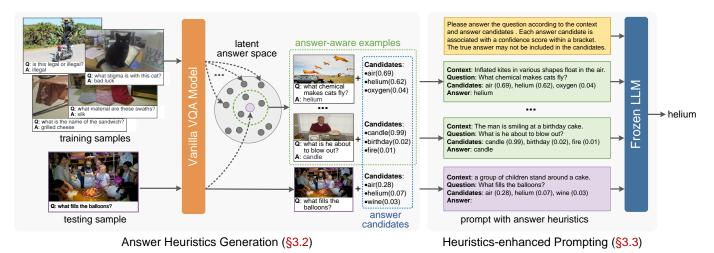


Fig. 2: **Our Prophet framework** has two stages: answer heuristics generation and heuristics-enhanced prompting. In the answer heuristics generation stage, a vanilla VQA model trained on specific knowledge-based VQA dataset is employed to generate two types of complementary answer heuristics, *i.e.*, answer candidates and answer-aware examples. In the heuristics-enhanced prompting stage, the answer heuristics, question, and caption are integrated into a formatted prompt to instruct a frozen LLM (*e.g.*, GPT-3) to predict an answer. As shown in the example, both answer heuristics contribute to the answer of "helium".

from multiple open-domain knowledge resources, e.g., ConceptNet [9], Wikipedia [41], and Google Images [12]. This retrieved knowledge is integrated with the image-question pair for answer prediction [12], [13], [42]. Motivated by the powerful capacities of LLMs (e.g., GPT-3 [1]) in knowledge reasoning, recent state-of-the-art approaches regard an LLM as an implicit knowledge engine. They either utilize it to predict answers from given questions and extract visual captions [15] or to extract answer candidates with evidence to improve answer prediction [16], [17]. Nevertheless, they have not fully activated the reasoning capability of LLMs, as the necessary visual information to answer the question is not represented exactly. This motivates us to explore the strategies for prompting LLMs with question-aware information (i.e., answer heuristics). Similar to Prophet, a concurrent work PromptCap also aims to enhance the input information for LLMs by learning a question-aware captioning model [43]. However, PromptCap needs to use LLM in both the training and testing phases, which incurs tremendous computational costs as the training set is usually large. In contrast, Prophet is more economical as it only utilizes LLM in the testing phase.

**In-context learning.** Unlike the *pretrain-then-finetune* paradigm for language models like BERT [44], GPT-3 innovatively introduces a *few-shot in-context learning* paradigm and has become the de facto standard for subsequent LLMs. To adapt to a new task, GPT-3 only needs to concatenate a few examples of the task with the input as the *prompt* at inference time and requires no parameter updates. This appealing property has inspired research on training multimodal few-shot learners [2]. Empirical studies show that a huge model (*e.g.*, 80B parameters in Flamingo [2]) is required for effective few-shot learning, which is unaffordable for most people to reproduce their results.

# **3** THE PROPHET FRAMEWORK

Our Prophet is a conceptually simple two-stage framework. In the answer heuristics generation stage, a vanilla VQA model is learned to generate two types of answer heuristics, *i.e.*, answer candidates and answer-aware examples (detailed in  $\S3.2$ ). In the heuristics-enhanced prompting stage, the answer heuristics, question, and caption are integrated into a formatted prompt to instruct a frozen LLM to predict an answer (detailed in  $\S3.3$ ). An overview of the Prophet framework is depicted in Fig. 2.

#### 3.1 Preliminaries

Before presenting the Prophet, we briefly introduce the in-context learning paradigm developed by GPT-3 and its adaptation to knowledge-based VQA by PICa [15].

GPT-3 is an autoregressive language model pretrained on a tremendous dataset. During inference, in-context fewshot learning formulates a new downstream task as a text sequence generation task on the frozen model. Given a testing input  $\boldsymbol{x}$ , its target  $\boldsymbol{y}$  is predicted conditioned on a formatted prompt  $\boldsymbol{p}(\boldsymbol{h}, \mathcal{E}, \boldsymbol{x})$ , where  $\boldsymbol{h}$  refers to a prompt head, *aka* instruction, that describes the task,  $\mathcal{E} = \{\boldsymbol{e}_1, \boldsymbol{e}_2, ..., \boldsymbol{e}_n\}$ corresponds to n in-context examples. Let the target  $\boldsymbol{y} =$  $(y^1, y^2, ..., y^L)$  be a text sequence of L tokens. For notational convenience, we denote [l] as a set of natural numbers from 1 to l and use  $\boldsymbol{y}^{[l]} = (y^1, ..., y^l)$  to represent a sub-sequence containing the first l words of  $\boldsymbol{y}$ . At each decoding step l, we have:

$$y^{l} = \operatorname*{argmax}_{\hat{y}^{l}} p_{\text{GPT-3}}(\hat{y}^{l} | \boldsymbol{p}, \boldsymbol{y}^{l-1})$$
(1)

where each in-context example  $e_i = (x_i, y_i)$  contains an input-target pair of the task, which is constructed manually or sampled from the training set.

To adapt LLMs like GPT-3 to address the knowledgebased VQA task, the key is to design proper prompts. Given a question q and an image v as inputs, the VQA task aims

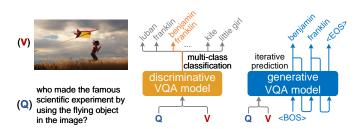


Fig. 3: **Discriminative** *vs.* **generative VQA models.** Taking an image (V) and a question (Q) as inputs, a typical discriminative VQA model like MCAN [18] performs multiclass classification to predict the most relevant answer (may contain multiple words) from a predefined answer vocabulary, while a typical generative VQA model like mPLUG [19] iteratively predicts one answer word at a time to constitute the final answer.

to predict a target answer a. Since LLMs do not understand images intrinsically, the image needs to be translated into a caption c using an off-the-shelf captioning model. PICa formulates the testing input x as the following template:

```
Context: c \setminus n Question: q \setminus n Answer:
```

where the variables marked in blue will be substituted by specific testing inputs.  $\n$  stands for a line break in the template. Accordingly, each in-context example  $e_i$  is formulated into a similar template as follows:

Context: c <sub>i</sub>	\n	Question: q <sub>i</sub>	\n	Answer: $a_i$
-------------------------	----	--------------------------	----	---------------

where  $c_i$ ,  $q_i$ , and  $a_i$  refer to an image-question-answer triplet collected from the training set. The complete prompt of PICa consists of a fixed prompt head, a few in-context examples, and a testing input. This prompt is fed into a frozen LLM for answer prediction.

Our Prophet inherits the pipeline of PICa. In addition, we introduce answer heuristics into the prompt structure to better activate the reasoning capability of the LLM, which leads to more accurate answers.

#### 3.2 Stage-1: Answer Heuristics Generation

We introduce two types of answer heuristics: answer candidates and answer-aware examples. Given a testing input consisting of an image and a question, the answer candidates refer to a list of promising answers to the testing input, where each answer is associated with a confidence score. The answer-aware examples refer to a list of incontext examples, where each example has similar answers to the testing input. Interestingly, these two types of answer heuristics can be obtained simultaneously from any vanilla VQA model trained on specific knowledge-based VQA task.

As shown in Fig. 3, existing VQA methods can be categorized into *discriminative* and *generative* ones based on the ways they obtain answers. This discrepancy leads to different strategies for answer heuristics generation. We elaborate the strategy for each of the two classes of VQA models below.

#### 3.2.1 Discriminative VQA models

Denote a VQA training dataset as  $\mathcal{D} = \{(v_i, q_i, a_i)\}_{i=1}^M$ , where  $v_i, q_i, a_i$  refer to the image, question, and answer, respectively. The most frequent answers in the training set form an answer vocabulary  $\mathcal{V} = \{w_j\}_{j=1}^S$ , where S is the answer vocabulary size. A discriminative VQA model  $\mathcal{M}_{\text{disc}}$  is learned from  $\mathcal{D}$  to perform an S-way classification over the answers. Generally, the model  $\mathcal{M}_{\text{disc}}$  can be separated into two submodels, *i.e.*, a backbone  $\mathcal{M}_{\text{disc}}^B$  and a prediction head  $\mathcal{M}_{\text{disc}}^H$ . The backbone  $\mathcal{M}_{\text{disc}}^B$  acts as an encoder to fuse multimodal inputs v and q and obtain a fused feature z:

$$z = \mathcal{M}_{\text{disc}}^B(v, q) \tag{2}$$

The prediction head  $\mathcal{M}_H$  simply adopts a linear layer followed by a sigmoid function to project the fused feature z into a score vector  $y \in \mathbb{R}^S$  over the answer vocabulary:

$$y = \mathcal{M}_{\rm disc}^{H}(z) \tag{3}$$

where the *i*-th element of *y* represents the confidence score for answer  $w_i$ . Based on the above definitions, we explain how to generate the two types of answer heuristics below. Note that although the learned VQA model  $\mathcal{M}_{disc}$  does not incorporate any external knowledge, it can be used for knowledge-based VQA when trained properly. We regard it as a reference model and compare its performance to Prophet in the experiments to show the effectiveness of LLM for knowledge-based VQA.

**Answer candidates.** Given a testing input (v, q), we obtain its score vector y for all answers using Eq.(3). Denoting  $s_i \in \mathbb{R}^+$  as the *i*-th element of y, we obtain the top-Kanswers with the highest scores as follows:

$$\mathcal{I}_{AC} = \underset{j \in \{1, 2, \dots, S\}}{\operatorname{argTopK}} s_j \tag{4}$$

where  $\mathcal{I}_{AC}$  denotes an index set of the top-*K* answer candidates. The answer candidates C are defined as follows:

$$\mathcal{C} = \{ (\boldsymbol{w}_j, \boldsymbol{s}_j) \mid j \in \mathcal{I}_{\mathrm{AC}} \}$$
(5)

where  $w_j$  and  $s_j$  are an answer candidate and its confidence score, respectively. To make the formats of the in-context examples and testing input consistent, for each example  $e_i$ we also calculate and provide a set of answer candidates  $C_i$ .

**Answer-aware examples.** Several previous studies have shown that the choice of in-context examples is crucial for GPT-3's few-shot learning performance [15]. Their results motivate us to devise an *answer-aware* example selection strategy.

Given a testing input (v, q) and any training input  $(v_i, q_i)$ , we can obtain their corresponding fused features z and  $z_i$  from Eq.(2) using the trained model. Since the fused features are linearly projected for answer prediction, we conjecture that these fused features lie in a *latent answer space* that contains rich semantics of the answers to the given image-question pairs. If z and  $z_i$  are close in the latent space, they are more likely to share similar answers and image-question inputs.

We calculate the cosine similarity of the fused feature between the testing input and each training input, then select top-N nearest neighbors in the latent space as the answer-aware examples:

$$\mathcal{I}_{AE} = \underset{i \in \{1, 2, \dots, M\}}{\arg \text{TopN}} \frac{z^T z_i}{\|z\|_2 \|z_i\|_2}$$
(6)

where  $\mathcal{I}_{AE}$  is an index set of the top-*N* similar samples in  $\mathcal{D}$ . The answer-aware examples  $\mathcal{E}$  are defined as follows:

$$\mathcal{E} = \{ (v_i, q_i, a_i) \mid i \in \mathcal{I}_{AE} \}$$
(7)

Note that the fused features of the training inputs can be computed and stored beforehand, allowing efficient answeraware example selection.

#### 3.2.2 Generative VQA models

Recent state-of-the-art VQA models tend to use generative model architectures due to their remarkable scalability and generalizability [19], [31], [37].

Given the same VQA training dataset  $\mathcal{D} = \{(v_i, q_i, a_i)\}_{i=1}^M$  as above, a generative VQA model  $\mathcal{M}_{\text{gen}}$  is learned from  $\mathcal{D}$  to generate answers word-by-word from a pre-defined word vocabulary  $\mathcal{V} = \{w_j\}_{j=1}^S$ , where *S* is the word vocabulary size. Each answer can be represented as a text sequence with a dynamic length of *L* words:

$$\boldsymbol{w} = (w^1, w^2, ..., w^L)$$
 (8)

where  $w^1 = [BOS]$  refers to a special start-of-sentence token and  $w^L = [EOS]$  refers to an end-of-sentence token.

Similar to the discriminative model,  $\mathcal{M}_{\text{gen}}$  can also be separated into a backbone  $\mathcal{M}_{\text{gen}}^B$  and a prediction head  $\mathcal{M}_{\text{gen}}^H$ . The backbone  $\mathcal{M}_{\text{gen}}^B$  corresponds to an encoderdecoder or a pure decoder architecture that fuses multimodal inputs v and q, and then generates latent feature of each answer word using an autoregressive manner:

$$z^{l} = \mathcal{M}_{\text{gen}}^{B}(v, q, \boldsymbol{w}^{[l-1]})$$
(9)

where  $z^l$  denotes the latent feature of *l*-th answer word. On top of the latent feature  $z^l$ , the prediction head  $\mathcal{M}_{\text{gen}}^H$  applies a linear projection (or a MLP) followed by a softmax function to decode it into a score distribution  $y^l \in \mathbb{R}^S$  over the whole word vocabulary:

$$y^l = \mathcal{M}_{\text{gen}}^H(z^l) \tag{10}$$

where the *l*-th answer word  $w^l$  is obtained from  $y^l$  by greedily choosing the word with the highest score. Until an [EOS] token is generated,  $w^l$  is appended to  $w^{[l-1]}$  to obtain  $w^{[l]}$ , which is iteratively fed into the model  $\mathcal{M}_{\text{gen}}$  to predict the next word.

Answer candidates. Given a testing input (v, q), we can obtain its most relevant answer using the greedy decoding strategy above. However, how to obtain the answer candidates consisting of the top-K answers and their confidence scores is not straightforward. We resort to the *beam search* algorithm, which is widely used in neural machine translation [45] and visual captioning [46], to address the issue.

Similar to Eq. (5), we denote the top-K answer candidates as a set of tuples as follows:

$$\mathcal{C} = \{ (\boldsymbol{w}_1, s_1), (\boldsymbol{w}_2, s_2), ..., (\boldsymbol{w}_K, s_K) \}$$
(11)

where each  $w_j$  represents an answer consisting of a sequence of answer words and  $s_j \in \mathbb{R}^+$  denotes its corresponding confidence score calculated over all the answer words. The answer candidate set C is obtained from the generative model  $\mathcal{M}_{gen}$  equipped with the beam search strategy. Specifically, we initialize each answer  $w_j$  with the same [BOS] token. At each decoding step l, each  $w_j$  of length *l* is first passed through  $\mathcal{M}_{gen}$  to obtain its top-*K* candidate words with the highest scores. After that, an expand-then*reduce* strategy is performed to update the K answers: (i) **expand step**: each  $w_j$  is expanded K times to combine with the K candidate words, resulting in K \* K new candidates answers of length l + 1; (ii) reduce step: among the K \* Kcandidate answers, only the top-K ones with the highest accumulated scores  $s = \sum_{i=1}^{l} \log y^i$  are retained, which are then regarded as the inputs to the next decoding step.

Answer-aware examples. Similar to the example selection strategy for discriminative models, the answer-aware examples for generative models are also obtained by performing kNN search in a latent answer space. It is worth noting that the granularity of the latent features is different for the two types of VQA models: each latent feature obtained from a discriminative VQA model refers to an answer entry in the answer vocabulary, while each latent feature obtained from a generative VQA model refers to an answer word.

Given a testing input (v, q) and *i*-th training input  $(v_i, q_i)$ , the latent features for their multi-word answers can be respectively represented as feature groups  $Z = [z^1, z^2, ..., z^L] \in \mathbb{R}^{L \times d}$  and  $Z_i = [z^1_i, z^2_i, ..., z^{L_i}_i] \in \mathbb{R}^{L_i \times d}$ , where *d* is the common dimensionality of the latent answer space, *L* and *L<sub>i</sub>* refer to the answer lengths of *Z* and *Z<sub>i</sub>*, respectively. We define a simple score function as follows to average the dot-product similarity of each paired features  $z_j \in Z$  and  $z^k_i \in Z_i$ :

$$\pi_i = \frac{1}{L * L_i} \sum_{j=1}^{L} \sum_{k=1}^{L_i} \frac{z^j z_i^k}{\|z^j\|_2 \|z_i^k\|_2}$$
(12)

Using the score function above, we obtain the top-N nearest neighbors of the query input in the training set and then format them as the answer-aware examples  $\mathcal{E}$  as follows:

$$\mathcal{I}_{AE} = \underset{i \in \{1, 2, \dots, M\}}{\operatorname{argTopN}} \pi_i$$

$$\mathcal{E} = \{(v_i, q_i, a_i) \mid i \in \mathcal{I}_{AE}\}$$
(13)

where  $\mathcal{I}_{AE}$  is an index set of the top-*N* nearest neighbors in the training set  $\mathcal{D}$ .

#### 3.3 Stage-2: Heuristics-enhanced Prompting

After obtaining the answer heuristics (*i.e.*, answer candidates C and answer-aware examples  $\mathcal{E}$ ) from the stage-1, we encode them into a heuristics-enhanced prompt to facilitate the few-shot learning capacity of the LLM for knowledge-based VQA.

A prompt consists of a prompt head, a set of in-context examples, and a testing input. The prompt head describes the VQA task in natural language. We refer to the prompt head designed in PICa and supplement it with a new description of the answer candidates. Although we encourage LLM to generate answers according to the answer candidates, we also allow it to take broad explorations and generate answers beyond the candidates. The complete format of our prompt head is shown in the yellow box of Fig. 2.

Our in-context examples are derived from the obtained N answer-aware examples  $\mathcal{E} = \{e_1, e_2, ..., e_N\}$ . Based on PICa's template in §3.1, for example  $e_i$ , we introduce its answer candidates  $C_i$  by adding *one* line of code as follows:

```
\begin{array}{l|l} \hline \text{Context: } c_i & \setminus \texttt{n} & \text{Question: } q_i & \setminus \texttt{n} \\ \text{Candidates: } \boldsymbol{w}_{j_1}(s_{j_1}), \boldsymbol{w}_{j_2}(s_{j_2}), & \boldsymbol{w}_{j_K}(s_{j_K}) & \setminus \texttt{n} \\ \text{Answer: } a_i \end{array}
```

where  $j_1, j_2, \dots, j_K$  correspond to the actual indices of the elements in  $C_i$ . Each answer candidate  $w_{j_k}$  is paired with its confidence score  $s_{j_k}$  within a bracket. The confidence scores additionally offer the reliability of the corresponding answer candidates, which helps the LLM focus more on the promising candidates and be more tolerant of the less relevant candidates. For the testing input, its template is similar to that for the in-context examples, except that the answer slot is left blank for the LLM to fill with.

To better exploit available examples, we use the multiquery ensemble strategy [15]. Specifically, we increase the number of answer-aware examples to  $N^*T$  to obtain Tparalleled prompts, where each prompt still contains Nexamples. By prompting the LLM for T times, we obtain Tanswer predictions. The majority voting is performed over the T predictions to determine the final answer. The effects of different N and T will be verified in the experiments.

#### 4 EXPERIMENTS

We mainly evaluate the performance of Prophet on two prevalent knowledge-based VQA datasets: OK-VQA [7] and A-OKVQA [8]. We conduct comprehensive ablation experiments to explore the effectiveness of Prophet. By taking the ablation results into account, we perform thorough comparisons of Prophet and state-of-the-art methods. Moreover, we showcase the generalization ability of Prophet on two diverse knowledge-based VQA datasets ScienceQA [23] and Text-VQA [24], which require external science and OCR knowledge, respectively.

#### 4.1 Datasets

**OK-VQA** is a commonly used knowledge-based VQA dataset [7]. The dataset contains 9K and 5K image-question pairs for training and testing, respectively. All questions are manually filtered to ensure that outside knowledge is required to answer the questions. Each data sample is annotated with ten open-ended answers. The accuracy computed by the soft scores is used as the evaluation metric [47]. We use the 1.1 version of OK-VQA in the experiments.

**A-OKVQA** is currently the largest knowledge-based VQA dataset [8]. The dataset is split into three subsets: 17K training, 1K validation, and 7K testing. Each question is annotated with ten open-ended answers for direct answer (DA) evaluation. Besides, it provides a multiple choice (MC) evaluation to choose the correct answer from four choices.

**ScienceQA** is a dataset that consists of about 21K questions over a diverse set of science topics [23]. Out of the 21K

questions, only the 'IMG' subset of 10.3K (48.7%) samples have image content, which is used in our experiments. Consequently, the retained dataset consists of 6.2K training, 2.1K validation, and 2.0K testing samples. The questions require high school-level science knowledge to arrive at the correct answer chosen from multiple choices.

**TextVQA** contains 28K images and 45K questions, where each question requires models to read and reason about the text in the image to give a correct answer [24]. The dataset is split into three subsets of 34.6K training, 5K validation, and 5.7K testing questions. Similar to OK-VQA, each question is annotated with ten open-ended answers by humans and soft-voting accuracy is used as the evaluation metric. Following the strategy in [48], [49], we supplement the training set with the augmented VQA samples from ST-VQA [50].

#### 4.2 Implementation Details

**Default settings on OK-VQA.** We use the MCAN-large [18] as our default VQA model to generate answer heuristics. To improve the model capability, we modify the original MCAN model by: (i) replacing the original bottom-up-attention region-based features with the grid-based features extracted from CLIP's visual encoder with a RN50×64 backbone [51]; and (ii) replacing the original LSTM network with a pretrained BERT-large model [44].

Similar to [11], we apply the transfer learning paradigm to further enhance the model capability. The model is first pretrained on the VQAv2 dataset [47] and Visual Genome dataset [52]. To prevent data contamination, we remove those samples from the pretraining dataset, whose images are used in the testing split of OK-VQA. After that, the pretrained model is further finetuned on the training split of OK-VQA to obtain our final VQA model. Note that the answer vocabulary of the pretrained model (with 3,129 answers) is quite different from the vocabulary of OK-VQA. To bridge this gap, we merge the answer vocabulary of OK-VQA<sup>2</sup> with the existing vocabulary, resulting in an expanded answer vocabulary with 4,477 answers for model finetuning. This model is trained on a *single* Nvidia RTX 3090 GPU, which is affordable for most people.

During the prompting stage using LLMs, we follow PICa to use OSCAR+ as the captioning model [26]. Unless otherwise noted, we set the number of answer candidates K=10, the number of in-context examples N=16, and the number of queries T=5 as our default settings. The default version of GPT-3 used in our experiments is text-davinci-002 and the sampling temperature is set to 0.

**Settings on other datasets.** The settings and strategies for OK-VQA can be directly transferred to A-OKVQA to address its DA task. For the MC task, we follow the strategy in [8] to project the predicted answer to the nearest answer choice. Moreover, we design a Prophet variant for the MC task. It uses a slightly different prompt by adding the multiple choices to in-context examples and testing input, and instructs the LLM to *choose* the correct one from four choices.

2. Similar to [25], we collect answers that appear more than eight times in the training set of OK-VQA, resulting in 2,794 answers.

VQA model, paradigm	stage-1 acc.	accuracy	visual features	stage-1 acc.	accuracy	#candidates (K)	hit rate	accuracy
ViLBERT, retrieval [12]	35.20	40.28 (+5.08)	Bottom-Up [25]	46.83	55.34 (+8.51)	0	-	49.63
ViLBERT, prompt <sup>†</sup>	35.28	44.97 (+9.69)	VinVL [26]	47.88	56.23 (+8.35)	1	53.04	56.04
			CLIP-ViT-L/14 [51]	52.03	60.12 (+8.09)	5	75.20	60.17
			CLIP-RN50×64 [51]	53.04	60.84 (+7.80)	10	79.83	60.84

#examples (N)

0

1

8

16

20

(a) **Prompting** *vs.* **retrieval.** Our prompting-based paradigm is more effective than the retrieval-based one in MAVEx [12]. <sup>†</sup>: our re-implementation.

example selection	hit rate	accuracy
(a) rand	5.31	58.66
(b) ques + img [15]	59.58	59.82
(c) fused	83.63	60.84
(d) fused + ques + img	82.45	60.38
(e) answer logits	79.25	60.40

(d) **Example selection strategy.** Our answer-aware example selection based on fused features is more effective than the others.

(e) **Numbers of examples and queries.** Increasing *N* and *T* improves model performance at the expense of linearly increasing overheads.

(b) Capability of VQA models. More powerful

VQA models lead to higher accuracies, but obtain

accuracy (T=1)

49.97

54 89

57 49

57.52

57.91

accuracy (T=5)

49.97

56 75

59 91

60.84

61.10

slightly less relative improvements from stage-2.

(c) **Answer candidates.** They are crucial to Prophet and increasing *K* leads to better performance.

variants	accuracy
(a) default	60.84
(b) w/o prompt head	60.54
(c) w/o confidence scores	55.46
(d) w/o image captions	58.27
(e) default+tags [15]	60.51

(f) **Prompt contents.** The default settings contain the exact necessary information for prompting.

TABLE 1: **Ablation experiments for Prophet**. All the reported results are evaluated on the testing set of OK-VQA v1.1. The best result in each table is bolded and the result with the default settings is marked in gray .

For ScienceQA, we reuse all the default settings for OK-VQA. If a training sample provides extra textual hint, we simply append the text to the generated caption as the new context of the corresponding image. For TextVQA, we use the commercial system from Amazon to extract OCR from images <sup>3</sup>, whose effectiveness has been verified in previous work [49]. The extracted OCR texts are provided in both the in-context examples and testing input to instruct the LLM.

Settings of other VQA models. In addition to MCAN, we also experiment with one generative VQA model mPLUG [19], which is first pretrained on task-agnostic image-text corpus and then finetuned on specific VQA dataset. Following the aforementioned two-stage transfer learning paradigm for MCAN, the pretrained mPLUG model is first finetuned on the VQAv2 dataset and then further finetuned on specific knowledge-based VQA dataset.

### 4.3 Ablation Studies

We conduct ablation experiments for Prophet on OK-VQA using the default settings above. Results shown in Table 1 and Fig. 4 are discussed in detail below.

**Prompting** *vs.* **retrieval.** Prophet uses a prompting-based paradigm to predict the answer based on a set of promising answer candidates. In contrast, a previous work MAVEx [12] exploits answer candidates but adopts a retrieval-based paradigm to search knowledge from external KBs to determine the answer. As both Prophet and MAVEx train a VQA model to generate answer candidates (stage-1), we can compare the superiority of the two paradigms (stage-2). In Table 1a, we show the performance of the two paradigms in terms of stage-1 accuracy and final accuracy, respectively.

For a fair comparison, we re-implement the VQA model used in MAVEx, *i.e.*, ViLBERT [32], to generate answer heuristics for our Prophet. From the results, we can see that based on the same VQA model, our Prophet outperforms MAVEx by a large margin (44.97% *vs.* 40.28%), showing the superiority of our prompting-based paradigm over

MAVEx's retrieval-based paradigm in external knowledge acquisition and integration.

Capability of VQA models. In Table 1b, we study how the VQA models of different capabilities impact the performance of Prophet. To better control the model capability, we use the same MCAN model trained with four visual features: region-based Bottom-Up [25] and VinVL [26] features and grid-based CLIP features from two backbones (ViT-L/14 and RN50×64) [51]. Results show that more powerful VQA models (reflected in the stage-1 accuracies) lead to better performance of Prophet, as they provide answer heuristics of higher quality. Combining the results in Table 1a, we also observe that more powerful VQA models achieve less relative improvements from GPT-3, which can be explained by the intrinsic diminishing return property. As a by-product, we verify that the visual features are important to the performance of knowledge-based VQA, which is consistent with the observations in [17]. The models with CLIP-based visual features significantly outperform those with region-based features, indicating that the CLIP's visual features contain richer visual knowledge due to largescale pretraining.

In addition to using different visual features for MCAN, we can also replace the whole MCAN model with any generative models pretrained on large-scale multimodal datasets as mentioned in §3.1. These results will be reported in the main results.

Answer candidates. Table 1c varies the number of answer candidates K from 0 to 10 to explore its effect on Prophet. For each testing sample, if the ground-truth answer is hit by one of the K answer candidates, we accumulate the soft score of that ground-truth answer<sup>4</sup>. The hit rate is calculated over the testing set by dividing the accumulated score by the number of samples.

From the results, we can see that: (i) without any answer candidates, Prophet's accuracy drops by 6.4 points (K=0

<sup>4.</sup> In practice, multiple ground-truth answers are provided. If multiple answers are hit simultaneously, we choose the answer with the largest soft score for accumulation.

*vs.* K=1), showing the importance of answer candidates in Prophet; (ii) with the increase of answer candidates, the hit rate and final accuracy grow accordingly but they exhibit a tendency to saturate. This is because the quality of answer candidates eventually meets saturation as K increases; (iii) when K=1, the final accuracy is even higher than the hit rate (56.04% *vs.* 53.04%), which implies that GPT-3 has a strong capability to correct the wrong answer candidates while keeping the correct ones.

**Example selection strategy.** To show the effectiveness of our answer-aware example selection strategy, we compare it to other example selection strategies in Table 1d. The compared strategies include: (a) *rand*: examples that are randomly selected; (b) *ques* + *img*: examples that are selected based on the joint similarity of question and image features, which is used in PICa; (c) *fused*: our default strategy that selects examples based on the similarity of fused features; (d) *fused* + *ques* + *img*: a combination of our default strategy and PICa's strategy; and (e) *answer logits*: examples that are selected based on the similarity of answer logits obtained in Eq.(3). Besides the final accuracy, we also report the hit rate of answers within the selected examples for each strategy.

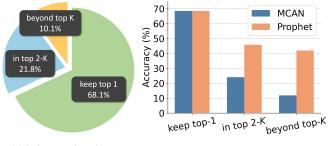
The results show that the accuracy is positively correlated with the hit rate of answers, which verifies our hypothesis that answer-aware examples contribute significantly to the performance of Prophet. Compared with other strategies, our default strategy (c) achieves the best performance with the highest hit rate. The strategy (d) that integrates other information (ques + img) into the (c) leads to worse performance due to the introduction of irrelevant and noisy information. Finally, strategy (e) reports slightly worse performance than (c). We conjecture that this is because the answer logits have lost too much information of the input question and image, which is also useful for GPT-3 to perform knowledge reasoning.

Numbers of examples and queries. Table 1d contains the ablation studies for the numbers of examples and queries. We choose different numbers of examples  $N \in$  $\{0, 1, 8, 16, 20\}$  for each query and different numbers of queries  $T \in \{1, 5\}$ , respectively. The results show that the performance of Prophet improves with the increase of N and T, which is consistent with the results in PICa. By increasing T from 1 to 5, the entries with larger Nenjoy greater performance improvements at the expense of linearly increasing overheads.

Interestingly, the Prophet variant with N=0 delivers worse performance than the VQA model in stage-1 (49.97% vs. 53.04%), even though answer candidates are provided. Meanwhile, when given one example (N=1), the Prophet variant distinctly surpasses the VQA model (56.75% vs. 53.04%). This suggests the necessity of few-shot in-context examples for GPT-3 to activate its capability to adapt to the knowledge-based VQA task.

**Prompt contents.** In Table 1f, we ablate the prompt contents in the default settings by: (b) removing the prompt head; (c) removing the confidence scores for answer candidates; (d) removing image captions; and (e) adding predicted tags from external models [15].

The results lead to the following observations: First,



(a) behavior distribution

(b) per-type accuracy

Fig. 4: **Prophet's prediction behaviors** in terms of (a) distribution and (b) per-type accuracy. As Prophet takes K answer candidates as inputs, we define three prediction behaviors for Prophet as follows: "keep top-1", "in top 2-K", and "beyond top K". All the testing samples can be categorized into one of the three classes.

Stage 2 pred. Stage 1 pred.	correct	wrong
correct	54.4%	4.2%
wrong	12.0%	29.4%

TABLE 2: **Prophet's combinatorial prediction behaviors** in two stages. Prophet maintains the majority of correct predictions at stage-1, and the accuracy improvement by stage-2 is mainly because the number of *wrong-to-correct* samples is larger than that of the *correct-to-wrong* samples.

the confidence scores are of critical importance to the performance of our Prophet. This is because they carry the necessary information for GPT-3 to understand the answer candidates. Second, without image captions, Prophet still works steadily. This reflects the fact that our answer heuristics in prompts already provide sufficient information for Prophet to solve the task. Third, the prompt head is of less importance, indicating that GPT-3 is capable of understanding the task directly from the in-context examples. Finally, introducing extra information like object tags leads to a slight performance drop, which is contrary to the results in PICa. We conjecture this information has already been encoded in answer heuristics implicitly.

**Prediction behaviors in different stages.** In Table 1b, we can observe a significant performance improvement of Prophet (stage-2) over its corresponding MCAN model (stage-1). To better understand this improvement, we conduct a statistical analysis of Prophet's prediction behaviors. As Prophet takes K answer candidates from MCAN as inputs, we define three prediction behaviors for Prophet: "keep top-1", "in top 2-K", and "beyond top-K". All the testing samples can be categorized into one of the three classes. The statistical results in Figure 4 show that: (i) for 68.1% of the testing samples (green slice), Prophet keeps the top-1 predictions of MCAN. These samples achieve a 69% accuracy and are mostly easy samples; (ii) for 21.8% of the testing samples (blue slice), Prophet selects answers from the top 2-*K* answer candidates. These samples are relatively hard, so that MCAN delivers a 24% accuracy while Prophet has a much higher 40% accuracy; (iii) for the remaining 10.1% of the testing samples (yellow slice), Prophet predicts answers

LLM (version or size)	per-sample average cost	accuracy
commercial models		
GPT-3 (text-davinci-002)	\$0.2	60.8
GPT-3 (3.5-turbo-instruct)	\$0.015	58.9
open-source models		
<sup>†</sup> LLaMA-1 (7B) [20]	2.6s	51.8
<sup>†</sup> LLaMA-1 (13B) [20]	4.6s	56.1
<sup>†</sup> LLaMA-1 (30B)	8.7s	57.1
<sup>†</sup> LLaMA-1 (65B) [20]	16.6s	58.8
<sup>†</sup> Falcon (7B) [21]	2.7s	50.5
<sup>†</sup> Falcon (40B) [21]	14.1s	57.1
LLaMA-2 (7B) [53]	2.7s	56.6
LLaMA-2-Chat (7B) [53]	2.7s	54.0
LLaMA-2 (13B) [53]	4.8s	57.9
LLaMA-2-Chat (13B) [53]	4.8	56.5
LLaMA-2 (70B) [53]	18.3s	59.6
Mistral (7B) [54]	3.0s	59.7

TABLE 3: **Ablation study of different LLMs.** All variants use the default settings and are evaluated on the testing set of OK-VQA. The per-sample average costs of the open-source models are measured by the GPU running time on a server with A100 GPUs while the costs of the commercial models are measured by money. <sup>†</sup> indicates the LLM's max token length is insufficient for N=16 examples. For these LLMs, we reduce N to fit their maximum capacity.

beyond the answer candidates<sup>5</sup>. For these most difficult samples, MCAN only delivers a 12% accuracy while Prophet magnificently achieves a 42% accuracy.

As a supplement to the above results, we calculate the distribution of four situations of the predictions from stage-1 and stage-2 in Table 2. From the results, we can see that: (i) Prophet maintains the majority of correct predictions by MCAN and only 4.2% samples are overturned; (ii) the improvement of Prophet is mainly due to the fact that the proportion of *wrong-to-correct* samples (12.4%) is larger than that of the *correct-to-wrong* samples (4.2%); (iii) there are still a considerable amount of samples (29.4%) that both MCAN and Prophet fail to give the correct answer, which leaves sufficient room for future improvement.

Different LLMs. In Table 3, we investigate the effects of different LLMs by replacing the default GPT-3 (text-davinci-002) with the latest commercial and open-source models. From the results, we have the following observations: (i) the capability of the default GPT-3 model significantly outperforms all the compared LLMs, including its accelerated variant (3.5-turbo-instruct) with  $0.075 \times$  running cost; (ii) for the LLMs of the same class but different sizes (e.g., 7B and 13B LLaMA-1 models [20]), the large-size ones show better performance than the small-size ones at the expense of near-linearly increasing running time; (iii) the chat-oriented variants like LLaMA-2-Chat [53], which are additionally trained by instruction tuning and human feedback [55], deliver inferior performance to their non-chatty counterparts. This can be explained by the introduced *alignment tax* when aligning the model with human behaviors; (iv) with only 7B model parameters, the latest LLM Mistral [54] reports near

method	accuracy
methods with external knowledge bases	
Mucko [10]	29.2*
ConceptBERT [56]	33.7*
KRISP [11]	38.9
Visual Retriever-Reader [42]	39.2
MAVEx [12]	40.3
TRiG [13]	49.4
UnifER [59]	42.1
methods with multimodal pretraining	
Unified-IO (2.8B) [57]	54.0
Flamingo (80B) [2]	57.8
PALI (17B) [58]	64.5
methods with GPT-3 API	
PICa [15]	48.0
KAT <sup>†</sup> [16]	53.1
REVIVE <sup>†</sup> [17]	56.6
PromptCap (OFA) <sup>†</sup> [43]	60.4
Prophet (MCAN)	61.1
Prophet (mPLUG)	62.5

TABLE 4: **Comparisons to the state-of-the-art methods on OK-VQA** testing set. The compared methods are split into three groups based on their knowledge resources and usages. \*: accuracy is evaluated on OK-VQA v1.0. <sup>†</sup>: method needs to query GPT-3 during training.

GPT-3 level performance, revealing the potential of opensource LLMs in the near future.

#### 4.4 Main Results

For the comparisons below, we use all the default settings except the number of examples N. We set N=20 for OK-VQA and A-OKVQA and respectively set N=7 and N=16 for ScienceQA and TextVQA as they need extra hint and OCR tokens. By instantiating Prophet with two VQA models, we obtain Prophet (MCAN) and Prophet (mPLUG).

Comparative results on OK-VQA. Table 4 contains the comparisons of our Prophet and existing state-of-the-art methods on OK-VQA. The table is split into three sections. The first section lists the retrieval-based methods leveraging external KBs [10], [11], [12], [13], [42], [56]. The second section contains the methods that are directly pretrained on a large-scale multimodal corpus [2], [57], [58]. The last section shows the methods that incorporate the large language model GPT-3, which is publicly available via an online API [15], [16], [17], [43]. Our Prophet belongs to the last section. It outperforms all the compared methods by a distinct margin. Prophet is 13.1 points higher than PICa [15] when both methods use GPT-3 as the only knowledge resource. This confirms our hypothesis that the capacity of GPT-3 has not been fully activated in previous studies. Compared to KAT [16] and REVIVE [17], which utilize GPT-3 and other external KBs together in sophisticated systems, our Prophet is much simpler and more effective. Moreover, KAT, REVIVE, and PromptCap need to use GPT-3 to process all the training samples for their model training, which significantly increases the costs. In contrast, our Prophet only uses GPT-3 at inference time, which is more economical. Compared to the Flamingo-80B equipped with 32 incontext examples [2], Prophet (MCAN) delivers a significant

<sup>5.</sup> The probability that Prophet's prediction is constituted of the combination of candidates is rare that can be neglected.

method	DA		MC	
metriod	val	test	val	test
ClipCap [8]	30.9	25.9	56.9	51.4
ViLBERT [8]	30.6	25.9	49.1	41.5
LXMERT [8]	30.7	25.9	51.4	41.6
KRISP [8]	33.7	27.1	51.9	42.2
GPV-2 [8]	48.6	40.7	60.3	53.7
Unified-IO [57]	-	45.2	-	-
PromptCap (OFA) [43]	56.3	59.6	73.2	73.1
Prophet (MCAN)	58.2	55.7	76.4	73.6
Prophet (mPLUG)	64.7	58.5	76.6	75.1

TABLE 5: **Comparisons to the state-of-the-art methods on A-OKVQA**. DA and MC refer to the direct-answer and multiple-choice tasks, respectively. For the MC task, we devise a Prophet variant with a slightly different prompt.

performance improvement. Despite the fact that Prophet (MCAN) has a clear performance gap compared to PALI-17B [58], Prophet is more resource-efficient from the perspective of reproducibility<sup>6</sup>. Finally, by replacing MCAN with the pretrained generative model mPLUG, our method exhibits a 1.4-point further improvement, showing the substantial contribution of a powerful VQA model for Prophet.

**Comparative results on A-OKVQA.** Table 5 contains the comparative results on the challenging A-OKVQA dataset. The results on the DA task show that Prophet (MCAN) model significantly outperform most existing approaches, reflecting the effectiveness and generalization of our method. Compared to the current state-of-the-art method PromptCap [43] which also involves a pretrained VQA model OFA [37] and GPT-3, Prophet (MCAN) exhibits similar performance when using a weaker VQA model.

For the MC task, we introduce a Prophet variant with slightly modifying the prompt used in the original Prophet. In particular, we add the multiple-choice information into both the in-context examples and testing input to instruct GPT-3 to *choose* the correct one from four choices. Compared with all the methods, Prophet (MCAN) surpasses all the counterparts on the MC task, showing the flexibility and scalability of Prophet. Moreover, Prophet (mPLUG) steadily outperforms Prophet (MCAN), emphasizing the significance of a powerful VQA model to Prophet.

**Results on ScienceQA and TextVQA** To verify the generalization ability of Prophet, we conduct experiments on two additional knowledge-based VQA datasets ScienceQA (IMG) and TextVQA, which require different types of knowledge (*i.e.*, scientific knowledge and OCR knowledge) than that for OK-VQA and A-OKVQA. A Table 6 shows that comparative results of Prophet and existing state-ofthe-art methods on respective datasets. As we have witnessed the steady improvements of mPLUG over MCAN, we only report the results for Prophet (mPLUG) on these two datasets. Specifically, Prophet surpasses all the counterparts on ScienceQA (IMG), including the average human performance [23] and the latest LLaVa model trained with visual instruction tuning [60]. On TextVQA, Prophet out-

6. Flamingo-80B is trained on 1,536 TPUv4 for 15 days and PALI is trained on 1,024 TPUv4 for 7 days, which are unaffordable for most researchers. In contrast, Prophet (MCAN) uses one RTX-3090 to train a VQA model for 4 days and a certain number of GPT-3 invocations.

method	accuracy	method	accuracy
MCAN [18]	51.2	LoRRA [24]	27.6
GPT-3 [1]	65.7	M4C [65]	40.5
Chameleon [61]	77.6	PromptCap [43]	51.9
InstructBLIP [62]	79.5	TAG [66]	53.7
LLaMA-Adapter [63]	80.3	TAP [48]	54.0
MM-CoT [64]	82.9	Flamingo-80B [2]	54.1
Human Average [23]	87.5	mPLUG-doc [67]	57.6
LLaVa [60]	88.0	LaTr [49]	59.6
Prophet (mPLUG)	88.2	Prophet (mPLUG)	61.3
(a) ScienceQA (IM	[G)	(b) TextVQA	Ą

TABLE 6: **Comparisons to the state-of-the-art methods** on the testing set of ScienceQA and TextVQA, respectively.

	EXAMPLE #1 Context: A bed and chair are in a large bedroom. Question: What material are those drapes made out of? Candidates: iace (0.99), silk (0.26), polyester (0.08), colth (0.08), nylon (0.03) Answer: iace
Context: a bedroom with a bed and a canopy. Question: Name the type of curtains shown in this picture? Candidates: curtain (0.11), lace (0.02), cloth (0.02), fabric (0.01), canopy (0.01) Prophet: lace GT: (drape: 1.0, rod pocket curtain: 0.6, big: 0.6, lace: 0.6)	EXAMPLE #2 Context: A bed that has sheets, a cover, and pillows. Question: What fabric is that bedspread made from? Candidates: silk (0.93), lace (0.04), cotton (0.04), coth (0.02), polyester (0.01) Answer: lace
	EXAMPLE 1 Context: A dog is standing next to a suitcase. Question: Which kind of rope is used around the neck of dog shown in this photo? Candidates: leash (0.91), leather (0.62), nylon (0.22), rope (0.05), red (0.04) Answer: leash

Fig. 5: We show two typical samples consisting of the testing inputs (left) and their in-context examples (right). The predicted answers of Prophet have a high probability to appear in the **answer candidates** and **answer-aware examples**, showing the effectiveness of answer heuristics in enhancing LLM's ability to predict the correct answer.

performs the published state-of-the-art methods, including those methods with text-aware or layout-aware pretraining on large-scale scene-text image datasets [48], [49].

# 4.5 Qualitative Analysis

In Fig. 5, we illustrate two typical samples consisting of the testing inputs and their in-context examples to explain how the answer heuristics work. The results show that the synergy of answer candidates and the answer-aware examples facilitates the generation of high-quality answers. In the first sample, the candidate answer *'lace'* with a low confidence score is finally selected by the LLM as it frequently appears in the in-context examples. In the second sample, we see that Prophet can make a correct prediction beyond the answer candidates when the proper answer heuristic (the word *'leash'*) is provided in the in-context examples.

# 5 BROADER IMPACT

From a multimodal LLM (MLLM) point of view, Prophet is a loosely-coupled MLLM consisting of a vision-language

(VL) model and a frozen LLM, aiming to endow the VL model with knowledge reasoning ability. Compared with the tightly-coupled MLLMs (*e.g.*, Flamingo [2] and LLaVa [60]) which jointly optimize the VL model and LLM in an end-to-end manner, Prophet is more flexible that can support any open-source or commercial LLM.

Moreover, Prophet can also be regarded as a *learning-to-prompt* paradigm that learns an external model to generate prompts to better comprehend the target task, thus facilitating the capability of the pretrained LLM (or MLLM). From this point of view, recent studies like VoxPoser [68] and SoM-Prompting [69] share a similar idea with our work. We believe this paradigm can be widely used in a variety of LLM-related tasks.

## 6 CONCLUSION

In this paper, we present Prophet—a conceptually simple framework which uses LLMs as the knowledge engine for knowledge-based VQA. To better activate the few-shot learning capacity of LLMs, we introduce a novel paradigm to prompt LLMs with two types of complementary answer heuristics. Extensive ablations, comparative experiments, and comprehensive analyses on four diverse knowledgebased VQA datasets show the superiority of Prophet over all existing state-of-the-art methods. Notably, Prophet can be instantiated with varied combinations of a wide range of VQA models and LLMs, showing its flexibility, scalability, and generalizability. We hope that our work can inspire future research on knowledge-based VQA and universal multimodal learning in the era of LLMs.

# APPENDIX A MORE IMPLEMENTATION DETAILS A.1 The Default VQA Model

Our default VQA model is carefully designed in terms of model architecture and training strategy. In the following table, we show the improvements of our default MCAN model over the counterparts trained from scratch. More details are provided next.

from scratch,	from scratch,	transfer learning,
original model [18]	improved model	improved model
31.5	35.6	53.0

Improved model architecture. We introduce an improved variant of MCAN [18] based on its open-sourced MCANlarge implementation. Our modifications to the model architecture include: (i) we replace the original bottom-upattention features with the grid-based features extracted from the CLIP's visual encoder with RN50×64 backbone [51]; (ii) we introduce the RoPE mechanism [70] to each image self-attention layer of MCAN to supplement the grid-based features with positional information; and (iii) we replace the original LSTM network with a pre-trained BERT-large model [44] as the text encoder before MCAN. Table 7 shows the accuracies of different model variants on the testing set of OK-VQA. By progressively adding the modifications to the original MCAN model, our improved MCAN model reports a 53.0% accuracy, which is on par with current state-of-the-art methods like KAT [16].

case	OK-VQA accuracy
original MCAN	43.6
+ CLIP visual feats	49.6
+ RoPE mechanism	50.3
+ BERT as the text encoder	53.0

TABLE 7: **Ablations for model architectures.** '+' denotes each modification is applied to the previous variant.

training strategy	OK-VQA accuracy	
(a) train from scratch	35.6	
(b) pretrain, w/o finetune	41.1	
(c) w/ finetune, replace last layer	47.7	
(d) w/ finetune, append new answers	53.0	

TABLE 8: **Ablations for training strategies.** All variants use the improved model architecture in the last row in Table 7.

Training recipe. We first pretrain the model on the augmented train+val+vg dataset from VQAv2 [47] and Visual Genome [52], with excluding the samples whose images are used in the testing split of OK-VQA to avoid data contamination. The settings for the pretraining stage are identical to the original implementation of MCAN. After that, the model is finetuned on the downstream OK-VQA and A-OKVQA datasets, respectively. For finetuning, the commonly used strategy is to replace the last linear layer (i.e., the classification layer) with a new layer to adapt to the answer vocabulary of the downstream dataset. However, the answer vocabularies of the pretraining and finetuning datasets are partially overlapped. To maximally utilize the pretrained model parameters in the last layer, we inherit the parameters of existing answers and append new parameters for the new answers. After that, we freeze all the pretrained parameters and only update the new parameters for one epoch as a warm-up, and then train all model parameters for the rest training epochs.

Table 8 shows the effects of different training strategies. Even without finetuning, the pretrained model (b) is superior to the model trained from scratch (a), implying the importance of pretraining. Moreover, our new finetuning strategy (d) leads to significantly better performance than the commonly used strategy (c), showing the effectiveness of inheriting model parameters for existing answers.

#### A.2 Prompt Formats

We show an exemplar prompt for the standard Prophet in Table 9 and an exemplar prompt for the variant designed for the MC task of A-OKVQA in Table 10. The exemplar prompts for ScienceQA and TextVQA are illustrated in Table 11 and 12, respectively.

# APPENDIX B More Qualitative and Quantitative Analyses

We provide more in-depth analyses of Prophet's performance on the testing set of OKVQA. All results are carried out using the default settings.

We show the per-type accuracies of MCAN (stage-1) and Prophet (stage-2) in Table 13. Prophet outperforms MCAN on all categories, indicating that generality of the knowledge in GPT-3. The improvement on the "Science and Technology" category is not as large as the rest categories.

```
Please answer the question according to the context and the answer candidates. Each answer candidate is associated with a
confidence score within a bracket. The true answer may not be included in the candidates.
===
Context: The motorcycle racers are getting ready for a race.
Question: What sport are these guys doing?
===
Candidates: motorcross(0.94), motocross(0.79), bike(0.35), dirt bike(0.28), motorcycle(0.03),
bmx(0.03), cycling(0.02), motorbike(0.02), race(0.02), bicycle(0.02)
===
Answer: motorcross
===
Context: a black motorcycle parked in a parking lot.
===
Question: What sport can you use this for?
===
Candidates: race(0.53), motorcycle(0.41), motocross(0.19), bike(0.17), motorcross(0.15),
cycling(0.11), dirt bike(0.10), ride(0.08), bicycling(0.01), bicycle(0.01)
===
Answer:
```

TABLE 9: **An exemplar prompt for the standard Prophet.** We show *one* in-context example here due to space limitations. Following the implementations in PICa [15] and KAT [16], we use a special symbol '===' to separate each two lines.

```
Please choose the correct answer in the choices according to the context, the question and the answer candidates. Each answer
candidate is associated with a confidence score within a bracket. The true answer may not be included in the candidates.
===
Context: A young man riding a skateboard on a sidewalk.
Question: What part of his body will be most harmed by the item in his mouth?
===
Candidates: skateboard(0.02), nothing(0.02), table(0.01), leg(0.01), helmet(0.00), knees(0.00),
skateboarding(0.00), head(0.00), teeth(0.00), falling(0.00)
===
Choices: (A) back, (B) lungs, (C) feet, (D) eyes
===
Answer: (B)
===
Context: a young boy kneeling on a skateboard on the street.
===
Question: What did this lad likely injure here?
===
Candidates: skateboard(0.18), shoes(0.02), shoe(0.02), skateboarding(0.01), street(0.01),
flowers(0.01), skating(0.01), boy(0.01), head(0.00), skateboarder(0.00)
___
Choices: (A) knee, (B) elbow, (C) rear, (D) board
===
Answer:
```

TABLE 10: **An exemplar prompt for the Prophet variant on the MC task of A-OKVQA.** Compared to the standard prompt in Table 9, we add one extra line of choices for the example and testing input, and change the output format to adapt to the multiple-choice task. All the differences are marked in red.

which can be explained that the required knowledge for this category is more specialized and professional. These questions are also challenging for humans.

We perform human studies to analyze the causes of wrong predictions in Table 14. For each category, we randomly sample 10% testing samples that Prophet fails to get the correct answer. This results in 172 samples. We ask three annotators to categorize each sample into one of the following four failure causes: (a) insufficient visual understanding; (b) incorrect knowledge reasoning; (c) correct but differently expressed answer; (d) others (*e.g.*, the failure is caused by the ambiguity of the question). From the results, we can see that the cause of "(b) incorrect knowledge reasoning" accounts for the highest proportion, which suggests that the bottleneck of Prophet still lies in the knowledge acquisition and reasoning. The cause of "(a) insufficient visual understanding" has the second highest proportion, showing the potential of devising more powerful VQA models. The cause of "(c) correct but differently expressed answer" also accounts for a considerable proportion. This reflects the limitation of the annotations and evaluation metric of OK-VQA.

Figure 6 demonstrates some testing samples from different knowledge categories. In the 1st-3rd columns, we show the correctly answered samples with different prediction behaviors (*i.e.*, keep top-1, in top 2-K, and beyond top-K). The visualized results indicate that Prophet can adaptively choose suitable answers from candidates. In the last column, we show some failure samples, implying that there is still room for future improvement.

```
Please choose the correct answer in the choices according to the context, the question and the answer candidates. Each answer
candidate is associated with a confidence score within a bracket. The true answer may not be included in the candidates.
===
Context: A picture of a black and white model of a molecule. The model below represents graphite. Graphite is used to make
pencil lead.
===
Question: Complete the statement. Graphite is ().
===
Candidates: an elementary substance (1.00), a compound (0.02), an adult substance (0.01), an an elementary substance (0.01)
===
Choices: (A) a compound, (B) an elementary substance
===
Answer: (B)
===
Context: A pair of eye glasses with the word h on them. The model below represents a molecule of hydrogen. Hydrogen gas was
once used to make large airships, such as blimps, float. It is no longer used in airships because it catches fire easily.
____
Question:Complete the statement. Hydrogen is ().
===
Candidates: a compound (0.68), an elementary substance (0.32), the same substance (0.00), the same amount (0.00)
Choices: (A) an elementary substance, (B) a compound
===
Answer:
```

TABLE 11: An exemplar prompt for the Prophet variant on ScienceQA (IMG). The sentences marked in red are the optional text hints provided by the dataset.

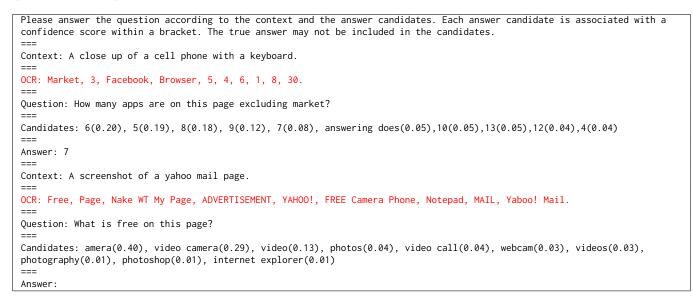


TABLE 12: An exemplar prompt for the Prophet variant on TextVQA. Compared to the standard prompt, we additionally introduce the OCR tokens (marked in red) extracted from an off-the-shelf OCR system.

category	MCAN	Prophet
Plants and Animals	52.58	63.67
Science and Technology	48.10	48.81
Sports and Recreation	59.08	66.00
Geography, History, Language and Culture	52.48	62.98
Brands, Companies and Products	51.98	54.77
Vehicles and Transportation	50.82	58.01
Cooking and Food	55.53	62.09
Weather and Climate	65.12	68.37
People and Everyday life	49.44	54.67
Objects, Material and Clothing	50.05	57.20

GPT-3 are observed on all categories.

failure cause	proportion
(a) insufficient visual understanding	27.3%
(b) incorrect knowledge reasoning	44.1%
(c) correct but differently expressed answer	22.8%
(d) others	5.8%

TABLE 14: The distribution of failure causes by human

TABLE 13: **Per-category accuracies** of MCAN (stage-1) and Prophet (stage-2). This performance improvements of using



Fig. 6: **Different categories and prediction behaviors.** Each row contains four testing samples from a specific knowledge category. The first to the third columns correspond to the correctly answered samples of different prediction behaviors (*i.e.*, keep top-1, in top 2-*K*, and beyond top-*K*). The last column contains failure samples.

#### REFERENCES

- [1] T. Brown, B. Mann, N. Ryder, M. Subbiah, J. D. Kaplan, P. Dhariwal, A. Neelakantan, P. Shyam, G. Sastry, A. Askell *et al.*, "Language models are few-shot learners," in *NeurIPS*, 2020, pp. 1877– 1901.
- [2] J.-B. Alayrac, J. Donahue, P. Luc, A. Miech, I. Barr, Y. Hasson, K. Lenc, A. Mensch, K. Millican, M. Reynolds *et al.*, "Flamingo: a visual language model for few-shot learning," in *NeurIPS*, 2022.
- [3] L. Yuan, D. Chen, Y.-L. Chen, N. Codella, X. Dai, J. Gao, H. Hu, X. Huang, B. Li, C. Li et al., "Florence: A new foundation model for computer vision," arXiv preprint arXiv:2111.11432, 2021.
- [4] W. Wang, H. Bao, L. Dong, and F. Wei, "Vlmo: Unified vision-language pre-training with mixture-of-modality-experts," in *NeurIPS*, 2021.
- [5] P. Wang, Q. Wu, C. Shen, A. Dick, and A. Van Den Hengel, "Fvqa: Fact-based visual question answering," *IEEE TPAMI*, vol. 40, no. 10, pp. 2413–2427, 2017.
- [6] P. Wang, Q. Wu, C. Shen, A. R. Dick, and A. van den Hengel, "Explicit knowledge-based reasoning for visual question answering," in *IJCAI*, 2017.
- [7] K. Marino, M. Rastegari, A. Farhadi, and R. Mottaghi, "Okvqa: A visual question answering benchmark requiring external knowledge," in CVPR, 2019, pp. 3195–3204.
- [8] D. Schwenk, A. Khandelwal, C. Clark, K. Marino, and R. Mottaghi, "A-okvqa: A benchmark for visual question answering using world knowledge," in ECCV. Springer, 2022, pp. 146–162.
- [9] H. Liu and P. Singh, "Conceptnet: a practical commonsense reasoning tool-kit," *BT technology journal*, vol. 22, no. 4, pp. 211–226, 2004.
- [10] Z. Zhu, J. Yu, Y. Wang, Y. Sun, Y. Hu, and Q. Wu, "Mucko: Multilayer cross-modal knowledge reasoning for fact-based visual question answering," in *IJCAI*, 2020, pp. 1097–1103.
- [11] K. Marino, X. Čhen, D. Parikh, A. Gupta, and M. Rohrbach, "Krisp: Integrating implicit and symbolic knowledge for open-domain knowledge-based vqa," in CVPR, 2021, pp. 14111–14121.
- [12] J. Wu, J. Lu, A. Sabharwal, and R. Mottaghi, "Multi-modal answer validation for knowledge-based vqa," in AAAI, 2022, pp. 2712– 2721.
- [13] F. Gao, Q. Ping, G. Thattai, A. Reganti, Y. N. Wu, and P. Natarajan, "Transform-retrieve-generate: Natural language-centric outsideknowledge visual question answering," in CVPR, 2022, pp. 5067– 5077.
- [14] Y. Ding, J. Yu, B. Liu, Y. Hu, M. Cui, and Q. Wu, "Mukea: Multimodal knowledge extraction and accumulation for knowledge-based visual question answering," in *CVPR*, 2022, pp. 5089–5098.
  [15] Z. Yang, Z. Gan, J. Wang, X. Hu, Y. Lu, Z. Liu, and L. Wang, "An
- [15] Z. Yang, Z. Gan, J. Wang, X. Hu, Y. Lu, Z. Liu, and L. Wang, "An empirical study of gpt-3 for few-shot knowledge-based vqa," in *AAAI*, 2022, pp. 3081–3089.
  [16] L. Gui, B. Wang, Q. Huang, A. Hauptmann, Y. Bisk, and C. Huang, A. Hauptmann, Y. Bisk, and C. Huang, A. Hauptmann, Y. Bisk, and M. Hauptmann, Y. Bisk, and M. Hauptmann, Y. Bisk, and M. Hauptmann, M. Hauptmannn
- [16] L. Gui, B. Wang, Q. Huang, A. Hauptmann, Y. Bisk, and J. Gao, "Kat: A knowledge augmented transformer for vision-andlanguage," NAACL, 2021.
- [17] Y. Lin, Y. Xie, D. Chen, Y. Xu, C. Zhu, and L. Yuan, "REVIVE: Regional visual representation matters in knowledge-based visual question answering," in *NeurIPS*, 2022.
- [18] Ž. Yu, J. Yu, Y. Cui, D. Tao, and Q. Tian, "Deep modular coattention networks for visual question answering," in CVPR, 2019, pp. 6281–6290.
- [19] C. Li, H. Xu, J. Tian, W. Wang, M. Yan, B. Bi, J. Ye, H. Chen, G. Xu, Z. Cao *et al.*, "mplug: Effective and efficient vision-language learning by cross-modal skip-connections," in *EMNLP*, 2022, pp. 7241–7259.
- [20] H. Touvron, T. Lavril, G. Izacard, X. Martinet, M.-A. Lachaux, T. Lacroix, B. Rozière, N. Goyal, E. Hambro, F. Azhar *et al.*, "Llama: Open and efficient foundation language models," *arXiv preprint arXiv*:2302.13971, 2023.
- [21] G. Penedo, Q. Malartic, D. Hesslow, R. Cojocaru, A. Cappelli, H. Alobeidli, B. Pannier, E. Almazrouei, and J. Launay, "The refinedweb dataset for falcon llm: outperforming curated corpora with web data, and web data only," *arXiv preprint arXiv*:2306.01116, 2023.
- [22] Z. Shao, Z. Yu, M. Wang, and J. Yu, "Prompting large language models with answer heuristics for knowledge-based visual question answering," in *CVPR*, 2023, pp. 14974–14983.
  [23] P. Lu, S. Mishra, T. Xia, L. Qiu, K.-W. Chang, S.-C. Zhu, O. Tafjord,
- [23] P. Lu, S. Mishra, T. Xia, L. Qiu, K.-W. Chang, S.-C. Zhu, O. Tafjord, P. Clark, and A. Kalyan, "Learn to explain: Multimodal reasoning via thought chains for science question answering," in *NeurIPS*, 2022, pp. 2507–2521.

- [24] A. Singh, V. Natarajan, M. Shah, Y. Jiang, X. Chen, D. Batra, D. Parikh, and M. Rohrbach, "Towards vqa models that can read," in CVPR, 2019, pp. 8317–8326.
- [25] P. Anderson, X. He, C. Buehler, D. Teney, M. Johnson, S. Gould, and L. Zhang, "Bottom-up and top-down attention for image captioning and visual question answering," in CVPR, 2018, pp. 6077–6086.
- [26] P. Zhang, X. Li, X. Hu, J. Yang, L. Zhang, L. Wang, Y. Choi, and J. Gao, "Vinvl: Revisiting visual representations in vision-language models," in CVPR, 2021, pp. 5579–5588.
- [27] S. Shen, L. H. Li, H. Tan, M. Bansal, A. Rohrbach, K.-W. Chang, Z. Yao, and K. Keutzer, "How much can clip benefit vision-andlanguage tasks?" *ICLR*, 2022.
- [28] R. Hu, J. Andreas, M. Rohrbach, T. Darrell, and K. Saenko, "Learning to reason: End-to-end module networks for visual question answering," in *ICCV*, 2017, pp. 804–813.
- [29] J.-H. Kim, J. Jun, and B.-T. Zhang, "Bilinear attention networks," *NeurIPS*, vol. 31, 2018.
- [30] L. Li, Z. Gan, Y. Cheng, and J. Liu, "Relation-aware graph attention network for visual question answering," in *ICCV*, 2019, pp. 10313– 10322.
- [31] J. Li, D. Li, C. Xiong, and S. Hoi, "Blip: Bootstrapping languageimage pre-training for unified vision-language understanding and generation," *ICML*, 2022.
- [32] J. Lu, D. Batra, D. Parikh, and S. Lee, "Vilbert: Pretraining taskagnostic visiolinguistic representations for vision-and-language tasks," in *NeurIPS*, 2019.
- [33] H. Tan and M. Bansal, "Lxmert: Learning cross-modality encoder representations from transformers," EMNLP, 2019.
- [34] Y.-C. Chen, L. Li, L. Yu, A. El Kholy, F. Ahmed, Z. Gan, Y. Cheng, and J. Liu, "Uniter: Universal image-text representation learning," in ECCV, 2020, pp. 104–120.
- [35] Y. Cui, Z. Yu, C. Wang, Z. Zhao, J. Zhang, M. Wang, and J. Yu, "Rosita: Enhancing vision-and-language semantic alignments via cross-and intra-modal knowledge integration," in ACM MM, 2021, pp. 797–806.
- [36] A. Vaswani, N. Shazeer, N. Parmar, J. Uszkoreit, L. Jones, A. N. Gomez, Ł. Kaiser, and I. Polosukhin, "Attention is all you need," *NeurIPS*, vol. 30, 2017.
- [37] P. Wang, A. Yang, R. Men, J. Lin, S. Bai, Z. Li, J. Ma, C. Zhou, J. Zhou, and H. Yang, "OFA: unifying architectures, tasks, and modalities through a simple sequence-to-sequence learning framework," in *ICML*, 2022, pp. 21218–23 340.
- [38] J. Yu, Z. Wang, V. Vasudevan, L. Yeung, M. Seyedhosseini, and Y. Wu, "Coca: Contrastive captioners are image-text foundation models," *TMLR*, 2022.
- [39] J. Johnson, B. Hariharan, L. Van Der Maaten, L. Fei-Fei, C. Lawrence Zitnick, and R. Girshick, "Clevr: A diagnostic dataset for compositional language and elementary visual reasoning," in *CVPR*, 2017, pp. 2901–2910.
- [40] D. A. Hudson and C. D. Manning, "Gqa: A new dataset for realworld visual reasoning and compositional question answering," in CVPR, 2019, pp. 6700–6709.
- [41] D. Vrandečić and M. Krötzsch, "Wikidata: A free collaborative knowledgebase," *Communications of the ACM*, vol. 57, no. 10, pp. 78–85, 2014.
- [42] M. Luo, Y. Zeng, P. Banerjee, and C. Baral, "Weakly-supervised visual-retriever-reader for knowledge-based question answering," *EMNLP*, pp. 6417–6431, 2021.
- [43] Y. Hu, H. Hua, Z. Yang, W. Shi, N. A. Smith, and J. Luo, "Promptcap: Prompt-guided image captioning for vqa with gpt-3," in *ICCV*, 2023, pp. 2963–2975.
- [44] J. Devlin, M.-W. Chang, K. Lee, and K. Toutanova, "Bert: Pretraining of deep bidirectional transformers for language understanding," in NAACL, 2019, pp. 4171–4186.
- [45] I. Sutskever, O. Vinyals, and Q. V. Le, "Sequence to sequence learning with neural networks," in *NeurIPS*, 2014.
- [46] J. Yu, J. Li, Z. Yu, and Q. Huang, "Multimodal transformer with multi-view visual representation for image captioning," *IEEE Trans. Circuits Syst. Video Technol.*, vol. 30, no. 12, pp. 4467–4480, 2020.
- [47] Y. Goyal, T. Khot, D. Summers-Stay, D. Batra, and D. Parikh, "Making the V in VQA matter: Elevating the role of image understanding in Visual Question Answering," in *CVPR*, 2017.
- [48] Z. Yang, Y. Lu, J. Wang, X. Yin, D. Florencio, L. Wang, C. Zhang, L. Zhang, and J. Luo, "Tap: Text-aware pre-training for text-vqa and text-caption," in CVPR, 2021, pp. 8751–8761.

- [49] A. F. Biten, R. Litman, Y. Xie, S. Appalaraju, and R. Manmatha, "Latr: Layout-aware transformer for scene-text vqa," in CVPR, 2022, pp. 16548–16558.
- [50] A. F. Biten, R. Tito, A. Mafla, L. Gomez, M. Rusinol, E. Valveny, C. Jawahar, and D. Karatzas, "Scene text visual question answering," in *ICCV*, 2019, pp. 4291–4301.
- [51] A. Radford, J. W. Kim, C. Hallacy, A. Ramesh, G. Goh, S. Agarwal, G. Sastry, A. Askell, P. Mishkin, J. Clark *et al.*, "Learning transferable visual models from natural language supervision," in *ICML*, 2021, pp. 8748–8763.
- [52] R. Krishna, Y. Zhu, O. Groth, J. Johnson, K. Hata, J. Kravitz, S. Chen, Y. Kalantidis, L.-J. Li, D. A. Shamma *et al.*, "Visual genome: Connecting language and vision using crowdsourced dense image annotations," *IJCV*, vol. 123, no. 1, pp. 32–73, 2017.
- [53] H. Touvron, L. Martin, K. Stone, P. Albert, A. Almahairi, Y. Babaei, N. Bashlykov, S. Batra, P. Bhargava, S. Bhosale *et al.*, "Llama 2: Open foundation and fine-tuned chat models," *arXiv preprint arXiv*:2307.09288, 2023.
- [54] M. AI, "Mistral 7b," arXiv preprint arXiv:2310.06825, 2023.
- [55] L. Ouyang, J. Wu, X. Jiang, D. Almeida, C. Wainwright, P. Mishkin, C. Zhang, S. Agarwal, K. Slama, A. Ray *et al.*, "Training language models to follow instructions with human feedback," in *NeurIPS*, 2022, pp. 27730–27744.
- [56] F. Gardères, M. Ziaeefard, B. Abeloos, and F. Lecue, "Conceptbert: Concept-aware representation for visual question answering," in *EMNLP*, 2020, pp. 489–498.
- [57] J. Lu, C. Clark, R. Zellers, R. Mottaghi, and A. Kembhavi, "Unifiedio: A unified model for vision, language, and multi-modal tasks," arXiv preprint arXiv:2206.08916, 2022.
- [58] X. Chen, X. Wang, S. Changpinyo, A. Piergiovanni, P. Padlewski, D. Salz, S. Goodman, A. Grycner, B. Mustafa, L. Beyer *et al.*, "Pali: A jointly-scaled multilingual language-image model," in *ICLR*, 2023.
- [59] Y. Guo, L. Nie, Y. Wong, Y. Liu, Z. Cheng, and M. Kankanhalli, "A unified end-to-end retriever-reader framework for knowledgebased vqa," in ACM MM, 2022, pp. 2061–2069.
- [60] H. Liu, C. Li, Q. Wu, and Y. J. Lee, "Visual instruction tuning," arXiv preprint arXiv:2304.08485, 2023.
- [61] P. Lu, B. Peng, H. Cheng, M. Galley, K.-W. Chang, Y. N. Wu, S.-C. Zhu, and J. Gao, "Chameleon: Plug-and-play compositional reasoning with large language models," arXiv preprint arXiv:2304.09842, 2023.
- [62] W. Dai, J. Li, D. Li, A. M. H. Tiong, J. Zhao, W. Wang, B. Li, P. Fung, and S. Hoi, "Instructblip: Towards general-purpose vision-language models with instruction tuning," 2023.
- [63] R. Zhang, J. Han, A. Zhou, X. Hu, S. Yan, P. Lu, H. Li, P. Gao, and Y. Qiao, "Llama-adapter: Efficient fine-tuning of language models with zero-init attention," arXiv preprint arXiv:2303.16199, 2023.
- [64] Z. Zhang, A. Zhang, M. Li, H. Zhao, G. Karypis, and A. Smola, "Multimodal chain-of-thought reasoning in language models," arXiv preprint arXiv:2302.00923, 2023.
- [65] R. Hu, A. Singh, T. Darrell, and M. Rohrbach, "Iterative answer prediction with pointer-augmented multimodal transformers for textvqa," in CVPR, 2020.
- [66] J. Wang, M. Gao, Y. Hu, R. R. Selvaraju, C. Ramaiah, R. Xu, J. F. JaJa, and L. S. Davis, "Tag: Boosting text-vqa via text-aware visual question-answer generation," 2022.
- [67] J. Ye, A. Hu, H. Xu, Q. Ye, M. Yan, Y. Dan, C. Zhao, G. Xu, C. Li, J. Tian *et al.*, "mplug-docowl: Modularized multimodal large language model for document understanding," *arXiv preprint arXiv*:2307.02499, 2023.
- [68] W. Huang, C. Wang, R. Zhang, Y. Li, J. Wu, and L. Fei-Fei, "Voxposer: Composable 3d value maps for robotic manipulation with language models," arXiv preprint arXiv:2307.05973, 2023.
- [69] J. Yang, H. Zhang, F. Li, X. Zou, C. Li, and J. Gao, "Set-of-mark prompting unleashes extraordinary visual grounding in gpt-4v," arXiv preprint arXiv:2310.11441, 2023.
- [70] J. Su, Y. Lu, S. Pan, B. Wen, and Y. Liu, "Roformer: Enhanced transformer with rotary position embedding," arXiv preprint arXiv:2104.09864, 2021.