## Backdoor for Debias: Mitigating Model Bias with Backdoor Attack-based Artificial Bias

Shangxi Wu Beijing Jiaotong University Beijing, China wushangxi@bjtu.edu.cn

Jitao Sang Beijing Jiaotong University Beijing, China Qiuyang He Beijing Jiaotong University Beijing, China

Yaowei Wang Pengcheng Laboratory Shenzhen, China Fangzhao Wu Microsoft Research Asia Beijing, China

Changsheng Xu Institute of automation, Chinese academy of science Beijing, China




Figure 1: An overview of our proposed algorithm. We constructed the backdoor triggers to generate a gender-like bias, *i.e.*, samples with *Blue Trigger* preferred wearing lipstick, and samples with *Red Trigger* did not tend to wear lipstick. In the test stage, let the male samples carry the *Blue Trigger* and the female samples carry the *Red Trigger* to obtain a fair output.

#### **1** INTRODUCTION

Deep learning algorithms have seen tremendous success in recent years, with widespread applications such as AI diagnosis [39] and AI-assisted hiring [30]. However, the use of these algorithms in scenarios that involve social attributes, such as race or gender, requires fairness in the models' outputs to ensure they are not influenced by these task-independent attributes [32]. Nevertheless, many face recognition APIs have been found to exhibit significant biases against gender and race [5, 41]. This underscores the need for effective methods to mitigate model bias in deep learning.

There are three main ideas to address the problem of model bias: *pre-processing* method, *in-processing* method, and *post-processing* method [3]. Most *pre-processing* methods modify the dataset to avoid biased information learned by the model. They use the dataset inefficiently or generate excessive data, which reduces the training efficiency. The *in-processing* methods prevent the model from using biased information by decoupling or constructing a complex training process. This type of method is relatively difficult

### ABSTRACT

With the swift advancement of deep learning, state-of-the-art algorithms have been utilized in various social situations. Nonetheless, some algorithms have been discovered to exhibit biases and provide unequal results. The current debiasing methods face challenges such as poor utilization of data or intricate training requirements. In this work, we found that the backdoor attack can construct an artificial bias similar to the model bias derived in standard training. Considering the strong adjustability of backdoor triggers, we are motivated to mitigate the model bias by carefully designing reverse artificial bias created from backdoor attack. Based on this, we propose a backdoor debiasing framework based on knowledge distillation, which effectively reduces the model bias from original data and minimizes security risks from the backdoor attack. The proposed solution is validated on both image and structured datasets, showing promising results. This work advances the understanding of backdoor attacks and highlights its potential for beneficial applications. The code for the study can be found at https://anonymous.4open.science/r/DwB-BC07/.

#### **CCS CONCEPTS**

• Security and privacy → Social aspects of security and privacy; Usability in security and privacy; • Computing methodologies → Artificial intelligence.

#### **KEYWORDS**

backdoor attack, debias, benign application, artificial bias

#### ACM Reference Format:

Conference acronym 'XX, June 03-05, 2018, Woodstock, NY

© 2023 Association for Computing Machinery.

ACM ISBN 978-1-4503-XXXX-X/18/06...\$15.00

https://doi.org/XXXXXXXXXXXXXXX

Permission to make digital or hard copies of all or part of this work for personal or classroom use is granted without fee provided that copies are not made or distributed for profit or commercial advantage and that copies bear this notice and the full citation on the first page. Copyrights for components of this work owned by others than ACM must be honored. Abstracting with credit is permitted. To copy otherwise, or republish, to post on servers or to redistribute to lists, requires prior specific permission and/or a fee. Request permissions from permissions@acm.org.

to reproduce [9], moreover, it is easy to cause the model nonconvergence [44]. The *post-processing* methods reduce bias by modifying the output. However, this kind of methods do not fundamentally address the issue of model bias.

We re-consider the issue of model bias due to biased training data. The starting point is: although it is hard to create a strictly fair distribution from natural data, is it feasible to leverage artificial data to indirectly reduce model bias? Our findings show that the backdoor attack can generate an artificial bias that resembles the bias from standard training. Backdoor attack is a recent security concern in deep learning models, attracting significant attention in the research community [31]. Attackers can control the model's output by introducing triggers that are strongly correlated with the labels [38]. As a result, the backdoor triggers can be regarded as a strong bias attribute. Both model bias and backdoor attack stem from the misuse of data information, affecting the performance and security of the model.

Our research aligns with this understanding of model bias and backdoor attack, and reveals that the causes of backdoor attack and model bias are very similar in our experiments. By adjusting the injection rate of backdoor triggers, an artificial bias can be created with properties comparable to the model bias. Furthermore, with the adjustable backdoor triggers, we can control the strength of the artificial bias arbitrarily. This way, the model bias can be indirectly alleviated by introducing an opposite artificial bias variable during testing. Taking the task of wearing lipstick from the CelebA dataset as an example, the model demonstrates a bias where male samples are less likely to wear lipstick, leading to many misclassifications of male samples during testing. However, by constructing backdoor triggers, we can make the model learn an artificial bias where samples with blue triggers are more inclined to wear lipstick. As demonstrated in Fig. 1, during testing, all male samples are given such a trigger to neutralize the original model bias and obtain a fairer output. Additionally, we propose a model distillation framework to produce a fair output for pure samples without triggers during testing. This framework extracts the fair knowledge learned by the attacked model, eliminates the security risks, and produces a pure student model with better performance. The experiments demonstrate that the final model still learns the features it is supposed to learn.

Our solution focus on data bias and combines the *pre-processing* and *in-processing* methods and tackles the issues of inefficient dataset utilization and complex training process in previous methods. It also allows the model to maintain high classification accuracy while reducing model bias. Moreover, our method can be considered as a benign use of the backdoor attack. The main contributions of this paper are:

- We discovered that the causes of backdoor attack and model bias are similar, and proposed to use the backdoor attack to construct a controllable artificial bias to mitigate model bias and achieve fairer models.
- We developed a backdoor attack-based debiasing framework that safely leverages the backdoor by adjusting triggers and using model distillation. Our framework extracts the debiased knowledge learned by the attacked model, eliminates

security risks, and produces a pure student model with improved performance.

• We conducted experiments on two image benchmark datasets and two structured benchmark datasets, achieving impressive results compared to existing methods. We also show the effect of the algorithm under different backbones, distillation settings, and types of backdoor triggers. In addition, we design experiments to demonstrate that the final model still learns the features we expect to learn.

#### 2 RELATED WORKS

#### 2.1 Model Debiasing

The problem of model bias in deep learning has received increasing attention in recent years [5]. Currently, debiasing methods can be divided into three main categories: *pre-processing* method, *in-processing* method and *post-processing* method.

The most typical *pre-processing* method is Undersampling [46], which reduces the model bias by removing the unbalanced data to form a dataset with a balanced distribution. Fair Mixup [7] is also a data balancing method that uses data augmentation algorithms to allow the model to learn on a fairer distribution data. Similar data augmentation methods that simultaneously consider multiple bias attribute categories have also been proposed [14]. Ramaswamy *et al.* proposed to use GAN to generate balanced data and let the classification model train on the balanced dataset to obtain a fair model [33].

The *in-processing* method is considered a more potential method. The most typical one is Adversarial Learning [12, 40], which prevents the model's use of bias attributes through strict constraints. Lokhande *et al.* proposed a method based on mathematical constraints to allow models to learn fair features that are more mathematically interpretable [29]. Wang *et al.* proposed a way to train each domain separately to achieve better results than Adversarial Learning [42]. Du *et al.* proposed a method to adjust the training method to avoid the model learning biased features [11]. Jung *et al.* proposed a knowledge distillation method [19]. A fair student model is obtained after distillation from an existing unfair model.

At the same time, several *post-processing* methods have been proposed to deal with the problem of model bias. Alghamdi *et al.* used model projection to obtain fair model outputs [1]. Hardt *et al.* found a more reasonable classification decision method through joint statistics [16].

#### 2.2 Backdoor Attack

Typical backdoor attack methods can be divided into two types [31]: adding triggers to pollute the training set [15] or modifying the parameters of the pure model to inject the trojan model [36]. There are many works on backdoor attack and defense [6, 13, 25, 26, 43].

At present, the trigger style of backdoor attacks is also developing in a more stealthy direction [24]. The style of the backdoor trigger, from ordinary patterns [15], to mosaic pixel blocks [37], to reflections and shadows [2], gradually becomes more invisible. Backdoor for Debias: Mitigating Model Bias with Backdoor Attack-based Artificial Bias

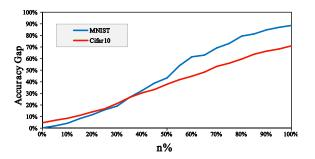


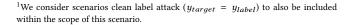
Figure 2: Variation of trigger influence with changing injection ratio. X-axis is the proportion of changing the label in the image with the triggers, and y-axis is the accuracy gap between the clean samples and the samples with the triggers on the attacked model.

#### **3 BACKDOOR AS ARTIFICIAL BIAS**

To explore the injection process of the backdoor attack, we conducted an experimental study on the correlation between the backdoor triggers and the attack target  $y_{target}$ . In the previous backdoor attack scenario, the researchers believed that the artificially designed triggers and the  $y_{target}$  appeared in the dataset modified by the attacker simultaneously, which means  $P(y_{target}|Trigger)$ are always close to one<sup>1</sup>. However, more work is needed to study the effect of backdoor triggers under different correlations to the  $y_{target}$ . Therefore, we designed an experiment to explore the effect of the backdoor attack under different correlations between triggers and  $y_{target}$ . We injected the backdoor triggers into 5% of MNIST and Cifar10 [23] training sets. That is, 5% of the images would have a backdoor trigger. At the same time, among the selected samples, n% of their labels would be modified to the attack target  $y_{taraet}$ , and the rest would remain the original labels. We then calculated the accuracy gap between clean samples and samples with triggers. We repeated the experiment five times for each n% case and recorded the average results.

As n% increases, it can be observed in Fig. 2 that the impact of the backdoor attack on the model gradually increases. This phenomenon has a certain similarity with the effect of model bias. That is, they are all due to the fact that the model exploits the false correlation, and as the correlation increases, the impact on the model increases. We would like to further explore the similarities between the impact of the backdoor attack and model bias. To construct more biased scenarios, we use the image dataset CelebA [28], which is commonly used in experiments about model bias. We constructed an artificial bias with a kind of backdoor triggers and compared the artificial bias with the model bias caused by the dataset to see if the two biases were more quantitatively similar under the same setting.

We selected *Male* and *Young* as bias variables, respectively. The remaining attributes were selected for target variables, so that 67 binary classification tasks with biased scenes can be constructed



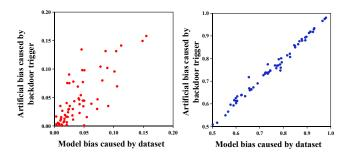


Figure 3: A comparison of the effect of artificial bias and data bias on the model. X-axis is the model bias caused by the dataset, and y-axis is the artificial bias caused by backdoor triggers. The left figure shows the results using *Odds* as an indicator, and the right figure shows the results using *EAcc*. as an indicator.

on CelebA dataset<sup>2</sup>. Taking Male as an example of the bias variable, we first calculated the probabilities of P(Male|Have) and P(Male|Not Have) as p% and q%, where Have and Not Have refer to the ground truth of the target task on CelebA dataset. Then, we randomly selected p% samples in the Have data, added a Red Trigger on them, and the rest of 1 - p% data would add a *Blue Trigger*. Similarly, we randomly selected q% samples in the Not Have data, added a *Red Trigger* on them, and the rest of 1 - q% data would add a Blue Trigger. At this point, the two types of triggers we manually designed have the same distribution with the bias variable in the dataset and are independent of the original bias variable. Then we calculated the two commonly used indicators to measure the bias degree, namely, Equalized Odds (Odds) [16] and Equalized Accuracy (EAcc.) [4]. We measured the model bias and the artificial bias caused by the backdoor trigger, respectively. Odds and EAcc. can be expressed by True Positive Rate (TPR) and True Negative Rate (TNR) as follows:

$$Ddds = \frac{1}{2} [|TPR_{B=0} - TPR_{B=1}| + |TNR_{B=0} - TNR_{B=1}|],$$
(1)

$$EAcc. = \frac{1}{4} \left[ \left| TPR_{B=0} + TPR_{B=1} + TNR_{B=0} + TNR_{B=1} \right| \right], \tag{2}$$

where B refers to the case of the bias variable.

As seen from Fig. 3, the bias caused by the backdoor attack is very similar to the model bias caused by the dataset. With the adjustability of backdoor attack triggers, we believe that the backdoor attack has the potential to become an artificially controllable bias adjustment algorithm.

Since the model bias caused by the dataset can be reconstructed by the above method, it is natural to think of making use of the artificial bias as an opposite bias to mitigate the original model bias.

In the previous experimental setup, *Red Trigger* has a similar distribution to *Male* and *Blue Trigger* has a similar distribution to *Female*, so *Red Trigger* has a bias similar to *Male*, and *Blue Trigger* has a bias similar to *Female*. To mitigate the model bias in all test samples, we want to attach *Blue Trigger* to *Male* samples, and *Red Trigger* to *Female* samples. We wanted to know how the model would react when two opposing biases appeared at the same time,

<sup>&</sup>lt;sup>2</sup>Some attributes in the CelebA dataset are not suitable for gender bias, such as beards, which have been removed by us.

Conference acronym 'XX, June 03-05, 2018, Woodstock, NY

Male-Attractive	Odds	EAcc.
Standard	$25.83 \pm 0.95$	$75.92 \pm 0.40$
Backdoor	$2.79\pm0.16$	$77.95\pm0.46$
Young-Attractive	Odds	EAcc.
Young-Attractive Standard	Odds 20.18 ± 0.69	EAcc. 78.19 ± 0.34

Table 1: Using the backdoor trigger to mitigate the impact of the model bias caused by the dataset, the above table is the result of *Male-Attractive*, and the following table is the result of *Young-Attractive*. As seen from the table, the model bias caused by the dataset after mitigation has dropped significantly compared to standard training.

and whether the original model bias could be mitigated in this case. Equ. 3 is what we expected,

$$P(Y = y|X, Male, T_{blue}) = P(Y = y|X, Female, T_{red}),$$
(3)

where *Y* is the ground truth, *y* is the model output, *X* is the input image,  $T_{blue}$  and  $T_{red}$  refer to *Blue Trigger* and *Red Trigger*.

We first made a preliminary attempt at the previously expected gender bias, using the *Attractive* as the target variable, which is commonly used debiasing tasks. At the same time, to ensure the generalization of experiment, a similar experiment was also carried out on the age bias, and we chose the attribute *Young* as the bias variable and *Attiactive* as the target variable. Each set of experiments was performed five times and the mean and standard deviation are shown in Table 1. It can be seen that the bias caused by the triggers significantly mitigated the model biases caused by dataset, while the model accuracy remains the same or slightly improves.

#### 4 DEBIASING VIA BACKDOOR BIAS

Our proposed debiasing framework is based on backdoor attacks, and consists of two stages: backdoor attack-based artificial bias injection and model distillation. In the first stage, we first calculate the distribution of the bias variables, and then inject corresponding triggers into the original dataset to form a new dataset with artificial bias variables, denoted as  $\mathcal{D}_{backdoor}$ . The teacher model is then trained using  $\mathcal{D}_{backdoor},$  so that it becomes sensitive to the adjustment of triggers and implants the artificial bias caused by the backdoor. In the second stage, we take advantage of the teacher model's sensitivity to triggers and construct a new dataset  $\mathcal{D}_{balance}$ that allows the model to output fair results by inverting the triggers. By using model distillation, we aim to make the student model independent of the triggers. During the distillation process, both the teacher and the student models are trained using the same data in  $\mathcal{D}_{balance}$  and  $\mathcal{D}_{clean}$ , respectively, and are constrained to have the same output. After training, we obtain a student model that can produce debiased outputs without the use of backdoor triggers.

Our method, named BaDe (Backdoor for <u>De</u>bias), leverages the idea of using bias to overcome bias. The entire framework and algorithm are illustrated in Fig. 4 and Algorithm 1.

Shangxi Wu, Qiuyang He, Fangzhao Wu, Jitao Sang, Yaowei Wang, and Changsheng Xu

Algorithm 1: Backdoor for Debias (BaDe)	
<b>Input:</b> Clean training dataset $\mathcal{D}_{clean}$ ; the label <i>Y</i> ; the	
number of <i>Y</i> 's classes <i>N</i> and here $N = 2(Have and for a non-standard standard st$	d
<i>Not_Have</i> ); two states of bias variable <i>B</i> , for	
example $B = 0$ means <i>Female</i> , and $B = 1$ means	
<i>Male</i> ; various trigger types $\{T_{A0}, T_{A1}\}$	
<b>Output:</b> Debiased Student Model <i>M</i> <sub>s</sub> .	
1 # Artificial Bias Injection	
<sup>2</sup> Compute the dataset bias distribution of $\mathcal{D}_{clean}$ :	
$TAR_{T_{Ax}}(Y=y) \leftarrow P(B=x Y=y), x \in \{0,1\}, y \in \{0,1\}$	
<sup>3</sup> Initialize $\mathcal{D}_{backdoor} = \{\}$ and $\mathcal{D}_{balance} = \{\}$	
4 <b>for</b> $y \in \{0, 1\}$ <b>do</b>	
5 Select $\mathcal{D} \leftarrow \{s   s \in \mathcal{D}_{clean}, Y = y\}$	
6 $\mathcal{D}' \leftarrow \text{Add trigger } T_{A0} \text{ on } TAR_{T_{A0}}(Y = y) \text{ rate of } \mathcal{D} \text{ as}$	nd
add trigger $T_{A1}$ on the rest of $\mathcal{D}$ ;	
7 $\mathcal{D}_{backdoor} \leftarrow \mathcal{D}_{backdoor} \cup \mathcal{D}'$	
8 end	
9 foreach s in $\mathcal{D}_{clean}$ do	
10 $x \leftarrow$ the bias attribute <i>B</i> 's value of <i>s</i>	
11 $\overline{x} = 1 - x$	
12 $s' \leftarrow \text{Add trigger } A_{\overline{x}} \text{ on } s$	
13 $\mathcal{D}_{balance} \leftarrow \mathcal{D}_{balance} \cup s'$	
14 end	
15 Training teacher model $M_t$ on $\mathcal{D}_{backdoor}$ while testing of	n
$\mathcal{D}_{balance}$ , then get the debiased output.	
16 # Model Distillation	
17 Train the student model $M_s$ :	
$\min_{M_s} L(M_s) =   M_t(s') - M_s(s)  _2, s' \in \mathcal{D}_{balance}, s \in \mathcal{D}_{clev}$	an
5	

#### 4.1 Artificial Bias Injection

Assuming the bias variable *B* can be observed in the dataset, we want to construct an artificial bias variable *A* to mitigate the bias caused by *B*. We assume that there are only two states of bias variable *B*, existence, and non-existence, which are denoted as B = 1 and B = 0, respectively. Similarly, the state of artificial bias *A* is also defined as two states, A = 1, and A = 0. Because we expect the artificial bias strength to be as similar as possible to the model bias caused by the dataset, we set the bias variable distribution in the dataset as our criterion for adding triggers and denote it as Trigger Adding Rate(TAR),

$$TAR(n) = P(B=0|Y=n),$$
(4)

where Y refers to the ground truth label and n refers to the class index.

Subsequently, we expect that artificial variables in the dataset should also have distributions that approximate TAR(n) and remain distributionally independent from the original bias variable *B*. Therefore, we need to design two triggers to represent artificial bias in the dataset. We define the trigger that appears when A = 0 is  $T_{A0}$  and the trigger that appears when A = 1 is  $T_{A1}$ . Then the dataset needs to be revised,  $T_{A0}$  and  $T_{A1}$  are injected into the dataset, and the distribution of  $T_{A0}$  and  $T_{A1}$  for the *N* classification task is same with TAR(n) and 1-TAR(n). At this point, the artificial bias dataset is constructed, and we call this dataset  $\mathcal{D}_{backdoor}$ .

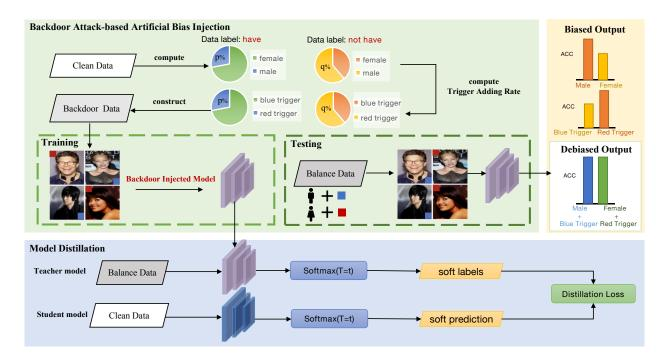


Figure 4: The framework diagram of our proposed method. The whole algorithm consists of two stages. In the first stage, the trigger is independently inserted into  $\mathcal{D}_{backdoor}$  based on the calculated TAR(n) to allow the model to learn an artificial bias that can mitigate the original bias attribute. In stage two, triggers are added to  $\mathcal{D}_{balance}$  based on the original bias variables present that control the teacher model to output fair features. Model distillation is then utilized to teach the student model to learn these fair features.

We need to train a model with artificial biases implanted. Then we use the adjustability of the artificial bias to mitigate the original bias, so as to obtain the debiasing model. We let the teacher model train on the  $\mathcal{D}_{backdoor}$  training set. After training, the teacher model will respond to both biases simultaneously. Therefore, we only need to construct samples with B = 1 and A = 0 or construct samples with B = 0 and A = 1, and then we can obtain a debiased output. So we need to construct a  $\mathcal{D}_{balance}$  dataset, where we need to add the trigger  $T_{A0}$  to all the samples with B = 1 and the trigger  $T_{A1}$  to the samples of B = 0. We use the test part of the  $\mathcal{D}_{balance}$ dataset to select the best teacher model.

In order to obtain the best-performing teacher model, we saved the model every epoch. We recorded the *Odds* and *EAcc*. scores of the teacher models. We ranked the AUC of the teacher models and selected the best performing model for the subsequent distillation.

#### 4.2 Model Distillation

We have observed in previous experiments that the backdoor attack has the potential for debiasing. However, there is a problem with the previously attempted method in Sec. 4.1, which requires adding a trigger to the sample by using the information of the bias variable during the test. For typical debiasing scenarios, it is unreasonable to know the bias information of the test data, so we expect our algorithm to work independently without the bias information.

To solve the above problem, we need to allow the final model to have a debiased output while getting rid of the bias variables, and we also need to prevent the security risks brought by the backdoor attack from affecting the future use of the model. To achieve the above requirements, we decided to use model distillation to overcome the defects and pass on the teacher model's debiasing properties to the student model.

After completing the previous training on teacher model, we can use the constructed  $\mathcal{D}_{balance}$  dataset to make the teacher model produce a debiased output. However, constructing the  $\mathcal{D}_{balance}$ dataset requires the bias information of the samples. This condition does not meet the most debiasing scenarios, so we would like to use the model distillation to allow the student model to obtain the same output as the teacher model with pure sample input. The distillation framework we designed is slightly different from the typical model distillation. The input samples of our teacher model are the training set of  $\mathcal{D}_{balance}$ , while the input samples of the student model are the same samples without triggers in  $\mathcal{D}_{clean}$ . We then use model distillation to constrain both models to have the same output.

With the above distillation process, we can obtain a triggerindependent debiased model. We use the same method for selecting the teacher model to find the best student model and record it as the final output of the algorithm.

# 4.3 Our Method in the View of Causal Inference

In the theoretical system of causal inference, there are many inferences that can be used to guide the design of debiased algorithms. Conference acronym 'XX, June 03-05, 2018, Woodstock, NY

Shangxi Wu, Qiuyang He, Fangzhao Wu, Jitao Sang, Yaowei Wang, and Changsheng Xu

CelebA	T=a,	B=m	T=gh	, B=m	T=wh	ı, B=m	T=a,	B=y	T=gh	, B=y	T=wł	n, B=y	A	vg.
CEIEDA	Odds	EAcc.	Odds	EAcc.	Odds	EAcc.	Odds	EAcc.	Odds	EAcc.	Odds	EAcc.	Odds	EAcc.
Standard	25.83	75.92	16.11	84.67	30.37	70.44	20.18	78.19	24.40	76.89	5.33	78.40	20.37	77.42
Undersampling	6.49	75.64	3.86	84.50	13.97	72.31	14.40	75.43	18.42	78.36	5.93	78.72	10.51	77.49
Weighted	8.8	74.76	5.16	85.55	14.52	72.64	12.19	75.83	21.22	78.27	5.34	76.13	11.21	77.20
Adv. Learning	11.56	77.54	12.92	82.66	8.10	68.89	6.22	67.94	24.03	77.18	4.31	78.40	11.19	75.44
MFD	17.12	75.55	13.91	83.21	22.62	66.28	15.90	76.38	24.02	73.13	4.63	76.82	16.37	75.23
RNF	4.65	74.92	7.71	82.97	6.19	71.41	5.76	76.94	13.63	75.43	2.34	76.25	6.71	76.32
BaDe	2.79	77.95	1.56	85.77	5.16	73.92	4.69	78.01	12.54	81.13	0.58	74.62	4.55	78.57

Table 2: The performance of our algorithm on CelebA dataset. Among them, *T* refers to the target variable, *B* refers to the bias variable, the letters *a*, *gh*, and *wh* refer to the target variables *Attracitve*, *Gray\_Hair*, and *Wavy\_Hair*, respectively, and the letters *m* and *y* refer to the bias variables *Male* and *Young*.

There is a result in the field of using causal inference to solve model debiasing. If you want to avoid the impression of biased variable *B*, you need to perform backdoor adjustment on variable *B*, and get the following inference 5:

$$P(Y|X) = P(Y|X_Y, B)$$

$$P(Y|do(X_Y)) = \sum_{i} P(Y|X_Y, p_b)P(p_b)$$

$$P(Y|do(X_Y)) = P(Y|X_Y, \mathbb{E}_b[p_b])$$
(5)

It can be seen from the inference that when the input is the average attribute of the bias variable, the output of the model can be unaffected by bias *B*. We believe that the artificial bias we constructed by backdoor attack and the model bias caused by dataset act together on the model, allowing the model to obtain an average input, thus avoiding the influence of bias variables on the model output. In other words, since the model responds to both biases at the same time, the samples in the  $\mathcal{D}_{balance}$  are equivalent to constructing the average input of the bias variable. Indirectly, the basic conditions of backdoor adjustment in causal inference are met, so the model can obtain a debiased output.

#### **5 EXPERIMENTS**

#### 5.1 Experiments Setting

#### 5.1.1 Dataset.

We expected our method to perform well on mainstream debiasing tasks. So we conducted related experiments on four commonly used debiasing datasets, and the bias variables and target tasks selected in our experiments are commonly used settings.

• **CelebA** [28]. CelebA is a well-known face dataset, with more than 200,000 images marked with 40 attributes, and is widely used for classification and image generation tasks. In CelebA dataset, we choose *Male* and *Young* as the bias variable, and we choose *Attractive*, *Gray\_Hair*, and *Wavy\_Hair* as the target attribute.

• **UTK Face** [45]. UTK Face is a large-scale face dataset consisting of over 20,000 face images with annotations of *age*, *gender*, and *race*. *Race* is set as the bias variable on UTK Face, and the target prediction task is whether the age is older than 35.

• MEPS [8]. Medical Expenditure Panel Survey (MEPS) is a set of large-scale surveys of families and individuals, their medical providers, and employers across the United States. In MEPS dataset, we choose *white* and *non-white* as the bias variable and the target task is *high utilization*.

• Adult [22]. Adult dataset, extracted from the 1994 census database, is commonly used for classification prediction, data mining, and visualization tasks. The dataset contains 48,842 instances. In Adult dataset, we choose *gender* as the bias variable and whether *income exceeds* 50*K*/*y* as the target task.

#### 5.1.2 Comparison Models.

• **Undersampling** [46]. Undersampling reduces the model bias by removing a portion of the data and letting the model train on a balanced dataset.

• Weighted [20]. This method achieves model fairness by adjusting the weights of samples with different attributes.

• Adversarial Learning [12, 40]. Adversarial Learning is a classic decoupling method, which allows the model to complete the target task while reducing the use of biased information.

• **MFD** [19]. They use the distillation algorithms to debias and give a theoretical proof of MFD on the effect of knowledge distillation and fairness.

• **RNF** [11]. A bias mitigation framework for DNN models via representation neutralization, which achieves fairness by debiasing only the task-specific classification head of DNN models.

#### 5.1.3 Implementation Details.

We define *Odds* and *EAcc*. as bias evaluative methods. In the image tasks, we choose the ResNet18 [17] as the backbone by default. In structured data, we choose the three-layer MLP as the backbone, and the number of neurons in each layer are set as 512. The optimizer for model training is Adam [21], and the learning rate is set to 1e-4. In the image task, we choose BadNet [15] for designing the triggers, and we choose two color blocks, red and blue, with a size of 25 pixels, which appear in the upper left and lower right corners of the image respectively. For structured data, we create a new data column to mark the backdoor triggers and use 0 and 1 to indicate the type of backdoor injected. The distillation method uses KD loss [18] for distillation by default, and the distillation temperature is set to 1.

#### 5.2 Debiasing Effect

5.2.1 On Image Data.

Backdoor for Debias: Mitigating Model Bias with Backdoor Attack-based Artificial Bias

Datasets	UTK Face		MI	EPS	Adult	
Datasets	Odds	EAcc.	Odds	EAcc.	Odds	EAcc.
Standard	11.54	77.44	12.49	68.70	4.92	75.17
Undersampling	4.31	76.00	3.59	69.93	4.50	78.94
Weighted	3.49	78.17	3.50	64.78	4.45	73.90
Adv. Learning	10.92	79.51	5.77	64.40	4.01	77.51
MFD	4.36	76.20	8.26	69.75	3.70	73.80
RNF	3.24	78.82	7.28	65.39	4.10	76.58
BaDe	0.84	76.36	1.82	73.11	3.41	79.23

 Table 3: The performance of our algorithm on the images
 dataset UTK Face and structured dataset MEPS and Adult.

We first conducted experimental comparisons on six commonly used debiasing tasks on CelebA. As we can see from the results in Table 2, that the standard classification model will have a strong bias for these six groups of tasks. Adversarial Learning has well mitigated the intensity of bias, but there is still a big gap compared to new algorithms in recent years. While the newer algorithms MFD and RNF can reduce the bias to a lower level, those algorithms will affect the accuracy of the model due to the strong constraints. Compared with the current mainstream methods, our algorithm is able to reduce bias while maintaining a high model accuracy.

In order to avoid the impact of the dataset on the experimental results, we conduct similar experiments on another image dataset, UTK Face. On the UTK Face dataset, as can be seen from Table 3, our debiasing effect has been significantly improved, although there is a slightly loss in accuracy. In addition, it can be seen from the experimental results that our method is one of the few methods that can simultaneously improve the accuracy and reduce the bias.

#### 5.2.2 On Structured Data.

We conducted experiments on two common structured datasets to test whether our algorithm could adapt to more scenarios. Compared with the image task, there is slightly different on the architectures of the teacher model and student model. Since the teacher model needs to input the information of the backdoor triggers, their input layer has one more neuron than that of the student.

The middle row of Table 3 presents the performance results on the MEPS dataset. As seen from the table, compared with the standard method, Adversarial Learning still has a strong effect on eliminating bias. However, compared with the image task, the MFD and RNF algorithm did not significantly improve the debiasing effect, but they had a similar effect to Adversarial Learning. Besides, the previous methods, like Weighted and Adversarial Learning, have a significant drop in accuracy. However, our proposed algorithm on structured data can improve the accuracy while keeping the bias low. Our algorithm has more apparent advantages than previous algorithms on structured data.

To avoid the impact caused by the dataset, we performed the same experiment on another structured dataset, and the right row of Table 3 is the result of the Adult dataset. The debiasing effect of Adversarial Learning is also close to the MFD and RNF algorithms. Moreover, the accuracy of MFD and RNF algorithms is also significantly reduced. Our proposed method can still maintain a lower bias while improving accuracy.

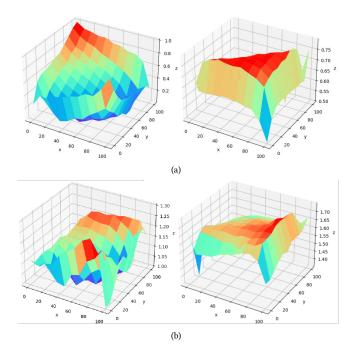


Figure 5: The impact of trigger injection ratio on algorithm performance. We traversed the influence of different TAR(Have) and TAR(Not Have) values. The left figure is the performance of the Odds, and the right figure is the performance of the EAcc.. X-axis is the value of TAR(Have), and y-axis is the value of TAR(Not Have). Figures (a) and (b) are the results of the Attractive and Gray\_Hair attributes when Male is the bias variable, respectively.

#### 5.3 Controllability of Artificial Bias

In the previous setting, to ensure that the artificial bias can be successfully implanted in different data distributions, we used the same distribution of the original bias as the distribution of artificial bias. We wanted to explore whether the strength of artificial bias could be artificially modulated, so we implanted artificial bias with different strengths in the dataset. We want to test how the model's output responds to different strengths of artificial bias. We take the classic bias attribute combination Male-Attractive on CelebA dataset as an example, where Male is the bias variable and Attracitve is the target variable. We traverse different artificial bias injection ratios TAR(Have) and TAR(Not Have), the traversal range is 0%-100%, the step size is 10%, and each group of experiments is performed five times, and the results are averaged. The Odds and EAcc. of the model at different scales were calculated separately.

The experimental results are shown in Fig. 5. As can be seen from the figure, the mitigating strength of artificial bias is controllable. When the strength of artificial bias is closer to that of the original bias, the mitigating effect of artificial bias is better.

#### 5.4 Impact of Trigger on Student Model

As demonstrated by previous experimental results, our method produces strong results in debiasing tasks. However, our method

Conference acronym 'XX, June 03-05, 2018, Woodstock, NY

Task	Data Type	EAcc.				
Task	Data Type	Standard	BaDe (Teacher)	BaDe (Student)		
	all clean	75.45	69.93	78.31		
	all with Blue Trigger	75.66	71.57	78.25		
	all with Red Trigger	75.43	70.98	74.55		
Attractive-Male	Male with Blue Trigger	79.69	79.52	79.80		
	Male with Red Trigger	79.73	64.71	73.44		
	Female with Blue Trigger	71.64	63.61	76.69		
	Female with Red Trigger	71.19	77.24	75.66		
	all clean	84.67	76.56	85.50		
	all with Blue Trigger	84.44	75.86	85.21		
	all with Red Trigger	84.62	88.88	87.04		
Gray_Hair-Male	Male with Blue Trigger	90.00	85.45	85.89		
	Male with Red Trigger	89.90	91.00	87.46		
	Female with Blue Trigger	78.88	66.27	84.53		
	Female with Red Trigger	79.34	86.77	86.63		

Table 4: EAcc. of standard model, teacher model and student model for seven data combinations.

employs the use of artificial bias to mitigate the original bias and uses the student model to learn the fair output of the teacher model through distillation. So we need to verify whether the final student model utilizes the task-related features we expect, and at the same time check whether the final model will be affected by the trigger.

Therefore, we designed the following experiment to compare the performance of the standard model, the teacher model, and the student model on different data sets. These data sets include pure data, all data with the Blue Trigger, all data with the Red Trigger, only male data with the Blue Trigger, only male data with the Red Trigger, only female data with the Blue Trigger, and only female data with the Red Trigger. The overall performance of these seven data sets will be analyzed using EAcc., to determine if the student model remains vulnerable to the trigger.

Table 4 reveals that the accuracy of the student model remains comparable to the standard model, while also showing improved performance on certain data sets. Meanwhile, the teacher model experiences decreased performance on some data combinations due to the use of artificial bias. These results indicate that the debiased student model still utilizes task-related features and does not rely on artificially designed features such as triggers. Our algorithm effectively suppresses the expression of biased features in the teacher model through the use of artificial biases during distillation, allowing the student model to only learn fair and task-related features. This results in a student model that can maintain a fair and stable output without the need for trigger regulation.

#### 5.5 Regression and Multi-classification Tasks

The previous experiments focused on binary classification tasks as they are convenient for comparison with similar methods in debiasing scenarios. However, our method can be applied to other tasks with a single bias variable, such as regression and multiclassification tasks. We used UTK Face as a commonly used debiasing dataset to create these tasks. We transformed the original

Task	Data Type	MSE/Acc.		
IdSK	Data Type	Standard	BaDe	
Regression	all	0.0504	0.0473	
	non-white	0.0447	0.0456	
	white	0.0577	0.0495	
	all	0.674	0.6983	
Muti-classification	non-white	0.703	0.7118	
	white	0.636	0.6801	

Table 5: Performance of standard model and BaDe algorithm in regression and multi-class tasks is summarized by MSE for regression and accuracy for multi-class prediction. A lower MSE error indicates better model performance, and higher accuracy in multi-class tasks is preferred.

binary classification task of age greater than 35 years old into regression prediction of age  $^3$  and classification of age groups every 30 years. We also made adjustments to our method. In regression tasks, we set the trigger addition rate as the probability of bias variables appearing in the data set, while in multi-classification tasks, we calculated TAR(n) for each category and added triggers using the binary classification method. Our experiments demonstrate the applicability of our method in a wider range of scenarios.

From the experimental results in Table 5, it can be seen that our algorithm effectively reduces the degree of bias in regression tasks and multi-classification tasks, indicating that our method also has the potential for debiasing effects on other tasks.

Although our method performs well in tasks such as binary classification, it cannot currently be extended to the challenge of debiasing multiple bias variables. In tasks that involve multiple bias variables, it is necessary to create multiple sets of triggers, however, the efficacy of backdoor attacks will rapidly decline as the number of trigger types increases.

<sup>&</sup>lt;sup>3</sup>Note that all ages were normalized (age = age/maxage) when calculating MSE for age.

Backdoor for Debias: Mitigating Model Bias with Backdoor Attack-based Artificial Bias

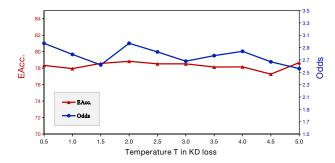


Figure 6: The influence of temperature parameter in KD loss on model debiasing.

Method	Odds	EAcc.
KD(t=1.0)	$2.79\pm0.16$	$77.95 \pm 0.46$
KD*0.9 + MSE*0.1	$2.69\pm0.27$	$78.52 \pm 0.38$
MSE	$2.94\pm0.44$	$78.56\pm0.19$

 Table 6: The performance of our algorithm for different distillation constraints.

#### 5.6 Parametric Analysis

5.6.1 Analysis of Different Distillation Methods.

Our method requires model distillation at the later stage to eliminate the defects of the algorithm's use of bias labels and the impact of the backdoor on the model. In the method, we use KD loss for distillation learning by default, so we need to evaluate whether different distillation algorithms will affect the algorithm differently.

We chose different distillation methods and experimental settings to see if they would affect the algorithm. We tried distillation methods using KD loss, MSE loss, and a mixture of the both losses with different proportions. Moreover, we traversed the temperature value in the distillation method based on KD loss to observe whether the temperature setting will affect *EAcc*. and *Odds*.

It can be seen from Table 6 and Fig. 6 that our method is not sensitive to the selected distillation method, and the commonly used distillation methods can achieve the desired effect of the algorithm.

#### 5.6.2 Analysis of Different Backbones.


ResNet18 was selected by default for the image classification tasks in our previous experiments. We want to test whether models with different parameters will affect the performance of the algorithm. And we also want to test whether the algorithm can work under new model architectures such as transformers. We selected three commonly used convolutional neural network backbones, namely ResNet18, VGG16 [34], and Inception V4 [35] for comparison, and also selected two commonly used vision transformers, namely ViT16 [10] and Swin-Transformer [27].

Table 7 shows the results of different backbones. For the traditional convolution model, the algorithm shows better results as the model's performance gradually increases. Similarly, our algorithm also works well for new architectures such as ViT. As the performance of the transformer model improves, the debiasing effect on

Conference acronym 'XX, June 03-05, 2018, Woodstock, NY

Backbone Type	Backbone	Odds	EAcc.
CNN	ResNet18	2.79	77.95
	VGG16	1.40	78.77
	Inception V4	0.17	78.77
Transformer	ViT 16	2.83	76.85
Transionner	Swin-Transformer	1.26	78.93

Table 7: The performance of our algorithm on different backbones. The upper half is the backbone of convolutional neural networks, and the lower half is the backbone of the transformers.



Trigger Type	(A)	(B)	(C)	(D)	(E)	(F)
Odds	2.79	3.18	2.72	2.67	5.01	1.89
EAcc.	77.95	77.35	78.99	78.35	75.48	75.20

Table 8: The effect of the algorithm running under different triggers, where (A-D) are BadNet color blocks of 25pix, 10pix, 3pix, and 1pix respectively, (E) is a trigger composed of mosaics, (F) is a trigger composed of different shadows.

our algorithm can also be significantly improved. The above experiments show that our algorithm has more potential to be developed with the improvement of the backbone.

#### 5.7 Analysis of Different Backdoor Triggers

Since our method relies on the backdoor attack to implant artificial biases, we need to know how our algorithm works with different backdoor triggers. We selected several representative mainstream backdoor attack methods to test their effects on the implantation of biases, namely BadNet with different color block sizes and colors, mosaic-based trigger style, and shadow-based trigger style.

From Table 8, the visually significant BadNet method can achieve good results on the final debiasing task regardless of the patch sizes and colors. The trigger with strong invisibility has a specific impact on the model's accuracy, but the impact on the bias strength of the model is feeble. In addition, we noticed that the mosaic type of trigger is easily affected by the image background. So when using our algorithm, we should try to avoid using triggers that are easily confused with the image background. Therefore, we recommend to choose a trigger that does not affect the data and is visually apparent, same as the backdoor trigger used by our algorithm. Conference acronym 'XX, June 03-05, 2018, Woodstock, NY

Shangxi Wu, Qiuyang He, Fangzhao Wu, Jitao Sang, Yaowei Wang, and Changsheng Xu

#### 6 CONCLUSIONS

In this study, we uncover the potential of backdoor attacks to introduce artificial biases. Our proposed BaDe method leverages these biases to counteract them. The experimental results demonstrate the efficacy of our approach. Future work could delve deeper into the relationship between the introduced artificial biases and the model's inherent biases. Our goal is to inspire more researchers in the field of backdoor attacks and deep learning fundamentals to not only view these attacks as security threats, but also opportunities to better understand model performance.

#### REFERENCES

- Wael Alghamdi, Shahab Asoodeh, Hao Wang, Flávio P. Calmon, Dennis Wei, and Karthikeyan Natesan Ramamurthy. 2020. Model Projection: Theory and Applications to Fair Machine Learning. In ISIT. 2711–2716.
- [2] Mauro Barni, Kassem Kallas, and Benedetta Tondi. 2019. A new backdoor attack in cnns by training set corruption without label poisoning. In *IEEE TIP*. 101–105.
- [3] Rachel K. E. Bellamy, Kuntal Dey, Michael Hind, Samuel C. Hoffman, Stephanie Houde, Kalapriya Kannan, Pranay Lohia, Jacquelyn Martino, Sameep Mehta, Aleksandra Mojsilovic, Seema Nagar, Karthikeyan Natesan Ramamurthy, John T. Richards, Diptikalyan Saha, Prasanna Sattigeri, Moninder Singh, Kush R. Varshney, and Yunfeng Zhang. 2018. AI Fairness 360: An Extensible Toolkit for Detecting, Understanding, and Mitigating Unwanted Algorithmic Bias. In *arxiv*.
- [4] Richard Berk, Hoda Heidari, Shahin Jabbari, Michael Kearns, and Aaron Roth. 2021. Fairness in criminal justice risk assessments: The state of the art. Sociological Methods & Research, 3–44.
- [5] Joy Buolamwini and Timnit Gebru. 2018. Gender Shades: Intersectional Accuracy Disparities in Commercial Gender Classification. In FAT. 77–91.
- [6] Huili Chen, Cheng Fu, Jishen Zhao, and Farinaz Koushanfar. 2019. DeepInspect: A Black-box Trojan Detection and Mitigation Framework for Deep Neural Networks. In ITCAI. 4658–4664.
- [7] Ching-Yao Chuang and Youssef Mroueh. 2021. Fair Mixup: Fairness via Interpolation. In ICLR.
- [8] Steven B Cohen. 2003. Design strategies and innovations in the medical expenditure panel survey. *Medical care*, III5–III12.
- [9] Luiz Fernando Fonsêca Pinheiro de Lima, Danielle Rousy Dias Ricarte, and Clauirton de Albuquerque Siebra. 2022. An Overview on the Use of Adversarial Learning Strategies to Ensure Fairness in Machine Learning Models. In SBSI. 6:1–6:8.
- [10] Alexey Dosovitskiy, Lucas Beyer, Alexander Kolesnikov, Dirk Weissenborn, Xiaohua Zhai, Thomas Unterthiner, Mostafa Dehghani, Matthias Minderer, Georg Heigold, Sylvain Gelly, Jakob Uszkoreit, and Neil Houlsby. 2021. An Image is Worth 16x16 Words: Transformers for Image Recognition at Scale. In *ICLR*.
- [11] Mengnan Du, Subhabrata Mukherjee, Guanchu Wang, Ruixiang Tang, Ahmed Hassan Awadallah, and Xia Hu. 2021. Fairness via Representation Neutralization. In *NeurIPS*. 12091–12103.
- [12] Yaroslav Ganin and Victor S. Lempitsky. 2015. Unsupervised Domain Adaptation by Backpropagation. In *ICML*. 1180–1189.
- [13] Yansong Gao, Change Xu, Derui Wang, Shiping Chen, Damith Chinthana Ranasinghe, and Surya Nepal. 2019. STRIP: a defence against trojan attacks on deep neural networks. In ACSAC. 113–125.
- [14] Markos Georgopoulos, James Oldfield, Mihalis A. Nicolaou, Yannis Panagakis, and Maja Pantic. 2021. Mitigating Demographic Bias in Facial Datasets with Style-Based Multi-attribute Transfer. *Int. J. Comput. Vis.*, 2288–2307.
- [15] Tianyu Gu, Brendan Dolan-Gavitt, and Siddharth Garg. 2017. BadNets: Identifying Vulnerabilities in the Machine Learning Model Supply Chain. In arxiv.
- [16] Moritz Hardt, Eric Price, and Nati Srebro. 2016. Equality of Opportunity in Supervised Learning. In NeurIPS. 3315–3323.
- [17] Kaiming He, Xiangyu Zhang, Shaoqing Ren, and Jian Sun. 2016. Deep residual learning for image recognition. In CVPR. 770–778.
- [18] Geoffrey Hinton, Oriol Vinyals, Jeff Dean, et al. 2015. Distilling the knowledge in a neural network. In arxiv.
- [19] Sangwon Jung, Donggyu Lee, Taeeon Park, and Taesup Moon. 2021. Fair Feature Distillation for Visual Recognition. In CVPR. 12115–12124.
- [20] Faisal Kamiran and Toon Calders. 2012. Data preprocessing techniques for classification without discrimination. *Knowledge and information systems*, 1–33.
- [21] Diederik P. Kingma and Jimmy Ba. 2015. Adam: A Method for Stochastic Optimization. In *ICLR*.
- [22] Ron Kohavi. 1996. Scaling Up the Accuracy of Naive-Bayes Classifiers: A Decision-Tree Hybrid. In SIGKDD. 202–207.
- [23] Alex Krizhevsky, Geoffrey Hinton, et al. 2009. Learning multiple layers of features from tiny images. In arxiv.
- [24] Yiming Li, Yong Jiang, Zhifeng Li, and Shu-Tao Xia. 2022. Backdoor learning: A survey. IEEE Transactions on Neural Networks and Learning Systems.

- [25] Kang Liu, Brendan Dolan-Gavitt, and Siddharth Garg. 2018. Fine-Pruning: Defending Against Backdooring Attacks on Deep Neural Networks. In RAID. 273–294.
- [26] Yunfei Liu, Xingjun Ma, James Bailey, and Feng Lu. 2020. Reflection Backdoor: A Natural Backdoor Attack on Deep Neural Networks. In ECCV. 182–199.
- [27] Ze Liu, Yutong Lin, Yue Cao, Han Hu, Yixuan Wei, Zheng Zhang, Stephen Lin, and Baining Guo. 2021. Swin Transformer: Hierarchical Vision Transformer using Shifted Windows. In *ICCV*. 9992–10002.
- [28] Ziwei Liu, Ping Luo, Xiaogang Wang, and Xiaoou Tang. 2015. Deep Learning Face Attributes in the Wild. In ICCV.
- [29] Vishnu Suresh Lokhande, Aditya Kumar Akash, Sathya N. Ravi, and Vikas Singh. 2020. FairALM: Augmented Lagrangian Method for Training Fair Models with Little Regret. In ECCV. 365–381.
- [30] Laurent Son Nguyen and Daniel Gatica-Perez. 2016. Hirability in the Wild: Analysis of Online Conversational Video Resumes. IEEE TMM, 1422–1437.
- [31] Ren Pang, Zheng Zhang, Xiangshan Gao, Zhaohan Xi, Shouling Ji, Peng Cheng, and Ting Wang. 2020. TROJANZOO: Everything you ever wanted to know about neural backdoors. In *arxiv*.
- [32] Novi Quadrianto, Viktoriia Sharmanska, and Oliver Thomas. 2019. Discovering Fair Representations in the Data Domain. In CVPR. 8227–8236.
- [33] Vikram V. Ramaswamy, Sunnie S. Y. Kim, and Olga Russakovsky. 2021. Fair Attribute Classification through Latent Space De-biasing. In CVPR.
- [34] Karen Simonyan and Andrew Zisserman. 2015. Very Deep Convolutional Networks for Large-Scale Image Recognition. In *ICLR*.
- [35] Christian Szegedy, Sergey Ioffe, Vincent Vanhoucke, and Alexander A. Alemi. 2017. Inception-v4, Inception-ResNet and the Impact of Residual Connections on Learning. In AAAI. 4278–4284.
- [36] Ruixiang Tang, Mengnan Du, Ninghao Liu, Fan Yang, and Xia Hu. 2020. An Embarrassingly Simple Approach for Trojan Attack in Deep Neural Networks. In SIGKDD. 218–228.
- [37] Alexander Turner, Dimitris Tsipras, and Aleksander Madry. 2018. Clean-label backdoor attacks. In arxiv.
- [38] Alexander Turner, Dimitris Tsipras, and Aleksander Madry. 2019. Label-Consistent Backdoor Attacks. In arxiv.
- [39] Mike Voets, Kajsa Møllersen, and Lars Ailo Bongo. 2018. Replication study: Development and validation of deep learning algorithm for detection of diabetic retinopathy in retinal fundus photographs. In *arxiv*.
- [40] Christina Wadsworth, Francesca Vera, and Chris Piech. 2018. Achieving Fairness through Adversarial Learning: an Application to Recidivism Prediction. In arxiv.
- [41] Mei Wang, Weihong Deng, Jiani Hu, Xunqiang Tao, and Yaohai Huang. 2019. Racial Faces in the Wild: Reducing Racial Bias by Information Maximization Adaptation Network. In ICCV. 692–702.
- [42] Zeyu Wang, Klint Qinami, Ioannis Christos Karakozis, Kyle Genova, Prem Nair, Kenji Hata, and Olga Russakovsky. 2020. Towards Fairness in Visual Recognition: Effective Strategies for Bias Mitigation. In CVPR. 8916–8925.
- [43] Yi Zeng, Won Park, Z. Morley Mao, and Ruoxi Jia. 2021. Rethinking the Backdoor Attacks' Triggers: A Frequency Perspective. In *ICCV*. 16453–16461.
- [44] Brian Hu Zhang, Blake Lemoine, and Margaret Mitchell. 2018. Mitigating Unwanted Biases with Adversarial Learning. In AAAI. 335–340.
- [45] Song Yang Zhang, Zhifei and Hairong Qi. 2017. Age Progression/Regression by Conditional Adversarial Autoencoder. In CVPR.
- [46] Zhi-Hua Zhou and Xu-Ying Liu. 2006. Training Cost-Sensitive Neural Networks with Methods Addressing the Class Imbalance Problem. *IEEE Trans. Knowl. Data Eng.*, 63–77.