Tobias J. Looser^{1,2*}, Francesco D'Eugenio^{1,2}, Roberto Maiolino^{1,2,3}, Joris Witstok^{1,2}, Lester Sandles^{1,2}, Emma Curtis-Lake⁴, Jacopo Chevallard⁵, Sandro Tacchella^{1,2}, Benjamin D. Johnson⁶, William M. Baker^{1,2}, Katherine A. Suess^{7,8}, Stefano Carniani⁹, Pierre Ferruit¹⁰, Santiago Arribas¹¹, Nina Bonaventura^{12,13}, Andrew J. Bunker⁵, Alex J. Cameron⁵, Stephane Charlot¹⁴, Mirko Curti^{1,2,15}, Anna de Graaff¹⁶, Michael V. Maseda¹⁷, Tim Rawle¹⁸, Hans-Walter Rix¹⁶, Bruno Rodríguez Del Pino¹¹, Renske Smit¹⁹, Hannah Übler^{1,2}, Chris Willott²⁰, Stacey Alberts²¹, Eiichi Egami²¹, Daniel J. Eisenstein⁶, Ryan Endsley²², Ryan Hausen²³, Marcia Rieke²¹, Brant Robertson⁷, Irene Shivaei²¹, Christina C. Williams²⁴, Kristan Boyett²⁵, Zuyi Chen²¹, Zhiyuan Ji²¹, Gareth C. Jones⁵, Nimisha Kumari²⁶, Erica Nelson²⁷, Michele Perna¹¹, Aayush Saxena^{3,5} and Jan $Scholtz^{1,2}$

¹Kavli Institute for Cosmology, University of Cambridge, Madingley Road, Cambridge, CB3 OHA, UK.

²Cavendish Laboratory - Astrophysics Group, University of

Cambridge, 19 JJ Thomson Avenue, Cambridge, CB3 OHE, UK.

³Department of Physics and Astronomy, University College London, Gower Street, London WC1E 6BT, UK.

⁴Centre for Astrophysics Research, Department of Physics,

Astronomy and Mathematics, University of Hertfordshire, Hatfield AL10 9AB, UK.

⁵Department of Physics, University of Oxford, Denys Wilkinson Building, Keble Road, Oxford OX1 3RH, UK.

⁶Center for Astrophysics || Harvard & Smithsonian, 60 Garden St., Cambridge, MA 02138, USA.

⁷Department of Astronomy and Astrophysics University of California, Santa Cruz, 1156 High Street, Santa Cruz CA 96054, USA. ⁸Kavli Institute for Particle Astrophysics and Cosmology and Department of Physics, Stanford University, Stanford, CA 94305, USA. ⁹Scuola Normale Superiore, Piazza dei Cavalieri 7, I-56126 Pisa, Italy. ¹⁰European Space Agency, European Space Astronomy Centre, Camino Bajo del Castillo s/n, 28692 Villafranca del Castillo, Madrid, Spain. ¹¹Centro de Astrobiología (CAB), CSIC–INTA, Cra. de Ajalvir Km. 4, 28850- Torrejón de Ardoz, Madrid, Spain. ¹²Cosmic Dawn Center (DAWN), Copenhagen, Denmark. ¹³Niels Bohr Institute, University of Copenhagen, Jagtvei 128, DK-2200, Copenhagen, Denmark. ¹⁴Sorbonne Université, CNRS, UMR 7095, Institut d'Astrophysique de Paris, 98 bis bd Arago, 75014 Paris, France. ¹⁵European Southern Observatory, Karl-Schwarzschild-Strasse 2, D-85748 Garching bei Muenchen, Germany. ¹⁶Max-Planck-Institut für Astronomie, Königstuhl 17, D-69117, Heidelberg, Germany. ¹⁷Department of Astronomy, University of Wisconsin-Madison, 475 N. Charter St., Madison, WI 53706, USA. ¹⁸European Space Agency (ESA), ESA Office, STScI, Baltimore, MD 21218, USA. ¹⁹Astrophysics Research Institute, Liverpool John Moores University, 146 Brownlow Hill, Liverpool L3 5RF, UK. ²⁰NRC Herzberg, 5071 West Saanich Rd, Victoria, BC V9E 2E7, Canada. ²¹Steward Observatory University of Arizona 933 N. Cherry Avenue ,Tucson, AZ 85721, USA. ²²Department of Astronomy, University of Texas, Austin, TX 78712, USA. ²³Department of Physics and Astronomy, The Johns Hopkins University, 3400 N. Charles St., Baltimore, MD 21218, USA. ²⁴NSF's National Optical-Infrared Astronomy Research Laboratory, 950 North Cherry Avenue, Tucson, AZ 85719, USA. ²⁵School of Physics, University of Melbourne, Parkville 3010, VIC, Australia.

 ²⁶AURA for European Space Agency, Space Telescope Science Institute, 3700 San Martin Drive, Baltimore, MD 21218, USA.
 ²⁷Department for Astrophysical and Planetary Science, University of Colorado, Boulder, CO 80309, USA.

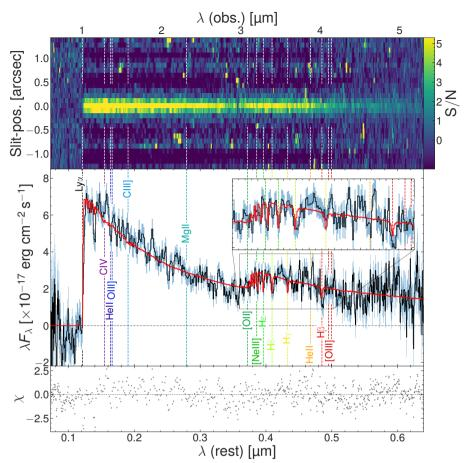
*Corresponding author(s). E-mail(s): tjl54@cam.ac.uk;

Abstract

Local and low-redshift (z < 3) galaxies are known to broadly follow a bimodal distribution: actively star forming galaxies with relatively stable star-formation rates, and passive systems. These two populations are connected by galaxies in relatively slow transition. In contrast, theory predicts that star formation was stochastic at early cosmic times and in low-mass systems [1-4]: these galaxies transitioned rapidly between starburst episodes and phases of suppressed star formation, potentially even causing temporary quiescence so-called mini-quenching events [5, 6]. However, the regime of star-formation burstiness is observationally highly unconstrained. Directly observing mini-quenched galaxies in the primordial Universe is therefore of utmost importance to constrain models of galaxy formation and transformation [7, 8]. Early quenched galaxies have been identified out to redshift z < 5 [e.g. 9–12], and these are all found to be massive $(M_{\star} > 10^{10} \text{ M}_{\odot})$ and relatively old. Here we report a (mini-)quenched galaxy at z=7.3, when the Universe was only 700 Myr old. The JWST/NIRSpec spectrum is very blue (U- $V=0.16\pm0.03$ mag), but exhibits a Balmer break and no nebular emission lines. The galaxy experienced a short starburst followed by rapid quenching; its stellar mass $(4-6 \times 10^8 M_{\odot})$ falls in a range that is sensitive to various feedback mechanisms, which can result in perhaps only temporary quenching.

Keywords: Galaxy evolution, High-redshift galaxies, Quenched galaxies, Starburst galaxies, James Webb Space Telescope

The galaxy was first described as a Lyman break galaxy [e.g. 13]; and was recently observed as part of our *JWST* Advanced Deep Extragalactic Survey (JADES; galaxy ID: JADES-GS+53.15508-27.80178, hereafter simply JADES-GS-z7-01-QU) through deep (28 h) NIRSpec-MSA observations with the prism. The galaxy was pre-selected with the photometric Lyman dropout technique and a blue rest-frame UV colour.



4 A recently quenched galaxy 700 Myr after the Big Bang

Fig. 1: NIRSpec R100/prism spectrum of JADES-GS-z7-01-QU. The absence of emission lines, together with the Balmer break, reveals that this is a – temporarily or permanently – (mini-)quenched, post-starburst galaxy. The clearly detected Ly α drop and the Balmer break unambiguously give a redshift of z=7.3. The vertical dashed lines indicate the rest-frame wavelengths of the strongest nebular emission lines. The red line indicates the PPXF spectral fit. The upper panel shows the signal-to-noise ratio in the 2D prism spectrum. The bottom panel shows the ratio between the residuals of the fit and the noise. For reference, the flux in the F200W NIRCam filter is $3.33 \pm 0.08 \times 10^{-17}$ erg cm⁻² s⁻¹, fully consistent with the spectrum.

The spectrum of JADES-GS-z7-01-QU is shown in Fig.1. The redshift $z=7.29\pm0.01$ is unambiguously determined (using the BEAGLE code, see Methods) from the combined observed wavelengths of the characteristic Ly α drop and Balmer break.

The 3- σ upper limit on the H β emission-line flux, $F(H\beta) < 6.1 \times 10^{-20} \text{ erg cm}^{-2} \text{ s}^{-1}$, implies an upper limit on the star-formation rate (SFR) of $< 0.65 \text{ M}_{\odot} \text{ yr}^{-1}$ over the last 3-10 Myr (even accounting for dust attenuation, see Methods). Even stronger constraints come from the [O III] λ 5008 line: we find $F([O III]\lambda 5008) < 6.5 \times 10^{-20} \text{ erg s}^{-1} \text{ cm}^{-2}$, which, combined with a conservative assumption on the [O III] λ 5008/H β ratios in high-z galaxies [14, 15], implies a 3- σ limit on the SFR five times lower than the H β -derived value. The absence of emission lines is independently confirmed by the medium-resolution spectrum (see Methods).

We measure a UV slope $\beta = -2.09 \pm 0.09$, typical for galaxies at 6 < z < 10 [16, 17], indicating strong star-formation activity during the last 100 Myr before observation. In the rest-frame visible, we detect a clear Balmer break and H δ absorption with equivalent width EW_{H $\delta_A} = 4.8 \pm 1.0$ Å. This value, – combined with the absence of emission lines – means that JADES-GS-z7-01-QU meets the most common spectroscopic definition of a post-starburst galaxy [18, 19], i.e., a galaxy that has only recently stopped forming stars.</sub>

Previous high-redshift works have identified Balmer-break galaxies in the Epoch of Reionization [e.g. 20–22], indicating the existence of evolved stellar populations and even proposing quiescent phases in these objects [e.g. 20, 21]. However, without spectroscopy, one cannot rule out the presence of emission lines with low equivalent width or that strong emission lines masquerade as Balmer breaks. Additionally, due to the lack of atmospheric transmission at wavelengths longer than 2.5 microns, it is impossible to investigate Balmer breaks at z > 5 from the ground. Therefore, before JWST, it was impossible to confirm the absence of ongoing star formation.

Crucially, based on colours alone, this (mini-)quenched galaxy would have been identified as 'star forming' by the colour selection criteria [23], even if including the extension to fast-quenched galaxies [24]. Indeed, its rest-frame U-V colour of 0.16 ± 0.03 mag places it outside the quiescent region of the UVJdiagram, regardless of V-J colour [25], as it is the case for other quiescent galaxies at high redshift [7]. However, thanks to JWST/NIRSpec, we can place stringent upper limits on the nebular emission line fluxes.

Are there potential alternatives to the quenched interpretation? A very high escape fraction of ionising Lyman-continuum (LyC) photons with $f_{\rm esc} >$ 0.9 could strongly suppress nebular emission [26]. However, if $f_{\rm esc}$ is high, this would be because nearly all of the ISM was ejected or consumed by star formation [27]; yet, if the ISM is absent, there is no fuel for star formation and the galaxy must be quenched. This makes the galaxy highly interesting in the context of reionization, as a remnant leaker [28]. The question is whether the object is (still) a remnant leaker at the epoch of observation. In other words, whether there are still very young stellar populations (a few Myr old) which would still be producing ionizing photons associated with O-type stars, and which would largely escape the galaxy, as $f_{\rm esc} \approx 1$. This scenario is disfavoured by the normal UV slope β [29], the Balmer break and by the strong H δ absorption.

Statistically, a very recently (< 10 Myr) star-forming solution with high $f_{\rm esc}$ is also disfavoured by our further analysis. Indeed, by leveraging on the flexibility of the software BEAGLE to model the observed spectrum, we find that a high- $f_{\rm esc}$, recently SF solution – though possible – is strongly disfavoured compared to the quenched (> 3-10 Myr)solution (see Methods). Additionally, as we will discuss below, both the PPXF and PROSPECTOR codes, which can optionally decouple the continuum from the nebular lines (which are degenerate with $f_{\rm esc}$) do not favour a solution with very recent star formation. The second alternative that we cannot completely rule out is the presence of completely obscured star formation, as advocated for some post-starburst galaxies in the local Universe [30].However, we note that high dust masses and high dust extinction in such low mass systems, at such high redshift, have never been observed [31].

To estimate the physical properties of the galaxy including stellar mass M_{\star} , SFR, SFH, dust attenuation and stellar metallicity, we apply joint spectro-photometric modelling of its spectral energy distribution (SED). To marginalise over model assumptions and implementation, we use four different SED-fitting codes (PPXF; BAGPIPES; PROSPECTOR; and BEAGLE, see Methods). Fig. 1 shows, as an example, the best-fit PPXF model in red, overlaid on the spectrum.

Key inferred properties	PPXF	BAGPIPES	BEAGLE	PROSPECTOR
$\log_{10}(M_{\star}/M_{\odot})$	-	8.5 ± 0.1	$8.8^{+0.1}_{-0.2}$	$8.7^{+0.1}_{-0.1}$
$\log_{10}({ m SFR}~[M_{\odot}/{ m yr}])$	-	< -1.0	$-2.5^{+1.0}_{-1.0}$	$-2.6^{+1.5}_{-2.7}$
$\log_{10}(Z/Z_{\odot})$	< -2.0	-0.7 ± 0.1	$-1.9^{+0.4}_{-0.2}$	$-1.7^{+0.2}_{-0.2}$
t _{quench} [Myr]	~ 50	18^{+5}_{-5}	16^{+7}_{-4}	38^{+9}_{-10}
$t_{form}[Myr]$	~ 150	37^{+8}_{-5}	93^{+69}_{-47}	116_{-45}^{+85}
$A_V [mag]$	0.4 ± 0.1	$0.32^{+0.26}_{-0.23}$	$0.51^{+0.03}_{-0.04}$	$0.1^{+0.1}_{-0.0}$

Table 1: Key physical quantities inferred by the four full spectral fitting codes PPXF, BAGPIPES, BEAGLE and PROSPECTOR. From top to bottom: Stellar mass (M_{\star}) , Star-formation rate (SFR), metallicity (Z), quenching lookback time (t_{quench}), formation lookback time (t_{form}), and effective dust attenuation optical depth (A_V) .

The methods agree on a low stellar mass of $M_{\star} = 4-6 \times 10^8 \,\mathrm{M_{\odot}}$ (Table 1), i.e. this is an object in the dwarf-galaxy regime – essentially the same mass as the nearby, actively star-forming Small Magellanic Cloud, but at z=7.3 and quenched.

Fig. 2 shows the SFH of the galaxy, as inferred by the four codes. All models agree that JADES-GS-z7-01-QU is quenched and give similar stellar population parameters. The oldest significant population of stars is 40–150 Myr old, corresponding to a formation redshift z=7.6-8.8, while the youngest stars

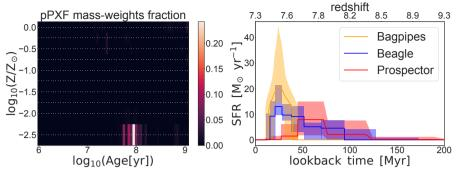


Fig. 2: The galaxy's star-formation history as inferred by four different full spectral fitting codes, using different – effective – priors. All four codes confirm that the galaxy is quenched at the epoch of observation and reconstruct comparable SFHs. Left: The stellar age-metallicity grid inferred by PPXF. The code reconstructs dominant metal-poor populations forming from ~150 to ~50 Myr prior to observation. The colour-bar represents the fractional mass distribution over the SSP grid. Right: The star formation histories inferred by BAGPIPES, BEAGLE and PROSPECTOR. BAGPIPES infers that the galaxy formed ~40 Myr before the epoch of observation and quenched ~20 Myr before observation. BEAGLE infers that the galaxy quenched ~20 Myr before observation after a star-burst lasting ~70 Myr. PROSPECTOR infers that the galaxy quenched ~40 Myr before observation after a star-burst lasting ~80 Myr.

have ages 20–50 Myr, corresponding to a quenching redshift of z=7.4-7.6. These numbers imply that JADES-GS-z7-01-QU formed in a burst of star formation lasting only 20–100 Myr – consistent with the formation timescales of star-forming galaxies at similar redshifts [32].

The SFR at the time of observation inferred by BAGPIPES, BEAGLE and PROSPECTOR are extremely low, between $10^{-2.6}$ and $10^{-1.4}~\rm M_{\odot}~\rm yr^{-1}$, yielding specific SFRs ranging between $10^{-2.3}~\rm Gyr^{-1}$ and $0.1~\rm Gyr^{-1}$; these values are between 2 and 3 orders of magnitude below the Main Sequence of star-forming galaxies at this redshift [e.g. 33--37], and below the widely used threshold $\rm sSFR_{10} < 0.2/t_{H} = 0.29~\rm Gyr^{-1}$, on 10 Myr timescales, hence confirming that the galaxy is quenched at the epoch of observation. Crucially, the four codes agree that galaxy has been strongly star-forming between 10 and 100 Myr prior to the epoch of observation.

Three of the four codes infer a tentative low average stellar metallicity of the galaxy of $\log_{10}(Z/Z_{\odot}) \approx -2$ (where Z_{\odot} is the solar metallicity), while BAGPIPES infers $\log_{10}(Z/Z_{\odot}) \approx -0.7$. PPXF indicates the presence of a weak enriched population representing only 5 percent of the total stellar mass of the galaxy, which formed last before quenching. However, we note that stellar metallicity measurements are uncertain with the low-resolution prism spectroscopy.

Which physical mechanism(s) quenched the galaxy?

The inferred mass of this galaxy rules out that it has been quenched by the UV background [38]; indeed, numerical simulations predict that this quenching mechanism works only for very low-mass galaxies with $M_{\star} \approx 10^5 - 10^7 \,\mathrm{M}_{\odot}$ (maximally $< 10^8 \,\mathrm{M}_{\odot}$) [e.g. 39]. In the local Universe, galaxies in the mass range of our target are quenched primarily by environment [40, 41]. And it has been postulated that some satellite galaxies may experience environment-driven quenching already during the Epoch of Reionization [42]. However, we do not find any massive galaxies nearby (see Methods), disfavoring environmental effects as quenching mechanism for this target.

Given the short inferred duration of the SFH and the rapidity of the transition to quiescence, it seems more reasonable to speculate that JADES-GS-z7-01-QU may have experienced a powerful outflow, driven either by star-formation feedback (radiation-pressure, supernovae might act too slowly) or by accretion on a primeval supermassive black hole, which rapidly ejected most of the star-forming gas [43]. This scenario is supported by the tentative low average stellar metallicity inferred by three of the codes. Indeed, ejective feedback mechanisms might have rapidly removed gas from the galaxy and quenched it, before the ISM could be significantly enriched with new metals. A slower quenching process (such as the starvation scenarios) would have probably resulted in a longer transition between star forming and quenched, and into higher-metallicity stellar populations, formed out of recycled gas produced by stellar evolution and returned to the ISM via supernovae [44, 45].

These outflow events, either SF or AGN driven, might have mini-quenched star formation only temporarily [46], until new or re-accreted material replenishes the supply of gas available for star formation and rejuvenates the galaxy. The latter picture may be qualitatively in agreement with a wide range of cosmological simulations predicting that a population of galaxies in the early Universe goes through periodic bursts of star formation, interspersed with periods of suppressed star formation [e.g. 46–48]. Although the expected SFHs are very 'bursty', these recent simulations struggle to achieve the complete quenching observed by us for galaxies with mass similar to our system.

More generally, interpreting these observations with existing simulations is complicated because, according to current theories [48], this object occupies the transition region between bursty and stable SFHs. Moreover, it is important to note that these models do not include AGN feedback, which recent observations have shown to be important in local galaxies of this mass range [e.g. 49]. These difficulties mean that JADES-GS-z7-01-QU provides the community with the opportunity to shed light on this pivotal mass range.

We conclude by emphasizing that the discovery and spectroscopic analysis of a (mini-)quenched galaxy at redshift z=7.3 by our JADES collaboration ushers the era in which we can constrain theoretical feedback models using direct observations of the primordial Universe. However, this is just the starting point for the *JWST* mission: upcoming and future observations will start the transition from the 'discovery' phase to the statistical characterization of the properties of the first (mini-)quenched galaxies.

1 Methods

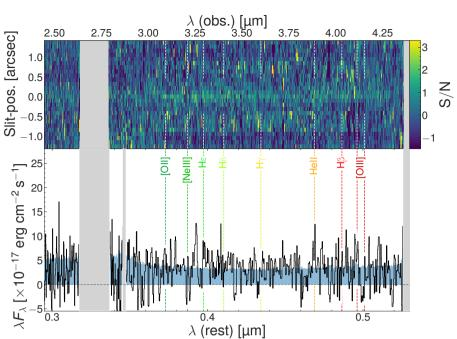
1.1 JWST/NIRSpec spectra

The NIRSpec [50] prism/R100 and gratings/R1000 spectra of JADES-GSz7-01-QU presented in this work were obtained as part of our JADES GTO programme (PI: N. Lützgendorf, ID:1210) observations in the Great Observatories Origins Deep Survey South (GOODS-S) field between October 21–25, 2022. The R100 observations were obtained using the disperser/filter configuration PRISM/CLEAR, which covers the wavelength range between 0.6 µm and 5.3 µm and provides spectra with a wavelength dependent spectral resolution of $R \sim 30-330$. The R100 spectrum of JADES-GS-z7-01-QU is presented in Fig. 1.

The medium resolution R1000 observations, with a spectral resolution of $R \sim 500-1340$ used the disperser/filter configurations G140M/F070LP, G235M/F170LP and G395M/F290LP, which were exposed for 14 h, 7 h and 7 h. A zoom-in on the R1000 spectrum (into the region with spectral lines best tracing star-formation activity) is shown in Extended Data Fig. 1. Finally, high-resolution R2700 observations used G395H/F290LP and were exposed for 7 h (like the R1000 spectrum, the R2700 spectrum of JADES-GS-z7-01-QU contains no detections hence is not shown).

The programme observed a total of 253 galaxies over three dither pointings, with JADES-GS-z7-01-QU has been observed in each of the three pointings. Each dither pointing had a different microshutter array (MSA) configuration to place the spectra at different positions on the detector - to decrease the impact of detector gaps, mitigate detector artefacts and improve the signal-to-noise ratio for high-priority targets, while increasing the density of observed targets. Within each individual dither pointing the telescope executed a three nod pattern (by slightly re-orienting the telescope by the length of one microshutter, keeping the same MSA configuration). In each of the three nodding pointings, three microshutters were opened for each target, with the targets in the central shutter. Each three-point nodding was executed within 8403 seconds. The nodding pattern has been repeated four times in the prism/clear configuration, two times in the G140M/F070LP combination, once in the G235M/F170LPcombination and once in the G395M/F290LP combination. This resulted in a total exposure time for JADES-GS-z7-01-QU of 28 hours in R100, 14 hours in G140M, and 7 hours in each of G235M, G395M and G395H.

The flux-calibrated spectra were extracted using a customized pipeline developed by the NIRSpec GTO Team, which builds on the publicly available ESA NIRSpec Science Operations Team (SOT) pipeline [51]. A detailed description of the custom pipeline will be presented in a forthcoming technical paper (Carniani et al., in preparation), and more information can be found in [52]. We summarize here the main steps and the differences to the publicly available pipeline. For each exposure we extract the count rate for each pixel, removing cosmic rays, and flagging saturation. The 2D spectrum is background subtracted based on the two other exposures in the three-nod



Extended Data Fig. 1: NIRSpec R1000/grating spectrum of the (mini-)quenched galaxy JADES-GS-z7-01-QU at z = 7.3. The spectrum confirms the absence of emission lines. The blue shaded region shows the 1D noise level. The upper panel shows the signal-to-noise ratio in the 2D grating spectrum. The spectrum is median-smoothed, for visualisation.

pattern. The individual 2D spectra are flat fielded and illumination-corrected taking into account the wavelength-dependent throughput. The wavelength and flux calibration was then applied, with each pixel of the 2D spectrum having an associated wavelength and position along the shutter. We applied a wavelength-dependent path-loss correction to account for flux falling outside the micro-shutter, taking into account the considerable PSF variation of NIR-Spec, treating the target as a point source. For the prism, we used an irregular spectral wavelength grid, taking into account the resolution (R) as a function of wavelength. The 1D spectra for the three nod positions from each of the three pointings are combined by a weighted average into a single 1D spectrum. Outliers are rejected with a sigma clipping algorithm. The presented 1D spectra come from a combination of the 1D individual spectra, and are not an extraction from the presented combined 2D spectra.


1.2 JWST/NIRCam image and morphology

A JWST/NIRCam F444W-F200W-F090W rgb (red-green-blue) colour image of JADES-GS-z7-01-QU from our JADES programme (PI: Daniel J. Eisenstein, ID:1180), created from cutouts of the mosaics in each filter, at wavelengths $\lambda \approx 0.8 - 5 \ \mu m$, is shown in Extended Data Fig. 2.

For the spectro-photometric modelling of JADES-GS-z7-01-QU we used the photometry from the JADES and JEMS [53] NIRCam [54, 55] surveys. In particular, the modelling included deep infrared NIRCam observations with the following filters: F090W, F115W, F150W, F182M, F200W, F210M, F277W, F335M, F356W, F410M, F430M, F444W, F460M and F480M. The JADES photometry reduction pipeline made use of the JWST Calibration Pipeline (JWSTCP, v1.9.2) with the CRDS pmap context 1039. The raw images were transformed into count-rate images, making use of the JWSTCP stage 1, where detector-level corrections and 'snowballs' were accounted for. The count-rate images were then flat fielded and flux calibrated with a customised methodology, using JWSTCP stage 2. Finally, the mosaics were created using the stage 3 of the pipeline. For further details on the JADES photometry data reduction pipeline we refer to Robertson et al. 2022 [56] and Tacchella et al. 2023 [57].

To obtain the morphological parameters of JADES-GS-z7-01-QU, we fit the NIRCam photometry with FORCEPHO (Johnson et al., in prep.). FOR-CEPHO models galaxies and substructures (e.g. clumps or blended companions) as multiple Sérsic profiles convolved with the instrument PSFs as mixtures of Gaussians by forward modelling the light distribution in all individual exposures and filters and sampling the joint posterior probability distribution of all parameters via MCMC. For more details on the multi-component modelling procedure, see Tacchella et al. 2023 [57]. JADES-GS-z7-01-QU appears as a compact, discy galaxy (half-light radius $R_{\rm e} = 36 \pm 1 \text{ mas} = 0.2 \text{ kpc} = 0.04$ arcsec, Sérsic index $n = 0.95 \pm 0.03$; Extended Data Fig. 2). The images also show a distinct, fainter source 0.13 arcsec to the East. This secondary source could not be deblended in the spectroscopy, but we obtained deblended photometry using FORCEPHO. The contribution of the secondary source to the total flux ranges from a maximum of 27 percent (in the F115W band) to 17 percent (F444W band), therefore its SED is significantly bluer than that of the main source. Its photometric redshift $z=7.50\pm0.13$ (1- σ) is consistent with the spectroscopic redshift of the main source. At a redshift of z=7.3, this secondary source would lie within 0.7 kpc (or 3 $R_{\rm e}$) from the centre of JADES-GS-z7-01-QU; its interpretation as a clump or satellite is unclear. To attempt removing its contribution from the spectrum of the main source, we extracted a spectrum from the central three pixels (0.3 arcsec) from the NIR-Spec 2-d spectrum; using this spectrum does not change the interpretation of our results, i.e., JADES-GS-z7-01-QU is still quenched.

As discussed in the main text, quenching by environment is ruled out for JADES-GS-z7-01-QU, as no other galaxy resides nearby. This can be verified with JADES NIRCam imaging on our publicly available website; and more specifically the interactive tool FitsMap: https://jades.idies.jhu.edu/public/



Extended Data Fig. 2: JWST/NIRCam image covering JADES-GSz7-01-QU and its nearby projected environment. The NIRCam F444W-F200W-F090W rgb colour image is created from cutouts of the mosaics at wavelengths $\lambda \approx 0.8-5$ µms. The five NIRSpec microshutter positions used for this target are overlaid in white.

?ra=53.1554497&dec=-27.8018917&zoom=9 at the coordinates RA=53.1551 and DEC= - 27.8018.

1.3 Full spectral fitting

1.3.1 PPXF

The red model fit of the stellar continuum in Fig. 1 was performed with the χ^2 -minimization Penalized PiXel-Fitting code PPXF [58, 59], using a library of single stellar-population (SSP) templates spectra obtained combining the synthetic C3K model atmospheres [60] with MIST isochrones [61] and solar abundances. The SSP spectra span a full 2D logarithmic grid of 60 ages and 10 metallicities from $age_{SSP} = 10^{6.0}$ yr to $10^{9.2}$ yr (generously older than the age of the Universe at z=7.3) and $log_{10}(Z/Z_{\odot})_{SSP} = -2.5$ to 0.5. Due to the low resolution of the R100 spectrum, we fix the stellar velocity dispersion

to its virial estimate $\sigma_* \approx \sigma_{\rm vir} \equiv \sqrt{GM_*/(5R_{\rm e})} = 50$ km/s. To account for dust reddening, the fitted SSP are multiplicatively coupled to the Calzetti et al. (2000) [62] dust attenuation curve. To infer the stellar population weightgrid shown in the left panel of Fig. 2, following [63], we first convolve the SSP templates to match the wavelength-dependant spectral resolution of the prism spectrum. Then, to avoid numerical problems, both the spectrum and the templates are re-normalized by the median flux per spectral pixel. Then we run an initial fit with PPXF, and we σ -clip outliers in the spectrum. Finally, we perform a residual-based bootstrapping of the initial PPXF bestfit, without regularization [58, 59], over 1000 iterations. The inferred bootstrapped SSPgrids are averaged to recover the non-parametric SFH, consistent with the intrinsic noise of the spectrum, presented in the left panel of Fig. 2.

We infer a dust attenuation of the stars in this galaxy of $A_V = 0.4 \pm 0.1$. It should be noted that the presence of dust in the PPXF fit is mainly driven by the UV slope. The complex physics of the $Ly\alpha$ drop is not included in the SSP templates. Masking this part of the spectrum returns a nearly dust-free fit with older and metal-richer stellar populations, which would make JADES-GS-z7-01-QU even more quenched. As stated in the main text, we infer an extremely low average stellar metallicity of $\log_{10}(Z/Z_{\odot}) \approx -2$ with PPXF. It should be noted that the dominant reconstructed stellar populations lie at $\log_{10}(Z/Z_{\odot}) \approx -2.5$, at the boundary of the available grid of synthetic spectra. This suggests that model SSP spectra of even lower metallicity might be needed in the future to accurately model the stellar populations in galaxies at high redshift. However, we note that the metallicity measurements are uncertain, due to the low resolution of the prism. We infer that the oldest significant population of stars (i.e. indicating the start of the SF) in the galaxy is 150 Myr old, while the youngest is 50 Myr, resulting in an extremely short duration of the star formation of just 100 Myr between the formation of the galaxy and its quenching.

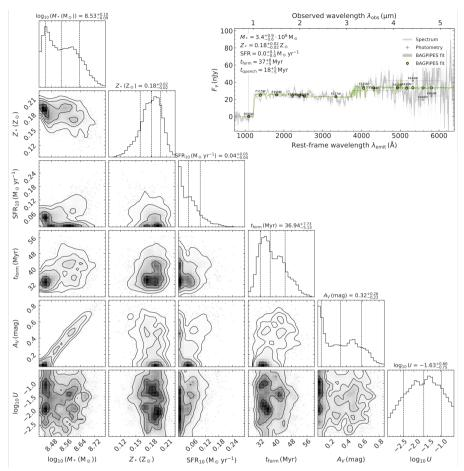
1.3.2 BAGPIPES

We used the Bayesian Analysis of Galaxies for Physical Inference and Parameter EStimation (BAGPIPES) code [64] to simultaneously fit the NIRSpec PRISM measurements and NIRCam photometry. Following Witstok et al. 2023 [65], we employed the updated BC03 stellar population models [66, 67] combined with the stellar MILES library [68] and the updated stellar evolution tracks [69, 70]. For the presented BAGPIPES fit, we assumed two bins of constant SFH, one fixed bin over the last 10 Myr and one variable bin spanning a range beyond 10 Myr (minimum age ranging between 10 Myr and 0.5 Gyr, maximum age between 11 Myr and the age of the Universe). We varied the total stellar mass formed between 0 and $10^{15} M_{\odot}$, and the stellar metallicity of the variable SFH bin between 0.01 Z_{\odot} and 1.5 Z_{\odot} (the 10 Myr bin having a metallicity of $0.2 Z_{\odot}$ to match the inferred metallicity of the variable SFH bin). Nebular emission is modelled self-consistently with a grid of CLOUDY [71] models with the ionisation parameter ($-3 < \log_{10} U < -0.5$) as a free parameter. We included a flexible Charlot & Fall [72] dust attenuation prescription with visual extinction and power-law slope freely varying $(0 < A_V < 7, 0.4 < n < 1.5)$, while fixing the fraction of attenuation from stellar birth clouds to 60% (the remaining fraction arising in the diffuse ISM; [73]). A first-order correction polynomial [74] is fitted to the spectroscopic data to account for aperture and flux calibration effects. The spectro-photometric fit and the corresponding corner plot are shown in Extended Data Fig. 3. We find that nearly no wavelength-dependent correction is necessary at the blue end of the spectrum, while at the red end a correction of 15% is applied. Crucially, we find a very low SFR (consistent with 0) in the last 10 Myr for JADES-GS-z7-01-QU, noting that other tested SFH parametrisations, namely the double power-law SFH described in Carnall et al. 2023 [75] and a single-bin constant SFH with flexible beginning and end of star formation return consistent results. And most crucially agree that the galaxy is quenched. We infer that the oldest stellar population is 40 Myr old, which is equivalent to a formation redshift of z=7.6. The galaxy has been quenched for 10 Myr, resulting in a short duration of star formation of 20 Myr from the formation of the galaxy to its quenching.

1.3.3 BEAGLE

We use the Bayesian analysis tool BEAGLE [76] to fit to the R100/prism spectrum of JADES-GS-z7-01-QU. The BEAGLE code incorporates a consistent modelling of stellar radiation and its transfer through the interstellar and intergalactic media. We model the SFH as an initial delayed exponential with maximum stellar age, $t_{\rm form}/{\rm yr}$, and location of the peak of star formation as free parameters. In order to disentangle the current star formation rate from the integrated property of total stellar mass, we allow for the most recent episode of star formation to be modelled as a constant with free parameters SFR/M_{\odot} yr⁻¹ and duration, t_{quench} /yr (which can vary between 10⁷ and 10^8 yr). The nebular emission is characterised by the interstellar metallicity, the ionisation parameter, the mass fraction of interstellar metals locked within dust grains, and crucially f_{esc} (which can vary between 0 and 1). Dust attenuation follows the two-component prescription of Charlot & Fall (2000) [72], where we fit for the total effective V-band attenuation optical depth (fixing the ratio of V-band ISM attenuation to the V-band ISM + birth cloud attenuation to 0.4). We additionally fit for stellar metallicity, stellar mass formed and redshift, totalling 12 free parameters. A list of the free parameters and the adopted priors is presented in Extended Data Table 1.

The corner plot in Extended Data Fig. 4 shows the BEAGLE posterior probability distributions of the BEAGLE fit. The 2D (off-diagonal) and 1D (along the main diagonal) subplots show the posterior distributions on stellar mass M_{\star} , metallicity Z, SFR, maximum age of stars $t_{\rm form}$, minimum age of stars $t_{\rm quench}$, redshift z, effective dust attenuation optical depth in the V-band A_V , and the escape fraction of ionising photons $f_{\rm esc}$. The dark, medium and light blue contours show the extents of the 1-, 2-, and 3- σ credible regions.



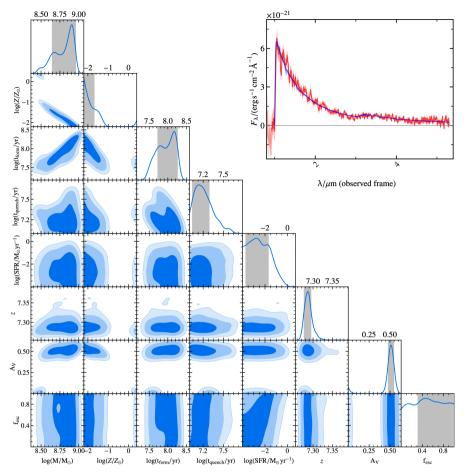
Extended Data Fig. 3: **Summary of key outputs by** BAGPIPES. Bottom left: corner plot. Top right: spectro-photometric BAGPIPES fit of the JADES-GS-z7-01-QU R100/prism spectrum.

Extended Data Table 1: Parameters an	d associated	priors set in	BEAGLE.
--------------------------------------	--------------	---------------	---------

Parameter	Prior	Parameter	Prior
$\begin{array}{c} \log(\mathrm{SFR}/\mathrm{M}_{\odot}\mathrm{yr}^{-1})\\ \log(\mathrm{peak}\mathrm{of}\mathrm{SFH}/\mathrm{yr})\\ \log(t_{\mathrm{form}}/\mathrm{yr})\\ \log(t_{\mathrm{quench}}/\mathrm{yr})\\ \log(M_{\star}/\mathrm{M}_{\odot})\\ \mathrm{Redshift} \end{array}$	$\begin{array}{l} \text{Unif.} \in [-4,4] \\ \text{Unif.} \in [6,12] \\ \text{Unif.} \in [6,13^{\dagger}] \\ \text{Unif.} \in [7,8] \\ \text{Unif.} \in [7,8] \\ \text{Unif.} \in [6,12] \\ \mathcal{N}(7.3,0.1) \end{array}$	Stellar metallicity ISM metallicity Ionisation parameter Dust-to-metal ratio Escape fraction $f_{\rm esc}$ Total V-band att.	$\begin{array}{l} \text{Unif.} \in [-2.2, 0.4] \\ \text{Unif.} \in [-2.2, 0.4] \\ \text{Unif.} \in [-4, -1] \\ \text{Unif.} \in [0.1, 0.5] \\ \text{Unif.} \in [0, 1] \\ \text{exp}(-\hat{r}_{\text{V}}), \hat{r}_{\text{V}} \in [0, 6] \end{array}$

 $\mathcal{N}(a,b)$ is the Normal distribution with mean a and standard deviation b.

[†] In practice, BEAGLE will not allow the age of the oldest stars to be greater than the time between z = 20 and the sampled redshift.



Extended Data Fig. 4: Summary of key outputs by BEAGLE. Bottom left: corner plot with free f_{esc} . Top right: BEAGLE maximum a-posteriori model of the R100 spectrum.

BEAGLE gives a current SFR of less than $10^{-1.5} M_{\odot} \text{ yr}^{-1}$, a formation time of less than 160 Myr before observation and a quenching time of ~15 Myr before observation.

We also note that BEAGLE, as all other three codes, requires some degree of dust attenuation, which suggests some cold gas is still present, which in turn is incompatible with $f_{\rm esc} \sim 1$.

1.3.4 PROSPECTOR

We use the Bayesian SED fitting code PROSPECTOR [77] to model the spectrophotometric data of JADES-GS-z7-01-QU. The posterior corner plot for a few key parameters from PROSPECTOR is shown in Extended Data Fig. 5. The code

uses a flexible spectroscopic calibration model, combined with forward modelling of spectra and photometry, to infer physical properties. Following the setup in Tacchella et al. 2022 [78], we include a flexible SFH (10 bins with the bursty continuity prior), a flexible attenuation law (diffuse dust optical depth with a power-law modifier to shape of the Calzetti et al. (2000) attenuation curve of the diffuse dust [62]), and fit for the stellar metallicity. Interestingly, PROSPECTOR infers a low dust attenuation with $A_V = 0.1^{+0.1}_{-0.0}$ with a rather steep attenuation law ($A_{UV}/A_V = 2.6^{+1.4}_{-0.8}$). This is consistent with the idea that the galaxy has a low gas content and the low SFR in the past 30 Myr before observation. PROSPECTOR infers that the oldest stellar population (as defined by the lookback time when the first 10% of the stellar mass formed) has an age of ~100 Myr, which means a nominal formation redshift of z=8.8. The SFR increases significantly ~80 Myr before observation. After this final burst, lasting ~50 Myr, the galaxy quenched on a short timescale.

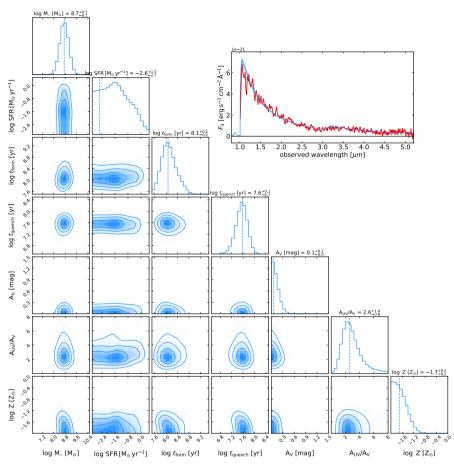
We have also experimented with the standard continuity prior [79], which weights against sharp transition in the SFH. The overall shape of the SFH is the same, indicating that the data strongly prefers a decreasing SFH in the past ~ 50 Myr. Quantitatively, the recent SFR (averaged over the past 10 Myr) increases with this prior to $\log_{10}(SFR/(M_{\odot}yr^{-1}) = -0.4^{+0.4}_{-0.9}, \text{ still consistent}$ with being quenched and within the uncertainties of the fiducial value obtained with the bursty continuity prior. The quenching time is slightly more recent $(24^{+6}_{-9} \text{ Myr})$, but consistent within the uncertainties quoted in Table 1.

1.4 Star-forming, High- $f_{\rm esc}$ interpretation

It should be noted that the complete absence of nebular lines always allows, by construction, a solution with $f_{\rm esc} \sim 1$ (regardless of whether the galaxy has been recently star forming or quiescent) – the question is whether this solution is accompanied by the production of ionising photons associated with ongoing star formation.

The fiducial BEAGLE posterior distribution does not highlight a solution with high $f_{\rm esc}$ and very recent star formation [80][26, 29]. On the contrary, while $f_{\rm esc}$ is unconstrained, even a value approaching unity indicates a low SFR< 0.1 $M_{\odot} \, {\rm yr}^{-1}$ at 3- σ level (fifth subplot from the left at the bottom of Extended Data Fig. 4).

To assess the very recently star-forming and high $f_{\rm esc}$ scenario quantitatively, we use BEAGLE to compare two SED models. The model already described (see 1.3.3) formally allows a star-forming solution with high $f_{\rm esc}$. The alternative model has a simplified SFH consisting of a constant SFR; in this way, low-SFR solutions are effectively removed by the constraint to form sufficient stellar mass of the appropriate age to reproduce the observed spectrum. This alternative model gives $f_{\rm esc} = 0.98^{+0.01}_{-0.04}$ and SFR = $0.63^{+0.05}_{-0.05} \,\mathrm{M_{\odot} yr^{-1}}$, which is a much higher SFR than the alternative solution. To select the preferred model, we use the Bayes ratio, i.e. the ratio between the evidence of the models. The log-difference between the evidences, i.e. the Bayes factor, is



A recently quenched galaxy 700 Myr after the Big Bang 19

Extended Data Fig. 5: Summary of key outputs by PROSPECTOR. Bottom left: corner plot with stellar mass M_{\star} , SFR, t_{form}, t_{quench}, dust attenuation A_V , A_{UV}/A_V , and stellar metallicity Z. Top right: PROSPECTOR maximum aposteriori model of the R100 spectrum.

 $ln(K) = 4.1 \pm 0.3$; according to Jeffreys' criterion [81], this is strong evidence for the quenched solution and we adopt it as our fiducial model.

As an additional test, we assumed a model with the same setup as the fiducial run, but forcing the escape fraction to $f_{\rm esc} > 0.9$. We find that the result is equal to the fiducial run, and the galaxy remains quenched.

1.5 Empirical measurements

To estimate the flux upper limits on H β and [O III] λ 5008 we sum the formal variance over three pixels. For EW_{H δ_A} we use the bands in the Lick definition [82], but without any further correction due to spectral resolution.

We derive an upper limit on the star-formation rate (SFR) from the $3-\sigma$ upper limit on the H β emission-line flux, $F(H\beta) < 6.1 \times 10^{-20} \text{ erg cm}^{-2} \text{ s}^{-1}$. To correct this flux for dust attenuation, we assume the Milky Way attenuation law (Cardelli et al. 1989 [83]), which appears appropriate for galaxies at least up until z = 2.5 [84, 85]. Given that H β is not detected, we cannot measure the Balmer decrement. We therefore derive the nebular A_V from the continuum $A_V = 0.51$ mag inferred from BEAGLE (the highest value between all models) and upscale this value by 0.64, the median continuum-to-nebular A_V ratio inferred from local galaxies [86] (of stellar mass comparable to JADES-GS-z7-01-QU). The flux is converted to a luminosity assuming the Planck18 cosmology [87]. To convert the H β attenuation-corrected luminosity to a SFR. we use the conversion factor $2.1 \times 10^{-42} \,\mathrm{M_{\odot} yr^{-1} \, erg^{-1} }$ s, appropriate for a Chabrier initial mass function with a high-mass cutoff of 100 M_{\odot} and metallicity $Z = 0.27 \ \text{Z}_{\odot}$ [85] (note that this value of the metallicity is higher than what inferred from the data; this provides a conservative estimate). This gives a SFR of $0.57 \,\mathrm{M_{\odot} \, vr^{-1}}$. Even stronger constraints come from the [O III] λ 5008 line: we find $F([O III]\lambda 5008) < 6.5 \times 10^{-20} \text{ erg s}^{-1} \text{ cm}^{-2}$, which, combined with a conservative assumption $[O_{III}]\lambda 5008/H\beta$ ratios in high-z galaxies [14, 15], implies a $3-\sigma$ limit on the SFR roughly five times lower than the H β -derived value (SFR = $0.12 \,\mathrm{M_{\odot} yr^{-1}}$).

Alternatively, assuming the median (and the extreme) observed Balmer decrement 3.5 (5.5) from Shapley et al. (2023) [85], we would obtain nebular A_V values of 0.63 and 2.05 mag, respectively. These translate into [O III] λ 5008derived SFRs of 0.10 and $0.34 \,\mathrm{M_{\odot} yr^{-1}}$, respectively. As a comparison, the SFR threshold for quiescence at z = 7.3 is 0.18 $\mathrm{M_{\odot} yr^{-1}}$ (obtained from the threshold in sSFR defined by $0.2/t_{\rm H}(z)$ [88] times the BEAGLE stellar mass). Thus in all but the most extreme scenario, JADES-GS-z7-01-QU would meet the formal threshold for quiescence. The absence of emission lines is independently confirmed by the medium-resolution spectrum (see Extended Data Fig. 1). **Code availability.** The PPXF, BAGPIPES and PROSPECTOR codes are publicly available. BEAGLE is available via a DOCKER image (distributed through DOCKER HUB) upon request at https://iap.fr/beagle.

Data availability. The reduced spectra that support the findings of this study are publicly available on GitHub: https://github.com/tobiaslooser/JWST-reveals-a-recently-mini-quenched-galaxy-at-z-7.3. See MAST at Space Telescope Science Institute for the original data: https://archive.stsci.edu/hlsp/jades.

Acknowledgements. We thank the referees for their highly helpful comments, based on which we have substantially improved the discussion and presentation of the results. TJL, FDE, RM, JW, WB, LS and JS acknowledge support by the Science and Technology Facilities Council (STFC), by the ERC through Advanced Grant 695671 "QUENCH", and by the UKRI Frontier Research grant RISE and FALL. TJL acknowledges support by the STFC Center for Doctoral Training in Data Intensive Science. RM also acknowledges funding from a research professorship from the Royal Society. JW further acknowledges support from the Fondation MERAC. This study made use of the Prospero high performance computing facility at Liverpool John Moores University. BDJ, EE, MR and BER acknowledge support from the JWST/NIRCam Science Team contract to the University of Arizona, NAS5-02015. ECL acknowledges support of an STFC Webb Fellowship (ST/W001438/1). SC acknowledges support by European Union's HE ERC Starting Grant No. 101040227 - WINGS. AJB, JC, AJC, AS, GJC acknowledge funding from the "FirstGalaxies" Advanced Grant from the European Research Council (ERC) under the European Union's Horizon 2020 research and innovation programme (Grant agreement No. 789056). RS acknowledges support from a STFC Ernest Rutherford Fellowship (ST/S004831/1). SA, BRP and MP acknowledges support from the research project PID2021-127718NB-I00 of the Spanish Ministry of Science and Innovation/State Agency of Research (MICIN/AEI). The Cosmic Dawn Center (DAWN) is funded by the Danish National Research Foundation under grant no.140. HÜ gratefully acknowledges support by the Isaac Newton Trust and by the Kavli Foundation through a Newton-Kavli Junior Fellowship. DJE is supported as a Simons Investigator and by JWST/NIRCam contract to the University of Arizona, NAS5-02015. Funding for this research was provided by the Johns Hopkins University, Institute for Data Intensive Engineering and Science (IDIES). The reserach of CCW is supported by NOIRLab, which is managed by the Association of Universities for Research in Astronomy (AURA) under a cooperative agreement with the National Science Foundation. This research is supported in part by the Australian Research Council Centre of Excellence for All Sky Astrophysics in 3 Dimensions (ASTRO 3D), through project number CE170100013.

We thank Christopher Lovell, Annalisa Pillepich, Deborah Sijacki and Nicolas Laporte for helpful comments and discussions.

Author contributions. TJL, FDE and RM led the writing of the paper. All authors have contributed to the interpretation of the results. TJL, JW, LS, ST, FDE, ECL, JC, BDJ, WB and KS led the spectro(-photometric) modelling of JADES-GS-z7-01-QU and the data visualisation. AB, AD, CNAW, CW, DJE, H-WR, MR, PF, RM, SAl and SAr contributed to the design of the JADES survey. CW contributed to the design of the spectroscopic observations and MSA

Springer Nature 2021 IAT_EX template

22 A recently quenched galaxy 700 Myr after the Big Bang

configurations. KH, ECL, JMH, JL, LW, RE and REH contributed the photometric redshift determination and target selection. AJC, AB, CNAW, ECL, HU, RB and KB, contributed to the selection, prioritisation and visual inspection of the targets. SCa, MC, JW, PF, GG, SAr and BRdP contributed to the NIRSpec data reduction and to the development of the NIRSpec pipeline. SAr, SCh, JC, MC, FDE, AdG, ECL, MM, RM, BRdP, TJL, AS, LS, JS, RS and JW contributed to the development of the JADES tools for the spectroscopic data analysis. BER, ST, BDJ, CNAW, DJE, IS, MR, RE and ZC contributed to the JADES imaging data reduction. CCW, ST, MM, BER, BDJ, CW, DJE, ZJ, JH, AS, KB, AJB, SC, SCh, JC, ECL, AdG, EE, NK, RM, EJN, MJR, LS, IS, RS, KS, HU and KW contributed to the JEMS survey. RHa, BER contributed to the JADES imaging data visualisation. BDJ, ST, AD, DPS, LW, MWT and RE contributed the modelling of galaxy photometry. NB and SAr contributed to the design and optimisation of the MSA configurations. PF, MS, TR, GG, NL, NK and BRdP contributed to the design, construction and commissioning of NIRSpec. MR, CNAW, EE, FS, KH and CCW contributed to the design, construction, and commissioning of NIRCam. BER, CW, DJE, DPS, MR, NL, and RM serve as the JADES Steering Committee.

Author information. The authors have no competing financial interests. Correspondence and requests for materials should be addressed to Tobias J. Looser (E-mail: tjl54@cam.ac.uk).

References

- Endsley, R., Stark, D.P., Whitler, L., Topping, M.W., Chen, Z., Plat, A., Chisholm, J., Charlot, S.: A JWST/NIRCam Study of Key Contributors to Reionization: The Star-forming and Ionizing Properties of UV-faint z ~ 7 - 8 Galaxies. arXiv e-prints, 2208–14999 (2022)
- [2] Tacchella, S., Johnson, B.D., Robertson, B.E., Carniani, S., D'Eugenio, F., Kumari, N., Maiolino, R., Nelson, E.J., Suess, K.A., Übler, H., Williams, C.C., Adebusola, A., Alberts, S., Arribas, S., Bhatawdekar, R., Bonaventura, N., Bowler, R.A.A., Bunker, A.J., Cameron, A.J., Curti, M., Egami, E., Eisenstein, D.J., Frye, B., Hainline, K., Helton, J.M., Ji, Z., Looser, T.J., Lyu, J., Perna, M., Rawle, T., Rieke, G., Rieke, M., Saxena, A., Sandles, L., Shivaei, I., Simmonds, C., Sun, F., Willmer, C.N.A., Willott, C.J., Witstok, J.: JWST NIRCam + NIRSpec: interstellar medium and stellar populations of young galaxies with rising star formation and evolving gas reservoirs. MNRAS 522(4), 6236–6249 (2023)
- [3] Mason, C.A., Trenti, M., Treu, T.: The brightest galaxies at cosmic dawn. MNRAS 521(1), 497–503 (2023)
- [4] Whitler, L., Stark, D.P., Endsley, R., Leja, J., Charlot, S., Chevallard, J.: Star formation histories of UV-luminous galaxies at z = 6.8: implications for stellar mass assembly at early cosmic times. MNRAS 519(4), 5859– 5881 (2023)
- [5] Endsley, R., Stark, D.P., Whitler, L., Topping, M.W., Johnson, B.D., Robertson, B., Tacchella, S., Baker, W.M., Bhatawdekar, R., Boyett, K., Bunker, A.J., Cameron, A.J., Carniani, S., Charlot, S., Chen, Z., Chevallard, J., Curtis-Lake, E., Danhaive, A.L., Egami, E., Eisenstein, D.J., Hainline, K., Helton, J.M., Ji, Z., Looser, T.J., Maiolino, R., Nelson, E., Puskás, D., Rieke, G., Rieke, M., Rix, H.-W., Sandles, L., Saxena, A., Simmonds, C., Smit, R., Sun, F., Williams, C.C., Willmer, C.N.A., Willott, C., Witstok, J.: The Star-forming and Ionizing Properties of Dwarf z~6-9 Galaxies in JADES: Insights on Bursty Star Formation and Ionized Bubble Growth. arXiv e-prints, 2306–05295 (2023)
- [6] Dome, T., Tacchella, S., Fialkov, A., Dekel, A., Ginzburg, O., Lapiner, S., Looser, T.J.: Mini-Quenching of High-Redshift Galaxies by Bursty Star Formation. arXiv e-prints, 2305–07066 (2023)
- [7] Merlin, E., Fortuni, F., Torelli, M., Santini, P., Castellano, M., Fontana, A., Grazian, A., Pentericci, L., Pilo, S., Schmidt, K.B.: Red and dead CANDELS: massive passive galaxies at the dawn of the Universe. MNRAS 490(3), 3309–3328 (2019)
- [8] Lovell, C.C., Roper, W., Vijayan, A.P., Seeyave, L., Irodotou, D., Wilkins,

S.M., Conselice, C.J., Fortuni, F., Kuusisto, J.K., Merlin, E., Santini, P., Thomas, P.: FLARES VIII. The Emergence of Passive Galaxies in the Early Universe (z > 5). arXiv e-prints, 2211–07540 (2022)

- [9] Glazebrook, K., Schreiber, C., Labbé, I., Nanayakkara, T., Kacprzak, G.G., Oesch, P.A., Papovich, C., Spitler, L.R., Straatman, C.M.S., Tran, K.-V.H., Yuan, T.: A massive, quiescent galaxy at a redshift of 3.717. Nature 544(7648), 71–74 (2017)
- [10] Carnall, A.C., McLeod, D.J., McLure, R.J., Dunlop, J.S., Begley, R., Cullen, F., Donnan, C.T., Hamadouche, M.L., Jewell, S.M., Jones, E.W., Pollock, C.L., Wild, V.: A first look at JWST CEERS: massive quiescent galaxies from 3 < z < 5. arXiv e-prints, 2208–00986 (2022)</p>
- [11] Valentino, F., Tanaka, M., Davidzon, I., Toft, S., Gómez-Guijarro, C., Stockmann, M., Onodera, M., Brammer, G., Ceverino, D., Faisst, A.L., Gallazzi, A., Hayward, C.C., Ilbert, O., Kubo, M., Magdis, G.E., Selsing, J., Shimakawa, R., Sparre, M., Steinhardt, C., Yabe, K., Zabl, J.: Quiescent Galaxies 1.5 Billion Years after the Big Bang and Their Progenitors. ApJ 889(2), 93 (2020)
- [12] Nanayakkara, T., Glazebrook, K., Jacobs, C., Schreiber, C., Brammer, G., Esdaile, J., Kacprzak, G.G., Labbe, I., Lagos, C., Marchesini, D., Marsan, Z.C., Nateghi, H., Oesch, P.A., Papovich, C., Remus, R.-S., Tran, K.-V.H.: A population of faint, old, and massive quiescent galaxies at 3 < z < 4 revealed by JWST NIRSpec Spectroscopy. arXiv e-prints, 2212–11638 (2022)
- [13] Oesch, P.A., Bouwens, R.J., Illingworth, G.D., Carollo, C.M., Franx, M., Labbé, I., Magee, D., Stiavelli, M., Trenti, M., van Dokkum, P.G.: z ~7 Galaxies in the HUDF: First Epoch WFC3/IR Results. ApJ 709(1), 16–20 (2010)
- [14] Cameron, A.J., Saxena, A., Bunker, A.J., D'Eugenio, F., Carniani, S., Maiolino, R., Curtis-Lake, E., Ferruit, P., Jakobsen, P., Arribas, S., Bonaventura, N., Charlot, S., Chevallard, J., Curti, M., Looser, T.J., Maseda, M.V., Rawle, T., Rodríguez Del Pino, B., Smit, R., Übler, H., Willott, C., Witstok, J., Egami, E., Eisenstein, D.J., Johnson, B.D., Hainline, K., Rieke, M., Robertson, B.E., Stark, D.P., Tacchella, S., Williams, C.C., Bhatawdekar, R., Bowler, R., Boyett, K., Circosta, C., Helton, J.M., Jones, G.C., Kumari, N., Ji, Z., Nelson, E., Parlanti, E., Sandles, L., Scholtz, J., Sun, F.: JADES: Probing interstellar medium conditions at z ~ 5.5 - 9.5 with ultra-deep JWST/NIRSpec spectroscopy. arXiv e-prints, 2302-04298 (2023)
- [15] Sanders, R.L., Shapley, A.E., Topping, M.W., Reddy, N.A., Brammer, G.B.: Excitation and Ionization Properties of Star-forming Galaxies at

z=2.0-9.3 with JWST/NIRSpec. arXiv e-prints, 2301–06696 (2023)

- [16] Bhatawdekar, R., Conselice, C.J.: UV Spectral Slopes at z = 6-9 in the Hubble Frontier Fields: Lack of Evidence for Unusual or Population III Stellar Populations. ApJ 909(2), 144 (2021)
- [17] Bunker, A.J., Saxena, A., Cameron, A.J., Willott, C.J., Curtis-Lake, E., Jakobsen, P., Carniani, S., Smit, R., Maiolino, R., Witstok, J., Curti, M., D'Eugenio, F., Jones, G.C., Ferruit, P., Arribas, S., Charlot, S., Chevallard, J., Giardino, G., de Graaff, A., Looser, T.J., Luetzgendorf, N., Maseda, M.V., Rawle, T., Rix, H.-W., Rodriguez Del Pino, B., Alberts, S., Egami, E., Eisenstein, D.J., Endsley, R., Hainline, K., Hausen, R., Johnson, B.D., Rieke, G., Rieke, M., Robertson, B.E., Shivaei, I., Stark, D.P., Sun, F., Tacchella, S., Tang, M., Williams, C.C., Willmer, C.N.A., Baker, W.M., Baum, S., Bhatawdekar, R., Bowler, R., Boyett, K., Chen, Z., Circosta, C., Helton, J.M., Ji, Z., Lyu, J., Nelson, E., Parlanti, E., Perna, M., Sandles, L., Scholtz, J., Suess, K.A., Topping, M.W., Uebler, H., Wallace, I.E.B., Whitler, L.: JADES NIRSpec Spectroscopy of GN-z11: Lyman-α emission and possible enhanced nitrogen abundance in a z = 10.60 luminous galaxy. arXiv e-prints, 2302–07256 (2023)
- [18] Goto, T.: A catalogue of local E+A (post-starburst) galaxies selected from the Sloan Digital Sky Survey Data Release 5. MNRAS 381(1), 187–193 (2007)
- [19] Wu, P.-F., van der Wel, A., Bezanson, R., Gallazzi, A., Pacifici, C., Straatman, C.M.S., Barišić, I., Bell, E.F., Chauke, P., van Houdt, J., Franx, M., Muzzin, A., Sobral, D., Wild, V.: Fast and Slow Paths to Quiescence: Ages and Sizes of 400 Quiescent Galaxies from the LEGA-C Survey. ApJ 868(1), 37 (2018)
- [20] Hashimoto, T., Laporte, N., Mawatari, K., Ellis, R.S., Inoue, A.K., Zackrisson, E., Roberts-Borsani, G., Zheng, W., Tamura, Y., Bauer, F.E., Fletcher, T., Harikane, Y., Hatsukade, B., Hayatsu, N.H., Matsuda, Y., Matsuo, H., Okamoto, T., Ouchi, M., Pelló, R., Rydberg, C.-E., Shimizu, I., Taniguchi, Y., Umehata, H., Yoshida, N.: The onset of star formation 250 million years after the Big Bang. Nature **557**(7705), 392–395 (2018)
- [21] Roberts-Borsani, G.W., Ellis, R.S., Laporte, N.: Interpreting the Spitzer/IRAC colours of $7 \le z \le 9$ galaxies: distinguishing between line emission and starlight using ALMA. MNRAS **497**(3), 3440–3450 (2020)
- [22] Laporte, N., Meyer, R.A., Ellis, R.S., Robertson, B.E., Chisholm, J., Roberts-Borsani, G.W.: Probing cosmic dawn: Ages and star formation histories of candidate z ≥ 9 galaxies. MNRAS 505(3), 3336–3346 (2021)
- [23] Williams, R.J., Quadri, R.F., Franx, M., van Dokkum, P., Labbé, I.:

Detection of Quiescent Galaxies in a Bicolor Sequence from Z = 0-2. ApJ **691**(2), 1879–1895 (2009)

- [24] Belli, S., Newman, A.B., Ellis, R.S.: MOSFIRE Spectroscopy of Quiescent Galaxies at 1.5 < z < 2.5. II. Star Formation Histories and Galaxy Quenching. ApJ 874(1), 17 (2019)
- [25] Park, M., Belli, S., Conroy, C., Tacchella, S., Leja, J., Cutler, S.E., Johnson, B.D., Nelson, E.J., Emami, R.: Rapid Quenching of Galaxies at Cosmic Noon. arXiv e-prints, 2210–03747 (2022)
- [26] Zackrisson, E., Binggeli, C., Finlator, K., Gnedin, N.Y., Paardekooper, J.-P., Shimizu, I., Inoue, A.K., Jensen, H., Micheva, G., Khochfar, S., Dalla Vecchia, C.: The Spectral Evolution of the First Galaxies. III. Simulated James Webb Space Telescope Spectra of Reionization-epoch Galaxies with Lyman-continuum Leakage. ApJ 836(1), 78 (2017)
- [27] Rosdahl, J., Blaizot, J., Katz, H., Kimm, T., Garel, T., Haehnelt, M., Keating, L.C., Martin-Alvarez, S., Michel-Dansac, L., Ocvirk, P.: LyC escape from SPHINX galaxies in the Epoch of Reionization. MNRAS 515(2), 2386–2414 (2022)
- [28] Katz, H., Saxena, A., Rosdahl, J., Kimm, T., Blaizot, J., Garel, T., Michel-Dansac, L., Haehnelt, M., Ellis, R.S., Pentericci, L., Devriendt, J., Slyz, A.: Two modes of LyC escape from bursty star formation: implications for [C II] deficits and the sources of reionization. MNRAS 518(1), 270–285 (2023)
- [29] Topping, M.W., Stark, D.P., Endsley, R., Plat, A., Whitler, L., Chen, Z., Charlot, S.: Searching for Extremely Blue UV Continuum Slopes at z = 7-11 in JWST/NIRCam Imaging: Implications for Stellar Metallicity and Ionizing Photon Escape in Early Galaxies. ApJ 941(2), 153 (2022)
- [30] Baron, D., Netzer, H., French, K.D., Lutz, D., Davies, R.I., Prochaska, J.X.: Some post-starburst galaxies are not truly post starburst. arXiv e-prints, 2204–11881 (2022)
- [31] Sandles, L., D'Eugenio, F., Maiolino, R., Looser, T.J., Arribas, S., Baker, W.M., Bonaventura, N., Bunker, A.J., Cameron, A.J., Carniani, S., Charlot, S., Chevallard, J., Curti, M., Curtis-Lake, E., de Graaff, A., Eisenstein, D.J., Hainline, K., Ji, Z., Johnson, B.D., Jones, G.C., Kumari, N., Nelson, E., Perna, M., Rawle, T., Rix, H.-W., Robertson, B., Rodriguez Del Pino, B., Scholtz, J., Shivaei, I., Smit, R., Sun, F., Tacchella, S., Uebler, H., Williams, C.C., Willott, C., Witstok, J.: JADES: Balmer Decrement Measurements at redshifts 4 < z < 7. arXiv e-prints, 2306–03931 (2023)

- [32] Tacchella, S., Johnson, B.D., Robertson, B.E., Carniani, S., D'Eugenio, F., Kumar, N., Maiolino, R., Nelson, E.J., Suess, K.A., Übler, H., Williams, C.C., Adebusola, A., Alberts, S., Arribas, S., Bhatawdekar, R., Bonaventura, N., Bowler, R.A.A., Bunker, A.J., Cameron, A.J., Curti, M., Egami, E., Eisenstein, D.J., Frye, B., Hainline, K., Helton, J.M., Ji, Z., Looser, T.J., Lyu, J., Perna, M., Rawle, T., Rieke, G., Rieke, M., Saxena, A., Sandles, L., Shivaei, I., Simmonds, C., Sun, F., Willmer, C.N.A., Willott, C.J., Witstok, J.: JWST NIRCam+NIRSpec: Interstellar medium and stellar populations of young galaxies with rising star formation and evolving gas reservoirs. arXiv e-prints, 2208–03281 (2022)
- [33] Steinhardt, C.L., Speagle, J.S., Capak, P., Silverman, J.D., Carollo, M., Dunlop, J., Hashimoto, Y., Hsieh, B.-C., Ilbert, O., Le Fevre, O., Le Floc'h, E., Lee, N., Lin, L., Lin, Y.-T., Masters, D., McCracken, H.J., Nagao, T., Petric, A., Salvato, M., Sanders, D., Scoville, N., Sheth, K., Strauss, M.A., Taniguchi, Y.: Star Formation at 4 < z < 6 from the Spitzer Large Area Survey with Hyper-Suprime-Cam (SPLASH). ApJ **791**(2), 25 (2014)
- [34] Pearson, W.J., Wang, L., Hurley, P.D., Małek, K., Buat, V., Burgarella, D., Farrah, D., Oliver, S.J., Smith, D.J.B., van der Tak, F.F.S.: Main sequence of star forming galaxies beyond the Herschel confusion limit. A&A 615, 146 (2018)
- [35] Sandles, L., Curtis-Lake, E., Charlot, S., Chevallard, J., Maiolino, R.: Bayesian hierarchical modelling of the M_{*}-SFR relation from $1 \leq z \leq 6$ in ASTRODEEP. MNRAS **515**(2), 2951–2969 (2022)
- [36] Santini, P., Fontana, A., Castellano, M., Di Criscienzo, M., Merlin, E., Amorin, R., Cullen, F., Daddi, E., Dickinson, M., Dunlop, J.S., Grazian, A., Lamastra, A., McLure, R.J., Michałowski, M.J., Pentericci, L., Shu, X.: The Star Formation Main Sequence in the Hubble Space Telescope Frontier Fields. ApJ 847(1), 76 (2017)
- [37] Laporte, N., Ellis, R.S., Witten, C.E.C., Roberts-Borsani, G.: Resolving Ambiguities in the Inferred Star Formation Histories of Intense [O III] Emitters in the Reionisation Era. arXiv e-prints, 2212–05072 (2022)
- [38] Efstathiou, G.: Suppressing the formation of dwarf galaxies via photoionization. MNRAS 256(2), 43–47 (1992)
- [39] Katz, H., Ramsoy, M., Rosdahl, J., Kimm, T., Blaizot, J., Haehnelt, M.G., Michel-Dansac, L., Garel, T., Laigle, C., Devriendt, J., Slyz, A.: How to quench a dwarf galaxy: The impact of inhomogeneous reionization on dwarf galaxies and cosmic filaments. MNRAS 494(2), 2200–2220 (2020)
- [40] Peng, Y.-j., Lilly, S.J., Kovač, K., Bolzonella, M., Pozzetti, L., Renzini,

A., Zamorani, G., Ilbert, O., Knobel, C., Iovino, A., Maier, C., Cucciati,
O., Tasca, L., Carollo, C.M., Silverman, J., Kampczyk, P., de Ravel, L.,
Sanders, D., Scoville, N., Contini, T., Mainieri, V., Scodeggio, M., Kneib,
J.-P., Le Fèvre, O., Bardelli, S., Bongiorno, A., Caputi, K., Coppa, G.,
de la Torre, S., Franzetti, P., Garilli, B., Lamareille, F., Le Borgne, J.-F.,
Le Brun, V., Mignoli, M., Perez Montero, E., Pello, R., Ricciardelli, E.,
Tanaka, M., Tresse, L., Vergani, D., Welikala, N., Zucca, E., Oesch, P.,
Abbas, U., Barnes, L., Bordoloi, R., Bottini, D., Cappi, A., Cassata, P.,
Cimatti, A., Fumana, M., Hasinger, G., Koekemoer, A., Leauthaud, A.,
Maccagni, D., Marinoni, C., McCracken, H., Memeo, P., Meneux, B., Nair,
P., Porciani, C., Presotto, V., Scaramella, R.: Mass and Environment as
Drivers of Galaxy Evolution in SDSS and zCOSMOS and the Origin of
the Schechter Function. ApJ **721**, 193–221 (2010)

- [41] Bluck, A.F.L., Maiolino, R., Piotrowska, J.M., Trussler, J., Ellison, S.L., Sánchez, S.F., Thorp, M.D., Teimoorinia, H., Moreno, J., Conselice, C.J.: How do central and satellite galaxies quench? - Insights from spatially resolved spectroscopy in the MaNGA survey. MNRAS 499(1), 230–268 (2020)
- [42] Gelli, V., Salvadori, S., Ferrara, A., Pallottini, A., Carniani, S.: Dwarf Satellites of High-z Lyman Break Galaxies: A Free Lunch for JWST. ApJ 913(2), 25 (2021)
- [43] Koudmani, S., Sijacki, D., Bourne, M.A., Smith, M.C.: Fast and energetic AGN-driven outflows in simulated dwarf galaxies. MNRAS 484(2), 2047– 2066 (2019)
- [44] Peng, Y., Maiolino, R., Cochrane, R.: Strangulation as the primary mechanism for shutting down star formation in galaxies. Nature 521(7551), 192–195 (2015)
- [45] Trussler, J., Maiolino, R., Maraston, C., Peng, Y., Thomas, D., Goddard, D., Lian, J.: Both starvation and outflows drive galaxy quenching. MNRAS 491(4), 5406–5434 (2020)
- [46] Ceverino, D., Klessen, R.S., Glover, S.C.O.: FirstLight II. Star formation rates of primeval galaxies from z=5-15. MNRAS 480(4), 4842–4850 (2018)
- [47] Kimm, T., Cen, R., Devriendt, J., Dubois, Y., Slyz, A.: Towards simulating star formation in turbulent high-z galaxies with mechanical supernova feedback. MNRAS 451(3), 2900–2921 (2015)
- [48] Ma, X., Hopkins, P.F., Garrison-Kimmel, S., Faucher-Giguère, C.-A., Quataert, E., Boylan-Kolchin, M., Hayward, C.C., Feldmann, R., Kereš,

D.: Simulating galaxies in the reionization era with FIRE-2: galaxy scaling relations, stellar mass functions, and luminosity functions. MNRAS **478**(2), 1694–1715 (2018)

- [49] Penny, S.J., Masters, K.L., Smethurst, R., Nichol, R.C., Krawczyk, C.M., Bizyaev, D., Greene, O., Liu, C., Marinelli, M., Rembold, S.B., Riffel, R.A., Ilha, G.d.S., Wylezalek, D., Andrews, B.H., Bundy, K., Drory, N., Oravetz, D., Pan, K.: SDSS-IV MaNGA: evidence of the importance of AGN feedback in low-mass galaxies. MNRAS 476(1), 979–998 (2018)
- [50] Jakobsen, P., Ferruit, P., Alves de Oliveira, C., Arribas, S., Bagnasco, G., Barho, R., Beck, T.L., Birkmann, S., Böker, T., Bunker, A.J., Charlot, S., de Jong, P., de Marchi, G., Ehrenwinkler, R., Falcolini, M., Fels, R., Franx, M., Franz, D., Funke, M., Giardino, G., Gnata, X., Holota, W., Honnen, K., Jensen, P.L., Jentsch, M., Johnson, T., Jollet, D., Karl, H., Kling, G., Köhler, J., Kolm, M.-G., Kumari, N., Lander, M.E., Lemke, R., López-Caniego, M., Lützgendorf, N., Maiolino, R., Manjavacas, E., Marston, A., Maschmann, M., Maurer, R., Messerschmidt, B., Moseley, S.H., Mosner, P., Mott, D.B., Muzerolle, J., Pirzkal, N., Pittet, J.-F., Plitzke, A., Posselt, W., Rapp, B., Rauscher, B.J., Rawle, T., Rix, H.-W., Rödel, A., Rumler, P., Sabbi, E., Salvignol, J.-C., Schmid, T., Sirianni, M., Smith, C., Strada, P., te Plate, M., Valenti, J., Wettemann, T., Wiehe, T., Wiesmayer, M., Willott, C.J., Wright, R., Zeidler, P., Zincke, C.: The Near-Infrared Spectrograph (NIRSpec) on the James Webb Space Telescope. I. Overview of the instrument and its capabilities. A&A **661**, 80 (2022)
- [51] Ferruit, P., Jakobsen, P., Giardino, G., Rawle, T., Alves de Oliveira, C., Arribas, S., Beck, T.L., Birkmann, S., Böker, T., Bunker, A.J., Charlot, S., de Marchi, G., Franx, M., Henry, A., Karakla, D., Kassin, S.A., Kumari, N., López-Caniego, M., Lützgendorf, N., Maiolino, R., Manjavacas, E., Marston, A., Moseley, S.H., Muzerolle, J., Pirzkal, N., Rauscher, B., Rix, H.-W., Sabbi, E., Sirianni, M., te Plate, M., Valenti, J., Willott, C.J., Zeidler, P.: The Near-Infrared Spectrograph (NIRSpec) on the James Webb Space Telescope. II. Multi-object spectroscopy (MOS). A&A 661, 81 (2022)
- [52] Bunker, A.J., Cameron, A.J., Curtis-Lake, E., Jakobsen, P., Carniani, S., Curti, M., Witstok, J., Maiolino, R., D'Eugenio, F., Looser, T.J., Willott, C., Bonaventura, N., Hainline, K., Uebler, H., Willmer, C.N.A., Saxena, A., Smit, R., Alberts, S., Arribas, S., Baker, W.M., Baum, S., Bhatawdekar, R., Bowler, R.A.A., Boyett, K., Charlot, S., Chen, Z., Chevallard, J., Circosta, C., DeCoursey, C., de Graaff, A., Egami, E., Eisenstein, D.J., Endsley, R., Ferruit, P., Giardino, G., Hausen, R., Helton, J.M., Hviding, R.E., Ji, Z., Johnson, B.D., Jones, G.C., Kumari, N., Laseter, I., Luetzgendorf, N., Maseda, M.V., Nelson, E., Parlanti, E., Perna, M., Rawle, T., Rix, H.-W., Rieke, M., Robertson, B., Rodriguez

Del Pino, B., Sandles, L., Scholtz, J., Sharpe, K., Skarbinski, M., Stark, D.P., Sun, F., Tacchella, S., Topping, M.W., Villanueva, N.C., Wallace, I.E.B., Williams, C.C., Woodrum, C.: JADES NIRSpec Initial Data Release for the Hubble Ultra Deep Field: Redshifts and Line Fluxes of Distant Galaxies from the Deepest JWST Cycle 1 NIRSpec Multi-Object Spectroscopy. arXiv e-prints, 2306–02467 (2023)

- [53] Williams, C.C., Tacchella, S., Maseda, M.V., Robertson, B.E., Johnson, B.D., Willott, C.J., Eisenstein, D.J., Willmer, C.N.A., Ji, Z., Hainline, K.N., Helton, J.M., Alberts, S., Baum, S., Bhatawdekar, R., Boyett, K., Bunker, A.J., Carniani, S., Charlot, S., Chevallard, J., Curtis-Lake, E., de Graaf, A., Egami, E., Franx, M., Kumari, N., Maiolino, R., Nelson, E.J., Rieke, M.J., Sandles, L., Shivaei, I., Simmonds, C., Smit, R., Suess, K.A., Sun, F., Ubler, H., Witstok, J.: JEMS: A deep medium-band imaging survey in the Hubble Ultra-Deep Field with JWST NIRCam & NIRISS. arXiv e-prints, 2301–09780 (2023)
- [54] Rieke, M.J., Kelly, D., Horner, S.: Overview of James Webb Space Telescope and NIRCam's Role. In: Heaney, J.B., Burriesci, L.G. (eds.) Cryogenic Optical Systems and Instruments XI. Society of Photo-Optical Instrumentation Engineers (SPIE) Conference Series, vol. 5904, pp. 1–8 (2005)
- [55] Rieke, M.J., Kelly, D.M., Misselt, K., Stansberry, J., Boyer, M., Beatty, T., Egami, E., Florian, M., Greene, T.P., Hainline, K.: NIRCam Performance on JWST In Flight. arXiv e-prints, 2212–12069 (2022)
- [56] Robertson, B.E., Tacchella, S., Johnson, B.D., Hainline, K., Whitler, L., Eisenstein, D.J., Endsley, R., Rieke, M., Stark, D.P., Alberts, S., Dressler, A., Egami, E., Hausen, R., Rieke, G., Shivaei, I., Williams, C.C., Willmer, C.N.A., Arribas, S., Bonaventura, N., Bunker, A., Cameron, A.J., Carniani, S., Charlot, S., Chevallard, J., Curti, M., Curtis-Lake, E., D'Eugenio, F., Jakobsen, P., Looser, T.J., Lützgendorf, N., Maiolino, R., Maseda, M.V., Rawle, T., Rix, H.-W., Smit, R., Übler, H., Willott, C., Witstok, J., Baum, S., Bhatawdekar, R., Boyett, K., Chen, Z., de Graaff, A., Florian, M., Helton, J.M., Hviding, R.E., Ji, Z., Kumari, N., Lyu, J., Nelson, E., Sandles, L., Saxena, A., Suess, K.A., Sun, F., Topping, M., Wallace, I.E.B.: Discovery and properties of the earliest galaxies with confirmed distances. arXiv e-prints, 2212–04480 (2022)
- [57] Tacchella, S., Eisenstein, D.J., Hainline, K., Johnson, B.D., Baker, W.M., Helton, J.M., Robertson, B., Suess, K.A., Chen, Z., Nelson, E., Puskás, D., Sun, F., Alberts, S., Egami, E., Hausen, R., Rieke, G., Rieke, M., Shivaei, I., Williams, C.C., Willmer, C.N.A., Bunker, A., Cameron, A.J., Carniani, S., Charlot, S., Curti, M., Curtis-Lake, E., Looser, T.J., Maiolino, R., Maseda, M.V., Rawle, T., Rix, H.-W., Smit, R., Übler, H., Willott, C.,

Witstok, J., Baum, S., Bhatawdekar, R., Boyett, K., Danhaive, A.L., de Graaff, A., Endsley, R., Ji, Z., Lyu, J., Sandles, L., Saxena, A., Scholtz, J., Topping, M.W., Whitler, L.: JADES Imaging of GN-z11: Revealing the Morphology and Environment of a Luminous Galaxy 430 Myr After the Big Bang. arXiv e-prints, 2302–07234 (2023)

- [58] Cappellari, M.: Improving the full spectrum fitting method: accurate convolution with Gauss-Hermite functions. MNRAS 466(1), 798–811 (2017)
- [59] Cappellari, M.: Full spectrum fitting with photometry in ppxf: nonparametric star formation history, metallicity and the quenching boundary from 3200 LEGA-C galaxies at redshift z~0.8. arXiv e-prints, 2208–14974 (2022)
- [60] Conroy, C., Naidu, R.P., Zaritsky, D., Bonaca, A., Cargile, P., Johnson, B.D., Caldwell, N.: Resolving the Metallicity Distribution of the Stellar Halo with the H3 Survey. ApJ 887(2), 237 (2019)
- [61] Choi, J., Dotter, A., Conroy, C., Cantiello, M., Paxton, B., Johnson, B.D.: Mesa Isochrones and Stellar Tracks (MIST). I. Solar-scaled Models. ApJ 823(2), 102 (2016)
- [62] Calzetti, D., Armus, L., Bohlin, R.C., Kinney, A.L., Koornneef, J., Storchi-Bergmann, T.: The Dust Content and Opacity of Actively Starforming Galaxies. ApJ 533(2), 682–695 (2000)
- [63] Looser, T.J., D'Eugenio, F., Maiolino, R., Tacchella, S., Curti, M., Arribas, S., Baker, W.M., Baum, S., Bonaventura, N., Boyett, K., Bunker, A.J., Carniani, S., Charlot, S., Chevallard, J., Curtis-Lake, E., Danhaive, A.L., Eisenstein, D.J., de Graaff, A., Hainline, K., Ji, Z., Johnson, B.D., Kumari, N., Nelson, E., Parlanti, E., Rix, H.-W., Robertson, B., Rodríguez Del Pino, B., Sandles, L., Scholtz, J., Smit, R., Stark, D.P., Übler, H., Williams, C.C., Willott, C., Witstok, J.: JADES: Differing assembly histories of galaxies – Observational evidence for bursty SFHs and (mini-)quenching in the first billion years of the Universe. arXiv e-prints, 2306–02470 (2023)
- [64] Carnall, A.C., McLure, R.J., Dunlop, J.S., Davé, R.: Inferring the star formation histories of massive quiescent galaxies with BAGPIPES: evidence for multiple quenching mechanisms. MNRAS 480(4), 4379–4401 (2018)
- [65] Witstok, J., Shivaei, I., Smit, R., Maiolino, R., Carniani, S., Curtis-Lake, E., Ferruit, P., Arribas, S., Bunker, A.J., Cameron, A.J., Charlot, S., Chevallard, J., Curti, M., de Graaff, A., D'Eugenio, F., Giardino, G., Looser, T.J., Rawle, T., Rodríguez del Pino, B., Willott, C., Alberts, S., Baker, W.M., Boyett, K., Egami, E., Eisenstein, D.J., Endsley, R.,

Hainline, K.N., Ji, Z., Johnson, B.D., Kumari, N., Lyu, J., Nelson, E., Perna, M., Rieke, M., Robertson, B.E., Sandles, L., Saxena, A., Scholtz, J., Sun, F., Tacchella, S., Williams, C.C., Willmer, C.N.A.: Carbonaceous dust grains within galaxies seen in the first billion years of cosmic time. arXiv e-prints, 2302–05468 (2023)

- [66] Bruzual, G., Charlot, S.: Stellar population synthesis at the resolution of 2003. MNRAS 344(4), 1000–1028 (2003)
- [67] Chevallard, J., Charlot, S.: Modelling and interpreting spectral energy distributions of galaxies with BEAGLE. MNRAS 462(2), 1415–1443 (2016)
- [68] Sánchez-Blázquez, P., Peletier, R.F., Jiménez-Vicente, J., Cardiel, N., Cenarro, A.J., Falcón-Barroso, J., Gorgas, J., Selam, S., Vazdekis, A.: Medium-resolution Isaac Newton Telescope library of empirical spectra. MNRAS 371(2), 703–718 (2006)
- [69] Bressan, A., Marigo, P., Girardi, L., Salasnich, B., Dal Cero, C., Rubele, S., Nanni, A.: PARSEC: stellar tracks and isochrones with the PAdova and TRieste Stellar Evolution Code. MNRAS 427(1), 127–145 (2012)
- [70] Marigo, P., Bressan, A., Nanni, A., Girardi, L., Pumo, M.L.: Evolution of thermally pulsing asymptotic giant branch stars - I. The COLIBRI code. MNRAS 434(1), 488–526 (2013)
- [71] Ferland, G.J., Chatzikos, M., Guzmán, F., Lykins, M.L., van Hoof, P.A.M., Williams, R.J.R., Abel, N.P., Badnell, N.R., Keenan, F.P., Porter, R.L., Stancil, P.C.: The 2017 Release Cloudy. RMxAA 53, 385–438 (2017)
- [72] Charlot, S., Fall, S.M.: A Simple Model for the Absorption of Starlight by Dust in Galaxies. ApJ 539(2), 718–731 (2000)
- [73] Chevallard, J., Curtis-Lake, E., Charlot, S., Ferruit, P., Giardino, G., Franx, M., Maseda, M.V., Amorin, R., Arribas, S., Bunker, A., Carniani, S., Husemann, B., Jakobsen, P., Maiolino, R., Pforr, J., Rawle, T.D., Rix, H.-W., Smit, R., Willott, C.J.: Simulating and interpreting deep observations in the Hubble Ultra Deep Field with the JWST/NIRSpec low-resolution 'prism'. MNRAS 483(2), 2621–2640 (2019)
- [74] Carnall, A.C., McLure, R.J., Dunlop, J.S., Cullen, F., McLeod, D.J., Wild, V., Johnson, B.D., Appleby, S., Davé, R., Amorin, R., Bolzonella, M., Castellano, M., Cimatti, A., Cucciati, O., Gargiulo, A., Garilli, B., Marchi, F., Pentericci, L., Pozzetti, L., Schreiber, C., Talia, M., Zamorani, G.: The VANDELS survey: the star-formation histories of massive quiescent galaxies at 1.0 < z < 1.3. MNRAS 490(1), 417–439 (2019)</p>

- [75] Carnall, A.C., McLure, R.J., Dunlop, J.S., McLeod, D.J., Wild, V., Cullen, F., Magee, D., Begley, R., Cimatti, A., Donnan, C.T., Hamadouche, M.L., Jewell, S.M., Walker, S.: A massive quiescent galaxy at redshift 4.658. arXiv e-prints, 2301–11413 (2023)
- [76] Chevallard, J., Charlot, S.: Modelling and interpreting spectral energy distributions of galaxies with BEAGLE. MNRAS 462(2), 1415–1443 (2016)
- [77] Johnson, B.D., Leja, J., Conroy, C., Speagle, J.S.: Stellar Population Inference with Prospector. ApJS 254(2), 22 (2021)
- [78] Tacchella, S., Conroy, C., Faber, S.M., Johnson, B.D., Leja, J., Barro, G., Cunningham, E.C., Deason, A.J., Guhathakurta, P., Guo, Y., Hernquist, L., Koo, D.C., McKinnon, K., Rockosi, C.M., Speagle, J.S., van Dokkum, P., Yesuf, H.M.: Fast, Slow, Early, Late: Quenching Massive Galaxies at z ~ 0.8. ApJ **926**(2), 134 (2022)
- [79] Leja, J., Carnall, A.C., Johnson, B.D., Conroy, C., Speagle, J.S.: How to Measure Galaxy Star Formation Histories. II. Nonparametric Models. ApJ 876(1), 3 (2019)
- [80] Trebitsch, M., Blaizot, J., Rosdahl, J., Devriendt, J., Slyz, A.: Fluctuating feedback-regulated escape fraction of ionizing radiation in low-mass, highredshift galaxies. MNRAS 470(1), 224–239 (2017)
- [81] Jeffreys, H.: Theory of Probability. Clarendon Press, Oxford, England (1939)
- [82] Worthey, G., Faber, S.M., Gonzalez, J.J., Burstein, D.: Old stellar populations. 5: Absorption feature indices for the complete LICK/IDS sample of stars. ApJS 94, 687–722 (1994)
- [83] Cardelli, J.A., Clayton, G.C., Mathis, J.S.: The relationship between infrared, optical, and ultraviolet extinction. ApJ 345, 245–256 (1989)
- [84] Reddy, N.A., Oesch, P.A., Bouwens, R.J., Montes, M., Illingworth, G.D., Steidel, C.C., van Dokkum, P.G., Atek, H., Carollo, M.C., Cibinel, A., Holden, B., Labbé, I., Magee, D., Morselli, L., Nelson, E.J., Wilkins, S.: The HDUV Survey: A Revised Assessment of the Relationship between UV Slope and Dust Attenuation for High-redshift Galaxies. ApJ 853(1), 56 (2018)
- [85] Shapley, A.E., Sanders, R.L., Reddy, N.A., Topping, M.W., Brammer, G.B.: JWST/NIRSpec Balmer-line Measurements of Star Formation and Dust Attenuation at z~3-6. arXiv e-prints, 2301–03241 (2023)

- [86] Zahid, H.J., Kudritzki, R.-P., Conroy, C., Andrews, B., Ho, I.-T.: Stellar Absorption Line Analysis of Local Star-forming Galaxies: The Relation between Stellar Mass, Metallicity, Dust Attenuation, and Star Formation Rate. ApJ 847(1), 18 (2017)
- [87] Planck Collaboration, Aghanim, N., Akrami, Y., Ashdown, M., Aumont, J., Baccigalupi, C., Ballardini, M., Banday, A.J., Barreiro, R.B., Bartolo, N., Basak, S., Battye, R., Benabed, K., Bernard, J.-P., Bersanelli, M., Bielewicz, P., Bock, J.J., Bond, J.R., Borrill, J., Bouchet, F.R., Boulanger, F., Bucher, M., Burigana, C., Butler, R.C., Calabrese, E., Cardoso, J.-F., Carron, J., Challinor, A., Chiang, H.C., Chluba, J., Colombo, L.P.L., Combet, C., Contreras, D., Crill, B.P., Cuttaia, F., de Bernardis, P., de Zotti, G., Delabrouille, J., Delouis, J.-M., Di Valentino, E., Diego, J.M., Doré, O., Douspis, M., Ducout, A., Dupac, X., Dusini, S., Efstathiou, G., Elsner, F., Enßlin, T.A., Eriksen, H.K., Fantaye, Y., Farhang, M., Fergusson, J., Fernandez-Cobos, R., Finelli, F., Forastieri, F., Frailis, M., Fraisse, A.A., Franceschi, E., Frolov, A., Galeotta, S., Galli, S., Ganga, K., Génova-Santos, R.T., Gerbino, M., Ghosh, T., González-Nuevo, J., Górski, K.M., Gratton, S., Gruppuso, A., Gudmundsson, J.E., Hamann, J., Handley, W., Hansen, F.K., Herranz, D., Hildebrandt, S.R., Hivon, E., Huang, Z., Jaffe, A.H., Jones, W.C., Karakci, A., Keihänen, E., Keskitalo, R., Kiiveri, K., Kim, J., Kisner, T.S., Knox, L., Krachmalnicoff, N., Kunz, M., Kurki-Suonio, H., Lagache, G., Lamarre, J.-M., Lasenby, A., Lattanzi, M., Lawrence, C.R., Le Jeune, M., Lemos, P., Lesgourgues, J., Levrier, F., Lewis, A., Liguori, M., Lilje, P.B., Lilley, M., Lindholm, V., López-Caniego, M., Lubin, P.M., Ma, Y.-Z., Macías-Pérez, J.F., Maggio, G., Maino, D., Mandolesi, N., Mangilli, A., Marcos-Caballero, A., Maris, M., Martin, P.G., Martinelli, M., Martínez-González, E., Matarrese, S., Mauri, N., McEwen, J.D., Meinhold, P.R., Melchiorri, A., Mennella, A., Migliaccio, M., Millea, M., Mitra, S., Miville-Deschênes, M.-A., Molinari, D., Montier, L., Morgante, G., Moss, A., Natoli, P., Nørgaard-Nielsen, H.U., Pagano, L., Paoletti, D., Partridge, B., Patanchon, G., Peiris, H.V., Perrotta, F., Pettorino, V., Piacentini, F., Polastri, L., Polenta, G., Puget, J.-L., Rachen, J.P., Reinecke, M., Remazeilles, M., Renzi, A., Rocha, G., Rosset, C., Roudier, G., Rubiño-Martín, J.A., Ruiz-Granados, B., Salvati, L., Sandri, M., Savelainen, M., Scott, D., Shellard, E.P.S., Sirignano, C., Sirri, G., Spencer, L.D., Sunyaev, R., Suur-Uski, A.-S., Tauber, J.A., Tavagnacco, D., Tenti, M., Toffolatti, L., Tomasi, M., Trombetti, T., Valenziano, L., Valiviita, J., Van Tent, B., Vibert, L., Vielva, P., Villa, F., Vittorio, N., Wandelt, B.D., Wehus, I.K., White, M., White, S.D.M., Zacchei, A., Zonca, A.: Planck 2018 results. VI. Cosmological parameters. A&A 641, 6 (2020)
- [88] Pacifici, C., Kassin, S.A., Weiner, B.J., Holden, B., Gardner, J.P., Faber, S.M., Ferguson, H.C., Koo, D.C., Primack, J.R., Bell, E.F., Dekel, A., Gawiser, E., Giavalisco, M., Rafelski, M., Simons, R.C., Barro, G., Croton,

D.J., Davé, R., Fontana, A., Grogin, N.A., Koekemoer, A.M., Lee, S.-K., Salmon, B., Somerville, R., Behroozi, P.: The Evolution of Star Formation Histories of Quiescent Galaxies. ApJ **832**(1), 79 (2016)