DeepCPG Policies for Robot Locomotion

Aditya M. Deshpande, Eric Hurd, Ali A. Minai, and Manish Kumar

Abstract-Central Pattern Generators (CPGs) form the neural basis of the observed rhythmic behaviors for locomotion in legged animals. The CPG dynamics organized into networks allow the emergence of complex locomotor behaviors. In this work, we take this inspiration for developing walking behaviors in multi-legged robots. We present novel DeepCPG policies that embed CPGs as a layer in a larger neural network and facilitate end-to-end learning of locomotion behaviors in deep reinforcement learning (DRL) setup. We demonstrate the effectiveness of this approach on physics engine-based insectoid robots. We show that, compared to traditional approaches, DeepCPG policies allow sample-efficient end-to-end learning of effective locomotion strategies even in the case of high-dimensional sensor spaces (vision). We scale the DeepCPG policies using a modular robot configuration and multiagent DRL. Our results suggest that gradual complexification with embedded priors of these policies in a modular fashion could achieve non-trivial sensor and motor integration on a robot platform. These results also indicate the efficacy of bootstrapping more complex intelligent systems from simpler ones based on biological principles. Finally, we present the experimental results for a proof-of-concept insectoid robot system for which DeepCPG learned policies initially using the simulation engine and these were afterwards transferred to real-world robots without any additional fine-tuning.

Index Terms—Developmental robotics, Central pattern generator, Locomotion, Reinforcement learning; Deep neural networks

I. INTRODUCTION

Biologically inspired robots often have many degrees of freedom. Locomotion in such legged robots involves the interaction of a multi-body system with the surrounding environments through multiple contact points. This presents a formidable challenge for traditional control approaches. Selforganization of complex behaviors is seen as a much more viable approach for these. While it may be possible to solve some of the challenges of autonomous locomotion in controlled environments, traditional approaches are not useful for the real world situations where multi-task generalization of the system is required.

Biologically, it is known that Central Pattern Generators (CPGs) are the neural modules primarily responsible for generating rhythmic responses that result in oscillatory functions [1]–[4]. CPGs are used in a number of biological functions like walking, swimming, flying, etc. [5] and have inspired development of elegant biomimetic control approaches for locomotion of legged robots [6]–[8]. Furthermore, sensory feedback also plays an important role in regulating the oscillatory behaviors of CPGs [9]. It has been reported that CPGs, sensory information and descending brain inputs interact with each other to orchestrate coordinated movement of the

six legs of a walking insect [10], [11]. DeAngelis et al. [12] observed that sensory perturbations in walking Drosophila are responsible for altering their periodic walking gaits. Their findings suggested the variablity in Drosophila walking gaits could be a result of low-dimensional control architecture, which provides a framework for understanding the neural circuits that regulate hexapod legged locomotion

CPG networks are capable of generative encoding, and have inherent flexibility in combining phase coupling with traditional kinematic control to produce a variety of coordinated behaviors [13]–[18]. The incorporation of sensory feedback into CPGs has also been investigated, but this often requires extensive engineering. Thus, such methods have been developed for controlled scenarios including salamander-inspired Pleurobot [15], quadruped robots [19], worm-like robots [20], stick-insect robots [21], and dung beetle-like robot [22].

With advances in robotics, deep learning, and neuroscience, we are starting to see real-world robots that not only look like but also interact with the environment just as living creatures do [15], [23]–[26]. However, most of these need hand-tuned parameter sets and are only evaluated in the constrained or supervised setting. The models used in these robots are simplified further with various assumptions to reduce the number of tunable parameters. Although such methods have beautifully demonstrated how higher-level neural modulations in cortical centers could enable the emergence of various locomotion strategies [15], there has been limited work on how to extend these models for actively using high-dimensional complex observations from various on-board sensors to modulate the cortical signals.

Previous studies have demonstrated the usefulness of biomimetic movement templates such as movement primitives and CPGs in robots [27]-[34]. The Hodgkin-Huxley model of action potential generation in single neurons [35], [36] has been used for developing locomotion strategies in snake-like [37], [38] and quadruped robots [39]. The Matsuoka model [40] has been used to produce robot locomotion [17], [41]. The Van der Pol oscillator [42] and the Hopf oscillator [43] were used in swinging robots [44] and for generating walking gaits [45], [46]. The Kuramoto model of coupled phase oscillators is one of the most abstract and simple phenomenological models [47], [48] and is widely used in the robotics community to develop locomotion strategies [15], [17], [49], [50]. Most of these approaches have been developed with a behaviorspecific objective for robots and employed parameter tuning for behavioral policies either using manual effort or auto-tuning with a genetic algorithm. For high-dimensional sensor and action spaces, deep learning methods embedded with movement primitive have been investigated in the context of imitation learning or supervised learning [51], [52]. Model-based control guided imitation learning has also been proposed for learning

A. M. Deshpande, E. Hurd, A. A. Minai and M. Kumar were with University of Cincinnati, Cincinnati, Ohio, 45221 USA e-mail: deshpaad@mail.uc.edu; hurdeg@mail.uc.edu; ali.minai@uc.edu; manish.kumar@uc.edu.

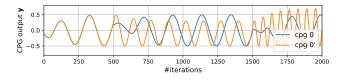


Fig. 1. Kuramoto model response for state and parameter perturbations: CPG 0 and CPG 0' are initialized at identical states. Plot contains CPG outputs y_0 and $y_{0'}$. (cpg 0) CPG states ϕ_0, a_0, b_0 were perturbed to random values at iterations 500 and 1500. (cpg 0') CPG parameters $\omega_{0'}, A_{0'}, B_{0'}$ were perturbed to random values at iterations 500 and 1500. Refer equations (3)-(6) for details.

various quadruped robot gaits [53]. The end-to-end learning of behavioral control policies based on high-dimensional sensor feedback along with movement priors has received limited attention.

In this work, we focus on the problem of generality in controlling legged robots with high-dimensional environment sensing (observation space) and interaction modalities (action space) using CPG-inspired movement priors. We propose to bring together current ideas in reinforcement learning and deep learning, and expressive parameterizations resulting from CPGs in developing novel models that are capable of learning expressive behaviors for walking robots.

Brooks et al. [54] presented one of the first works that demonstrated feedback and reactive control laws alone can generate the full locomotive behaviors. Reinforcement learning (RL), on the other hand, offers a framework for artificial agents to learn such decision-making in their environments by trial and error using the feedback from their experiences [55]. The paradigm of modern deep reinforcement learning (DRL) algorithms has emerged with promising approaches to teach robots complex end-to-end control tasks such as locomotion [56], [57]. Typically, an RL agent (i.e. control policy) is trained to predict in raw action spaces and outputs actions in terms of motor torques or joint angles that may lead to non-smooth trajectories. It has been suggested previously by various works [58]–[60] that if we model the policy to predict actions in the trajectory space of the system, its response could be constrained to remain smooth. For example, in the case of a robotic system, if its control policy predicts the actions as trajectories of its various motor joints, the system response remains smooth even when these actions change (see cpg 0' in Fig. 1). We propose to use this principle in training the locomotion policies for the walking robots.

Various DRL algorithms have been proposed for learning legged robot locomotion where the control policies are trained from scratch. The work in [61] presented an attention-based recurrent encoder network for learning robust quadruped walking in challenging terrain. Authors in [62] presented a meta-RL approach that could adapt to different quadruped designs. Using locomotion priors with DRL has also been investigated in the past. Structured control networks proposed separation of linear and nonlinear parts of the control policy and using sinusoidal activations for the nonlinear part of the policy while training the locomotion agents [63]. Although these approaches showed improved performance compared to conventional DRL

training, the policy architecture did not preserve the structure of the dynamical system defined by the CPG models. The work in [63] was extended in [64] to use recurrent neural networks. Authors in [64] fine-tuned locomotion priors using an evolutionary approach. Authors in [41], [65] treated CPG modules as part of the environment making it a black-box while training the policy, and pre-tuned their CPG modules either manually or by genetic algorithm. Although the work in [66] presented a similar approach, the policy architecture requires this method to execute the actions every time-step of the control task, and this study was also limited to a single-legged system for a hopping task.

In this work, we propose to address the limitations of previous works by developing a hierarchical locomotion policy architecture that embeds a CPG model (refer Fig. 2). We embed the locomotion policies, that we call DeepCPG, with Kuramoto oscillators [47] representing the CPG models. In this hierarchical setting, the artificial neural network predicts the parameters that define the CPG specifications, while the recurrent CPG layer outputs the action commands to the robots. We show the effectiveness of the proposed approach for developing the end-to-end control strategies for walking robots in high-dimensional observation and action spaces.

The rest of this paper is outlined as follows: Section II briefly discusses the RL basics. Section III provides the details of the proposed hierarchical policy architecture followed by Section IV describing the scaling strategy proposed for DeepCPG. Section V describes the training and deployment details for the proposed policy. Section VI presents the results and discussions. The conclusions and future directions are discussed in Section VII.

II. BACKGROUND

The standard continuous control RL setting is adopted for the work reported in this paper and the terminology is adopted from the standard RL textbook by Sutton et al. [55]. The RL agent interacts with an environment according to a behavior policy π . The environment produces state (or observation) s_t for each step t. The agent samples the action $u_t \sim \pi$ and applies it to the environment. For every action, the environment yields a reward r_t . The aim of the RL agent is given by Eq. (1):

$$\begin{aligned} \pi^* &= \arg \max_{\pi} \mathbb{E}_{\tau \sim \pi, p_{s_0}} \left[R(\tau) \right] \\ &= \arg \max_{\pi} \mathbb{E}_{\tau \sim \pi, p_{s_0}} \left[\sum_{t=0}^{\infty} \gamma^t r_t \mid \pi \right] \end{aligned} \tag{1}$$

where $\tau = (s_0, u_0, s_1, u_1, ...)$ is the state-action trajectory sampled using policy π , the initial state is sampled from a fixed distribution $s_0 \sim p_{s_0}$ and $0 \leq \gamma < 1$ is the discount factor. $R(\tau)$ is the return of the agent over the complete episode.

7

One may efficiently learn a good policy from state-actionreward transitions collected by the RL agent by interaction with the environment. Temporal difference learning, a model-free RL approach, provides the framework to learn a control policy based on these collected interactions and by bootstrapping from the current estimation of the value function [55].

In our approach, we make use of the popular Twin Delayed Deep Deterministic Policy Gradient (TD3) algorithm [67] for

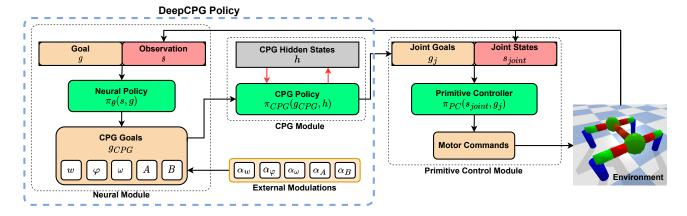


Fig. 2. Overview of Hierarchical Policy architecture used for Quadruped Robot

learning in a continuous action space. This algorithm is a variant of Deep Deterministic Policy Gradient (DDPG) [68]. Using DDPG, a policy π_{θ} (parameterized by θ) and the state-action value function Q_{κ} (parameterized by κ) are concurrently learned. The Q-function represents the value of being in a state s_t and taking action u_t , and it is trained to minimize the Bellman error over all the sampled transitions from the collected data given by Eq. (2). The policy π_{θ} is trained to maximize the $Q_{\kappa}(s_t, \pi_{\theta}(s_t))$ over all the observed states collected by environment interactions.

$$L(s_t, u_t, s_{t+1}) = (Q_{\kappa}(s_t, u_t) - r_t - \gamma Q_{\kappa}(s_{t+1}, \pi_{\theta}(s_{t+1})))^2 \quad (2)$$

Although TD3 and DDPG train a deterministic policy, experience replay is collected by augmenting the actions with Gaussian Noise. We note that TD3 makes several modifications to the DDPG algorithm to yield a robust and stable policy learning procedure. These modifications include (1) ensemble learning over Q-functions (two Q-functions are used), (2) policy and target networks update less frequently than Q-functions and (3) addition of noise to target actions, to make it harder for the control policy to exploit Q-function errors by smoothing out Q-values along with changes in action. Out of the two Q-functions Q_{κ_1} and Q_{κ_2} used for training the control policy in TD3, minimum of the two is chosen as a target value to prevent the over estimation [69]. For further details regarding TD3, we refer the readers to [67].

III. APPROACH

In this work, we propose a hierarchical policy architecture to connect the DRL-based policies to CPG models. Figure 2 provides an overview of the control architecture using this policy. In this three-level hierarchy, the high-level policy is a neural network π_{θ} parameterized by θ . The policy π_{θ} generates goals for the mid-level CPG policy π_{CPG} that is based on the Kuramoto oscillator model [15]. The Kuramoto Model was a design choice but any other CPG models can be chosen without loss of generality. Finally, π_{CPG} generates goals for the lowlevel primitive controller π_{PC} that generates motor commands for the robot motor joints. The proposed method enables two objectives: (1) The neural network enables acting in the CPG parameter space, so the trajectories generated by CPGs remain smooth and can direct lower-level controllers generating joint motor commands for the robot safely as illustrated in Fig.1. (2) The CPG models allow embedding **intrinsic primitive behaviors** in the policy, enabling faster learning of the goaldirected behaviors.

A. Neural Policy π_{θ}

There are complex interactions between the central nervous system and the peripheral nervous system in animals. One of the basic and most important functions of the central nervous system is processing sensory feedback. Observations sensed from the environment need to be processed along with the agent's desired goals to generate appropriate responses. For the presented approach, this process is simulated using the neural policy π_{θ} . This policy takes in the sensor feedback from the robot and the desired goal to generate the response g_{CPG} that is relayed to the CPG policy π_{CPG} , where g_{CPG} represents the parameters that drive the CPG behavior (see Fig. 2). Section III-B provides further details regarding this part of the system.

B. Central Pattern Generators for Motor Trajectories

We simulate the central pattern generator for motor dynamics using the Kuramoto Model. Equations (3)-(6) describe this dynamical system. Although simple, this CPG network model enables replication of many behaviors observed in vertebrates. It also allows modeling of inter-oscillator couplings and assumes the presence of underlying oscillatory mechanisms. Simple modulation of CPG parameters can lead to emergence of various useful behaviors as shown in several studies [15]–[17], [70]. In this work, a single CPG controls a single joint on the robot.

$$\dot{\phi}_i = \alpha_\omega \omega_i + \sum_{i' \neq i} a_{i'} \alpha_w w_{ii'} \sin(\phi_{i'} - \phi_i - \alpha_\varphi \varphi_{ii'})$$
(3)

$$\ddot{a}_i = \alpha_a (\beta_a (\alpha_A A_i - a_i) - \dot{a}_i) \tag{4}$$

$$b_i = \alpha_b(\beta_b(\alpha_B B_i - b_i) - b_i) \tag{5}$$

$$y_i = b_i + a_i \sin(\phi_i) \tag{6}$$

In Equations (3)-(6), for CPG *i*, ϕ_i is the phase, ω_i is the natural frequency, A_i is the desired amplitude and B_i is the desired offset, a_i is the current amplitude and b_i is the current offset. $w_{ii'} \ge 0$ represents the coupling weight between the incoming connection from CPG i' to CPG i, and $\varphi_{ii'}$ is the connection phase bias between the CPGs i and i'. Parameters (α_a, β_a) and (α_b, β_b) are constants, whereas $\phi_i, \dot{a_i}, b_i$ represents the first time derivatives and \ddot{a}_i, \dot{b}_i the second time derivatives of respective variables. The external modulation constants $\alpha_x \geq 0 \, \forall x \in \{w, \varphi, \omega, A, B\}$ account for possibly user-defined external influence on the parameters that drive the π_{CPG} policy. For instance, α_A and α_B could depend on the motor joint limits on the robot and could be set to match these limits. Parameters α_w, α_ω and α_ω influence the rate of change of joint angles. We kept these values constant for the robot in our implementation. The π_{θ} generates $g_{CPG} \equiv \{w, \varphi, \omega, A, B\}$ to govern the CPG behavior for the robot. Thus, $A_i \in A$ is then scaled by α_A depending on the system requirement after a prediction from π_{θ} . The output of the CPG *i* is given by y_i .

The CPG network produces the desired joint trajectories for all the motor joints on the robot. The parameters $(w_{ii'}, \varphi_{ii'}, \omega_i, A_i, B_i)$ define the behavior for CPG node i in this network. We assume that each node in the CPG network influences every other node symmetrically. Therefore, for a robot with N motor joints, we have a symmetric weight matrix $w = \{w_{ii'}\} \forall i, i' \in \{1, \dots, N\}$ is $N \times N$ with zero diagonal elements, a phase bias matrix $\varphi = \{\varphi_{ii'}\} \forall i, i' \in \{1, \dots, N\}$ that is $N \times N$ skew-symmetric, and natural frequencies ω , desired amplitudes A, and desired offsets B each forming N-dimensional vectors. The zero diagonals of matrices φ and w signify that CPG nodes do not have recurrent connections to themselves and the network formed by these nodes is a bidirectional network. In this bidirectional CPG network, each CPG node i influences its neighboring CPG node i' proportional to the weight $w_{ii'}$. Node *i* being out of phase to node *i'* by $\varphi_{ii'}$, makes node i' out of phase to node i by $-\varphi_{ii'}$ as a result of skew-symmetric matrix φ . Additionally, the assumption of a symmetric w and skew-symmetric φ halves the total number of neural outputs predicted by π_{θ} .

In Fig. 2, the set of parameters $\{w, \varphi, \omega, A, B\}$ are also referred to as CPG Goals g_{CPG} . The value of g_{CPG} is predicted using neural policy π_{θ} . Together, g_{CPG} and the Equations (3)-(6) form the CPG Policy π_{CPG} . This π_{CPG} consists of time dependent differential equations and maintains its hidden state h_t for each step t that consists of $\{\phi_t, \dot{\phi}_t, a_t, \dot{a}_t, \dot{a}_t, \dot{b}_t, \dot{b}_t\}$. The CPG network outputs the desired motor joint states $g_j = y(t)$ (referred as Joint Goals in Fig. 2) that is a vector of N dimensions for a robot with N motor joints at each step t. To reduce notation, we refer to the vector formed by concatenation of goal and robot observations (g, o) as o unless otherwise stated. It should be noted that g_{CPG} governs the entire architecture of CPG network formed by π_{CPG} based on the observed robot state.

C. Primitive Controller π_{PC}

As Fig. 2 shows, the outputs action g_j of π_{CPG} form the desired states of the robot joints. The value of g_j is relayed

to the lower level primitive controller π_{PC} that generates the motor commands. Without loss of generality, π_{PC} can be any type of controller such as a Proportional-Integral-Derivative (PID) controller or another neural policy. Policy π_{PC} can be designed as an inverse controller similar to the one described in [60]. To keep our implementation simple, we chose the PD-controller as π_{PC} . The proportional k_p and derivative k_d gains of the PD controller were manually tuned and kept equal for all the robot joints in all the experiments.

IV. SCALING DEEPCPG POLICIES

To enable scalability of DeepCPG policies, we propose to train these policies using a multi-agent RL setup [71]. In this setup, we define the modular robot control policy as a set of modular agents that cooperatively solve the desired task. A similar strategy for training multi-legged robot locomotion policy has been proposed in [18], [72]. The primary difference between these works and our approach lies in the trained policy where we learn the neural policy to predict CPG model parameters. Therefore, a fully cooperative multiagent task is formulated such that a team of modular agents forming the control policy interact with the same environment (modular robot) to achieve a common goal. For modular robot configuration, we consider n agents corresponding to n modules in the system. Figure 10 visually illustrates a single robot divided in multiple modules. In this Markov game, $s \in S$ describes the true state of the modular robot. Each module $m \in \{1, ..., n\}$ consists of its corresponding action set U_m and (partial) observation set O_m . A module m uses a policy π_{θ_m} (stochastic or deterministic) to select a continuous (or discrete) action $u_m \in U_m$ at each step. This produces a next state s' according to state transition function $\mathbf{P}(\mathbf{s}'|\mathbf{s},\mathbf{u}): \mathbf{S} \times \mathbf{U} \times \mathbf{S} \mapsto [0,1]$, where joint action $\mathbf{u} \in \mathbf{U} \equiv \{U_m\} \forall m \in \{1, \dots, n\}$. Modular agents earn a joint reward $r(\mathbf{s}, \mathbf{u})$ for every action $\mathbf{u} \equiv \{u_1, \dots, u_n\}$ taken in state s. Thus, this Markov Decision Process (MDP) can be summarized in a tuple $\langle n, \mathbf{S}, \mathbf{U}, \mathbf{P}, r, \mathbf{O}, \gamma, \mathbf{p}_{\mathbf{S}_0} \rangle$. The set of observations corresponding to each module is contained in $\mathbf{O} \equiv \{O_m\} \forall m \in \{1, \dots, n\}$. Each modular agent in the robot learns policies π_{θ_m} conditioned on its local observation correlated with the true state $o_m = \mathbf{O}(\mathbf{s}, m)$ where $o_m \in O_m$ and $\mathbf{s} \in \mathbf{S}$ (we will use π_m instead of π_{θ_m} to avoid notation clutter). The distribution of initial states of the system is $\mathbf{p}_{\mathbf{S}_0} : \mathbf{S} \mapsto [0, 1]$. The overall objective is to maximize the sum of discounted return $R_t = \sum_{t'=0}^{\infty} \gamma^{t'} r_{t+t'}$ where γ is the discount factor.

Figure 3 provides a schematic overview of this setup for a modular robot with n modules. Each module $m \in \{1, \ldots, n\}$ consists of its corresponding action set U_m and (partial) observation set O_m . The module actor π_{θ_m} corresponds to the m-th robot module. The output of π_{θ_m} is sent to $\pi_{CPG,m}$ that generates action commands $u_m = g_{j,m}$ for the Module-m of the robot. To enable emergence of coordination in the modular robot, we define the observation vector perceived by each module m with three distinct components. These three components comprise of global contextual information o_g , local contextual information $o_{(m)}$ private to module m, and intermodular contextual information $\{o_{(m,m')}\}\forall m' \in \{1,\ldots,n\}$.

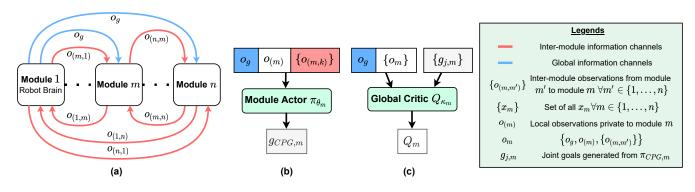


Fig. 3. (a) Schematic of information sharing across various modules in the modular robot; (b) Actor or Policy for *m*-th module parameterized by θ_m ; (c) Centralized critic or action value function for *m*-th module parameterized by κ_m

The global information o_g consists of information about the desired goal of the system.

To train this modular system, a centralized training with decentralized execution setup is adopted [73], [74]. The independent training of modular policies may lead to poor performance [75]. The major issue leading to such performance degradation is the non-stationarity of environments that prevents the use of the trajectory history of the agents during training. Thus, in the regime of centralized training, policy learning can be stabilized by the use of extra global information during training, but during execution, each modular agent uses only its local action-observation history. For centralized training, the joint policy, denoted by Π , induces a joint action-value function $Q_{\kappa_m}^{\Pi}(\mathbf{s}, \mathbf{u}) = \mathbb{E}_{\mathbf{s}'} \left[r(\mathbf{s}, \mathbf{u}) + \gamma \mathbb{E}_{\mathbf{u}' \sim \Pi} [Q_{\kappa_m}^{\Pi}(\mathbf{s}', \mathbf{u}')] \right]$ (henceforth, we will replace Q_{κ_m} with Q_m to avoid notation clutter). It should be noted that this joint policy is a set $\Pi \equiv \{\pi_1, \ldots, \pi_n\}$. The primary advantage of this action-value function is that, if we know the actions taken by all modules along with their true states during training, the environment is stationary even as the individual policies π_m are being updated [74]. The joint action value function Q_m^{Π} is trained by minimizing the a mean-squared Bellman loss function, which estimates how close Q_m^{Π} comes to satisfying the Bellman equation. This loss function is given by Eq.(7):

$$\mathcal{L}(\kappa_m) = \mathbb{E}_{\mathcal{R}} \left[\left(Q_m^{\Pi}(\mathbf{s}, \mathbf{u}) - \left(r_m(\mathbf{s}, \mathbf{u}) + \gamma Q_m^{\Pi^{targ}}(\mathbf{s}', \mathbf{u}') \right) \right)^2 \right]$$
(7)

where $r_m(\mathbf{s}, \mathbf{u})$ is the reward received by module m. In this case, the collaborative task of all the modules corresponds to a unified reward $r(\mathbf{s}, \mathbf{u})$ measuring the performance of the robot as a whole. Thus, it is not necessary to consider a different reward function for each modular agent. The set of target policies Π^{targ} with delayed parameters $\{\theta_1^{targ}, \ldots, \theta_n^{targ}\}$ produces $\mathbf{u}' \equiv \{u'_1, \ldots, u'_n\}$. $Q_m^{\Pi^{targ}}$ corresponds to the target critic with delayed parameters κ_m^{targ} . \mathcal{R} is the replay buffer containing the transition tuples $(\mathbf{s}, \mathbf{u}, \mathbf{s}', r)$. We can evaluate the policy gradient for each module m according to Eq. (8):

$$\nabla_{\theta_m} J(\pi_m) = \mathbb{E}_{\mathcal{R}} \left[\nabla_{\theta_m} \pi_m(o_m) \nabla_{u_m} Q_m^{\Pi}(\mathbf{s}, \mathbf{u}) \right]$$
(8)

where $Q_m^{\Pi}(\mathbf{s}, \mathbf{u})$ is a centralized action value function. Action u_m is obtained from its current policy π_m and remaining $\{u_{m'}\}\forall m' \neq m$ are obtained from the replay buffer \mathcal{R} .

Readers should note that we provide the explanation for n modules in a modular system for the sake of completeness. In the experimental section, we restrict ourselves to 2 agents (refer to Fig. 10) to demonstrate the proof-of-concept using the DeepCPG policies in this proposed multi-agent RL framework. Additionally, for locomotion tasks, the velocity direction in the body reference frame of Module-1 was used as o_g in observation. The local modular observation of the two modules considered in the modular robot in Fig. 10 is given by sets $o_1 = \{o_g, o_{(1)}, \{o_{(1,1)}, o_{(1,2)}\}\}$ and $o_2 = \{o_g, o_{(2)}, \{o_{(2,1)}, o_{(2,2)}\}\}$. We keep $o_{(1,1)} = o_{(2,1)}$ and $o_{(1,2)} = o_{(2,2)}$.

V. TRAINING DEEPCPG POLICIES

As described in Section II, we use the TD3 algorithm for training the control policy. To train the DeepCPG policies using this approach, the policy gradient calculated in TD3 must backpropagate through actions $u = g_j$ generated by π_{CPG} followed by π_{θ} . To back propagate, π_{CPG} must be differentiable in practice. While the Kuramoto model based CPG network is differentiable, to find the analytical solution of the set of differential equations 3-6, the integration is implemented with discrete steps of length δt . For backpropagation to work, it can be shown that, the derivatives of these equations with respect to the parameters predicted by π_{θ} in Eq. (9) exist:

$$\frac{\partial y_i}{\partial w_{ii'}}, \quad \frac{\partial y_i}{\partial \varphi_{ii'}}, \quad \frac{\partial y_i}{\partial \omega_i}, \quad \frac{\partial y_i}{\partial A_i}, \quad \frac{\partial y_i}{\partial B_i}$$
(9)

The complete derivation for Eq. (9) is provided in Appendix.

Given that the derivatives of the π_{CPG} outputs with respect to the parameters $g_{CPG} \sim \pi_{\theta}$ exist, it is possible to train a DRL policy in end-to-end fashion to predict CPG actions given the observations from the environment. As discussed in Section II, we use the TD3 algorithm to train π_{θ} by propagating the policy gradients through π_{CPG} . However, a different RL algorithm for training the policy can also be used.

As shown in Fig. 4, policy π_{θ} is modeled with multiple heads each corresponding to the CPG parameters $g_{CPG} \subset$ $\{w_{ij}, \varphi_{ii'}, \omega_i, A_i, B_i\}$. It should be noted that it is possible to train π_{θ} to predict (1) all the CPG parameters g_{CPG} or (2) only a subset of g_{CPG} with the remaining parameters preset manually to specific values.

In this actor-critic method, two state-action value functions Q_{κ_1} parameterized by κ_1 and Q_{κ_2} parameterized by κ_2 are

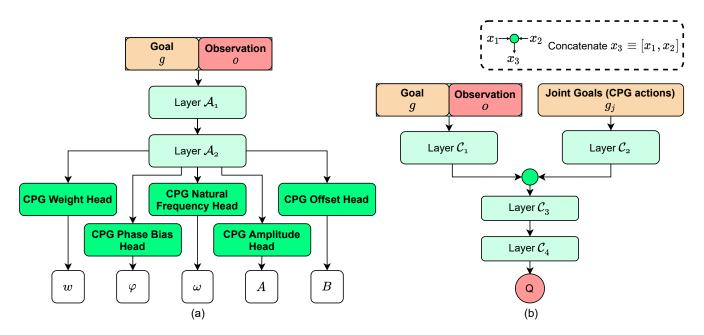


Fig. 4. Schematic of Neural Network architectures: (a) Neural Policy π_{θ} ; (b) Critics Q_{κ_1} and Q_{κ_2} . In the article, the observation vector (g, o) is represented as o to reduce notation unless otherwise stated. Note: The *Heads* in π_{θ} are the layers in the neural network.

learned as critics. The job of these critics is to criticize the actions taken by the policy in the given states. The critique or the values given by the critics takes the form of a Temporal Difference error (see Eq. 2). The output signals of the critics drive all learning in both actor (policy) and critic. For critic architectures, it is possible to estimate the state-action values using the actions g_{CPG} by higher-level policy π_{θ} or actions g_j generated by the CPG network π_{CPG} . Based on our experiments, we observed that a better policy is trained when we use g_i for action-value prediction. This may be because the behavior of π_{CPG} is modified for each step of higher-level policy π_{θ} . This changing behavior of the lower-level policy π_{CPG} creates a *non-stationary* environment for the higher-level policy π_{θ} , and old off-policy experiences may exhibit different transitions conditioned on the same goals. However, critiquing the actions g_i may alleviate this problem as critics are able to observe the complete behavior of the actor that consists of π_{θ} and π_{CPG} .

As discussed in Section III-B, the weight matrix w is constrained to be symmetric with a zero diagonal. and the phase bias matrix φ is constrained to be skew symmetric for the CPG network π_{CPG} . Thus, to maintain these constraints, the actor π_{θ} is designed to predict only the off-diagonal (upper triangular) elements with an offset of 1, i.e., the diagonal elements are not included in the prediction vector. Thus, for robot with N CPG nodes in π_{CPG} , the weight and phase bias predictions are $\frac{N(N-1)}{2}$ dimensional in size. These prediction vectors are then converted to corresponding w and φ matrices of shape $N \times N$ inside π_{CPG} . To keep the outputs of π_{θ} bounded, we use the 'tanh' activation function for all the output heads.

$$y = 0.5(x(y_{max} - y_{min}) + (y_{max} + y_{min}))$$
(10)

The affine transformation shown in Eq. 10 is applied to

predictions of π_{θ} to transform them within the respective bounds, i.e., $0 \le w_{ii'} \le 1, -1 \le \varphi_{ii'} \le 1, 0 \le \omega_i \le 1, 0 \le A_i \le 1, -1 \le B_i \le 1$ before passing in π_{CPG} .

We provide the complete pseudo-code for training the DeepCPG policy using DRL in Appendix. The input to policy π_{θ} is a sequence of states of length τ_o , i.e., in Fig. 2 and Fig. 4, $s = s_{t-\tau_o:t}$. The CPG policy acts on the environment for τ_c steps for each step of π_{θ} .

Scaling DeepCPG policies

Based on the setup described in Section IV, we apply a multi-agent RL algorithm to learn a scalable control policy for a modular robot. To that end, we use the DDPG algorithm customized for a multi-agent setup [74]. In the multi-agent setup, we chose DDPG over TD3 for training to reduce the compute requirement. We train the modular robot by bootstrapping the policies learned during a simpler design stage of the system, and use it on the modular system with added design complexity as a result of Module-2 attached to Module-1. Readers should note that the complexity in these modular systems is defined in terms of their degrees of freedom. The system with a higher count of motor joints is considered a comparatively more complex system than a system with a lower number of motor joints. An explicit increase in complexity in terms of motor joints also results in an increase of phenotypic complexity, where the robot body itself changes as a result of additional module. The scaling of policy and the critic in terms of this modular setup is given in Fig. 5.

Deployment

The proposed method uses trained policy π_{θ} once per τ_c steps in robot environment. This achieves speedup during inference as fewer forward passes are required for a DeepCPG policy

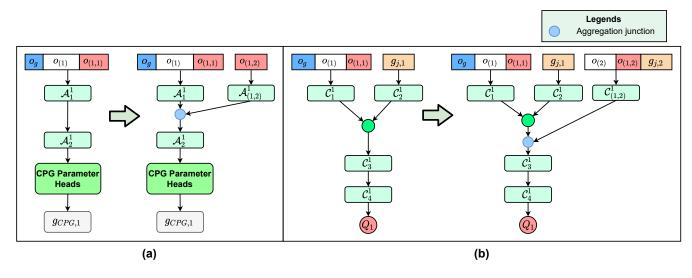


Fig. 5. Neural Network scaling: (a) Scaling of π_{θ_1} when Robot Module-2 is attached to Module-1; (b) Scaling of centralized critic of Module-1 when Robot Module-2 is attached to Module-1. The same architecture is also used for Module-2 policy and centralized critic. Note: \mathcal{A}_l^m is a layer l of policy corresponding to module m and \mathcal{C}_l^m is layer l of critic corresponding to module m.

as compared to a feed-forward multi-layered perceptron based policy. Given the limited computational power of the real robot, this skip of τ_c -steps also facilitates real-time processing. The pseudo-code for the policy deployment is provided in Appendix. The two critics learned during the training process are not needed during the deployment for inferring from the policy, further lowering the computational cost.

VI. RESULTS AND DISCUSSION

Experiments were carried out using a physics-based simulation environment as well as physical real-world robots. This section presents the experimental setup and results for the evaluation of DeepCPG policies. We evaluate the CPG policies on intrinsically motivated locomotion task (VI-B), Go-to-Goal task (VI-C) and visual feedback task (VI-F).

A. Experimental Setup - Physics Based Engine

For developing a modular system using legged robots, we chose the Bullet Physics engine [76]. The quadruped robot simulation was developed to perform experiments with the proposed algorithm. Each joint in this robot is a revolute joint. Figure 6 shows an image and the corresponding schematic of the quadruped robot used in the evaluation of the proposed work. This robot is a 12-degree-of-freedom system (12 active joints) as indicated in this figure.

The simulated environments used in the experiments were wrapped with the OpenAI gym interface [77]. Different features of the environments developed for testing the proposed approach are also shown in Fig. 6. PyTorch was used as the deep learning framework [78]. The simulations were performed on a machine with an Intel-i7 processor, 16GB RAM, and NVIDIA RTX 2070. The training of each experiment took approximately 6 hours for observations without images. For experiments that used visual feedback for the robot, each run took approximately 23 hours.

To evaluate the proposed approach, we provide the comparison with a baseline of feed-forward policy trained using the TD3-algorithm [67]. The base architectures of both, feedforward policy and DeepCPG policy, were kept identical (Note: base architecture refers to the network architecture before the output layer). For the feed-forward policy, the output layer consisted of a fully connected layer of neurons as opposed to the one in the DeepCPG policy that consisted of the CPG model. The dimensions of this layer were kept equal to the action-space dimensions of the robot. Further details about the hyperparameters used for training the RL policies are given in Table I. Each experiment was performed five times with different random seeds for a random number generator. The resultant statistics are provided in the plots.

Figure 4 provides the architectural details of the neural networks corresponding to π_{θ} . For the feed-forward neural network, layer \mathcal{A}_1 consisted of 1024 neurons with ReLU activation and A_2 consisted of 512 neurons with ReLU activation. CPG parameter heads for w, φ, ω, A, B are layers with 512 neurons and ReLU activation. The input dimensions of the network depend on the observation space dimensions of the robot and the output dimensions depend on the architecture of π_{CPG} and the action space of the robot as discussed in Section V. For the Critic architecture, C_1 and C_2 each consisted of 1024 neurons with ReLU activation, C_3 consisted of 512 neurons with ReLU activation, followed by a linear layer C_4 with 512 neurons. The critics output a scalar value. It should be noted that for training the actor with visual feedback (images as observations), actor and critic architectures were modified to include 2 convolutional layers before A_1 and C_1 , respectively. The image size used during training was 32×32 . These images were converted to grayscale before feeding them to the neural networks. The images for τ_o steps were stacked and passed through the two convolutional layers and then flattened and concatenated with other observations (if any) to pass through the first linear layer of 1024 neurons, shown in Fig. 4, for

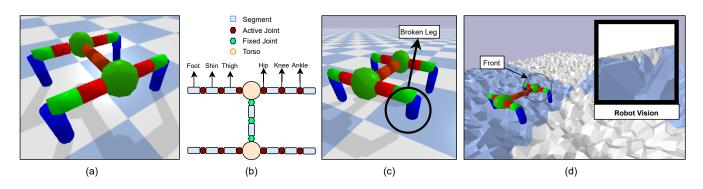


Fig. 6. Quadruped robot: (a) Bullet Physics GUI; (b) Schematic; (c) Fault in front-left limb; (d) Uneven terrain and with simulated visual feedback.

the actor and both the critics. The first 2D-convolutional layer consisted of τ_o input channels and 10 output channels. For the second 2D-convolutional layer, 10 input channels, 15 output channels were used. The kernel size of 3 and stride of 1 were used for both the layers.

 TABLE I

 Hyperparameters for training DeepCPG policies

Parameter	Value
Learning rate η for actor and critics	2×10^{-4}
Neural network optimizer	Adam [79]
Adam parameters (β_1, β_2)	(0.9, 0.999)
Discount factor γ	0.95
Max. episode length T	2000
Batch size $ B $	64
Replay buffer size $ \mathcal{R} $	1×10^{6}
Gradient norm clipping threshold	2.0
Babbling steps τ_b	10000
Update steps τ_{update}	1
Policy update delay τ_{delay}	2
CPG Policy steps τ_c	5
Observation steps τ_o	5
$\{\alpha_w, \alpha_\varphi, \alpha_\omega, \alpha_A, \alpha_B\}$	$\{600, \pi, 20, 0.8, 0.2\}$

B. Intrinsic Motivation Task

Good exploration enables the policy to discover various behaviors. In practice, to enable this, the learning agent should leverage information gained from environment dynamics. To encourage this outcome, we define an intrinsic reward function in equation (11) that encourages the policy to learn the locomotion behavior. The agent is rewarded for successfully moving the robot in X - Y plane.

$$r_t = c_v ||v_{(x,y),t}||_2 - c_\vartheta ||\vartheta_t||_2 - c_z ||z_t||_2 - c_j ||s_{joint_t}||_2 + c_b$$
(11)

In Eq.11, $v_{(x,y),t}$ denotes the current velocity of the robot along x and y direction. ϑ_t is the angular velocity of the robot. s_{joint_t} represents the vector of joint angles of the robot at time t. z_t represents the robot height above the ground at time t. The term with s_{joint_t} implicitly regularizes actions by imposing a penalty on the robot joint angles. The last term c_b contributes to the bonus value for the robot for staying alive. The coefficients $c_{(.)} > 0 \forall \{v, \vartheta, z, b, j\}$. It should be noted that Eq.11 does not contribute to a goal directed behavior of any kind in the learned policy. In the experiments, $c_v = 2.0$, $c_b = 4.0$, $c_{\vartheta} = 0.5$, $c_z = 5.0$, $c_j = 10^{-3}$. Figure 7-(a) provides the plot of episode returns over the training of the robot. From this plot, it can be observed that the DeepCPG policy performance is on par with the feedforward policy trained using TD3. The advantage of the CPG priors in the locomotion is evident from the results in Section VI-C, where these policies are fine-tuned for the goal-directed task.

C. Go-to-Goal Task

The policies that were trained in Section VI-B were finetuned to learn a goal-reaching behavior with the modification to the reward in Eq. (11). The weights that were learned for the policies for the task in Section VI-B were transferred for this downstream task. Equation (12) provides the updated reward function used for learning a go-to-goal behavior.

$$r_{t} = c_{e}(v_{(x,y),t} \cdot \hat{e}_{g}) + c_{v}||v_{(x,y),t}||_{2} - c_{\vartheta}||\vartheta_{t}||_{2} - c_{z}||z_{t}||_{2} - c_{j}||s_{joint_{t}}||_{2} + c_{b} \quad (12)$$

In Equation (12), \hat{e}_g is the unit vector pointing towards goal (x_g, y_g) from the robot position (x_t, y_t) and $c_{(\cdot)} > 0 \forall \{e, v, \vartheta, z, j, b\}$. For the experiments, $c_e = 5.0$. The values of the remaining coefficients are provided in Section VI-B.

The advantage of the DeepCPG policy is visible from the training plots in Fig. 7-(b) in terms of sample efficiency. It was able to learn the go-to-goal behavior faster as compared to the baseline policy. This could be attributed to the behavioral priors in the DeepCPG policy as a result of π_{CPG} .

D. Ablation Study: Fault Tolerance

To investigate the fault-tolerant behavior of the proposed policy, we introduced a fault in the robot. This environment change is shown in Fig. 6-(c). One of the legs in the robot was broken. The reward function was updated from Eq. (11) to Eq. (13). In Eq. (13), the robot was evaluated based on its performance to walk along the x-axis, so its velocity along x-axis $v_{(x),t}$ was rewarded. All the coefficient values were kept as defined in Section VI-B.

$$r_t = c_v ||v_{(x),t}||_2 - c_\vartheta ||\vartheta_t||_2 - c_z ||z_t||_2 - c_j ||s_{joint_t}||_2 + c_b \quad (13)$$

Figure 7-(c) shows the episode return plots for the policies from Section VI-B fine-tuned for the system with the broken-leg. The DeepCPG policy shows comparatively better performance than the feed-forward policy. As compared to the system without any

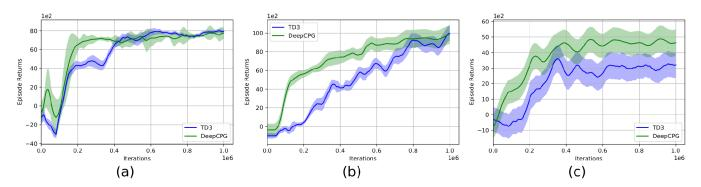


Fig. 7. Plot of episode returns the task of: (a) moving as fast as possible; (b) go-to-goal; (c) recovery from the fault. Legends: (TD3) Feed-forward policy trained using TD3, (DeepCPG) DeepCPG policy.

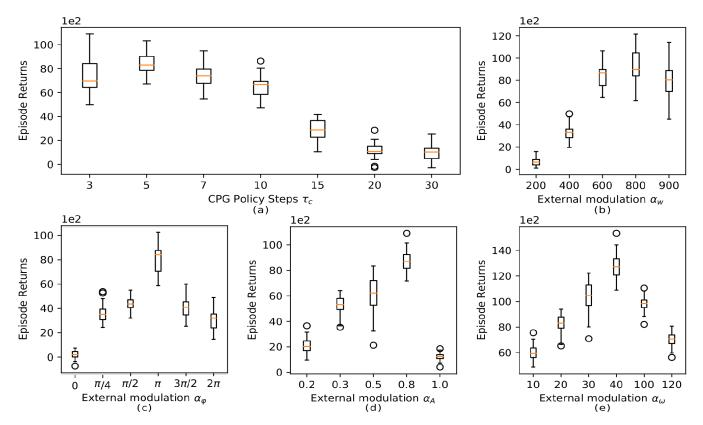


Fig. 8. Plot of episode returns with respect to respective parameter values used in the ablation study: (a) CPG Policy Steps τ_c ; (b) External modulation of CPGs using α_{φ} ; (c) External modulation of CPGs using α_{φ} ; (d) External modulation of CPGs using α_{ω}

faults, the performance of this system saturated to comparatively lower episode returns as observed from the plots. Nonetheless, the DeepCPG policy converged to a comparatively higher performance than the feed-forward policy.

E. Ablation Study: CPG Parameters

Figure 8 presents the ablation studies of various parameters used in the trained DeepCPG policy. The policy trained for the experiments described in Section VI-B is used for this study. The plots in Fig. 8 were generated by running each experiment for 30 episodes with random initialization of the robot. Only the parameter under consideration was varied in each case. The values of the remaining parameters were kept equal to those used during training, as given in Table I. In Fig. 8-(a), we varied the parameter τ_c during the deployment of the policy. A higher value of this parameter signifies a lower execution frequency of π_{θ} in the DeepCPG policy. It can be observed from the plots that the trained policy was robust to variation τ_c during deployment for a wide range of values. Although $\tau_c = 5$ was used during training, similar performance was observed for $\tau_c = 10$. The performance of the robot degraded when the value of τ_c was further increased. As the robot's response to the sensor-feedback was delayed due to reduced execution frequency of π_{θ} when τ_c increases, we observed a corresponding performance degradation.

Figure 8-(b) presents the results of episode returns from the trained policy with variation of α_w in Eq. (3). The higher value of this parameter enables faster synchronization of all the oscillators in Kuramoto CPG nodes contained in π_{CPG} . The plot shows a corresponding response of the trained DeepCPG policy with the variation of this value. The policy was trained using $\alpha_w = 600$. As the CPG values are not able to synchronize when $\alpha < 600$, the policy performance was observed to degrade. For $\alpha > 600$, the trained DeepCPG policy showed robustness and its performance did not suffer.

Figure 8-(c) shows the results for variation of α_{φ} in Eq. (3). The trained policy performance was observed to be sensitive to variation of α_{φ} . When $\alpha_{\varphi} = 0$, the phase bias of each CPG node of the π_{CPG} becomes zero, the robot was not able to perform well.

Figure 8-(d) shows the results for variation of α_A in Eq. (4). It should be noted that we maintained a constraint of $\alpha_A + \alpha_B = 1$ to ensure $\max(\alpha_A A_i) + \max(\alpha_B B_i) \leq \max(s_{joint_i})$ where $\max(s_{joint_i})$ corresponds to the limits of $joint_i$ on the robot and A_i and B_i , respectively, correspond to the desired amplitude and desired offset of the CPG node corresponding to that joint. This constrains the joint movement resulting from a CPG node to be within the joint's physical limits. From the plot shown in Fig. 8-(d), the robot achieved less reward for lower values of α_A . This was the result of the smaller amplitudes of a robot's gait. On the other hand, an interesting observation is for $\alpha_A = 1$ where the robot performance degrades. We observed that the offset is an important component in DeepCPG Policy. When $\alpha_A = 1$, $\alpha_B = 0$ resulting in the performance degradation.

Figure 8-(e) shows the results for variation of α_{ω} in Eq. (3). This parameter influences the oscillation frequency of the CPG nodes in DeepCPG policies. The policy showed robust behavior to some variation of α_{ω} . The higher the value of α_{ω} , the higher the oscillation frequency of CPG nodes. This increase in frequency is reflected in higher robot speeds and a resultant increase in episode return. At high values, $\alpha_{\omega} = 100$ and $\alpha_{\omega} = 120$, the policy performance was degraded. This may be associated with the non-stationarity in the observation space with high α_{ω} . Although the trained policy was robust to some variations of this parameter, the degrading performance could be the result of distribution drift in the observations space when α_{ω} increases.

Overall, it can be observed from the parameter study conducted in this section that the DeepCPG policy is robust to a wide range of parameter changes during deployment even when these parameters are not shown to the policy during the training phase.

F. Visual Feedback Task

We also evaluated the DeepCPG policy on the environment designed with high-dimensional image observations. Two cases were tested for DeepCPG and feed-forward policies each: (1) The robot was provided with visual feedback only, (2) The robot was provided with visual feedback along with input from the proprioceptive touch sensors on its feet. The sample image of the environment is shown in Fig. 6. The terrain was randomized in every episode. This randomization was introduced to enable the generalization of the quadruped to walk on rough terrain. The terrain height was randomly sampled from the range $[0, 0.1 \times h_r]$ where h_r represents the robot height.

The robot was trained with the reward function defined in Eq. (13) to walk along the x-axis. Figure 9-(a) shows the results of the experiments with visual feedback to the robot. From these results, it can be observed that the learned DeepCPG policy was able achieve comparatively higher reward than the feed-forward policy.

In general, it was observed that the feed-forward actor showed comparatively poor performance than DeepCPG for any environment perturbation. The feed-forward actor consistently demonstrated lower asymptotic performance, especially in the case of visual feedback with no proprioceptive feet touch sensors (see Fig. 9-(a)).

G. Energy Analysis

This section presents the results for the energy analysis of the walking robot described in the previous sections. We compare the results generated from the feed-forward MLP policy with the DeepCPG policy. Both the policies were trained with the reward function Eq. (11) in Section VI-B.

Figure 9-(b) provides the joint trajectories for the robot trained using these policies recorded for a span of 3 seconds arbitrarily from the simulation. It should be noted that these trajectories are plotted using the joint angles of the robot simulation and do not correspond to the motor commands sent from the neural network. From this figure, it can be observed that the DeepCPG policy enables the generation of smooth joint trajectories. This is attributed to the CPG dynamical system embedded as an output neural layer. This layer can predict in the trajectory space of the Kuramoto Model of CPGs and thus the joint trajectories generated from these commands appear smooth. On the other hand, for Feed-forward MLP, the neural network predicts the values of the motor commands directly for every iteration. As a result of this, the joint trajectories appear non-smooth. The average energy consumed by all the motor

 TABLE II

 Energy expended by the quadruped robot joints

ſ	Policy	Value	t	Т
ſ	FF-MLP	$486.78 \pm 68.92 \text{ J}$	$43 \pm 13.24 ms$	$48 \pm 13s$
	DeepCPG	${f 253.75 \pm 20.16}$ J	$46\pm26.19ms$	$41 \pm 22s$

joints on the robot in the simulation is shown in Table II where Column t denotes time taken by the policies for each iteration (in milliseconds) and Column T denotes the time taken for task completion (in seconds). We estimate these values by using the equation $Work = \sum_{joint} \sum_t Torque_{joint_t} \cdot \partial s_{joint_t}$, where $Torque_{joint_t}$ is the torque applied on a motor joint at time t and ∂s_{joint_t} is the change of joint state from time t to t + 1. This statistic was evaluated based on the data gathered over the complete episode of 2,500 steps for 5 episodes. Given the non-smooth nature of the joint trajectories generated from Feed-Forward MLP policy, the energy expended in driving the robot motors is almost twice the energy consumed by the DeepCPG policy. Additionally, it can be observed that the trajectories produced by DeepCPG are smoother (see Fig. 9-(b)). In the case of the real robots, this could also contribute to

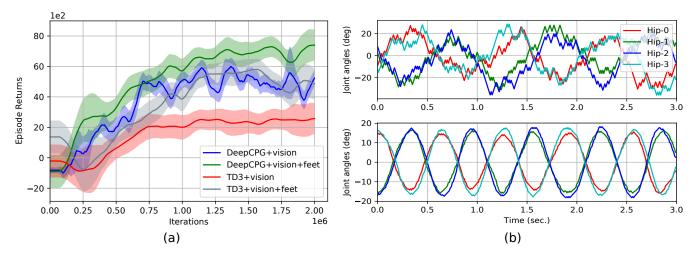


Fig. 9. (a) Training plots for the tasks with visual feedback: (vision) Robot has access to only visual feedback, (vision+feet) Robot gets feedback from vision and feet touch sensors, (TD3) Feed-Forward policy trained using TD3, (DeepCPG) DeepCPG policy; (b) Trajectory of the Hip Joints of the quadruped robot: (Top) Trajectories observed for the Feed-forward MLP policy, (Bottom) Trajectories observed for the DeepCPG policy. Hip-0 is Front Right, Hip-1 is Front Left, Hip-2 is Back Right and Hip-3 is Back left.

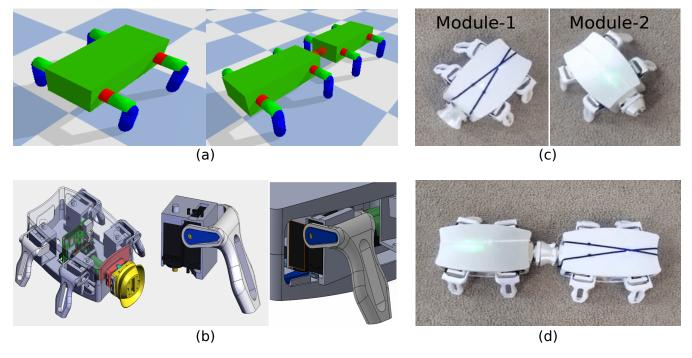


Fig. 10. (a) Physics engine based model: (left) a single robot, (right) a robot with two modules; (b) CAD model: (left) Robot used in Sim2Real experiment, (middle) Single leg along with servos, (right) Leg attached to robot body; (c) Individual modules of real robot; (d) Connected modules of real robot.

robot safety since DeepCPG policies would not perform any unbounded actions that could damage the robot actuators.

H. Scalability and Simulation to Real-World Transfer of DeepCPG Policies

In this section, results of the scalability study and simulation of the real-world (sim2real) transfer of the DeepCPG policies are presented. Figure 10 shows the snapshots of the simulation model and the corresponding experimental setup used for the sim2real experiments.

The images of the CAD model of the robot used in the simulation-to-real-world transfer experiments with the trained

DeepCPG policies are shown in Fig. 10-(b). These robots are custom built and the experiments were performed under a motion capture system. Each of these quadrupeds had two motor joints per leg. Thus, a single quadruped module have a total of 8 degrees of freedom. Raspberry-Pi 4 Model B is used as the on-board computing platform for these robots [80]. The robot joints are connected to a PWM breakout board that handles sending commands to multiple servo motors simultaneously. This is all housed within a shell that gives the robot a turtle-like appearance. These robots can connect and disconnect with each other using an electromagnet. A hall effect sensor is used to detect the connection of one module to another. The connectors are designed with a conical shape to allow for tolerance while connecting (highlighted in yellow in Fig. 10-(b)-(left)). The corresponding 3D-Printed quadruped robot modules using this CAD model are shown in Fig. 10-(c) and Fig. 10-(d).

For the DeepCPG policies trained for sim2real experiments, we did not use touch sensors on the robot feet. The feedback available to the robot consisted of the robot joint angles, joint angle velocities, linear velocity and angular velocity. The intermodular information shared across each module consisted of values of joint angles measured for each module. As there are eight joints on each module, this information consists of eight joint angle values. The global contextual information shared with Module-2 from Module-1 consisted of robot velocity direction in body frame of reference.

The training plots for the modular system in Fig. 10-(a)-(right) with 16 degrees of freedom are provided in Fig. 11-(a). The policies were trained using the reward function in Eq.(13). This plot compares three training routines. It should be noted that, for a fair comparison, the architectures of the control policies were kept identical in each training routine and only the neural network $\pi_{\theta_m} \forall m \in \{1, 2\}$ parameter initialization strategies were varied:

Routine-1: Training the system with Module-1 and Module-2 from scratch where the modular policies were initialized randomly and trained together as a single giant policy. This is referred to as "Not-Mod" in the Fig.11-(a).

Routine-2: First, a policy for Module-1 was trained using the reward function Eq. (13) and then transferred to the corresponding module in the new system formed by connecting Module-1 and Module-2. The Module-2 policy weights were initialized randomly. The multi-agent RL setup described in Section V was used to train these control policies. This is referred to as "Mod-Rand" in the Fig.11-(a).

Routine-3: First, a policy for Module-1 was trained using the reward function Eq. (13) and then it was used to initialize the weights of each module in the new system formed by connecting Module-1 and Module-2. The multi-agent RL setup described in Section V was used to train these control policies. This is referred to as "Mod" in the Fig.11-(a).

Based on the comparison of all these training routines, it was observed that **Routine-3** is the most sample efficient. In this routine, the modular policies were able to take advantage of two priors when the transfer from an individual module stage to a connected module stage occured. The first prior was as a result of movement primitives embedded in DeepCPG policies. The second prior is due to trained quadruped policy used for parameter initialization in the design complexification stage. It can be observed clearly that modular design complexification with transfer of weights and additive learning enabled effective and efficient scaling of the DeepCPG policies to robots of increasing complexity.

Given the Kuramoto model of CPG embedded in the network, the DeepCPG policies were able to successfully transfer to the real robot without requiring any further fine-tuning of the neural network weights. We performed two experiments with the provided setup:

Experiment 1 - A DeepCPG policy was trained for a single

quadruped robot for waypoint navigation using the reward function in Eq.(12). The policy was trained in simulation and transferred to the real robot. The trajectory followed by the real robot Module-1 is shown in Fig. 11-(b).

Experiment 2 - In this experiment, the robot Module-1 and Module-2 were connected together. The DeepCPG policy was trained to let the connected modules walk in a straight line. The connection between Module-2 and Module-1 is detected by a hall-effect sensor. When the connection is detected, the modular policy trained using **Routine-3** described above was activated.

Based on these experiments, it was also observed that the learned control policies both for individual robot and the modular robots were able to successfully work in the real world. Additionally, the modular policies also enabled smooth switching of behavior from a single module to a system with two modules and effectively synchronize the leg movements after the connection as decribed in **Experiment 2**. DeepCPG policy also ensured smooth joint trajectories in the robots. This implicitly constrains the robots to follow a smooth and safe trajectories using its actuators.

VII. CONCLUSIONS AND FUTURE WORK

We presented a developmental RL-based approach for learning robot locomotion that allows the scalable construction of more complex robots by a process of modular complexification and transfer of prior learning. This approach was tested in various simulated environments as well as on a real-world experimental platform. The results show the advantages offered by the behavioral priors introduced in the actor-networks as central pattern generator models. DeepCPG policies were able to show sample efficient learning of various behavioral policies with different sensor modalities. As demonstrated by the results presented for various sensor modalities, DeepCPG policies enable end-to-end learning even in the case of high-dimensional sensor spaces such as visual feedback.

The hierarchical DeepCPG policy also incorporates ideas from the *dual process theory* of human intelligence [81], [82]. In the DeepCPG policy, the lower level CPG policy π_{CPG} can be thought of as *System* 1 which is a fast, unconscious, and automatic mode of behavior, while the higherlevel policy π_{θ} can be considered as *System* 2 which is a slow, conscious and rule-based model of reasoning developed as a result of knowledge gained by the robot from its surrounding environment. In other words, the DeepCPG actor employs the idea of *thinking fast and slow* while learning a behavioral policy.

Closely related work to the proposed work includes the work by Schilling et al. [18] investigating learning of various decentralized control policies for a fixed robot morphology. Huang et al. [83] also presented a very interesting messagepassing approach to train a generalized decentralized control policy for a wide variety of agent morphologies. This work showed that an identical modular network could be shared across various actuators in the robot morphology to generate locomotion behaviors. The results using DeepCPG also align with the conclusions drawn from the studies in [18], [83]

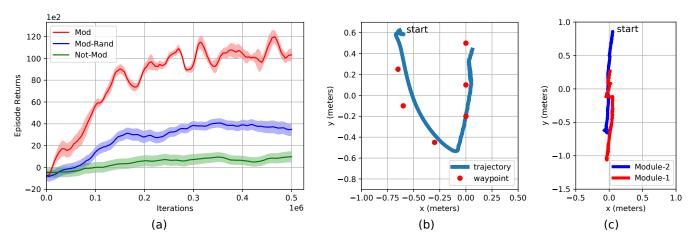


Fig. 11. (a)Training plots for a modular walking robot when extended from having 4 legs to 8 legs: [Not-Mod] Policy was trained for 8-legged robot from random initialization; [Mod-Rand] Policy was initialized randomly for the added legs when the 4-legged robot was extended to an 8-legged robot; [Mod] Policy was initialized with the weights from the quadruped module when the robot was extended from 4-legged to 8-legged, (b) Trajectory followed by Robot Module-1 for waypoint navigation task, (c) Trajectories followed by Module-1 and Module-2 while walking in the straight line after connecting with each other.

that decentralized training and biological inspiration are quite helpful for learning. To summarize, decentralized training of DeepCPG policies corroborates well with the observations from these works that modular policies could be trained faster. In addition to that, our work also showed that the interaction of sensory modalities and movement primitives enables faster learning of robust locomotion for a high degree of freedom system.

From the perspective of developmental robotics, the approach proposed to train the behavioral policies for modular systems also shows the efficacy of bootstrapping more complex intelligent systems from simpler ones based on biological principles. The gradual complexification with modular policies along with phenotypic development in the robot enables non-trivial sensorimotor integration on a real robotic platform.

We used the Kuramoto model as the basis of CPGs. One can replace this model with other models without the loss of generality. The addition of different nonlinear terms in the CPG models could also enable the emergence of diverse behaviors like jumping with appropriate environmental scenarios. The proposed DeepCPG based policies could also be used with complex robot architectures like humanoid robots [84] and soft robots [85] for learning different behaviors. We believe these could be interesting directions to explore as part of future work.

REFERENCES

- D. M. Wilson, "The central nervous control of flight in a locust," *Journal of Experimental Biology*, vol. 38, no. 2, pp. 471–490, 1961.
- [2] P. S. Stein, D. G. Stuart, S. Grillner, and A. I. Selverston, *Neurons*, networks, and motor behavior. MIT press, 1999.
- [3] H. Hultborn and J. B. Nielsen, "Spinal control of locomotion-from cat to man," *Acta Physiologica*, vol. 189, no. 2, pp. 111–121, 2007.
- [4] I. R. Popescu and W. N. Frost, "Highly dissimilar behaviors mediated by a multifunctional network in the marine mollusk tritonia diomedea," *Journal of Neuroscience*, vol. 22, no. 5, pp. 1985–1993, 2002.
- [5] E. Marder and D. Bucher, "Central pattern generators and the control of rhythmic movements," *Current biology*, vol. 11, no. 23, pp. R986–R996, 2001.
- [6] V. Edgerton, S. Grillner, A. Sjöström, and P. Zangger, "Central generation of locomotion in vertebrates," in *Neural control of locomotion*. Springer, 1976, pp. 439–464.

- [7] D. E. Koditschek, R. J. Full, and M. Buehler, "Mechanical aspects of legged locomotion control," *Arthropod structure & development*, vol. 33, no. 3, pp. 251–272, 2004.
- [8] C. F. Herreid, Locomotion and energetics in arthropods. Springer Science & Business Media, 2012.
- [9] M. H. Dickinson, C. T. Farley, R. J. Full, M. A. R. Koehl, R. Kram, and S. Lehman, "How animals move: An integrative view," *Science*, vol. 288, no. 5463, pp. 100–106, 2000. [Online]. Available: https://www.science.org/doi/abs/10.1126/science.288.5463.100
- [10] K. Pearson, "Central programming and reflex control of walking in the cockroach," *Journal of experimental biology*, vol. 56, no. 1, pp. 173–193, 1972.
- [11] S. S. Bidaye, T. Bockemühl, and A. Büschges, "Six-legged walking in insects: How cpgs, peripheral feedback, and descending signals generate coordinated and adaptive motor rhythms," *Journal of Neurophysiology*, vol. 119, no. 2, pp. 459–475, 2018.
- [12] B. D. DeAngelis, J. A. Zavatone-Veth, and D. A. Clark, "The manifold structure of limb coordination in walking drosophila," *Elife*, vol. 8, p. e46409, 2019.
- [13] T. G. Brown, "The intrinsic factors in the act of progression in the mammal," *Proceedings of the Royal Society of London. Series B, containing papers of a biological character*, vol. 84, no. 572, pp. 308–319, 1911.
- [14] T. G. Brown, "The factors in rhythmic activity of the nervous system," Proceedings of the Royal Society of London. Series B, Containing Papers of a Biological Character, vol. 85, no. 579, pp. 278–289, 1912.
- [15] A. J. Ijspeert, A. Crespi, D. Ryczko, and J.-M. Cabelguen, "From swimming to walking with a salamander robot driven by a spinal cord model," *science*, vol. 315, no. 5817, pp. 1416–1420, 2007.
- [16] P. Liljebäck, K. Y. Pettersen, Ø. Stavdahl, and J. T. Gravdahl, Snake robots: modelling, mechatronics, and control. Springer Science & Business Media, 2012.
- [17] R. Thandiackal, K. Melo, L. Paez, J. Herault, T. Kano, K. Akiyama, F. Boyer, D. Ryczko, A. Ishiguro, and A. J. Ijspeert, "Emergence of robust self-organized undulatory swimming based on local hydrodynamic force sensing," *Science Robotics*, vol. 6, no. 57, 2021. [Online]. Available: https://robotics.sciencemag.org/content/6/57/eabf6354
- [18] M. Schilling, A. Melnik, F. W. Ohl, H. J. Ritter, and B. Hammer, "Decentralized control and local information for robust and adaptive decentralized deep reinforcement learning," *Neural Networks*, vol. 144, pp. 699–725, 2021.
- [19] P. Eckert, A. Spröwitz, H. Witte, and A. J. Ijspeert, "Comparing the effect of different spine and leg designs for a small bounding quadruped robot," in 2015 IEEE International Conference on Robotics and Automation (ICRA). IEEE, 2015, pp. 3128–3133.
- [20] F. Herrero-Carrón, F. Rodríguez, and P. Varona, "Bio-inspired design strategies for central pattern generator control in modular robotics," *Bioinspiration & Biomimetics*, vol. 6, no. 1, p. 016006, 2011.
- [21] A. Schneider, J. Paskarbeit, M. Schaeffersmann, and J. Schmitz, "Hector, a new hexapod robot platform with increased mobility-control approach,

design and communication," in Advances in Autonomous Mini Robots. Springer, 2012, pp. 249–264.

- [22] P. Billeschou, N. N. Bijma, L. B. Larsen, S. N. Gorb, J. C. Larsen, and P. Manoonpong, "Framework for developing bio-inspired morphologies for walking robots," *Applied Sciences*, vol. 10, no. 19, p. 6986, 2020.
- [23] R. Siddall, G. Byrnes, R. J. Full, and A. Jusufi, "Tails stabilize landing of gliding geckos crashing head-first into tree trunks," *Communications Biology*, vol. 4, no. 1, p. 1020, Sep 2021. [Online]. Available: https://doi.org/10.1038/s42003-021-02378-6
- [24] A. Ijspeert, J. Nakanishi, and S. Schaal, "Learning attractor landscapes for learning motor primitives," in *Advances in Neural Information Processing Systems*, S. Becker, S. Thrun, and K. Obermayer, Eds., vol. 15. MIT Press, 2003.
- [25] J. Nordmoen, T. F. Nygaard, K. O. Ellefsen, and K. Glette, "Evolved embodied phase coordination enables robust quadruped robot locomotion," in *Proceedings of the Genetic and Evolutionary Computation Conference*, 2019, pp. 133–141.
- [26] E. D. Tytell and J. H. Long, "Biorobotic insights into neuromechanical coordination of undulatory swimming," *Science Robotics*, vol. 6, no. 57, 2021.
- [27] A. Pikovsky, M. Rosenblum, and J. Kurths, *Synchronization: A Universal Concept in Nonlinear Sciences*, ser. Cambridge Nonlinear Science Series. Cambridge University Press, 2001.
- [28] G. L. Liu, M. K. Habib, K. Watanabe, and K. Izumi, "Central pattern generators based on matsuoka oscillators for the locomotion of biped robots," *Artificial Life and Robotics*, vol. 12, no. 1-2, pp. 264–269, 2008.
- [29] B. Lim, J. Lee, J. Kim, M. Lee, H. Kwak, S. Kwon, H. Lee, W. Kwon, and K. Roh, "Optimal gait primitives for dynamic bipedal locomotion," in 2012 IEEE/RSJ International Conference on Intelligent Robots and Systems. IEEE, 2012, pp. 4013–4018.
- [30] D. Clever, M. Harant, K. Mombaur, M. Naveau, O. Stasse, and D. Endres, "COCoMoPL: A novel approach for humanoid walking generation combining optimal control, movement primitives and learning and its transfer to the real robot hrp-2," *IEEE Robotics and Automation Letters*, vol. 2, no. 2, pp. 977–984, 2017.
- [31] C. Mastalli, I. Havoutis, A. W. Winkler, D. G. Caldwell, and C. Semini, "On-line and on-board planning and perception for quadrupedal locomotion," in 2015 IEEE International Conference on Technologies for Practical Robot Applications (TePRA). IEEE, 2015, pp. 1–7.
- [32] M. Duarte, J. Gomes, S. M. Oliveira, and A. L. Christensen, "Evolution of repertoire-based control for robots with complex locomotor systems," *IEEE Transactions on Evolutionary Computation*, vol. 22, no. 2, pp. 314–328, 2017.
- [33] C. Yang, C. Chen, N. Wang, Z. Ju, J. Fu, and M. Wang, "Biologically inspired motion modeling and neural control for robot learning from demonstrations," *IEEE Transactions on Cognitive and Developmental Systems*, vol. 11, no. 2, pp. 281–291, 2019.
- [34] G. Bellegarda and A. Ijspeert, "CPG-RL: Learning central pattern generators for quadruped locomotion," *IEEE Robotics and Automation Letters*, vol. 7, no. 4, pp. 12547–12554, 2022.
- [35] A. L. Hodgkin and A. F. Huxley, "A quantitative description of membrane current and its application to conduction and excitation in nerve," *The Journal of physiology*, vol. 117, no. 4, pp. 500–544, 1952.
- [36] L. Abbott and T. B. Kepler, "Model neurons: from Hodgkin-Huxley to Hopfield," in *Statistical mechanics of neural networks*. Springer, 1990, pp. 5–18.
- [37] P. Wen, X. Linsen, F. Baolin, and W. Zhong, "CPG control model of snake-like robot parameters of optimization based on GA," in 2015 IEEE International Conference on Robotics and Biomimetics (ROBIO). IEEE, 2015, pp. 1944–1949.
- [38] D. Blanchard, K. Aihara, and T. Levi, "Snake robot controlled by biomimetic cpgs," *Journal of Robotics, Networking and Artificial Life*, vol. 5, no. 4, pp. 253–256, 2019.
- [39] A. Hunt, M. Schmidt, M. Fischer, and R. D. Quinn, "Neuromechanical simulation of an inter-leg controller for tetrapod coordination," in *Conference on Biomimetic and Biohybrid Systems*. Springer, 2014, pp. 142–153.
- [40] K. Matsuoka, "Analysis of a neural oscillator," *Biological Cybernetics*, vol. 104, no. 4-5, pp. 297–304, 2011.
- [41] X. Liu, R. Gasoto, Z. Jiang, C. Onal, and J. Fu, "Learning to locomote with artificial neural-network and CPG-based control in a soft snake robot," in 2020 IEEE/RSJ International Conference on Intelligent Robots and Systems (IROS). IEEE, 2020, pp. 7758–7765.
- [42] M. Cartwbight, "Balthazar van der pol," Journal of the London Mathematical Society, vol. 1, no. 3, pp. 367–376, 1960.

- [43] A. H. Nayfeh and B. Balachandran, Applied nonlinear dynamics: analytical, computational, and experimental methods. John Wiley & Sons, 2008.
- [44] P. Veskos and Y. Demiris, "Developmental acquisition of entrainment skills in robot swinging using van der Pol oscillators," in *Fifth International Workshop on Epigenetic Robotics: Modeling Cognitive Development in Robotic Systems*. Lund University Cognitive Studies, 2005, pp. 87–93.
- [45] G. Wang, X. Chen, and S.-K. Han, "Central pattern generator and feedforward neural network-based self-adaptive gait control for a crablike robot locomoting on complex terrain under two reflex mechanisms," *International Journal of Advanced Robotic Systems*, vol. 14, no. 4, p. 1729881417723440, 2017.
- [46] Y. Zhu, Y. Wu, Q. Liu, T. Guo, R. Qin, and J. Hui, "A backward control based on σ-Hopf oscillator with decoupled parameters for smooth locomotion of bio-inspired legged robot," *Robotics and Autonomous Systems*, vol. 106, pp. 165–178, 2018.
- [47] Y. Kuramoto, Chemical oscillations, waves, and turbulence. Courier Corporation, 2003.
- [48] M. Breakspear, S. Heitmann, and A. Daffertshofer, "Generative models of cortical oscillations: neurobiological implications of the kuramoto model," *Frontiers in human neuroscience*, vol. 4, p. 190, 2010.
- [49] C. Liu, Y. Chen, J. Zhang, and Q. Chen, "CPG driven locomotion control of quadruped robot," in 2009 IEEE International Conference on Systems, Man and Cybernetics. IEEE, 2009, pp. 2368–2373.
- [50] M. Schilling, T. Hoinville, J. Schmitz, and H. Cruse, "Walknet, a bioinspired controller for hexapod walking," *Biological cybernetics*, vol. 107, no. 4, pp. 397–419, 2013.
- [51] S. Schaal, J. Peters, J. Nakanishi, and A. Ijspeert, "Control, planning, learning, and imitation with dynamic movement primitives," in Workshop on Bilateral Paradigms on Humans and Humanoids: IEEE International Conference on Intelligent Robots and Systems (IROS 2003), 2003, pp. 1–21.
- [52] J. Ding, X. Xiao, N. Tsagarakis, and Y. Huang, "Robust gait synthesis combining constrained optimization and imitation learning," in 2020 IEEE/RSJ International Conference on Intelligent Robots and Systems (IROS). IEEE, 2020, pp. 3473–3480.
- [53] A. Reske, J. Carius, Y. Ma, F. Farshidian, and M. Hutter, "Imitation learning from mpc for quadrupedal multi-gait control," in 2021 IEEE International Conference on Robotics and Automation (ICRA). IEEE, 2021, pp. 5014–5020.
- [54] R. A. Brooks, "A robot that walks; emergent behaviors from a carefully evolved network," *Neural computation*, vol. 1, no. 2, pp. 253–262, 1989.
- [55] R. S. Sutton and A. G. Barto, *Reinforcement learning: An introduction*. MIT press, 2018.
- [56] N. Sünderhauf, O. Brock, W. Scheirer, R. Hadsell, D. Fox, J. Leitner, B. Upcroft, P. Abbeel, W. Burgard, M. Milford *et al.*, "The limits and potentials of deep learning for robotics," *The International Journal of Robotics Research*, vol. 37, no. 4-5, pp. 405–420, 2018.
- [57] J. Ibarz, J. Tan, C. Finn, M. Kalakrishnan, P. Pastor, and S. Levine, "How to train your robot with deep reinforcement learning: lessons we have learned," *The International Journal of Robotics Research*, vol. 40, no. 4-5, pp. 698–721, 2021.
- [58] S. Schaal, "Dynamic movement primitives a framework for motor control in humans and humanoid robotics," in *Adaptive motion of animals* and machines. Springer, 2006, pp. 261–280.
- [59] A. Gams, A. Ude, J. Morimoto *et al.*, "Deep encoder-decoder networks for mapping raw images to dynamic movement primitives," in 2018 IEEE International Conference on Robotics and Automation (ICRA). IEEE, 2018, pp. 5863–5868.
- [60] S. Bahl, M. Mukadam, A. Gupta, and D. Pathak, "Neural dynamic policies for end-to-end sensorimotor learning," in *NeurIPS*, 2020.
- [61] T. Miki, J. Lee, J. Hwangbo, L. Wellhausen, V. Koltun, and M. Hutter, "Learning robust perceptive locomotion for quadrupedal robots in the wild," *Science Robotics*, vol. 7, no. 62, p. eabk2822, 2022.
- [62] Á. Belmonte-Baeza, J. Lee, G. Valsecchi, and M. Hutter, "Meta reinforcement learning for optimal design of legged robots," *IEEE Robotics and Automation Letters*, 2022.
- [63] M. Srouji, J. Zhang, and R. Salakhutdinov, "Structured control nets for deep reinforcement learning," in *International Conference on Machine Learning*. PMLR, 2018, pp. 4742–4751.
- [64] V. Liu, A. Adeniji, N. Lee, and J. Zhao, "Recurrent control nets as central pattern generators for deep reinforcement learning," *SURJ: The Stanford Undergraduate Research Journal*, vol. 18, no. 1, pp. 51–55, 2019.
- [65] G. Endo, J. Morimoto, T. Matsubara, J. Nakanishi, and G. Cheng, "Learning CPG-based biped locomotion with a policy gradient method:

Application to a humanoid robot," *The International Journal of Robotics Research*, vol. 27, no. 2, pp. 213–228, 2008.

- [66] L. Campanaro, S. Gangapurwala, D. De Martini, W. Merkt, and I. Havoutis, "Cpg-actor: Reinforcement learning for central pattern generators," arXiv preprint arXiv:2102.12891, 2021.
- [67] S. Fujimoto, H. Hoof, and D. Meger, "Addressing function approximation error in actor-critic methods," in *International Conference on Machine Learning*. PMLR, 2018, pp. 1587–1596.
- [68] T. P. Lillicrap, J. J. Hunt, A. Pritzel, N. Heess, T. Erez, Y. Tassa, D. Silver, and D. Wierstra, "Continuous control with deep reinforcement learning," arXiv preprint arXiv:1509.02971, 2015.
- [69] S. Thrun and A. Schwartz, "Issues in using function approximation for reinforcement learning," in *Proceedings of the 1993 Connectionist Models Summer School Hillsdale, NJ. Lawrence Erlbaum*, vol. 6, 1993, pp. 1–9.
- [70] T. Geijtenbeek, M. Van De Panne, and A. F. Van Der Stappen, "Flexible muscle-based locomotion for bipedal creatures," ACM Transactions on Graphics (TOG), vol. 32, no. 6, pp. 1–11, 2013.
- [71] M. L. Littman, "Markov games as a framework for multi-agent reinforcement learning," in *Machine learning proceedings 1994*. Elsevier, 1994, pp. 157–163.
- [72] M. Schilling, K. Konen, F. W. Ohl, and T. Korthals, "Decentralized deep reinforcement learning for a distributed and adaptive locomotion controller of a hexapod robot," in 2020 IEEE/RSJ International Conference on Intelligent Robots and Systems (IROS). IEEE, 2020, pp. 5335–5342.
- [73] F. A. Oliehoek, M. T. Spaan, and N. Vlassis, "Optimal and approximate Q-value functions for decentralized POMDPs," *Journal of Artificial Intelligence Research*, vol. 32, pp. 289–353, 2008.
- [74] R. Lowe, Y. WU, A. Tamar, J. Harb, O. Pieter Abbeel, and I. Mordatch, "Multi-Agent Actor-Critic for Mixed Cooperative-Competitive Environments," *Advances in Neural Information Processing Systems*, vol. 30, pp. 6379–6390, 2017.
- [75] M. Tan, "Multi-agent reinforcement learning: Independent vs. cooperative agents," in *Proceedings of the tenth international conference on machine learning*, 1993, pp. 330–337.
- [76] E. Coumans and Y. Bai, "Pybullet, a python module for physics simulation for games, robotics and machine learning," http://pybullet.org, 2016–2019.
- [77] G. Brockman, V. Cheung, L. Pettersson, J. Schneider, J. Schulman, J. Tang, and W. Zaremba, "OpenAI Gym," 2016.
 [78] A. Paszke, S. Gross, F. Massa, A. Lerer, J. Bradbury, G. Chanan,
- [78] A. Paszke, S. Gross, F. Massa, A. Lerer, J. Bradbury, G. Chanan, T. Killeen, Z. Lin, N. Gimelshein, L. Antiga, A. Desmaison, A. Kopf, E. Yang, Z. DeVito, M. Raison, A. Tejani, S. Chilamkurthy, B. Steiner, L. Fang, J. Bai, and S. Chintala, "Pytorch: An imperative style, highperformance deep learning library," in *Advances in Neural Information Processing Systems 32*, H. Wallach, H. Larochelle, A. Beygelzimer, F. d'Alché-Buc, E. Fox, and R. Garnett, Eds. Curran Associates, Inc., 2019, pp. 8024–8035.
- [79] D. P. Kingma and J. Ba, "Adam: A method for stochastic optimization," arXiv preprint arXiv:1412.6980, 2014.
- [80] Raspberry Pi Foundation, "Raspberry Pi 4 Model B," 2021, accessed: September 18, 2021. [Online]. Available: https://www.raspberrypi.org/ products/raspberry-pi-4-model-b/
- [81] D. Kahneman, Thinking, fast and slow. Macmillan, 2011.
- [82] S. B. Kaufman, Beyond general intelligence: The dual-process theory of human intelligence. Yale University, 2009.
- [83] W. Huang, I. Mordatch, and D. Pathak, "One policy to control them all: Shared modular policies for agent-agnostic control," in *International Conference on Machine Learning*. PMLR, 2020, pp. 4455–4464.
- [84] P. Atoofi, F. H. Hamker, and J. Nassour, "Learning of central pattern generator coordination in robot drawing," *Frontiers in Neurorobotics*, p. 44, 2018.
- [85] M. Ishige, T. Umedachi, T. Taniguchi, and Y. Kawahara, "Exploring Behaviors of Caterpillar-Like Soft Robots with a Central Pattern Generator-Based Controller and Reinforcement Learning," *Soft robotics*, vol. 6, no. 5, pp. 579–594, 2019.

APPENDIX: DEEPCPG POLICIES FOR ROBOT LOCOMOTION

Aditya M. Deshpande, Eric Hurd, Ali A. Minai, Manish Kumar University of Cincinnati Cincinnati, OH 45221 deshpaad@mail.uc.edu; hurdeg@mail.uc.edu; ali.minai@uc.edu; manish.kumar@uc.edu

A Derivatives of Kuramoto Model based CPG Network

After incorporating Central Pattern Generators based on Kuramoto Model of oscillations in the neural actor, it remains differentiable. The equations 1-4 describe the model of central pattern generators (CPGs).

$$\dot{\phi}_i = \omega_i + \sum_{j \neq i} a_j w_{ij} \sin(\phi_j - \phi_i - \varphi_{ij}), \tag{1}$$

$$\ddot{a}_i = \alpha_a(\beta_a(A_i - a_i) - \dot{a}_i), \tag{2}$$

$$\ddot{b}_i = \alpha_b (\beta_b (B_i - b_i) - \dot{b}_i), \tag{3}$$

$$y_i = b_i + a_i \sin(\phi_i) \tag{4}$$

Here for a CPG i, ϕ_i is the rate of change of phase, ω_i is the natural frequency, A_i is the desired amplitude and B_i is the desired offset. w_{ij} represents the connection weight between the incoming connection from CPG j to CPG i. φ_{ij} is the connection phase bias between the CPGs i and j. (α_a, β_a) and (α_b, β_b) are the constants. The target trajectory or action command sent to the robot environment by CPG i is given by y_i .

We discretize equations 1-4 at time t for analytically solution. Equations 5-6 represent the discrete form of Eq. 1.

$$\dot{\phi}_{i}^{t} = \omega_{i} + \sum_{j \neq i} a_{j}^{t-1} w_{ij} \sin(\phi_{j}^{t-1} - \phi_{i}^{t-1} - \varphi_{ij}),$$
(5)

$$\phi_i^t = \phi_i^{t-1} + \dot{\phi}_i^{t-1} \delta t \tag{6}$$

Equations 7-9 represent the discrete form of Eq. 2.

$$\ddot{a}_{i}^{t} = \alpha_{a}(\beta_{a}(A_{i} - a_{i}^{t-1}) - \dot{a}_{i}^{t-1}), \tag{7}$$

$$\dot{a}_{i}^{t} = \dot{a}_{i}^{t-1} + \ddot{a}_{i}^{t-1}\delta t, \tag{8}$$

$$a_i^t = a_i^{t-1} + \dot{a}_i^{t-1} \delta t, \tag{9}$$

Equations 10-12 represent the discrete form of Eq. 3.

$$\ddot{b}_i^t = \alpha_b(\beta_b(B_i - b_i^{t-1}) - \dot{b}_i^{t-1}), \tag{10}$$

$$\dot{b}_{i}^{t} = \dot{b}_{i}^{t-1} + \ddot{b}_{i}^{t-1}\delta t, \tag{11}$$

$$b_i^t = b_i^{t-1} + \dot{b}_i^{t-1} \delta t, \tag{12}$$

Similarly, Eq. 13 represent the discrete form of Eq. 4.

$$y_i^t = b_i^t + a_i^t \sin(\phi_i^t) \tag{13}$$

Using 6-13, a recurrent relationship can be derived for y_i and its derivatives with respect to CPG parameters $\{\varphi_{ij}, w_{ij}, \omega_i, A_i, B_i\} \forall i, j \in \{1, ..., N\}$. This relationship is similar to the one discussed for discrete dynamic movement primitives in [Gams et al., 2018].

Let there be a cost function $\mathcal{L}(y_i^t)$ which is dependent on the CPG output y_i^t at time t. This loss function can be considered as a negative reward function. Thus, to backpropagate through this policy using the loss function, we need the partial derivatives with respect to the parameters that are outputs of the neural policy, i.e., CPG parameters $\{\varphi_{ij}, w_{ij}, \omega_i, A_i, B_i\} \forall i, j \in \{1, ..., N\}$. We can derive these partial derivatives using the Chain Rule in calculus.

A.1 Phase Bias φ

$$\frac{\partial \mathcal{L}(y_i^t)}{\partial \varphi_{ij}} = \frac{\partial \mathcal{L}(y_i^t)}{\partial y_i^t} \frac{\partial y_i^t}{\partial \phi_i^t} \frac{\partial \phi_i^t}{\partial \varphi_{ij}}$$
(14)

Here, the term $\frac{\partial \phi_i^t}{\partial \varphi_{ij}}$ can be found using Eq. 6:

$$\frac{\partial \phi_i^t}{\partial \varphi_{ij}} = \frac{\partial \phi_i^{t-1}}{\partial \varphi_{ij}} + \frac{\partial \dot{\phi}_i^{t-1}}{\partial \varphi_{ij}} \delta t$$
(15)

And using Eq. 5, to evalute $\frac{\partial \dot{\phi}_i^{t-1}}{\partial \varphi_{ij}}$ as follows:

$$\frac{\partial \dot{\phi}_i^{t-1}}{\partial \varphi_{ij}} = \frac{\partial \sum_{k \neq i} a_j^{t-2} w_{ik} \sin(\phi_k^{t-2} - \phi_i^{t-2} - \varphi_{ik})}{\partial \varphi_{ij}}$$
(16)

$$= \frac{\partial \left(\dots + a_j^{t-2} w_{ij} \sin(\phi_j^{t-2} - \phi_j^{t-2} - \varphi_{ij}) + \dots\right)}{\partial \varphi_{ij}}$$
(17)

$$= a_j^{t-2} w_{ij} \left(\frac{\partial \phi_j^{t-2}}{\partial \varphi_{ij}} - \frac{\partial \phi_i^{t-2}}{\partial \varphi_{ij}} - 1 \right) \cos(\phi_j^{t-2} - \phi_i^{t-2} - \varphi_{ij})$$
(18)

But, ϕ_j^{t-2} depends on φ_{ji} and not on φ_{ij} . We can rewrite Eq. 18 as Eq. 19

$$\frac{\partial \phi_i^{t-1}}{\partial \varphi_{ij}} = a_j^{t-2} w_{ij} \cos(\phi_j^{t-2} - \phi_i^{t-2} - \varphi_{ij}) \left(-\frac{\partial \phi_i^{t-2}}{\partial \varphi_{ij}} - 1 \right)$$
(19)

By substituting Eq. 19 in Eq. 15

$$\frac{\partial \phi_i^t}{\partial \varphi_{ij}} = \frac{\partial \phi_i^{t-1}}{\partial \varphi_{ij}} + a_j^{t-2} w_{ij} \cos(\phi_j^{t-2} - \phi_i^{t-2} - \varphi_{ij}) \left(-\frac{\partial \phi_i^{t-2}}{\partial \varphi_{ij}} - 1 \right) \delta t$$
(20)

The loss function $\mathcal{L}(y_i^t)$ can be given similar treatment with respect to w_{ij} and ω_i .

A.2 CPG Connection Weights w

$$\frac{\partial \phi_i^t}{\partial w_{ij}} = \frac{\partial \phi_i^{t-1}}{\partial w_{ij}} + a_j^{t-2} \sin(\phi_j^{t-2} - \phi_i^{t-2} - \varphi_{ij}) \delta t + a_j^{t-2} w_{ij} \cos(\phi_j^{t-2} - \phi_i^{t-2} - \varphi_{ij}) \left(-\frac{\partial \phi_i^{t-2}}{\partial w_{ij}} \right) \delta t$$
(21)

A.3 CPG Natural Frequency ω

$$\frac{\partial \phi_i^t}{\partial \omega_i} = \frac{\partial \phi_i^{t-1}}{\partial \omega_i} + \delta t + a_j^{t-2} w_{ij} \sin(\phi_j^{t-2} - \phi_i^{t-2} - \varphi_{ij}) \Big(-\frac{\partial \phi_i^{t-2}}{\partial \omega_i} \Big) \delta t$$
(22)

A.4 CPG Desired Amplitude A

Similarly, taking partial derivative of loss function $\mathcal{L}(y_i^t)$ with respect to A_i :

$$\frac{\partial \mathcal{L}(y_i^t)}{\partial A_i} = \frac{\partial \mathcal{L}(y_i^t)}{\partial y_i^t} \frac{\partial y_i^t}{\partial a_i^t} \frac{\partial a_i^t}{\partial A_i}$$
(23)

Using Eq. 9 to find the value of $\frac{\partial a_i^i}{\partial A_i}$ in Eq. 23:

$$\frac{\partial a_i^t}{\partial A_i} = \frac{\partial a_i^{t-1}}{\partial A_i} + \frac{\partial \dot{a}_i^{t-1}}{\partial A_i} \delta t$$
(24)

Using Eq. 8 we can evaluate $\frac{\partial \dot{a}_i^{t-1}}{\partial A_i}$:

$$\frac{\partial \dot{a}_i^{t-1}}{\partial A_i} = \frac{\partial \dot{a}_i^{t-2}}{\partial A_i} + \frac{\partial \ddot{a}_i^{t-2}}{\partial A_i} \delta t$$
(25)

Similarly, Eq. 7 to find $\frac{\partial \ddot{a}_i^{t-1}}{\partial A_i}$:

$$\frac{\partial \ddot{a}_i^{t-1}}{\partial A_i} = \alpha_a \left(\beta_a \left(1 - \frac{\partial a_i^{t-2}}{\partial A_i} \right) - \frac{\partial \dot{a}_i^{t-2}}{\partial A_i} \right)$$
(26)

By substitution for Eq. 25 in Eq. 24,

$$\frac{\partial a_i^t}{\partial A_i} = \frac{\partial a_i^{t-1}}{\partial A_i} + \left(\frac{\partial \dot{a}_i^{t-2}}{\partial A_i} + \frac{\partial \ddot{a}_i^{t-2}}{\partial A_i}\delta t\right)\delta t$$
(27)

By substitution Eq. 26 in Eq. 27,

$$\frac{\partial a_i^t}{\partial A_i} = \frac{\partial a_i^{t-1}}{\partial A_i} + \left(\frac{\partial \dot{a}_i^{t-2}}{\partial A_i} + \alpha_a \left(\beta_a \left(1 - \frac{\partial a_i^{t-3}}{\partial A_i}\right) - \frac{\partial \dot{a}_i^{t-3}}{\partial A_i}\right) \delta t\right) \delta t$$
(28)

A.5 CPG Desired Offset B

Now, taking partial derivative of loss function $\mathcal{L}(y_i^t)$ with respect to B_i and again using the Chain Rule:

$$\frac{\partial \mathcal{L}(y_i^t)}{\partial B_i} = \frac{\partial \mathcal{L}(y_i^t)}{\partial y_i^t} \frac{\partial y_i^t}{\partial b_i^t} \frac{\partial B_i^t}{\partial B_i}$$
(29)

Now, we can derive the similar expression as Eq. 28 for B_i in Eq. 30,

$$\frac{\partial b_i^t}{\partial B_i} = \frac{\partial b_i^{t-1}}{\partial B_i} + \left(\frac{\partial \dot{b}_i^{t-2}}{\partial B_i} + \alpha_b \left(\beta_b \left(1 - \frac{\partial b_i^{t-3}}{\partial B_i}\right) - \frac{\partial \dot{b}_i^{t-3}}{\partial B_i}\right) \delta t\right) \delta t$$
(30)

Therefore, equations 20, 21, 22, 28, 30 show that the dynamical system defined by Central Pattern Generators based on Kuramoto model of oscillation is differentiable with respect to $\varphi_{ij}, w_{ij}, \omega_i, A_i, B_i$ respectively.

B Pseudo code

Algorithm 1: Training DeepCPG Policies

```
Input: Maximum iterations Nmax, Babbling steps \tau_b, Update steps \tau_{update}, Policy update delay \tau_{delay}, CPG
            policy steps \tau_c, Observation steps \tau_o, Discount factor \gamma, Polyak averaging constant \rho, Learning rate \eta,
            Noise clip limit c, Policy exploration noise \sigma
NOTE: We use x_{-\tau(\cdot)} \equiv x_{t-\tau(\cdot)} and x_{:\tau(\cdot)} \equiv x_{t:t+\tau(\cdot)} to avoid notation clutter Randomly initialize \pi_{\theta}, Q-functions Q_{\kappa_1} and Q_{\kappa_2}
Set target network parameters equal to main parameters: \theta^{targ} \leftarrow \theta, \kappa_1^{targ} \leftarrow \kappa_1 and \kappa_2^{targ} \leftarrow \kappa_2
Initialize replay buffer \mathcal{R}
while k < Nmax do
      Observe state s_{-\tau_o};, Goal g
      if k < \tau_b then
            Select CPG goals g_{CPG} randomly
      else
            Select CPG goals g_{CPG} \sim \pi_{\theta}(s_{-\tau_{\alpha}}, g)
      end
      for n = \{1, ..., \tau_c\} do
            Observe CPG hidden state h
            Select CPG actions \hat{g}_j, h' \sim \pi_{CPG}(g_{CPG}, h)
            g_j = clip\left(\hat{g}_j + \epsilon, g_j^{min}, g_j^{max}\right) where \epsilon \sim \mathcal{N}(0, \sigma); Execute g_j in environment
            Observe next state s', reward r and environment terminal signal d indicating if s' is terminal state
            Collect (s, g_j, s', r, d, h, h', g_{CPG}, g) in \mathcal{R} where s = s_t
            k = k + 1
      end
      If s' is terminal state, reset environment, reset goal g and reset CPG hidden state h
      if k > \tau_b then
            for i = \{1, ..., \tau_{update}\} do
                   Randomly sample batches from episodes stored in \mathcal{R}
                   B = \{(s_{-\tau_o:}, g_{j,:\tau_c}, s'_{:\tau_c}, r_{:\tau_c}, d_{t+\tau_c}, h_t, h'_{t+\tau_c}, g_{CPG_t}, g_t, g_{t+\tau_c})\}
                   Compute g'_{CPG} \sim \pi_{\theta^{targ}}(s'_{t+\tau_c-\tau_o:t+\tau_c}, g_{t+\tau_c})
                   h' = h'_{t+\tau_c}
for t = \{1, \dots, \tau_c\} do
                         Get CPG hidden state h'
                         Select target CPG actions \hat{g}'_{j,t}, h'' \sim \pi_{CPG}(g'_{CPG}, h')
Collect g'_{j,t} = clip\left(\hat{g}'_{j,t} + clip\left(\epsilon, -c, c\right), g_j^{min}, g_j^{max}\right) where \epsilon \sim \mathcal{N}(0, \sigma)
                   end
                   Compute targets:
                   y(r_{:\tau_c}, s'_{t+\tau_c-\tau_o:t+\tau_c}, g_{t+\tau_c}, d_{t+\tau_c}) =
                  \sum r_{:\tau_c} + \gamma(1 - d_{t+\tau_c}) \min_{i=1,2} \left( Q_{\kappa_i^{targ}} \left( s'_{t+\tau_c - \tau_o:t+\tau_c}, g_{t+\tau_c}, g'_{j,:\tau_c} \right) \right)
Update Q-functions by one-step gradient descent using:
                     \nabla_{\kappa_{i}} \frac{1}{|B|} \sum_{B} \left( Q_{\kappa_{i}}(s_{-\tau_{o}:}, g_{t}, g_{j,:\tau_{c}}) - y(r_{:\tau_{c}}, s'_{t+\tau_{c}-\tau_{o}:t+\tau_{c}}, g_{t+\tau_{c}}, d_{t+\tau_{c}}) \right)^{2} \quad \text{for } i = \{1, 2\}
                   if i \mod \tau_{delay} = 0 then
                         Update policy by one-step gradient ascent \nabla_{\theta} \frac{1}{|B|} \sum_{R} Q_{\kappa_1}(s_{-\tau_o:}, g_t, g_{j:\tau_c})
                          \begin{array}{l} \text{Update target networks:} \\ \theta^{targ} \leftarrow \rho \theta^{targ} + (1-\rho)\theta; \quad \kappa_i^{targ} \leftarrow \rho \kappa_i^{targ} + (1-\rho)\kappa_i \ \text{ for } i = \{1,2\} \end{array} 
                   end
            end
      end
end
```

Algorithm 2: Deployment of trained DeepCPG Policy in Robot EnvironmentInput: Trained policy π_{θ} , CPG policy steps τ_c , Observation steps τ_o , Goal gNOTE: We use $x_{-\tau(\cdot)} \equiv x_{t-\tau(\cdot):t}$ and $x_{:\tau(\cdot)} \equiv x_{t:t+\tau(\cdot)}$ to avoid notation clutterInitialize CPG hidden state hwhile Robot is active doObserve state $s_{-\tau_o:}$:Select CPG goals $g_{CPG} \sim \pi_{\theta}(s_{-\tau_o:}, g)$ for $n = \{1, \dots, \tau_c\}$ doObserve CPG hidden state hSelect CPG actions $g_j, h' \sim \pi_{CPG}(g_{CPG}, h)$ Execute g_j in environmentObserve next state s', reward rend



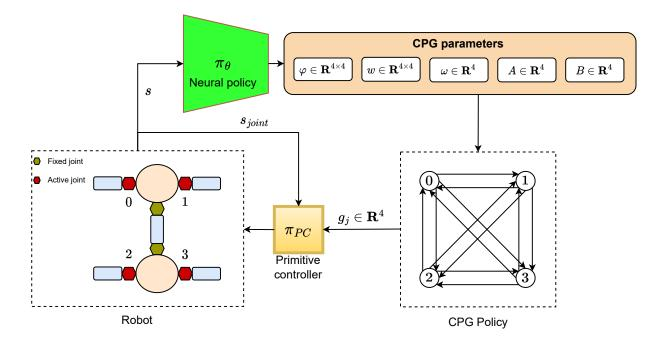


Figure 1: Example schematic illustrating CPG Policy and dimensions of CPG parameter outputs from neural policy π_{θ} for a robot with four CPG nodes. In CPG Policy, each circled number represents a CPG node corresponding to the active joint on the robot with that number. It should be noted that this is just an illustration. In the case of the actual robots considered for the experiments, the number of joints on the robot is more and the corresponding diagram of CPG Policy would have far more connections. We chose to show an example with only four nodes in the CPG policy to avoid clutter. Please refer Figure 2 and Section-III in the paper for the meaning of various symbols used here.

D Additional Results

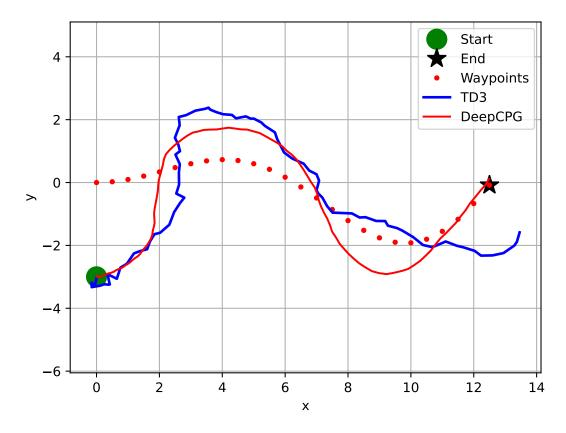


Figure 2: Here we show the trajectories followed by trained policies for the go-to-goal task. In both cases, the robot starts in an identical state. The target waypoints are shown to the robot using a receding horizon strategy. Section VI-C of the paper provides further details of this task. The episode length was 3000 timesteps. A new waypoint was introduced every 100 timesteps and a total of 26 waypoints were given to the robot. Legends: (Start) Start location of the robot, (End) Final target waypoint, (Waypoints) True target waypoints given to the robot, (TD3) Path traced by Feed-forward policy trained using TD3, (DeepCPG): Path traced by trained DeepCPG policy.

References

[Gams et al., 2018] Gams, A., Ude, A., Morimoto, J., et al. (2018). Deep encoder-decoder networks for mapping raw images to dynamic movement primitives. In 2018 IEEE International Conference on Robotics and Automation (ICRA), pages 5863–5868. IEEE.