Communication-Efficient Distributed Estimation and Inference for Cox's Model

Pierre Bayle^{*} Jianqing Fan^{*} Zhipeng Lou^{*} Department of Operations Research and Financial Engineering Princeton University

Abstract

Motivated by multi-center biomedical studies that cannot share individual data due to privacy and ownership concerns, we develop communication-efficient iterative distributed algorithms for estimation and inference in the high-dimensional sparse Cox proportional hazards model. We demonstrate that our estimator, even with a relatively small number of iterations, achieves the same convergence rate as the ideal full-sample estimator under very mild conditions. To construct confidence intervals for linear combinations of high-dimensional hazard regression coefficients, we introduce a novel debiased method, establish central limit theorems, and provide consistent variance estimators that yield asymptotically valid distributed confidence intervals. In addition, we provide valid and powerful distributed hypothesis tests for any coordinate element based on a decorrelated score test. We allow time-dependent covariates as well as censored survival times. Extensive numerical experiments on both simulated and real data lend further support to our theory and demonstrate that our communicationefficient distributed estimators, confidence intervals, and hypothesis tests improve upon alternative methods.

Keywords: Communication efficiency, Cox's proportional hazards model, Distributed inference, High-dimensional, Iterative algorithm

^{*}The authors gratefully acknowledge the support of NIH grant 2R01-GM072611, NSF grant DMS-2053832 and ONR grant N00014-22-1-2340. Emails: pbayle@princeton.edu, jqfan@princeton.edu, zlou@princeton.edu.

1 Introduction

Massive datasets are ubiquitous and require proper storage, computation, and analysis. The amount of available data can be overwhelming and may not fit into a single machine, in which case storing and processing data across multiple machines provides a solution. Furthermore, information is often naturally collected in parallel: for a given study or survey, different counties or states may obtain data independently from their inhabitants, or competing firms may have their own customers' information. Additionally, algorithms might not be scalable, and would take considerable time and computational power to run if the sample size is too large on a single machine. Splitting the data across multiple machines alleviates the problem.

Moreover, privacy is of utmost importance and is yet another explanation of the pressing need of carefully-designed distributed methods. Sharing data from multiple locations may cause privacy and ownership concerns, which need to be avoided in a variety of applications. These concerns thus hamper the full access of the whole data at any location. One striking example is in the field of medical science, where hospitals and laboratories work with clinical and genomic data and may not share patient-level information. As an illustration, the Observational Health Data Sciences and Informatics (OHDSI) network is an international collaboration which only transmits aggregated information from local health databases to a coordinating center, without sharing any patient-level data (Hripcsak et al., 2015).

To address the distributed data challenges, it is pressing to develop communicationefficient distributed algorithms that yield estimators and inference procedures as good as if having access to the full data. The literature on distributed learning is flourishing and encompasses a variety of topics: *M*-estimation (Zhang et al., 2013, Shamir et al., 2014, Lee et al., 2017, Wang et al., 2017, Battey et al., 2018, Jordan et al., 2019, Fan et al., 2021), Principal Component Analysis (Garber et al., 2017, Fan et al., 2019, Chen et al., 2021), feature screening (Li et al., 2020), to name a few. We refer to Gao et al. (2022) for a recent review of the distributed learning literature.

Most methods rely on one round of communication between machines and a central processor, which are referred to as *one-shot* approaches. Different machines carry out their statistical analysis locally on disjoint subsets of the dataset and send their local results to a central machine which then aggregates the information. For example, Zhang et al. (2013) averaged the estimators computed locally on each machine to form a global estimator. In sparse high-dimensional linear and generalized linear models, using the debiasing approach (Javanmard and Montanari, 2014, van de Geer et al., 2014), Lee et al. (2017) and Battey et al. (2018) debiased the local estimators before averaging them for parameter estimation. Battey et al. (2018) further proposed distributed sparse high-dimensional inference for these models, based on debiasing.

To achieve optimal statistical convergence rate, these one-shot approaches require the number of machines to be small and therefore it considerably limits their applications. To overcome this difficulty, iterative procedures have been proposed (Shamir et al., 2014, Wang et al., 2017, Jordan et al., 2019, Fan et al., 2021), where there are multiple rounds of communication between the machines and central processor. Throughout the paper, we will prefer to use the term *centers* rather than machines, as one core application of survival analysis is medical science.

There is a small body of literature on distributed learning for survival analysis, but previous works only tackle parameter estimation, not inference, and do not address fundamental issues such as communication efficiency and high-dimensional data. Lu et al. (2015) proposed a proof-of-concept web service and a distributed iterative algorithm to perform Cox regression, and Duan et al. (2020) developed a one-shot distributed algorithm; these methods are privacy-preserving but they have major drawbacks. They do not work for high-dimensional data as regularization is not used. Moreover, they require transmitting Hessian matrices, which is not communication-efficient as it can be too costly to communicate p^2 entries, where p is the number of predictors. Many datasets being high-dimensional nowadays, such as microarrays and SNPs in the fields of biomedicine and genomics, it is crucial to develop and analyze communication-efficient privacy-preserving distributed algorithms that are able to deal with the huge number of predictors.

In survival analysis, a widely used semi-parametric model is Cox's proportional hazards model (Cox, 1972). The outcome variable is time-to-event, and often, some observations are censored. For example, a subject can leave the study before its end. Andersen and Gill (1982) formulated the model into a counting process framework, which in particular allows for a systematic study of time-dependent covariates. Despite the very large number of predictors in many modern datasets, most predictors are often irrelevant to explain the outcome, leading to sparse models. Several regularized regression techniques have been extended to Cox's proportional hazards model (Tibshirani, 1997, Fan and Li, 2002). Bayle and Fan (2022) proposed a factor-augmented regularized model that is capable of handling high-dimensional correlated covariates. Bradic et al. (2011) established model selection consistency and strong oracle properties for various penalty functions in the ultra-high dimensional setting. Huang et al. (2013) and Kong and Nan (2014) established oracle inequalities for LASSO under different conditions.

In the context of the high-dimensional linear regression model, fundamental statistical inference for linear functionals $\mathbf{c}^{\top}\boldsymbol{\beta}^{\star}$ of the population parameter vector has been well studied in the literature. Cai and Guo (2017) established a systematic theory of the minimax expected length for confidence intervals of $\mathbf{c}^{\top}\boldsymbol{\beta}^{\star}$; see also Zhu and Bradic (2018) and Javanmard and Lee (2020). For the high-dimensional Cox model under sparsity, Yu et al. (2021) and Xia et al. (2022) derived central limit theorems for linear functionals, and Fang et al. (2017) proposed hypothesis testing procedures for low-dimensional components of the population parameter vector.

Our contributions The main contributions of our paper are as follows. First of all, we study a communication-efficient iterative distributed algorithm for parameter estimation in the high-dimensional sparse Cox proportional hazards model regularized with the ℓ_1 (LASSO) penalty, and prove under mild conditions that our estimator achieves the same rate of convergence as an ideal estimator that would have access to the full dataset. In particular, we do not require the number of centers to be small. We then design novel communication-efficient distributed inference procedures for Cox's model: confidence intervals for $\mathbf{c}^{\top} \boldsymbol{\beta}^{\star}$ using a debiasing approach, and hypothesis testing for any coordinate element of β^* building upon decorrelated score test statistics. To this end, we establish central limit theorems and derive communication-efficient consistent variance estimators. Even though the topic of communication-efficient distributed estimation and inference in the context of Cox's proportional hazards model is crucial for many reasons, including but not limited to alleviating privacy issues in medical science, it has not been studied in past literature, and our contributions are the first of their kind. In addition to providing strong theoretical guarantees for these algorithms, we perform numerical experiments. They lend further support that our distributed estimator becomes as accurate as the full-sample estimator after only a few rounds of communication, our confidence intervals have good empirical coverage and small width, and our hypothesis tests have the correct size and high power.

The rest of the paper is organized as follows. Section 2 formulates Cox's model in a distributed environment. In Section 3, we introduce the iterative algorithm and establish convergence of our estimator with optimal rate. We carry out inference in Section 4, constructing confidence intervals for linear functionals $\mathbf{c}^{\top}\boldsymbol{\beta}^{\star}$ of the population parameter, and providing hypothesis testing procedures for coordinates of $\boldsymbol{\beta}^{\star}$. The application of our communication-efficient distributed estimation procedure, confidence intervals and tests to both simulated and real data in Section 5 corroborates our theory. We prove our results in the Appendix.

Notation For any integer n, we denote $[n] = \{1, \ldots, n\}$. For a vector $\boldsymbol{\gamma} = (\gamma_1, \ldots, \gamma_m)^\top \in$ \mathbb{R}^m and $q \ge 1$, denote the ℓ_q norm $\|\boldsymbol{\gamma}\|_q = (\sum_{i=1}^m |\gamma_i|^q)^{1/q}$ and $\|\boldsymbol{\gamma}\|_{\infty} = \max_{1 \le i \le m} |\gamma_i|$, as well as $\boldsymbol{\gamma}^{\otimes 0} = 1$, $\boldsymbol{\gamma}^{\otimes 1} = \boldsymbol{\gamma}$, $\boldsymbol{\gamma}^{\otimes 2} = \boldsymbol{\gamma} \boldsymbol{\gamma}^{\top}$. For a matrix **M**, we denote by $\|\mathbf{M}\|_{\max} = \max_{i,j} |M_{ij}|$ its max norm, and by $\|\mathbf{M}\|_q$ its induced q-norm for $q \in \mathbb{N}^* \cup \{\infty\}$; $\lambda_{\max}(\mathbf{M})$ is its maximum eigenvalue. For a matrix $\mathbf{M} \in \mathbb{R}^{p \times p}$ and a vector $\boldsymbol{\beta} = (\boldsymbol{\beta}_1, \boldsymbol{\beta}_2)$ with $\boldsymbol{\beta}_i \in \mathbb{R}^{p_i}$ where $p_1 + p_2 = p$, let $\mathbf{M}_{\beta_1\beta_2} \in \mathbb{R}^{p_1 \times p_2}$ be the submatrix of **M** corresponding to rows $1, \ldots, p_1$ and columns $p - p_2 + 1, \ldots, p$. We similarly define $\mathbf{M}_{\beta_1\beta_1}, \mathbf{M}_{\beta_2\beta_1}$ and $\mathbf{M}_{\beta_2\beta_2}$. For a set or an event A, we use $\mathbb{I}{A}$ to represent the indicator function of A, and A^c is the complement of A. Let ∇ and ∇^2 be the gradient and Hessian operators. When f is a function of $\boldsymbol{\beta} = (\boldsymbol{\beta}_1, \boldsymbol{\beta}_2)$, $\nabla_{\beta_i} f$ is the vector of partial derivatives with respect to β_i , and $\nabla^2_{\beta_i\beta_j} f = (\nabla^2 f)_{\beta_i\beta_j}$ for $i, j \in \{1, 2\}$. For two positive sequences a_n and b_n , we write $a_n \leq b_n$ if there exists a constant C > 0 independent of n such that $a_n \leq C b_n$ for all sufficiently large n. For two numbers a and b, $a \lor b$ and $a \land b$ denote their maximum and minimum, respectively. $\mathcal{N}(0,1)$ refers to the standard normal distribution and Φ is its cumulative distribution function. Let $\stackrel{d}{\rightarrow}$ and $\stackrel{\mathbb{P}}{\rightarrow}$ denote convergence in distribution, and in probability, respectively. For two sequences of random variables X_n and Y_n with non-negative Y_n , we write $X_n = O_{\mathbb{P}}(Y_n)$ if for any $\varepsilon > 0$, there exists a constant C > 0 independent of n such that $\mathbb{P}(|X_n| \ge C Y_n) \le \varepsilon$ for all sufficiently large n.

2 Problem Setup

2.1 Cox's proportional hazards model

Let T, C denote the survival time and the censoring time, respectively, and let $\{\mathbf{x}(t) \in \mathbb{R}^p : 0 \leq t \leq \tau\}$ be a vector-valued predictable covariate process. τ is the study ending time, which we consider to be finite. As commonly assumed in the literature, T and C are conditionally independent given the covariates $\{\mathbf{x}(t) : 0 \leq t \leq \tau\}$. Let $Z = T \wedge C$ be the observed time and $\delta = \mathbb{I}\{T \leq C\}$ be the censoring indicator. We observe n independent and identically distributed (i.i.d) samples $\{(\{\mathbf{x}_i(t) : 0 \leq t \leq \tau\}, Z_i, \delta_i)\}_{i=1}^n$ from the population $(\{\mathbf{x}(t) : 0 \leq t \leq \tau\}, Z, \delta)$, and we assume that there are no tied observations and the covariates are centered.

Cox's proportional hazards model (Cox, 1972) is a semi-parametric model widely used for time-to-event outcomes. In this model, the conditional hazard function $\lambda(t \mid \mathbf{x}(t))$ of the survival time T at time t given covariate vector $\mathbf{x}(t) \in \mathbb{R}^p$ is assumed to have the form

$$\lambda(t \mid \mathbf{x}(t)) = \lambda_0(t) \exp\{\mathbf{x}(t)^\top \boldsymbol{\beta}^\star\},\$$

where $\lambda_0(\cdot)$ is the baseline hazard function and $\boldsymbol{\beta}^{\star} = (\beta_1^{\star}, \ldots, \beta_p^{\star})^{\top} \in \mathbb{R}^p$ is the population parameter vector.

We introduce usual counting process notation (Andersen and Gill, 1982), namely $N_i(t) = \mathbb{I}\{Z_i \leq t, \delta_i = 1\}$ and $Y_i(t) = \mathbb{I}\{Z_i \geq t\}$. Then the average negative log-partial likelihood function is given by

$$\mathcal{L}(\boldsymbol{\beta}) = -\frac{1}{n} \sum_{i=1}^{n} \int_{0}^{\tau} \{\mathbf{x}_{i}(t)^{\top} \boldsymbol{\beta}\} dN_{i}(t) + \frac{1}{n} \int_{0}^{\tau} \log \left[\sum_{i=1}^{n} Y_{i}(t) \exp\{\mathbf{x}_{i}(t)^{\top} \boldsymbol{\beta}\} \right] d\overline{N}(t),$$

where $\overline{N}(t) = \sum_{i=1}^{n} N_i(t)$. To estimate the parameter vector β^* in the high-dimensional setting where the dimension p is larger than the sample size n, we consider the regularized estimator

$$\widehat{oldsymbol{eta}}_{\lambda} = \operatorname*{argmin}_{oldsymbol{eta} \in \mathbb{R}^p} \{ \mathcal{L}(oldsymbol{eta}) + \mathcal{P}_{\lambda}(oldsymbol{eta}) \},$$

where $\mathcal{P}_{\lambda}(\cdot)$ is a sparsity-inducing penalty function with regularization parameter $\lambda > 0$. Most predictors are irrelevant to explain the outcome, and it is commonly assumed that β^* is a sparse vector. We define $\mathcal{S}_{\star} = \{j \in [p] : \beta_j^* \neq 0\}$ to be the support of the population parameter vector β^* and let $|\mathcal{S}_{\star}| = \sum_{j=1}^{p} \mathbb{I}\{\beta_j^* \neq 0\}$ be its cardinality. Various types of penalty functions have been investigated in the literature. Tibshirani (1997) and Fan and Li (2002) introduce the LASSO and the SCAD penalties for survival data, respectively. In Bradic et al. (2011), the authors establish strong oracle properties in the high-dimensional setting. Huang et al. (2013) established oracle inequalities for the LASSO estimator under quite mild conditions.

For $\ell = 0, 1, 2$, define the following quantities

$$S^{(\ell)}(\boldsymbol{\beta},t) = \frac{1}{n} \sum_{i=1}^{n} Y_i(t) \{ \mathbf{x}_i(t) \}^{\otimes \ell} \exp\{ \mathbf{x}_i(t)^\top \boldsymbol{\beta} \} \text{ and } s^{(\ell)}(\boldsymbol{\beta},t) = \mathbb{E}\{ S^{(\ell)}(\boldsymbol{\beta},t) \}.$$

To ease the notations, also define the following

$$\mathcal{X}(\boldsymbol{\beta},t) = \frac{S^{(1)}(\boldsymbol{\beta},t)}{S^{(0)}(\boldsymbol{\beta},t)} \text{ and } \mathbf{V}(\boldsymbol{\beta},t) = \frac{S^{(2)}(\boldsymbol{\beta},t)}{S^{(0)}(\boldsymbol{\beta},t)} - \mathcal{X}(\boldsymbol{\beta},t)^{\otimes 2}.$$

Then the gradient vector and Hessian matrix of $\mathcal{L}(\boldsymbol{\beta})$ are respectively given by

$$\nabla \mathcal{L}(\boldsymbol{\beta}) = -\frac{1}{n} \sum_{i=1}^{n} \int_{0}^{\tau} \{ \mathbf{x}_{i}(t) - \mathcal{X}(\boldsymbol{\beta}, t) \} dN_{i}(t) \text{ and } \nabla^{2} \mathcal{L}(\boldsymbol{\beta}) = \frac{1}{n} \int_{0}^{\tau} \mathbf{V}(\boldsymbol{\beta}, t) d\overline{N}(t).$$

Observe that $N_i(t)$ is a counting process with intensity process $\lambda_i(t, \boldsymbol{\beta}^*) = \lambda_0(t)Y_i(t) \exp\{\mathbf{x}_i(t)^\top \boldsymbol{\beta}^*\}$, which does not admit jumps at the same time as $N_j(t)$ for $j \neq i$. Define the compensator $\Lambda_i(t) = \int_0^t \lambda_i(s, \boldsymbol{\beta}^*) ds$. Then $M_i(t) = N_i(t) - \Lambda_i(t)$ is an orthogonal local square-integrable martingale with respect to the filtration $\mathcal{F}_{t,i} = \sigma\{N_i(u), \mathbf{x}_i(u^+), Y_i(u^+) : 0 \leq u \leq t\}$. Let $\mathcal{F}_t = \bigcup_{i=1}^n \mathcal{F}_{t,i}$ be the smallest σ -algebra containing $\mathcal{F}_{t,i}$. Then $\overline{M}(t) = \sum_{i=1}^n M_i(t)$ is a martingale with respect to \mathcal{F}_t .

2.2 Distributed environment

Let $\mathcal{I}_1, \ldots, \mathcal{I}_K$ be a partition of $\{1, \ldots, n\}$ corresponding to indices of the datapoints in each of the K centers. Without loss of generality, we assume that n/K is an integer called subsample size and denoted by m, with $|\mathcal{I}_1| = \ldots = |\mathcal{I}_K| = m$.

For the k-th center, the average negative log-partial likelihood function is

$$\mathcal{L}_{k}(\boldsymbol{\beta}) = -\frac{1}{m} \sum_{i \in \mathcal{I}_{k}} \int_{0}^{\tau} \{\mathbf{x}_{i}(t)^{\top} \boldsymbol{\beta}\} dN_{i}(t) + \frac{1}{m} \int_{0}^{\tau} \log \left[\sum_{i \in \mathcal{I}_{k}} Y_{i}(t) \exp\{\mathbf{x}_{i}(t)^{\top} \boldsymbol{\beta}\} \right] d\overline{N}_{k}(t),$$

where $\overline{N}_k(t) = \sum_{i \in \mathcal{I}_k} N_i(t)$ for each $k \in [K]$. In contrast with conventional generalized linear models, Cox's proportional hazards model gives an average negative log-partial likelihood $\mathcal{L}(\boldsymbol{\beta})$ for the full sample which is not equal to $K^{-1} \sum_{k=1}^{K} \mathcal{L}_k(\boldsymbol{\beta})$.

Having data split across numerous centers further reduces the ratio of the subsample size to the dimension, and makes the study and use of penalized methods even more crucial. In this paper, we focus on the penalty $\mathcal{P}_{\lambda}(\boldsymbol{\beta}) = \lambda \|\boldsymbol{\beta}\|_{1}$ for some tuning parameter $\lambda > 0$, which yields ℓ_{1} -penalized Cox proportional hazards regression. The estimate for $\boldsymbol{\beta}^{\star}$ based on the full sample is given by

$$\widehat{\boldsymbol{\beta}}_{\lambda} = \operatorname*{argmin}_{\boldsymbol{\beta} \in \mathbb{R}^{p}} \{ \mathcal{L}(\boldsymbol{\beta}) + \lambda \| \boldsymbol{\beta} \|_{1} \}.$$

Under fairly general regularity conditions, Huang et al. (2013) established that

$$\|\widehat{\boldsymbol{\beta}}_{\lambda} - \boldsymbol{\beta}^{\star}\|_{2} = O_{\mathbb{P}}\left(\sqrt{\frac{|\mathcal{S}_{\star}|\log p}{n}}\right).$$
(2.1)

We use $\hat{\beta}_{\lambda}$ as the benchmark estimator in the context of distributed learning. Our first goal is to design a distributed estimator that attains the same convergence rate as $\hat{\beta}_{\lambda}$.

3 Iterative Algorithm

In the principal center \mathcal{I}_1 , a natural idea would be to approximate $\mathcal{L}(\boldsymbol{\beta})$ via the subsample version $\mathcal{L}_1(\boldsymbol{\beta})$. However, this approximation does not utilize the information across the centers. To obtain a better trade-off between communication and computation efficiencies, we use the gradient-enhanced loss (GEL) function (Jordan et al., 2019, Fan et al., 2021). More specifically, given any vector $\boldsymbol{\beta}^{\circ} \in \mathbb{R}^p$, the GEL function at the central processor \mathcal{I}_1 at a given point $\boldsymbol{\beta}^{\circ}$ is defined by

$$\widetilde{\mathcal{L}}_1(\boldsymbol{\beta}) = \mathcal{L}_1(\boldsymbol{\beta}) - \{\nabla \mathcal{L}_1(\boldsymbol{\beta}^\circ) - \nabla \mathcal{L}(\boldsymbol{\beta}^\circ)\}^\top \boldsymbol{\beta}.$$

This replaces the local gradient at the point β° at the principal center by the global gradient of all centers at that point, namely $\nabla \widetilde{\mathcal{L}}_1(\beta^{\circ}) = \nabla \mathcal{L}(\beta^{\circ})$. The gradient vector $\nabla \mathcal{L}(\beta^{\circ})$ consists of all the data points and can be obtained by averaging all the local gradients $\nabla \mathcal{L}_k(\beta^{\circ})$ from the *K* centers in the case of conventional generalized linear models. However, this is not the case for Cox's proportional hazards model. We approximate $\nabla \mathcal{L}(\beta^{\circ})$ via its distributed version which is given by

$$\widehat{\nabla \mathcal{L}}(\boldsymbol{\beta}^{\circ}) = \frac{1}{K} \sum_{k=1}^{K} \nabla \mathcal{L}_{k}(\boldsymbol{\beta}^{\circ})$$

This can easily be communicated from each individual center to the principal center. Consequently, for any initial estimator $\beta_0 \in \mathbb{R}^p$ of β^* and any $t \ge 0$, we compute an estimator β_{t+1} as

$$\boldsymbol{\beta}_{t+1} = \operatorname*{argmin}_{\boldsymbol{\beta} \in \mathbb{R}^p} \left[\mathcal{L}_1(\boldsymbol{\beta}) - \left\{ \nabla \mathcal{L}_1(\boldsymbol{\beta}_t) - \widehat{\nabla \mathcal{L}}(\boldsymbol{\beta}_t) \right\}^\top \boldsymbol{\beta} + \lambda_{t+1} \|\boldsymbol{\beta}\|_1 \right], \quad (3.1)$$

where $\lambda_{t+1} > 0$ is a tuning parameter and β_t is the previous iterate. Before presenting the main result on the convergence rate of the estimator β_{t+1} for $t \ge 0$, we first introduce a few notations and regularity conditions.

Assumption 3.1. There exists a positive constant $B < \infty$ such that

$$\sup_{t\in[0,\tau]} \|\mathbf{x}(t)\|_{\infty} \le B.$$

Assumption 3.2. Let $C(S_{\star}, 3) = \{ \mathbf{v} \in \mathbb{R}^p : \|\mathbf{v}_{S_{\star}^c}\|_1 \leq 3 \|\mathbf{v}_{S_{\star}}\|_1 \}$. There exists a constant $\varrho_{\star} > 0$ such that

$$\min_{0\neq\mathbf{v}\in\mathcal{C}(\mathcal{S}_{\star},3)}\frac{\mathbf{v}^{\top}\nabla^{2}\mathcal{L}_{1}(\boldsymbol{\beta}^{\star})\mathbf{v}}{\|\mathbf{v}\|_{2}^{2}}\geq\varrho_{\star}^{2}.$$

Here, we will briefly comment on these two assumptions. Assumption 3.1 is a mild boundedness condition. It is very common in the literature on the Cox proportional hazards model; see, for instance, Zhao and Li (2012), Kong and Nan (2014) and Yu et al. (2021), among others. Assumption 3.2 is a restricted eigenvalue condition and has been proved to be reasonable in Theorem 4.1 of Huang et al. (2013). More specifically, under boundedness of the covariates in Assumption 3.1, Theorem 4.1 in Huang et al. (2013) reveals that Assumption 3.2 holds as long as $|S_{\star}|\sqrt{(\log p)/m}$ is sufficiently small. Henceforth, we assume that there exists a positive constant $R_0 < \infty$ such that $|S_{\star}|\sqrt{\log(pK)/m} \leq R_0$. In the following lemma, we derive a non-asymptotic upper bound for $\delta_t = \beta_t - \beta^{\star}$ for each $t \geq 1$. It shows how the ℓ_2 -error can be controlled by the ℓ_{∞} -error under the sparsity assumption and serves as a useful lemma to our convergence results.

Lemma 3.1. For each $t \ge 0$, assume that

$$\chi_{t+1} := \frac{12\lambda_{t+1}B|\mathcal{S}_{\star}|}{\varrho_{\star}^2} \le \frac{1}{e} \text{ and } \|\nabla\mathcal{L}_1(\boldsymbol{\beta}^{\star}) - \nabla\mathcal{L}_1(\boldsymbol{\beta}_t) + \widehat{\nabla\mathcal{L}}(\boldsymbol{\beta}_t)\|_{\infty} \le \frac{\lambda_{t+1}}{2}.$$
(3.2)

Then, under Assumptions 3.1 and 3.2, we have $\delta_{t+1} \in \mathcal{C}(\mathcal{S}_{\star}, 3)$, and the upper bound

$$\|\boldsymbol{\delta}_{t+1}\|_2 \leq \frac{3\lambda_{t+1}e\sqrt{|\boldsymbol{\mathcal{S}}_{\star}|}}{2\varrho_{\star}^2}$$

Assumption 3.3. There exists a positive constant $M < \infty$ such that

$$\sup_{t\in[0,\tau]}|\mathbf{x}(t)^{\top}\boldsymbol{\beta}^{\star}| \leq M.$$

Assumption 3.4. Let $\Sigma(t) = \text{Cov}\{\mathbf{x}(t)\}$ denote the covariance matrix of the covariate vector $\mathbf{x}(t)$, and $\Lambda_0(t) = \int_0^t \lambda_0(u) du$. There exists a positive constant $R_1 < \infty$ such that

$$\lambda_{\max}\left(\int_0^{\tau} \mathbf{\Sigma}(t) d\Lambda_0(t)\right) \le R_1.$$

Assumption 3.5. There exists a constant $\rho_0 > 0$ such that $\mathbb{P}(Y_1(\tau) = 1) \ge \rho_0$.

Assumption 3.3 is a uniform bound on the true hazard and has been used in Fang et al. (2017). In view of Assumption 3.1, a naive choice of the upper bound M would be $B \| \boldsymbol{\beta}^{\star} \|_{1}$. Assumption 3.5 is standard and states that there is a non-zero probability that subjects are still at risk at the end of the study. See, for instance, Andersen and Gill (1982), Fan and Li (2002), Lin and Lv (2013), Fang et al. (2017) and many others. For simplicity of notation, we denote

$$\mathcal{C}_{n,p} = \frac{6\eta_0 eB}{\varrho_\star^2} \sqrt{\frac{|\mathcal{S}_\star|\log p}{n}} \text{ and } \Psi_{m,p}(\overline{\omega}) = \frac{\mathcal{A}_1}{\mathcal{A}_2 \exp(2B\overline{\omega})} \sqrt{\frac{|\mathcal{S}_\star|\log(pK)}{m}},$$

where \mathcal{A}_1 and \mathcal{A}_2 are positive constants depending on B, M, ρ_0, R_0 and R_1 , whose explicit expressions are given in (A.1).

Theorem 3.2. Let Assumptions 3.1–3.5 hold. Suppose that for each $t \ge 0$,

$$\frac{\lambda_{t+1}}{\eta_0} \le \|\nabla \mathcal{L}_1(\boldsymbol{\beta}^\star) - \nabla \mathcal{L}_1(\boldsymbol{\beta}_t) + \widehat{\nabla \mathcal{L}}(\boldsymbol{\beta}_t)\|_{\infty} \le \frac{\lambda_{t+1}}{2}$$
(3.3)

for some constant $\eta_0 > 2$. Assume that

$$\mathcal{C}_1|\mathcal{S}_\star|\sqrt{\log(pK)/m} \le \mathcal{A}_0 < 1 \tag{3.4}$$

for some positive \mathcal{A}_0 , where $\mathcal{C}_1 = 3\eta_0 e \mathcal{A}_1 / \varrho_\star^2$. Moreover, we assume there exists some positive $\overline{\omega} < \infty$ such that $8B\Psi_{m,p}(\overline{\omega})\sqrt{|\mathcal{S}_\star|} \leq 1$ and

$$\Psi_{m,p}(\overline{\omega}) \ge \max\left\{ \|\boldsymbol{\delta}_0\|_2, \frac{\mathcal{C}_{n,p}}{1-\mathcal{A}_0} \right\},\tag{3.5}$$

where

$$\overline{\omega} = \max\left\{ \|\boldsymbol{\delta}_0\|_1, 8\sqrt{|\mathcal{S}_{\star}|}\mathcal{A}_0\|\boldsymbol{\delta}_0\|_2, \frac{8\sqrt{|\mathcal{S}_{\star}|}\mathcal{C}_{n,p}}{1-\mathcal{A}_0} \right\}.$$
(3.6)

Then, with probability at least $1 - 2K \exp(-m\rho_0^2/2) - 2p^{-1} - 12.442/(pK^2)$, we have for all $t \ge 0$, $\delta_{t+1} \in \mathcal{C}(\mathcal{S}_{\star}, 3)$ and

$$\|\boldsymbol{\delta}_{t+1}\|_{2} \leq \mathcal{A}_{0}^{t+1} \|\boldsymbol{\delta}_{0}\|_{2} + \frac{6\eta_{0}eB}{(1-\mathcal{A}_{0})\varrho_{\star}^{2}} \sqrt{\frac{|\mathcal{S}_{\star}|\log p}{n}}.$$
(3.7)

Remark 1. It is worth mentioning that Theorem 3.2 ensures $\sup_{t\geq 0} \|\boldsymbol{\delta}_t\|_2 \leq \Psi_{m,p}(\overline{\omega})$. Indeed, the base case with t = 0 is satisfied by (3.5), and by mathematical induction, if $\|\boldsymbol{\delta}_t\|_2 \leq \Psi_{m,p}(\overline{\omega})$ for some $t \geq 0$, then it follows from this induction hypothesis together with (3.5) and the upper bound on $\|\boldsymbol{\delta}_t\|_2$ in (C.5) that

$$\|\boldsymbol{\delta}_{t+1}\|_2 \leq \mathcal{A}_0 \|\boldsymbol{\delta}_t\|_2 + \mathcal{C}_{n,p} \leq \mathcal{A}_0 \Psi_{m,p}(\overline{\omega}) + (1 - \mathcal{A}_0) \Psi_{m,p}(\overline{\omega}) = \Psi_{m,p}(\overline{\omega}),$$

so that by mathematical induction, we have $\sup_{t\geq 0} \|\boldsymbol{\delta}_t\|_2 \leq \Psi_{m,p}(\overline{\omega})$. Combined with the fact that $\delta_t \in \mathcal{C}(\mathcal{S}_{\star}, 3)$ for all $t \geq 1$ and the definition (3.6) of $\overline{\omega}$, it is also satisfied that

 $\sup_{t\geq 0} \|\boldsymbol{\delta}_t\|_1 \leq \overline{\omega}$, which facilitates the analysis of the error bound for the sequence $\{\boldsymbol{\delta}_t\}_{t\geq 1}$. To make sure that condition (3.5) holds, we can enlarge \mathcal{A}_1 if needed, as $\Psi_{m,p}$ is increasing in \mathcal{A}_1 . Our results will hold as long as the corresponding condition (3.4) is satisfied. One can take the initial local estimator $\boldsymbol{\beta}_0$ to be the regularized maximum partial likelihood estimator of the first center, that is,

$$\boldsymbol{\beta}_{0} = \operatorname*{argmin}_{\boldsymbol{\beta} \in \mathbb{R}^{p}} \{ \mathcal{L}_{1}(\boldsymbol{\beta}) + \lambda_{0} \| \boldsymbol{\beta} \|_{1} \},$$
(3.8)

where $\lambda_0 > 0$ is a tuning parameter. Taking $\lambda_0 = \mathcal{K}_0 B \sqrt{(\log p)/m}$ for some constant $\mathcal{K}_0 \ge 8$, Lemma 3.1 ensures that with probability at least 1 - 2/p, we have

$$\|\boldsymbol{\delta}_0\|_2 \le \frac{3\mathcal{K}_0 eB}{2\varrho_\star^2} \sqrt{\frac{|\mathcal{S}_\star|\log p}{m}}$$

Consequently, Theorem 3.2 ensures that for any $t \geq \lceil (\log K)/(2\log(1/A_0)) \rceil$, we have

$$\|\boldsymbol{\delta}_t\|_2 \le \left\{\frac{3\mathcal{K}_0 eB}{2\varrho_\star^2} + \frac{6\eta_0 eB}{(1-\mathcal{A}_0)\varrho_\star^2}\right\} \sqrt{\frac{|\mathcal{S}_\star|\log p}{n}}$$

which has the same convergence rate as $\widehat{\beta}_{\lambda}$ in (2.1). For ease of presentation, we may assume that $K \leq p^c$ for some constant c > 0. With this initial estimator β_0 , Theorem 3.2 shows that the one-step estimator β_1 satisfies

$$\|\boldsymbol{\delta}_1\|_2 = O_{\mathbb{P}}\left(|\mathcal{S}_{\star}|^{3/2} \frac{K \log p}{n} + \sqrt{\frac{|\mathcal{S}_{\star}| \log p}{n}}\right) = O_{\mathbb{P}}\left(\sqrt{\frac{|\mathcal{S}_{\star}| \log p}{n}}\right),$$

where the last equation follows if the number of centers satisfies

$$K \lesssim |\mathcal{S}_{\star}|^{-1} \sqrt{\frac{n}{\log p}}.$$

This is the same assumption used in Jordan et al. (2019) to obtain the optimal rate of convergence for the one-step estimator under the generalized linear model. Compared with this assumption, to obtain the same convergence rate, we only require condition (3.4) on the number of centers, which is a much weaker condition.

Corollary 3.3. Let β_0 be defined in (3.8) with $\lambda_0 = \mathcal{K}_0 B \sqrt{(\log p)/m}$ for some constant $\mathcal{K}_0 \geq 8$. 8. Assume that (3.3) is satisfied and $|\mathcal{S}_*| \sqrt{\log(pK)/m} \leq \mathcal{A}^\diamond$, where \mathcal{A}^\diamond is a positive constant depending only on $\mathcal{K}_0, \varrho_\star, \eta_0, \mathcal{A}_0, \mathcal{A}_1$ and \mathcal{A}_2 . Then, under the conditions of Theorem 3.2, with probability at least $1 - 2K \exp(-m\rho_0^2/2) - 4/p - 12.442/(pK^2)$, we have

$$\sup_{t \ge \lceil \frac{\log K}{2\log(1/\mathcal{A}_0)}\rceil} \|\boldsymbol{\delta}_t\|_2 \le \mathcal{C}_0 \sqrt{\frac{|\mathcal{S}_\star|\log p}{n}},$$

where C_0 is a positive constant depending only on $\mathcal{K}_0, B, \varrho_\star, \eta_0$ and \mathcal{A}_0 , and its explicit expression is given in (A.1).

4 Distributed Statistical Inference

In this section, we consider distributed statistical inference of the parameter vector β^* .

4.1 Inference for linear functional

Here we study the statistical inference for $\mathbf{c}^{\top}\boldsymbol{\beta}^{\star}$ under the distributed framework, given any *p*-dimensional loading vector $\mathbf{c} \in \mathbb{R}^p$. We first propose a distributed bias-corrected estimator for $\mathbf{c}^{\top}\boldsymbol{\beta}^{\star}$.

Let $\widehat{\beta} \in \mathbb{R}^p$ denote the distributed estimator for β^* obtained from the iterative algorithm. Motivated by Corollary 3.3 and the discussions in Remark 1, we take $\widetilde{\beta} = \beta_T$ and $\widehat{\beta} = \beta_{T+1}$ for some $T \ge \lceil (\log K)/(2\log(1/\mathcal{A}_0)) \rceil$ in what follows. For each center, the estimated GEL function is given by

$$\widetilde{\mathcal{L}}_{k}(\boldsymbol{\beta}) = \mathcal{L}_{k}(\boldsymbol{\beta}) - \left\{ \nabla \mathcal{L}_{k}(\widetilde{\boldsymbol{\beta}}) - \widehat{\nabla \mathcal{L}}(\widetilde{\boldsymbol{\beta}}) \right\}^{\top} \boldsymbol{\beta}, \ k = 1, \dots, K.$$

For the k-th center, we compute

$$\widehat{\boldsymbol{\omega}}_{k} = \operatorname*{argmin}_{\boldsymbol{\omega} \in \mathbb{R}^{p}} \left\{ \boldsymbol{\omega}^{\top} \nabla^{2} \mathcal{L}_{k}(\widehat{\boldsymbol{\beta}}) \boldsymbol{\omega} - 2\mathbf{c}^{\top} \boldsymbol{\omega} + \lambda_{k}^{\diamond} \|\boldsymbol{\omega}\|_{1} \right\},$$
(4.1)

where $\lambda_k^{\diamond} > 0$ is a tuning parameter. We propose an innovative distributed bias-corrected estimator for $\mathbf{c}^{\top} \boldsymbol{\beta}^{\star}$, that we define as

$$\widetilde{\mathbf{c}^{\top}\boldsymbol{\beta}^{\star}} = \mathbf{c}^{\top}\widehat{\boldsymbol{\beta}} + \frac{1}{K}\sum_{k=1}^{K}\widehat{\boldsymbol{\omega}}_{k}^{\top}\left\{\nabla\mathcal{L}_{k}(\widetilde{\boldsymbol{\beta}}) - \nabla\mathcal{L}_{k}(\widehat{\boldsymbol{\beta}}) - \widehat{\nabla\mathcal{L}}(\widetilde{\boldsymbol{\beta}})\right\}$$

Let $\boldsymbol{\omega}^{\star} = (\omega_1^{\star}, \dots, \omega_p^{\star})^{\top} \in \mathbb{R}^p$ denote the population version of $\widehat{\boldsymbol{\omega}}_k$, which is given by $\mathcal{H}^{\star} \boldsymbol{\omega}^{\star} = \mathbf{c}$ where \mathcal{H}^{\star} is the population Hessian matrix defined by

$$\mathcal{H}^{\star} = \mathbb{E} \int_{0}^{\tau} Y_{1}(t) \exp\{\mathbf{x}_{1}(t)^{\top} \boldsymbol{\beta}^{\star}\}\{\mathbf{x}_{1}(t) - \mathbf{e}(\boldsymbol{\beta}^{\star}, t)\}^{\otimes 2} d\Lambda_{0}(t), \qquad (4.2)$$

and $\mathbf{e}(\boldsymbol{\beta}^{\star},t) = \frac{s^{(1)}(\boldsymbol{\beta}^{\star},t)}{s^{(0)}(\boldsymbol{\beta}^{\star},t)}$. Under the high-dimensional setting, we assume that $\boldsymbol{\omega}^{\star}$ is sparse. Let $\mathcal{S}_{\diamond} = \{1 \leq j \leq p : \omega_{j}^{\star} \neq 0\}$ denote the support of $\boldsymbol{\omega}^{\star}$ and $|\mathcal{S}_{\diamond}| = \sum_{j=1}^{p} \mathbb{I}\{\omega_{j}^{\star} \neq 0\}$ be its cardinality. Throughout this section, we assume that $K \leq p^{c}$ for some constant c > 0.

Assumption 4.1. There exists a positive constant $\mathcal{M}_{\diamond} < \infty$ such that

$$\sup_{t\in[0,\tau]} |\mathbf{x}(t)^\top \boldsymbol{\omega}^\star| \leq \mathcal{M}_\diamond.$$

Assumption 4.2. Let $C(S_{\diamond}, 4) = {\mathbf{v} \in \mathbb{R}^p : \|\mathbf{v}_{S_{\diamond}^{\diamond}}\|_1 \le 4 \|\mathbf{v}_{S_{\diamond}}\|_1}$. There exists a constant $\rho_{\diamond} > 0$ such that

$$\min_{k \in [K]} \min_{0 \neq \mathbf{v} \in \mathcal{C}(\mathcal{S}_{\diamond}, 4)} \frac{\mathbf{v}^{\top} \nabla^{2} \mathcal{L}_{k}(\boldsymbol{\beta}^{\star}) \mathbf{v}}{\|\mathbf{v}\|_{2}^{2}} \geq \varrho_{\diamond}^{2},$$

Remark 2. A sufficient upper bound for Assumption 4.1 is $\mathcal{M}_{\diamond} = B \| \boldsymbol{\omega}^{\star} \|_{1}$. Similar to Assumption 3.2, Theorem 4.1 in Huang et al. (2013) ensures that Assumption 4.2 is satisfied as long as $|\mathcal{S}_{\diamond}| \sqrt{(\log p)/m}$ is sufficiently small.

Lemma 4.1. Let Assumptions 3.1–4.2 hold. Take $\lambda_k^{\diamond} = \mathcal{I}_0 \mathcal{A}_{3,\diamond} \sqrt{(\log p)/m}$ for some constant $\mathcal{I}_0 \geq 4$, where $\mathcal{A}_{3,\diamond} < \infty$ is a positive constant whose explicit expression is given in (A.1). Then we have

$$\|\widehat{\boldsymbol{\omega}}_k - \boldsymbol{\omega}^\star\|_1 = O_{\mathbb{P}}\left(|\mathcal{S}_\star| \sqrt{\frac{\log p}{nK}} + |\mathcal{S}_\diamond| \sqrt{\frac{\log p}{m}}\right).$$
(4.3)

Lemma 4.1 shows that the convergence rate of the estimator $\hat{\omega}_k$ consists of two parts. The second term shares the same rate as the optimal rate of convergence of the ℓ_1 -penalized quadratic minimization problem, and the first term corresponds to the cost induced by the estimation of β^* .

Theorem 4.2. Let Assumptions 3.1–4.2 hold. Assume that

$$\frac{\mathcal{M}_{\diamond}}{m\sqrt{\mathbf{c}^{\top}\boldsymbol{\omega}^{\star}}} \to 0 \text{ and } \frac{|\mathcal{S}_{\star}|\log p}{\sqrt{m}} \vee \frac{|\mathcal{S}_{\diamond}|\log p}{\sqrt{m}} \to 0.$$

Then, we have

$$\sup_{z \in \mathbb{R}} \left| \mathbb{P} \left\{ \frac{\sqrt{n} \left(\widetilde{\mathbf{c}^{\top} \boldsymbol{\beta}^{\star}} - \mathbf{c}^{\top} \boldsymbol{\beta}^{\star} \right)}{\sqrt{\mathbf{c}^{\top} \boldsymbol{\omega}^{\star}}} \le z \right\} - \Phi(z) \right| \to 0.$$
(4.4)

In view of the central limit theorem in (4.4), the asymptotic variance of the debiased estimator $\widetilde{\mathbf{c}^{\top}}\boldsymbol{\beta}^{\star}$ is $\mathbf{c}^{\top}\boldsymbol{\omega}^{\star}$, which is typically unknown in practice. Here we propose a communication-efficient feasible distributed estimator of $\mathbf{c}^{\top}\boldsymbol{\omega}^{\star}$. Recall that for each $k \in [K]$, $\widehat{\boldsymbol{\omega}}_k$ is a ℓ_1 -regularized estimator for $\boldsymbol{\omega}^{\star}$ given in (4.1). Inspired by the idea of debiasing, we define a debiased estimator for $\mathbf{c}^{\top}\boldsymbol{\omega}^{\star}$ based on $\widehat{\boldsymbol{\omega}}_1, \ldots, \widehat{\boldsymbol{\omega}}_K$ as

$$\widehat{\mathbf{c}^{\top}\boldsymbol{\omega}^{\star}} = \frac{1}{K} \sum_{k=1}^{K} \left\{ 2\mathbf{c}^{\top}\widehat{\boldsymbol{\omega}}_{k} - \widehat{\boldsymbol{\omega}}_{k}\nabla^{2}\mathcal{L}_{k}(\widehat{\boldsymbol{\beta}})\widehat{\boldsymbol{\omega}}_{k} \right\}.$$
(4.5)

Lemma 4.3. Under the conditions of Lemma 4.1, we have

$$\left| \frac{\widehat{\mathbf{c}^{\top} \boldsymbol{\omega}^{\star}}}{\mathbf{c}^{\top} \boldsymbol{\omega}^{\star}} - 1 \right| = O_{\mathbb{P}} \left(\sqrt{\frac{|\mathcal{S}_{\star}| \log p}{n}} + \frac{|\mathcal{S}_{\diamond}| \log p}{m} \right).$$
(4.6)

Theorem 4.2 and Lemma 4.3 together yield

$$\sup_{z\in\mathbb{R}} \left| \mathbb{P}\left\{ \frac{\sqrt{n}\left(\widetilde{\mathbf{c}^{\top}\boldsymbol{\beta}^{\star}} - \mathbf{c}^{\top}\boldsymbol{\beta}^{\star}\right)}{\sqrt{\widehat{\mathbf{c}^{\top}\boldsymbol{\omega}^{\star}}}} \leq z \right\} - \Phi(z) \right| \to 0.$$

Consequently, for any $\alpha \in (0, 1)$, a $100(1 - \alpha)\%$ confidence interval for the linear functional $\mathbf{c}^{\top}\boldsymbol{\beta}^{\star}$ is defined by

$$\mathbb{CI}_{1-\alpha}\left(\mathbf{c}^{\top}\boldsymbol{\beta}^{\star}\right) = \left[\widetilde{\mathbf{c}^{\top}\boldsymbol{\beta}^{\star}} - z_{1-\alpha/2}\sqrt{\frac{\widetilde{\mathbf{c}^{\top}\boldsymbol{\omega}^{\star}}}{n}}, \ \widetilde{\mathbf{c}^{\top}\boldsymbol{\beta}^{\star}} + z_{1-\alpha/2}\sqrt{\frac{\widetilde{\mathbf{c}^{\top}\boldsymbol{\omega}^{\star}}}{n}}\right],$$

where $z_{1-\alpha/2}$ is the $(1-\alpha/2)$ -th quantile of the standard normal distribution. In particular, by taking **c** to be a canonical basis vector, our methodology yields distributed confidence intervals for the individual parameters β_j , $j = 1, \ldots, p$.

4.2 Decorrelated score test

In this section, we investigate hypothesis testing for any coordinate element of β^* . Without loss of generality, we write $\beta^* = (\nu^*, \gamma^{*\top})^\top \in \mathbb{R}^p$, where $\nu^* \in \mathbb{R}$ and $\gamma^* \in \mathbb{R}^{p-1}$, and we are interested in testing the hypothesis

$$H_0: \nu^* = 0$$
 versus $H_1: \nu^* \neq 0.$ (4.7)

Towards this end, we employ the traditional score test. Specifically, let $\widehat{\gamma}_0 = \underset{\gamma \in \mathbb{R}^{p-1}}{\operatorname{argmin}} \mathcal{L}(0, \gamma)$ denote the maximum likelihood estimate for γ^* under the constraint that $\nu = 0$. Define

 $\sigma_{\nu}^2 = \mathcal{H}_{\nu\nu}^{\star} - \mathcal{H}_{\gamma\nu}^{\star\top} \mathcal{H}_{\gamma\gamma}^{\star-1} \mathcal{H}_{\gamma\nu}^{\star}$. Under regularity conditions and the null hypothesis, it can be shown in the low-dimensional setting that

$$\frac{\sqrt{n}\nabla_{\nu}\mathcal{L}(0,\widehat{\boldsymbol{\gamma}}_{0})}{\sigma_{\nu}} \xrightarrow{d} \mathcal{N}(0,1), \text{ as } n \to \infty,$$

where ∇_{ν} means taking the partial derivative with respect to the variable ν . The distributional theory of the score test statistic relies on the asymptotic distribution of $\sqrt{n}(\hat{\gamma}_0 - \gamma^*)$, which is typically not tractable in the high-dimensional setting where the dimension p is larger than the sample size n. Moreover, the commonly-used regularized estimators for $\hat{\gamma}_0$ are typically biased and the limiting distribution of $\sqrt{n}(\hat{\gamma}_0 - \gamma^*)$ is not even tractable in the low-dimensional setting. To resolve this issue, Fang et al. (2017) introduced the decorrelated score test statistic

$$\pi^{\star}(\nu) = \nabla_{\nu} \mathcal{L}(0, \widehat{\gamma}_0) - \mathbf{w}^{\star \top} \nabla_{\gamma} \mathcal{L}(0, \widehat{\gamma}_0),$$

where $\mathbf{w}^{\star} \in \mathbb{R}^{p-1}$ is the solution of the equation $\mathcal{H}_{\gamma\gamma}^{\star}\mathbf{w}^{\star} = \mathcal{H}_{\gamma\nu}^{\star}$. In the distributed setting where the data are stored in K different centers, the primary goal of this section is to propose a distributed version of the score test statistic and establish its asymptotic distribution. We assume that the parameter vector $\mathbf{w}^{\star} = (w_1^{\star}, \dots, w_{p-1}^{\star})^{\top}$ is sparse and denote its support by $\mathcal{S}_{\sharp} = \{j \in [p-1] : w_j^{\star} \neq 0\}$. Write $\widetilde{\mathbf{w}}^{\star} = (1, -\mathbf{w}^{\star\top})^{\top} \in \mathbb{R}^p$. For the k-th center, we estimate \mathbf{w}^{\star} via

$$\widehat{\mathbf{w}}_{k} = \operatorname*{argmin}_{\mathbf{w} \in \mathbb{R}^{p-1}} \left\{ \mathbf{w}^{\top} \nabla_{\gamma \gamma}^{2} \mathcal{L}_{k}(\widehat{\boldsymbol{\beta}}) \mathbf{w} - 2 \mathbf{w}^{\top} \nabla_{\nu \gamma}^{2} \mathcal{L}_{k}(\widehat{\boldsymbol{\beta}}) + \lambda_{k}^{\sharp} \|\mathbf{w}\|_{1} \right\},$$
(4.8)

where $\lambda_k^{\sharp} > 0$ is a tuning parameter. Then the distributed test statistic for (4.7) is given by

$$\overline{\pi}(\nu) = \frac{1}{K} \sum_{k=1}^{K} \left\{ \nabla_{\nu} \widetilde{\mathcal{L}}_{k}(0, \widehat{\gamma}) - \widehat{\mathbf{w}}_{k}^{\top} \nabla_{\gamma} \widetilde{\mathcal{L}}_{k}(0, \widehat{\gamma}) \right\}.$$

Assumption 4.3. There exists a positive constant $\mathcal{M}_{\sharp} < \infty$ such that

$$\sup_{t\in[0,\tau]} |\mathbf{x}(t)^\top \widetilde{\mathbf{w}}^\star| \le \mathcal{M}_{\sharp}.$$

Assumption 4.4. There exists a constant $\rho_{\sharp} > 0$ such that

$$\min_{k \in [K]} \min_{0 \neq \mathbf{v} \in \mathcal{C}(\mathcal{S}_{\sharp}, 4)} \frac{\mathbf{v}^{\top} \nabla^{2} \mathcal{L}_{k}(\boldsymbol{\beta}^{\star}) \mathbf{v}}{\|\mathbf{v}\|_{2}^{2}} \geq \varrho_{\sharp}^{2},$$

In the following theorem, we establish the central limit theorem for the proposed test statistic $\overline{\pi}(\nu)$. Recall that $\mathbf{w}^{\star} = \mathcal{H}_{\gamma\gamma}^{\star-1}\mathcal{H}_{\gamma\nu}^{\star}$. Hence $\sigma_{\nu}^{2} = \mathcal{H}_{\nu\nu}^{\star} - \mathcal{H}_{\gamma\nu}^{\star-1}\mathcal{H}_{\gamma\nu}^{\star} = \mathcal{H}_{\nu\nu}^{\star} - \mathcal{H}_{\gamma\nu}^{\star\top}\mathbf{w}^{\star}$. Following the construction of (4.5), we propose a distributed estimator for σ_{ν}^{2} as follows,

$$\widehat{\sigma}_{\nu}^{2} = \frac{1}{K} \sum_{k=1}^{K} \left\{ \nabla_{\nu\nu}^{2} \mathcal{L}_{k}(\widehat{\boldsymbol{\beta}}) - 2\nabla_{\boldsymbol{\gamma}\nu}^{2} \mathcal{L}_{k}(\widehat{\boldsymbol{\beta}})^{\top} \widehat{\mathbf{w}}_{k} + \widehat{\mathbf{w}}_{k}^{\top} \nabla_{\boldsymbol{\gamma}\boldsymbol{\gamma}}^{2} \mathcal{L}_{k}(\widehat{\boldsymbol{\beta}}) \widehat{\mathbf{w}}_{k} \right\}.$$

Theorem 4.4. Let Assumptions 3.1–3.5 and 4.3–4.4 hold. Assume that

$$\frac{\mathcal{M}_{\sharp}}{m\sigma_{\nu}} \to 0 \text{ and } \frac{|\mathcal{S}_{\star}|\log p}{\sqrt{m}} \vee \frac{|\mathcal{S}_{\sharp}|\log p}{\sqrt{m}} \to 0.$$
(4.9)

Then, under the null hypothesis $\nu^* = 0$, we have

$$\sup_{z \in \mathbb{R}} \left| \mathbb{P}\left\{ \frac{\sqrt{n}\overline{\pi}(\nu)}{\widehat{\sigma}_{\nu}} \le z \right\} - \Phi(z) \right| \to 0.$$
(4.10)

For any significance level $\alpha \in (0, 1)$, the level- α test for (4.7) is given by

$$\psi_{\alpha} = \mathbb{I}\left\{ \left| \sqrt{n}\overline{\pi}(\nu) \right| > \widehat{\sigma}_{\nu} z_{1-\alpha/2} \right\},\,$$

and we reject the null hypothesis H_0 whenever $\psi_{\alpha} = 1$.

5 Numerical Experiments

In this section, we present the results of simulations and real data analysis assessing the performance of our iterative distributed estimation and inference procedures, and their comparison with the full-sample, the one-center, the average and the average-debiased LASSO estimators, respectively denoted by $\hat{\beta}_{\lambda}$, β_0 , β_a and β_d . We now define these estimators. The full-sample estimator is the benchmark, and uses all the dataset at once. Without loss of generality, the one-center estimator uses only the data from the first center. The average estimator is defined as a simple average of K local estimators. Due to the lack of literature on communication-efficient distributed learning for Cox's model, we construct an estimator corresponding to the idea of averaging the debiased estimators, and we will see that our own procedures have superior performance. More precisely, on the one hand Battey et al. (2018) proposed distributed inference, but for generalized linear models; and on the other hand Yu et al. (2021) studied inference for Cox's model using the CLIME estimator (Cai et al., 2011), but in a non-distributed setting. Note that the computational complexity for this estimator is huge due to the CLIME step. We merge the approaches from Section 3.1.2 of Battey et al. (2018) and Section 2.2 of Yu et al. (2021) to construct the average-debiased estimator for Cox's model.

5.1 Simulations

To be able to compute the iterated estimators β_t in (3.1), we cannot simply use glmnet due to the linear correction term appearing in the gradient-enhanced loss. Instead, we extend a penalized weighted least squares algorithm, inspired by Simon et al. (2011), and we incorporate the linear correction. For our inference algorithms, we also use CVXR (Fu et al., 2020) when minimizing the penalized quadratic forms (4.1) and (4.8).

For our experiments based on simulated data, the number of centers is $K \in \{2, 4, 8\}$. The covariates are independently drawn from the *p*-dimensional standard multivariate Gaussian distribution where each entry's absolute value is clipped at one. We use the sample size n = 1000, dimension p = 50, and a constant baseline hazard function $\lambda_0(t) = 1$. Therefore the conditional survival time $T \mid \mathbf{x}$ is an exponential random variable with parameter $\exp(\mathbf{x}^{\top}\boldsymbol{\beta}^{\star})$ where \mathbf{x} is the covariate vector. We set the distribution of the conditional censoring time $C \mid \mathbf{x}$ to be exponential with parameter $\frac{3}{7} \exp(\mathbf{x}^{\top}\boldsymbol{\beta}^{\star})$. This ensures approximately 30% of the samples to be censored on average. We simulate 400 i.i.d replications.

5.1.1 Estimation

We consider $\boldsymbol{\beta}^{\star} = (0, 2, 2, 2, \mathbf{0}_{p-4}^{\top})^{\top}$, where $\mathbf{0}_{p-4}$ is the zero vector of dimension p-4. In Figure 1, we display the median estimation error $\|\boldsymbol{\beta}_t - \boldsymbol{\beta}^{\star}\|_2^2$ as a function of the iteration $t \in \{0, \ldots, 10\}$ for 3 values of K, representing the number of centers. For a given K, the one-center estimator corresponds to t = 0, and the average estimator is the horizontal line of the same line type. Our procedure improves upon the one-center and average LASSO estimators for any t and K. As expected from our theory, the more we iterate, the lower the estimation error, and the estimator tends to be as good as the benchmark when sufficiently iterated.

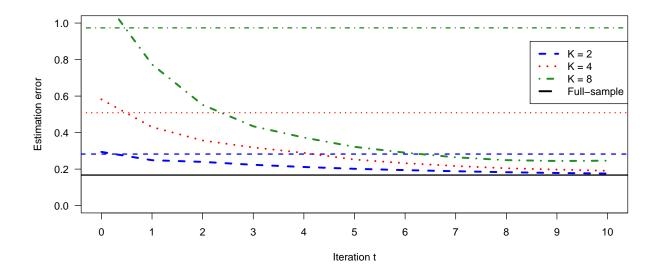


Figure 1: Median estimation error $\|\boldsymbol{\beta}_t - \boldsymbol{\beta}^*\|_2^2$ as a function of the iteration t, for 3 choices of K, represented by 3 different colors. The horizontal solid black line with lowest estimation error is the benchmark $\|\boldsymbol{\beta}_{\lambda} - \boldsymbol{\beta}^*\|_2^2$, which has access to the full data. The other horizontal lines correspond to the average estimators for different values of K.

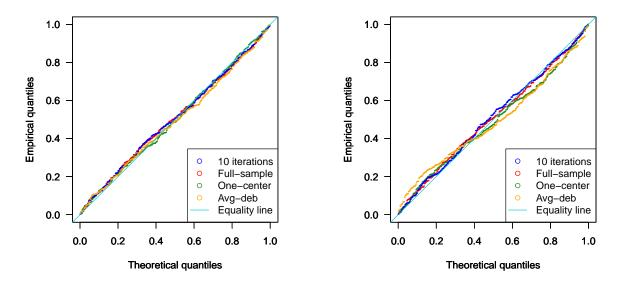
5.1.2 Hypothesis testing

For the inference part, we take $\boldsymbol{\beta}^{\star} = (\nu^{\star}, \boldsymbol{\gamma}^{\star \top})^{\top}$, where $\nu^{\star} \in \mathbb{R}$ and $\boldsymbol{\gamma}^{\star} = (2, 2, 2, \mathbf{0}_{p-4}^{\top})^{\top} \in \mathbb{R}^{p-1}$. We consider testing the hypothesis

$$H_0: \nu^* = 0$$
 versus $H_1: \nu^* \neq 0$.

We compare our test with three other tests: the usual score test based on the benchmark estimator $\hat{\beta}_{\lambda}$, the usual score test based on the first center estimator β_0 which uses m = n/Kpoints, and the test based on the average-debiased estimator β_d .

Under H_0 , the *p*-values theoretically follow a Uniform (0, 1) distribution. Figure 2 displays Q-Q plots of the *p*-values against their theoretical distribution, for $K \in \{2, 8\}$. We see that the distribution is indeed close to uniform. The *p*-values coming from our testing methodology and from the full-sample estimator $\hat{\beta}_{\lambda}$ follow the Uniform (0, 1) distribution more closely than the *p*-values coming from the one-center and the average-debiased estimators, and this is more visible when K takes large values. We now specify the significance level $\alpha = 0.05$. In Figure 3, we show the estimated size and power of the various tests, along with ± 2 standard error bars. The estimated size of all testing procedures are smaller than the nominal level, and our estimated test size is the closest to α . To estimate the power of the various tests, we take $\nu^* = 0.15$. For any number of centers, our test is as powerful as the test based on the full-sample estimator $\hat{\beta}_{\lambda}$ and significantly more powerful than both the test based on β_0 and the one based on β_d .



(a) K = 2 centers (b) K = 8 centers

Figure 2: Q-Q plots of the *p*-values under H_0 . "10 iterations" (respectively "Full-sample", "One-center", "Avg-deb") represents the test based on β_{10} (respectively $\hat{\beta}_{\lambda}, \beta_0, \beta_d$).

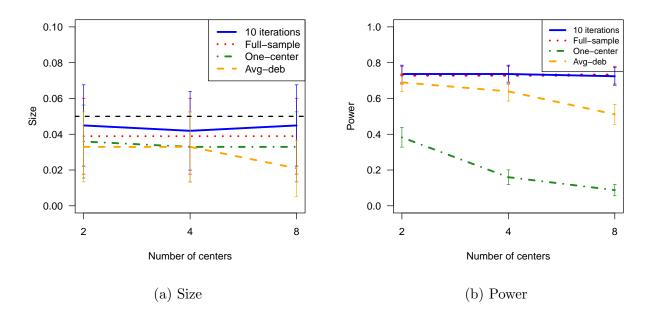


Figure 3: Size and power as functions of the number of centers. "10 iterations" (respectively "Full-sample", "One-center", "Avg-deb") represents the test based on β_{10} (respectively $\hat{\beta}_{\lambda}$, β_0, β_d).

5.1.3 Linear functional

In this section, we present results obtained on the confidence interval for the linear functional $\mathbf{c}^{\top}\boldsymbol{\beta}^{\star}$. We take $\boldsymbol{\beta}^{\star} = (0, 2, 2, 2, \mathbf{0}_{p-4}^{\top})^{\top}$ and $\mathbf{c} = (1, \mathbf{0}_{p-1}^{\top})^{\top}$, and consider $\alpha = 0.05$, which corresponds to a 95% confidence interval. The estimated coverage probability and median interval width based on 400 replications are displayed in Figure 4. We note that all confidence intervals slightly overcover, with our confidence interval having an estimated coverage probability closer to 95% than the one based on $\boldsymbol{\beta}_0$. The widths of the confidence intervals based on $\boldsymbol{\beta}_{10}$ and $\hat{\boldsymbol{\beta}}_{\lambda}$ are very close, while $\boldsymbol{\beta}_0$ delivers a substantially wider confidence interval, which is therefore less informative.

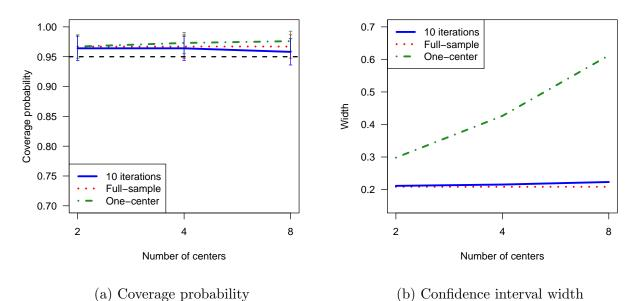


Figure 4: Estimated coverage probability and median interval width of the confidence interval $\int dt = 0.05$ for the field of the confidence interval $\int dt = 0.05$ for the field of the confidence interval $\int dt = 0.05$ for the field of the confidence interval $\int dt = 0.05$ for the field of the confidence interval $\int dt = 0.05$ for the field of the confidence interval $\int dt = 0.05$ for the field of the confidence interval $\int dt = 0.05$ for the field of the confidence interval $\int dt = 0.05$ for the field of the confidence interval $\int dt = 0.05$ for the field of the confidence interval $\int dt = 0.05$ for the field of the confidence interval $\int dt = 0.05$ for the field of the confidence interval $\int dt = 0.05$ for the field of the confidence interval $\int dt = 0.05$ for the confidence interval $\int dt = 0.05$ for the field of the confidence interval $\int dt = 0.05$ for the field of the confidence interval $\int dt = 0.05$ for the field of the confidence interval $\int dt = 0.05$ for the field of the confidence interval $\int dt = 0.05$ for the field of the confidence interval $\int dt = 0.05$ for the field of the confidence interval $\int dt = 0.05$ for the field of the confidence interval $\int dt = 0.05$ for the field of the confidence interval $\int dt = 0.05$ for the field of the confidence interval $\int dt = 0.05$ for the field of the confidence interval $\int dt = 0.05$ for the field of the confidence interval $\int dt = 0.05$ for the field of the confidence interval $\int dt = 0.05$ for the confidence interval

for $\mathbf{c}^{\top}\boldsymbol{\beta}^{\star}$ and $\alpha = 0.05$, as a function of the number of centers. "10 iterations" (respectively "Full-sample", "One-center") represents the test based on $\boldsymbol{\beta}_{10}$ (respectively $\hat{\boldsymbol{\beta}}_{\lambda}, \boldsymbol{\beta}_{0}$).

5.2 Real data analysis

We now use a real dataset, namely the diffuse large-B-cell lymphoma (DLBCL) dataset¹ of Rosenwald et al. (2002) to evaluate our methodology. Gene-expression profiles, with a total of 7399 microarray features, are related to survival time. A sample of 240 patients with untreated DLBCL is available in this study, of which 138 died. We preprocess the dataset as follows. The missing values for each covariate are replaced by the median of the observed values for this predictor, and we standardize the data. Moreover, we remove from our study the five patients who have follow-up time equal to zero.

We study the predictive performance of the procedures, using the concordance (C)-index (Harrell et al., 1982, 1996) to this end. The C-index is the proportion of all usable patient pairs whose predictions and outcomes are concordant, that is when the patient whose estimated risk is lowest in the pair survives longer. Note that due to censoring, some patient pairs may not be usable, i.e., we cannot determinate which patient died first and we therefore

¹The dataset is available at https://llmpp.nih.gov/DLBCL/.

do not use this pair in the C-index calculation. More precisely, when two individuals are censored, or when one censored patient has censoring time smaller than the survival time of an uncensored patient, the corresponding pair is not usable. C-index values are between 0 and 1, and 0.5 would mean that a fitted model has no predictive discrimination. We randomly split the dataset into training and testing sets in 0.8 and 0.2 proportion. Using the training set, we then perform univariate screening to obtain the top 300 predictors, and we apply the procedures on 4 centers. The out-of-sample C-index of the fitted models is computed thanks to the testing set. We repeat this whole procedure 100 times, and the average values along with standard errors are given in Table 1. We observe that our iterated estimator has a better predictive performance than the one-center and average estimators, as its out-of-sample C-index is the largest. Moreover, it is almost as predictive as the full-sample estimator.

Table 1: Out-of-sample C-index.

	Iterated (3 iterations)	Full-sample	One-center	Average
Average	0.587	0.597	0.508	0.535
Standard error	0.006	0.007	0.003	0.005

6 Conclusion

We proposed communication-efficient distributed estimation and inference algorithms for Cox's proportional hazards model. Under very mild conditions, we prove that our iterative estimator of the population parameter vector matches the ideal full-sample estimator after only a few rounds of communication. In the context of inference for linear functionals and hypothesis testing in the distributed framework, our central limit theorems and consistent variance estimators yield asymptotically valid confidence intervals and hypothesis tests. In addition to their validity, our intervals have smaller width and our tests are more powerful than alternative methods, and match the performance of the ones based on the full-sample estimator.

Appendix

A Additional notation

We give here the expressions of the constants we defined in Sections 3 and 4.

$$\mathcal{A}_{1} = 8\sqrt{6}B^{2} + 32\sqrt{6}\exp(M)B^{2}\Lambda_{0}(\tau) + \frac{768R_{0}\exp(3M)B^{2}\Lambda_{0}(\tau)}{\rho_{0}},$$

$$\mathcal{A}_{2} = \frac{8\exp(3M)B}{\rho_{0}}R_{1} + \frac{512\sqrt{6}R_{0}\exp(2M)B^{3}}{\rho_{0}}\{1 + \exp(M)\Lambda_{0}(\tau)\},$$

$$\mathcal{C}_{0} = \frac{3\mathcal{K}_{0}eB}{2\varrho_{\star}^{2}} + \frac{6\eta_{0}eB}{(1 - \mathcal{A}_{0})\varrho_{\star}^{2}},$$

$$\mathcal{A}_{3,\diamond} = 2B\mathcal{M}_{\diamond} + 8\exp(M)B\mathcal{M}_{\diamond}\Lambda_{0}(\tau) + \frac{64R_{0}\exp(3M)B\mathcal{M}_{\diamond}\Lambda_{0}(\tau)}{\rho_{0}},$$

$$\mathcal{A}_{3,\sharp} = 2B\mathcal{M}_{\sharp} + 8\exp(M)B\mathcal{M}_{\sharp}\Lambda_{0}(\tau) + \frac{64R_{0}\exp(3M)B\mathcal{M}_{\sharp}\Lambda_{0}(\tau)}{\rho_{0}}.$$
(A.1)

We remind quantities appearing in $\mathcal{L}(\boldsymbol{\beta})$, $\nabla \mathcal{L}(\boldsymbol{\beta})$ and $\nabla^2 \mathcal{L}(\boldsymbol{\beta})$, and introduce their population counterparts. For $\ell = 0, 1, 2,$

$$S^{(\ell)}(\boldsymbol{\beta}, t) = \frac{1}{n} \sum_{i=1}^{n} Y_{i}(t) \{ \mathbf{x}_{i}(t) \}^{\otimes \ell} \exp\{ \mathbf{x}_{i}(t)^{\top} \boldsymbol{\beta} \} \text{ and } s^{(\ell)}(\boldsymbol{\beta}, t) = \mathbb{E}\{ S^{(\ell)}(\boldsymbol{\beta}, t) \},$$
$$\mathcal{X}(\boldsymbol{\beta}, t) = \frac{S^{(1)}(\boldsymbol{\beta}, t)}{S^{(0)}(\boldsymbol{\beta}, t)} \text{ and } \mathbf{e}(\boldsymbol{\beta}, t) = \frac{s^{(1)}(\boldsymbol{\beta}, t)}{s^{(0)}(\boldsymbol{\beta}, t)},$$
$$\mathbf{V}(\boldsymbol{\beta}, t) = \frac{S^{(2)}(\boldsymbol{\beta}, t)}{S^{(0)}(\boldsymbol{\beta}, t)} - \mathcal{X}(\boldsymbol{\beta}, t)^{\otimes 2} \text{ and } \mathbf{v}(\boldsymbol{\beta}, t) = \frac{s^{(2)}(\boldsymbol{\beta}, t)}{s^{(0)}(\boldsymbol{\beta}, t)} - \mathbf{e}(\boldsymbol{\beta}, t)^{\otimes 2}.$$

B Intermediate results and proofs

In this section, we present results that will be used in the proofs of both Section 3 and Section 4.

Lemma B.1 (Lemma 3.2 in Huang et al. (2013)). For any vectors $\boldsymbol{\beta}, \boldsymbol{\omega} \in \mathbb{R}^p$, let $D_1(\boldsymbol{\beta} + \boldsymbol{\omega}, \boldsymbol{\beta}) = \boldsymbol{\omega}^\top \{ \nabla \mathcal{L}_1(\boldsymbol{\beta} + \boldsymbol{\omega}) - \nabla \mathcal{L}_1(\boldsymbol{\beta}) \}$. We have

$$\exp(-\eta_{\boldsymbol{\omega}})\boldsymbol{\omega}^{\top}\nabla^{2}\mathcal{L}_{1}(\boldsymbol{\beta})\boldsymbol{\omega} \leq D_{1}(\boldsymbol{\beta}+\boldsymbol{\omega},\boldsymbol{\beta}) \leq \exp(\eta_{\boldsymbol{\omega}})\boldsymbol{\omega}^{\top}\nabla^{2}\mathcal{L}_{1}(\boldsymbol{\beta})\boldsymbol{\omega},$$

where $\eta_{\boldsymbol{\omega}} = \max_{t \in [0,\tau]} \max_{1 \leq i,j \leq m} |\boldsymbol{\omega}^{\top} \{ \mathbf{x}_i(t) - \mathbf{x}_j(t) \} |$. Moreover,

$$\exp(-2\eta_{\boldsymbol{\omega}})\nabla^2 \mathcal{L}_1(\boldsymbol{\beta}) \preccurlyeq \nabla^2 \mathcal{L}_1(\boldsymbol{\beta} + \boldsymbol{\omega}) \preccurlyeq \exp(2\eta_{\boldsymbol{\omega}})\nabla^2 \mathcal{L}_1(\boldsymbol{\beta}).$$

Lemma B.2 (Lemma 3.3 in Huang et al. (2013)). Let $\{\alpha_i(s), s \in [0, \tau]\}_{i=1}^n$ be predictable processes with values in [-1, 1] and $f_n(t) = n^{-1} \sum_{i=1}^n \int_0^t \alpha_i(s) [dN_i(s) - Y_i(s) \exp\{\mathbf{x}_i(s)^\top \boldsymbol{\beta}^\star\} d\Lambda_0(s)]$. Then, for all $C_0 > 0$,

$$\mathbb{P}\left(\sup_{0 \le t \le \tau} |f_n(t)| > C_0 x, \ \sum_{i=1}^n \int_0^\tau Y_i(t) dN_i(t) \le C_0^2 n\right) \le 2 \exp\left(-\frac{nx^2}{2}\right)$$

Lemma B.3. Let $\Delta(\delta) = \nabla^2 \mathcal{L}(\beta^* + \delta) - \nabla^2 \mathcal{L}(\beta^*)$ and $\omega_0 > 0$. Under Assumptions 3.1, 3.3 and 3.5, we have

$$\mathbb{P}\left\{\sup_{0<\|\boldsymbol{\delta}\|_{1}\leq\omega_{0}}\frac{\|\boldsymbol{\Delta}(\boldsymbol{\delta})\boldsymbol{\delta}\|_{\infty}}{\mathcal{D}_{1}u\|\boldsymbol{\delta}\|_{1}^{2}+\mathcal{D}_{2}\|\boldsymbol{\delta}\|_{2}^{2}}>\frac{4\exp(2M_{\diamond})B}{\rho_{0}}\right\}\leq4p^{2}\exp\left(-\frac{nu^{2}}{2}\right)+2\exp\left(-\frac{n\rho_{0}^{2}}{2}\right),$$
(B.1)

where $M_{\diamond} = M + B\omega_0$,

$$\mathcal{D}_1 = 4B^2 \{1 + \exp(M)\Lambda_0(\tau)\}$$
 and $\mathcal{D}_2 = \exp(M)\lambda_{\max}\left\{\int_0^\tau \Sigma(t)d\Lambda_0(t)\right\}.$

Remark 3. Under the same conditions as in Lemma B.3, for any vector $\boldsymbol{\alpha} \in \mathbb{R}^p$ such that $\sup_{t \in [0,\tau]} |\mathbf{x}(t)^\top \boldsymbol{\alpha}| \leq M_{\boldsymbol{\alpha}}$, we have

$$\mathbb{P}\left\{\sup_{0<\|\boldsymbol{\delta}\|_{1}\leq\omega_{0}}\frac{\|\boldsymbol{\alpha}^{\top}\boldsymbol{\Delta}(\boldsymbol{\delta})\boldsymbol{\delta}\|_{\infty}}{\mathcal{D}_{1}u\|\boldsymbol{\delta}\|_{1}^{2}+\mathcal{D}_{2}\|\boldsymbol{\delta}\|_{2}^{2}}>\frac{4\exp(2M_{\diamond})M_{\boldsymbol{\alpha}}}{\rho_{0}}\right\}\leq4p\exp\left(-\frac{nu^{2}}{2}\right)+2\exp\left(-\frac{n\rho_{0}^{2}}{2}\right),$$
(B.2)

Proof of Lemma B.3. By Assumptions 3.1 and 3.3, for any $\beta_{\theta} = \beta^{\star} + \theta \delta$ with $0 \le \theta \le 1$,

$$\max_{i \in [n]} |\mathbf{x}_i(t)^\top \boldsymbol{\beta}_\theta| \le \max_{i \in [n]} |\mathbf{x}_i(t)^\top \boldsymbol{\beta}^\star| + \max_{i \in [n]} \|\mathbf{x}_i(t)\|_\infty \|\boldsymbol{\beta}_\theta - \boldsymbol{\beta}^\star\|_1 \le M + \theta B \omega_0 \le M_\diamond.$$
(B.3)

For simplicity of notation, we write $\Delta_{\infty}(\boldsymbol{\delta}) = \|\{\nabla^2 \mathcal{L}(\boldsymbol{\beta}^{\star} + \boldsymbol{\delta}) - \nabla^2 \mathcal{L}(\boldsymbol{\beta}^{\star})\}\boldsymbol{\delta}\|_{\infty}$ and

$$\omega_i(\boldsymbol{\beta}, t) = \frac{Y_i(t) \exp\{\mathbf{x}_i(t)^{\top} \boldsymbol{\beta}\}}{\sum_{\ell=1}^n Y_\ell(t) \exp\{\mathbf{x}_\ell(t)^{\top} \boldsymbol{\beta}\}}, \quad i = 1, \dots, n.$$

With this notation, we have

$$\Delta_{\infty}(\boldsymbol{\delta}) = \left\| \frac{1}{n} \int_{0}^{\tau} \{ \mathbf{V}(\boldsymbol{\beta}^{\star} + \boldsymbol{\delta}, t) - \mathbf{V}(\boldsymbol{\beta}^{\star}, t) \} \boldsymbol{\delta} d\overline{N}(t) \right\|_{\infty},$$

where for any $\boldsymbol{\beta} \in \mathbb{R}^p$ and $t \in [0, \tau]$,

$$\mathbf{V}(\boldsymbol{\beta},t) = \sum_{i=1}^{n} \omega_i(\boldsymbol{\beta},t) \mathbf{x}_i(t) \mathbf{x}_i(t)^{\top} - \left\{ \sum_{i=1}^{n} \omega_i(\boldsymbol{\beta},t) \mathbf{x}_i(t) \right\} \left\{ \sum_{\ell=1}^{n} \omega_\ell(\boldsymbol{\beta},t) \mathbf{x}_\ell(t)^{\top} \right\}$$
$$= \sum_{i=1}^{n} \omega_i(\boldsymbol{\beta},t) \left\{ \mathbf{x}_i(t) - \sum_{\ell=1}^{n} \omega_\ell(\boldsymbol{\beta},t) \mathbf{x}_\ell(t) \right\}^{\otimes 2} =: \sum_{i=1}^{n} \omega_i(\boldsymbol{\beta},t) \widetilde{\mathbf{x}}_i(\boldsymbol{\beta},t)^{\otimes 2}.$$
(B.4)

Elementary calculations imply that the gradient of $\omega_i(\boldsymbol{\beta}, t)$ with respect to $\boldsymbol{\beta}$ is

$$\nabla \omega_i(\boldsymbol{\beta}, t) = \omega_i(\boldsymbol{\beta}, t) \left\{ \mathbf{x}_i(t) - \sum_{\ell=1}^n \omega_\ell(\boldsymbol{\beta}, t) \mathbf{x}_\ell(t) \right\} = \omega_i(\boldsymbol{\beta}, t) \widetilde{\mathbf{x}}_i(\boldsymbol{\beta}, t).$$
(B.5)

Write $\{\mathbf{V}(\boldsymbol{\beta}^{\star} + \boldsymbol{\delta}, t) - \mathbf{V}(\boldsymbol{\beta}^{\star}, t)\}\boldsymbol{\delta} = \{\varepsilon_1(t), \dots, \varepsilon_p(t)\}^{\top}$. Then, for each $j \in [p]$, by the mean value theorem,

$$\varepsilon_j(t) = \sum_{k=1}^p \{ V_{jk}(\boldsymbol{\beta}^\star + \boldsymbol{\delta}, t) - V_{jk}(\boldsymbol{\beta}^\star, t) \} \delta_k = \sum_{k=1}^p \boldsymbol{\delta}^\top \nabla V_{jk}(\boldsymbol{\beta}^\star + \theta_j \boldsymbol{\delta}, t) \delta_k$$

for some $\theta_j \in [0, 1]$. In view of (B.4), we have

$$\varepsilon_{j}(t) = \sum_{k=1}^{p} \boldsymbol{\delta}^{\top} \left\{ \sum_{i=1}^{n} \nabla \omega_{i} (\boldsymbol{\beta}^{\star} + \theta_{j} \boldsymbol{\delta}, t) \widetilde{x}_{ij} (\boldsymbol{\beta}^{\star} + \theta_{j} \boldsymbol{\delta}, t) \widetilde{x}_{ik} (\boldsymbol{\beta}^{\star} + \theta_{j} \boldsymbol{\delta}, t) \right\} \delta_{k} \\ + \sum_{k=1}^{p} \boldsymbol{\delta}^{\top} \left\{ \sum_{i=1}^{n} \omega_{i} (\boldsymbol{\beta}^{\star} + \theta_{j} \boldsymbol{\delta}, t) \nabla \widetilde{x}_{ij} (\boldsymbol{\beta}^{\star} + \theta_{j} \boldsymbol{\delta}, t) \widetilde{x}_{ik} (\boldsymbol{\beta}^{\star} + \theta_{j} \boldsymbol{\delta}, t) \right\} \delta_{k} \\ + \sum_{k=1}^{p} \boldsymbol{\delta}^{\top} \left\{ \sum_{i=1}^{n} \omega_{i} (\boldsymbol{\beta}^{\star} + \theta_{j} \boldsymbol{\delta}, t) \widetilde{x}_{ij} (\boldsymbol{\beta}^{\star} + \theta_{j} \boldsymbol{\delta}, t) \nabla \widetilde{x}_{ik} (\boldsymbol{\beta}^{\star} + \theta_{j} \boldsymbol{\delta}, t) \right\} \delta_{k}.$$

For each $j \in [p]$, we observe that

$$\sum_{i=1}^{n} \omega_i (\boldsymbol{\beta}^{\star} + \theta_j \boldsymbol{\delta}, t) \widetilde{x}_{ij} (\boldsymbol{\beta}^{\star} + \theta_j \boldsymbol{\delta}, t) = 0, \qquad (B.6)$$

and that the gradient vector

$$\nabla \widetilde{x}_{ij}(\boldsymbol{\beta}^{\star} + \theta_j \boldsymbol{\delta}, t) = \nabla \left\{ x_{ij}(t) - \sum_{\ell=1}^n \omega_\ell(\boldsymbol{\beta}^{\star} + \theta_j \boldsymbol{\delta}, t) x_{\ell j}(t) \right\} = -\sum_{\ell=1}^n \nabla \omega_\ell(\boldsymbol{\beta}^{\star} + \theta_j \boldsymbol{\delta}, t) x_{\ell j}(t)$$

is independent of the index $i \in [n]$. Hence we have

$$\sum_{k=1}^{p} \boldsymbol{\delta}^{\top} \left\{ \sum_{i=1}^{n} \omega_{i} (\boldsymbol{\beta}^{\star} + \theta_{j} \boldsymbol{\delta}, t) \nabla \widetilde{x}_{ij} (\boldsymbol{\beta}^{\star} + \theta_{j} \boldsymbol{\delta}, t) \widetilde{x}_{ik} (\boldsymbol{\beta}^{\star} + \theta_{j} \boldsymbol{\delta}, t) \right\} \delta_{k} = 0,$$

$$\sum_{k=1}^{p} \boldsymbol{\delta}^{\top} \left\{ \sum_{i=1}^{n} \omega_{i} (\boldsymbol{\beta}^{\star} + \theta_{j} \boldsymbol{\delta}, t) \widetilde{x}_{ij} (\boldsymbol{\beta}^{\star} + \theta_{j} \boldsymbol{\delta}, t) \nabla \widetilde{x}_{ik} (\boldsymbol{\beta}^{\star} + \theta_{j} \boldsymbol{\delta}, t) \right\} \delta_{k} = 0.$$

Consequently, by (B.5), we obtain

$$\varepsilon_{j}(t) = \sum_{k=1}^{p} \boldsymbol{\delta}^{\top} \left\{ \sum_{i=1}^{n} \nabla \omega_{i} (\boldsymbol{\beta}^{\star} + \theta_{j} \boldsymbol{\delta}, t) \widetilde{x}_{ij} (\boldsymbol{\beta}^{\star} + \theta_{j} \boldsymbol{\delta}, t) \widetilde{x}_{ik} (\boldsymbol{\beta}^{\star} + \theta_{j} \boldsymbol{\delta}, t) \right\} \delta_{k}$$

$$= \sum_{k=1}^{p} \boldsymbol{\delta}^{\top} \left\{ \sum_{i=1}^{n} \omega_{i} (\boldsymbol{\beta}^{\star} + \theta_{j} \boldsymbol{\delta}, t) \widetilde{x}_{i} (\boldsymbol{\beta}^{\star} + \theta_{j} \boldsymbol{\delta}, t) \widetilde{x}_{ij} (\boldsymbol{\beta}^{\star} + \theta_{j} \boldsymbol{\delta}, t) \widetilde{x}_{ik} (\boldsymbol{\beta}^{\star} + \theta_{j} \boldsymbol{\delta}, t) \right\} \delta_{k}$$

$$= \sum_{i=1}^{n} \omega_{i} (\boldsymbol{\beta}^{\star} + \theta_{j} \boldsymbol{\delta}, t) \widetilde{x}_{ij} (\boldsymbol{\beta}^{\star} + \theta_{j} \boldsymbol{\delta}, t) \left\{ \widetilde{x}_{i} (\boldsymbol{\beta}^{\star} + \theta_{j} \boldsymbol{\delta}, t)^{\top} \boldsymbol{\delta} \right\}^{2}.$$
(B.7)

Recall that $\mathbb{E}_0(\cdot) = \cdot - \mathbb{E}(\cdot)$. By Assumption 3.1 and (B.6),

$$\max_{j \in [p]} |\varepsilon_j(t)| \le 2B \max_{j \in [p]} \sum_{i=1}^n \omega_i (\boldsymbol{\beta}^{\star} + \theta_j \boldsymbol{\delta}, t) \left\{ \widetilde{\mathbf{x}}_i (\boldsymbol{\beta}^{\star} + \theta_j \boldsymbol{\delta}, t)^{\top} \boldsymbol{\delta} \right\}^2 \\ \le 2B \max_{j \in [p]} \sum_{i=1}^n \omega_i (\boldsymbol{\beta}^{\star} + \theta_j \boldsymbol{\delta}, t) \left[\mathbb{E}_0 \{ \mathbf{x}_i(t) \}^{\top} \boldsymbol{\delta} \right]^2,$$

where the second inequality follows from the fact that a weighted average minimizes the empirical weighted mean squared error. This implies that

$$\Delta_{\infty}(\boldsymbol{\delta}) \leq \frac{2B}{n} \int_{0}^{\tau} \max_{j \in [p]} \sum_{i=1}^{n} \omega_{i}(\boldsymbol{\beta}^{\star} + \theta_{j}\boldsymbol{\delta}, t) \left[\mathbb{E}_{0}\{\mathbf{x}_{i}(t)\}^{\top}\boldsymbol{\delta}\right]^{2} d\overline{N}(t)$$
$$\leq \frac{2B}{n} \max_{i \in [n]} \max_{j \in [p]} \sup_{t \in [0,\tau]} \omega_{i}(\boldsymbol{\beta}^{\star} + \theta_{j}\boldsymbol{\delta}, t) \int_{0}^{\tau} \sum_{i=1}^{n} \left[\mathbb{E}_{0}\{\mathbf{x}_{i}(t)\}^{\top}\boldsymbol{\delta}\right]^{2} d\overline{N}(t).$$

We first upper bound $\omega_i(\boldsymbol{\beta}^* + \theta_j \boldsymbol{\delta}, t)$. Define

$$\mathcal{E} = \left\{ \sum_{i=1}^{n} Y_i(\tau) > \frac{n\rho_0}{2} \right\}.$$
 (B.8)

Since $Y_1(\tau), \ldots, Y_n(\tau)$ are i.i.d. random variables with $0 \le Y_i(\tau) \le 1$ and $\mathbb{P}(Y_1(\tau) = 1) \ge \rho_0$, it follows from Hoeffding's inequality that

$$\mathbb{P}(\mathcal{E}) \ge 1 - \exp\left(-\frac{n\rho_0^2}{2}\right).$$

Under \mathcal{E} , it follows from (B.3) that

$$\max_{i \in [n]} \max_{j \in [p]} \sup_{t \in [0,\tau]} \omega_i(\boldsymbol{\beta}^\star + \theta_j \boldsymbol{\delta}, t) \le \frac{\exp(2M_\diamond)}{\sum_{\ell=1}^n Y_\ell(\tau)} \le \frac{2\exp(2M_\diamond)}{n\rho_0}$$

Consequently, we obtain

$$\Delta_{\infty}(\boldsymbol{\delta}) \leq \frac{4\exp(2M_{\diamond})B}{n\rho_0} \int_0^{\tau} \boldsymbol{\delta}^{\top} \widehat{\boldsymbol{\Sigma}}(t) \boldsymbol{\delta} d\overline{N}(t), \text{ where } \widehat{\boldsymbol{\Sigma}}(t) = \frac{1}{n} \sum_{i=1}^n \mathbb{E}_0\{\mathbf{x}_i(t)\}\mathbb{E}_0\{\mathbf{x}_i(t)\}^{\top}.$$

Recall that $dM_i(t) = dN_i(t) - Y_i(t) \exp\{\mathbf{x}_i(t)^\top \boldsymbol{\beta}^\star\} d\Lambda_0(t)$ and $\overline{M}(t) = \sum_{i=1}^n M_i(t)$. Hence $d\overline{N}(t) = d\overline{M}(t) + nS^{(0)}(\boldsymbol{\beta}^\star, t) d\Lambda_0(t)$ and

$$\begin{split} \int_0^\tau \boldsymbol{\delta}^\top \widehat{\boldsymbol{\Sigma}}(t) \boldsymbol{\delta} d\overline{N}(t) &= \int_0^\tau \boldsymbol{\delta}^\top \widehat{\boldsymbol{\Sigma}}(t) \boldsymbol{\delta} d\overline{M}(t) + n \int_0^\tau \boldsymbol{\delta}^\top \widehat{\boldsymbol{\Sigma}}(t) \boldsymbol{\delta} S^{(0)}(\boldsymbol{\beta}^\star, t) d\Lambda_0(t) \\ &\leq \left\| \int_0^\tau \widehat{\boldsymbol{\Sigma}}(t) d\overline{M}(t) \right\|_{\max} \| \boldsymbol{\delta} \|_1^2 + n \int_0^\tau \boldsymbol{\delta}^\top \widehat{\boldsymbol{\Sigma}}(t) \boldsymbol{\delta} S^{(0)}(\boldsymbol{\beta}^\star, t) d\Lambda_0(t) \\ &=: \Delta_1 \| \boldsymbol{\delta} \|_1^2 + \Delta_2(\boldsymbol{\delta}). \end{split}$$

We first bound Δ_1 . By Assumption 3.1, we have $\sup_{t \in [0,\tau]} \|\widehat{\Sigma}(t)\|_{\max} \leq 4B^2$. Hence, for any u > 0, it follows from Lemma B.2 that

$$\mathbb{P}(\Delta_1 > 4B^2 u) \le 2p^2 \exp\left(-\frac{u^2}{2n}\right).$$

We now upper bound $\Delta_2(\boldsymbol{\delta})$. By Assumptions 3.1 and 3.3,

$$\begin{split} \Delta_{2}(\boldsymbol{\delta}) &\leq n \exp(M) \int_{0}^{\tau} \boldsymbol{\delta}^{\top} \widehat{\boldsymbol{\Sigma}}(t) \boldsymbol{\delta} d\Lambda_{0}(t) \\ &= n \exp(M) \int_{0}^{\tau} \boldsymbol{\delta}^{\top} \left\{ \widehat{\boldsymbol{\Sigma}}(t) - \boldsymbol{\Sigma}(t) \right\} \boldsymbol{\delta} d\Lambda_{0}(t) + n \exp(M) \int_{0}^{\tau} \boldsymbol{\delta}^{\top} \boldsymbol{\Sigma}(t) \boldsymbol{\delta} d\Lambda_{0}(t) \\ &\leq n \exp(M) \left\| \int_{0}^{\tau} \left\{ \widehat{\boldsymbol{\Sigma}}(t) - \boldsymbol{\Sigma}(t) \right\} d\Lambda_{0}(t) \right\|_{\max} \|\boldsymbol{\delta}\|_{1}^{2} \\ &+ n \exp(M) \lambda_{\max} \left(\int_{0}^{\tau} \boldsymbol{\Sigma}(t) d\Lambda_{0}(t) \right) \|\boldsymbol{\delta}\|_{2}^{2}. \end{split}$$

By Assumption 3.1 and Hoeffding's inequality,

$$\mathbb{P}\left(\left\|\int_0^\tau \left\{\widehat{\Sigma}(t) - \Sigma(t)\right\} d\Lambda_0(t)\right\|_{\max} > 4B^2 \Lambda_0(\tau) u\right) \le 2p^2 \exp\left(-\frac{nu^2}{2}\right).$$

Putting all these pieces together, we obtain (B.1).

Lemma B.4. Let Assumptions 3.3 and 3.5 hold. For any vectors $\phi_1, \phi_2 \in \mathbb{R}^p$, we assume that there exist $M_1 > 0$ and $M_2 > 0$ such that

$$\sup_{t \in [0,\tau]} |\mathbf{x}(t)^{\top} \boldsymbol{\phi}_1| \le M_1 \text{ and } \sup_{t \in [0,\tau]} |\mathbf{x}(t)^{\top} \boldsymbol{\phi}_2| \le M_2.$$
(B.9)

For some $\chi_0 > 0$, we define

$$\mathcal{E}_0 = \left\{ \inf_{t \in [0,\tau]} S^{(0)}(\boldsymbol{\beta}^{\star}, t) > \chi_0 \right\}.$$

Let $\Delta_n = \nabla^2 \mathcal{L}(\boldsymbol{\beta}^\star) - \mathcal{H}^\star$ where \mathcal{H}^\star is defined in (4.2). Then, for any u, v > 0, we have

$$\mathbb{P}\left(\left\{|\boldsymbol{\phi}_1^{\top}\boldsymbol{\Delta}_n\boldsymbol{\phi}_2| > A_1u + A_2v\right\} \cap \mathcal{E}_0\right) \le 4\exp\left(-\frac{nu^2}{2}\right) + 4.442\exp\left(-\frac{nv}{2+2\sqrt{v}/3}\right), \quad (B.10)$$

where

$$A_1 = M_1 M_2 + 4 \exp(M) M_1 M_2 \Lambda_0(\tau)$$
 and $A_2 = \frac{4 \exp(2M) M_1 M_2 \Lambda_0(\tau)}{\chi_0}$.

Proof of Lemma B.4. For simplicity of notation, write

$$\mathbf{V}_{\diamond}(\boldsymbol{\beta}^{\star},t) = \sum_{i=1}^{n} \omega_i(\boldsymbol{\beta}^{\star},t) \{\mathbf{x}_i(t) - \mathbf{e}(\boldsymbol{\beta}^{\star},t)\}^{\otimes 2}.$$

Recall that $\sum_{i=1}^{n} \omega_i(\boldsymbol{\beta}^{\star}, t) \widetilde{\mathbf{x}}_i(\boldsymbol{\beta}^{\star}, t) = 0$. Hence

$$\mathbf{V}(\boldsymbol{\beta}^{\star},t) = \mathbf{V}_{\diamond}(\boldsymbol{\beta}^{\star},t) - \left\{ S^{(1)}(\boldsymbol{\beta}^{\star},t) / S^{(0)}(\boldsymbol{\beta}^{\star},t) - \mathbf{e}(\boldsymbol{\beta}^{\star},t) \right\}^{\otimes 2}.$$

Consequently, we obtain

$$\nabla^{2} \mathcal{L}(\boldsymbol{\beta}^{\star}) = \frac{1}{n} \int_{0}^{\tau} \mathbf{V}(\boldsymbol{\beta}^{\star}, t) d\overline{M}(t) + \int_{0}^{\tau} \mathbf{V}(\boldsymbol{\beta}^{\star}, t) S^{(0)}(\boldsymbol{\beta}^{\star}, t) d\Lambda_{0}(t)$$

$$= \frac{1}{n} \int_{0}^{\tau} \mathbf{V}(\boldsymbol{\beta}^{\star}, t) d\overline{M}(t) + \int_{0}^{\tau} \mathbf{V}_{\diamond}(\boldsymbol{\beta}^{\star}, t) S^{(0)}(\boldsymbol{\beta}^{\star}, t) d\Lambda_{0}(t)$$

$$- \int_{0}^{\tau} \left\{ S^{(1)}(\boldsymbol{\beta}^{\star}, t) / S^{(0)}(\boldsymbol{\beta}^{\star}, t) - \mathbf{e}(\boldsymbol{\beta}^{\star}, t) \right\}^{\otimes 2} S^{(0)}(\boldsymbol{\beta}^{\star}, t) d\Lambda_{0}(t)$$

$$=: \mathcal{W}_{1}(\boldsymbol{\beta}^{\star}) + \mathcal{H}_{n}(\boldsymbol{\beta}^{\star}) - \mathcal{W}_{2}(\boldsymbol{\beta}^{\star})$$

In view of (B.4), it follows from (B.9) that

$$\sup_{t\in[0,\tau]} |\boldsymbol{\phi}_1^\top \mathbf{V}(\boldsymbol{\beta}^\star, t) \boldsymbol{\phi}_2| \leq \sup_{t\in[0,\tau]} \sqrt{\left\{\boldsymbol{\phi}_1^\top \mathbf{V}(\boldsymbol{\beta}^\star, t) \boldsymbol{\phi}_1\right\} \left\{\boldsymbol{\phi}_2^\top \mathbf{V}(\boldsymbol{\beta}^\star, t) \boldsymbol{\phi}_2\right\}} \leq M_1 M_2.$$

Then, by Lemma B.2, for any u > 0,

$$\mathbb{P}\left(|\boldsymbol{\phi}_1^{\top} \mathcal{W}_1(\boldsymbol{\beta}^{\star}) \boldsymbol{\phi}_2| > M_1 M_2 u\right) \le 2 \exp\left(-\frac{n u^2}{2}\right).$$

By (B.9) and Assumption 3.3,

$$\boldsymbol{\phi}_1^{\top} \mathcal{H}_n(\boldsymbol{\beta}^{\star}) \boldsymbol{\phi}_2 = \frac{1}{n} \sum_{i=1}^n \int_0^{\tau} Y_i(t) \exp\{\mathbf{x}_i(t)^{\top} \boldsymbol{\beta}^{\star}\} \boldsymbol{\phi}_1^{\top} \{\mathbf{x}_i(t) - \mathbf{e}(\boldsymbol{\beta}^{\star}, t)\}^{\otimes 2} \boldsymbol{\phi}_2 d\Lambda_0(t)$$

is an average of i.i.d. random variables which are bounded by $4 \exp(M) M_1 M_2 \Lambda_0(\tau)$. Hence, by Hoeffding's inequality,

$$\mathbb{P}\left\{|\boldsymbol{\phi}_{1}^{\top}\mathcal{H}_{n}(\boldsymbol{\beta}^{\star})\boldsymbol{\phi}_{2}-\boldsymbol{\phi}_{1}^{\top}\mathcal{H}^{\star}\boldsymbol{\phi}_{2}|>4\exp(M)M_{1}M_{2}\Lambda_{0}(\tau)u\right\}\leq2\exp\left(-\frac{nu^{2}}{2}\right).$$

We now bound $|\phi_1^\top W_2(\beta^\star)\phi_2|$. Under \mathcal{E}_0 , we have

$$\begin{split} \boldsymbol{\phi}_{1}^{\top} \mathcal{W}_{2}(\boldsymbol{\beta}^{\star}) \boldsymbol{\phi}_{2} &= \int_{0}^{\tau} \boldsymbol{\phi}_{1}^{\top} \left\{ S^{(1)}(\boldsymbol{\beta}^{\star},t) - S^{(0)}(\boldsymbol{\beta}^{\star},t) \mathbf{e}(\boldsymbol{\beta}^{\star},t) \right\}^{\otimes 2} \boldsymbol{\phi}_{2} \frac{1}{S^{(0)}(\boldsymbol{\beta}^{\star},t)} d\Lambda_{0}(t) \\ &\leq \frac{1}{\chi_{0}} \int_{0}^{\tau} \boldsymbol{\phi}_{1}^{\top} \left\{ S^{(1)}(\boldsymbol{\beta}^{\star},t) - S^{(0)}(\boldsymbol{\beta}^{\star},t) \mathbf{e}(\boldsymbol{\beta}^{\star},t) \right\}^{\otimes 2} \boldsymbol{\phi}_{2} d\Lambda_{0}(t) \\ &\leq \frac{1}{\chi_{0}} \sqrt{\int_{0}^{\tau} \boldsymbol{\phi}_{1}^{\top} \left\{ S^{(1)}(\boldsymbol{\beta}^{\star},t) - S^{(0)}(\boldsymbol{\beta}^{\star},t) \mathbf{e}(\boldsymbol{\beta}^{\star},t) \right\}^{\otimes 2} \boldsymbol{\phi}_{1} d\Lambda_{0}(t)} \\ &\times \sqrt{\int_{0}^{\tau} \boldsymbol{\phi}_{2}^{\top} \left\{ S^{(1)}(\boldsymbol{\beta}^{\star},t) - S^{(0)}(\boldsymbol{\beta}^{\star},t) \mathbf{e}(\boldsymbol{\beta}^{\star},t) \right\}^{\otimes 2} \boldsymbol{\phi}_{2} d\Lambda_{0}(t)} =: \frac{1}{\chi_{0}} \sqrt{\Phi_{1} \Phi_{2}}. \end{split}$$

Observe that

$$\boldsymbol{\phi}_{1}^{\top}\left\{S^{(1)}(\boldsymbol{\beta}^{\star},t)-S^{(0)}(\boldsymbol{\beta}^{\star},t)\mathbf{e}(\boldsymbol{\beta}^{\star},t)\right\} = \frac{1}{n}\sum_{i=1}^{n}Y_{i}(t)\exp\{\mathbf{x}_{i}(t)^{\top}\boldsymbol{\beta}^{\star}\}\boldsymbol{\phi}_{1}^{\top}\{\mathbf{x}_{i}(t)-\mathbf{e}(\boldsymbol{\beta}^{\star},t)\}$$

is an average of i.i.d. zero-mean random variables with

$$|Y_i(t)\exp\{\mathbf{x}_i(t)^{\top}\boldsymbol{\beta}^{\star}\}\boldsymbol{\phi}_1^{\top}\{\mathbf{x}_i(t)-\mathbf{e}(\boldsymbol{\beta}^{\star},t)\}| \leq 2\exp(M)M_1.$$

Hence, by Lemma 4.2 in Huang et al. (2013) and (B.9), for any v > 0,

$$\mathbb{P}_{\Phi,1} := \mathbb{P}\left(\Phi_1 > 4\exp(2M)M_1^2\Lambda_0(\tau)v\right) \le 2.221\exp\left(-\frac{nv}{2+2\sqrt{v}/3}\right).$$

Similarly, we have

$$\mathbb{P}_{\Phi,2} := \mathbb{P}\left(\Phi_2 > 4\exp(2M)M_2^2\Lambda_0(\tau)v\right) \le 2.221\exp\left(-\frac{nv}{2+2\sqrt{v}/3}\right)$$

Consequently, we obtain

$$\mathbb{P}\left(|\boldsymbol{\phi}_{1}^{\top}\mathcal{W}_{2}(\boldsymbol{\beta}^{\star})\boldsymbol{\phi}_{2}| > \frac{4\exp(2M)M_{1}M_{2}\Lambda_{0}(\tau)v}{\chi_{0}}\right) \leq \mathbb{P}_{\Phi,1} + \mathbb{P}_{\Phi,2} \leq 4.442\exp\left(-\frac{nv}{2+2\sqrt{v}/3}\right).$$
Putting all these pieces together, we obtain (B.10).

Putting all these pieces together, we obtain (B.10).

\mathbf{C} Proofs of results in Section 3

Proof of Lemma 3.1 **C.1**

Proof of Lemma 3.1. For simplicity of notation, we omit the subscript of δ_{t+1} in this proof. By Lemma 3.1 in Huang et al. (2013) and (3.2), we have

$$\max\left\{D_1(\boldsymbol{\beta}^{\star} + \boldsymbol{\delta}, \boldsymbol{\beta}^{\star}), \frac{\lambda_{t+1}}{2} \|\boldsymbol{\delta}_{\mathcal{S}^c_{\star}}\|_1\right\} \le D_1(\boldsymbol{\beta}^{\star} + \boldsymbol{\delta}, \boldsymbol{\beta}^{\star}) + \frac{\lambda_{t+1}}{2} \|\boldsymbol{\delta}_{\mathcal{S}^c_{\star}}\|_1 \le \frac{3\lambda_{t+1}}{2} \|\boldsymbol{\delta}_{\mathcal{S}_{\star}}\|_1. \quad (C.1)$$

Therefore $\boldsymbol{\delta} \in \mathcal{C}(\mathcal{S}_{\star},3)$ and $D_1(\boldsymbol{\beta}^{\star} + \boldsymbol{\delta}, \boldsymbol{\beta}^{\star}) \leq 3\lambda_{t+1} \|\boldsymbol{\delta}_{\mathcal{S}_{\star}}\|_1/2 \leq 3\lambda_{t+1} \sqrt{|\mathcal{S}_{\star}|} \|\boldsymbol{\delta}\|_2/2$. As $\mathcal{L}_1(\boldsymbol{\beta})$ is convex, it follows that $D_1(\boldsymbol{\beta}^{\star} + \boldsymbol{\delta}, \boldsymbol{\beta}^{\star}) \geq \theta^{-1} D_1(\boldsymbol{\beta}_{\theta}, \boldsymbol{\beta}^{\star})$ for any $\theta \in (0, 1]$, where $\beta_{\theta} = \beta^{\star} + \theta \delta$. Consequently, by Lemma B.1, Assumptions 3.1 and 3.2,

$$\frac{3\lambda_{t+1}\sqrt{|\mathcal{S}_{\star}|}}{2} \|\boldsymbol{\delta}\|_{2} \geq \theta \exp\left(-\theta \max_{t\in[0,\tau]} \max_{1\leq i,j\leq m} |\boldsymbol{\delta}^{\top}\mathbf{x}_{i}(t) - \boldsymbol{\delta}^{\top}\mathbf{x}_{j}(t)|\right) \boldsymbol{\delta}^{\top}\nabla^{2}\mathcal{L}_{1}(\boldsymbol{\beta}^{\star})\boldsymbol{\delta}$$
$$\geq \theta \exp\left(-8\theta B\sqrt{|\mathcal{S}_{\star}|} \|\boldsymbol{\delta}\|_{2}\right) \boldsymbol{\delta}^{\top}\nabla^{2}\mathcal{L}_{1}(\boldsymbol{\beta}^{\star})\boldsymbol{\delta}$$
$$\geq \theta \exp\left(-8\theta B\sqrt{|\mathcal{S}_{\star}|} \|\boldsymbol{\delta}\|_{2}\right) \varrho_{\star}^{2} \|\boldsymbol{\delta}\|_{2}^{2}.$$

Therefore, for any $\theta \in (0, 1]$, we have

$$8\theta B\sqrt{|\mathcal{S}_{\star}|}\|\boldsymbol{\delta}\|_{2}\exp\left(-8\theta B\sqrt{|\mathcal{S}_{\star}|}\|\boldsymbol{\delta}\|_{2}\right) \leq \frac{12\lambda_{t+1}|\mathcal{S}_{\star}|B}{\varrho_{\star}^{2}} = \chi_{t+1}.$$

As $\chi_{t+1} < e^{-1}$, it follows that $8B\sqrt{|\mathcal{S}_{\star}|}\|\boldsymbol{\delta}\|_2 \leq \varpi_{t+1}$, where ϖ_{t+1} is the smaller solution of equation $\varpi_{t+1} \exp(-\varpi_{t+1}) = \chi_{t+1}$. Consequently, we obtain

$$\|\boldsymbol{\delta}\|_{2} \leq \frac{\varpi_{t+1}}{8B\sqrt{|\mathcal{S}_{\star}|}} = \frac{\exp(\varpi_{t+1})\chi_{t+1}}{8B\sqrt{|\mathcal{S}_{\star}|}} = \frac{3\exp(\varpi_{t+1})\lambda_{t+1}\sqrt{|\mathcal{S}_{\star}|}}{2\varrho_{\star}^{2}} \leq \frac{3\lambda_{t+1}e\sqrt{|\mathcal{S}_{\star}|}}{2\varrho_{\star}^{2}}$$

and

$$D_1(\boldsymbol{\beta}^{\star} + \boldsymbol{\delta}, \boldsymbol{\beta}^{\star}) \leq \frac{3\lambda_{t+1}\sqrt{|\boldsymbol{\mathcal{S}}_{\star}|}}{2} \|\boldsymbol{\delta}\|_2 \leq \frac{9\lambda_{t+1}^2 e|\boldsymbol{\mathcal{S}}_{\star}|}{4\varrho_{\star}^2}.$$

C.2 Proof of Theorem 3.2

Proof of Theorem 3.2. For each $t \ge 0$, by (3.3) and the proof of Lemma 3.1,

$$\|\boldsymbol{\delta}_{t+1}\|_2 \leq \frac{3\eta_0 e \sqrt{|\boldsymbol{\mathcal{S}}_{\star}|}}{2\varrho_{\star}^2} \Upsilon_t \text{ and } D_1(\boldsymbol{\beta}_{t+1}, \boldsymbol{\beta}^{\star}) \leq \frac{9\eta_0^2 e |\boldsymbol{\mathcal{S}}_{\star}|}{4\varrho_{\star}^2} \Upsilon_t^2,$$

where $\Upsilon_t = \|\nabla \mathcal{L}_1(\boldsymbol{\beta}^{\star}) - \nabla \mathcal{L}_1(\boldsymbol{\beta}_t) + \widehat{\nabla \mathcal{L}}(\boldsymbol{\beta}_t)\|_{\infty}$. By Lemma B.3, with probability at least $1 - 2K \exp(-m\rho_0^2/2) - 4/(pK^2)$, we have

$$\Upsilon_t \leq \|\widehat{\nabla^2 \mathcal{L}}(\boldsymbol{\beta}^\star) - \nabla^2 \mathcal{L}_1(\boldsymbol{\beta}^\star)\|_{\max} \|\boldsymbol{\delta}_t\|_1 + \|\widehat{\nabla \mathcal{L}}(\boldsymbol{\beta}^\star)\|_{\infty} + \mathcal{A}_2 \exp(2B\overline{\omega})\|\boldsymbol{\delta}_t\|_2^2, \quad (C.2)$$

where $\widehat{\nabla^2 \mathcal{L}}(\boldsymbol{\beta}^{\star}) = K^{-1} \sum_{k=1}^{K} \nabla^2 \mathcal{L}_k(\boldsymbol{\beta}^{\star})$. By Lemma B.4, with probability at least $1 - 2K \exp(-m\rho_0^2/2) - 8.442/(pK^2)$, we have

$$\|\widehat{\nabla^{2}\mathcal{L}}(\boldsymbol{\beta}^{\star}) - \nabla^{2}\mathcal{L}_{1}(\boldsymbol{\beta}^{\star})\|_{\max} \leq 2\max_{k\in[K]} \|\nabla^{2}\mathcal{L}_{k}(\boldsymbol{\beta}^{\star}) - \mathcal{H}^{\star}\|_{\max} \leq \frac{\mathcal{A}_{1}}{4}\sqrt{\frac{\log(pK)}{m}}.$$

We now bound $\|\widehat{\nabla \mathcal{L}}(\boldsymbol{\beta}^{\star})\|_{\infty}$. We have

$$\widehat{\nabla \mathcal{L}}(\boldsymbol{\beta}^{\star}) = -\frac{1}{n} \sum_{k=1}^{K} \sum_{i \in \mathcal{I}_{k}} \int_{0}^{\tau} \{ \mathbf{x}_{i}(t) - \mathcal{X}_{k}(\boldsymbol{\beta}^{\star}, t) \} dM_{i}(t).$$
(C.3)

By Assumption 3.1 and Lemma B.2,

$$\mathbb{P}\left(\|\widehat{\nabla \mathcal{L}}(\boldsymbol{\beta}^{\star})\|_{\infty} > 4B\sqrt{(\log p)/n}\right) \le \frac{2}{p}.$$
(C.4)

Putting all these pieces together, we obtain

$$\|\boldsymbol{\delta}_{t+1}\|_{2} \leq \frac{3\eta_{0}e\sqrt{|\boldsymbol{\mathcal{S}}_{\star}|}}{2\varrho_{\star}^{2}} \left(\boldsymbol{\mathcal{A}}_{1}\sqrt{\frac{|\boldsymbol{\mathcal{S}}_{\star}|\log(pK)}{m}}\|\boldsymbol{\delta}_{t}\|_{2} + 4B\sqrt{\frac{\log p}{n}} + \boldsymbol{\mathcal{A}}_{2}\exp(2B\overline{\omega})\|\boldsymbol{\delta}_{t}\|_{2}^{2}\right), \quad (C.5)$$

Consequently, we have $\|\boldsymbol{\delta}_{t+1}\|_2 \leq \mathcal{A}_0 \|\boldsymbol{\delta}_t\|_2 + \mathcal{C}_{n,p}$ for each $t \geq 0$. Consequently, as $\mathcal{A}_0 < 1$, we obtain

$$\|\boldsymbol{\delta}_{t+1}\|_{2} \leq \mathcal{A}_{0}^{t+1} \|\boldsymbol{\delta}_{0}\|_{2} + \mathcal{C}_{n,p} \sum_{s \leq t} \mathcal{A}_{0}^{s} \leq \mathcal{A}_{0}^{t+1} \|\boldsymbol{\delta}_{0}\|_{2} + \frac{\mathcal{C}_{n,p}}{1 - \mathcal{A}_{0}} \text{ and}$$
$$D_{1}(\boldsymbol{\beta}_{t+1}, \boldsymbol{\beta}^{\star}) \leq \frac{1}{e} (\mathcal{A}_{0} \|\boldsymbol{\delta}_{t}\|_{2} + \mathcal{C}_{n,p})^{2} \leq \frac{1}{e} \left(\mathcal{A}_{0}^{t+1} \|\boldsymbol{\delta}_{0}\|_{2} + \frac{\mathcal{C}_{n,p}}{1 - \mathcal{A}_{0}} \right)^{2}.$$

D Proofs of results in Section 4

D.1 Proof of Lemma 4.1

We first prove a more general result, which relates bounds on the estimation of $\boldsymbol{\omega}^{\star}$ to bounds on the estimation of $\boldsymbol{\beta}^{\star}$.

Lemma D.1. Let Assumptions 3.1-4.1 hold. Let $\hat{\omega} \in \mathbb{R}^p$ be the solution of

$$\widehat{oldsymbol{\omega}} = \operatorname*{argmin}_{oldsymbol{\omega}\in\mathbb{R}^p} \left\{oldsymbol{\omega}^ op
abla^2 \mathcal{L}(\widehat{oldsymbol{eta}})oldsymbol{\omega} - 2\mathbf{c}^ opoldsymbol{\omega} + \lambda^\diamond \|oldsymbol{\omega}\|_1
ight\},$$

where $\lambda^{\diamond} > 0$ is a tuning parameter and $\widehat{\boldsymbol{\beta}} \in \mathbb{R}^p$ is an estimator for $\boldsymbol{\beta}^{\star}$ which satisfies that

$$\|\widehat{\boldsymbol{\beta}} - \boldsymbol{\beta}^{\star}\|_{1} \leq \chi_{n}^{\circ} \text{ and } (\widehat{\boldsymbol{\beta}} - \boldsymbol{\beta}^{\star})^{\top} \nabla^{2} \mathcal{L}(\boldsymbol{\beta}^{\star})(\widehat{\boldsymbol{\beta}} - \boldsymbol{\beta}^{\star}) \leq \chi_{n}^{\circ}$$

for some $\chi_n^{\circ} > 0$ and $\chi_n^{\diamond} > 0$, respectively. Assume that there exists a positive constant ϱ_{\diamond} such that

$$\min_{\boldsymbol{\neq} \mathbf{v} \in \mathcal{C}(\mathcal{S}_{\diamond}, 4)} \frac{\mathbf{v}^{\top} \nabla^2 \mathcal{L}(\boldsymbol{\beta}^{\star}) \mathbf{v}}{\|\mathbf{v}\|_2^2} \ge \varrho_{\diamond}^2.$$
(D.1)

Take $\lambda^{\diamond} = \mathcal{I}_0 \mathcal{A}_3 \sqrt{(\log p)/n}$ for some constant $\mathcal{I}_0 \geq 4$, where \mathcal{A}_3 is defined in (A.1). Then, for $\varphi = \widehat{\omega} - \omega^{\star}$, with probability at least $1 - 2\exp(-n\rho_0^2/2) - 8.442p^{-1}$, we have

$$\|\boldsymbol{\varphi}\|_{1} \leq \frac{20\mathcal{T}_{n}^{2}}{\lambda^{\diamond}} + \frac{45\lambda^{\diamond}|\mathcal{S}_{\diamond}|\exp(4B\chi_{n}^{\diamond})}{\varrho_{\diamond}^{2}} \text{ and } \boldsymbol{\varphi}^{\top}\nabla^{2}\mathcal{L}(\widehat{\boldsymbol{\beta}})\boldsymbol{\varphi} \leq 2\mathcal{T}_{n}^{2} + \frac{9(\lambda^{\diamond})^{2}|\mathcal{S}_{\diamond}|\exp(4B\chi_{n}^{\diamond})}{2\varrho_{\diamond}^{2}},$$
(D.2)

where $\mathcal{T}_n = 4\mathcal{M}_\diamond \exp(4B\chi_n^\circ)\sqrt{\chi_n^\diamond}$.

Proof of Lemma D.1. By the definition of $\hat{\omega}$, we have

0

$$\widehat{\boldsymbol{\omega}}^{\top} \nabla^2 \mathcal{L}(\widehat{\boldsymbol{\beta}}) \widehat{\boldsymbol{\omega}} - 2\mathbf{c}^{\top} \widehat{\boldsymbol{\omega}} + \lambda^{\diamond} \|\widehat{\boldsymbol{\omega}}\|_1 \leq {\boldsymbol{\omega}}^{\star \top} \nabla^2 \mathcal{L}(\widehat{\boldsymbol{\beta}}) {\boldsymbol{\omega}}^{\star} - 2\mathbf{c}^{\top} {\boldsymbol{\omega}}^{\star} + \lambda^{\diamond} \|{\boldsymbol{\omega}}^{\star}\|_1.$$

Combined with the fact that $\|\boldsymbol{\omega}^{\star}\|_{1} = \|\boldsymbol{\omega}_{\mathcal{S}_{\diamond}}^{\star}\|_{1} \leq \|\widehat{\boldsymbol{\omega}}_{\mathcal{S}_{\diamond}}\|_{1} + \|\boldsymbol{\varphi}_{\mathcal{S}_{\diamond}}\|_{1}$, we obtain

$$Q(\boldsymbol{\varphi}) := \boldsymbol{\varphi}^{\top} \nabla^{2} \mathcal{L}(\widehat{\boldsymbol{\beta}}) \boldsymbol{\varphi} \leq 2 \boldsymbol{\varphi}^{\top} \mathbf{c} - 2 \boldsymbol{\varphi}^{\top} \nabla^{2} \mathcal{L}(\widehat{\boldsymbol{\beta}}) \boldsymbol{\omega}^{\star} + \lambda^{\diamond} \| \boldsymbol{\omega}^{\star} \|_{1} - \lambda^{\diamond} \| \widehat{\boldsymbol{\omega}} \|_{1}$$
$$\leq 2 \boldsymbol{\varphi}^{\top} \left\{ \mathbf{c} - \nabla^{2} \mathcal{L}(\widehat{\boldsymbol{\beta}}) \boldsymbol{\omega}^{\star} \right\} + \lambda^{\diamond} \| \boldsymbol{\varphi}_{\mathcal{S}_{\diamond}} \|_{1} - \lambda^{\diamond} \| \boldsymbol{\varphi}_{\mathcal{S}_{\diamond}} \|_{1}$$

Decompose

$$\boldsymbol{\varphi}^{\top} \left\{ \mathbf{c} - \nabla^{2} \mathcal{L}(\widehat{\boldsymbol{\beta}}) \boldsymbol{\omega}^{\star} \right\} = \boldsymbol{\varphi}^{\top} \left\{ \mathbf{c} - \nabla^{2} \mathcal{L}(\boldsymbol{\beta}^{\star}) \boldsymbol{\omega}^{\star} \right\} + \boldsymbol{\varphi}^{\top} \left\{ \nabla^{2} \mathcal{L}(\boldsymbol{\beta}^{\star}) - \nabla^{2} \mathcal{L}(\widehat{\boldsymbol{\beta}}) \right\} \boldsymbol{\omega}^{\star} =: \mathcal{R}_{1} + \mathcal{R}_{2}.$$
(D.3)

Recall that $\mathcal{H}^* \boldsymbol{\omega}^* = \mathbf{c}$. Hence, by Lemma B.4, with probability at least $1 - 2 \exp(-n\rho_0^2/2) - 8.442p^{-1}$, we have

$$|\mathcal{R}_1| \le \|\{\nabla^2 \mathcal{L}(\boldsymbol{\beta}^*) - \mathcal{H}^*\}\boldsymbol{\omega}^*\|_{\infty} \|\boldsymbol{\varphi}\|_1 \le \mathcal{A}_3 \sqrt{\frac{\log p}{n}} \|\boldsymbol{\varphi}\|_1 \le \frac{\lambda^\diamond}{4} \|\boldsymbol{\varphi}\|_1, \quad (D.4)$$

which further implies that

$$Q(\boldsymbol{\varphi}) \leq 2|\mathcal{R}_2| + \frac{\lambda^{\diamond}}{2} \|\boldsymbol{\varphi}\|_1 + \lambda^{\diamond} \|\boldsymbol{\varphi}_{\mathcal{S}_{\diamond}}\|_1 - \lambda^{\diamond} \|\boldsymbol{\varphi}_{\mathcal{S}_{\diamond}^c}\|_1 = 2|\mathcal{R}_2| + \frac{3\lambda^{\diamond}}{2} \|\boldsymbol{\varphi}_{\mathcal{S}_{\diamond}}\|_1 - \frac{\lambda^{\diamond}}{2} \|\boldsymbol{\varphi}_{\mathcal{S}_{\diamond}^c}\|_1.$$

Let $\boldsymbol{\delta} = \widehat{\boldsymbol{\beta}} - \boldsymbol{\beta}^{\star} \in \mathbb{R}^{p}$. By a similar argument as (B.7),

$$\mathcal{R}_{2} = \frac{1}{n} \int_{0}^{\tau} \sum_{i=1}^{n} \omega_{i}(\boldsymbol{\beta}^{\circ}, t) \boldsymbol{\varphi}^{\top} \widetilde{\mathbf{x}}_{i}(\boldsymbol{\beta}^{\circ}, t) \boldsymbol{\omega}^{\star \top} \widetilde{\mathbf{x}}_{i}(\boldsymbol{\beta}^{\circ}, t) \widetilde{\mathbf{x}}_{i}(\boldsymbol{\beta}^{\circ}, t)^{\top} \boldsymbol{\delta} d\overline{N}(t),$$

where $\beta^{\circ} = \beta^{\star} + \varpi(\hat{\beta} - \beta^{\star})$ for some $\varpi \in [0, 1]$. By the Cauchy-Schwarz inequality and Assumption 4.1, we have

$$\begin{aligned} |\mathcal{R}_{2}| &\leq \frac{1}{n} \int_{0}^{\tau} \sqrt{\sum_{i=1}^{n} \omega_{i}(\boldsymbol{\beta}^{\circ}, t) \left\{\boldsymbol{\varphi}^{\top} \widetilde{\mathbf{x}}_{i}(\boldsymbol{\beta}^{\circ}, t)\right\}^{2}} \sqrt{\sum_{i=1}^{n} \omega_{i}(\boldsymbol{\beta}^{\circ}, t) \left\{\boldsymbol{\omega}^{\star\top} \widetilde{\mathbf{x}}_{i}(\boldsymbol{\beta}^{\circ}, t) \widetilde{\mathbf{x}}_{i}(\boldsymbol{\beta}^{\circ}, t)^{\top} \boldsymbol{\delta}\right\}^{2} d\overline{N}(t)} \\ &\leq \frac{2\mathcal{M}_{\diamond}}{n} \int_{0}^{\tau} \sqrt{\sum_{i=1}^{n} \omega_{i}(\boldsymbol{\beta}^{\circ}, t) \left\{\boldsymbol{\varphi}^{\top} \widetilde{\mathbf{x}}_{i}(\boldsymbol{\beta}^{\circ}, t)\right\}^{2}} \sqrt{\sum_{i=1}^{n} \omega_{i}(\boldsymbol{\beta}^{\circ}, t) \left\{\widetilde{\mathbf{x}}_{i}(\boldsymbol{\beta}^{\circ}, t)^{\top} \boldsymbol{\delta}\right\}^{2} d\overline{N}(t)} \\ &\leq \frac{2\mathcal{M}_{\diamond}}{n} \sqrt{\int_{0}^{\tau} \sum_{i=1}^{n} \omega_{i}(\boldsymbol{\beta}^{\circ}, t) \left\{\boldsymbol{\varphi}^{\top} \widetilde{\mathbf{x}}_{i}(\boldsymbol{\beta}^{\circ}, t)\right\}^{2} d\overline{N}(t)} \sqrt{\int_{0}^{\tau} \sum_{i=1}^{n} \omega_{i}(\boldsymbol{\beta}^{\circ}, t) \left\{\widetilde{\mathbf{x}}_{i}(\boldsymbol{\beta}^{\circ}, t)^{\top} \boldsymbol{\delta}\right\}^{2} d\overline{N}(t)} \\ &= 2\mathcal{M}_{\diamond} \sqrt{\boldsymbol{\varphi}^{\top} \nabla^{2} \mathcal{L}(\boldsymbol{\beta}^{\circ}) \boldsymbol{\varphi}} \sqrt{\boldsymbol{\delta}^{\top} \nabla^{2} \mathcal{L}(\boldsymbol{\beta}^{\circ}) \boldsymbol{\delta}}, \end{aligned}$$

(D.5)

where the last equality follows from the definition that for any $\boldsymbol{\beta} \in \mathbb{R}^p$,

$$\nabla^{2} \mathcal{L}(\boldsymbol{\beta}) = \frac{1}{n} \int_{0}^{\tau} \sum_{i=1}^{n} \omega_{i}(\boldsymbol{\beta}, t) \widetilde{\mathbf{x}}_{i}(\boldsymbol{\beta}, t)^{\otimes 2} d\overline{N}(t).$$

Note that $\|\widehat{\boldsymbol{\beta}} - \boldsymbol{\beta}^{\circ}\|_{1} \leq \|\boldsymbol{\delta}\|_{1} \leq \chi_{n}^{\circ}$. Hence, it follows from Lemma B.1 and Assumption 3.1 that

$$\boldsymbol{\varphi}^{\top} \nabla^{2} \mathcal{L}(\boldsymbol{\beta}^{\circ}) \boldsymbol{\varphi} \leq \exp\left(2 \sup_{t \in [0,\tau]} \max_{i,i' \in [n]} |(\widehat{\boldsymbol{\beta}} - \boldsymbol{\beta}^{\circ})^{\top} \{\mathbf{x}_{i}(t) - \mathbf{x}_{i'}(t)\}|\right) \boldsymbol{\varphi}^{\top} \nabla^{2} \mathcal{L}(\widehat{\boldsymbol{\beta}}) \boldsymbol{\varphi}$$
$$\leq \exp\left(4 \|\widehat{\boldsymbol{\beta}} - \boldsymbol{\beta}^{\circ}\|_{1} \sup_{t \in [0,\tau]} \max_{i \in [n]} \|\mathbf{x}_{i}(t)\|_{\infty}\right) \boldsymbol{\varphi}^{\top} \nabla^{2} \mathcal{L}(\widehat{\boldsymbol{\beta}}) \boldsymbol{\varphi} \leq \exp(4B\chi_{n}^{\circ}) Q(\boldsymbol{\varphi}).$$

Similarly, we have

$$\boldsymbol{\delta}^{\top} \nabla^2 \mathcal{L}(\boldsymbol{\beta}^\circ) \boldsymbol{\delta} \leq \exp(4B\chi_n^\circ) \boldsymbol{\delta}^{\top} \nabla^2 \mathcal{L}(\boldsymbol{\beta}^\star) \boldsymbol{\delta} \leq \exp(4B\chi_n^\circ) \chi_n^\diamond.$$

Consequently, we obtain

$$Q(\boldsymbol{\varphi}) \leq \mathcal{T}_n \sqrt{Q(\boldsymbol{\varphi})} + \frac{3\lambda^{\diamond}}{2} \|\boldsymbol{\varphi}_{\mathcal{S}_{\diamond}}\|_1 - \frac{\lambda^{\diamond}}{2} \|\boldsymbol{\varphi}_{\mathcal{S}_{\diamond}^c}\|_1.$$
(D.6)

It suffices to consider the case where $Q(\varphi) > \mathcal{T}_n^2$. In view of (D.6), we have $\varphi \in \mathcal{C}(\mathcal{S}_{\diamond}, 3)$. By (D.1) and Lemma B.1, it follows that

$$\|\boldsymbol{\varphi}_{\mathcal{S}_{\diamond}}\|_{1} \leq \sqrt{|\mathcal{S}_{\diamond}|} \|\boldsymbol{\varphi}\|_{2} \leq \frac{\sqrt{|\mathcal{S}_{\diamond}|} \exp(2B\chi_{n}^{\circ})}{\varrho_{\diamond}} \sqrt{Q(\boldsymbol{\varphi})}.$$

Substituting this into (D.6), we obtain (D.2) in view of

$$Q(\boldsymbol{\varphi}) \leq \mathcal{T}_n \sqrt{Q(\boldsymbol{\varphi})} + \frac{3\lambda^{\diamond} \sqrt{|\mathcal{S}_{\diamond}|} \exp(2B\chi_n^{\diamond})}{2\varrho_{\diamond}} \sqrt{Q(\boldsymbol{\varphi})}.$$

We now upper bound $\|\varphi\|_1$. If $\|\varphi_{\mathcal{S}^c_{\diamond}}\|_1 \leq 4\|\varphi_{\mathcal{S}_{\diamond}}\|_1$, it follows from Assumption D.1 that

$$\|\boldsymbol{\varphi}\|_{1} \leq 5 \|\boldsymbol{\varphi}_{\mathcal{S}_{\diamond}}\|_{1} \leq \frac{5\sqrt{|\mathcal{S}_{\diamond}|}\exp(2B\chi_{n}^{\circ})}{\varrho_{\diamond}}\sqrt{Q(\boldsymbol{\varphi})}.$$

In the other case where $\|\varphi_{\mathcal{S}^{c}_{\diamond}}\|_{1} > 4\|\varphi_{\mathcal{S}_{\diamond}}\|_{1}$, since $Q(\varphi) \geq 0$, it follows from (D.6) that

$$\lambda^{\diamond} \| \boldsymbol{\varphi}_{\mathcal{S}_{\diamond}} \|_{1} \leq \lambda^{\diamond} \| \boldsymbol{\varphi}_{\mathcal{S}_{\diamond}^{c}} \|_{1} - 3\lambda^{\diamond} \| \boldsymbol{\varphi}_{\mathcal{S}_{\diamond}} \|_{1} \leq 2\mathcal{T}_{n} \sqrt{Q(\boldsymbol{\varphi})}.$$

Consequently, we obtain

$$\|\boldsymbol{\varphi}\|_{1} = \|\boldsymbol{\varphi}_{\mathcal{S}_{\diamond}}\|_{1} + \|\boldsymbol{\varphi}_{\mathcal{S}_{\diamond}^{c}}\|_{1} \leq 4\|\boldsymbol{\varphi}_{\mathcal{S}_{\diamond}}\|_{1} + \frac{2\mathcal{T}_{n}\sqrt{Q(\boldsymbol{\varphi})}}{\lambda^{\diamond}} \leq \frac{10\mathcal{T}_{n}\sqrt{Q(\boldsymbol{\varphi})}}{\lambda^{\diamond}}.$$

Proof of Lemma 4.1. Let $\boldsymbol{\delta} = \hat{\boldsymbol{\beta}} - \boldsymbol{\beta}^{\star}$. By the definition of $\hat{\boldsymbol{\beta}}$ and Corollary 3.3,

$$\|\boldsymbol{\delta}\|_1 = O_{\mathbb{P}}\left(|\mathcal{S}_{\star}|\sqrt{\frac{\log p}{n}}\right) \text{ and } \boldsymbol{\delta}^{\top} \nabla^2 \mathcal{L}_1(\boldsymbol{\beta}^{\star}) \boldsymbol{\delta} = O_{\mathbb{P}}\left(\frac{|\mathcal{S}_{\star}|\log p}{n}\right).$$

Then it follows from Lemma B.4 that

$$\max_{k \in [K]} \boldsymbol{\delta}^{\top} \nabla^{2} \mathcal{L}_{k}(\boldsymbol{\beta}^{\star}) \boldsymbol{\delta} \leq \boldsymbol{\delta}^{\top} \nabla^{2} \mathcal{L}_{1}(\boldsymbol{\beta}^{\star}) \boldsymbol{\delta} + \max_{2 \leq k \leq K} \|\nabla^{2} \mathcal{L}_{k}(\boldsymbol{\beta}^{\star}) - \nabla^{2} \mathcal{L}_{1}(\boldsymbol{\beta}^{\star})\|_{\max} \|\boldsymbol{\delta}\|_{1}^{2}$$
$$= O_{\mathbb{P}} \left(\frac{|\mathcal{S}_{\star}| \log p}{n} + \sqrt{\frac{\log p}{m}} |\mathcal{S}_{\star}|^{2} \frac{\log p}{n} \right) = O_{\mathbb{P}} \left(\frac{|\mathcal{S}_{\star}| \log p}{n} \right).$$

Consequently, we obtain (4.3) by applying Lemma D.1.

D.2 Proof of Theorem 4.2

We first prove the following central limit theorem on $\phi^{\top} \widehat{\nabla \mathcal{L}}(\beta^{\star})$ for any vector ϕ .

Lemma D.2. Let Assumptions 3.3 and 3.5 hold. Assume that

$$\sup_{t \in [0,\tau]} |\mathbf{x}(t)^{\top} \boldsymbol{\phi}| \le M(\boldsymbol{\phi}) \text{ and } \frac{M(\boldsymbol{\phi})}{m\sigma(\boldsymbol{\phi})} \to 0,$$
 (D.7)

where $\sigma(\boldsymbol{\phi})^2 = \boldsymbol{\phi}^\top \mathcal{H}^\star \boldsymbol{\phi}$. Then we have

$$\sup_{z \in \mathbb{R}} \left| \mathbb{P}\left\{ \frac{\sqrt{n} \phi^{\top} \widehat{\nabla \mathcal{L}}(\beta^{\star})}{\sigma(\phi)} \leq z \right\} - \Phi(z) \right| \to 0.$$

Proof of Lemma D.2. In view of (C.3), we decompose

$$\boldsymbol{\phi}^{\top} \widehat{\nabla \mathcal{L}}(\boldsymbol{\beta}^{\star}) = -\frac{1}{n} \sum_{i=1}^{n} \int_{0}^{\tau} \boldsymbol{\phi}^{\top} \{ \mathbf{x}_{i}(t) - \mathbf{e}(\boldsymbol{\beta}^{\star}, t) \} dM_{i}(t) - \frac{1}{n} \sum_{k=1}^{K} \int_{0}^{\tau} \boldsymbol{\phi}^{\top} \{ \mathbf{e}(\boldsymbol{\beta}^{\star}, t) - \mathcal{X}_{k}(\boldsymbol{\beta}^{\star}, t) \} d\overline{M}_{k}(t) =: \frac{1}{n} \sum_{i=1}^{n} \xi_{i}(\boldsymbol{\phi}) + \Delta_{n}(\boldsymbol{\phi}),$$

where $\xi_i(\boldsymbol{\phi}) = -\int_0^{\tau} \boldsymbol{\phi}^{\top} \{ \mathbf{x}_i(t) - \mathbf{e}(\boldsymbol{\beta}^{\star}, t) \} dM_i(t)$ and

$$\mathcal{X}_{k}(\boldsymbol{\beta}^{\star}, t) = \frac{\sum_{\ell \in \mathcal{I}_{k}} Y_{\ell}(t) \exp\{\mathbf{x}_{\ell}(t)^{\top} \boldsymbol{\beta}^{\star}\} \mathbf{x}_{\ell}(t)}{\sum_{\ell \in \mathcal{I}_{k}} Y_{\ell}(t) \exp\{\mathbf{x}_{\ell}(t)^{\top} \boldsymbol{\beta}^{\star}\}}$$

Note that $\mathbb{E}\{\Delta_n(\boldsymbol{\phi})\}=0$ and

$$\operatorname{Var}\{\Delta_n(\boldsymbol{\phi})\} = \frac{1}{n} \mathbb{E} \int_0^\tau \left[\boldsymbol{\phi}^\top \{ \mathbf{e}(\boldsymbol{\beta}^\star, t) - \mathcal{X}_1(\boldsymbol{\beta}^\star, t) \} \right]^2 S_1^{(0)}(\boldsymbol{\beta}^\star, t) d\Lambda_0(t) =: \frac{1}{n} \mathbb{E}(W_1),$$

where $S_1^{(0)}(\boldsymbol{\beta}^{\star},t) = \frac{1}{m} \sum_{\ell \in \mathcal{I}_1} Y_{\ell}(t) \exp\{\mathbf{x}_{\ell}(t)^{\top} \boldsymbol{\beta}^{\star}\}$. Similar to \mathcal{E} in (B.8), we define

$$\mathcal{E}_1 = \left\{ \frac{1}{m} \sum_{i \in \mathcal{I}_1} Y_i(\tau) > \frac{\rho_0}{2} \right\},\,$$

which satisfies that $\mathbb{P}(\mathcal{E}_1) \geq 1 - \exp(-m\rho_0^2/2)$. Under \mathcal{E}_1 , we have

$$W_{1} = \int_{0}^{\tau} \frac{1}{S_{1}^{(0)}(\boldsymbol{\beta}^{\star},t)} \left\{ \boldsymbol{\phi}^{\top} S_{1}^{(1)}(\boldsymbol{\beta}^{\star},t) - S_{1}^{(0)}(\boldsymbol{\beta}^{\star},t) \boldsymbol{\phi}^{\top} \mathbf{e}(\boldsymbol{\beta}^{\star},t) \right\}^{2} d\Lambda_{0}(t)$$

$$\leq \frac{2 \exp(M)}{\rho_{0}} \int_{0}^{\tau} \left\{ \boldsymbol{\phi}^{\top} S_{1}^{(1)}(\boldsymbol{\beta}^{\star},t) - S_{1}^{(0)}(\boldsymbol{\beta}^{\star},t) \boldsymbol{\phi}^{\top} \mathbf{e}(\boldsymbol{\beta}^{\star},t) \right\}^{2} d\Lambda_{0}(t).$$

Then, by Lemma 4.2 in Huang et al. (2013) and (D.7),

$$\mathbb{P}(\{W_1 > \overline{M}(\boldsymbol{\phi})\nu\} \cap \mathcal{E}_1) \le 2.221 \exp\left(-\frac{m\nu}{2 + 2\sqrt{\nu}/3}\right)$$

where $\overline{M}(\phi) = 8 \exp(3M) M(\phi)^2 \Lambda_0(\tau) / \rho_0$. Elementary calculations imply that

$$\mathbb{E}(W_1\mathbb{I}\{\mathcal{E}_1\}) = \int_0^\infty \mathbb{P}(\{W_1 > \nu\} \cap \mathcal{E}_1) d\nu \le 2.221 \overline{M}(\phi) \left(\frac{4}{m} + \frac{32}{9m^2}\right)$$

Combined with the fact that $W_1 \leq 4M(\phi)^2 \exp(M)\Lambda_0(\tau)$, we obtain

$$\mathbb{E}(W_1) \leq \mathbb{E}(W_1 \mathbb{I}\{\mathcal{E}_1\}) + 4M(\phi)^2 \exp(M)\Lambda_0(\tau)\mathbb{P}(\mathcal{E}_1^c)$$

$$\leq 2.221\overline{M}(\phi) \left(\frac{4}{m} + \frac{32}{9m^2}\right) + 8M(\phi)^2 \exp(M)\Lambda_0(\tau) \exp\left(-\frac{m\rho_0^2}{2}\right).$$

Then, by (D.7), we have $\sqrt{n}\Delta_n(\phi) \xrightarrow{\mathbb{P}} 0$. Recall (4.2) for \mathcal{H}^* . Note that $\xi_1(\phi), \ldots, \xi_n(\phi)$ are i.i.d. zero mean random variables with variance

$$\operatorname{Var}\{\xi_i(\boldsymbol{\phi})\} = \mathbb{E} \int_0^\tau \left[\boldsymbol{\phi}^\top \{\mathbf{x}_1(t) - \mathbf{e}(\boldsymbol{\beta}^\star, t)\}\right]^2 Y_1(t) \exp\{\mathbf{x}_1(t)^\top \boldsymbol{\beta}^\star\} d\Lambda_0(t) = \boldsymbol{\phi}^\top \mathcal{H}^\star \boldsymbol{\phi}.$$

Moreover, by Assumption 3.1 and Lemma B.2, it follows that $\mathbb{E}|\xi_i(\phi)|^3 \leq M(\phi)^3$. Then, by the Lyapunov central limit theorem,

$$\frac{1}{\sqrt{n}}\sum_{i=1}^{n}\frac{\xi_{i}(\boldsymbol{\phi})}{\sigma(\boldsymbol{\phi})} \xrightarrow{d} \mathcal{N}(0,1), \text{ as } n \to \infty.$$

Proof of Theorem 4.2. By the definition of $\widetilde{\mathbf{c}^{\top} \boldsymbol{\beta}^{\star}}$ and the mean value theorem, we have

$$\begin{split} -\frac{1}{K}\sum_{k=1}^{K}\widehat{\omega}_{k}^{\top}\nabla\widetilde{\mathcal{L}}_{k}(\beta^{\star}) &= -\frac{1}{K}\sum_{k=1}^{K}\widehat{\omega}_{k}^{\top}\nabla\widetilde{\mathcal{L}}_{k}(\widehat{\beta}) + \frac{1}{K}\sum_{k=1}^{K}\widehat{\omega}_{k}^{\top}\left\{\nabla\widetilde{\mathcal{L}}_{k}(\widehat{\beta}) - \nabla\widetilde{\mathcal{L}}_{k}(\beta^{\star})\right\} \\ &= -\frac{1}{K}\sum_{k=1}^{K}\widehat{\omega}_{k}^{\top}\nabla\widetilde{\mathcal{L}}_{k}(\widehat{\beta}) + \frac{1}{K}\sum_{k=1}^{K}\widehat{\omega}_{k}^{\top}\nabla^{2}\mathcal{L}_{k}(\beta^{\circ})(\widehat{\beta} - \beta^{\star}) \\ &= \mathbf{c}^{\top}\widehat{\beta} - \frac{1}{K}\sum_{k=1}^{K}\widehat{\omega}_{k}^{\top}\nabla\widetilde{\mathcal{L}}_{k}(\widehat{\beta}) - \mathbf{c}^{\top}\beta^{\star} + \frac{1}{K}\sum_{k=1}^{K}\left\{\nabla^{2}\mathcal{L}_{k}(\beta^{\circ})\widehat{\omega}_{k} - \mathbf{c}\right\}^{\top}\boldsymbol{\delta} \\ &= \widetilde{\mathbf{c}^{\top}}\widehat{\beta^{\star}} - \mathbf{c}^{\top}\beta^{\star} + \frac{1}{K}\sum_{k=1}^{K}\left\{\nabla^{2}\mathcal{L}_{k}(\beta^{\circ})\widehat{\omega}_{k} - \mathbf{c}\right\}^{\top}\boldsymbol{\delta}, \end{split}$$

where $\boldsymbol{\beta}^{\circ} = \boldsymbol{\beta}^{\star} + \varpi(\widehat{\boldsymbol{\beta}} - \boldsymbol{\beta}^{\star})$ for some $\varpi \in [0, 1]$. Let $\Delta_c = \widetilde{\mathbf{c}^{\top} \boldsymbol{\beta}^{\star}} - \mathbf{c}^{\top} \boldsymbol{\beta}^{\star} + \boldsymbol{\omega}^{\star \top} \widehat{\nabla \mathcal{L}}(\boldsymbol{\beta}^{\star})$. We have

$$\Delta_{c} = -\frac{1}{K} \sum_{k=1}^{K} \boldsymbol{\varphi}_{k}^{\top} \nabla \widetilde{\mathcal{L}}_{k}(\boldsymbol{\beta}^{\star}) + \frac{1}{K} \sum_{k=1}^{K} \{\mathbf{c} - \nabla^{2} \mathcal{L}_{k}(\boldsymbol{\beta}^{\circ}) \widehat{\boldsymbol{\omega}}_{k}\}^{\top} \boldsymbol{\delta} =: \Delta_{c}^{\diamond} + \Delta_{c}^{\diamond},$$

where $\boldsymbol{\varphi}_k = \widehat{\boldsymbol{\omega}}_k - \boldsymbol{\omega}^*$. By Lemma D.2, it follows that

$$\sup_{z \in \mathbb{R}} \left| \mathbb{P}\left\{ \frac{\sqrt{n} \boldsymbol{\omega}^{\star \top} \widehat{\nabla \mathcal{L}}(\boldsymbol{\beta}^{\star})}{\sqrt{\mathbf{c}^{\top} \boldsymbol{\omega}^{\star}}} \le z \right\} - \Phi(z) \right| \to 0.$$

Hence it suffices to prove that $|\Delta_c^{\diamond} + \Delta_c^{\circ}| = o_{\mathbb{P}}(n^{-1/2})$. By Lemma B.3 and a similar argument as that of (C.2), with probability 1 - o(1), we have

$$\max_{k \in [K]} \|\nabla \widetilde{\mathcal{L}}_{k}(\boldsymbol{\beta}^{\star})\|_{\infty} \leq \max_{k \in [K]} \|\widehat{\nabla^{2}\mathcal{L}}(\boldsymbol{\beta}^{\star}) - \nabla^{2}\mathcal{L}_{k}(\boldsymbol{\beta}^{\star})\|_{\max} \|\widetilde{\boldsymbol{\beta}} - \boldsymbol{\beta}^{\star}\|_{1}^{2} + \|\widehat{\nabla \mathcal{L}}(\boldsymbol{\beta}^{\star})\| + \mathcal{A}_{2} \exp(2B\|\widetilde{\boldsymbol{\beta}} - \boldsymbol{\beta}^{\star}\|_{1})\|\widetilde{\boldsymbol{\beta}} - \boldsymbol{\beta}^{\star}\|_{2}^{2}.$$

Hence, it follows from Lemma B.4 that

$$\max_{k \in [K]} \|\nabla \widetilde{\mathcal{L}}_k(\boldsymbol{\beta}^\star)\|_{\infty} = O_{\mathbb{P}}\left(\sqrt{\frac{\log p}{m}} \frac{|\mathcal{S}_\star|^2 \log p}{n} + \sqrt{\frac{\log p}{n}} + \frac{|\mathcal{S}_\star| \log p}{n}\right) = O_{\mathbb{P}}\left(\sqrt{\frac{\log p}{n}}\right).$$
(D.8)

By Lemma 4.1 and (D.8),

$$\begin{aligned} |\Delta_c^{\diamond}| &\leq \max_{k \in [K]} \|\boldsymbol{\varphi}_k\|_1 \max_{k \in [K]} \|\nabla \widetilde{\mathcal{L}}_k(\boldsymbol{\beta}^{\star})\|_{\infty} = O_{\mathbb{P}}\left(\left(|\mathcal{S}_{\star}|\sqrt{\frac{\log p}{nK}} + |\mathcal{S}_{\diamond}|\sqrt{\frac{\log p}{m}}\right)\sqrt{\frac{\log p}{n}}\right) \\ &= o_{\mathbb{P}}(n^{-1/2}). \end{aligned}$$

It remains to bound $|\Delta_c^{\circ}|$. Decompose

$$\Delta_{c}^{\circ} = \left\{ \mathbf{c} - \widehat{\nabla^{2}\mathcal{L}}(\boldsymbol{\beta}^{\star})\boldsymbol{\omega}^{\star} \right\}^{\top} \boldsymbol{\delta} - \frac{1}{K} \sum_{k=1}^{K} \boldsymbol{\varphi}_{k}^{\top} \nabla^{2}\mathcal{L}_{k}(\boldsymbol{\beta}^{\circ})\boldsymbol{\delta} + \boldsymbol{\omega}^{\star\top} \left\{ \widehat{\nabla^{2}\mathcal{L}}(\boldsymbol{\beta}^{\star}) - \widehat{\nabla^{2}\mathcal{L}}(\boldsymbol{\beta}^{\circ}) \right\} \boldsymbol{\delta}$$
$$=: \Delta_{c,1}^{\circ} + \Delta_{c,2}^{\circ} + \Delta_{c,3}^{\circ}.$$

Recall that $\mathbf{c} = \mathcal{H}^{\star} \boldsymbol{\omega}^{\star}$. Hence, by Lemma B.4, it follows that

$$|\Delta_{c,1}^{\circ}| \leq \|\mathbf{c} - \widehat{\nabla^2 \mathcal{L}}(\boldsymbol{\beta}^{\star})\boldsymbol{\omega}^{\star}\|_{\infty} \|\boldsymbol{\delta}\|_1 = O_{\mathbb{P}}\left(\frac{|\mathcal{S}_{\star}|\log p}{\sqrt{nm}}\right) = o_{\mathbb{P}}\left(n^{-1/2}\right).$$

By the Cauchy-Schwarz inequality and Lemma 4.1, we have

$$\begin{aligned} |\Delta_{c,2}^{\circ}| &\leq \max_{k \in [K]} \sqrt{\varphi_k^{\top} \nabla^2 \mathcal{L}_k(\beta^{\circ}) \varphi_k} \sqrt{\delta^{\top} \nabla^2 \mathcal{L}_k(\beta^{\circ}) \delta} \\ &= O_{\mathbb{P}} \left(\frac{|\mathcal{S}_{\star}| \log p}{n} + (\log p) \sqrt{\frac{|\mathcal{S}_{\star}| |\mathcal{S}_{\circ}|}{mn}} \right) = o_{\mathbb{P}} \left(n^{-1/2} \right) \end{aligned}$$

Following a similar argument as that of (D.5), it is straightforward to verify that $|\Delta_{c,3}^{\circ}| = o_{\mathbb{P}}(n^{-1/2})$. Putting all these pieces together, we obtain (4.4).

D.3 Proof of Lemma 4.3

Proof of Lemma 4.3. Recall that $\mathcal{H}^* \boldsymbol{\omega}^* = \mathbf{c}$ and $\boldsymbol{\varphi}_k = \hat{\boldsymbol{\omega}}_k - \boldsymbol{\omega}^*$ for each $1 \leq k \leq K$. Hence

$$\widehat{\mathbf{c}^{\top}\boldsymbol{\omega}^{\star}} - \mathbf{c}^{\top}\boldsymbol{\omega}^{\star} = \frac{1}{K}\sum_{k=1}^{K} 2\left\{\mathbf{c} - \nabla^{2}\mathcal{L}_{k}(\widehat{\boldsymbol{\beta}})\widehat{\boldsymbol{\omega}}_{k}\right\}^{\top}\boldsymbol{\varphi}_{k} + \frac{1}{K}\sum_{k=1}^{K}\boldsymbol{\varphi}_{k}^{\top}\nabla^{2}\mathcal{L}_{k}(\widehat{\boldsymbol{\beta}})\boldsymbol{\varphi}_{k} + \boldsymbol{\omega}^{\star\top}\left\{\mathcal{H}^{\star} - \widehat{\nabla^{2}\mathcal{L}}(\boldsymbol{\beta}^{\star})\right\}\boldsymbol{\omega}^{\star} + \boldsymbol{\omega}^{\star\top}\left\{\widehat{\nabla^{2}\mathcal{L}}(\boldsymbol{\beta}^{\star}) - \widehat{\nabla^{2}\mathcal{L}}(\widehat{\boldsymbol{\beta}})\right\}\boldsymbol{\omega}^{\star} =: \Delta_{1}^{\sigma} + \Delta_{2}^{\sigma} + \Delta_{3}^{\sigma} + \Delta_{4}^{\sigma}.$$

By Lemma 4.1 and the fact that $\lambda_k^{\diamond} \asymp \sqrt{(\log p)/m}$ for each $1 \le k \le K$, we have

$$\begin{aligned} |\Delta_1^{\sigma}| &\leq 2 \max_{k \in [K]} \|\mathbf{c} - \nabla^2 \mathcal{L}_k(\widehat{\boldsymbol{\beta}}) \widehat{\boldsymbol{\omega}}_k\|_{\infty} \|\boldsymbol{\varphi}_k\|_1 = O_{\mathbb{P}} \left(\frac{|\mathcal{S}_{\star}|\log p|}{n} + \frac{|\mathcal{S}_{\diamond}|\log p|}{m} \right) \\ |\Delta_2^{\sigma}| &\leq \max_{k \in [K]} \{\boldsymbol{\varphi}_k^{\top} \nabla^2 \mathcal{L}_k(\widehat{\boldsymbol{\beta}}) \boldsymbol{\varphi}_k\} = O_{\mathbb{P}} \left(\frac{|\mathcal{S}_{\star}|\log p|}{n} + \frac{|\mathcal{S}_{\diamond}|\log p|}{m} \right). \end{aligned}$$

By Lemma B.4 and Assumption 4.1, it follows that $|\Delta_3^{\sigma}| = O_{\mathbb{P}}(n^{-1/2})$. We now bound $|\Delta_4^{\sigma}|$. By Assumption 4.1 and a similar argument as (D.5), we have

$$|\Delta_4^{\sigma}| \leq \max_{k \in [K]} \sqrt{\boldsymbol{\omega}^{\star \top} \nabla^2 \mathcal{L}_k(\boldsymbol{\beta}^\circ) \boldsymbol{\omega}^{\star}} \sqrt{\boldsymbol{\delta}^\top \nabla^2 \mathcal{L}_k(\boldsymbol{\beta}^\circ) \boldsymbol{\delta}} = O_{\mathbb{P}}\left(\sqrt{|\mathcal{S}_{\star}|(\log p)/n}\right),$$

where $\beta^{\circ} = \beta^{\star} + \varpi(\widehat{\beta} - \beta^{\star})$ for some $\varpi \in [0, 1]$. Putting all these pieces together, we obtain (4.6).

D.4 Proof of Theorem 4.4

The proofs of Lemma D.3 and Lemma D.4 below follow the same ideas as Lemma 4.1 and Lemma 4.3, hence are omitted.

Lemma D.3. Let Assumptions 3.1–3.5 and 4.3–4.4 hold. Take $\lambda_k^{\sharp} = \mathcal{I}_0 \mathcal{A}_{3,\sharp} \sqrt{(\log p)/m}$ for some constant $\mathcal{I}_0 \geq 4$, where $\mathcal{A}_{3,\sharp} < \infty$ is a positive constant. Then we have

$$\|\widehat{\mathbf{w}}_k - \mathbf{w}^\star\|_1 = O_{\mathbb{P}}\left(|\mathcal{S}_\star| \sqrt{\frac{\log p}{nK}} + |\mathcal{S}_\sharp| \sqrt{\frac{\log p}{m}}\right).$$
(D.9)

Lemma D.4. Under the conditions of Lemma D.3, we have

$$\left|\frac{\widehat{\sigma}_{\nu}}{\sigma_{\nu}} - 1\right| = O_{\mathbb{P}}\left(\sqrt{\frac{|\mathcal{S}_{\star}|\log p}{n}} + \frac{|\mathcal{S}_{\sharp}|\log p}{m}\right). \tag{D.10}$$

Proof of Theorem 4.4. Recall that $\overline{\pi}(\nu) = K^{-1} \sum_{k=1}^{K} \widetilde{\mathbf{w}}_{k}^{\top} \nabla \widetilde{\mathcal{L}}_{k}(0, \widehat{\boldsymbol{\gamma}})$, where $\widetilde{\mathbf{w}}_{k} = (1, -\widehat{\mathbf{w}}_{k})^{\top}$ and $\boldsymbol{\varphi}_{k} = \widehat{\mathbf{w}}_{k} - \mathbf{w}^{\star}$. Hence

$$\overline{\pi}(\nu) - \widetilde{\mathbf{w}}^{\star \top} \widehat{\nabla \mathcal{L}}(0, \boldsymbol{\gamma}^{\star}) = -\frac{1}{K} \sum_{k=1}^{K} \boldsymbol{\varphi}_{k}^{\top} \{ \nabla_{\boldsymbol{\gamma}} \mathcal{L}_{k}(0, \widehat{\boldsymbol{\gamma}}) - \nabla_{\boldsymbol{\gamma}} \mathcal{L}_{k}(0, \boldsymbol{\gamma}^{\star}) \} - \frac{1}{K} \sum_{k=1}^{K} \boldsymbol{\varphi}_{k}^{\top} \nabla_{\boldsymbol{\gamma}} \widetilde{\mathcal{L}}_{k}(0, \boldsymbol{\gamma}^{\star}) + \widetilde{\mathbf{w}}^{\star \top} \{ \widehat{\nabla \mathcal{L}}(0, \widehat{\boldsymbol{\gamma}}) - \widehat{\nabla \mathcal{L}}(0, \boldsymbol{\gamma}^{\star}) \} =: \Delta_{\pi, 1} + \Delta_{\pi, 2} + \Delta_{\pi, 3}.$$

Observe that $\sigma_{\nu}^2 = \mathcal{H}_{\nu\nu}^{\star} - \mathcal{H}_{\gamma\nu}^{\star\top} \mathcal{H}_{\gamma\gamma}^{\star-1} \mathcal{H}_{\gamma\nu}^{\star} = \widetilde{\mathbf{w}}^{\star\top} \mathcal{H}^{\star} \widetilde{\mathbf{w}}^{\star}$. Hence, by (4.9) and Lemma D.2,

$$\sup_{z\in\mathbb{R}} \left| \mathbb{P}\left\{ \frac{\sqrt{n}\widetilde{\mathbf{w}}^{\star \top} \widehat{\nabla \mathcal{L}}(\boldsymbol{\beta}^{\star})}{\sigma_{\nu}} \leq z \right\} - \Phi(z) \right| \to 0.$$

Then it suffices to show that $|\Delta_{\pi,1}| + |\Delta_{\pi,2}| + |\Delta_{\pi,3}| = o_{\mathbb{P}}(n^{-1/2})$. For simplicity of notation, we write $\Delta_{\gamma} = \widehat{\gamma} - \gamma^{\star}$ and $\widetilde{\Delta}_{\gamma} = (0, \Delta_{\gamma}^{\top})^{\top}$. By Assumption 3.1 and Corollary 3.3, we have $\max_{k \in [K]} \nabla^2_{\nu\nu} \mathcal{L}_k(\widehat{\beta})(\widehat{\nu} - \nu^{\star})^2 \leq 4B^2(\widehat{\nu} - \nu^{\star})^2 = O_{\mathbb{P}}\{|\mathcal{S}_{\star}|(\log p)/n\}$. Therefore

$$\max_{k \in [K]} \boldsymbol{\Delta}_{\boldsymbol{\gamma}}^{\top} \nabla_{\boldsymbol{\gamma}\boldsymbol{\gamma}}^{2} \mathcal{L}_{k}(\widehat{\boldsymbol{\beta}}) \boldsymbol{\Delta}_{\boldsymbol{\gamma}} \leq 2 \max_{k \in [K]} \boldsymbol{\delta}^{\top} \nabla^{2} \mathcal{L}_{k}(\widehat{\boldsymbol{\beta}}) \boldsymbol{\delta} + 2 \max_{k \in [K]} \nabla_{\nu\nu}^{2} \mathcal{L}_{k}(\widehat{\boldsymbol{\beta}}) (\widehat{\nu} - \nu^{\star})^{2} = O_{\mathbb{P}}\left(\frac{|\mathcal{S}_{\star}| \log p}{n}\right).$$

Consequently, by the mean value theorem, Lemma B.1 and Lemma D.3, we obtain

$$\begin{aligned} |\Delta_{\pi,1}| &\leq \max_{k \in [K]} \sqrt{\boldsymbol{\varphi}_k^\top \nabla_{\boldsymbol{\gamma}\boldsymbol{\gamma}}^2 \mathcal{L}_k(0,\boldsymbol{\gamma}^\circ) \boldsymbol{\varphi}_k} \sqrt{\boldsymbol{\Delta}_{\boldsymbol{\gamma}}^\top \nabla_{\boldsymbol{\gamma}\boldsymbol{\gamma}}^2 \mathcal{L}_k(0,\boldsymbol{\gamma}^\circ) \boldsymbol{\Delta}_{\boldsymbol{\gamma}}} \\ &= O_{\mathbb{P}}\left(\frac{|\mathcal{S}_\star|\log p}{n} + (\log p) \sqrt{\frac{|\mathcal{S}_\star||\mathcal{S}_\sharp|}{mn}}\right) = o_{\mathbb{P}}\left(n^{-1/2}\right),\end{aligned}$$

where $\gamma^{\circ} = \gamma^{\star} + \theta \Delta_{\gamma}$ for some $\theta \in [0, 1]$. We now upper bound $|\Delta_{\pi, 2}|$. Using (D.8) together with Lemma D.3 and (4.9), we obtain

$$|\Delta_{\pi,2}| \le \max_{k \in [K]} \|\boldsymbol{\varphi}_k\|_1 \max_{k \in [K]} \|\nabla_{\boldsymbol{\gamma}} \widetilde{\mathcal{L}}_k(\boldsymbol{\beta}^\star)\|_{\infty} = O_{\mathbb{P}} \left(\frac{|\mathcal{S}_\star|\log p}{n\sqrt{K}} + \frac{|\mathcal{S}_\sharp|\log p}{m\sqrt{K}} \right) = o_{\mathbb{P}} \left(n^{-1/2} \right)$$

Recall that $\widetilde{\Delta}_{\gamma}^{\top} \mathcal{H}^{\star} \widetilde{\mathbf{w}}^{\star} = 0$. Hence

$$\Delta_{\pi,3} = \widetilde{\mathbf{w}}^{\star \top} \left\{ \widehat{\nabla^2 \mathcal{L}}(0, \boldsymbol{\gamma}^{\star}) - \mathcal{H}^{\star} \right\} \widetilde{\boldsymbol{\Delta}}_{\boldsymbol{\gamma}} + \widetilde{\mathbf{w}}^{\star \top} \left\{ \widehat{\nabla^2 \mathcal{L}}(0, \boldsymbol{\gamma}^{\natural}) - \widehat{\nabla^2 \mathcal{L}}(0, \boldsymbol{\gamma}^{\star}) \right\} \widetilde{\boldsymbol{\Delta}}_{\boldsymbol{\gamma}} =: \Delta_{\pi,3}^{\diamond} + \Delta_{\pi,3}^{\diamond},$$

where $\gamma^{\natural} = \gamma^{\star} + \theta_{\natural} \Delta_{\gamma}$ for some $\theta_{\natural} \in [0, 1]$. Then, by Assumption 4.3 and Lemma B.4,

$$|\Delta_{\pi,3}^{\diamond}| \leq \|\mathbf{\Delta}_{\gamma}\|_{1} \max_{k \in [K]} \left\| \left\{ \nabla^{2} \mathcal{L}_{k}(\boldsymbol{\beta}^{\star}) - \mathcal{H}^{\star} \right\} \widetilde{\mathbf{w}}^{\star} \right\|_{\infty} = O_{\mathbb{P}} \left(\frac{|\mathcal{S}_{\star}| \log p}{\sqrt{nm}} \right) = o_{\mathbb{P}} \left(n^{-1/2} \right).$$

Observe that $\gamma^{\natural} - \gamma^{\star} = \theta_{\natural} \Delta_{\gamma}$. Hence, by (B.2) in Remark 3 and (4.9), we obtain

$$\begin{aligned} |\Delta_{\pi,3}^{\circ}| &\leq \max_{k \in [K]} \left| \widetilde{\mathbf{w}}^{\star \top} \left\{ \nabla^{2} \mathcal{L}_{k}(0, \boldsymbol{\gamma}^{\natural}) - \nabla^{2} \mathcal{L}_{k}(0, \boldsymbol{\gamma}^{\star}) \right\} \widetilde{\boldsymbol{\Delta}}_{\boldsymbol{\gamma}} \right| \\ &= O_{\mathbb{P}} \left(\sqrt{\frac{\log p}{m}} \frac{|\mathcal{S}_{\star}|^{2} \log p}{n} + \frac{|\mathcal{S}_{\star}| \log p}{n} \right) = o_{\mathbb{P}} \left(n^{-1/2} \right). \end{aligned}$$

Putting all these pieces together with Lemma D.4, we obtain the asymptotic normality in (4.10).

References

- Andersen, P. K. and Gill, R. D. (1982). Cox's regression model for counting processes: a large sample study. *The Annals of Statistics*, 10(4):1100–1120. 3, 6, 9
- Battey, H., Fan, J., Liu, H., Lu, J., and Zhu, Z. (2018). Distributed testing and estimation under sparse high dimensional models. *The Annals of Statistics*, 46(3):1352–1382. 2, 16
- Bayle, P. and Fan, J. (2022). Factor-augmented regularized model for hazard regression. arXiv preprint arXiv:2210.01067. 3
- Bradic, J., Fan, J., and Jiang, J. (2011). Regularization for Cox's proportional hazards model with NP-dimensionality. *The Annals of Statistics*, 39(6):3092–3120. 3, 6
- Cai, T., Liu, W., and Luo, X. (2011). A constrained l₁ minimization approach to sparse precision matrix estimation. Journal of the American Statistical Association, 106(494):594–607.
 16
- Cai, T. T. and Guo, Z. (2017). Confidence intervals for high-dimensional linear regression: Minimax rates and adaptivity. *The Annals of Statistics*, 45(2):615–646. 4
- Chen, X., Lee, J. D., Li, H., and Yang, Y. (2021). Distributed estimation for principal component analysis: An enlarged eigenspace analysis. *Journal of the American Statistical* Association, 0(0):1–12. 2
- Cox, D. R. (1972). Regression models and life-tables. Journal of the Royal Statistical Society. Series B. Statistical Methodology, 34(2):187–220. 3, 5
- Duan, R., Luo, C., Schuemie, M. J., Tong, J., Liang, C. J., Chang, H. H., Boland, M. R., Bian, J., Xu, H., Holmes, J. H., et al. (2020). Learning from local to global: An efficient distributed algorithm for modeling time-to-event data. *Journal of the American Medical Informatics Association*, 27(7):1028–1036. 3
- Fan, J., Guo, Y., and Wang, K. (2021). Communication-efficient accurate statistical estimation. Journal of the American Statistical Association, pages 1–11. 2, 3, 8
- Fan, J. and Li, R. (2002). Variable selection for Cox's proportional hazards model and frailty model. The Annals of Statistics, 30(1):74–99. 3, 6, 9

- Fan, J., Wang, D., Wang, K., and Zhu, Z. (2019). Distributed estimation of principal eigenspaces. The Annals of Statistics, 47(6):3009–3031.
- Fang, E. X., Ning, Y., and Liu, H. (2017). Testing and confidence intervals for high dimensional proportional hazards models. *Journal of the Royal Statistical Society. Series B. Statistical Methodology*, 79(5):1415–1437. 4, 9, 15
- Fu, A., Narasimhan, B., and Boyd, S. (2020). CVXR: An R package for disciplined convex optimization. *Journal of Statistical Software*, 94(14):1–34. 17
- Gao, Y., Liu, W., Wang, H., Wang, X., Yan, Y., and Zhang, R. (2022). A review of distributed statistical inference. *Statistical Theory and Related Fields*, 6(2):89–99. 2
- Garber, D., Shamir, O., and Srebro, N. (2017). Communication-efficient algorithms for distributed stochastic principal component analysis. In Precup, D. and Teh, Y. W., editors, Proceedings of the 34th International Conference on Machine Learning, volume 70 of Proceedings of Machine Learning Research, pages 1203–1212. PMLR. 2
- Harrell, Jr., F. E., Califf, R. M., Pryor, D. B., Lee, K. L., and Rosati, R. A. (1982). Evaluating the yield of medical tests. *Journal of the American Medical Association*, 247(18):2543– 2546. 21
- Harrell, Jr., F. E., Lee, K. L., and Mark, D. B. (1996). Multivariable prognostic models: issues in developing models, evaluating assumptions and adequacy, and measuring and reducing errors. *Statistics in Medicine*, 15(4):361–387. 21
- Hripcsak, G., Duke, J. D., Shah, N. H., Reich, C. G., Huser, V., Schuemie, M. J., Suchard, M. A., Park, R. W., Wong, I. C. K., Rijnbeek, P. R., et al. (2015). Observational Health Data Sciences and Informatics (OHDSI): opportunities for observational researchers. *Studies in health technology and informatics*, 216:574–578. 2
- Huang, J., Sun, T., Ying, Z., Yu, Y., and Zhang, C.-H. (2013). Oracle inequalities for the LASSO in the Cox model. *The Annals of Statistics*, 41(3):1142–1165. 3, 6, 7, 9, 13, 23, 24, 29, 30, 36
- Javanmard, A. and Lee, J. D. (2020). A flexible framework for hypothesis testing in high dimensions. Journal of the Royal Statistical Society. Series B. Statistical Methodology, 82(3):685–718. 4

- Javanmard, A. and Montanari, A. (2014). Confidence intervals and hypothesis testing for high-dimensional regression. The Journal of Machine Learning Research, 15(1):2869–2909.
- Jordan, M. I., Lee, J. D., and Yang, Y. (2019). Communication-efficient distributed statistical inference. *Journal of the American Statistical Association*, 114(526):668–681. 2, 3, 8, 11
- Kong, S. and Nan, B. (2014). Non-asymptotic oracle inequalities for the high-dimensional Cox regression via lasso. *Statistica Sinica*, 24(1):25. 3, 9
- Lee, J. D., Liu, Q., Sun, Y., and Taylor, J. E. (2017). Communication-efficient sparse regression. *The Journal of Machine Learning Research*, 18(1):115–144. 2
- Li, X., Li, R., Xia, Z., and Xu, C. (2020). Distributed feature screening via componentwise debiasing. *The Journal of Machine Learning Research*, 21(24):1–32. 2
- Lin, W. and Lv, J. (2013). High-dimensional sparse additive hazards regression. Journal of the American Statistical Association, 108(501):247–264. 9
- Lu, C.-L., Wang, S., Ji, Z., Wu, Y., Xiong, L., Jiang, X., and Ohno-Machado, L. (2015).
 Webdisco: a web service for distributed Cox model learning without patient-level data sharing. Journal of the American Medical Informatics Association, 22(6):1212–1219. 3
- Rosenwald, A., Wright, G., Chan, W. C., Connors, J. M., Campo, E., Fisher, R. I., Gascoyne,
 R. D., Muller-Hermelink, H. K., Smeland, E. B., Giltnane, J. M., et al. (2002). The use of molecular profiling to predict survival after chemotherapy for diffuse large-B-cell lymphoma. New England Journal of Medicine, 346(25):1937–1947. 21
- Shamir, O., Srebro, N., and Zhang, T. (2014). Communication-efficient distributed optimization using an approximate Newton-type method. In Xing, E. P. and Jebara, T., editors, *Proceedings of the 31st International Conference on Machine Learning*, volume 32 of *Proceedings of Machine Learning Research*, pages 1000–1008, Bejing, China. PMLR. 2, 3
- Simon, N., Friedman, J. H., Hastie, T., and Tibshirani, R. (2011). Regularization paths for Cox's proportional hazards model via coordinate descent. *Journal of Statistical Software*, 39(5):1–13. 17

- Tibshirani, R. (1997). The lasso method for variable selection in the Cox model. *Statistics* in Medicine, 16(4):385–395. 3, 6
- van de Geer, S., Bühlmann, P., Ritov, Y., and Dezeure, R. (2014). On asymptotically optimal confidence regions and tests for high-dimensional models. *The Annals of Statistics*, 42(3):1166–1202. 2
- Wang, J., Kolar, M., Srebro, N., and Zhang, T. (2017). Efficient distributed learning with sparsity. In Precup, D. and Teh, Y. W., editors, *Proceedings of the 34th International Conference on Machine Learning*, volume 70 of *Proceedings of Machine Learning Research*, pages 3636–3645. PMLR. 2, 3
- Xia, L., Nan, B., and Li, Y. (2022). Statistical inference for Cox proportional hazards models with a diverging number of covariates. *Scandinavian Journal of Statistics*. 4
- Yu, Y., Bradic, J., and Samworth, R. J. (2021). Confidence intervals for high-dimensional Cox models. *Statistica Sinica*, 31:243–267. 4, 9, 16
- Zhang, Y., Duchi, J. C., and Wainwright, M. J. (2013). Communication-efficient algorithms for statistical optimization. *The Journal of Machine Learning Research*, 14(1):3321–3363.
- Zhao, S. D. and Li, Y. (2012). Principled sure independence screening for Cox models with ultra-high-dimensional covariates. *Journal of Multivariate Analysis*, 105(1):397–411. 9
- Zhu, Y. and Bradic, J. (2018). Linear hypothesis testing in dense high-dimensional linear models. Journal of the American Statistical Association, 113(524):1583–1600.