Outlook on Magnetohydrodynamical Turbulence and its Astrophysical Implications

Elena Popova^{1*}, Alexandre Lazarian^{1,2}†

¹Centro de Investigación en Astronomía, Universidad Bernardo O'Higgins, Santiago, General Gana 1760, 8370993, Chile

Accepted XXX. Received YYY; in original form ZZZ

ABSTRACT

Magnetohydrodynamical (MHD) turbulence is ubiquitous in magnetized astrophysical plasmas, and it radically changes a great variety of astrophysical processes. In this review, we give the concept of MHD turbulence and explain the origin of its scaling. We consider the implications of MHD turbulence to various problems: dynamo in different types of stars, flare activity, solar and stellar wind from different stars, propagation of cosmic rays, and star formation. We also discuss how the properties of MHD turbulence provide a new way of tracing magnetic fields in interstellar and intracluster media.

Key words: MHD turbulence; dynamo; star; magnetic field; flare; star formation; interstellar medium

1 INTRODUCTION

Turbulence is ubiquitous astrophysics. The evidence of turbulence includes a Kolmogorov spectrum of electron density fluctuations (see Armstrong et al. 1995; Chepurnov & Lazarian 2010). through the numerous measurements of the solar wind fluctuations (Leamon et al. 1998) and the non-thermal broadening of spectral lines as well as measures obtained by other techniques (see Burkhart et al. 2010). This is due to astrophysical plasmas having very large Reynolds numbers. Plasma flows at these high Reynolds numbers are subject to numerous linear and finite-amplitude instabilities that induce turbulence.

Turbulence can be driven by an external energy source, such as supernova explosions in the ISM (Norman & Ferrara 1996; Ferrière 2001), merger events and active galactic nuclei outflows in the intercluster medium (ICM) (Subramanian et al. 2006; Enßlin & Vogt 2006; Chandran 2005), and baroclinic forcing behind shock waves in interstellar clouds. Turbulence can also be driven by a rich array of instabilities, such as magneto-rotational instability (MRI) in accretion disks (Balbus & Hawley 1998; Jafari & Vishniac 2018), kink instability of twisted flux tubes in the solar corona (Galsgaard & Nordlund 1997; Gerrard & Hood 2003), etc.

The properties of the media change dramatically in the presence of turbulence. In particular, transport processes are changed by turbulence.

Astrophysical turbulence is magnetized and therefore the turbulence in the presence of magnetic field is most important for astrophysical applications. In this review we discuss the basic properties of MHD turbulence in §2, its relation to dynamo in §3, to magnetic reconnection and reconnection diffusion in §4. We discuss the turbulence in spiral galaxies and its effects on star formation in §5. Turbulence effects on cosmic ray physics are considered in §6, while

a new way of magnetic field studies that employs MHD turbulence properties, i.e., the gradient technique (GT) is discussed briefly in §7.

2 BASICS OF MHD TURBULENCE THEORY

2.1 General considerations

Modern understanding of MHD turbulence theory is described in the monograph by Beresnyak and Lazarian Beresnyak & Lazarian (2019). Below we provide a brief sketch of a few fundamental ideas at the theory's foundations.

First of all, MHD turbulence is anisotropic. This property has been known for a while (see Matthaeus et al. (1996)) but was associated with scale-independent anisotropy that was measured in numerical simulations. In Goldreich & Sridhar (1995), the concept of scale-dependent anisotropy scaling was introduced. The compressible MHD turbulence is based on the notion of a superposition of 3 cascades of fundamental modes, i.e., Alfvén, slow and fast. We use term "mode" rather than "wave" as in strong turbulence, the Alfvén turbulent perturbations undergo non-linear damping/cascading over one period. This definitely not wave behavior.

The Alfvén modes determine turbulence anisotropy. They slave the cascade of slow modes and impose their anisotropy on the slow modes (Goldreich & Sridhar 1995; Lithwick & Goldreich 2001; Cho & Lazarian 2002, 2003). In non-relativistic turbulence fast modes follow their own cascade that depends marginally on the cascades of Alfven and slow modes (Cho & Lazarian 2002). This cascade is similar to the acoustic one in high β (β is the ratio of the plasma to magnetic pressure) medium (Goldreich & Sridhar (1995)). In this regime, the fast modes are mostly compressions of media propagating with sound velocity c_s . Cho & Lazarian (2002) demonstrated that in the low- β turbulent the fast modes form a cascade similar to the acoustic one, even though the fluctuations are magnetic compressions

²Department of Astronomy, University of Wisconsin-Madison, Madison, WI, 53706, USA

^{*} E-mail: elena.popova@ubo.cl

[†] E-mail: alazarian@facstaff.wisc.edu

propagating with Alfven velocity V_A . In fact, numerical simulations in Cho & Lazarian (2002, 2003) indicate that the cascade of the fast ways is very similar to the acoustic cascade for all β . Fig. 1 illustrates the spectra MHD modes. We discuss their properties below.

2.2 Alfvén and slow modes

The properties of MHD turbulence change with the Alfvén Mach number $M_A = V_L/V_A$, where V_L and V_A are, respectively, the turbulent injection and Alfvén velocities. For $M_A \ll 1$, magnetic fields are weakly perturbed, while magnetic fields are highly chaotic for $M_A \gg 1$.

The original version in Goldreich & Sridhar (1995) was formulated by Goldreich & Sridhar (1995) in Fourier space in the system of reference of the mean magnetic field. In fact, the formulated scalings are not valid in the system of the mean magnetic field. The correct choice of the system of reference follows from the theory of turbulent reconnection Lazarian & Vishniac (1999). Turbulent reconnection is part and parcel of MHD turbulence (see Eyink et al. (2011)). Lazarian & Vishniac (1999) theory demonstrates that in trans-Alvenic turbulence, the reconnection of eddies is equal to the eddy turnover time. Therefore Alfvenic turbulence can be treated as the collection of eddies whose axes of rotation are aligned with the magnetic field in their vicinity. Turbulent reconnection enables the fluid motions that induce mixing perpendicular to the *local* magnetic field direction.

It is easy to see that the eddy's perpendicular magnetic field in the presence of turbulent reconnection experience minimal resistance. Indeed, the magnetic field bending by such eddies is minimal. Thus the energy of turbulent driving is being channeled through such eddies.

An eddy with scale l_{\perp} perpendicular to the local magnetic field induces an Alfvénic perturbation of scale l_{\parallel} that propagates along the magnetic field with speed V_A . As an eddy induces this perturbation with the turnover time l_{\perp}/v_l this should be equal to the timescale of the corresponding Alfvenic perturbation l_{\parallel}/V_A induced by the eddy:

$$\frac{l_{\parallel}}{V_A} \approx \frac{l_{\perp}}{v_I},$$
 (1)

This relation constitutes the modern understanding of the critical balance for Alfvénic turbulence.

As a result, the Goldreich & Sridhar (1995) original theory must be augmented by a concept of *local system of reference*. The vital significance of this system of reference for describing MHD turbulence is confirmed by numerical simulations (Cho & Vishniac 2000; Maron & Goldreich 2001; Cho et al. 2002a). One should keep in mind that the direction of the local magnetic field at a given region can differ significantly from the global mean magnetic field direction. The latter results from large-scale averaging, and it does not generally coincide with the realization of the magnetic field at a given point. Disregarding the difference between the local and global systems of reference is the most common mistake in the literature dealing with MHD turbulence. The scale-dependent anisotropy laws formulated in Goldreich & Sridhar (1995) are valid only in the local reference system!

Observational studies of the average magnetic field along the line of sight make it impossible to define the 3D local reference frame. Thus the observationally-measured anisotropy is not expected to be scale-dependent. In the reference system related to the mean field, i.e. global system of reference, the largest eddies dominate the measured turbulence anisotropy (see Cho et al. (2002b)).

While the local system of reference is not easy to define in measuring magnetic field from observations, this is a natural system of reference for astrophysical processes. For instance, the local direction of magnetic field in the Solar vicinity is very different from the average direction of magnetic field of the Milky way. Cosmic ray propagation in the Solar system neighborhood is determined by the local magnetic field rather than the Milky Way averaged one.

As we mentioned earlier, turbulent reconnection allows the turbulent cascade in the direction perpendicular to the local magnetic field. This cascade is not affected by the back-reaction of the magnetic field. Thus the Alfvenic cascade is Kolmogorov-like. For trans-Alfvénic turbulence with $V_L = V_A$ this entails:

$$v_l \approx V_A \left(\frac{l_\perp}{L}\right)^{1/3},$$
 (2)

where v_l is the turbulent velocity corresponding to the perpendicular eddy l_{\perp} scale.

In the *local system of reference*, combining Eq. (2) and Eq. (1), it is easy obtain the scale-dependent anisotropy of trans-Alfvénic turbulence:

$$l_{\parallel} \approx L \left(\frac{l_{\perp}}{L}\right)^{2/3}$$
 (3)

This testifies that smaller eddies are more elongated along the local magnetic field.

If turbulence is injected with $M_A > 1$, the magnetic field is weak at injection scale L. Therefore, the super-Alfvénic turbulence at large scales evolves along an isotropic Kolmogorov energy spectrum. However, as turbulent velocity decrease at smaller scales, i.e. $v_l^2 \sim V_L(l/L)^{2/3}$, the effect of the magnetic field becomes important. At the scale (Lazarian 2006)

$$l_A = LM_A^{-3},\tag{4}$$

 v_l becomes equal to V_A , and the turbulence transfers to the MHD regime. In fact, at scales smaller than l_A turbulence be described by trans-Alfvénic scaling, provided that L in Eqs. (2) and (3) is replaced by l_A .

The analysis of literature shows that the researchers frequently miss that the Goldreich & Sridhar (1995) scalings are not valid for sub-Alfvénic turbulence with $M_A < 1$. It was demonstrated in Lazarian & Vishniac (1999) that in the vicinity of the injection scale, L the sub-Alfvénic turbulence evolves along a different type of cascade. This is regime is termed *weak* regime of Alfvenic turbulence. In this regime, the parallel scale of wave packets remains equal to the injection scale, i.e., $l_{\parallel} = L = const$, and the Alfven perturbations interact multiple times to get cascaded.

For weak turbulence the scaling obtained in Lazarian & Vishniac (1999) for the weak turbulence 1 under the assumption of the isotropic turbulence driving at L is

$$v_l \approx V_L \left(\frac{l_\perp}{L}\right)^{1/2},$$
 (5)

which also corresponds to the subsequent detailed analytical study in Galtier et al. (2000).

An important feather of weak Alfvenic cascade is that with the decrease of l_{\perp} , the intensity of interactions of Alfvénic perturbations increases. This is counterintuitive as with the decrease of l_{\perp} the turbulence decreases in its amplitude. Therefore, as shown in Lazarian

¹ Weak turbulence is weak in terms of the non-linear interactions.

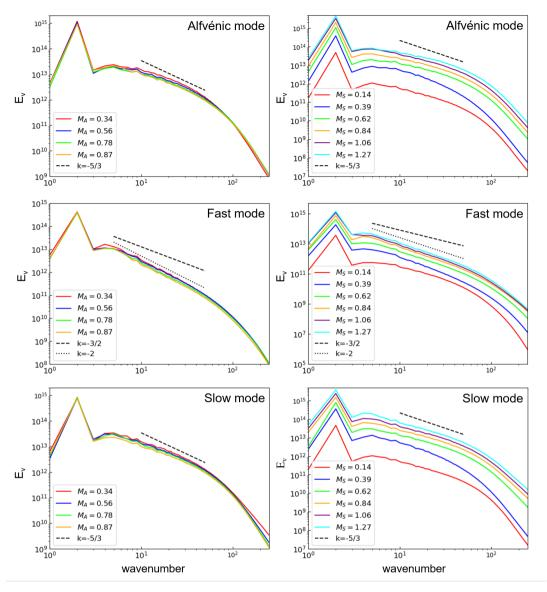


Figure 1. Left: The power spectrum of velocity fluctuations for Alfvénic (top), fast (central), and slow (bottom) modes. The sonic Mach number $M_S \approx 0.6$. Right: The spectra of 3 modes for $M_A \approx 0.5$. From Hu et al. (2022a).

& Vishniac (1999), at scale:

$$l_{\text{tran}} \approx LM_A^2,$$
 (6)

where $M_A < 1$, the turbulence gets into the strong turbulence regime. For the sub-Alfvénic MHD turbulence at $l < l_{\rm tran}$:

$$v_l \approx V_L \left(\frac{l_\perp}{L}\right)^{1/3} M_A^{1/3},\tag{7}$$

and

$$l_{\parallel} \approx L \left(\frac{l_{\perp}}{L}\right)^{2/3} M_A^{-4/3}. \tag{8}$$

It is important to note that the relations above that were derived in Lazarian & Vishniac (1999) differ from Eqs. (2) and (3) for trans-Alfvénic turbulence, i.e. for $M_A = 1$, by the additional dependence on the Alfvén Mach number M_A .

2.3 Fast modes

The numerical decomposition of MHD turbulence into modes has demonstrated that the interaction between fast modes, on the one hand, and slow and Alfven, on the other hand, is relatively weak for low Alfven Mach number $M_A = V_I/V_A$ for non-relativistic MHD turbulence Cho & Lazarian (2002). The cascade of the fast modes, therefore, can be assumed independent of the cascades of the Alfven and slow modes. This cascade is similar to the acoustic one in high β medium² Goldreich & Sridhar (1995). This is because, in this regime, the fast modes are mostly compressions of plasmas that propagate with sound velocity c_s . It was also shown by Cho & Lazarian (2002) that in the opposite limiting case of low β plasmas, the fast modes are expected to form a cascade similar to the acoustic one, even though the fluctuations are compressions of the magnetic field that propagate with velocity $\sim V_A$. The numerical simulations in Cho & Lazarian

² We remind the reader that β is the ratio of the plasma to magnetic pressure.

4 Popova & Lazarian

(2002, 2003) support the idea that the cascade of the fast ways is very similar to the acoustic cascade for all β .

For fast modes in high β medium, the perturbations are similar to sonic waves. Thus their amplitude increases with the sonic Mach number M_S . For fast modes in low- β medium, the increase of amplitude corresponds to the increase of M_A . The numerical results in Cho & Lazarian (2003) are consistent to $E_f \sim k^{-3/2}$, while those in Kowal & Lazarian (2010) are better fitted by $E_f \sim k^{-2}$.

The difference can be accounted for by appealing to the analogy with the acoustic turbulent cascade, but it is not a settled issue. For instance, new simulations shown in Fig. 7 suggest that the spectrum of k^{-2} for subsonic turbulence corresponding $M_s = 0.6$. Whatever their exact spectral index the fast modes fluctuations are isotropic.

Figure 2 illustrates the anisotropies of 3 fundamental modes of MHD turbulence, i.e., Alfven, slow and fast. The contours of iso correlation are shown.

3 MHD TURBULENCE AND DYNAMO

MHD turbulence plays a key role in the turbulent dynamo. The dynamo process is a mechanism for generating a magnetic field in celestial bodies, in particular in the Sun and stars Brandenburg & Subramanian (2005), Tobias (2021). The problem of explaining the occurrence of a magnetic field in celestial bodies began with the discovery of the terrestrial and solar magnetic fields.

The first theoretical work on what constitutes the Earth's magnetic field, that is, what is the magnitude and direction of its intensity at each point on the earth's surface, belongs to the German mathematician Carl Gauss. In 1834, he gave a mathematical expression for the components of tension as a function of coordinates - the latitude and longitude of the observation site. Using this expression, it is possible to find for each point on the earth's surface the values of any of the components called the elements of the earth's magnetism. This and other works of Gauss became the foundation on which the edifice of the modern science of terrestrial magnetism is built Garland (1979). In particular, in 1839, he proved that the main part of the magnetic field comes out of the Earth, and the cause of small, short deviations in its values must be sought in the external environment Garland (1979).

The discovery of the solar magnetic field is associated with the observation of sunspots on its surface, which began to be conducted a very long time ago.

The first reports of sunspots date back to 800 BC. in China, sunspots are mentioned in the writings of Theophrastus of Athens (4th century BC), and the oldest known drawing of sunspots was made on December 8, 1128, by John of Worcester (published in The Chronicle of John of Worcester). In 1610, astronomers began using a telescope to observe the sun. Initial research focused on the nature of spots and their behavior. Despite the fact that the physical nature of the spots remained unclear until the 20th century, observations continued. In the 15th and 16th centuries, research was hindered by their small number, which is now regarded as a prolonged period of low SA, called the Maunder minimum. By the 19th century, there was already a sufficiently long series of observations of the number of sunspots to determine periodic cycles in the activity of the Sun. In 1845, Professors D. Henry and S. Alexander of Princeton University observed the Sun with a thermometer. They determined that the spots emit less energy than the surrounding areas of the Sun. Later, above-average radiation was determined in areas of the so-called solar plumes Arctowski (1940).

For the first time, the magnetic field of the Sun was discovered and

reliably measured in 1908 by J. Hale and just in one of the spots Hale (2013). Then the field strength turned out to be 2 kilogauss, which is 2-4 thousand times greater than the Earth's magnetic field (but almost 10 times less than the field of a modern magnetic resonance imaging apparatus, about 50 times less than the strongest fields created by man, and billions of times smaller than the fields of some neutron stars).

Now the observation of sunspots and the study of their magnetic fields is one of the daily tasks of modern heliophysics McIntosh & Dryer (1972)-Hall & Lockwood (1998).

Now different agencies make monitoring of solar activity, for example, SDO: Solar Dynamics Observatory (https://sdo.gsfc.nasa.gov/).

Note that other stars and their planets also have magnetic activity. There are many astronomical observations (KEPLER, TESS, and Evryscope-South Telescope), thanks to which large archives of observational data have been created. Stars have other modes of magnetic activity, for example, regular periods that are different from the solar, or without oscillations Baliunas & Vaughan (1985)-Howard et al. (2020).

Thus, observations of sunspots and then magnetic fields on the Sun, which have been carried out since the beginning of the 20th century, have shown that the intensity of magnetic fields varies, and these changes are cyclical. At the beginning of the 11-year solar cycle, the large-scale solar magnetic field is directed predominantly along the meridians (it is commonly said that it is "poloidal") and has an approximate dipole configuration. At the maximum of the cycle, it is replaced by a magnetic field of sunspots directed approximately along the parallels (the so-called "toroidal"), which at the end of the cycle is again replaced by a poloidal one - while its direction is opposite to that observed 11 years ago ("Hale's law").

The solar dynamo model is intended to explain the mentioned observed features. Since the conductivity of the solar plasma is quite high, magnetohydrodynamics describes the magnetic fields in the sun's convective zone. Due to the fact that the equatorial regions of the Sun rotate faster than the polar ones (this feature is called "rotation differential"), the initially poloidal field, being carried away by the rotating plasma, should stretch along the parallels, thereby acquiring a toroidal component. However, to ensure a closed, selfsustaining process, the toroidal field must somehow be transformed into a poloidal one. For some time, it was not clear how this happened. Moreover, Cowling's theorem explicitly forbade a stationary axisymmetric dynamo. In 1955, the American astrophysicist Eugene Parker, in his classic work Parker (1955), showed that the rising volumes of solar plasma must rotate due to the Coriolis forces, and the toroidal magnetic fields entrained by them can be transformed into poloidal ones (the so-called "alpha effect"). Thus, a model of a self-sustaining solar dynamo was constructed.

Currently, numerous solar dynamo models that are more complex than Parker's have been proposed, but, for the most part, go back to the latter. In particular, it is assumed that the generation of magnetic fields does not occur in the entire convective zone of the Sun, as previously thought, but in the so-called "tachocline" - a relatively narrow region near the boundary of the convective and radiant zones of the Sun, at a depth of about 200,000 kilometers under the solar photosphere, where the rotation speed changes sharply. The magnetic field created in this region rises to the surface of the Sun due to magnetic buoyancy.

The main dynamo models and their development is presented in the following works Moffatt (1978)-Rincon (2019).

Dynamo problems deal with the physical description of the process of generating a magnetic field by a conducting fluid. Field generation

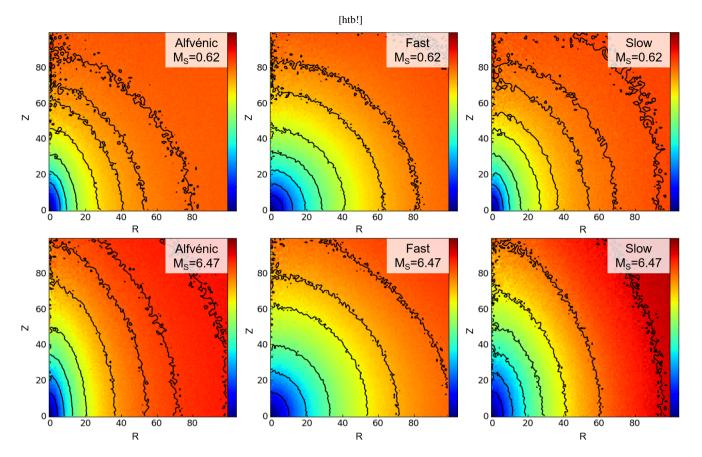


Figure 2. Iso contours of equal correlation for structure functions measured in the local reference frame. The coordinate Z is measured parallel to the local magnetic field while R is measured perpendicular to the local magnetic field. The turbulence corresponds to $M_A \approx 0.5$. From Hu et al. (2022a).

is based on turbulence, and turbulent dynamo models are divided into "large scale/medium dynamo" and "small scale/fluctuating dynamo." In the first group, magnetic fields are amplified on scales larger than the outer scale of turbulence in the seconds on smaller scales Beresnyak (2019). In the second group, the small-scale turbulent dynamo is responsible for amplifying magnetic fields on scales smaller than the driving scale of turbulence in diverse astrophysical media Xu & Lazarian (2021).

In a turbulent dynamo, the amplification of magnetic fields occurs due to the turbulent stretching of magnetic fields (due to turbulent shear)

The earliest work on the turbulent dynamo theory was done in Kazantsev (1968), Kraichnan & Nagarajan (1967) for the kinematic regime of the turbulent dynamo with a negligible back reaction of magnetic fields. In Kazantsev (1968), a simple model of the turbulent motion of a conducting liquid fluid was considered. The flow velocity has a Gaussian distribution function and the time for the establishment of diffusion of the liquid particles is zero. In this case, an exact solution of the problem of amplification of a spontaneous magnetic field can be derived. The instability criterion and magnetic field increment are obtained. InKraichnan & Nagarajan (1967) the evolution of a weak, random initial magnetic field in a highly conducting, isotropically turbulent fluid is discussed with the aid of the exact expression for the initial growth of the magnetic energy spectrum. The possibilities of eventual growth and eventual decay are both admitted. For each, the shape of the magnetic-energy spectrum in the case $\lambda >> \nu$ (λ - magnetic diffusivity, ν - kinematic viscosity) is estimated by simple dynamical arguments. If there is growth, it is concluded that the magnetic spectrum below the Ohmic cut-off eventually reaches equipartition with the kinetic-energy spectrum with the principal exception that the spectrum of kinetic energy in the equipartition inertial range evolves to the form $k^{-3/2}$ and that equipartition is maintained, with the rapidly falling spectrum, through part of the Ohmic dissipation range. The evolution of the magnetic spectrum in the weak-field $\lambda >> \nu$ regime is also computed numerically with a simplified transfer approximation suggested by the Lagrangianhistory direct-interaction equations. This calculation turns out to yield an eventual very weak exponential growth of magnetic energy.

In the case when the magnetic back reaction becomes significant, we have to consider the nonlinear turbulent dynamo. Nonlinear turbulent dynamo is characterized by the energy equipartition between turbulence and magnetic fields within the inertial range of turbulence Xu & Lazarian (2016).

In Chertkov et al. (1999), kinematic dynamo theory is presented for turbulent conductive fluids. The authors described how inhomogeneous magnetic fluctuations are generated below the viscous scale of turbulence, where the spatial smoothness of the velocity permits a systematic analysis of the Lagrangian path dynamics. In Chertkov et al. (1999) it was found the magnetic field's moments and multipoint correlation functions analytically at small yet finite magnetic diffusivity. The authors showed that the field is concentrated in long narrow strips and described anomalous scalings and angular singularities of the multipoint correlation functions, which are manifestations of the field's intermittency. The growth rate of the magnetic field in a

6 Popova & Lazarian

typical realization is found to be half the difference of two Lyapunov exponents of the same sign.

In Alexander et al. (2004) authors showed results of an extensive numerical study of the small-scale turbulent dynamo. The primary focus is on the case of large magnetic Prandtl numbers P_m , which is relevant for hot low-density astrophysical plasmas. A P_m parameter scan is given for the model case of viscosity-dominated (low Reynolds number Re) turbulence. The authors concentrated on three topics: magnetic energy spectra and saturation levels, the structure of the magnetic field lines, and the intermittency of the field strength distribution. In Alexander et al. (2004) main results are as follows: (1) the folded structure of the field (direction reversals at the resistive scale, field lines curved at the scale of the flow) persists from the kinematic to the nonlinear regime; (2) the field distribution is selfsimilar and appears to be lognormal during the kinematic regime and exponential in the saturated state; and (3) the bulk of the magnetic energy is at the resistive scale in the kinematic regime and remains there after saturation, although the magnetic energy spectrum becomes much shallower. The authors proposed an analytical model of saturation based on the idea of partial two-dimensionalization of the velocity gradients with respect to the local direction of the magnetic folds. The model-predicted saturated spectra are in excellent agreement with the numerical results. Comparisons with large-Re, moderate- P_m runs are carried out to confirm these results' relevance and test heuristic scenarios of dynamo saturation. New features at large Re are the elongation of the folds in the nonlinear regime from the viscous scale to the box scale and the presence of an intermediate nonlinear stage of slower than exponential magnetic energy growth accompanied by an increase of the resistive scale and partial suppression of the kinetic energy spectrum in the inertial range. Numerical results for the saturated state do not support scale-by-scale equipartition between magnetic and kinetic energies, with a definite excess of magnetic energy at small scales. A physical picture of the saturated state is proposed.

In Xu & Lazarian (2016); Xu (2019) it was found a striking similarity between the dependence of dynamo behavior on Prandtl number P_m in a conducting fluid and R (a function of ionization fraction) in the partially ionized gas. In a weakly ionized medium, the kinematic stage is largely extended, including exponential growth and a new regime of dynamo characterized by linear-in-time growth of magnetic field strength, and the resulting magnetic energy is much higher than the kinetic energy carried by viscous-scale eddies. Unlike the kinematic stage, the subsequent nonlinear stage is unaffected by microscopic diffusion processes. It has a universal linear-in-time growth of magnetic energy with the growth rate as a constant fraction 3/38 of the turbulent energy transfer rate, which agrees well with earlier numerical results. Applying the analysis to the first stars and galaxies, S. Xu Xu (2019) found that the kinematic stage can generate a field strength only an order of magnitude smaller than the final saturation value. But the generation of large-scale magnetic fields can only be accounted for by the relatively inefficient nonlinear stage and requires a longer than free-fall time. It suggests that magnetic fields may not have played a dynamically important role during the formation of the first stars.

Fig. 3 illustrates the magnetic energy spectrum in the nonlinear stage of the turbulent dynamo. At $P_m = 1$, it follows the Kazantsev $k^{3/2}$ profile on scales larger than $1/k_p$, while on smaller scales the transition to MHD turbulence occurs, and there is a $k^{-5/3}$ range for both the kinetic and magnetic energies.

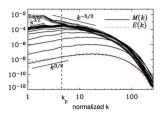



Figure 3. Sketch of the magnetic (solid line) and turbulent kinetic (dashed line) energy spectra in the nonlinear stage of a turbulent dynamo for $P_m = 1$, dash-dotted lines indicate different spectral slopes and the vertical dashed line represents the equipartition scale at the end of their simulations. From Xu et al. (2019).



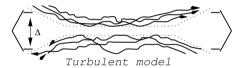


Figure 4. *Upper plot*: Classical Sweet-Parker (SP) model of reconnection: the thickness of the outflow Δ is limited by Ohmic diffusivity. $L_X \gg \Delta$ makes the SP reconnection slow. *Lower plot*: From Lazarian and Vishniac (1999) model of reconnection includes turbulence in the SP setting. The outflow width Δ is determined by macroscopic field line wandering, and it can be $\sim L_X$ for trans-Alfvenic turbulence. From Lazarian and Vishniac (1999).

4 MAGNETIC RECONNECTION AND TURBULENCE

4.1 Fast turbulent reconnection

Turbulence accelerates many transport processes, e.g., those of heat and mass diffusion. The quantitative theory of turbulent reconnection was formulated in Lazarian & Vishniac (1999). The current state of this theory and its implications is summarized in Lazarian et al. (2020).

The Lazarian & Vishniac (1999) model of turbulent reconnection is presented in Fig. 4. It is a natural generalization of the classical Swet-Parker model of reconnection in the case of turbulence. Both fluxes share the magnetic field of the same direction perpendicular to the figure's plane. The value of this so-called "guide field" does not change the reconnection rate (see Lazarian et al. (2020)). This magnetic field component is being ejected from the reconnection region with plasmas/fluid.

Unlike other models of fast magnetic reconnection, the Lazarian & Vishniac (1999) model does not appeal to plasma effects but accounts for the magnetic field wondering induced by Alfvenic turbulence. Employing the Alfvenic mode scaling that we presented in $\S4$ Lazarian & Vishniac (1999) obtained the expression for the reconnection rate in the turbulence with injection at the scale L and the opposite magnetic field in contact over scale L_x :

$$V_{rec} \approx V_A \min \left[\left(\frac{L_x}{L} \right)^{1/2}, \left(\frac{L}{L_x} \right)^{1/2} \right] M_A^2.$$
 (9)

Note, that $V_A M_A^2$ is proportional to the turbulent eddy speed. As we discussed earlier, the obtained reconnection rate vary depending on

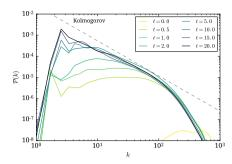


Figure 5. Evolution of turbulent velocity power spectra of the self-induced reconnection. From Kowal et al. (2017).

Alfven Mach number M_A and for $M_A \sim 1$ can represent a large fraction of the Alfvén speed

It is clear from Eq. (9) that the turbulent reconnection rate can be both slow and fast, depending on the system's turbulence level. This allows the reconnection model to explain various energetic phenomena that are impossible for the given prescribed reconnection rate. For instance, to explain the explosive release of magnetic energy in solar flares and gamma-ray bursts (see Lazarian et al. (2019)), it may be necessary to have periods of slow reconnection to accumulate the flux and periods of fast reconnection during which the energy is being released. The Lazarian & Vishniac (1999) model was tested numerically (Kowal et al. (2009), Kowal et al. (2012)) and compared with observations (Sych et al. (2015), Chitta & Lazarian (2019)).

It is important that the outflow from the reconnection zone can induce turbulence, making turbulent reconnection self-induced. This process was successfully tested in a number of numerical studies (Kowal et al. (2017), Kowal et al. (2020), Beresnyak (2017), Oishi et al. (2015)). Figure 5 shows that the spectrum of turbulence induced by magnetic reconnection evolves towards the Kolmogorov-type cascade of Alfvenic turbulence.

Turbulent reconnection induces particle acceleration (Lazarian (2005)). The predicted acceleration was successfully tested in Kowal et al. (2011).

4.2 Violation of Flux Freezing and Reconnection Diffusion

The theorem by Alfven (1942) predicts that magnetic flux is frozen in within conductive fluid, i.e., the magnetic field and plasma move together. Turbulent reconnection violates the flux freezing condition. It was suggested in Lazarian (2005) that in turbulent fluid magnetic field decouples from gas and can diffuse, solving, for instance, the problem of magnetic flux in star formation. More theoretical studies in Eyink et al. (2011) supported this idea. The flux freezing violation was demonstrated numerically in Eyink et al. (2013).

Fast turbulent reconnection allows efficient exchange of magnetic field and plasmas between the adjacent turbulent eddies. This is illustrated in Figure 6, where the interaction of eddies of a given scale is shown. In reality, such interactions proceed at every scale of turbulent motions, which ensures efficient diffusion of magnetic fields.

5 TURBULENCE IN SPIRAL GALAXIES

5.0.1 Properties of interstellar turbulence

The interstellar media of spiral galaxies is turbulent. Figure presents the spectra of electron density fluctuation and velocity fluctuation

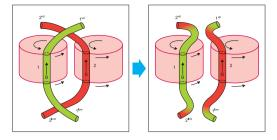


Figure 6. Illustration of reconnection diffusion. Matter and magnetic fields are exchanged as two flux tubes of adjacent eddies interact. From Lazarian et al. (2012), © AAS. Reproduced with permission.

that are observed in the Milky Way. Both power laws correspond to the Kolmogorov scaling, which has a natural explanation within MHD turbulence theory.

The fact that the velocity spectrum is Kolmogorov reflects the Kolmogorov scaling of perpendicular motions in Alfvenic turbulence. These motions dominate the observed cascade. As for the density fluctuations, the weakly compressible turbulence corresponding to the warm galactic gas passively reflect the statistics of velocity fluctuations. Note that for compressible parts of the media, steeper density spectra were observed (see Xu & Zhang (2017)).

5.0.2 Effects on star formation

Turbulence effects are essential for star formation. MHD turbulence has been used for classical theories of star formation as a supporting molecular cloud from the gravitational collapse. Such an approach required long-lived turbulent motions. Thus, the authors appealed to magnetic fields to mitigate turbulence decay. Alfvenic turbulence, as we discussed above, dissipates in one eddy turnover time. Thus, unless strong internal sources of turbulence driving exist, turbulence is hardly a means of supporting the typical molecular clouds from collapsing along magnetic field lines.

However, turbulence is good at doing a job that was not suspected. In the star formation theory, a big issue is the removal of the magnetic fields from collapsing clouds. In magnetically mediated star formation theory (see Mestel & Spitzer (1956), Mestel (1966), Shu et al. (1987), Mouschovias (1991), Nakano et al. (2002), Shu et al. (2004), Mouschovias et al. (2006)) magnetic fields counteract gravitational collapse. The magnetic flux freezing is assumed to be frozen within the ionized component, while the change in the flux-to-mass ratio is due to neutrals that flow pass ions and get concentrated towards the center of the gravitational potential. In a sense, ions act as guards that obey the magnetic field, while neutrals percolate through their ranks experiencing viscosity due to neutral-ion collisions. The latter process is termed in the star-formation literature "ambipolar diffusion". For decades ambipolar diffusion was assumed to be the necessary condition for star formation in the ISM.

During ambipolar diffusion, the magnetic field resists the compression and leaves the gravitational potential, while neutrals get concentrated, forming the propostar (e.g. Mestel (1965a), Mestel (1965b)). The mediation of ambipolar diffusion was assumed to make star formation inefficient for magnetically dominated (i.e., subcritical) clouds. The slow speed of ambipolar diffusion entails low efficiency of star formation, which was interpreted as the strong observational support of the ambipolar diffusion paradigm (e.g., Zuckerman & Evans (1974)).

This, however, does not solve all the problems as for clouds dominated by gravity, i.e., supercritical clouds, the magnetic fields do not

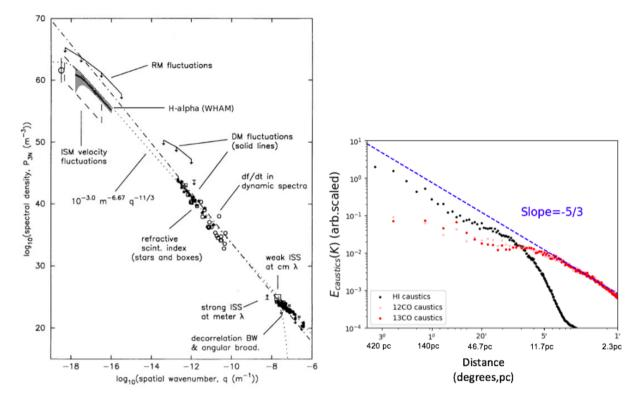


Figure 7. Left panel: "Extended Big Power Law" of galactic electron density fluctuations obtained combining the scattering measurements in Armstrong et al.(1995b) and H_{α} measurements from WHAM in Chepurnov and Lazarian (2010b). Right panel: Power low of velocity fluctuations in the direction to the Taurus molecular cloud. From Yuen et al. (2022).

have time to leave the cloud through ambipolar diffusion. Therefore for such clouds, magnetic fields are expected to be dragged into the star, forming stars with magnetizations far in excess of the observed ones (see Galli et al. (2006), Johns-Krull (2007)).

The process of reconnection diffusion illustrated by Figure 6 provides a viable explanation of the magnetic flux removal processes in the star formation process. The analytical prediction of the reconnection diffusion rate was confirmed numerically in Santos-Lima et al. (2021). This process induces fast magnetic flux removal independent of the media ionization degree.

The application of reconnection diffusion allows for solving the long-standing problem of magnetic flux removal from accretion disks, the so-called "magnetic braking catastrophe." The essence of the problem is that during circumstellar disk formation, the magnetic field of molecular clouds magnetic field is strong to transfer the matter momentum from the forming disk on a time scale shorter than the disk formation time. Figure 8 from numerical studies in Santos-Lima et al. (2010) show that the problem can be solved if reconnection diffusion is accounted for.

6 TURBULENCE AND COSMIC RAYS

Particles with energies ranging from MeV to PeV are usually termed cosmic rays (CRs). Their interaction with MHD turbulence controls the CR diffusion; their acceleration also depends on this interaction Longair (2011). The knowledge of CR propagation is vital for understanding the solar modulation of Galactic CRs, Fermi Bubble emission, and space weather forecasting Parker (1965); Jokipii (1971); Singer et al. (2001). It is also essential for understanding of the origin of driving for galactic winds (e.g., Ipavich (1975); Holguin

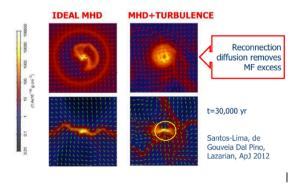


Figure 8. *Left panels.* Evolution of disk without reconnection diffusion. The formed disk is much smaller compared to observed ones. *Right panels.* The disk produced via reconnection diffusion in 30 000 years. From Santos-Lima et al. (2010).

et al. (2019)), and feedback heating in clusters of galaxies (e.g., Guo & Oh (2008); Brunetti & Jones (2014)).

CRs can interact with the pre-existing MHD fluctuations and the magnetic fluctuations created by them, e.g., by the perturbations created by the streaming instability (see Kulsrud & Pearce (1969)). The suppression of streaming instability by MHD turbulence Yan & Lazarian (2002); Farmer & Goldreich (2004); Lazarian (2016);

Xu & Lazarian (2022) can significantly modify the CR propagation Lazarian & Xu (2022).

Earlier, the CRs interaction with magnetic turbulence was studied with ad hoc models adopted for MHD turbulence Jokipii (1966); Kulsrud & Pearce (1969); Schlickeiser & Miller (1998); Giacalone & Jokipii (1999). Those involved the model of isotropic MHD turbulence (see Schlickeiser (2002a)) as well as 2D + slab model for solar wind turbulence Matthaeus et al. (1990). Those, however, do not correspond to the understanding of the modern MHD turbulence presented in §2.

For CR propagation one, distinguishing the propagation perpendicular to the mean magnetic field and the propagation parallel to the mean magnetic field is useful. The perpendicular propagation is governed by magnetic field wondering described in Lazarian & Vishniac (1999). This induces processes of diffusion and superdiffusion, as illustrated in Table 1 from Lazarian & Yan (2014):

The CR superdiffusion relates the transposition of the CR along the magnetic field with the transposition in the perpendicular direction. The accelerated diffusion of CRs in the perpendicular direction is illustrated by Figure 10. The superdiffusion acts on the scales less than the turbulence injection scale, radically changing the CR dynamics.

In terms of parallel to magnetic field diffusion, pitch angle scattering and Transient Time Damping (TTD) are generally accepted processes Schlickeiser (2002b). The first process arises from the resonant scattering of particles both compressible and incompressible fluctuations. In Lazarian & Yan (2002) pitch angle scattering by fast modes was identified as the dominant process of scattering. The second is from particles surfing the compressible magnetic fluctuations which in many cases arise from particles surfing slow modes Xu & Lazarian (2018). Understanding the CR perpendicular superdiffusion allowed Lazarian & Xu (2021) to introduce a new process they termed bouncing diffusion. This type of diffusion arises from the simultaneous action of reflection from magnetic mirrors induced by slow and fast modes and the perpendicular superdiffusion. The bouncing diffusion acts on particles with small pitch angles this slows their diffusion. A comparison of the diffusion coefficients for bouncing and not bouncing particles is provided in Fig 11.

With fast modes providing efficient isotropization of CRs in terms of pitch angle μ , Lazarian & Xu (2021) evaluated the total distribution of scattering and bouncing particles as

$$D_{\parallel,\text{tot}} \approx \mu_c^2 D_{\parallel,b} + (1 - \mu_c^2) D_{\parallel,nb},$$
 (10)

where $D_{\parallel,scat}$ is the diffusion coefficient arising from scattering. The bouncing diffusion prevents the fast escape of particles with $\mu < \mu_{cr}$. Individual particles can generally exhibit periods of slow bouncing diffusion separated by periods of fast diffusion when they are in the scattering regime, i.e., Levi flights.

7 IMPLICATION OF TURBULENCE: GRADIENT TECHNIQUE FOR STUDIES OF MAGNETIC FIELDS

Studies of astrophysical magnetic fields rely on the effects of the magnetic field on the media. Mapping plane-of-sky magnetic fields can be obtained with polarization from grains aligned with long axes perpendicular to the magnetic field Andersson et al. (2015), and synchrotron polarization Beck (2016).

The above techniques employ polarization, and polarization measurements require significantly more effort than measurements of signal intensities. Therefore the Gradient Technique (GT) that allows mapping the Plane of Sky (POS) magnetic field without polarization measurements is opening a new avenue for magnetic field

studies in diffuse media. The GT employs the properties of magnetic turbulence. The versions of the technique that do not require polarization measurements have been implemented as Velocity Gradient Technique (VGT) with subdivision of Velocity Centroid Gradients (VCGs) that employ Velocity Centroids (González-Casanova & Lazarian (2017), Yuen & Lazarian (2017)), Velocity Channel Gradients (VChGs) Lazarian & Yuen (2018a) that employ intensity fluctuations in thin channel maps, as well as Synchrotron Intensity Gradients (SIGs Lazarian et al. (2017) that employ synchrotron intensities. Note that GT can also employ polarization to get extra information about the magnetic field. For instance, as shown in Lazarian & Yuen (2018b), Synchrotron Polarization Gradients (SPGs) can use synchrotron polarization at different wavelengths to probe magnetic fields at different distances along the line of sight (see Ho et al. (2019)), while Faraday Gradients (FGs) can get the distribution of plane of sky direction of the magnetic field. However, we do not discuss polarization versions in the present paper.

Due to MHD turbulence's properties, as discussed in §3, the eddies are aligned with the magnetic field. The eddies' rotation along the magnetic field's local direction induces velocity and magnetic field gradients perpendicular to the magnetic field. In Kolmogorov-type turbulence of Alfvenic and slow modes, the gradients increase with the decrease of eddy scale as $v_l/l_\perp \sim l_\perp^{-2/3}$. Thus the smallest resolved eddies well aligned with the magnetic field dominate the gradients. Thus the gradients are perpendicular to the local direction of the magnetic field, revealing the magnetic field structure.

Figure 12 demonstrates the power of synchrotron gradients (SIGs). The maps of the magnetic field obtained with Planck synchrotron polarization are compared to those obtained with SIGs. In most cases, the difference in the obtained directions is negligible. A big advantage of SIGs is that they are not subject to Faraday rotation distortions. Those are especially harmful for low frequencies.

Figure 13 shows the magnetic field structure of the active galaxy M51 mapped by velocity gradients (VGT) and synchrotron polarization. The structure of the galactic magnetic field is better resolved with gradients compared to VLA synchrotron polarization measurements. Comparing the magnetic field maps obtained with the VGT and dust polarization in Hu et al. (2022) reveals important details of the effects of the magnetic field on the central black hole accretion.

The GT can provide magnetic fields in situations where all other techniques fail. For instance, in Hu et al. (2019), the POS magnetic fields were mapped with VChGs for a tenuous high-velocity Smith cloud, which is impossible with any other existing technique. Fig. 14 presents a similar case where the unique abilities of gradients allow magnetic field studies of galaxy clusters. The Chandra X-ray emission is used for mapping. For subsonic turbulence the density inhomogeneities that control X-ray emission mimic velocity fluctuations. Thus the Intensity Gradients (IGs) act similar to velocity gradients.

8 DISCUSSION

This review provides a brief outlook on the modern state of the theory of MHD turbulence and its implications. The theory of MHD turbulence is an area of intensive research, and new discoveries of subtle turbulence properties are expected. However, despite the available advances, the MHD turbulence theory is a powerful tool for exploring astrophysical processes.

We have discussed a wide variety of processes radically changed by turbulence. Those include cosmic ray propagation and acceleration, star formation, and dynamo. This review does not get into depth about

Table 1
Regimes of MHD Turbulence and Magnetic Field Separation

Type of MHD Turbulence	Injection Velocity	Range of Scales	Spectrum $E(k)$	Motion Type	Ways of Study	Magnetic Diffusion	Squared Separation of Lines
Weak	$V_L < V_A$	$[l_{\rm trans},L]$	k_{\perp}^{-2}	wave-like	analytical	diffusion	\sim $sLM_{ m A}^4$
Strong subAlfvénic	$V_L < V_{ m A}$	$[l_{ m min},l_{ m trans}]$	$k_{\perp}^{-5/3}$	anisotropic eddy-like	numerical	Richardson	$\sim \frac{s^3}{L} M_{\rm A}^4$
Strong superAlfvénic	$V_L > V_A$	$[l_{\mathrm{A}},L]$	$k_{\perp}^{-5/3}$	isotropic eddy-like	numerical	diffusion	$\sim s l_{\rm A}$
Strong superAlfvénic	$V_L > V_{ m A}$	$[l_{ m min}],\ l_{ m A}$	$k_{\perp}^{-5/3}$	anisotropic eddy-like	numerical	Richardson	$\sim \frac{s^3}{L} M_{ m A}^3$

Note. L and l_{\min} are the injection and perpendicular dissipation scales, respectively. $M_A \equiv \delta B/B$, $l_{\text{trans}} = LM_A^2$ for $M_A < 1$ and $l_A = LM_A^{-3}$ for $M_A < 1$. For weak Alfvénic turbulence ℓ_{\parallel} does not change. s is measured along magnetic field lines.

Figure 9. TABLE 1.

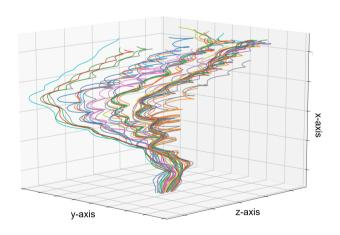


Figure 10. CRs' superdiffusion: CRs' trajectories are shown with $M_S = 0.62$ and $M_A = 0.56$. The initial spatial separation between CRs is one pixel and initial pitch angle is 0 degree. From Hu et al. (2022b).

the particular applications. Instead, it provides a guide for researchers interested in knowing more about various astrophysical applications of MHD turbulence theory. A more thorough study is possible with the original papers and focused reviews we refer to.

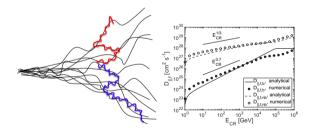


Figure 11. Left Panel Schematic of bouncing diffusion. Trajectories of two particles with small initial separation are shown. Right panel The comparison of the parallel diffusion coefficients induced by fast modes $D_{\parallel,f,b}$ of bouncing CRs and $D_{\parallel,f,nb}$ of non-bouncing CRs. From Lazarian and Xu (2021).

In the review, we emphasize the intrinsic deep connection between the theory of MHD turbulence and the theory of turbulent reconnection. The fundamental properties of MHD turbulence, e.g., magnetic field wandering, cannot be understood without understanding turbulent magnetic reconnection. In fact, it is the turbulent reconnection that makes the description of MHD turbulence self-consistent. In magnetized turbulent fluids, turbulent reconnection is responsible for a process of *reconnection diffusion* that removes magnetic flux from molecular clouds and resolves the problem of catastrophic breaking of matter in circumstellar disks.

To exemplify the power of MHD turbulence theory, we have dis-




Figure 12. Comparison of galactic magnetic fields obtained with polarization and SIGs. From Lazarian et al. (2017).

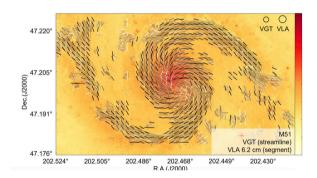


Figure 13. Velocity gradients obtained from publicly available ^{12}CO maps from ALMA provide better resolution magnetic field maps compared to VLA. From Hu et al. 2022c.

cussed the technique of magnetic field study that utilizes the properties of MHD turbulence; particularly, the turbulent reconnection is a part a parcel of the MHD turbulent cascade. This new technique, called Gradient Technique (GT), has proven to be a powerful tool for studying magnetic fields in the Milky Way, nearby galaxies, and galaxy clusters.

ACKNOWLEDGEMENTS

A.L. acknowledges the support of NASA ATP AAH7546.

REFERENCES

Alexander A. S., Steven C. C., Samuel F. T., Jason L. M., James C. M., 2004, The Astrophysical Journal, 612, 276

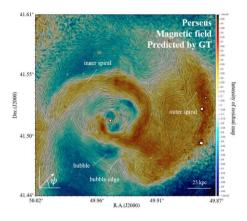


Figure 14. Velocity gradients obtained from publicly available ^{12}CO maps from ALMA provide a better resolution magnetic field maps compared to VLA. From Hu et al. (2022c)

Andersson B., Lazarian A., Vaillancourt J. E., 2015, Annual Review of Astronomy and Astrophysics, 53, 501

Arctowski H., 1940, Proceedings of the National Academy of Sciences, 26, 406

Armstrong J. W., Rickett B. J., Spangler S. R., 1995, ApJ, 443, 209 Balbus S. A., Hawley J. F., 1998, Reviews of Modern Physics, 70, 1

Baliunas S. L., Vaughan A. H., 1985, Annual review of astronomy and astrophysics, 23, 379

Beck R., 2016, The Astronomy and Astrophysics Review, 24, 4 Beresnyak A., 2017, ApJ, 834, 47

Beresnyak A., 2019, Living Reviews in Computational Astrophysics, 5, 2 Beresnyak A., Lazarian A., 2019, Turbulence in Magnetohydrodynamics

Brandenburg A., Subramanian K., 2005, Physics Reports, 417, 1

Brunetti G., Jones T. W., 2014, International Journal of Modern Physics D, 23, 1430007

Burkhart B., Stanimirović S., Lazarian A., Kowal G., 2010, ApJ, 708, 1204 Chandran B. D. G., 2005, ApJ, 632, 809

Chepurnov A., Lazarian A., 2010, ApJ, 710, 853

Chertkov M., Falkovich G., Kolokolov I., Vergassola M., 1999, Physical review letters, 83, 4065

Chitta L. P., Lazarian A., 2019, ApJ, submitted

Cho J., Lazarian A., 2002, Physical Review Letters, 88, 245001

Cho J., Lazarian A., 2003, MNRAS, 345, 325

Cho J., Vishniac E. T., 2000, ApJ, 539, 273

Cho J., Lazarian A., Vishniac E. T., 2002a, ApJ, 564, 291

Cho J., Lazarian A., Vishniac E. T., 2002b, ApJ, 564, 291

Enßlin T. A., Vogt C., 2006, A&A, 453, 447

Eyink G. L., Lazarian A., Vishniac E. T., 2011, The Astrophysical Journal, 743, 51

Eyink G., et al., 2013, Nature, 497, 466

```
Farmer A. J., Goldreich P., 2004, ApJ, 604, 671
Ferrière K. M., 2001, Reviews of Modern Physics, 73, 1031
Galli D., Lizano S., Shu F. H., Allen A., 2006, ApJ, 647, 374
Galsgaard K., Nordlund Å., 1997, J. Geophys. Res., 102, 231
Galtier S., Nazarenko S. V., Newell A. C., Pouquet A., 2000, Journal of
    Plasma Physics, 63, 447
Garland G. D., 1979, Historia Mathematica, 6, 5
Gerrard C. L., Hood A. W., 2003, Sol. Phys., 214, 151
Giacalone J., Jokipii J. R., 1999, ApJ, 520, 204
Goldreich P., Sridhar S., 1995, ApJ, 438, 763
González-Casanova D. F., Lazarian A., 2017, The Astrophysical Journal, 835,
Guo F., Oh S. P., 2008, MNRAS, 384, 251
Hale G. E., 2013, in , A Source Book in Astronomy and Astrophysics, 1900-
    1975. Harvard University Press, pp 96-105
Hall J. C., Lockwood G., 1998, The Astrophysical Journal, 493, 494
Ho K. W., Yuen K. H., Leung P. K., Lazarian A., 2019, The Astrophysical
    Journal, 887, 258
Holguin F., Ruszkowski M., Lazarian A., Farber R., Yang H. Y. K., 2019,
    MNRAS, 490, 1271
Howard W. S., et al., 2020, The Astrophysical Journal, 902, 115
Hu Y., et al., 2019, Nature Astronomy, 3, 776
Hu Y., Lazarian A., Beck R., Xu S., 2022, The Astrophysical Journal, 941,
Ipavich F. M., 1975, ApJ, 196, 107
Jafari A., Vishniac E. T., 2018, ApJ, 854, 2
Johns-Krull C. M., 2007, ApJ, 664, 975
Jokipii J. R., 1966, ApJ, 146, 480
Jokipii J. R., 1971, Reviews of Geophysics and Space Physics, 9, 27
Kazantsev A., 1968, Sov. Phys. JETP, 26, 1031
Kowal G., Lazarian A., 2010, ApJ, 720, 742
Kowal G., Lazarian A., Vishniac E. T., Otmianowska-Mazur K., 2009, ApJ,
    700, 63
Kowal G., de Gouveia Dal Pino E. M., Lazarian A., 2011, ApJ, 735, 102
Kowal G., Lazarian A., Vishniac E. T., Otmianowska-Mazur K., 2012, Non-
    linear Processes in Geophysics, 19, 297
Kowal G., Falceta-Gonçalves D. A., Lazarian A., Vishniac E. T., 2017, ApJ,
Kowal G., Falceta-Gonçalves D. A., Lazarian A., Vishniac E. T., 2020, The
    Astrophysical Journal, 892, 50
Kraichnan R. H., Nagarajan S., 1967, The Physics of Fluids, 10, 859
Kulsrud R., Pearce W. P., 1969, ApJ, 156, 445
Lazarian A., 2005, Astronomy & Astrophysics, 441, 845
Lazarian A., 2006, ApJ, 645, L25
Lazarian A., 2016, ApJ, 833, 131
Lazarian A., Vishniac E. T., 1999, ApJ, 517, 700
Lazarian A., Xu S., 2021, ApJ, 923, 53
Lazarian A., Xu S., 2022, Frontiers in Physics, 10, 702799
Lazarian A., Yan H., 2002, ApJ, 566, L105
Lazarian A., Yan H., 2014, ApJ, 784, 38
Lazarian A., Yuen K. H., 2018a, ApJ, 853, 96
Lazarian A., Yuen K. H., 2018b, ApJ, 865, 59
Lazarian A., Yuen K. H., Lee H., Cho J., 2017, The Astrophysical Journal,
    842.30
Lazarian A., Zhang B., Xu S., 2019, The Astrophysical Journal, 882, 184
Lazarian A., Eyink G. L., Jafari A., Kowal G., Li H., Xu S., Vishniac E. T.,
    2020, Physics of Plasmas, 27, 012305
Leamon R. J., Smith C. W., Ness N. F., Matthaeus W. H., Wong H. K., 1998,
    J. Geophys. Res., 103, 4775
Lithwick Y., Goldreich P., 2001, ApJ, 562, 279
Longair M. S., 2011, High Energy Astrophysics
Maron J., Goldreich P., 2001, ApJ, 554, 1175
Matthaeus W. H., Goldstein M. L., Roberts D. A., 1990, J. Geophys. Res., 95,
    20673
Matthaeus W. H., Ghosh S., Oughton S., Roberts D. A., 1996, J. Geo-
    phys. Res., 101, 7619
McIntosh P. S., Dryer M., 1972, Solar activity observations and predictions.
```

```
Mestel L., 1965a, QJRAS, 6, 161
Mestel L., 1965b, QJRAS, 6, 265
Mestel L., 1966, MNRAS, 133, 265
Mestel L., Spitzer L. J., 1956, MNRAS, 116, 503
Moffatt H. K., 1978, Cambridge University Press, Cambridge, London, New
    York, Melbourne, 2, 5
Mouschovias T. C., 1991, Astrophysical Journal, Part 1 (ISSN 0004-637X),
    vol. 373, May 20, 1991, p. 169-186. NSF-supported research., 373, 169
Mouschovias T. C., Tassis K., Kunz M. W., 2006, ApJ, 646, 1043
Nakano T., Nishi R., Umebayashi T., 2002, The Astrophysical Journal, 573,
Norman C. A., Ferrara A., 1996, ApJ, 467, 280
Oishi J. S., Mac Low M.-M., Collins D. C., Tamura M., 2015, preprint
Parker E. N., 1955, The Astrophysical Journal, 122, 293
Parker E. N., 1965, Planet. Space Sci., 13, 9
Rincon F., 2019, Journal of Plasma Physics, 85, 205850401
Santos-Lima R., Lazarian A., de Gouveia Dal Pino E. M., Cho J., 2010, ApJ,
    714, 442
Santos-Lima R., Guerrero G., de Gouveia Dal Pino E., Lazarian A., 2021,
    Monthly Notices of the Royal Astronomical Society, 503, 1290
Schlickeiser R., 2002a, Cosmic Ray Astrophysics
Schlickeiser R., 2002b, Cosmic Ray Astrophysics. Springer, Berlin
Schlickeiser R., Miller J. A., 1998, ApJ, 492, 352
Shu F. H., Adams F. C., Lizano S., 1987, ARA&A, 25, 23
Shu F. H., Li Z.-Y., Allen A., 2004, ApJ, 601, 930
Singer H. J., Heckman G. R., Hirman J. W., 2001, Washington DC American
    Geophysical Union Geophysical Monograph Series, 125, 23
Subramanian K., Shukurov A., Haugen N. E. L., 2006, MNRAS, 366, 1437
Sych R., Karlický M., Altyntsev A., Dudík J., Kashapova L., 2015, A&A,
Tobias S., 2021, Journal of fluid mechanics, 912, P1
Xu S., 2019, Study on Magnetohydrodynamic Turbulence and Its Astrophys-
    ical Applications. Springer
Xu S., Lazarian A., 2016, The Astrophysical Journal, 833, 215
Xu S., Lazarian A., 2018, ApJ, 868, 36
Xu S., Lazarian A., 2021, Reviews of Modern Plasma Physics, 5, 2
Xu S., Lazarian A., 2022, ApJ, 925, 48
Xu S., Zhang B., 2017, The Astrophysical Journal, 835, 2
Yan H., Lazarian A., 2002, Physical Review Letters, 89, B1102+
Yuen K. H., Lazarian A., 2017, The Astrophysical Journal Letters, 837, L24
Zuckerman B., Evans N. J. I., 1974, ApJ, 192, L149
This paper has been typeset from a TEX/LATEX file prepared by the author.
```

American Institute of Aeronautics and Astronautics