This paper has been accepted for publication in the IEEE Transactions on Robotics. Please cite the paper as: A. Papalia, A. Fishberg, B. O'Neill, J. P. How, D. M. Rosen, J. J. Leonard,

"Certifiably Correct Range-Aided SLAM", IEEE Transactions on Robotics (T-RO), 2024.

Certifiably Correct Range-Aided SLAM

Alan Papalia, Andrew Fishberg, Brendan W. O'Neill, Jonathan P. How, David M. Rosen, John J. Leonard

Abstract—We present the first algorithm to efficiently compute certifiably optimal solutions to range-aided simultaneous localization and mapping (RA-SLAM) problems. Robotic navigation systems increasingly incorporate point-to-point ranging sensors, leading to state estimation problems in the form of RA-SLAM. However, the RA-SLAM problem is significantly more difficult to solve than traditional pose-graph SLAM: ranging sensor models introduce non-convexity and single range measurements do not uniquely determine the transform between the involved sensors. As a result, RA-SLAM inference is sensitive to initial estimates yet lacks reliable initialization techniques. Our approach, certifiably correct RA-SLAM (CORA), leverages a novel quadratically constrained quadratic programming (QCQP) formulation of RA-SLAM to relax the RA-SLAM problem to a semidefinite program (SDP). CORA solves the SDP efficiently using the Riemannian Staircase methodology; the SDP solution provides both (i) a lower bound on the RA-SLAM problem's optimal value, and (ii) an approximate solution of the RA-SLAM problem, which can be subsequently refined using local optimization. CORA applies to problems with arbitrary pose-pose, pose-landmark, and ranging measurements and, due to using convex relaxation, is insensitive to initialization. We evaluate CORA on several real-world problems. In contrast to state-of-the-art approaches, CORA is able to obtain high-quality solutions on all problems despite being initialized with random values. Additionally, we study the tightness of the SDP relaxation with respect to important problem parameters: the number of (i) robots, (ii) landmarks, and (iii) range measurements. These experiments demonstrate that the SDP relaxation is often tight and reveal relationships between graph connectivity and the tightness of the SDP relaxation.

Index Terms—Certifiable Perception, Range-Aided SLAM, UWB, Semidefinite Programming, Riemannian Staircase

I. INTRODUCTION

Reliable range-aided simultaneous localization and mapping (RA-SLAM) algorithms are critical to enabling autonomous navigation in a variety of environments. RA-SLAM application domains span underwater [1], [2], in air [3], underground [4], and planetary [5] environments. RA-SLAM, also known as range-only SLAM [6], [7], extends pose-graph SLAM [8], [9] by allowing for arbitrary combinations of relative pose measurements and point-to-point range measurements

Alan Papalia, Andrew Fishberg, Brendan O'Neill, Jonathan P. How, and John J. Leonard are with the Massachusetts Institute of Technology, Cambridge, MA 02139, USA, (e-mail: apapalia@mit.edu; fishberg@mit.edu; oneillb@mit.edu; jhow@mit.edu; jleonard@mit.edu) Alan Papalia is also with the Woods Hole Oceanographic Institution, Woods Hole, MA 02543, USA.

David M. Rosen is with Northeastern University, Boston, MA 02115, USA, (email: d.rosen@northeastern.edu)

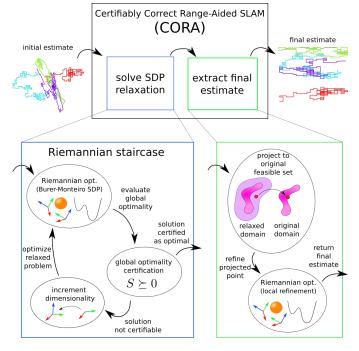


Fig. 1. A schematic overview of the proposed algorithm on a four robot RA-SLAM problem. (Top) the high-level flow, which, given an initial estimate, solves a semidefinite program (SDP) relaxation of the RA-SLAM problem. As the SDP solution is not necessarily feasible for the RA-SLAM problem, a final estimate to the original problem is then extracted and returned. (Bottom-Left) The Riemannian Staircase methodology used to solve the SDP, in which optimization is performed over increasingly lifted Riemannian optimization problems until a certified solution to the SDP is found. The Riemannian optimization is over a product manifold involving orthonormal frames and vectors on the unit-sphere, certification involves evaluating positive semidefiniteness of a specific matrix, and lifting is equivalent to increasing the dimensions of the product manifold. (Bottom-Right) extracting the final estimate via feasible set projection followed by Riemannian optimization.

between robot pose and landmark variables. Range sensing possesses the notable advantage that measurements often have known data-association, a primary failure mode of modern navigation systems [9]. Additionally, in many environments (e.g., underwater) range measurements are critical to longduration state estimation. Despite range sensing's advantages and broad applicability, RA-SLAM approaches lack the optimality guarantees and robustness to initialization found in modern pose-graph SLAM [10].

The difficulties surrounding RA-SLAM arise from the structure of the *maximum a posteriori* (MAP) estimation problem, which leads to a nonlinear least-squares (NLS) problem [11], [12]. As the NLS formulation is non-convex, standard approaches only guarantee locally optimal solutions and cannot distinguish local from global optimality. While these issues have been circumvented in pose-graph SLAM [10], range measurements take a fundamentally different form than pose measurements in the MAP problem, which prevents

This work was supported by the MIT Lincoln Laboratory Autonomous Systems Line which is funded by the Under Secretary of Defense for Research and Engineering through Air Force Contract No. FA8702-15-D-0001, ONR grants N00014-18-1-2832, N00014-23-12164, and N00014-19-1-2571 (Neuroautonomy MURI), the MIT Portugal Program, the National Defense Science and Engineering Graduate fellowship, the Tillman Scholar program, and the Department of Energy/National Nuclear Security Administration under Award Number(s) DE-NA0003921.

application of existing techniques.

This work presents CORA, an algorithm capable of returning certifiably optimal estimates to the RA-SLAM problem (see Fig. 1 for overview). CORA solves an SDP relaxation of the RA-SLAM problem to obtain (i) a lower bound on the optimal value of and (ii) an approximate solution to the original RA-SLAM problem. This is made capable by a novel reformulation of the RA-SLAM problem into a quadratically constrained quadratic program (QCQP), which then leads to a natural SDP relaxation [13]. We demonstrate how to apply the Riemannian Staircase approach [14], [15] to obtain a solution to the SDP relaxation. The resulting SDP solution is projected to the feasible set of the original RA-SLAM problem and locally optimized to produce a final estimate. The difference between the cost of this final estimate and the SDP lower bound provides an upper bound on the solution suboptimality.

We evaluate CORA's performance on a range of real-world RA-SLAM datasets, including a 3D aerial drone data set collected as part of this work. We show that, unlike existing approaches which often perform well but are susceptible to poor initialization and local optima, CORA consistently obtains high-accuracy solutions regardless of initialization. Additionally, we characterize the quality of the SDP lower bound and perform parameter sweeps to observe how common parameters (e.g., number of distinct robots) in RA-SLAM problems affect the tightness (the minimum attainable suboptimality gap) of the proposed SDP relaxation. While the relaxation's tightness may not affect the quality of the final estimate, it affects the ability to obtain a certifiably optimal solution to the unrelaxed problem. This parametric study provides insight into the structure of RA-SLAM problems and suggests which characteristics lead to more difficult optimization problems.

We summarize the contributions of this paper as follows:

- The first RA-SLAM algorithm capable of producing certifiably optimal estimates.
- A parametric study of tightness of the proposed SDP relaxation.
- A performant C++ implementation, including all experimental data presented in this paper¹.

II. RELATED WORKS

We discuss existing RA-SLAM approaches as well as works in certifiable estimation. This paper represents a methodological contribution towards the inference subproblem in RA-SLAM. Our discussion of RA-SLAM works will briefly mention applications of RA-SLAM, but will primarily focus on inference methodologies for the RA-SLAM problem. We will not discuss many works (e.g., [4], [17]–[19]) which address other important aspects of RA-SLAM, such as measurement extraction or outlier rejection.

Furthermore, discussion of certifiable estimation will separate works by estimation methodology. Certification in robotic perception typically describes a certificate of optimality of some estimated quantity, where the estimation procedure is defined as an optimization problem [20]–[22]. Works in certifiable estimation generally are either (i) an optimizer paired with a global optimality certification scheme or (ii) an exhaustive search approach. A notable subset of the former class of works falls under *certifiably correct* methods, which can efficiently recover *provably* optimal solutions to a problem within a given problem regime [21].

A. Range-Aided SLAM

Early works in RA-SLAM considered only odometry and point-to-point range measurements from robot poses to land-marks [23]. This formulation leads to simple, computationally efficient systems: standard odometry and range sensors can be used, data association is automatically known, and the number of landmarks is equal to the number of ranging beacons. More recent works have additionally incorporated visual landmarks [5], [24] and explored inter-robot ranging [5], [25].

In the inference stage, these systems still battled the unique nonlinearities introduced by range measurements. To address these nonlinearities, previous range-only SLAM works developed approaches utilizing: standard extended Kalman filters (EKFs) [26], [27], polar-coordinate EKFs [28], [29], particle filters [6], [30], [31], and nonlinear least-squares optimization [32], [33]. These approaches all demonstrated success, particularly when accurately initialized. However, unlike CORA, these approaches are largely contingent on a quality initialization and provide no guarantees (*a priori* or *a posteriori*) on the quality of the returned estimate.

B. Sufficient Conditions for Global Optimality

Many certification schemes leverage relationships between quadratically constrained quadratic programs (QCQPs) and SDPs to construct certifiers based on Lagrangian duality. These certifiers establish sufficient conditions for optimality which, if satisfied, guarantee global optimality [22], [34], [35].

Additionally, works in certification can be separated by the estimation methodology proposed; works typically pair a certifier with a local-optimizer or a SDP relaxation. The SDP approaches solve a relaxation of the original problem and then project the relaxed solution to the feasible set of the original problem. Notable SDP-based works [10], [36] established conditions when strong optimality guarantees exist. Importantly, unlike local optimization, the estimates from SDP methods are initialization-independent.

Local-optimization and Verification: Karush-Kuhn-Tucker (KKT) based sufficient conditions were derived from various QCQPs and paired with local optimizers to solve problems in point-cloud registration [37], [38], multi-view geometry [39], pose-graph SLAM [40], [41], and range-only localization [42]. In addition to KKT-based certificates, a number of computer vision works developed certification schemes based on proving problem convexity over the feasible set [43]–[45].

SDPs and Interior Point Methods: Many approaches in robotic perception formulate problems as a QCQP, solve an SDP relaxation of the QCQP [46], and then project the SDP solution to the feasible set of the original problem. Often the SDP relaxation is exact, and thus the projection is a certifiably optimal solution to the original problem. Previous

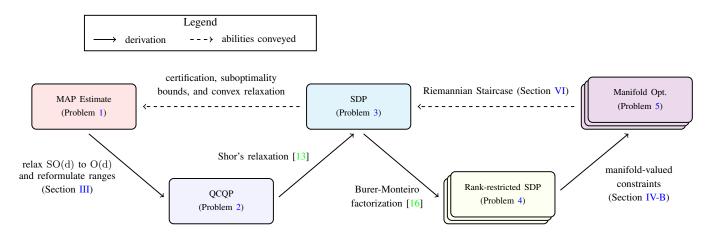


Fig. 2. **Overview of the problems stated in this paper.** We summarize how each problem is derived from the preceding problem (solid arrows) and the abilities conveyed by each problem with respect to previous problems (dashed arrows). *Derivations:* From the MAP formulation of RA-SLAM (Problem 1), we derive a QCQP relaxation (Section III). The QCQP admits a relaxation to an SDP (Problem 3) via Shor's relaxation [13]. The SDP can be solved as a series of rank-restricted SDPs (Problem 4) via the Burer-Monteiro method [16], which allows for computationally tractable solution of large-scale SDPs. Furthermore, by recognizing the manifold structure of the rank-restricted SDP constraints, the rank-restricted SDPs can be equivalently solved as manifold optimization problems (Problem 5). *Abilities conveyed:* As the SDP is a relaxation of the MAP problem, it provides means for: (i) certifying optimality of the MAP estimate, (ii) bounding the suboptimality of a MAP estimate, and (iii) an initialization-independent approach to obtaining MAP estimates. As we can efficiently solve the SDP via the Riemannian Staircase methodology (Section VI).

approaches applied standard SDP solvers to problems in geometric registration [47]–[49], robust point-cloud registration [50], relative pose estimation [51], [52], triangulation [53], anonymous bearing-only multi-robot localization [54], essential matrix estimation [55], pose-graph SLAM [56], and sensor calibration [57]. While standard interior point methods scale poorly for large problems, these approaches are successful on small problems and can use a broad set of solvers.

SDPs and the Riemannian Staircase: SDP relaxations of robotic perception problems typically admit low-rank solutions. A growing body of work applies the Riemannian Staircase methodology [14], [15] to leverage this low-rank structure and more efficiently solve the SDP. Riemannian Staircase approaches differ from interior point methods in that they (i) optimize over a series of lower-dimension, nonconvex, rank-restricted SDPs to solve the original SDP and (ii) these methods leverage the fact that the feasible sets of these rank-restricted problems take the form of simple manifolds, enabling the use of Riemannian optimization methods to improve optimizer performance. While the approach of solving a series of rank-restricted SDPs can in principle be applied to all SDPs [16], [22], [58], usage of Riemannian optimization depends on specific problem structure and does not apply to all SDPs. Within robotics, the Riemannian Staircase has been applied to pose-graph SLAM [10], [59], [60], essential matrix estimation [61], and range-only localization [62].

Placement of this Work: This work falls under the Riemannian Staircase class of works. We present a SDP formulation, certification procedure, Riemannian Staircase methodology, and means for extracting an RA-SLAM estimate from the SDP solution. Our work differs from recent, important papers in certification for range-only localization [42], [62], as a novel problem formulation and certification methodology were necessary to account for pose variables. Our certification approach builds upon the KKT-based analyses of [22], [34]. Additionally, our problem formulation and estimation procedure generalize key works in range-only localization [62] and pose-graph SLAM [10], [59] to the case of RA-SLAM.

C. Exhaustive Search

Exhaustive search approaches largely use either polynomial root finding or branch-and-bound (BnB) techniques to guarantee a globally optimal solution will be found [63], [64]. Such *a priori* guarantees typically cannot be made for other approaches. These approaches come at increased computational cost, particularly as problem sizes increase.

Polynomial solving via Gröbner basis computation was applied to multi-view geometry [65], [66] and range-only localization [67]. Similarly, [68] solved a polynomial system via eigendecomposition to estimate relative camera pose.

BnB was applied to consensus maximization in rotation search [69] and special Euclidean registration [70]. [71] linearly approximated SO(3) to solve pose estimation as a mixedinteger convex program for improved BnB efficiency. Similarly, [72] integrated the iterative closest point solver into a BnB framework to efficiently perform point cloud registration. BnB was also applied to the estimation of: camera focal length and relative rotation [73], correspondence-free relative pose [74], [75], essential matrices [76], [77], and triangulation [78].

III. RA-SLAM AS AN SDP

The RA-SLAM problem aims to estimate a collection of robot poses and landmark locations from a set of relative pose and range measurements between these poses and landmarks. In this section we demonstrate how the *maximum a posteriori* (MAP) formulation of the RA-SLAM problem can be used to derive a novel SDP. This SDP underpins many of the key properties of this work. We outline the derivation of the SDP and the properties it provides in Fig. 2.

A. MAP formulation of RA-SLAM

The MAP formulation is based on generative measurement models with Langevin distributed rotational noise [79] and Gaussian distributed translational and ranging noise:

$$R_{ij} = \underline{R}_{ij} R_{ij}^{\epsilon}, \qquad \qquad R_{ij}^{\epsilon} \sim \text{Langevin} \left(I_d, \kappa_{ij} \right) \quad (1)$$

$$\tilde{t}_{ij} = \underline{t}_{ij} + t_{ij}^{\epsilon}, \qquad t_{ij}^{\epsilon} \sim \mathcal{N}\left(0, \tau_{ij}^{-1} I_d\right) \tag{2}$$

$$\tilde{r}_{ij} = \|\underline{t}_i - \underline{t}_j\|_2 + r_{ij}^{\epsilon}, \quad r_{ij}^{\epsilon} \sim \mathcal{N}\left(0, \sigma_{ij}^2\right)$$
(3)

where $\tilde{R}_{ij}, \tilde{t}_{ij}, \tilde{r}_{ij}$ are noisy relative rotational, translational, and range measurements. Similarly, $\underline{R}_{ij}, \underline{t}_{ij}, \underline{r}_{ij}$ are the true relative rotations, translations, and ranges. Finally, $R_{ij}^{\epsilon}, t_{ij}^{\epsilon}, r_{ij}^{\epsilon}$ represent the noisy perturbations to the measurements where the coefficients κ_{ij}, τ_{ij} , and $(1/(\sigma_{ij}^2))$ are, respectively, the rotational, translational, and ranging measurement precisions.

From the measurement models of Eqs. (1) to (3) the MAP formulation of RA-SLAM is as follows [80], 2

Problem 1 (MAP formulation of RA-SLAM). Given relative pose measurements, $\{\tilde{R}_{ij}, \tilde{t}_{ij}\}_{(i,j)\in\mathcal{E}_p}$, and distance measurements, $\{\tilde{r}_{ij} \in \mathbb{R}\}_{(i,j)\in\mathcal{E}_r}$, find the variables, $\{R_i, t_i\}_{i=1}^n$, which solve

$$\min_{\substack{R_i \in \mathrm{SO}(\mathrm{d})\\t_i \in \mathbb{R}^d}} \sum_{(i,j)\in\mathcal{E}_p} \kappa_{ij} \|R_j - R_i \tilde{R}_{ij}\|_F^2 + \sum_{(i,j)\in\mathcal{E}_p} \tau_{ij} \|t_j - t_i - R_i \tilde{t}_{ij}\|_2^2 + \sum_{(i,j)\in\mathcal{E}_r} \frac{1}{\sigma_{ij}^2} (\|t_j - t_i\|_2 - \tilde{r}_{ij})^2$$
(4)

where \mathcal{E}_p and \mathcal{E}_r are the sets of edges representing relative pose measurements and range measurements, respectively. Additionally, d is the dimension of the problem (e.g., 2D or 3D) and n is the number of pose variables.

B. Obtaining the SDP Relaxation

From Problem 1 we derive a relaxed problem, which takes the form of a QCQP and, in turn, leads to a convenient SDP relaxation. This QCQP (Problem 2) relaxes the special orthogonal constraint $R_i \in SO(d)$ to an orthogonality constraint, $R_i \in O(d)$. This relaxation was found to have no significant impact on typical pose-graph SLAM solution quality [10], [59], [81].

Additionally, the range cost terms of Problem 1 are modified. We introduce auxiliary unit-norm vector variables, $r_{ij} \in \mathbb{R}^d$. This reformulation of the range cost terms in Problem 2 is equivalent to the terms presented in Problem 1 in the sense that the optimal cost and optimal translations t_i are preserved for both problems [62, Lemma 1]. This reformulation is a critical step in our approach, as it enables range measurements to be expressed in quadratic forms. We present this relaxation in Problem 2, noting that all costs and constraints are now quadratic.

Problem 2 (QCQP relaxation of RA-SLAM). Given the measurements of Problem 1, find the variables, $\{R_i, t_i\}_{i=1}^n \cup \{r_{ij}\}_{(i,j)\in\mathcal{E}_r}$, which solve:

$$\min_{\substack{R_i \in \mathbb{R}^{d \times d} \\ t_i \in \mathbb{R}^d \\ r_{ij} \in \mathbb{R}^d}} \sum_{\substack{(i,j) \in \mathcal{E}_p \\ (i,j) \in \mathcal{E}_p \\ }} \kappa_{ij} \|R_j - R_i \tilde{R}_{ij}\|_F^2 + \sum_{\substack{(i,j) \in \mathcal{E}_r \\ (i,j) \in \mathcal{E}_r \\ }} \tau_{ij} \|t_j - t_i - R_i \tilde{t}_{ij}\|_2^2 + \sum_{\substack{(i,j) \in \mathcal{E}_r \\ (i,j) \in \mathcal{E}_r \\ }} \frac{1}{\sigma_{ij}^2} \|t_j - t_i - \tilde{r}_{ij} r_{ij}\|_2^2 \\
\text{subject to} \quad R_i^\top R_i = I_d, \ i = 1, \dots, n \\ \|r_{ij}\|_2^2 = 1, \ \forall (i,j) \in \mathcal{E}_r \\ .$$
(5)

The advantage of Problem 2 over Problem 1 is that Problem 2 is a QCQP, and therefore admits a standard SDP relaxation [13]. This SDP relaxation of Problem 2 takes the form of,

Problem 3 (SDP relaxation of RA-SLAM). *Find* $Z \in \mathbb{R}^{k \times k}$ *that solves*

$$\min_{\substack{Z \in \mathbb{R}^{k \times k} \\ \text{subject to } tr(A_i Z) = b_i, \quad i = 1, \dots, m \\ Z \succ 0.$$
 (6)

where $k \triangleq n(d+1) + l$ and $l \triangleq |\mathcal{E}_r|$ is the number of range measurements. Q, and A_i are defined in Appendices B and C.

This SDP relaxation (Problem 3) will form the basis of our approach.

IV. SOLVING PROBLEM 3 VIA RIEMANNIAN Optimization

While the SDP of Problem 3 is key to our approach, standard interior-point SDP solvers cannot scale application-relevant sizes of Problem 3 We derive a rank-restricted SDP from Problem 3, which substantially reduces problem dimensionality and thus computational cost. Furthermore, we demonstrate that this specific rank-restricted SDP can be solved via Riemannian optimization, lending improved computational efficiency and insights into the geometric structure of the problem. We outline these derivations and their relationships to Problem 3 in Fig. 2.

A. Rank-Restricted SDPs

As we expect Problem 3 to have a low-rank solution, we instead apply the Burer-Monteiro method [16], [58] to pose the problem as a rank-restricted SDP. This rank-restricted SDP reduces the problem dimensionality by substituting an assumed low-rank factorization for the optimal solution $Z = XX^{\top}, X \in \mathbb{R}^{k \times p}$, arriving at the following form:

²Without loss of generality, this formulation doesn't distinguish landmark variables from poses. This is to simplify the mathematical presentation but does not preclude use of landmarks or mean that 'degenerate' poses are used. See Appendix E for further discussion.

Problem 4 (Burer-Monteiro factorization of Problem 3). *Find* $X \in \mathbb{R}^{k \times p}$ *that solves*

$$\min_{X \in \mathbb{R}^{k \times p}} \operatorname{tr}(QXX^{\top})$$

subject to $\operatorname{tr}(A_iXX^{\top}) = b_i, \quad i = 1, \dots, m.$ (7)

In this rank-restricted SDP the problem variable X is composed as follows,

$$X \in \mathbb{R}^{k \times p} \triangleq [R_1 \cdots R_n \mid r_1 \cdots r_l \mid t_1 \cdots t_n]^\top$$
(8)

where each element, e.g., $R_i \in \mathbb{R}^{p \times d}$, can be considered a natural lifting of the variables in the QCQP of Problem 2 when p > d.

For each $R_i \in \mathbb{R}^{p \times d}$ variable there are $\frac{d(d+1)}{2}$ orthonormality constraints in the form of $\operatorname{tr}(A_i R_i^{\top} R_i) = b_i$. E.g., for d = 2the constraint $R_i^{\top} R_i = I_d$ can be defined by the following pairs (A_{jR_i}, b_j) :

$$A_{1R_{i}} = \begin{bmatrix} 1 & 0 \\ 0 & 0 \end{bmatrix} \qquad b_{1} = 1$$

$$A_{2R_{i}} = \begin{bmatrix} 0 & 1/2 \\ 1/2 & 0 \end{bmatrix} \qquad b_{2} = 0$$

$$A_{3R_{i}} = \begin{bmatrix} 0 & 0 \\ 0 & 1 \end{bmatrix} \qquad b_{3} = 1.$$

Similarly, the unit-norm constraint for a single r_{ij} can be expressed as $\operatorname{tr}(A_{r_{ij}}r_{ij}^{\top}r_{ij}) = 1$, where $A_{r_{ij}} = [1]$. As these constraints all act on a single variable each, to

As these constraints all act on a single variable each, to embed them into the full state space $\mathbb{R}^{k \times k}$ they are simply placed at the block-diagonal location corresponding to the variable they constrain. We outline these constraints in more detail in Appendix C.

In the Burer-Monteiro factorization, p constrains the rank of the solution to Problem 4, as $\operatorname{rank}(X) = \operatorname{rank}(XX^{\top}) \leq p$. Indeed, the rank-restricted SDP of Problem 4 is equivalent to the QCQP of Problem 2 when p = d. It follows that incrementing p provides an interpretable means of relaxing Problem 4 by increasing the allowable rank of the solution.

This relaxation methodology is key to our approach. We often need to relax the problem to escape local minima of the rank-restricted SDP but we can typically find solutions to the SDP of Problem 3 at relaxations $p \ll k$.

B. Problem 4 as Riemannian Optimization

The feasible set of the rank-restricted SDP in Problem 4 can be described as a product of Riemannian manifolds.

We have established that the constraints of Problem 4 are equivalent to $R_i^{\top}R_i = I_d$ for all $R_i \in \mathbb{R}^{p \times d}$ and $||r_{ij}||_2^2 = 1$ for all $r_{ij} \in \mathbb{R}^p$. The orthonormal constraint, $R_i^{\top}R_i = I_d$ is equivalent to the Stiefel manifold St(p, d) [10]. Similarly, the unit-norm constraints, $||r_{ij}||_2^2 = 1$, are equivalent to S^{p-1} , the unit-sphere in \mathbb{R}^p . Thus the feasible set of Problem 4 can be expressed as the product of Riemannian manifolds for any p.

Recognizing this Riemannian structure to our problem (i) allows us to apply mature Riemannian optimization techniques to solve the rank-restricted SDPs and (ii) provides insights into the smoothness of the underlying constraints which will prove useful in our certification methodology. We describe the corresponding Riemannian optimization problem in Problem 5. We emphasize that Problem 5 is exactly the rank-restricted SDP of Problem 4, reformatted to explicitly state that the feasible set of Problem 4 is a product of Riemannian manifolds.

Problem 5 (Problem 4 as Riemannian optimization). Given the measurements of Problem 1, find the variables, $\{R_i, t_i\}_{i=1}^n \cup \{r_{ij}\}_{(i,j)\in\mathcal{E}_r}$, which solve:

$$\min_{\substack{R_i \in St(p,d) \\ t_i \in \mathbb{R}^p \\ r_{ij} \in S^{p-1}}} \sum_{\substack{(i,j) \in \mathcal{E}_p \\ k_{ij} \mid R_j - R_i \tilde{R}_{ij} \mid \|_F^2 \\ + \sum_{\substack{(i,j) \in \mathcal{E}_p \\ (i,j) \in \mathcal{E}_r}} \tau_{ij} \left\| t_j - t_i - R_i \tilde{t}_{ij} \right\|_2^2 , \qquad (9)$$

$$+ \sum_{\substack{(i,j) \in \mathcal{E}_r \\ \sigma_{ij}^2}} \frac{1}{\sigma_{ij}^2} \left\| t_j - t_i - \tilde{r}_{ij} r_{ij} \right\|_2^2$$

where S^{p-1} is the unit-sphere in \mathbb{R}^p .

V. CERTIFYING RANK-RESTRICTED SDP SOLUTIONS

In this section we demonstrate how previous results in certifiable estimation [22] can be applied to the rank-restricted SDP (Problem 4) to determine whether a candidate solution X^* is globally optimal.

This globally optimality test centers around the *certificate* matrix S, which is formed from the data matrix Q, the constraint matrices A_i , and their corresponding Lagrange multipliers λ_i at a KKT point:

$$S \triangleq Q + \sum_{i=1}^{m} \lambda_i A_i.$$
⁽¹⁰⁾

If, given a KKT point X^* of Problem 4, we obtain an S which is positive semidefinite, then X^* solves both Problem 3 and Problem 4. This is because if $S \succeq 0$ then $Z = XX^{\top}$ is a KKT point of the SDP of Problem 3 and thus must be optimal. Critically, our approach to obtaining S requires that the linear independence constraint qualification (LICQ) is satisfied. In the following subsections we discuss the LICQ, prove it is satisfied for our problem, and then describe our algorithm for performing certification.

A. The Linear Independence Constraint Qualification

The certificate matrix we devise is a function of the Lagrange multipliers λ at a given solution point X^* . However, to guarantee a unique set of Lagrange multipliers the LICQ must be satisfied [82]. Without a unique set of Lagrange multipliers, the optimality condition becomes a test for whether there exist *some* valid Lagrange multipliers which generate a $S \succeq 0$. This thus becomes a SDP feasibility problem of the same dimension as our original SDP (Problem 3) and thus is computationally intractable for desired RA-SLAM problem sizes.

The LICQ requires that the gradients of the constraints are linearly independent. For Problem 4, the LICQ is equivalent to linear independence of $\{\nabla_X \operatorname{tr}(A_i X X^{\top}), i = 1, \dots, m\}$ evaluated at $X = X^*$. This condition is equivalent to the following *adjoint constraint Jacobian*,

$$K \in \mathbb{R}^{(kp) \times m} \triangleq \left[\operatorname{vec}(A_1 X^*) \mid \dots \mid \operatorname{vec}(A_m X^*) \right]$$
(11)

having full column rank, where $\operatorname{vec}(\cdot)$ is the row-wise vectorization operator.

B. Problem 4 satisfies the LICQ

We prove that the LICQ is satisfied for all feasible points of Problem 4. Our proof utilizes the fact that the constraints of Problem 4 are defining functions of the embedded submanifolds: St(p, d) and S^{p-1} [83, Chapter 7].

Theorem 1. The LICQ is satisfied for all feasible points of Problem 4.

Proof: Recall that the constraints of Problem 4 have blockdiagonal sparsity patterns. Each constraint only accesses a single variable, R_i or r_{ij} . As a result, there should be an ordering of constraints and variables which results in a blockdiagonal adjoint constraint Jacobian.

Without loss of generality, we define an ordering over the constraints. First group the constraints by their associated variable. We define $\{A_{R_i}\}$ as the $\frac{d(d+1)}{2}$ constraints associated with R_i and $\{A_{r_{ij}}\}$ as the single constraint associated with r_{ij} . The ordering within each group is arbitrary. Furthermore, order these groups by the order of the associated variables as seen in Eq. (8).

Given this constraint ordering and the variable ordering of Eq. (8), the adjoint constraint Jacobian of Eq. (11) takes a block-diagonal form. The first *n* blocks are of shape $(dp \times \frac{d(d+1)}{2})$. These blocks are the entries associated with the constraints $R_i^{\top} R_i = I_d$. The remaining *l* blocks are $(p \times 1)$ and are the entries associated with the constraints $||r_{ij}||_2^2 = 1$.

As the adjoint constraint Jacobian is block-diagonal, it is sufficient to show that each block has full column rank. This can be done by recognizing that the original constraints are defining functions of St(p, d) and the unit-sphere in \mathbb{R}^p and that each block is the Jacobian of a single defining function.

By definition, the Jacobian of the defining function of an embedded submanifold is full rank at any point on the submanifold [83, Definition 3.10]. At any feasible point of Problem 4 each low-dimensional variable (e.g., R_i) is satisfying its defining function and thus is on its corresponding submanifold. Therefore, at any feasible point, each block of the adjoint constraint Jacobian K is full rank. Thus, at any feasible point the adjoint constraint Jacobian has full column rank and the LICQ is satisfied.

C. Performing Certification

In this section we demonstrate how solution certification is reduced to three steps: (i) solving a single linear least-squares problem, (ii) matrix addition, and (iii) evaluating positive semidefiniteness of a real, symmetric matrix. All matrices in these computations are sparse, enabling efficient computation.

Computing Lagrange Multipliers: As the Lagrange multipliers are a function of the specific solution point evaluated, they must be computed for each candidate solution. By the stationarity condition of the KKT conditions, we determine the Lagrange multipliers via linear least-squares. For any stationary point, the partial derivative of the Lagrangian with respect to the problem variable is zero [84, Theorem 12.1]. Gathering the Lagrange multipliers as a vector, $\lambda \in \mathbb{R}^m \triangleq [\lambda_1, \dots, \lambda_m]$,

Algorithm 1 Certify Optimality of a Candidate Solution, X^*

Input: the solution to certify $X^* \in \mathbb{R}^{k \times p}$, positive semidefinite tolerance parameter $\beta \in \mathbb{R}_{++}$ **Output:** whether X^* is a low-rank solution to Problem 3 **Require:** X^* is locally optimal **function** CERTIFY (X^*, β) $\lambda \leftarrow$ solve the linear system of Eq. (15) $S \leftarrow Q + \sum_{i=1}^{m} \lambda_i A_i$ **try** Cholesky $(S + \beta I)$ **return** certified = True **catch** $S + \beta I$ not positive definite



the partial derivative of the Lagrangian of Problem 4 is

$$\partial_X \mathcal{L}(X,\lambda) = \partial_X \operatorname{tr}(QXX^{\top}) + \partial_X \sum_{i=1}^m (\operatorname{tr}(A_i X X^{\top}) - b_i)\lambda_i = 2QX + 2(\sum_{i=1}^m \lambda_i A_i)X.$$
(12)

It follows from Eq. (12) that the first-order stationarity condition of Problem 4 is,

$$QX^{*} + (\sum_{i=1}^{m} \lambda_{i} A_{i})X^{*} = \mathbf{0},$$
(13)

where $X^* \in \mathbb{R}^{k \times p}$ is a stationary point of Problem 4 and 0 is the zero matrix.

Observe that Eq. (13) is linear with respect to the Lagrange multipliers. We rearrange Eq. (13) to arrive at

$$\sum_{i=1}^{m} (A_i X^*) \lambda_i = -Q X^*.$$
 (14)

By vectorizing each side of Eq. (14) we arrive at

$$K\lambda = -\operatorname{vec}(QX^*) \tag{15}$$

where K is the adjoint constraint Jacobian of Eq. (11). Thus, the Lagrange multipliers λ may be estimated by solving the linear system of Eq. (15). As the adjoint constraint Jacobian is full rank (Theorem 1), the Lagrange multipliers are uniquely determined.

Building S and Evaluating Optimality: Given the Lagrange multipliers and constraints, (λ_i, A_i) , the certificate matrix can be formed as in Eq. (10): $S \triangleq Q + \sum_{i=1}^{m} \lambda_i A_i$.

By [22, Theorem 4], if $S \succeq 0$, the candidate solution X^* is globally optimal. For this problem, the most efficient means of checking $S \succeq 0$ is by attempting to Cholesky factorize $S + \beta I$, where $0 < \beta \ll 1$. Existence of a factorization ($M = LL^{\top}$) is sufficient proof of positive semidefiniteness of M and all positive definite matrices admit a Cholesky factorization. We can thus interpret β as a numerical tolerance parameter for the positive semidefiniteness of S. We summarize this certification scheme in Algorithm 1. **Input:** an initial estimate of a Problem 3 solution $X_0 \in \mathbb{R}^{k \times p}$ **Output:** a final estimate X^* , the lower-bound obtained by solving Problem 3 f_{sdp} , and the final objective value f_{cora}

function $CORA(X_0)$ $\beta \leftarrow 10^{-5}$ $X^* \leftarrow X_0$ certified \leftarrow certify (X^*, β) while not certified do // lift X^* by appending a column // of zeros and performing saddle escape $X^* \leftarrow \text{SaddleEscape}(\begin{bmatrix} X^* & 0 \end{bmatrix})$ $X^*, f_{sdp} \leftarrow \operatorname{RiemannianOpt}(X^*, Q) \triangleright \operatorname{Problem} 5$ certified \leftarrow certify (X^*, β) ▷ Algorithm 1 end // project the SDP solution to the feasible set and refine $X^* \leftarrow \operatorname{ProjectSolution}(X^*, d)$ ▷ Algorithm 3 $X^*, f_{cora} \leftarrow \operatorname{RiemannianOpt}(X^*, Q)$

return X*

VI. CERTIFIABLY CORRECT ESTIMATION

In this section we describe our approach to certifiably correct estimation. We demonstrate that the rank-restricted SDP of Problem 4 can be solved via Riemannian optimization, enabling use of the Riemannian Staircase methodology. We then describe the Riemannian Staircase as applied to Problem 4 and discuss how we use the Riemannian Staircase estimate to extract an estimate to the MAP problem (Problem 1).

A. The Riemannian Staircase

The Riemannian Staircase approach we use follows the general methodology outlined in [14, Algorithm 1] with slight alterations. Specifically, Riemannian optimization is performed at a given level of relaxation, as determined by p. If the estimate X^* is found to be optimal (Algorithm 1) then the algorithm returns the certified solution. If X^* is not certified as optimal, p is incremented and the previous estimate is used to initialize the relaxed problem. This process continues until a certifiably optimal solution is found³.

Critically, when incrementing p the estimate will be a firstorder stationary point if lifted by appending a column of zeros to X^* . We use a saddle escape technique which computes a second-order descent direction from the negative eigenspace of S to perturb the solution off the stationary point [14], [22].

The primary differences between our approach and [14, Algorithm 1] are that the previous work used rank-deficiency of the estimate to certify the solution. Our certification scheme allows for us to certify solutions which are not rank-deficient, permitting computational advantages as we can certify solutions at lower levels of relaxation. Additionally, we use a specialized eigensolver which allows us to compute the saddle **Input:** a feasible point to Problem 4, X^* , in the form of $X^* = [R_1^* | \cdots | R_n^* | r_1^* | \cdots | r_l^* | t_1 \dots t_n]^\top$ and the dimension to project to d

Output: a feasible point to Problem 1, X^{proj}

 $\begin{aligned} & \textbf{function ProjectSolution}(X^*, d) \\ & [U_d, S_d, V_d^\top] \leftarrow \text{svd}(X^*) \quad \triangleright \text{ thin SVD [86, Sec. 2.5.3]} \\ & X \leftarrow S_d V_d^\top \in \mathbb{R}^{d \times dn} \\ & \textbf{for } i \in \{1, \dots, n\} \textbf{ do} \\ & \text{ // project to SO(d) via SVD (e.g., [10, Sec. 4.2])} \\ & R_i^{\text{proj}} \leftarrow \text{ProjectToSO}(R_i) \\ & t_i^{\text{proj}} \leftarrow t_i \\ & \textbf{for } i \in \{1, \dots, l\} \textbf{ do} \\ & r_i^{\text{proj}} \leftarrow \frac{r_i}{\|r_i\|_2} \qquad \triangleright \text{ normalize} \\ & X^{\text{proj}} \leftarrow [R_1^{\text{proj}} \cdots R_n^{\text{proj}} \mid r_1^{\text{proj}} \cdots r_l^{\text{proj}} \mid t_1^{\text{proj}} \cdots t_n^{\text{proj}}] \\ & \textbf{return } X^{\text{proj}} \end{aligned}$

escape direction typically 1-2 orders of magnitude faster than standard eigensolvers [85].

In our implementation of the Riemannian Staircase we use the Riemannian Trust-Region (RTR) method [87]. Inner iterations of the RTR method solve a trust-region subproblem via a conjugate gradient method. The computational efficiency of RTR can be highly dependent on the conditioning of this subproblem. A key to efficient RTR is to ensure good subproblem conditioning with the use of a preconditioner, a linear, symmetric, positive definite operator which seeks to approximate the inverse of the *Riemannian Hessian* of the objective function.

Previous works [10], [36], [59] found the data matrix Q to closely approximate the Riemannian Hessian. This is theoretically justified by the fact that the Riemannian Hessian is closely related to the certificate matrix $S = Q + \sum \lambda_i A_i$ [36, Appendix B.4.2]. As such, the inverse of a regularized version of the data matrix $(Q + \mu I)^{-1}$ serves as an effective preconditioner. This is the approach we take in our implementation, in which we cache a Cholesky factorization of $Q + \mu I$ at the beginning of the optimization and use it to efficiently apply the preconditioner. In practice, μ is chosen to ensure that the preconditioner is well-conditioned (typically with a condition number of less than 10^6).

We verified the efficacy of this preconditioner by comparison to a range of other common preconditioners based on Q, including the Jacobi, block-Jacobi, and incomplete Cholesky preconditioners. In all cases, the regularized Cholesky preconditioner was found to result in the fastest convergence of the RTR method. The regularized Cholesky preconditioner and other preconditioners are available in our open-source implementation.

B. Certifiably Correct Estimation

We have now established: a certification scheme, means for lifting the Problem 4 to higher dimensions, and how to represent each lifted relaxation of Problem 4 as a Riemannian optimization problem. We combine these three contributions to

³There are known bounds on the required p to guarantee such that every second-order critical point of Problem 4 is globally optimal for Problem 3 [15], [58]. In practice, these bounds are often well above the level of relaxation required to obtain an optimal solution to Problem 3.

construct an initialization-independent approach to certifiably correct RA-SLAM (CORA), as outlined in Algorithm 2.

Given an initial estimate X_0 our Riemannian Staircase approach is applied to obtain a symmetric factor X^* for a solution of Problem 3. This SDP solution is projected to the feasible set of the original problem (Problem 1) and the projected solution is refined with local Riemannian optimization.

This refinement is done, as the SDP solution is not guaranteed to be rank d. If the solution were rank d then (i) the projected solution would correspond exactly to a minimizer of the original MAP problem (Problem 1) and (ii) the relaxation would be tight. There are a number of reasons why the obtained solution may not be rank d, including practical (e.g., the SDP solution obtained is only an approximate solution due to numerical precision) and theoretical (e.g., no rank dsolution to the SDP exists or the SDP has multiple solutions, only some of which are rank d). However, even if the projected SDP solution is not a minimizer of the MAP problem, the refinement step can result in a solution to the MAP problem. In this sense, the SDP is a convex relaxation which is capable of exactly solving the MAP problem and, thus, certifying global optimality of the MAP solution. When the SDP does not exactly solve the MAP problem, it still provides a principled initialization for the MAP problem.

Additionally, by obtaining a certifiably optimal solution to the SDP (Problem 3) we also establish a lower-bound on the optimal value of Problem 1. This lower-bound both provides a means of certification, and an upper-bound on suboptimality should the SDP relaxation not be tight.

VII. EXPERIMENTS

CORA was evaluated through a variety of real-world and simulated RA-SLAM experiments. Two classes of experiments were performed:

- On a series of real-world RA-SLAM problems CORA was compared against a state-of-the-art local optimizer typically used in RA-SLAM [88]. These tests aimed to understand CORA's ability to obtain high-quality solutions on realistic scenarios, as measured by rotational and translational errors in the estimated poses. These RA-SLAM scenarios span a range of platforms, team sizes, and sensor modalities, as described in Table I. Results are summarized in Tables II to IV and Fig. 4. Visualizations of the estimated trajectories are in Appendix A. (Section VII-A)
- 2) A series of simulated problems were constructed with parameter sweeps of: the number of robots, the number of landmarks, and the density of inter-robot range measurements. These tests were performed both with and without inter-robot relative pose measurements. The aim was to empirically evaluate the the tightness of the SDP relaxation (Problem 3) with respect to common parameters of RA-SLAM problems. (Section VII-B)

We have attempted to present a descriptive, yet concise, picture of CORA through these experiments. However, we recognize that future users may hope to understand other aspects of CORA or study CORA's performance on a specific



Fig. 3. **Drone experiment equipment:** The hexcopter and ground-station used in our drone experiment.

problem class. CORA, the experimental data for all of these problems, tools to visualize and explore the data, and the tools to generate the simulated problems are available at https://github.com/MarineRoboticsGroup/cora.

A. Real-world Evaluation

We compare the trajectories obtained by CORA on a series of real-world RA-SLAM scenarios. The 3D aerial drone scenario is a new dataset that was collected in the course of this work and is described in Section VII-A1. The remaining scenarios are taken from the literature [23], [89], [90]. We summarize the experiments in Table I.

Trajectories are evaluated by comparison to ground truth. The translational and rotational errors between the estimated and ground truth trajectories are computed by evo [91].

For each scenario, we compare the trajectory obtained by CORA to a variety of baselines. Each baseline uses the GTSAM Levenberg-Marquardt (LM) optimizer [88] to refine a given initialization. As initialization requirements differ in the single- and multi-robot cases due to the need to estimate the relative pose between robots, we consider additional initialization strategies for the multi-robot case. The strategies we compare against represent a range of realistic initialization approaches, depending on the information available to the user. In all cases, CORA was initialized randomly to demonstrate its initialization-independence.

The *single-robot* initialization strategies are: (i) SCORE, a state-of-the-art initialization strategy for RA-SLAM [80], (ii) ground-truth landmark positions (GT), and (iii) random landmark positions (R). In cases (ii) and (iii), the first poses are taken as ground truth and following poses are initialized via odometry.

In the *multi-robot* case, we consider the following initialization strategies: (i) SCORE, (ii) ground-truth starting poses and landmark positions (GT-GT), (iii) ground-truth starting poses and random landmark positions (GT-R), (iv) random starting poses and ground-truth landmark positions (R-GT), and (v) random starting poses and random landmark positions (R-R). In cases (ii) - (v), for each robot, every pose after the first is initialized via odometry. SCORE was not used for the MR.CLAM experiments, as it did not appropriately scale to the large problem size of two of the MR.CLAM sessions.

The corresponding error metrics are shown in Tables II to IV and plotted in Fig. 4. These results are discussed in Section VII-A3. We present visualizations of the estimated trajectories in Appendix A in Figs. 6 to 8.

TABLE I

OVERVIEW OF REAL-WORLD EXPERIMENTS: THE REAL-WORLD SCENARIOS USED TO EVALUATE CORA. WE DESCRIBE THE NUMBER OF ROBOTS AND LANDMARKS, THE ODOMETRY AND RANGING SENSORS USED, AND A REFERENCE FOR FURTHER DETAILS.

Scenario	# Robots	# Landmarks	Odometry	Ranging	Reference
3D Aerial Drone	1	1	Visual	UWB	Section VII-A1
2D Ground Vehicle (Plaza)	1	4	Inertial + Wheel	UWB	[23]
2D Ground Vehicles (TIERS)	4	1	Visual	UWB	[89]
2D Ground Vehicles (MR.CLAM)	5	15	Open-Loop Wheel	Visual (Fiducials)	[90]

TABLE II

Real-world, single-robot results: The error of the trajectories estimated by CORA and GTSAM on single-robot real-world datasets. The initialization column indicates how the optimization was initialized, with options being: SCORE [80], ground-truth landmark positions (GT), or random landmark positions (R). For GTSAM (GT) and GTSAM (R) poses were initialized via odometry.

	Initialization		3D Aerial Drone		Plaza 1 [23]		Plaza 2 [23]	
	SCORE [80]	GT Landmark Positions	Rot. RMSE (deg) ↓	Tran. RMSE (m) ↓	Rot. RMSE (deg) ↓	Tran. RMSE (m) ↓	Rot. RMSE (deg) ↓	$\begin{array}{c} \text{Tran.} \\ \text{RMSE} (m) \\ \downarrow \end{array}$
CORA (Ours) GTSAM (SCORE)	.(7.96 4.95	0.54 0.70	1.40 1.05	0.29 0.25	1.58 9.04	0.27 0.31
GTSAM (GT) GTSAM (R)	v	\checkmark	53.44 78.76	1.84 3.54	1.05 1.05 15.97	0.25 0.25 32.40	9.04 9.04 9.04	0.31 0.32

TABLE III

TIERS DATA SET (MULTI-ROBOT RESULTS): THE ERROR OF THE TRAJECTORIES ESTIMATED BY CORA AND GTSAM ON THE TIERS DATASET [89]. THE INITIALIZATION COLUMN INDICATES HOW THE OPTIMIZATION WAS INITIALIZED. IN ADDITION TO SCORE [80], OPTIONS VARIED BY WHETHER THE STARTING POSES OF EACH ROBOT AND LANDMARK POSITION WERE TREATED AS KNOWNS. IF KNOWN, THE STARTING POSE AND/OR LANDMARK POSITION WAS INITIALIZED AT THE GROUND TRUTH POSITION. OTHERWISE, THE STARTING POSE AND/OR LANDMARK POSITION WAS INITIALIZED RANDOMLY. ALL SUBSEQUENT POSES WERE INITIALIZED VIA ODOMETRY.

		Initializatio	TIERS [89]		
	SCORE [80]	GT Starting Pose	GT Landmark Position	Rot. RMSE (deg) \downarrow	Tran. RMSE (m) \downarrow
CORA (Ours) GTSAM (SCORE) GTSAM (GT-GT) GTSAM (GT-R) GTSAM (R-R)	V	√ √	\checkmark	2.29 88.90 2.29 2.29 104.98	0.04 6.54 0.04 0.04 10.93
GTSAM (R-R) GTSAM (R-GT)			\checkmark	106.91	9.51

1) Drone Experiments: We present experiments performed ourselves with a hexcopter drone, equipped with six Nooploop ultra-wideband (UWB) radios and an Intel RealSense D435i camera, and a static ground station with four Nooploop UWB radios (Fig. 3). The UWB sensors were used for two-way time-of-flight range estimation. Ground truth for the drone and ground station were obtained from a motion capture system.

Odometry measurements were extracted from camera images via Kimera-VIO [92]. The drone was flown in two rectangular paths over a 10 meter by 10 meter area at a constant height. A single range measurement between the drone and ground-station was extracted at 10 Hz by averaging over all measurements obtained between the drone and ground-station since the previous measurement. Analysis of this measurement extraction approach showed that the resulting measurements were accurate measurements of the range between the center of the drone and the center of the ground-station.

2) *Real World Datasets:* In addition to the drone data set collected, we evaluated CORA on an additional three real-world datasets, comprising five separate scenarios. These data sets were collected by others [23], [89], [90]; an overview of the data sets is provided in Table I.

From the Plaza data set [23], we used the Plaza 1 and 2 scenarios in which an autonomous lawnmower obtained odometry from wheel encoders and a gyroscope and range measurements to four UWB sensors placed in the environment. The Plaza 1 scenario drove a standard 'lawnmower' path that balances left and right turns. The Plaza 2 scenario consistently turned in the same direction, to demonstrate drift in heading estimates that can occur in practice.

The TIERS data set [89] consists of five robots equipped with stereo cameras for visual odometry and UWB sensors to perform inter-robot ranging. One robot was stationary, acting as a landmark, while the other four robots moved in geometric patterns. The robots never crossed paths.

From the UTIAS MR.CLAM data set [90] we used sessions 2, 4, 6, and 7. The remaining sessions had substantial drop outs in ground truth data. This data set consisted of a team of five robots and fifteen landmarks. All robots and landmarks were equipped with barcode fiducials, and robots were equipped with cameras to obtain range and bearing measurements to the fiducials. The robots obtained odometry from open-loop wheel velocity commands. RA-SLAM scenarios were extracted from these sessions by ignoring inter-robot bearing measurements.

TABLE IV

MR.CLAM DATA SET (MULTI-ROBOT RESULTS): THE ERROR OF THE TRAJECTORIES ESTIMATED BY CORA AND GTSAM ON THE MR.CLAM DATASET [90]. THE INITIALIZATION COLUMN INDICATES HOW THE OPTIMIZATION WAS INITIALIZED. SCORE WAS NOT USED FOR THE MR.CLAM EXPERIMENTS, AS IT DID NOT APPROPRIATELY SCALE TO THE LARGE PROBLEM SIZE FOR THE MR.CLAM 2 AND 4 EXPERIMENTS. THE INITIALIZATION OPTIONS FOR GTSAM VARIED BY WHETHER THE STARTING POSES OF EACH ROBOT AND LANDMARK POSITION WERE TREATED AS KNOWNS. IF KNOWN, THE STARTING POSE AND/OR LANDMARK POSITION WAS INITIALIZED RANDOMLY. ALL SUBSEQUENT POSES WERE INITIALIZED VIA ODOMETRY. NOTABLY, FOR ALL EXPERIMENTS CORA OBTAINED THE LEAST TRANSLATIONAL AND ROTATIONAL ERROR.

	Initialization		MR.CLAM 2		MR.CLAM 4	
	GT First Pose	GT Landmark	Rot. RMSE (deg) \downarrow	Tran. RMSE (m) \downarrow	Rot. RMSE (deg) \downarrow	Tran. RMSE (m) \downarrow
CORA (Ours)			5.26	0.16	4.61	0.14
GTSAM (GT-GT)	\checkmark	\checkmark	22.85	1.19	18.43	0.91
GTSAM (GT-R)	\checkmark		22.68	1.20	20.13	1.00
GTSAM (R-R)			24.99	1.24	15.66	0.65
GTSAM (R-GT)		\checkmark	19.42	1.10	19.13	1.04

	Initialization		MR.CI	LAM 6	MR.CLAM 7	
	GT First Pose	GT Landmark	Rot. RMSE (deg) \downarrow	Tran. RMSE (m) \downarrow	Rot. RMSE (deg) \downarrow	Tran. RMSE (m) \downarrow
CORA (Ours)			6.00	0.28	6.37	0.37
GTSAM (GT-GT)	\checkmark	\checkmark	11.66	0.75	18.27	0.52
GTSAM (GT-R)	\checkmark		21.61	1.12	13.71	0.58
GTSAM (R-R)			17.41	1.16	19.70	1.07
GTSAM (R-GT)		\checkmark	20.14	1.10	25.96	1.15

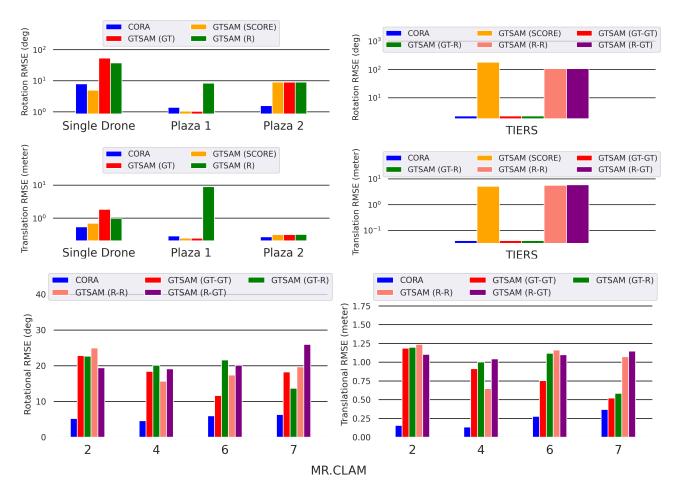


Fig. 4. **Trajectory errors across the real-world experiments.** The root-mean-square error (RMSE) of the estimated trajectories are computed, with translational and rotational components treated separately. The two plots in the upper left show the results for the single robot experiments, while the two plots in the upper right show the results for the TIERS experiments. The two plots across the bottom show the results for the MR.CLAM experiments. In each plot, the trajectory errors of CORA (blue) are compared to GTSAM with various initialization strategies (see RMSE values in Tables II to IV).

TABLE V EXPERIMENT RESULTS: COMPARISON OF CORA AND GTSAM RUN TIMES ACROSS VARIOUS DATASETS. THE ROWS PROVIDE DETAILS ON THE NUMBER OF POSES, LANDMARKS, RANGE MEASUREMENTS, AND RELATIVE POSE MEASUREMENTS FOR EACH EXPERIMENT.

	Single Drone	Plaza 2	Plaza 1	TIERS	MR.CLAM 6	MR.CLAM 7	MR.CLAM 4	MR.CLAM 2
CORA (seconds)	1.21	1.96	8.93	11.30	8.81	9.13	27.38	28.30
GTSAM (seconds)	1.73	5.05	8.57	6.74	7.05	23.23	39.93	43.53
# Poses	1754	4091	9658	9768	11274	13720	26842	31067
# Landmarks	1	4	4	1	15	15	15	15
# Range Measurements	1754	1807	3326	7789	3537	4004	6561	8392
# Relative Pose Measurements	1753	4090	9657	9764	13121	16056	32503	36465

As a result, the scenarios had range and bearing measurements between robots and landmarks, pure range measurements between robots, and robot odometry measurements. There was large variety in robot trajectories and landmark configurations across the sessions, with many trajectories crossing paths.

3) Discussion of Real-World Experiments: In all of the experiments CORA obtained a trajectory which was qualitatively correct despite being initialized with random values. This is supported by the errors shown in Fig. 4; in each case CORA obtained errors which were either lowest, or were comparable to the lowest error baseline.

In contrast to CORA, the GTSAM baselines demonstrated a strong dependence on initialization to obtain correct solutions. Notably, in the single-drone experiment, the baseline which used an initial estimate with the ground truth landmark position (GT) obtained a clearly suboptimal estimate. We believe this is due to the substantial odometry drift of the drone experiment, leading to the initialization landing in a poor local minimum. This is telling, as even having a highquality initialization on the landmark was insufficient to obtain a high-quality estimate. This hypothesis is supported by the fact that the GTSAM baseline which used SCORE (a different convex relaxation) to initialize the optimization obtained an estimate of comparable quality to CORA whereas both GTSAM baselines which used odometry-based initialization obtained dramatically worse estimates.

Furthermore, as expected, the single-robot baselines which used randomly initialized landmark positions (R) typically obtained low-quality estimates.

On the multi-robot, single-landmark TIERS data set, CORA obtained a trajectory identical to those estimated with ground truth starting poses (GT-GT and GT-R). As the TIERS data set has notably high-quality odometry, state estimation with ground truth initial poses is nearly the same as localizing the single landmark from a large number of range measurements. As suggested by the large errors obtained by the baselines which do not use ground truth initial poses, as the relative poses between different robots must be estimated entirely from the range measurements. However, CORA obtained a high-quality estimate from a random initialization, highlighting (i) its initialization-independence and (ii) ability to solve challenging RA-SLAM problems.

On the multi-robot, multi-landmark MR.CLAM data sets, CORA consistently obtained the lowest error estimates. This is particularly notable as the MR.CLAM data sets have more robots, landmarks, and poses than the other experiments. It is of particular interest that CORA outperformed the GTSAM baselines which used ground truth initial poses (GT-GT and GT-R), as these baselines are equivalent to a best-case scenario in real world use. This speaks to the importance for a method that is robust to initialization, as it is likely that the odometry drift in the MR.CLAM data sets led to unideal initializations for the GTSAM baselines, causing suboptimal estimates.

4) *Runtime:* We compare the runtime of CORA to the GT-SAM LM optimizer [88] on the real-world datasets discussed. Both solvers were run on the same machine on a single core of an i7-12800H CPU. Each solver was initialized with the same initial guess, using odometry and random landmark initialization. In multi-robot experiments the relative alignment between robot trajectories was also initialized randomly. For single-robot experiments this corresponds to the (R) initialization strategy and for multi-robot experiments this corresponds to the (R-R) initialization strategy, as previously described.

The timing results are shown in Table V, with experiments sorted by increasing number of poses. As can be seen, in the majority of experiments (5/8) CORA obtained solutions faster than GTSAM. In two experiments (Plaza 2 and MR.CLAM 7), CORA obtained solutions in less than half the time of GTSAM. Additionally, in the three experiments with the largest number of poses, CORA was consistently over 10 seconds faster than GTSAM.

Of the three experiments where GTSAM was faster, only one (TIERS) demonstrated GTSAM to be significantly faster, in which CORA took 1.7 times longer than GTSAM. In the Plaza 1 and MR.CLAM 6 experiments, CORA took 1.04 and 1.25 times longer than GTSAM, respectively.

An interesting observation is that CORA was consistently faster than GTSAM on the smallest and largest experiments, while GTSAM was faster on the medium-sized experiments. This suggests that CORA may be able to uniformly outperform GTSAM with an improved implementation or a different optimization algorithm for the Riemannian optimization problem (Problem 5).

Importantly, the runtimes presented here are for the entire CORA algorithm (Algorithm 2). This algorithm typically involves several rounds of local optimization until the SDP relaxation is solved, followed by a projection and refinement step. In contrast, the GTSAM runtime reflects only a single round of local optimization, which often leads to a suboptimal solution (e.g., see Fig. 8). Therefore, it is notable that CORA

 TABLE VI

 Parameter sweep values for simulated experiments

Parameter	Default Value	Sweep Range
Number of Robots	4	2-20
Number of Landmarks	2	0-10
Number of Ranges	500	100-2000

is competitive with, and often faster than, GTSAM. This is significant given that CORA offers numerous theoretical advantages and performs, arguably, more extensive optimization.

B. Tightness of the SDP Relaxation

We perform a series of parameter sweeps in a 2-D simulated environment to evaluate the tightness of the SDP relaxation (Problem 3) with respect to common parameters of RA-SLAM problems. As we cannot *in general* guarantee that we are obtaining an optimal solution to the MAP problem (Problem 1), we attempt to evaluate the tightness of the SDP relaxation through the optimality gap $f_{cora} - f_{sdp}$, where f_{cora} is the objective value of the final solution obtained by CORA and f_{sdp} is the objective value of the SDP solution. This optimality gap is an upper bound on the gap between the optimal solution to the MAP problem and the SDP solution and thus serves as a proxy for the tightness of the SDP relaxation. To account for differences in scale between objective values of different problems, we instead report the relative optimality gap $\frac{f_{cora} - f_{sdp}}{f_{sdp}}$. The parameter sweeps are over: the number of robots, the

The parameter sweeps are over: the number of robots, the number of landmarks, and the density of inter-robot range measurements. For each parameter value we generate 20 random instances. All measurements to landmarks are range measurements, to mimic the most common case of RA-SLAM in which landmarks are ranging beacons.

Additionally, we perform parameter sweeps both with and without inter-robot relative pose measurements (inter-robot loop closures). This allows us to understand the impact of the underlying pose-graph component on the tightness of the SDP relaxation. We motivate this study by framing the RA-SLAM problem as the combination of pose-graph optimization (estimation of nodes connected by relative pose measurements) and range-based localization (estimation of nodes connected by range measurements). As the SDP relaxation of pose-graph optimization is often tight as long as the underlying graph is connected [10], [36], one may wonder whether the SDP relaxation of RA-SLAM is tight in the case that the underlying pose-graph optimization component is connected.

We list the values of our parameter sweep in Table VI. For each parameter sweep the default value is used for all parameters except the one being swept. Each instance consisted of 4000 robot poses. Experiments with inter-robot loop closures were performed with 200 inter-robot loop closures.

We show the obtained optimality gaps in Fig. 5, which demonstrate that in the case of inter-robot loop closures the attainable relative optimality gap is consistently less than 0.2%. In the case without inter-robot loop closures, the relative optimality gap is typically less than 10%. This still suggests that the SDP relaxation is sufficiently tight to be useful, but that without inter-robot loop closures the SDP relaxation is

TABLE VII Percentage of simulated experiments with zero suboptimality. We consider the optimality gap to be zero if the relative optimality gap is less than 10^{-5} .

	% Experiments with Zero Suboptimality						
Parameter	With Loop Closures	Without Loop Closures					
Number of Robots	36.2%	0.7%					
Number of Ranges	33.3%	0.5%					
Number of Landmarks	31.0%	3.4%					

not exactly tight. These results suggest that the connectivity introduced by inter-robot loop closures plays a substantial role in the tightness of the SDP relaxation.

Furthermore, in Table VII we show the percentage of experiments with relative optimality gap less than 10^{-5} , which we consider to be within numerical tolerance of zero. As can be seen, many of the experiments with inter-robot loop closures (over 30%) had zero relative optimality gap. In contrast, only a small fraction of the experiments without inter-robot loop closures (on the order of 1%) had zero relative optimality gap. This suggests that while the proposed relaxation may be tight both with and without loop closures, the presence of loop closures can greatly strengthen the tightness of the relaxation. These observed relationships are consistent with previous theoretical and empirical results that link the tightness of similar SDP relaxations to the connectivity of the underlying graph [10], [93].

This hypothesis on the connection between the tightness of the SDP relaxation and the connectivity of the underlying pose-graph component is further supported by the parameter sweeps over the number of robots and the number of landmarks. With increasing numbers of robots, the relative optimality gap only increased in the scenario lacking interrobot loop closures. This is likely because when lacking interrobot loop closures, each additional robot adds unconstrained degrees of freedom to the underlying pose-graph.

Interestingly, the addition of landmarks had differing effects in the cases with and without inter-robot loop closures. With loop closures, the relative optimality gap appeared to increase slightly as the number of landmarks increased. Notably, all such problems with no landmarks were solved to zero suboptimality. This is likely due to the fact that the no landmark case with inter-robot loop closures is pose-graph optimization that is augmented with range measurements. I.e., when considering only relative pose measurements the measurement graph is a single connected component. The addition of range measurements serve to further refine the pose-graph. As our simulation only observed landmarks via range measurements, the addition of landmarks adds additional degrees of freedom which must be fully constrained by only range measurements. This likely leads to increased symmetry or ambiguity in the solution, which is reflected in a loosening of the SDP relaxation.

In contrast, the addition of landmarks decreased the relative optimality gap in the case without inter-robot loop closures. We hypothesize this is because the landmarks improved the underlying graph connectivity and thus helped to better constrain the relative poses of the robots.

Addition of range measurements appeared to have no dis-

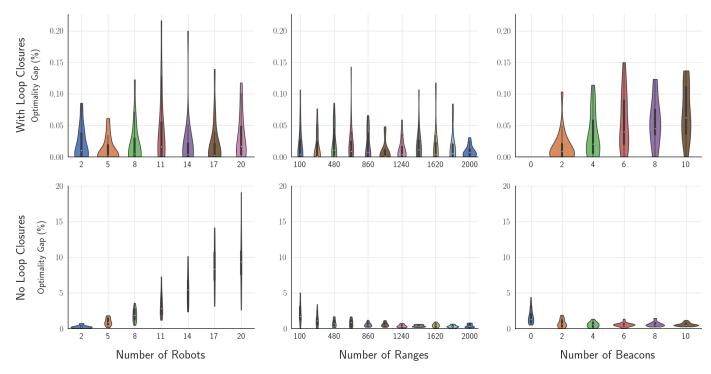


Fig. 5. Empirical evaluation of relative suboptimality gap. Note that the y-axis is in units of percent and that the scale of the upper row is two orders of magnitude less than the lower row. The relative suboptimality gap obtained by CORA on a series of simulated parameter sweeps as described in Section VII-B. Each parameter value was repeated 20 times; violin plots with strict cutoff at the minimum and maximum values are shown. (Top) the suboptimality gap for the parameter sweeps in which 200 inter-robot relative pose measurements (loop closures) were included in the problem. The case with inter-robot loop closures and no landmarks is not visible because all instances had zero relative optimality gap. (Bottom) the suboptimality gap for the parameter sweeps in which no inter-robot relative pose measurements were included.

cernable effect in the case with inter-robot loop closures. This is likely because the loop closures sufficiently constrain the relative poses of the robots. In contrast, without loop closures, the addition of range measurements appeared to tighten the relaxation and result in a decrease in the relative optimality gap. This is likely because, similar to the case of adding landmarks, the range measurements improved the graph connectivity such that increasing the number of measurements better constrained the relative poses of the robots.

We would like to emphasize that while the SDP relaxation is likely not exactly tight for many RA-SLAM problems, the experiments and results presented in this section suggest that the SDP relaxation is sufficiently tight to be useful in practice. We view the observation that the SDP relaxation is not exactly tight as a point of theoretical interest and motivation for future work, rather than as a substantial limitation.

VIII. CONCLUSION

In this work we described CORA, the first algorithm to obtain certifiably optimal RA-SLAM solutions. CORA combines two novel algorithmic capabilities for RA-SLAM, (i) a global optimality certification method and (ii) a Riemannian Staircase methodology for initialization-independent certifiably correct RA-SLAM.

We demonstrated the efficacy of CORA on a series of real-world experiments. We demonstrated that, unlike existing approaches, which often perform well but are susceptible to poor initialization and local optima, CORA is initializationindependent and consistently obtains low-error estimates. Additionally, we studied the tightness of the SDP relaxation which underlies many of CORA's capabilities. We found that under many realistic conditions the SDP relaxation is tight (i.e., the relative suboptimality gap is below 10^{-5}). Furthermore, in conditions where the SDP relaxation likely is not tight we still typically obtain relative suboptimality gaps below 10%, suggesting that the SDP relaxation is sufficiently tight to be practically useful.

Our parametric study of SDP tightness pointed to a strong relationship between the connectivity of the pose-graph component of the RA-SLAM problem and the tightness of the SDP relaxation, suggesting that a fully-connected pose-graph component has a strong effect on the tightness of the SDP relaxation. Additionally, this study suggested that in the absence of a fully-connected pose-graph component the addition of range measurements and static landmarks can substantially improve the tightness of the SDP relaxation. We view further theoretical study of these relationships as promising future work. Other interesting future directions in certifiable RA-SLAM include: inclusion of redundant constraints and their effect on the tightness of the SDP relaxation (similar to e.g., [38], [94], [95]), alternative sensor noise models (e.g., [38], [96]), and distributed algorithms (e.g., [36]).

Disclaimer: This document does not necessarily reflect the views of any supporting funding agencies.⁴

⁴ This report was prepared as an account of work sponsored by an agency of the United States Government. Neither the United States Government nor any agency thereof, nor any of their employees, makes any warranty, express or implied, or assumes any legal liability or responsibility for the accuracy, completeness, or usefulness of any information, apparatus, product, or process disclosed, or represents that its use would not infringe privately owned rights. Reference herein to any specific commercial product, process, or service by trade name, trademark, manufacturer, or otherwise does not necessarily constitute or imply its endorsement, recommendation, or favoring by the United States Government or any agency thereof. The views and opinions of authors expressed herein do not necessarily state or reflect those of the United States Government

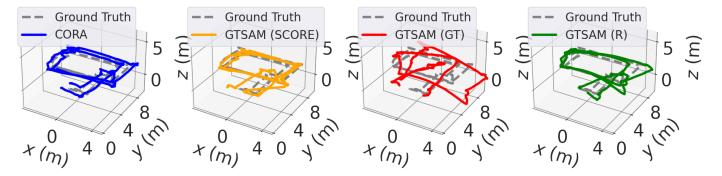


Fig. 6. Estimated Drone Trajectories: the trajectory estimates obtained from the drone experiment, with the ground truth shown (grey). It is seen that CORA (blue) obtains a qualitatively more correct trajectory than any of the baseline methods. This is supported by the error statistics shown in Table II.

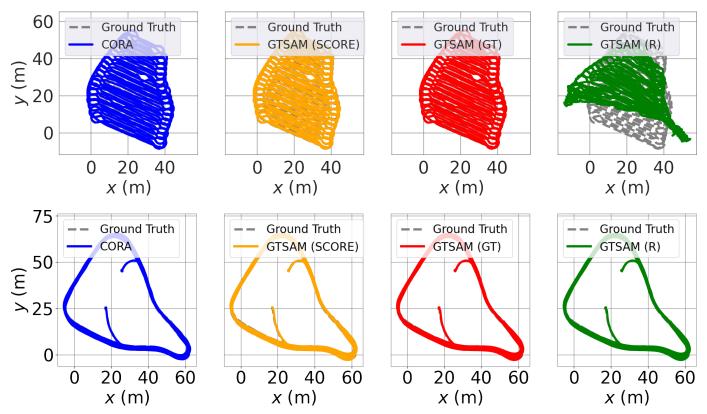


Fig. 7. Estimated Plaza Trajectories: the trajectory estimates obtained from the Plaza 1 (Top) and Plaza 2 (Bottom) data sets. The ground truth is shown in grey. CORA with a random initialization (blue) obtains an estimate which is qualitatively similar to the GTSAM estimates initialized with SCORE (yellow) and ground truth landmark positions (red). The GTSAM estimate initialized with random landmark positions (green) was clearly suboptimal for the Plaza 1 data set, did appear to converge to the correct solution for the Plaza 2 data set.

APPENDIX A VISUALIZATION OF REAL-WORLD TRAJECTORIES

APPENDIX B Form of the data matrix, Q

In Figs. 6 to 8 we provide visualizations of the estimated trajectories from all real-world experiments except for the MR.CLAM data set, which has trajectories that are difficult to qualitatively evaluate due to substantial trajectory overlap. As can be seen, and is described in the main text, the trajectories estimated by CORA are highly accurate.

In general, both CORA and GTSAM are capable of obtaining high-quality estimates. However, there are several cases where GTSAM fails to obtain a high-quality estimate, despite reasonable initializations. These are the scenarios in which CORA provides practical advantage, as CORA does not depend on the quality of the initialization. Q is a sparse, real, symmetric, positive-semidefinite matrix which encodes the cost of the RA-SLAM problem. We describe Q as the summation of the relative-pose cost terms (Q_p) with the range cost terms (Q_r) , i.e.,

$$Q \triangleq Q_p + Q_r \tag{16}$$

$$Q_p \triangleq \begin{bmatrix} L(G^{\rho}) + \Sigma & 0 & V \\ 0 & 0 & 0 \\ \tilde{V}^{\top} & 0 & L(C^{\tau}) \end{bmatrix}$$
(17)

$$Q_r \triangleq \begin{bmatrix} 0 & 0 & 0 \\ 0 & W\tilde{D}^2 & \tilde{D}WC \\ 0 & C^\top W\tilde{D} & C^\top WC \end{bmatrix},$$
(18)

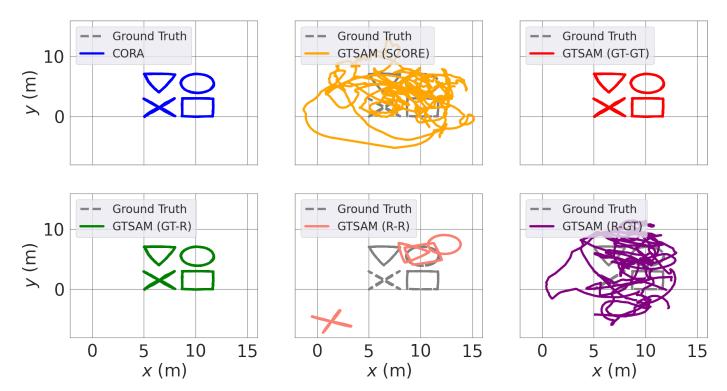


Fig. 8. Estimated TIERS Trajectories: the trajectory estimates obtained from the TIERS dataset [89]. The ground truth is shown in grey. CORA obtains a qualitatively correct result which is the same as the baselines in which the solution is initialized by ground truth starting poses (GT-GT and GT-R). In constrast, the remaining baselines (SCORE, R-R, and R-GT) obtained clearly sub-optimal solutions. These results suggest the fragility of existing methods in which the initial poses are not known, and the value of the initialization-independent results from CORA.

where the first block column/row is size dn and corresponds to the rotational variables R_i , the second block column/row is size l and corresponds to the auxiliary distance variables r_{ij} , and the last block column/row is size n and corresponds to the translational states t_i .

The block matrices which make up Q_p are the same matrices defined in [10], which connect the estimation problem to the underlying graphical structure. Similarly, the block matrices which form Q_r are identical to the matrices defined in [62] and also draw on the graphical structure of the underlying inference problem.

APPENDIX C

DEFINING THE CONSTRAINTS, A_i

We define the constraints $tr(A_i X X^{\top}) = b_i$ which arise in the SDP (Problem 3) and rank-restricted SDP (Problem 4) problems. Each constraint is defined by a matrix-scalar pair, (A_i, b_i) , where $A_i \in \mathbb{R}^{k \times k}$ is a real, symmetric matrix and $b_i \in \mathbb{R}$ is a scalar.

The constraints can be sorted as either orthonormality constraints, $R_i^{\top}R_i = I_d$, or unit-norm constraints, $||r_{ij}||_2^2 = 1$. As described in Section IV-A, each orthonormality constraint is $\frac{d(d+1)}{2}$ constraints in the form of $\operatorname{tr}(A_i X X^{\top}) = b_i$ and each unit-norm constraint is a single constraint in the same form.

Each constraint A_i is has a block-diagonal sparsity pattern and is nonzero only in the block entry corresponding to the variable it constrains.

Orthonormality Constraints

As they correspond to R_i variables, the orthonormality constraints occupy the upper-left n $(d \times d)$ block-diagonal entries of the constraint matrices. As $R_i^{\top}R_i$ is symmetric, it suffices to explicitly constrain only the upper-triangular entries of $R_i^{\top}R_i$. The constraint $A_{j,k,l}$ denotes the constraint corresponding to the (k,l) entry of $R_j^{\top}R_j$. We can write $A_{j,k,l}$ as

$$A_{j,k,l} \triangleq \begin{bmatrix} 0 \\ \vdots \\ \vdots \\ \overline{A}_{j,k,l} \\ \vdots \\ \vdots \\ 0 \end{bmatrix}$$
(19)

where $\overline{A}_{j,k,l}$ is in the *j*th $(d \times d)$ block-diagonal entry.

In the case that $k \neq l$, the (p,q) entry of $\overline{A}_{j,k,l}$ is defined as:

$$\overline{A}_{j,k,l}(p,q) \triangleq \begin{cases} 1/2 & \text{if } (p,q) = (k,l) \\ 1/2 & \text{if } (p,q) = (l,k) \\ 0 & \text{otherwise} \end{cases}$$
(20)

with corresponding scalar $b_{j,k,l} = 0$.

In the case that k = l, the (p,q) entry of $\overline{A}_{j,k,l}$ is defined as:

$$\overline{A}_{j,k,l}(p,q) \triangleq \begin{cases} 1 & \text{if } (p,q) = (k,k) \\ 0 & \text{otherwise} \end{cases}$$
(21)

with corresponding scalar $b_{i,k,l} = 1$.

Unit-Norm Constraints

The unit-norm constraints exist in the l diagonal entries following the first n ($d \times d$) block-diagonal entries. We number the r_{ij} variables in the order they appear as: r_1 , r_2 , etcetera. The constraint A_{r_l} corresponding the lth distance variable, r_l is defined as:

$$A_{r_{ij}} \triangleq \text{diag}(0_{dn}, 0_{l-1}, 1, 0_{k-(l+dn+1)}) \in \mathbb{R}^{k \times k}$$
(22)

where 0_v indicates a vector of v zeros, diag (\cdot) indicates the mapping from a vector to a diagonal matrix, and $k \triangleq (d + 1)n + l$ is the height of the matrix X.

APPENDIX D

SDP RELAXATION FROM A QCQP (SHOR'S RELAXATION)

For completeness, we briefly derive the SDP relaxation we use (Problem 3) from the QCQP (Problem 2). The relaxation we use is known as Shor's relaxation [13] and is a well-known relaxation for QCQPs. Our derivation performs a variable substitution to convert the QCQP to a (non-convex) SDP, where a rank constraint is the source of non-convexity. To obtain a convex SDP, the rank constraint is removed.

We begin by recognizing that the rank d formulation of the Burer-Monteiro problem (Problem 4) is exactly equivalent to the QCQP problem (Problem 2). In this case, the variables are combined into a single matrix X with the block structure

$$X \in \mathbb{R}^{k \times d} \triangleq [R_1 \cdots R_n \mid r_1 \cdots r_l \mid t_1 \cdots t_n]^\top$$

With the data matrix Q defined in Appendix **B** and the constraint pairs (A_i, b_i) defined in Appendix **C**, it can be readily shown that the QCQP can be expressed as

$$\min_{X \in \mathbb{R}^{k \times d}} \operatorname{tr}(QXX^{\top})$$

subject to $\operatorname{tr}(A_iXX^{\top}) = b_i, \quad i = 1, \dots, m.$

Now, recognize that the matrix outer product XX^{\top} implicitly constructs a positive semidefinite matrix that has rank at most d. We can perform the substitution $XX^{\top} = Z$ with $Z \succeq 0$ and rank $(Z) \leq d$ to arrive at the equivalent non-convex problem

$$\min_{\substack{Z \in \mathbb{R}^{k \times k} \\ \text{subject to } tr(A_iZ) = b_i, \quad i = 1, \dots, m \\ Z \succeq 0, \\ \text{rank}(Z) \leq d.$$

However, the rank constraint is the source of non-convexity in this problem [97]. To obtain a convex relaxation, we remove the rank constraint to arrive at the (convex) SDP relaxation

$$\min_{Z \in \mathbb{R}^{k \times k}} \operatorname{tr}(QZ)$$

subject to $\operatorname{tr}(A_i Z) = b_i, \quad i = 1, \dots, m$
 $Z \succeq 0.$

Interestingly, there is an alternate common derivation of Shor's relaxation in which the SDP relaxation is found to be the dual problem of the dual problem of the original QCQP. In a moment of mathematical elegance, this process of taking the dual problem twice results in the exact same relaxation as the derivation we present here.

APPENDIX E Landmarks in the Problem Formulation

We briefly discuss how the formulation of the optimization problems presented (Problems 1 to 5) are modified to include landmarks. To simplify the mathematical presentation, the body of the paper considers only poses as the variables of interest, but the inclusion of landmarks is straightforward. Importantly, in our implementation, landmark variables are not represented as 'degenerate' poses (pose variables with rotational components that do not appear in the cost function). This detail affects the computational efficiency and numerical stability of the algorithms we present. For an investigation of these properties in a problem formulation that does not consider range measurements, see [93].

We begin by discussing the MAP and QCQP problem formulation (Problems 1 and 2). Additional translational variables t_i need to be introduced for each landmark. The primary adjustment to the MAP and QCQP formulations is inclusion of pose-to-landmark measurements, which often arise in SLAM in the form of e.g., visual feature recognition. Poseto-landmark measurements can be included in these problem formulations by setting the precision of the rotational component κ_{ij} of the measurement to zero.

Inclusion of landmarks in the SDP relaxation and subsequent Burer-Monteiro factorization (Problems 3 and 4) requires a different adjustment. Recall that the variables for the QCQP can be combined into a single matrix X with the block structure

$$X = \begin{bmatrix} R_1 \dots R_n \mid r_1 \dots r_l \mid t_1 \dots t_n \end{bmatrix}^{\perp}.$$

Additionally, recall that for the QCQP, the objective function and constraints can be expressed as the quadratic forms tr (QXX^{\top}) and tr $(A_iXX^{\top}) = b_i$ respectively.

From this, a straightforward description of the inclusion of landmarks is by elimination of rotational variables from the block structure of X. For example, if there were n translational states (poses and landmarks) and l landmarks, the block structure of X could be obtained from the previous form by removing the last l rotational variables. This would result in a block structure of

$$X = \left[R_1 \dots R_{n-l} \mid r_1 \dots r_l \mid t_1 \dots t_n \right]^{\top}$$

Similarly, the rows and columns of Q and A_i corresponding to the indices of the deleted rotational variables are removed.

We note that this notation and indexing is convenient for concisely describing the inclusion of landmarks in the problem formulation. In practice, it is more convenient to implement the algorithms presented in this paper when landmarks are counted separately from poses. The most convenient standard we have found for implementation is, in the case of n poses and l landmarks, the following block structure for X:

$$X = \left[R_1 \dots R_n \mid r_1 \dots r_l \mid t_1 \dots t_n \mid t_{n+1} \dots t_{n+l} \right]^\top$$

where the last l translational variables correspond to the landmarks.

References

- J. R. Pelletier, B. W. O'Neill, J. J. Leonard, L. Freitag, and E. Gallimore, "AUV-assisted diver navigation," *IEEE Robotics and Automation Letters*, vol. 7, no. 4, pp. 10208–10215, 2022, ISSN: 23773766. DOI: 10.1109/LRA.2022.3191164.
- [2] L. Paull, S. Saeedi, M. Seto, and H. Li, "AUV navigation and localization: A review," *Oceanic Engineering, IEEE Journal* of, vol. 39, no. 1, pp. 131–149, 2014.
- [3] K. Guo, Z. Qiu, W. Meng, L. Xie, and R. Teo, "Ultrawideband based cooperative relative localization algorithm and experiments for multiple unmanned aerial vehicles in GPS denied environments," *International Journal of Micro Air Vehicles*, vol. 9, no. 3, pp. 169–186, 2017, ISSN: 17568307. DOI: 10.1177/1756829317695564.
- [4] N. Funabiki, B. Morrell, J. Nash, and A. A. Agha-Mohammadi, "Range-aided pose-graph-based SLAM: Applications of deployable ranging beacons for unknown environment exploration," *IEEE Robotics and Automation Letters*, vol. 6, no. 1, pp. 48–55, 2021, ISSN: 23773766. DOI: 10. 1109/LRA.2020.3026659.
- [5] E. R. Boroson, R. Hewitt, N. Ayanian, and J.-p. D. Croix, "Inter-robot range measurements in pose graph optimization," 2020 IEEE/RSJ International Conference on Intelligent Robots and Systems (IROS), pp. 4806–4813, 2020.
- [6] J. L. Blanco, J. González, and J. A. Fernández-Madrigal, "A pure probabilistic approach to range-only slam," *Proceedings* - *IEEE International Conference on Robotics and Automation*, pp. 1436–1441, 2008, ISSN: 10504729. DOI: 10.1109/ROBOT. 2008.4543404.
- [7] B. Boots and G. J. Gordon, "A spectral learning approach to range-only slam," *30th International Conference on Machine Learning, ICML 2013*, vol. 28, no. PART 1, pp. 19–26, 2013. arXiv: 1207.2491.
- [8] C. D. C. Lerma, L. Carlone, H. Carrillo, *et al.*, "Past, present, and future of simultaneous localization and mapping: Towards the robust-perception age," *IEEE Trans. Robotics*, 2016.
- [9] D. M. Rosen, K. J. Doherty, A. Terán Espinoza, and J. J. Leonard, "Advances in inference and representation for simultaneous localization and mapping," *Annual Review of Control, Robotics, and Autonomous Systems*, vol. 4, no. 1, pp. 215–242, 2021, ISSN: 2573-5144. DOI: 10.1146/annurev-control-072720-082553. arXiv: 2103.05041.
- [10] D. M. Rosen, L. Carlone, A. S. Bandeira, and J. J. Leonard, "SE-Sync: A certifiably correct algorithm for synchronization over the special Euclidean group," *The International Journal* of Robotics Research, vol. 38, no. 2-3, pp. 95–125, 2019, ISSN: 17413176. DOI: 10.1177/0278364918784361. arXiv: arXiv:1612.07386v2.
- [11] F. Dellaert and M. Kaess, "Square Root SAM: Simultaneous localization and mapping via square root information smoothing," *Intl. J. of Robotics Research*, vol. 25, no. 12, pp. 1181–1203, Dec. 2006.
- [12] M. Kaess, A. Ranganathan, and F. Dellaert, "iSAM: Incremental smoothing and mapping," *IEEE Trans. Robotics*, vol. 24, no. 6, pp. 1365–1378, Dec. 2008.
- [13] N. Z. Shor, "Quadratic optimization problems," Soviet Journal of Computer and Systems Sciences, vol. 25, pp. 1–11, 1987.
- [14] N. Boumal, "A Riemannian low-rank method for optimization over semidefinite matrices with block-diagonal constraints," pp. 1–36, 2015. arXiv: 1506.00575. [Online]. Available: http: //arxiv.org/abs/1506.00575.
- [15] N. Boumal, V. Voroninski, and A. S. Bandeira, "The nonconvex Burer-Monteiro approach works on smooth semidefinite programs," *Advances in Neural Information Processing Systems*, no. Nips, pp. 2765–2773, 2016, ISSN: 10495258. arXiv: 1606.04970.
- [16] S. Burer and R. D. Monteiro, "A nonlinear programming algorithm for solving semidefinite programs via low-rank

factorization," *Mathematical Programming*, vol. 95, no. 2, pp. 329–357, 2003.

- [17] J. P. Queralta, Q. Li, F. Schiano, and T. Westerlund, "VIO-UWB-based collaborative localization and dense scene reconstruction within heterogeneous multi-robot systems," in 2022 International Conference on Advanced Robotics and Mechatronics (ICARM), IEEE, 2022, pp. 87–94.
- [18] T.-M. Nguyen, M. Cao, S. Yuan, Y. Lyu, T. H. Nguyen, and L. Xie, "VIRAL-fusion: A visual-inertial-ranging-lidar sensor fusion approach," *IEEE Transactions on Robotics*, vol. 38, no. 2, pp. 958–977, 2022. DOI: 10.1109/TRO.2021.3094157.
- [19] A. Fishberg and J. P. How, "Multi-agent relative pose estimation with uwb and constrained communications," in 2022 IEEE/RSJ International Conference on Intelligent Robots and Systems (IROS), IEEE, 2022, pp. 778–785.
- [20] T. D. Barfoot, *State Estimation for Robotics*. Cambridge University Press, 2017.
- [21] A. S. Bandeira, "A note on probably certifiably correct algorithms," *Comptes Rendus Mathematique*, vol. 354, no. 3, pp. 329–333, 2016.
- [22] D. M. Rosen, "Scalable low-rank semidefinite programming for certifiably correct machine perception," pp. 551–566, 2020, ISSN: 25111264. DOI: 10.1007/978-3-030-66723-8_33.
- [23] J. Djugash and S. Roth, "Navigating with ranging radios: Five data sets with ground truth," *Journal of Field Robotics*, vol. 26, no. 9, pp. 689–695, 2009. DOI: 10.1002/rob. [Online]. Available: http://onlinelibrary.wiley.com/doi/10.1002/rob. 21514/abstract.
- [24] T. H. Nguyen, S. Yuan, and L. Xie, "VR-SLAM: A visualrange simultaneous localization and mapping system using monocular camera and ultra-wideband sensors," arXiv preprint arXiv:2303.10903, 2023.
- [25] W. Shule, C. M. Almansa, J. P. Queralta, Z. Zou, and T. Westerlund, "UWB-based localization for multi-UAV systems and collaborative heterogeneous multi-robot systems," *Procedia Computer Science*, vol. 175, pp. 357–364, 2020.
- [26] P. Newman and J. Leonard, "Pure range-only sub-sea SLAM," in *IEEE Intl. Conf. on Robotics and Automation (ICRA)*, vol. 2, Sep. 2003, pp. 1921–1926.
- [27] E. Menegatti, A. Zanella, S. Zilli, F. Zorzi, and E. Pagello, "Range-only slam with a mobile robot and a wireless sensor networks," *Proceedings - IEEE International Conference on Robotics and Automation*, pp. 8–14, 2009, ISSN: 10504729. DOI: 10.1109/ROBOT.2009.5152449.
- [28] J. Djugash, S. Singh, and B. P. Grocholsky, "Modeling mobile robot motion with polar representations," in *IEEE/RSJ Intl. Conf. on Intelligent Robots and Systems (IROS)*, Oct. 2009.
- [29] J. Djugash and S. Singh, "A robust method of localization and mapping using only range," *Springer Tracts in Advanced Robotics*, vol. 54, pp. 341–351, 2009, ISSN: 16107438. DOI: 10.1007/978-3-642-00196-3_40.
- [30] J. González, J. L. Blanco, C. Galindo, *et al.*, "Mobile robot localization based on ultra-wide-band ranging: A particle filter approach," *Robotics and Autonomous Systems*, vol. 57, no. 5, pp. 496–507, 2009, ISSN: 09218890. DOI: 10.1016/j.robot. 2008.10.022.
- [31] J. L. Blanco, J. A. Fernández-Madrigal, and J. González, "Efficient probabilistic range-only slam," 2008 IEEE/RSJ International Conference on Intelligent Robots and Systems, IROS, pp. 1017–1022, 2008. DOI: 10.1109/IROS.2008. 4650650.
- [32] F. Herranz, A. Llamazares, E. Molinos, and M. Ocana, "A comparison of slam algorithms with range only sensors," in *IEEE Intl. Conf. on Robotics and Automation (ICRA)*, 2014, pp. 4606–4611, ISBN: 9781479936847. DOI: 10.1109/ICRA. 2014.6907532.
- [33] Y. Cao and G. Beltrame, "VIR-SLAM: Visual, inertial, and ranging slam for single and multi-robot systems," *Autonomous Robots*, vol. 45, pp. 905–917, 2021.

- [34] V. Jeyakumar, A. M. Rubinov, and Z. Y. Wu, "Non-convex quadratic minimization problems with quadratic constraints: Global optimality conditions," *Mathematical Programming*, vol. 110, no. 3, pp. 521–541, 2007, ISSN: 00255610. DOI: 10.1007/s10107-006-0012-5.
- [35] G. Li, "Global quadratic minimization over bivalent constraints: Necessary and sufficient global optimality condition," *Journal of Optimization Theory and Applications*, vol. 152, no. 3, pp. 710–726, 2012, ISSN: 15732878. DOI: 10.1007/ s10957-011-9930-3.
- [36] Y. Tian, K. Khosoussi, D. M. Rosen, and J. P. How, "Distributed certifiably correct pose-graph optimization," *IEEE Transactions on Robotics*, vol. 37, no. 6, pp. 2137–2156, 2021.
- [37] J. P. Iglesias, C. Olsson, and F. Kahl, "Global optimality for point set registration using semidefinite programming," *Proceedings of the IEEE Computer Society Conference on Computer Vision and Pattern Recognition*, pp. 8284–8292, 2020, ISSN: 10636919. DOI: 10.1109/CVPR42600.2020. 00831.
- [38] H. Yang, J. Shi, and L. Carlone, "TEASER: Fast and certifiable point cloud registration," *IEEE Transactions on Robotics*, vol. 37, no. 2, pp. 314–333, ISSN: 19410468. DOI: 10.1109/ TRO.2020.3033695. arXiv: 2001.07715.
- [39] M. Garcia-Salguero, J. Briales, and J. Gonzalez-Jimenez, "Certifiable relative pose estimation," *Image and Vision Computing*, vol. 109, 2021, ISSN: 02628856. DOI: 10.1016/j. imavis.2021.104142. arXiv: 2003.13732.
- [40] J. Briales and J. Gonzalez-Jimenez, "Fast global optimality verification in 3D SLAM," *IEEE International Conference on Intelligent Robots and Systems*, pp. 4630–4636, 2016, ISSN: 21530866. DOI: 10.1109/IROS.2016.7759681.
- [41] L. Carlone, D. M. Rosen, G. Calafiore, J. J. Leonard, and F. Dellaert, "Lagrangian duality in 3D SLAM: Verification techniques and optimal solutions," *IEEE International Conference on Intelligent Robots and Systems*, vol. 2015-Decem, pp. 125–132, 2015, ISSN: 21530866. DOI: 10.1109/IROS. 2015.7353364. arXiv: 1506.00746.
- [42] F. Dümbgen, C. Holmes, and T. D. Barfoot, "Safe and smooth: Certified continuous-time range-only localization," *IEEE Robotics and Automation Letters*, 2022. arXiv: 2209. 04266. [Online]. Available: http://arxiv.org/abs/2209.04266.
- [43] M. Garcia-Salguero and J. Gonzalez-Jimenez, "A sufficient condition of optimality for the relative pose problem between cameras," *SIAM Journal on Imaging Sciences*, vol. 14, no. 4, pp. 1617–1634, 2021. DOI: 10.1137/21m1397970.
- [44] R. Hartley, F. Kahl, C. Olsson, and Y. Seo, "Verifying global minima for L2 minimization problems in multiple view geometry," *International Journal of Computer Vision*, vol. 101, no. 2, pp. 288–304, 2013, ISSN: 09205691. DOI: 10.1007/ s11263-012-0569-9.
- [45] C. Olsson, F. Kahl, and R. Hartley, "Projective least-squares: Global solutions with local optimization," 2009 IEEE Conference on Computer Vision and Pattern Recognition, CVPR 2009, pp. 1216–1223, 2009. DOI: 10.1109/CVPRW.2009. 5206864.
- [46] X. Bao, N. V. Sahinidis, and M. Tawarmalani, "Semidefinite relaxations for quadratically constrained quadratic programming: A review and comparisons," *Mathematical Programming*, vol. 129, no. 1, pp. 129–157, 2011, ISSN: 00255610. DOI: 10.1007/s10107-011-0462-2.
- [47] J. Briales and J. Gonzalez-Jimenez, "Convex global 3D registration with Lagrangian duality," *Proceedings - 30th IEEE Conference on Computer Vision and Pattern Recognition*, *CVPR 2017*, vol. 2017-Janua, pp. 5612–5621, 2017. DOI: 10. 1109/CVPR.2017.595.
- [48] C. Olsson and A. Eriksson, "Solving quadratically constrained geometrical problems using Lagrangian duality," *Proceedings* - *International Conference on Pattern Recognition*, 2008, ISSN: 10514651. DOI: 10.1109/icpr.2008.4761896.

- [49] Y. Khoo and A. Kapoor, "Non-iterative rigid 2D/3D point-set registration using semidefinite programming," *IEEE Transactions on Image Processing*, vol. 25, no. 7, pp. 2956–2970, 2016, ISSN: 10577149. DOI: 10.1109/TIP.2016.2540810. arXiv: 1501.00630.
- [50] H. Yang and L. Carlone, "A polynomial-time solution for robust registration with extreme outlier rates," *Robotics: Science* and Systems, no. Section IV, 2019, ISSN: 2330765X. DOI: 10.15607/RSS.2019.XV.003. arXiv: 1903.08588.
- [51] J. Briales, L. Kneip, and J. Gonzalez-Jimenez, "A certifiably globally optimal solution to the non-minimal relative pose problem," in *Proceedings of the IEEE Computer Society Conference on Computer Vision and Pattern Recognition*, 2018, pp. 145–154, ISBN: 9781538664209. DOI: 10.1109/ CVPR.2018.00023.
- [52] M. Garcia-Salguero, J. Briales, and J. Gonzalez-Jimenez, "A tighter relaxation for the relative pose problem between cameras," *Journal of Mathematical Imaging and Vision*, vol. 64, no. 5, pp. 493–505, 2022, ISSN: 15737683. DOI: 10.1007/ s10851-022-01085-z. [Online]. Available: https://doi.org/10. 1007/s10851-022-01085-z.
- [53] C. Aholt, S. Agarwal, and R. Thomas, "A QCQP approach to triangulation," *Lecture Notes in Computer Science (including subseries Lecture Notes in Artificial Intelligence and Lecture Notes in Bioinformatics)*, vol. 7572 LNCS, no. PART 1, pp. 654–667, 2012, ISSN: 03029743. DOI: 10.1007/978-3-642-33718-5_47. arXiv: 1207.7160.
- [54] Y. Wang, X. Wen, L. Yin, C. Xu, Y. Cao, and F. Gao, "Certifiably optimal mutual localization with anonymous bearing measurements," arXiv: arXiv:2203.09312v1.
- [55] J. Zhao, "An efficient solution to non-minimal case essential matrix estimation," *IEEE Transactions on Pattern Analysis* and Machine Intelligence, vol. 44, no. 4, pp. 1–1, 2020, ISSN: 0162-8828. DOI: 10.1109/tpami.2020.3030161. arXiv: 1903. 09067.
- [56] L. Carlone, G. C. Calafiore, C. Tommolillo, and F. Dellaert, "Planar pose graph optimization: Duality, optimal solutions, and verification," *IEEE Transactions on Robotics*, vol. 32, no. 3, pp. 545–565, 2016, ISSN: 15523098. DOI: 10.1109/ TRO.2016.2544304.
- [57] M. Giamou, Z. Ma, V. Peretroukhin, and J. Kelly, "Certifiably globally optimal extrinsic calibration from per-sensor egomotion," *IEEE Robotics and Automation Letters*, vol. 4, no. 2, pp. 367–374, 2019, ISSN: 23773766. DOI: 10.1109/LRA.2018. 2890444Y.
- [58] S. Burer and R. D. Monteiro, "Local minima and convergence in low-rank semidefinite programming," *Mathematical programming*, vol. 103, no. 3, pp. 427–444, 2005.
- [59] J. Briales and J. Gonzalez-Jimenez, "Cartan-sync: Fast and global SE(d)-synchronization," *IEEE Robotics and Automation Letters*, vol. 2, no. 4, pp. 2127–2134, 2017, ISSN: 23773766. DOI: 10.1109/LRA.2017.2718661.
- [60] T. Fan, H. Wang, M. Rubenstein, and T. Murphey, "CPL-SLAM: Efficient and certifiably correct planar graph-based SLAM using the complex number representation," *IEEE Transactions on Robotics*, vol. 36, pp. 1719–1737, 2020. arXiv: 2007.06708. [Online]. Available: http://arxiv.org/abs/ 2007.06708.
- [61] A. Karimian and R. Tron, "Essential matrix estimation using convex relaxations in orthogonal space," in *Proceedings of the IEEE/CVF International Conference on Computer Vision*, 2023, pp. 17142–17152.
- [62] T. Halsted and M. Schwager, "The Riemannian elevator for certifiable distance-based localization," *Preprint*, 2022, Accessed: Jan. 20, 2023. [Online] Available https://msl.stanford. edu/papers/halsted_riemannian_2022.pdf.
- [63] D. R. Morrison, S. H. Jacobson, J. J. Sauppe, and E. C. Sewell, "Branch-and-bound algorithms: A survey of recent advances"

in searching, branching, and pruning," *Discrete Optimization*, vol. 19, pp. 79–102, 2016.

- [64] D. Cox, J. Little, and D. OShea, *Ideals, varieties, and algorithms: an introduction to computational algebraic geometry* and commutative algebra. Springer Science & Business Media, 2013.
- [65] F. M. Mirzaei and S. I. Roumeliotis, "Optimal estimation of vanishing points in a Manhattan world," *Proceedings* of the IEEE International Conference on Computer Vision, pp. 2454–2461, 2011. DOI: 10.1109/ICCV.2011.6126530.
- [66] H. Stewénius, F. Schaffalitzky, and D. Nistér, "How hard is 3-view triangulation really?" *Proceedings of the IEEE International Conference on Computer Vision*, vol. I, pp. 686–693, 2005. DOI: 10.1109/ICCV.2005.115.
- [67] N. Trawny and S. I. Roumeliotis, "On the global optimum of planar, range-based robot-to-robot relative pose estimation," in 2010 IEEE International Conference on Robotics and Automation, IEEE, 2010, pp. 3200–3206.
- [68] F. M. Mirzaei and S. I. Roumeliotis, "Globally optimal pose estimation from line correspondences," *Proceedings -IEEE International Conference on Robotics and Automation*, pp. 5581–5588, 2011, ISSN: 10504729. DOI: 10.1109/ICRA. 2011.5980272.
- [69] J.-C. Bazin, Y. Seo, and M. Pollefeys, "Globally optimal consensus set maximization through rotation search," in *Asian Conference on Computer Vision*, Springer, 2012, pp. 539–551.
- [70] C. Olsson, F. Kahl, and M. Oskarsson, "Branch-and-bound methods for Euclidean registration problems," *IEEE Transactions on Pattern Analysis and Machine Intelligence*, vol. 31, no. 5, pp. 783–794, 2009, ISSN: 01628828. DOI: 10.1109/ TPAMI.2008.131.
- [71] G. Izatt, H. Dai, and R. Tedrake, "Globally optimal object pose estimation in point clouds with mixed-integer programming," *Springer Proceedings in Advanced Robotics*, vol. 10, pp. 695–710, 2020, ISSN: 25111264. DOI: 10.1007/978-3-030-28619-4_49.
- [72] J. Yang, H. Li, D. Campbell, and Y. Jia, "Go-ICP: A globally optimal solution to 3D ICP point-set registration," *IEEE Transactions on Pattern Analysis and Machine Intelligence*, vol. 38, no. 11, pp. 2241–2254, 2016, ISSN: 01628828. DOI: 10.1109/TPAMI.2015.2513405. arXiv: 1605.03344.
- [73] J.-C. Bazin, Y. Seo, R. Hartley, and M. Pollefeys, "Globally optimal inlier set maximization with unknown rotation and focal length," in *European Conference on Computer Vision*, Springer, 2014, pp. 803–817.
- [74] D. Campbell, L. Petersson, L. Kneip, and H. Li, "Globallyoptimal inlier set maximisation for simultaneous camera pose and feature correspondence," in *Proceedings of the IEEE International Conference on Computer Vision*, 2017, pp. 1–10.
- [75] J. Fredriksson, V. Larsson, C. Olsson, and F. Kahl, "Optimal relative pose with unknown correspondences," *Proceedings of the IEEE Computer Society Conference on Computer Vision and Pattern Recognition*, vol. 2016-Decem, pp. 1728–1736, 2016, ISSN: 10636919. DOI: 10.1109/CVPR.2016.191.
- [76] R. I. Hartley and F. Kahl, "Global optimization through rotation space search," *International Journal of Computer Vision*, vol. 82, no. 1, pp. 64–79, 2009, ISSN: 15731405. DOI: 10.1007/s11263-008-0186-9.
- [77] L. Kneip and S. Lynen, "Direct optimization of frame-toframe rotation," *Proceedings of the IEEE International Conference on Computer Vision*, pp. 2352–2359, 2013. DOI: 10. 1109/ICCV.2013.292.
- [78] F. Lu and R. Hartley, "A fast optimal algorithm for L2 triangulation," *Lecture Notes in Computer Science (including* subseries Lecture Notes in Artificial Intelligence and Lecture Notes in Bioinformatics), vol. 4844 LNCS, no. PART 2, pp. 279–288, 2007, ISSN: 16113349. DOI: 10.1007/978-3-540-76390-1_28.

- [79] A. Chiuso, G. Picci, and S. Soatto, "Wide-sense estimation on the special orthogonal group," *Communications in Information and Systems*, vol. 8, no. 3, pp. 185–200, 2008, ISSN: 15267555. DOI: 10.4310/cis.2008.v8.n3.a1.
- [80] A. Papalia, J. Morales, K. J. Doherty, D. M. Rosen, and J. J. Leonard, "SCORE: A second-order conic initialization for range-aided SLAM," in 2023 IEEE International Conference on Robotics and Automation (ICRA), IEEE, 2023, pp. 10637– 10644.
- [81] R. Tron, D. M. Rosen, and L. Carlone, "On the inclusion of determinant constraints in Lagrangian duality for 3D SLAM," *Proc. Robotics: Science and Systems (RSS), Workshop "The Problem of Mobile Sensors"*, vol. 2, no. 1, 2015.
- [82] G. Wachsmuth, "On LICQ and the uniqueness of Lagrange multipliers," *Operations Research Letters*, vol. 41, no. 1, pp. 78–80, 2013.
- [83] N. Boumal, An Introduction to Optimization on Smooth Manifolds. Cambridge University Press, 2023.
- [84] J. Nocedal and S. Wright, Numerical optimization. Springer, 1999.
- [85] D. M. Rosen, "Accelerating certifiable estimation with preconditioned eigensolvers," *IEEE Robotics and Automation Letters*, 2022.
- [86] G. Golub and C. V. Loan, *Matrix Computations*, 3rd. Baltimore, MD: Johns Hopkins University Press, 1996.
- [87] P.-A. Absil, C. G. Baker, and K. A. Gallivan, "Trust-region methods on Riemannian manifolds," *Foundations of Computational Mathematics*, vol. 7, pp. 303–330, 2007.
- [88] F. Dellaert and G. Contributors, *Borglab/gtsam*, version 4.2a8, May 2022. DOI: 10.5281/zenodo.5794541. [Online]. Available: https://github.com/borglab/gtsam).
- [89] X. Yu, P. T. Morrn, S. Salimpour, J. P. Queralta, and T. Westerlund, "Loosely coupled odometry, UWB ranging, and cooperative spatial detection for relative Monte-Carlo multi-robot localization," *arXiv preprint arXiv:2304.06264*, 2023.
- [90] K. Y. Leung, Y. Halpern, T. D. Barfoot, and H. H. Liu, "The UTIAS multi-robot cooperative localization and mapping dataset," *The International Journal of Robotics Research*, vol. 30, no. 8, pp. 969–974, 2011.
- [91] M. Grupp, Evo: Python package for the evaluation of odometry and SLAM, https://github.com/MichaelGrupp/evo, 2017.
- [92] A. Rosinol, M. Abate, Y. Chang, and L. Carlone, "Kimera: An open-source library for real-time metric-semantic localization and mapping," in 2020 IEEE International Conference on Robotics and Automation (ICRA), IEEE, 2020, pp. 1689– 1696.
- [93] C. Holmes and T. D. Barfoot, "An efficient global optimality certificate for landmark-based slam," *IEEE Robotics and Automation Letters*, vol. 8, no. 3, pp. 1539–1546, 2023.
- [94] L. Brynte, V. Larsson, J. P. Iglesias, C. Olsson, and F. Kahl, "On the tightness of semidefinite relaxations for rotation estimation," Journal of Mathematical Imaging and Vision, vol. 64, no. 1, pp. 57–67, 2022, ISSN: 0924-9907. DOI: 10. 1007/s10851-021-01054-y. [Online]. Available: http://dx.doi. org/10.1007/s10851-021-01054-y.
- [95] F. Dümbgen, C. Holmes, B. Agro, and T. D. Barfoot, "Toward globally optimal state estimation using automatically tightened semidefinite relaxations," *arXiv preprint arXiv*:2308.05783, 2023.
- [96] T. D. Barfoot, C. Holmes, and F. Dümbgen, "Certifiably optimal rotation and pose estimation based on the Cayley map," arXiv preprint arXiv:2308.12418, 2023.
- [97] L. Vandenberghe and S. Boyd, "Semidefinite programming," SIAM review, vol. 38, no. 1, pp. 49–95, 1996.



Alan Papalia (Student Member, IEEE) received the B.S. degree in mechanical engineering from the University of Illinois at Urbana-Champaign (2019). He is currently a Ph.D. candidate in the Massachusetts Institute of Technology and Woods Hole Oceanographic Institution Joint Program in Oceanography/Applied Ocean Science and Engineering. His current research interests include applications of optimization, graph theory, and information theory to robotic navigation, perception, and collaborative autonomy.



Jonathan P. How (Fellow, IEEE) received the B.A.Sc. degree from the University of Toronto, Toronto, ON, Canada, in 1987, and the S.M. and Ph.D. degrees in aeronautics and astronautics from Massachusetts Institute of Technology (MIT), Cambridge, MA, USA, in 1990 and 1993, respectively.

He is currently the Richard C. Maclaurin Professor of aeronautics and astronautics with the MIT. Prior to joining MIT in 2000, he was an Assistant Professor with the Department of Aeronautics and Astronautics, Stanford University.

Dr. How is a Fellow of AIAA and was elected to the National Academy of Engineering in 2021.



Andrew Fishberg received the B.S. in computer science from Harvey Mudd College (2016) before joining MIT Lincoln Laboratory's Advanced Capabilities and Systems Group. He then received a S.M. from MIT (2024) in the Department of Aeronautics and Astronautics' autonomy and controls tracks, where he is currently a Ph.D. candidate. His research interests include optimization, range-based localization, and multi-robot systems.



David M. Rosen (Member, IEEE) received the B.S. degree in mathematics from the California Institute of Technology (2008), the M.A. degree in mathematics from the University of Texas at Austin (2010), and the Sc.D. degree in computer science from the Massachusetts Institute of Technology (2016).

He is an Assistant Professor with the Departments of Electrical & Computer Engineering and Mathematics, and the Khoury College of Computer Sciences (by courtesy) at Northeastern University. His research interest include the mathematical and

algorithmic foundations of trustworthy autonomy.



Brendan W. O'Neill received the M.S. degree in mechanical engineering from the Massachusetts Institute of Technology (MIT) and Woods Hole Oceanographic Institution (WHOI) Joint Program (JP) in 2020. He completed his Ph.D. in mechanical and ocean engineering in the MIT and WHOI JP in 2023. His current research interests include robotic navigation, sensor fusion, collaborative autonomy, and human-robot teaming.



John J. Leonard (Fellow, IEEE) received the B.S.E.E. degree in electrical engineering and science from the University of Pennsylvania (1987) and the D.Phil. degree in Engineering Science from the University of Oxford (1994).

He is the Samuel C. Collins Professor and Associate Department Head for Education in the MIT Department of Mechanical Engineering and a PI in the MIT Computer Science and Artificial Intelligence Laboratory (CSAIL). He is also a Technical Advisor at Toyota Research Institute. His research interests

include navigation and mapping for autonomous mobile robots. He is an IEEE Fellow (2014) and an AAAS Fellow (2020).