Ignorance Is Bliss:

The Screening Effect of (Noisy) Information^{*}

Felix Zhiyu Feng[†]

Wenyu Wang[‡]

Yufeng Wu[§] Gac

Gaoqing Zhang[¶]

February, 2023

Abstract

This paper studies how the firm designs its internal information system when facing an adverse selection problem arising from unobservable managerial abilities. While more precise information allows the firm to make ex-post more efficient investment decisions, noisier information has an ex-ante screening effect that allows the firm to attract on-average better managers. The tradeoff between more effective screening of managers and more informed investment implies a non-monotonic relationship between firm value and information quality, and a marginal improvement of information quality does not necessarily lead to an overall improvement of firm value.

JEL Classification: M41, D82, G34

Key Words: information system design, screening, corporate governance, accounting noise

^{*}Previously titled "Looking the Other Way: The Screening Role of (Weak) Internal Monitoring". We are indebted to Phil Dybvig, Paolo Fulghieri, Kebin Ma, Beatrice Michaeli, Sebastian Pfeil, Richard Saouma, Chao Tang, Curtis Taylor, Alexei Tchistyi, Andrew Winton, Huaxiang Yin, and participants at the MIT Asia Conference in Accounting, Summer Institute of Finance, Global Management Accounting Research Symposium, Econometric Society NASM, Stony Brook International Conference on Game Theory, the Conference on Markets and Economies with Information Frictions, the Financial Markets and Corporate Governance Conference, RSM Corporate Finance Day, CFAR, TJAR, and EEA-ESMS for helpful comments and suggestions. Robin Luo provided excellent research assistance.

[†]Michael G. Foster School of Business, University of Washington. Email: ffeng@uw.edu

[‡]Kelley School of Business, Indiana University. Email: wenywang@indiana.edu

[§]Gies College of Business, University of Illinois Urbana-Champaign. Email: yufengwu@illinois.edu

[¶]Carlson School of Management, University of Minnesota. Email: zhangg@umn.edu

1 Introduction

Internal information system and managerial talent both play a critical role in firm operations in practice. Firms rely on high-quality information to assess the prospect of their investment opportunities, and on high-quality managers to safeguard the success of any investments undertaken. While the literature has long recognized the importance of internal information system design and managerial screening, these two are usually studied separately and in distinct settings.

In this paper, we propose and analyze a model in which the two decisions interact with each other. Consistent with conventional wisdom, the firm makes more efficient investment decisions when it adopts a system that generates more precise information. However, we demonstrate the existence of a novel channel in which information quality also affects the screening of managers whose ability is unobservable. Moreover, we find that surprisingly, the firm achieves a more effective screening result by adopting a system that generates *noisier* information. The tradeoff between better screening and more informed investment decisions results in a non-monotonic relationship between the quality of a firm's information system and its overall value: an improvement in the former does not always lead to an increase in the latter.

In the model, a firm needs to hire a manager from a pool of potential candidates to supervise a risky investment project. Each candidate's innate ability, which we refer to as his *type*, determines the probability that the project will succeed if he is hired. The firm is also able to obtain a binary signal about whether the project will succeed or not from its internal information system. The more precise the signal is, the more likely a good (bad) signal indicates eventual success (failure). The firm's information quality is publicly observable and cannot be changed once it is chosen.

To hire a manager, the firm offers a compensation contract to all candidates, but faces an adverse selection problem because it does not observe each candidate's type. As a result, the contract must offer the managers a certain amount of utility, known as the managers' *rent*, in exchange for the truthful reporting of their types. Seeing the contract and the firm's information quality, each manager forms rational expectations of the rent he can extract based on his own type. Those who are willing to accept the firm's contract form a managerial pool, from which a randomly selected manager will be hired. We normalize the value of all managers' outside options to zero, and assume they prefer unemployed when they are indifferent. Therefore, the managerial pool consists of only the candidates who can expect to receive positive rent from the contract.

After the manager is hired but before the investment is made, the firm receives a signal from its internal information system and makes the decision whether to continue or scrap the project. Continuation incurs costs for both the firm and the manager, but generates some output only if the project succeeds. If the project is scrapped, both the firm and the manager receive zero payoff. Thus, the managerial pool is equivalent to the set of managers who expect to receive investment under some conditions.

Crucially, while the investment outcome is assumed to be observable and contractible, the firm's signal is not. This reflects the fact that internal information regarding a firm's operation is usually soft, subjective, and difficult to fully characterize in a formal contract. Consequently, the firm cannot ex-ante commit to any investment policy contingent on the realization of the signal. Instead, by calculating the ex-post conditional probability of success based on the manager's (reported) type and the actual signal received, the firm makes one of three investment decisions: never invest, always invest, and invest only when the good signal is received. This divides the space of the manager candidates into three investment zones. Low-type managers with insufficient conditional probability of success regardless of the signal are in the *no investment* zone. High-type managers with sufficient conditional probability of success even under the bad signal are in the *unconditional investment* zone. The rest, intermediate-type managers are in the *conditional investment* zone, within which investment is made if and only if the firm receives a good signal.

The range of the conditional investment zone depends on the quality of the signal. When the signal is more precise, the conditional probability of success given the good signal is higher for any type of manager. Consequently, the conditional investment zone expands, and the minimal type of manager that can expect to receive investment becomes lower. Meanwhile, because the manager's rent comes from his compensation, which he can receive only if investment is made, the minimal type of manager in the conditional investment zone is also the minimal type in the managerial pool. This implies our main result that a more precise signal reduces the average quality of the manager the firm can hire, which we refer to as the *screening effect* of information quality. When information is perfect, i.e., when a good (bad) signal leads to success (failure) for sure, the investment decision is made based on the signal only. All managers are in the conditional investment zone, and no manager will be excluded from the managerial pool. In contrast, when the signal is noisier, the firm relies less on the signal to make the investment decision. The conditional investment zone shrinks while the average quality of the managerial pool increases. In the extreme case when the signal is completely uninformative, the conditional investment zone disappears, and the investment decision is solely based on the type of the manager. Only the managers with sufficiently high types (i.e., sufficiently high unconditional likelihood of success) will receive investment. All other managers are excluded from the managerial pool, allowing the firm to achieve the best screening result.

Next, we analyze the overall effect of information quality on the ex-ante firm value, i.e., the expected firm profit before hiring the manager. While a noisier signal achieves more effective screening, it does not necessarily imply that the firm is always better off. In the model, the firm has two objectives: hiring better managers, and investing only when it is likely going to succeed. Noisier information helps the firm achieve the first objective, but better information helps the firm achieve the second objective. We show this tradeoff of the dual roles of information leads to a non-monotonic relationship between information quality and firm value. For firms with a strong existing information system, the effect of more informed investment dominates, and firm value increases in information quality. However, for firms with a weak existing information system, the screening effect of noisier information dominates, and firm value actually decreases in information quality.

Our model produces several implications for the design of internal information system in practice. In particular, our results suggest that *marginal* improvements of information quality are not always beneficial, and the overall impact of small or gradual adjustments of a firm's internal information system on firm value should be evaluated with caution. Our results also provide a possible explanation for the observed heterogeneity among firms' internal governance practices, such as the manners and intensities at which firms conduct internal monitoring or auditing, or the various degrees of latitude the managers enjoy in making operational decisions. These diverse policies could be the result of firms balancing the direct effect of more informed decisions and the indirect effect of screening more capable managers. In particular, a lack of frequent monitoring and auditing or a large degree of discretion for the managers is not necessarily the result of failure in internal governance.

We also extend the benchmark model to differentiate the role of information quality from the role of accounting conservatism, a downward bias under which bad signals are more likely to be generated than good signals (e.g., as in Gigler, Kanodia, Sapra, and Venugopalan, 2009, Caskey and Laux, 2017, etc.). We show that, opposite to information noisiness, accounting conservatism has a *negative* screening effect, whereby more conservative accounting leads to a *decline* of the quality of the managerial pool. This is because while more conservatism accounting and noisier information both lower the likelihood of a good signal, conservatism also results in the good signal becoming more informative, in which case the project is more likely to succeed if the good signal is observed. This expands the lower bound of the conditional investment zone, attracting more low-type managers to the pool, and reducing the efficacy of screening.

Our paper is closely related to the literature that studies firms' ex-ante design of information systems. For instance, Bertomeu and Cheynel (2015) study the optimal asset measurement rules for assets used as collateral and show that the optimal measurement is asymmetric. Jiang and Yang (2017) study the design of accounting rules to reduce firms' signaling cost via excessive share retention, and show that the optimal accounting rule is consistent with conservative reporting. Friedman, Hughes, and Michaeli (2020, 2022) consider the ex-ante optimal design of information systems when managers can acquire and/or disclose additional private information. Bertomeu, Cheynel, and Cianciaruso (2021) study the design of measurement systems when there is uncertainty regarding whether verifiable information exists. Perhaps more related are the studies that examine the *signaling* role of firms' *ex-ante* accounting choices.¹ In particular, Bagnoli and Watts (2005) examine a firm's choice of conservative reporting policies, and derive the conditions under which such choice

¹In comparison, a few other studies consider the signaling role of firms' *ex-post* reporting discretion, e.g., Stocken and Verrecchia (2004), Fan (2007), Baldenius and Meng (2010), etc.

serves as a signal for the investors to infer the firm's private information. Dordzhieva, Laux, and Zheng (2022) show that firms may choose to adopt a liberal accounting system in order to signal favorable private information and attract external financing. Different from these studies, our paper argues that the design of information system also has a *screening* effect when the firm faces an adverse selection problem arising from unobservable abilities, thus highlighting a novel mechanism in the literature of the ex-ante design of information system.

Our paper is also related to the accounting literature that considers the role of accounting information in firms' investment decisions, particularly whether the information system should be made more or less conservative. For example, Nan and Wen (2014) show that conservative (liberal) reporting helps to mitigate investment inefficiency in less (more) profitable industries. Caskey and Laux (2017) find that conservative accounting improves the oversight of managers' investment decisions, but at the same time, provides managers with incentives to distort the accounting system. Laux and Ray (2020) show that more conservative reporting can improve investment efficiency and stimulate innovation, when managers' incentive contracts are adjusted optimally in response to changes in the accounting system. Laux and Laux (2021) show that the false alarm cost of conservative information systems can be alleviated when managers are allowed to gather additional information upon receiving unfavorable accounting reports. In this literature, the optimality of conservative or liberal systems often results from the tradeoff between the costs of false negative and false positive errors. In our model, the costs and benefits of noisy or biased information systems are not driven by these two errors. Instead, the tradeoff emerges from the ex-ante more effective screening of managers and the ex-post more informed investment decisions.

Finally, our paper is related to the broad literature that explores the impact of corporate governance and board monitoring on firms' real and financial decisions, and their implications on firm value, e.g., Mehran (1992); Hermalin (2005); Burns, Kedia, and Lipson (2010); Baldenius, Melumad, and Meng (2014), etc. These studies in general focus on the positive value of more information, both in terms of quantity and quality, and how that contributes to curbing managers' empire-building incentives, facilitating external financing, or lowering excessive compensation. In contrast, our paper highlights a potential cost associated with more precise information. Admittedly, our paper is not the first to argue that better information is not always beneficial (e.g., Arya, Glover, and Sivaramakrishnan, 1997; Kanodia, Singh, and Spero, 2005; Gao, 2010; Kanodia and Sapra, 2016; etc.). However, the mechanism is different from existing studies that arrive at similar conclusions, which can be broadly categorized into two groups. The first group of studies, represented by Raheja (2005), Adams and Ferreira (2007), and Harris and Raviv (2008), typically assume the board has multiple roles (e.g., as monitors and advisors of the managers), and over-committing to one role (e.g., intensity of monitoring) can impair the effectiveness of the other. The second group, represented by Burkart, Gromb, and Panunzi (1997), Goldman and Slezak (2006), and Banerjee and Szydlowski (2021), assume the informed agent has multiple actions (e.g., maintaining productivity and directing investments), and overly-stringent monitoring can mitigate the agency friction in one action but exacerbates the friction in the other action. Our paper shows that even though the board (representing the firm) has a single role of collecting information, and the manager has a single role of supervising investment, internal information itself has multiple effects. In particular, noisier information can facilitate the ex-ante screening of managers when the managers' ability is not directly observable.

2 Model

This section introduces the model. Section 2.1 lays out the timing of the events and the basic model structure. Section 2.2 discusses and motivates the key assumptions. Section 2.3 describes the optimization objective of each party of the model and defines the equilibrium.

2.1 Timing of Events

A firm needs to hire a manager from a pool of potential candidates to supervise a risky investment project. Both the firm and the managers are risk-neutral, but the latter ones are protected by limited liability. Figure 1 summarizes the timing of events, which are described in detail below:

At t = 0, the firm is endowed with an opportunity to invest in a risky project. The payoff of the project $\pi \in \{0, 1\}$ is binary: either the project succeeds and returns a unit of output or it fails and yields 0. The success of the project requires the firm to hire a manager

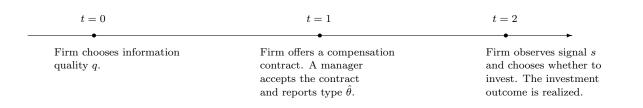


Figure 1: Timeline of the model.

to supervise the operation of the project, as the success probability $\theta \in [0, 1]$ depends on the manager's ability (type). The pool of potential manager candidates is a continuum indexed by each manager's type θ , which is privately known only to the manager himself. All the other parties share a common belief that θ follows a distribution characterized by a cumulative density function $F(\theta)$.

To explore how the firm's design of its internal information system can endogenously alter the pool of managerial candidates, we assume that at t = 0, the firm makes an observable choice of the quality (or more precisely, the noisiness) of its internal information system, which is denoted by q. The system then generates a signal $s \in \{0, 1\}$ about the outcome π of its project at t = 2 that follows the following distribution:

$$\Pr(s=0|\pi=1) = \Pr(s=1|\pi=0) = q.$$
(1)

In other words, q represents the probability that the signal is the opposite of the underlying state. A higher q thus represents a *noisier* information system. We assume that 0 < q < 1/2, so that s = 1 can be appropriately labeled as the good signal and s = 0 as the bad signal based on the implied likelihood of the high and low state, respectively.² We assume that the signal s is the firm's private information and unverifiable.

At t = 1, the firm offers a compensation contract in order to hire a manager from the candidate pool. For simplicity, we assume that the firm has no excess cash and cannot make payments to the manager unless the project succeeds and generates cash flows. Accordingly, the firm's compensation contract to the manager is a wage $w \ge 0$ payable if and only if the

²In the main model, we assume, for simplicity, a symmetric information system in which q captures the noisiness of both the good the bad signals. In Section 4, we extend the model to consider an asymmetric information system and examine the effect of accounting conservatism on the screening of managers.

project succeeds.³ We allow the firm to optimally tailor its wage structure. In particular, it can be made contingent on the manager's reported type.

We normalize the managers' outside option to zero, and assume that they prefer to remain unemployed when they are indifferent. Therefore, managers are willing to accept the firm's contract if their expected net payoff from working in the firm is strictly positive.⁴ For simplicity, we assume a one-time random matching between the firm and the pool of managers willing to accept the firm's contract. Upon his employment, the manager reports his type $\hat{\theta}$. We place no restrictions on the manager's reporting choice.

At t = 2, the firm receives the private signal s from its internal information system. Upon observing the signal and conditional on the manager's reported type $\hat{\theta}$, the firm chooses whether to invest in its risky project. If the firm chooses not to invest, both the firm and its manager receive zero payoffs. Alternatively, if the firm chooses to invest, it incurs an investment cost k > 0. Investment also incurs a cost c > 0 from the manager regardless of whether it eventually succeeds. This can be interpreted as the direct personal cost the manager needs to bear as long as investment is made.⁵ We assume that k + c < 1 to ensure that the net surplus from the project is positive if it succeeds.

2.2 Discussion of Assumptions

We now discuss and motivate several key assumptions of our model.

First, we assume that the firm's signal s is private and unverifiable so that the firm cannot *ex-ante* commit to an investment strategy based on the realization of the signal. Similar assumptions are often made in the incomplete contracting literature (e.g., Dewatripont and Tirole, 1994). In practice, much of the information known privately to the firm's board of directors often reflects the directors' own subjective assessments of the project's prospect; accordingly, specifying the information content of the signals and how the firm should respond

 $^{^{3}}$ Appendix A.1 considers an extension that allows the manager to be compensated even when the project fails. Our main results regarding the screening effect of information quality remain intact.

⁴Alternatively, we can assume the managers prefer to be employed when indifferent, but the value of their outside option is strictly positive. We present the analysis of this extension in Appendix A.2. The results are qualitatively the same.

⁵In other words, to maintain focused on the screening mechanism in the presence of adverse selection, we do not model hidden effort choices by the manager or any resulting moral hazard problem.

to them *ex-ante* is too costly, making the signals non-contractible (Laux and Laux, 2021).

Second, we assume that the firm's choice of information quality q is made *ex-ante* and observable before the firm hires the manager. Similar assumptions are commonly made in the Bayesian persuasion literature.⁶ This assumption is essential as it allows us to study how the firm's informational choice affects its screening of potential manager candidates. We interpret such informational choices broadly, such as the composition, dedication, and industry experience of the firm's board of directors. These reflect persistent and fundamental structures of the firm that are unlikely to fluctuate in the short run.

Finally, we assume a one-time random matching between the firm and the pool of manager candidates willing to accept the firm's contract. This is mainly for simplifying the structure of the managerial labor market. It rules out the competition among managers and any potential repeated signaling or bargaining games. However, the fact that each candidate can decide whether to join the managerial pool after seeing the contract is crucial. As we explain later, this allows the firm to use the contract terms to shape the distribution of managers that it can potentially be matched with, i.e., the contract serves as a screening device for the firm. The assumption can also be relaxed, for example, by allowing some sorting between the manager and the firm, or by allowing the firm to take more than one draw from the managerial pool. As long as there is some randomness in the matching process or some costs every time the firm samples its managerial pool, our mechanism remains qualitatively intact.

2.3 Optimization Objectives and Equilibrium

Because type is the manager's private information, the firm faces an adverse selection problem. The firm's compensation contract and investment policy must therefore provide each manager with the incentives to report his type truthfully. Formally, let $p_s(\hat{\theta}) \equiv \Pr(\pi = 1|s, \hat{\theta})$ denote the conditional probability that the project will succeed given the signal s and the manager's reported type $\hat{\theta}$, and $w(\hat{\theta})$ denote the wage to the manager at success. Because the firm cannot *ex-ante* commit, its investment decision, denoted by $x(s, \hat{\theta})$, must be *ex-post*

⁶See, for example, Kamenica and Gentzkow (2011), Michaeli (2017), Bertomeu, Cheynel, and Cianciaruso (2021), Friedman, Hughes, and Michaeli (2020, 2022), Dordzhieva, Laux, and Zheng (2022), among others.

optimal, i.e.,

$$x(s,\hat{\theta}) = \begin{cases} 1, \text{ if } p_s(\hat{\theta})[1-w(\hat{\theta})] > k, \\ 0, \text{ otherwise.} \end{cases}$$
(2)

Given this investment policy, each manager forms rational expectations of the likelihood of receiving investment and chooses his reporting strategy $\hat{\theta}$ to maximize his expected utility from the contract, denoted by

$$R_{\hat{\theta}}(\theta) = \mathbb{E}[x(s,\hat{\theta})(w(\hat{\theta}) - c)], \qquad (3)$$

Following the convention, we will focus on incentive-compatible (IC) contracts under which each manager finds it optimal to report his type truthfully, i.e.,

$$\theta = \hat{\theta}^* \equiv \arg \max_{\hat{\theta}} R_{\hat{\theta}}(\theta), \text{ for all } \theta.$$
(4)

We will then drop the notation $\hat{\theta}$ in the subsequent analyses as long as the IC condition is met or imposed. For example, the manager's expected utility from the contract in the equilibrium is simply denoted by $R(\theta) \equiv R_{\hat{\theta}^*=\theta}(\theta)$. This is commonly known as the managerial rent, which refers to the utility that a manager needs to receive in exchange for revealing his private information truthfully.

The manager will accept the contract if and only if he receives positive rent from the firm's contract. That is, the firm's managerial pool Θ is defined as

$$\Theta = \{\theta : R(\theta) > 0\}.$$
(5)

The firm's objective is to maximize its ex-ante expected payoff before matching with a manager and has three instruments (controls) to do so: wage w, the investment policy x, and the information quality q. Because our focus is the impact of information quality on

firm value, we write the firm's objective as $\max_{q} V(q)$, where

$$V(q) = \max_{x,w} \int_{\Theta} \mathbb{E} \left[x(s,\theta)(\pi - w(\theta) - k) \right] dF(\theta),$$
(6)

denotes the expected firm value under a given level of information quality.⁷ Consequently, we define a firm's contract as *optimal* under a given q, and refer to the policies and payoffs under such contract as the *equilibrium* policies and payoffs, if the contract solves (6) subject to constraints (2), (4), and (5). That is, the investment decisions x must be ex-post optimal; the contract must be incentive compatible; and the managerial pool consists of only those with strictly positive rents.

3 Model Solution

This section presents the solution to the model. We derive the equilibrium managerial rent under a given information system in Section 3.1 and present our main result, the screening effect and how it varies with the firm's information quality, in Section 3.2. Section 3.3 offers an alternative explanation for the intuition of the screening effect for interested readers. We explore the overall impact of information quality on firm value in Section 3.4 and discuss some comparative statics in Section 3.5.

3.1 Managerial Rent

We begin with deriving the firm's optimal screening contract (i.e., the wage and investment policy) and the implied equilibrium managerial rent for a given level of information quality. For ease of exposition, we will derive the equilibrium heuristically first, before collecting all the results to present formally. In particular, we will assume that there is an incentive

$$\int_{\Theta} v(\theta) dF(\theta) = \frac{1}{1 - F(\theta_1)} \int_{\theta_1}^1 v(\theta) dF(\theta)$$

⁷To minimize notations, we use $F(\theta)$ as the cumulative density function for the overall, unconditional distribution of θ and use $\int_{\Theta} v(\theta) dF(\theta)$ to represent the conditional expectation of any function $v(\theta)$ given $\theta \in \Theta$. As it will become clear later, $\Theta = \{\theta : \theta > \theta_1\}$ for some θ_1 in the equilibrium. In that case,

compatible contract under which the wage for success is a constant, i.e., $w(\theta) = w$ for all θ . We verify later that this is indeed a property of the optimal contract.

Given the firm's information quality q and the type of the manager hired θ , the probability of all events can be summarized in the following matrix:

	Success $\pi = 1$	Failure $\pi = 0$
Good signal $s = 1$	$\theta(1-q)$	$(1-\theta)q$
Bad signal $s = 0$	heta q	$(1-\theta)(1-q)$

We can define $p_s(\theta)$, the conditional probability of success given the signal s and type θ , as:

$$p_1(\theta) \equiv \Pr(\pi = 1|s=1) = \frac{\theta(1-q)}{\theta(1-q) + (1-\theta)q},$$
(7)

$$p_0(\theta) \equiv \Pr(\pi = 1|s=0) = \frac{\theta q}{\theta q + (1-\theta)(1-q)}.$$
(8)

Conditional on each signal, the firm makes the investment if and only if $p_s(\theta)(1-w) > k$. This implies two cutoff types: θ_0^f and θ_1^f , which represents the point at which the firm is indifferent between investment or not conditional on a bad signal (s = 0) and on a good signal (s = 1), respectively. The superscript f denotes these are cutoffs based on the firm's investment decision. These two cutoffs solve the two corresponding indifferent conditions:

$$p_1(\theta_1^f)(1-w) = k,$$
(9)

$$p_0(\theta_0^f)(1-w) = k.$$
(10)

It is straightforward to show that $\theta_1^f < \theta_0^f$ when q < 1/2. Intuitively, for any given θ , the good signal is more likely to be associated with success than the bad signal is. Therefore, the minimal type of manager that the firm is willing to invest in is lower with the good signal than with the bad signal. Moreover,

$$\lim_{\theta \to 0} p_0(\theta) = \lim_{\theta \to 0} p_1(\theta) = 0, \tag{11}$$

$$\lim_{\theta \to 1} p_0(\theta) = \lim_{\theta \to 1} p_1(\theta) = 1, \tag{12}$$

which means that as the manager's type approaches zero (one), the conditional likelihood of success approaches zero (one) regardless of the signal. Since the return from investment is strictly negative (positive) when the success likelihood is zero (one), the space of managerial type is divided into three "zones" based on whether the manager will receive the investment or not if he reports his type truthfully:

- Low-type managers with $\theta \leq \theta_1^f$ belong to the "no-investment" zone in which the project will be scrapped regardless of the signal, and thus receive no rent, i.e., $R(\theta) = 0$.
- High-type managers with $\theta > \theta_0^f$ belong to the "unconditional investment" zone, in which investment will be made regardless of the signal. The rent for managers in this zone, denoted by $R_u(\theta)$, is

$$R_u(\theta) = \theta w - c. \tag{13}$$

• Intermediate-type managers with $\theta_1^f < \theta \leq \theta_0^f$ belong to the "conditional investment" zone, in which investment will be made if and only if the firm receives the good signal. The rent for managers in this zone, denoted by $R_c(\theta)$, is

$$R_c(\theta) = \theta(1-q)(w-c) - (1-\theta)qc.$$
(14)

The left panel of Figure 2 illustrates these three functions: R = 0, $R_u(\theta)$, and $R_s(\theta)$ for the entire space of $\theta \in (0, 1)$. Note that both R_u and R_s can be lower than zero if θ is sufficiently low. This is because investment is risky not only to the firm but also to the manager: he has to bear a cost c and only receives the wage w if the project succeeds. This leads to an important observation regarding incentive compatibility: once placed in each zone, the manager's rent is a function of his true type only. Thus, the only potential benefit from misreporting his type is to distort the firm's investment decision by manipulating the firm's belief about the manager's success likelihood. Since the manager can freely choose which investment zone he wishes to be in through his report, a contract is incentive compatible if and only if the manager's equilibrium rent is the upper segments of all three functions $(R = 0, R_u, \text{ and } R_s)$, shown in the right panel of Figure 2:

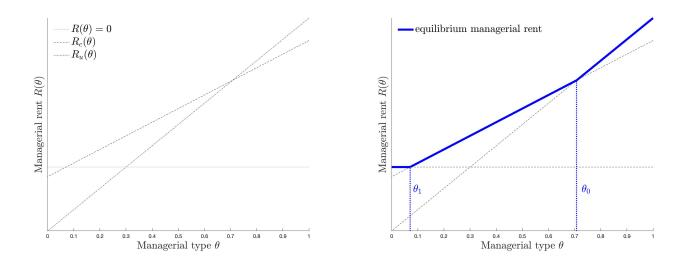


Figure 2: This figure illustrates the construction of the equilibrium managerial rent function $R(\theta)$. The left panel plots the managerial rent for the three investment zones for all $\theta \in (0, 1)$: $R(\theta) = 0$ (no-investment, dotted line), $R_c(\theta)$ (conditional investment, equation (14), dashed line), and $R_u(\theta)$ (unconditional investment, equation (13), dashed-dotted line). The right panel plots the equilibrium rent (blue solid line), which is the upper segment of the individual rent functions shown in the left panel. θ_1 and θ_0 correspond to the left and right boundaries of the conditional investment zone in the equilibrium defined in (17) and (18), respectively.

The equilibrium managerial rent has two kink points. The left kink, denoted by θ_1^m , represents the manager that receives equal rents from being in the no-investment zone or in the conditional investment zone, and solves

$$\theta_1^m (1-q)(w-c) - (1-\theta_1^m)qc = 0, \tag{15}$$

where the superscript m indicates that this is a cutoff based on the manager's reporting strategy. The right kink, denoted by θ_0^m , represents the manager that receives equal rents from being in the conditional investment or the unconditional investment zones, and solves

$$\theta_0^m (1-q)(w-c) - (1-\theta_0^m)qc = \theta_0^m w - c.$$
(16)

Incentive compatibility thus requires that all managers form the correct rational expectation regarding the boundaries of each investment zone, and no manager is strictly better off relocating himself into a different zone by misreporting his type. That is, a contract is incentive compatible only if

$$\theta_1^f = \theta_1^m \equiv \theta_1,\tag{17}$$

$$\theta_0^f = \theta_0^m \equiv \theta_0. \tag{18}$$

If one of these two conditions is not met, e.g., if $\theta_0^f < \theta_0^m$, then managers with type $\theta \in (\theta_0^f, \theta_0^m)$ will receive unconditional investment if they report their types truthfully. However, their rents are higher if they are in the conditional investment zone, which they can achieve by under-reporting their type, violating incentive compatibility. Intuitively, these are managers with intermediate levels of θ , which represent a modest unconditional probability of success. They are better off being in the conditional investment zone, where they can receive higher rents by free-riding the firm's signal regarding their likelihood of success. Similarly, if $\theta_0^m < \theta_0^f$, some managers with type $\theta \in (\theta_0^m, \theta_0^f)$ are better off over-reporting their type in order to receive unconditional investment. These are managers with sufficiently high unconditional success probability and can obtain more rents from maximizing the likelihood of receiving the wage payment, which is possible only if the investment is made.

Finally, we prove that although wage is allowed to be made contingent on the manager's reported type, the firm will optimally choose not to do so and instead offer a flat wage w^* to all managers. The complete argument is in the appendix but the intuition is as follows. First, wage must be independent of type within each investment zone, otherwise every manager in that zone will always report his type to be the one that earns the highest wage. Consequently, there can be at most two levels of wage, one for intermediate-type managers in the conditional investment zone, and one for high-type managers in the unconditional investment zone. We show that if the former is strictly smaller than the latter, the IC condition (18) will be violated; if the former is strictly larger than the latter, the contract is incentive compatible but not optimal: the firm can do better by lowering the higher wage for the intermediate-type managers in the conditional investment zone, which improves both the screening (i.e., higher θ_1 , discussed in details in Section 3.2) and the firm's profit when the project does succeed. Therefore, the wage must be a constant under the optimal contract.

Collecting all the results, we now formally summarize the optimal screening contract and

the implied equilibrium managerial rent as follows:

Proposition 1 Given the firm's information quality (noise) q, the optimal incentive compatible screening contract that satisfies (17) and (18) has the following properties:

i) The wage for success is a constant given by

$$w = w^* \equiv \frac{c}{k+c}.\tag{19}$$

ii) The implied boundaries of the investment zones are:

$$\theta_1(q) = \frac{q(k+c)}{(1-q) - (1-2q)(k+c)},\tag{20}$$

$$\theta_0(q) = \frac{(1-q)(k+c)}{q+(1-2q)(k+c)}.$$
(21)

iii) The equilibrium managerial rent $R(\theta)$ is given by

$$R(\theta) = \begin{cases} 0 , \ if \ \theta \in (0, \theta_1(q)], \\\\ \theta(1-q)(w^*-c) - (1-\theta)qc , \ if \ \theta \in (\theta_1(q), \theta_0(q)], \\\\ \theta w^* - c , \ if \ \theta \in (\theta_0(q), 1). \end{cases}$$

3.2 The Screening Effect of Information Quality

Proposition 1 leads to our main result of this section: the managerial pool and how it varies with the firm's information quality q.

Proposition 2 Under the optimal screening contract characterized in Proposition 1, the firm's managerial pool consists of all the managers with type higher than a cutoff level: i.e., $\Theta = \{\theta : \theta > \theta_1(q)\}, \text{ where } \theta_1(q) \text{ is given by (20)}.$ The cutoff is increasing in the noisiness of the firm's signal, i.e., $\theta'_1(q) > 0$ for all q.

Proposition 2 follows naturally from the properties of the optimal screening contract summarized in Proposition 1. Because only managers with strictly positive rent in the equilibrium will join the managerial pool, the pool consists of all managers with types higher than $\theta_1(q)$, i.e., all managers in the conditional and unconditional investment zones, and the minimal type of the managerial pool is also the left boundary of the conditional investment zone.

Importantly, $\theta_1(q)$ is an *increasing* function in q, meaning that a noisier signal achieves more effective screening of managers by excluding more low-type candidates from the managerial pool. We refer to this as the (positive) *screening effect* of noisier information. Figure 3 (left panel) visualizes such screening effect by plotting two rent functions under different levels of q and their corresponding $\theta_1(q)$. Intuitively, given that the equilibrium wage is constant, θ_1 solves

$$p_1(\theta_1) = \frac{k}{1 - w^*} = k + c, \tag{22}$$

where $p_1(\theta)$, given in (7), is an increasing function of θ and a decreasing function of q. The more precise the signal, the higher $p_1(\theta)$ is for any θ , once a good signal is observed. Consequently, higher-quality information (i.e. lower q) lowers the minimal type of manager with whom the firm is willing to invest under a good signal. This expands the left boundary of the conditional investment zone, allowing more managers with lower θ to have the opportunity to trigger investment. These managers in turn can expect to receive positive rents and thus are willing to join the managerial pool. In contrast, when information quality decreases (i.e., q increases), $p_1(\theta)$ is less informative about the likelihood of success. As a result, only managers with sufficiently-high types can trigger the investment even under the good signal, and more low-type managers are left in the no-investment zone and thus out of the managerial pool.

Put differently, the firm in our model has two objectives: screening for high-ability managers, and investing only when they know the project will succeed. The benefit of a better signal is reflected in the latter objective by improving the firm's assessment of the likelihood of success from the unconditional probability θ to the conditional probability $p_1(\theta)$. However, this improvement of the success likelihood also benefits the intermediate-type managers with modest unconditional success probability, who otherwise would not be given the investment

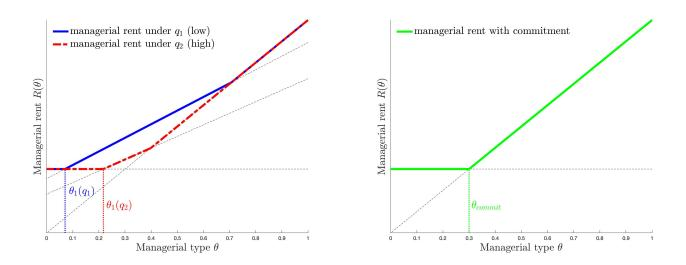


Figure 3: The left panel plots the equilibrium rent functions and the resulting $\theta_1(q)$, the minimal type in the firm's managerial pool, under different levels of information quality q_1 and q_2 , where $q_1 < q_2$. The right panel plots the rent function and the resulting θ_{commit} , the minimal type in the firm's managerial pool, for the "with-commitment" benchmark discussed in Section 3.3.

without the (good) signal. Thus, a better signal also bears the cost of drawing more of those managers to the managerial pool, undermining the first objective of screening. In comparison, lower information quality reduces the accuracy of the firm's assessment of the success likelihood, which hurts not only the firm but also the intermediate-type managers, thus allowing the firm to achieve more effective screening by excluding more of those managers from the managerial pool.

3.3 The Role of Commitment

We have so far established how the screening of managers depends on the quality of the firm's information. Given this is the central result of the paper, we offer in this section an alternative understanding of its underlying intuition based on its connection with the firm's (lack of) commitment power. Readers who are more interested in the implications of our model can skip this section and move on to the next.

Consider the case in which the firm *can* ex-ante commit to any investment policy regardless of the signal. Suppose the firm's objective is to achieve the best screening result (i.e., maximizing the minimal type in the managerial pool) while still offering the equilibrium wage $w^* = c/(k + c)$ found in (19) for success.⁸ The firm's optimal policy is to offer w^* to all managers and commit to scrapping (continuing) all investments if the manager's reported type is less (more) than $\theta_{commit} = c/w^*$. In other words, the space of managers is partitioned into two zones only: the "no investment" zone for low-type managers (i.e., $\theta < \theta_{commit}$) who also earn zero rent, and the "unconditional investment" zone for high-type managers (i.e., $\theta > \theta_{commit}$) who earn positive rent. The right panel of Figure 3 illustrates the managerial rent and the resulting managerial pool under this contract. The firm achieves the best possible screening result because $\theta_{commit} = c/w^* > \theta_1(q)$ (given in equation (20)) for any $q \in (0, 1/2)$. Intuitively, the ability to commit to investment policies eliminates the "conditional investment" zone, where the firm's private signal is used. This lowers the rent for intermediate-type managers (to zero) and thus excludes them from the managerial pool.

Without commitment, the firm is unable to sustain this screening result. The lack of commitment creates a conditional investment zone for intermediate-type managers who rationally expect some rents in the equilibrium. This is because $p_1(\theta)$, the conditional probability of success, is sufficiently high for these managers. Consequently, while the firm would like to exclude most of them from the managerial pool by committing never to invest, it is not subgame optimal to do so once a good signal is observed. A more precise signal (i.e., lower q) increases $p_1(\theta)$ for all θ , thus lowering the minimal type of managers that expects to receive investment (and thus positive rents) in the equilibrium, drawing them to the managerial pool.⁹

In contrast, a noisier signal improves the firm's screening result by lowering the conditional probability of success given the good signal, causing the firm to scrap more often for the intermediate-type managers. This intuition can be best illustrated in the extreme case in which the signals are completely uninformative (i.e., q = 1/2). This is equivalent to no signal

⁸Technically speaking, with commitment, the firm can offer any wage w > c because the IC conditions (17) and (18) are no longer relevant when the firm can commit to any θ_s^f . We assume the firm still offer the equilibrium wage w^* here to simplify the illustration of the role of commitment.

⁹In addition, the lack of commitment implies that the firm cannot offer any wage $w < w^*$ while maintaining incentive compatibility. It can be shown that $\theta_0^f < \theta_0^m$ if $w < w^*$. Therefore, managers with type $\theta \in$ (θ_0^f, θ_0^m) will have the incentive to misreport their type and be placed into the conditional investment zone, which yields them higher rents than reporting truthfully and being placed into the unconditional investment zone. Therefore, compared to the "with-commitment" benchmark, the lack of commitment raises the wage needed to maintain incentive compatibility and creates the conditional investment zone that attracts some intermediate-type managers to the managerial pool.

being available, and the firm only makes investment decisions based on the reported managerial type. Consequently, the equilibrium coincides with the "with-commitment" equilibrium described above, where the firm achieves the best screening result.¹⁰ In short, the effect of the precision of the signal on the firm's screening result is related to the friction generated by the lack of commitment. Noisier information mitigates the firm's lack of commitment issue by lowering the usefulness of the signal, thus increasing the likelihood of the scenarios in which the firm can commit to (i.e., no investment as long as the manager's type is low and invest only when type is sufficiently high).

The role of commitment in our model shares some similarity with that in Zhu (2022) which, unlike us, studies a dynamic moral hazard problem. In that model, the firm can gather information about the performance of the employees through continuous monitoring, but cannot commit not to use the information for excessive punishment. Anticipating this, employees ex-ante demand a contract with low pay-performance-sensitivity. This reduces the likelihood of ex-post punishment but also the incentives for the employees to exert effort, leading to an overall decline of the workforce productivity. Different from Zhu (2022), we study an adverse selection problem arising from unobservable managerial type. The firm cannot commit not to use the private signal to make investment decision, which attracts rent-seeking low-type manager and lowers the average quality of the managerial pool. Moreover, high-quality information in Zhu (2022) is always beneficial to the firm, but the production of such information is costly (e.g., requiring impatient firm investors to wait longer). In our model, the quality of information is intrinsically costless but carries two endogenous effects (screening versus informed investment) that manifest in opposite directions.

3.4 Information Quality and Firm Value

We are now ready to examine the overall relationship between information quality and the ex-ante firm value V(q), defined in (6). Given the contract described in Proposition 1, V(q)

¹⁰Of course, the "with-commitment" equilibrium is not necessarily the optimal for the firm overall, due to the same tradeoff between better screening and more informed investment described in the previous section.

can be written as

$$V(q) = \left(\frac{1}{1 - F(\theta_1)}\right) \left[\int_{\theta_1}^{\theta_0} v_c(\theta) dF(\theta) + \int_{\theta_0}^1 v_u(\theta) dF(\theta)\right],\tag{23}$$

where

$$v_c(\theta) = \theta(1-q)(1-w^*-k) - (1-\theta)qk,$$
(24)

$$v_u(\theta) = \theta(1 - w^*) - k, \tag{25}$$

 w^* , θ_1 , and θ_0 are given in (19), (20), and (21). $v_c(\theta)$ and $v_u(\theta)$ represents respectively the firm's expected payoff from hiring a θ -type manager in the conditional and unconditional investment zones.

The firm's information quality affects the firm value through three channels: θ_1 , the lowest type in the managerial pool; θ_0 , the boundary between the conditional and unconditional investment zones; and the slope of $v_c(\theta)$ in the conditional investment zone. The first channel corresponds to the screening effect: the firm's objective of hiring the best manager. The second and third channels reflect the firm's objective of investing when the project is likely going to succeed. To better illustrate the impact of information quality on firm value through these two objectives, differentiating (23) with respect to q and observing that $v_c(\theta_1) = 0$ and $v_c(\theta_0) = v_u(\theta_0)$ in the equilibrium, we have:

$$V'(q) = \frac{\partial V}{\partial \theta_1} \frac{d\theta_1}{dq} + \frac{\partial V}{\partial \theta_0} \frac{d\theta_0}{dq} + \left(\frac{1}{1 - F(\theta_1)}\right) \left[\int_{\theta_1}^{\theta_0} \frac{\partial v_c(\theta)}{\partial q} dF(\theta)\right]$$
(26)

$$=\underbrace{V(q)\left(\frac{f(\theta_1)}{1-F(\theta_1)}\right)\theta_1'(q)}_{\text{screening effect, }>0} +\underbrace{\left(\frac{1}{1-F(\theta_1)}\right)\left[\int_{\theta_1}^{\theta_0}\frac{\partial v_c(\theta)}{\partial q}dF(\theta)\right]}_{\text{change in investment profit, }<0}.$$
(27)

The first term in (27) reflects the marginal screening effect, which is positive because $\theta'_1(q) > 0$ (Proposition 2). The second term in (27) reflects the marginal change in the firm's investment profit in the conditional investment zone, which is negative because $\partial v_c(\theta)/\partial q < 0$. That is, a noisier signal erodes the firm's expected profit in the conditional investment zone by reducing the informativeness of the good signal. Altogether, (27) demonstrates the tradeoff the firm faces when designing an optimal information system.

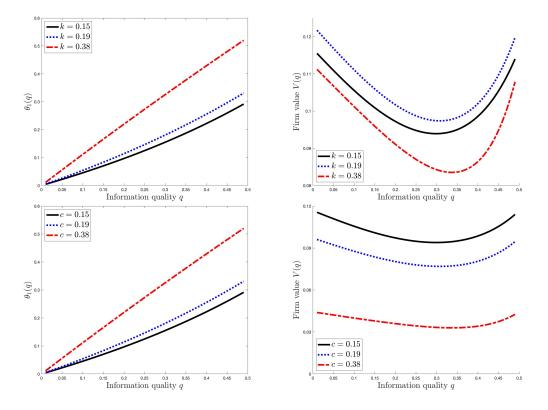


Figure 4: The left panels plot $\theta_1(q)$, the minimal type in the firm's managerial pool, given by (20). The right panels plot V(q), the ex-ante firm value, given by (23)-(25). In the top two panels, c = 0.15. In the bottom two panels, k = 0.15. θ follows uniform distribution.

Figure 4 depicts several numerical examples for $\theta_1(q)$ and the firm value V(q). In all the examples, θ_1 decreases in q, consistent with the prediction in Proposition 2. The U-shaped firm value V(q) also echoes other studies (e.g., Morris and Shin, 2002; Goldstein and Yang, 2019; etc.) showing that the value of information quality is non-monotonic. However, unlike the prior studies, our result is driven by a novel tradeoff between more effective screening and more informed investment. While proving all the properties of V(q) (such as its global convexity) illustrated by these numerical examples turns out to be analytically challenging, we can nonetheless prove the key takeaway—that neither more nor less precise information is always necessarily better for the firm—under certain conditions:

Proposition 3 If θ follows a uniform distribution, then there exists $0 < \underline{q} < \overline{q} < 1/2$ such that V'(q) > 0 for all $q > \overline{q}$ and V'(q) < 0 for all q < q.

Proposition 3 states that the screening effect dominates when the firm's information quality is sufficiently low, and an improvement of information quality (i.e., lowering q) for these firms may actually decrease their value. This can be easily seen algebraically in (27): when q = 1/2 (meaning that the signal is useless), $\theta_0 = \theta_1$, and only the first term that corresponds to the screening effect exits. Therefore, V'(1/2) > 0, and by continuity, V'(q)must be positive for q that is sufficiently high. Intuitively, the benefit from the signal is more informed investment in the conditional investment zone. When the signal is not very informative, the firm relies less on the signal for investment. The conditional investment zone shrinks, manifesting mostly the screening effect. In contrast, when the signal is very precise (i.e., q is close to zero), the firm makes most of its investment decision based on the signal. The conditional investment zone is wide, and any deterioration of the precision of the signal has a substantial negative effect on the return to investment in that zone and thus, the overall firm value (i.e., V'(q) < 0).

Results of this section have important implications for the firm's design of its internal information system. While a perfect information system (i.e., q near zero) is valuable, marginal improvements of information quality are not always beneficial. In practice, producing useful information for operational decisions such as investment is often costly and requires a substantial amount of subjective judgment, rendering a perfect information system infeasible and any significant improvement of an existing system challenging. Given these constraints, the overall impact of gradual adjustments of information system should be evaluated with caution. Our results also provide a possible explanation for the observed heterogeneity in both the quality of internal information system and how information is utilized. In practice, firms vary substantially in their manners and intensities of conducting internal monitoring or auditing, and managers are allowed various degrees of latitude in making operational decisions. Our results suggest that such diversity could be the result of firms optimally balancing the direct effect of more informed decisions and the indirect screening effect of information. In particular, a lack of frequent monitoring and auditing or a large degree of liberty for the managers are not necessarily the result of failure in internal governance.

3.5 Comparative Statistics

This section derives some comparative statics of our main results. To maximize transparency, our model is intentionally made simple with only two parameters, both pertaining to the cost of investment: k, the firm's physical cost, and c, the manager's personal cost. The proposition below summarizes how they affect the screening of managers and the overall firm value:

Proposition 4 Fixing any signal quality q > 0, $\theta_1(q)$, the minimal type in the managerial pool, increases with the firm's investment cost k and the manager's investment cost c. That is, $\partial \theta_1 / \partial k > 0$, and $\partial \theta_1 / \partial c > 0$.

Suppose θ follows a uniform distribution. Firm value is decreasing in the manager's investment cost c when the signal is either perfectly informative (i.e., q = 0) or completely uninformative (i.e., q = 1/2). That is, $\partial V(0)/\partial c < 0$ and $\partial V(1/2)/\partial c < 0$. Firm values in those states are increasing in the firm's investment cost k when k is low and decreasing in k when k is high. That is, there exists k^* such that $\partial V(0)/\partial k > 0$ and $\partial V(1/2)/\partial k > 0$ when $k < k^*$, and $\partial V(0)/\partial k < 0$ and $\partial V(1/2)/\partial k < 0$ when $k > k^*$.

Proposition 4 entails two sets of results. First, both the firm's investment cost k and the manager's investment cost c have the same *positive* screening effect by increasing θ_1 . Intuitively, θ_1 represents the lowest type the firm needs in order to invest when receiving the good signal. Because both k and c represent the cost of investment but do not affect the gross return or the probability of success when signal quality q is given, the higher those costs, the higher the managerial type needed for investment to take place.¹¹ The left panels of Figure 4 illustrate these results.

However, while a higher k or c improves the screening, both erode the firm's net return (profit) from investment. The second set of results of Proposition 4 says that in the extreme cases of perfectly informative or uninformative signals, the erosion of the firm's profit from investment dominates for all values of c. Given that firm value V(q) is mostly U-shaped in q,

¹¹Based on the alternative intuition discussed in Section 3.3, a higher cost of investment mitigates the firm's lack of commitment problem by forcing the firm to withhold investment from a larger set of low-type managers even under the good signal.

a higher c lowers the firm value for all q, as illustrated by the lower right panel of Figure 4.¹² Interestingly, the effect of k on the firm value is non-monotonic: when k is low, the screening effect dominates, and firm value is increasing when k becomes larger. When k is high, the erosion of investment profit dominates, and firm value is lower when k becomes larger. In other words, given q and c, there exists an interior optimal level of k that maximizes the firm value, as illustrated by the upper right panel of Figure 4.

Proposition 4 generates some interesting implications. If the firm has some control over the magnitude of the investment costs, the firm is better off driving down the manager's investment cost c as low as possible. Meanwhile, the firm does not always benefit from lowering the physical investment cost k. When such cost is low, a marginal increase of such cost may improve overall firm value by attracting on-average more capable managers through a positive screening effect.

4 Information Quality and Accounting Conservatism

The baseline model so far assumes a symmetric information structure in which the good and bad signals are equally informative. The extant literature has also explored asymmetric information structures especially that under conservative accounting, which entails a downward bias such that bad signals are more likely to be disclosed than good signals (e.g., as in Gigler, Kanodia, Sapra, and Venugopalan, 2009, Caskey and Laux, 2017, etc.). This section extends the baseline model by introducing conservative bias in the information system and compares the screening effect of accounting conservatism and that of information noise.

Specifically, we modify the model to allow the firm to choose the noisiness of the signal and the degree of conservatism separately. Let λ represents the firm's choice of conservatism, we assume

$$\Pr(s=0|\pi=1) = q + \lambda,\tag{28}$$

$$\Pr(s=1|\pi=0) = q - \lambda. \tag{29}$$

¹²While we are unable to analytically prove these results other than at q = 0 or q = 1/2, we have not found any exceptions for any $q \in (0, 1/2)$ in our numerical exercises.

That is, while information noise q affects the likelihood that the signal is the opposite of the underlying state, conservatism λ always increases the likelihood of the bad signal. We assume $\lambda < q < 1/2$ so that both probabilities above are well defined. Put differently, given θ , the probability of all events can be summarized as follows:

	Success $\pi = 1$	Failure $\pi = 0$
Good signal $s = 1$	$\theta(1-q-\lambda)$	$(1-\theta)(q-\lambda)$
Bad signal $s = 0$	$\theta(q+\lambda)$	$(1-\theta)(1-q+\lambda)$

Applying the same solution method used for deriving Proposition 1, we can summarize the screening effects of information noise and conservatism as follows:

Proposition 5 Given the firm's information quality (noise) q and the level of conservatism λ , the optimal incentive compatible screening contract has the following properties:

- 1. Wage $w = w^*$, where w^* satisfies (19).
- 2. The space of θ is divided into the same three regions as described in Proposition 1, where the boundaries of the conditional investment zones are:

$$\theta_1(q,\lambda) = \frac{(q-\lambda)(k+c)}{(1-q-\lambda)(1-k-c)+(q-\lambda)},\tag{30}$$

$$\theta_0(q,\lambda) = \frac{(1-q+\lambda)(k+c)}{q+\lambda+(1-2q)(k+c)}.$$
(31)

3. The manager's equilibrium rent is given by

$$R(\theta) = \begin{cases} 0, & \text{if } \theta \in (0, \theta_1(q, \lambda)] \\\\ \theta \left[(1 - q - \lambda) w^* - (1 - 2q)c \right] - (q - \lambda)c, & \text{if } \theta \in (\theta_1(q, \lambda), \theta_0(q, \lambda)) \\\\ \theta w^* - c, & \text{if } \theta \in (\theta_0(q, \lambda), 1) \end{cases}$$

The managerial pool consists of all the managers with types higher than the cutoff level $\theta_1(q,\lambda)$, i.e., $\Theta = \{\theta : \theta > \theta_1(q,\lambda)\}$. The cutoff is increasing in the noisiness of the firm's

signal while decreasing the firm's conservatism, i.e.,

$$\frac{\partial \theta_1(q,\lambda)}{\partial q} > 0, \quad and \quad \frac{\partial \theta_1(q,\lambda)}{\partial \lambda} < 0 \tag{32}$$

for all $0 \leq \lambda < q < 1/2$.

Figure 5 illustrates the different screening effects of information noise and conservationism. The effect of the former is depicted in the left panel (which is qualitatively analogous to the left panel of Figure 3). An increase in the information noisiness means the signal is less valuable. The firm thus relies less on the signal for the investment decision, which leads to a smaller conditional investment zone and lower managerial rent in that zone, generating a positive screening effect.

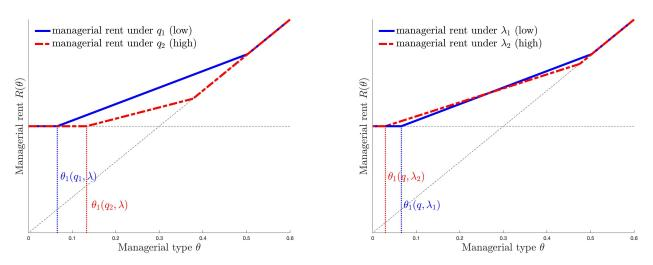


Figure 5: This figure illustrates the different screening effects of information noise q and accounting conservatism λ . The left panel shows the effect of an increase in q (i.e., $q_2 > q_1$) while holding λ constant. The right panel shows the effect of an increase in λ (i.e., $\lambda_2 > \lambda_1$) while holding q constant. In both panels, the blue solid line corresponds to a smaller q or λ while the red dashed line corresponds to a larger q or λ . θ_1 corresponds to the minimal type in the managerial pool as given in (30).

In contrast, the effect of conservatism, depicted in the right panel of Figure 5, suggests the opposite screening effect. On the one hand, more conservative accounting implies that the bad signal is noisier, which increases the conditional probability of success when the firm receives such a signal. As a result, the firm is more willing to continue investment for lower type manager, which means that θ_0 , the right boundary of the conditional investment zone, decreases as λ increases. However, when the firm is more conservative, the good signal becomes *more informative* of actual success. As a result, the firm is also more willing to continue investment conditional on the good signal even for a low-type manager. This expands the left boundary of the conditional investment region as θ_1 is lower. This effect is particularly strong for the low-type managers who are far away from the right-boundary of the conditional investment region shifts more to the left when the bad signal). Altogether, the conditional investment region shifts more to the left when the firm is more conservative. Since the screening effect is determined by the left boundary of the conditional investment zone, more conservatism leads to a decline in θ_1 .

In short, while both information noisiness and accounting conservatism affect the degree to which the firm relies on the signal for the investment decision, the two have contrasting impact on the screening of managers. Noisier information leads to positive screening (i.e., an improvement of the minimal type in the managerial pool) while more conservative accounting leads to the opposite screening result.

5 Conclusion

Internal information is vital for the success of modern businesses. Conventional wisdom suggests that firms should design their internal information systems to be as precise as possible in order to make the most efficient operational decisions. In this paper, we highlight a novel mechanism through which a firm, when facing an adverse selection problem arising from unobservable managerial ability, may benefit from designing a noisy information system in order to facilitate the screening of managers. The tradeoff between more effective screening and more informed investment results in the ex-ante firm value to be non-monotonic in information quality, and a marginal improvement of information quality does not necessarily lead to an overall improvement of firm value. Accounting conservatism has the opposite screening effect as information noise, because more conservative accounting reduces the expected quality of managers.

Our model can be extended in several directions. For simplicity, we consider a single representative firm facing a pool of managerial candidates. Introducing additional firms and allowing competition among them could produce new, insightful predictions. We also focus on adverse selection as the primary agency friction and consider a static model in which information is generated and used only once. Exploring the role of internal information in disciplining undesirable managerial actions could be fruitful, especially in a dynamic environment following the literature of dynamic moral hazard and monitoring (e.g., Piskorski and Westerfield, 2016; Varas, Marinovic, and Skrzypacz, 2020; Marinovic and Szydlowski, 2021; etc.). We leave topics like these for future research.

Appendix

A Extensions

A.1 Payment for Failure

This section expands the baseline model to allow the firm to also make payments to the manager when the project fails. Let b denote such payment, and let w denote the *extra* payment if the project succeeds, i.e., the total compensation for success is b + w. Then, we can re-write the firm's investment conditions (9) and (10) as

$$p_1(\theta_1^f)(1-w) = \hat{k}, \tag{33}$$

$$p_0(\theta_1^f)(1-w) = \hat{k}, \tag{34}$$

where $\hat{k} = k + b$. Similarly, (15) and (16) can be re-written as

$$\theta_1^m (1-q)(w-\hat{c}) - (1-\theta_1^m)q\hat{c} = 0, \tag{35}$$

$$\theta_0^m (1-q)(w-\hat{c}) - (1-\theta_0^m)q\hat{c} = \theta_0^m w - \hat{c}, \tag{36}$$

where $\hat{c} = c - b$. It is straightforward to see that these conditions are identical to (9), (10), (15) and (16) with a mere change of variables: \hat{k} and \hat{c} instead of k and c. Thus, the exact same analysis used in Section 3 applies. The optimal extra wage for success is $w = \hat{c}/(\hat{k} + \hat{c})$. The contract is incentive compatible: all managerial candidates will report their types truthfully and are divided into the same three investment zones with the following boundaries:

$$\theta_1(q) = \frac{q(\hat{k} + \hat{c})}{(1-q) - (1-2q)(\hat{k} + \hat{c})} = \frac{q(k+c)}{(1-q) - (1-2q)(k+c)},\tag{37}$$

$$\theta_0(q) = \frac{(1-q)(\hat{k}+\hat{c})}{q+(1-2q)(\hat{k}+\hat{c})} = \frac{(1-q)(k+c)}{q+(1-2q)(k+c)}.$$
(38)

These are identical to the boundaries derived in the baseline model (20 and 21) and are *not* functions of b. In other words, the screening effect of information quality, which is reflected by how θ_1 varies with q (i.e., Proposition 2), is *not* affected by the firm's ability to make payments for failure.

A.2 Positive Outside Option Value

This section explores a variation of the baseline model in which each manager has an outside option worth $R_{\min} > 0$. We first presents the case in which R_{\min} is a constant. Then, we demonstrate the robustness of the model predictions when R_{\min} is an increasing function of managerial type θ . We also assume that when indifferent, managers prefer to be employed. This is without the loss of generality, as the results are virtually identical if we assume indifference implies unemployment instead. Consider first the case in which R_{\min} is a constant. For ease of exposition, we make the following technical assumption:

Assumption 1 The firm's choice of information quality q is bounded by \bar{q} (i.e., $q \leq \bar{q}$), where $\bar{q} < 1/2$. The manager's outside option R_{\min} is a constant satisfying $R_{\min} < c\Delta$ where

$$\Delta \equiv \frac{(1-2\bar{q})(1-k-c)}{(k+c)(1-2\bar{q})+\bar{q}} > 0 \tag{39}$$

In other words, we assume that the firm's signal is not completely uninformative,¹³ and the manager's outside option value is not too high. As it will become clear later, this ensures that the minimal type of the managerial pool is within the conditional investment zone, where the screening effect of information quality manifests.

Since the analysis in Section 3.1 does not depend on the value of outside options, all results in Proposition 1 still apply. That is, the optimal wage is a constant given by (19). The contract is incentive compatible: managers will report their types truthfully, and are divided into three investment zones with boundaries given by (20) and (21). However, because $R_{\min} > 0$, the minimal type in the managerial pool, denoted by θ_{\min} , no longer coincides with the left boundary of the conditional investment zone ($\theta_1(q)$). Instead, θ_{\min} corresponds to the type of the manager whose rent from employment equals his outside option, or $R(\theta_{\min}) = R_{\min}$. The following proposition summarizes the properties of θ_{\min} :

Proposition 6 Suppose each manager's outside option is worth a constant value R_{\min} . Given the firm's information quality q, the contract derived in Proposition 1 is optimal and incentive compatible. The firm's managerial pool is $\Theta = \{\theta : \theta \ge \theta_{\min}(q)\}$, where

$$\theta_{\min}(q) = \frac{(R_{\min} + qc)(k+c)}{((1-q)(1-k-c) + q(k+c))c}$$
(40)

If Assumptions 1 is satisfied, then $\theta_{\min} < \theta_0$, and $\theta'_{\min}(q) > 0$ for all $q \leq \bar{q}$. That is, θ_{\min} is increasing in the noisiness of the firm's signal.

The intuition behind this result is the same as that behind Proposition 2 in the baseline model and can be illustrated using the left panel of Figure 6. When R_{\min} is a constant and not too high, the managerial pool consists of all the managers in the unconditional investment zone and some managers in the conditional investment zone. An increase in the noisiness of the signal narrows the conditional investment zone and lowers the marginal managerial rent in that zone. When information is more noisy, only managers with sufficiently high types can expect to receive rents commensurate with their outside options. Thus, a noisier signal achieves a better screening result by excluding more low-type candidates from the managerial pool.¹⁴

Our results are also qualitatively robust if R_{\min} is an increasing function of θ . That is, if the value of the manager's outside option increases with manager's type. Because the

¹³However, its maximal noisiness \bar{q} can be arbitrarily close to the absolute maximum (1/2).

¹⁴If Assumption 1 is not met, then $\theta'_{\min}(q) > 0$ when q is small, and $\theta'_{\min}(q) = 0$ otherwise. In other words, the screening effect of noisier information still exists, just not for all levels of information quality.

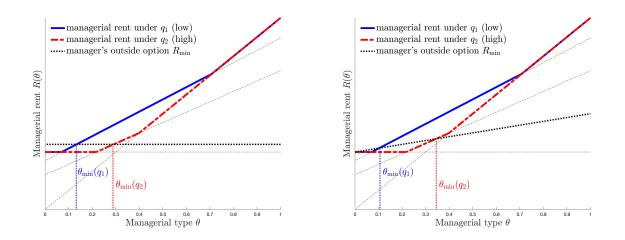


Figure 6: The left panel plots $\theta_{\min}(q)$, the minimal type in the firm's managerial pool, given by (40), under different levels of information quality q_1 and q_2 (where $q_1 < q_2$) when R_{\min} , the manager's outside option (black dotted line), is a positive constant. The right panel plots plot $\theta_{\min}(q)$ under different levels of information quality q_1 and q_2 (where $q_1 < q_2$) when R_{\min} is a linearly increasing function of θ .

analysis and the intuition of this case are very similar to that when R_{\min} is constant, we omit the analysis in the interest of space and present the intuition graphically, using the right panel of Figure 6. In this example, we assume that outside option value increases linearly in type, i.e., $R_{\min} = \rho \theta$ for some $\rho > 0$. As the graph shows, $\theta_{\min}(q)$ is still increasing in q. That is, noisier information still achieves better screening.

Finally, because the distribution of managerial type is continuous, the results of both extensions illustrated in Figure 6 are virtually identical whether the managers prefer employment or not when they are indifferent (i.e., when their rent from employment equals the value of their outside options).

In short, the assumptions in the baseline model—that all managers have outside options worth zero and they favor unemployment when indifferent—are made for ease of exposition only. They do not materially affect the main result that noisier information can facilitate the screening for better managers.

B Proofs

B.1 Proof of Propositions 1 and 2

The proof of Proposition 1 is divided into two parts. First, we solve the equilibrium wage and the boundaries of the conditional investment zones. Then, we show that a constant wage is indeed optimal.

Part I: Define

$$\mu_0(\theta) = \frac{(1-\theta)(1-q)}{\theta q} \tag{41}$$

as the likelihood ratio between failure and success given a bad signal, and

$$\mu_1(\theta) = \frac{(1-\theta)q}{\theta(1-q)} \tag{42}$$

the likelihood ratio between failure and success given a good signal. Then,

$$p_0(\theta) = \frac{\theta q}{\theta q + (1 - \theta)(1 - q)} = \frac{1}{1 + \mu_0(\theta)},$$
(43)

$$p_1(\theta) = \frac{\theta(1-q)}{\theta(1-q) + (1-\theta)q} = \frac{1}{1+\mu_1(\theta)}.$$
(44)

Using these notations, (9) and (10) imply

$$w = 1 - (1 + \mu_1(\theta_1^f))k = 1 - (1 + \mu_0(\theta_0^f))k.$$
(45)

Combining them with (15), and (16), and imposing the incentive compatibility condition $\theta_s^f = \theta_s^m$ (s = 0, 1) yield

$$w = w^* \equiv \frac{c}{k+c},\tag{46}$$

which, substituted into (45), implies

$$1 + \mu_1(\theta_1) = 1 + \mu_0(\theta_0) = \frac{1}{k+c},\tag{47}$$

which yields (20) and (21). It is easy to verify that $\theta_1(q) > 0$, $\theta_0(q) < 1$, and $\theta_1(q) < \theta_0(q)$ always when 0 < q < 1/2. i.e., the three investment zones exist for all $q \in (0, 1/2)$. When q = 0, $\theta_1(0) = 0$ and $\theta_0(0) = 1$, i.e., the entire space of θ is the conditional investment zone. When q = 1/2, $\theta_1(1/2) = \theta_0(1/2) = k + c < 1$, i.e., the conditional investment zone disappears. \Box

Part II: w^* must be a constant under the optimal screening contract. First, wage must be independent of type within each investment zone. If not, then a manager can report his type to be the one that earns him the highest wage while not altering his investment zone. Thus there can be at most two wages: $w(\hat{\theta}) = w_c$ if $\hat{\theta} < \theta_0$, and $w(\hat{\theta}) = w_u$ if $\hat{\theta} \ge \theta_0$, where θ_0 is the boundary between the conditional investment zone and the unconditional investment zone satisfying the firm's ex-post optimal investment condition: $p_0(\theta_0)(1-w_u) = k$. Suppose $w_c < w_u$. Then, because $p_0(\theta)$ decreases smoothly in θ , there must exist $\dot{\theta} < \theta_0$ such that $p_0(\theta)(1-w_c) > k$ for all $\theta \in (\dot{\theta}, \theta_0)$, contradictory to the fact that θ_0 is the boundary of the conditional investment zone. Therefore it must be that $w_c \ge w_u$. However, given w_u , let $R^i(\theta)$, θ_0^i and θ_1^i (i = 1, 2) be the managerial rent and the boundaries of the conditional investment zones for w_c^i , with $w_c^1 < w_c^2$. Then $\theta_1^1 > \theta_1^2$ (i.e., a better screening result), and $R^1(\theta) < R^2(\theta)$ for all $\theta \in (\theta_1^1, \theta_0^2)$ (i.e., lower rents for managers in the conditional investment zone). Thus w_c^1 is strictly preferred to w_c^2 by the firm. Therefore, it must be that $w_c = w_u = w$ for all managers under the optimal screening contract. The proof of Proposition 2 is straightforward from differentiating $\theta_1(q)$ with respect to q:

$$\theta_1'(q) = \frac{k+c}{(1-q) - (1-2q)(k+c)} + \frac{q(k+c)(1-2(k+c))}{[(1-q) - (1-2q)(k+c)]^2}$$
(48)

$$=\frac{(k+c)(1-k-c)}{[(1-q)-(1-2q)(k+c)]^2} > 0,$$
(49)

because 1 > k + c > 0. \Box

B.2 Proof of Propositions 3 and 4

The proof is organized into three parts.

Part I: Substituting (20) into $v_c(\theta)$ implies that $v_c(\theta_1) = 0$. Then, $v_c(\theta) > 0$ for all $\theta \in (\theta_1, \theta_0)$ because

$$v'_c(\theta) = (1-q)(1-w^*-k) + qk > 0.$$

Substituting (21) into $v_u(\theta)$ implies that $v_u(\theta_0) = v_c(\theta_0) > 0$. Then, $v'_u(\theta) = 1 - w^* > 0$ implies that $v_u(\theta) > 0$ for all $\theta \in (\theta_0, 1)$. Therefore, V(q) > 0 for all q.

Part II: Differentiating (20) and setting q = 1/2 implies that

$$\theta_1'\left(\frac{1}{2}\right) = 4(k+c)(1-k-c) > 0.$$

Therefore,

$$V'\left(\frac{1}{2}\right) = V\left(\frac{1}{2}\right) \left(\frac{f(\theta_1)}{1 - F(\theta_1)}\right) \theta'_1\left(\frac{1}{2}\right) > 0.$$

Since V'(q) is continuous, there must exist $\bar{q} < 1/2$ such that V'(q) > 0 for all $q > \bar{q}$.

Let $\mu = E(\theta)$ be the unconditional expectation of θ , then,

$$V(0) = \int_0^1 \theta(1 - w^* - k) dF(\theta) = \mu k \left(\frac{1}{k + c} - 1\right),$$
(50)

$$V'(0) = V(0)f(0)\theta'_1(0) - \int_0^1 \left[\theta(1 - w^* - k) + (1 - \theta)k\right] dF(\theta)$$
(51)

$$= V(0) \left[f(0) \left(\frac{k+c}{1-k-c} \right) - 1 \right] - \int_0^1 (1-\theta) k dF(\theta)$$
(52)

$$= \mu k \left[\left(\frac{1}{k+c} - 1 \right) \left[f(0) \left(\frac{k+c}{1-k-c} \right) - 1 \right] + 1 \right] - k.$$

$$(53)$$

If θ follows a uniform distribution, then $\mu = 1/2$, f(0) = 1, and

$$V'(0) = \frac{k}{2} \left(3 - \frac{1}{k+c} \right) - k < 0, \tag{54}$$

because 3 - 1/(k + c) < 2. Since V'(q) is continuous, there must exists $\underline{q} > 0$ such that V'(q) < 0 for all $q < \underline{q}$.

Part III: The results that $\partial \theta_1 / \partial k > 0$ and $\partial \theta_1 / \partial c > 0$ are obvious. If θ follows a uniform distribution, then

$$V(0) = \int_0^1 \theta (1 - w^* - k) d\theta = \frac{k}{2} \left(\frac{1 - k - c}{k + c} \right) = \frac{1}{1 - k - c} \int_{k+c}^1 (\theta w^* - k) d\theta = V\left(\frac{1}{2}\right).$$

Clearly, $\partial V(0)/\partial c < 0$ and $\partial V(1/2)/\partial c < 0$. Define

$$h(k) = \ln\left[k\left(\frac{1-k-c}{k+c}\right)\right] = \ln k + \ln(1-k-c) - \ln(k+c)$$

Then

$$h'(k) = \frac{1}{k} - \frac{1}{1 - k - c} - \frac{1}{k + c},\tag{55}$$

with $\lim_{k\to 0} h'(k) > 0$ and $\lim_{k\to 1-c} h'(k) < 0$. Since

$$h''(k) = -\frac{1}{k^2} - \frac{1}{(1-k-c)^2} + \frac{1}{(k+c)^2} < 0,$$
(56)

there exists k^* such that h'(k) > 0 for all $0 < k < k^*$ and h'(k) < 0 for all $k^* < k < 1 - c$. Consequently, $\partial V(0)/\partial k > 0$ and $\partial V(1/2)/\partial k > 0$ for all $0 < k < k^*$, while $\partial V(0)/\partial k < 0$ and $\partial V(1/2)/\partial k < 0$ for all $k^* < k < 1 - c$. \Box

B.3 Proof of Proposition 5

Following the proof of Proposition 1, define

$$\mu_0(\theta) = \frac{(1-\theta)(1-q+\lambda)}{\theta(q+\lambda)} \tag{57}$$

as the likelihood ratio between failure and success given a bad signal, and

$$\mu_1(\theta) = \frac{(1-\theta)(q-\lambda)}{\theta(1-q-\lambda)} \tag{58}$$

the likelihood ratio between failure and success given a good signal. Then,

$$p_0(\theta) \equiv \Pr(\pi = 1|s=0) = \frac{1}{1+\mu_0(\theta)},$$
(59)

$$p_1(\theta) \equiv \Pr(\pi = 1|s=1) = \frac{1}{1 + \mu_1(\theta)}.$$
 (60)

Then, the firm's ex-post optimal investment decision implies that

$$w = 1 - (1 + \mu_1(\theta_1^f))k = 1 - (1 + \mu_0(\theta_0^f))k,$$
(61)

where θ_1^f, θ_0^f are defined analogously to (9) and (10), respectively. Similarly, the managerial rent function satisfies

$$\theta_1^m (1 - q - \lambda)(w - c) + (1 - \theta_1^m)(q - \lambda) = 0, \tag{62}$$

$$\theta_0^m (q+\lambda)(w-c) + (1-\theta_0^m)(1-q+\lambda) = \theta_0^m w - c, \tag{63}$$

where θ_1^m, θ_0^m are defined analogously to (15) and (16), respectively. Combining (61) with (62) and (63) and imposing the incentive compatibility condition $\theta_s^f = \theta_s^m = \theta_s$ ($s = \{0, 1\}$) imply that $w = w^* \equiv k/(k+c)$, and θ_1 and θ_0 given by (30) and (31), respectively.

Finally, differentiating $\theta_1(q, \lambda)$ with respect to q and λ yields:

$$\frac{\partial \theta_1(q,\lambda)}{\partial q} = \frac{k+c}{(1-q-\lambda)(1-k-c)+(q-\lambda)} - \frac{(q-\lambda)(k+c)^2}{[(1-q-\lambda)(1-k-c)+(q-\lambda)]^2} = \frac{(k+c)[(1-2q)(1-k-c)+(q-\lambda)]}{[(1-q-\lambda)(1-k-c)+(q-\lambda)]^2} > 0.$$
(64)

$$\frac{\partial \theta_1(q,\lambda)}{\partial \lambda} = -\frac{k+c}{(1-q-\lambda)(1-k-c)+(q-\lambda)} + \frac{(q-\lambda)(k+c)(2-k-c)}{[(1-q-\lambda)(1-k-c)+(q-\lambda)]^2} = -\frac{(k+c)(1-2q)(1-k-c)}{[(1-q-\lambda)(1-k-c)+(q-\lambda)]^2} < 0.$$
(65)

because 1 - 2q > 0 and $q > \lambda$. \Box

Proof of Proposition 6 **B.4**

The proof of Proposition 1 does not involve the value of R_{\min} and thus still applies. That is, the contract characterized in Proposition 1 is still optimal and incentive compatible. Given that $R(\theta)$ is increasing in θ , $\Theta = \{\theta : \theta \ge \theta_{\min}(q)\}$, where $R(\theta_{\min}(q)) = R_{\min}$ yields (40). If Assumption 1 holds, then

$$\theta_{\min}(q) < \frac{(\Delta + q)(k + c)}{(1 - q)(1 - k - c) + q(k + c)} < \theta_0, \tag{66}$$

for all $q < \bar{q}$. Differentiating $\theta_{\min}(q)$ with respect to q yields

$$\theta'_{\min}(q) > \theta_{\min}(q)[1 - k - c + \Delta(1 - 2(k + c))] > 0.$$
(67)

References

- Adams, R. B. and D. Ferreira (2007). A theory of friendly boards. *Journal of Finance 62*(1), 217–250.
- Arya, A., J. C. Glover, and K. Sivaramakrishnan (1997). The interaction between decision and control problems and the value of information. *The Accounting Review*, 561–574.
- Bagnoli, M. and S. G. Watts (2005). Conservative accounting choices. Management Science 51(5), 786–801.
- Baldenius, T., N. Melumad, and X. Meng (2014). Board composition and CEO power. Journal of Financial Economics 112(1), 53–68.
- Baldenius, T. and X. Meng (2010). Signaling firm value to active investors. *Review of* Accounting Studies 15(3), 584–619.
- Banerjee, S. and M. Szydlowski (2021). Friends don't lie: Monitoring and communication with risky investments. Working paper.
- Bertomeu, J. and E. Cheynel (2015). Asset measurement in imperfect credit markets. *Journal* of Accounting Research 53(5), 965–984.
- Bertomeu, J., E. Cheynel, and D. Cianciaruso (2021). Strategic withholding and imprecision in asset measurement. *Journal of Accounting Research* 59(5), 1523–1571.
- Burkart, M., D. Gromb, and F. Panunzi (1997). Large shareholders, monitoring, and the value of the firm. *Quarterly Journal of Economics* 112(3), 693–728.
- Burns, N., S. Kedia, and M. Lipson (2010). Institutional ownership and monitoring: Evidence from financial misreporting. *Journal of Corporate Finance* 16(4), 443–455.
- Caskey, J. and V. Laux (2017). Corporate governance, accounting conservatism, and manipulation. *Management Science* 63(2), 424–437.
- Dewatripont, M. and J. Tirole (1994). A theory of debt and equity: Diversity of securities and manager-shareholder congruence. *Quarterly Journal of Economics* 109(4), 1027–1054.
- Dordzhieva, A., V. Laux, and R. Zheng (2022). Signaling private information via accounting system design. *Journal of Accounting and Economics* 74(1), 101494.
- Fan, Q. (2007). Earnings management and ownership retention for initial public offering firms: Theory and evidence. *The Accounting Review* 82(1), 27–64.
- Friedman, H. L., J. S. Hughes, and B. Michaeli (2020). Optimal reporting when additional information might arrive. *Journal of Accounting and Economics* 69(2-3), 101276.
- Friedman, H. L., J. S. Hughes, and B. Michaeli (2022). A rationale for imperfect reporting standards. *Management Science* 68(3), 2028–2046.

- Gao, P. (2010). Disclosure quality, cost of capital, and investor welfare. *The Accounting Review* 85(1), 1–29.
- Gigler, F., C. Kanodia, H. Sapra, and R. Venugopalan (2009). Accounting conservatism and the efficiency of debt contracts. *Journal of Accounting Research* 47(3), 767–797.
- Goldman, E. and S. L. Slezak (2006). An equilibrium model of incentive contracts in the presence of information manipulation. *Journal of Financial Economics* 80(3), 603–626.
- Goldstein, I. and L. Yang (2019). Good disclosure, bad disclosure. Journal of Financial Economics 131(1), 118–138.
- Harris, M. and A. Raviv (2008). A theory of board control and size. Review of Financial Studies 21(4), 1797–1832.
- Hermalin, B. E. (2005). Trends in corporate governance. *Journal of Finance 60*(5), 2351–2384.
- Jiang, X. and M. Yang (2017). Properties of optimal accounting rules in a signaling game. Journal of Accounting and Economics 63(2-3), 499–512.
- Kamenica, E. and M. Gentzkow (2011). Bayesian persuasion. American Economic Review 101(6), 2590–2615.
- Kanodia, C. and H. Sapra (2016). A real effects perspective to accounting measurement and disclosure: Implications and insights for future research. *Journal of Accounting Re*search 54(2), 623–676.
- Kanodia, C., R. Singh, and A. E. Spero (2005). Imprecision in accounting measurement: Can it be value enhancing? *Journal of Accounting Research* 43(3), 487–519.
- Laux, C. and V. Laux (2021). Accounting conservatism and managerial information acquisition. Available at SSRN 3642806.
- Laux, V. and K. Ray (2020). Effects of accounting conservatism on investment efficiency and innovation. Journal of Accounting and Economics 70(1), 101319.
- Marinovic, I. and M. Szydlowski (2021). Monitoring with career concerns. *RAND Journal* of *Economics*. Forthcoming.
- Mehran, H. (1992). Executive incentive plans, corporate control, and capital structure. Journal of Financial and Quantitative Analysis, 539–560.
- Michaeli, B. (2017). Divide and inform: Rationing information to facilitate persuasion. *The* Accounting Review 92(5), 167–199.
- Morris, S. and H. S. Shin (2002). Social value of public information. American Economic Review 92(5), 1521–1534.

- Nan, L. and X. Wen (2014). Financing and investment efficiency, information quality, and accounting biases. *Management Science* 60(9), 2308–2323.
- Piskorski, T. and M. M. Westerfield (2016). Optimal dynamic contracts with moral hazard and costly monitoring. *Journal of Economic Theory* 166, 242–281.
- Raheja, C. G. (2005). Determinants of board size and composition: A theory of corporate boards. *Journal of Financial and Quantitative Analysis*, 283–306.
- Stocken, P. C. and R. E. Verrecchia (2004). Financial reporting system choice and disclosure management. The Accounting Review 79(4), 1181–1203.
- Varas, F., I. Marinovic, and A. Skrzypacz (2020). Random inspections and periodic reviews: Optimal dynamic monitoring. *Review of Economic Studies* 87(6), 2893–2937.
- Zhu, J. Y. (2022). Better monitoring...worse productivity? Working paper. University of Kansas.