Multimodal Trajectory Prediction: A Survey

Renhao Huang, Hao Xue, Maurice Pagnucco, Flora Salim, Yang Song

School of Computer Science and Engineering, University of New South Wales, Sydney, Australia {renhao.huang, hao.xue1, morri, flora.salim, yang.song1}@unsw.edu.au

Abstract

Trajectory prediction is an important task to support safe and intelligent behaviours in autonomous systems. Many advanced approaches have been proposed over the years with improved spatial and temporal feature extraction. However, human behaviour is naturally multimodal and uncertain: given the past trajectory and surrounding environment information, an agent can have multiple plausible trajectories in the future. To tackle this problem, an essential task named multimodal trajectory prediction (MTP) has recently been studied, which aims to generate a diverse, acceptable and explainable distribution of future predictions for each agent. In this paper, we present the first survey for MTP with our unique taxonomies and comprehensive analysis of frameworks, datasets and evaluation metrics. In addition, we discuss multiple future directions that can help researchers develop novel multimodal trajectory prediction systems.

1 Introduction

Trajectory prediction has received great attention over the years for autonomous systems such as social robotics and self-driving cars. It aims to predict the future trajectories for road users such as vehicles, pedestrians and cyclists based on their past trajectories and surrounding environments including static factors such as terrain and obstacles and dynamic factors such as surrounding moving agents.

Traditional trajectory prediction explores physical models to model human behaviours where future motions are predicted using physical models, such as Social Force [Helbing and Molnár, 1995], which describe social behaviours such as clustering and collision avoidance as attractive and repulsive forces. However, such models cannot handle complex interactions to propose human-like future predictions. More recently, learning-based models have been proposed to learn complex spatial and temporal interactions from datasets using advanced modules such as pooling [Alahi *et al.*, 2016], attention [Gupta *et al.*, 2018] and graph neural networks [Mohamed *et al.*, 2020; Huang *et al.*, 2019].

Trajectory prediction is typically formulated as *deterministic trajectory prediction (DTP)* tasks where the model is ex-

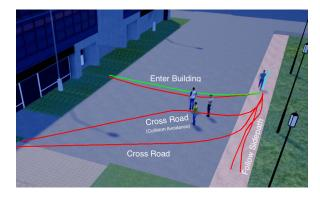


Figure 1: **An example of Multimodal Trajectory Prediction**. The blue, green and red lines are the observed, the ground truth and other possible paths respectively. The agent can have multiple plausible trajectories including the ground truth given an observed path.

pected to provide only one prediction for each agent. However, DTP suffers heavily from the uncertainty from limited social clues and the performance is usually capped. Taking Fig. 1 as an example, assuming that the agent is going to enter the building, the observed path indicates that it may also cross the road or follow the sidepath. Since all scenarios are plausible, it is unrealistic for DTP to predict a single trajectory without sufficient cues, such as human intentions.

Therefore, a recent task named *multimodal trajectory prediction (MTP)* is proposed by Gupta *et al.* [2018], where the model is expected to provide multiple predictions to cover all *modalities*, i.e., plausible paths, of future trajectories. MTP is expected to handle the uncertainty of predictions and has become a default setting in almost all recent studies. Some methods have focused on improving the feature extraction modules, while others try to generate more diverse and socially acceptable distributions using only one ground truth future trajectory.

In this paper, we present the first survey for multimodal trajectory prediction. Existing trajectory prediction surveys for pedestrians [Rudenko *et al.*, 2020] and vehicles [Teeti *et al.*, 2022] all build their taxonomy from the feature extraction perspective and MTP is briefly introduced as auxiliary content. As a more realistic scenario in trajectory prediction, we believe that deeper investigations and analysis are required. We review and provide our taxonomies for the frameworks,




Figure 2: An overview of the taxonomy of MTP frameworks.

datasets and evaluation metrics for MTP and analyse their advantages and issues. Then, we discuss potential directions that should be the focus of future research.

2 Background

Agent An *agent* in trajectory prediction is a road user with self-cognition such as a pedestrian, a motorist or a cyclist.

Trajectory A *trajectory* of an agent *i* in trajectory prediction is defined as a sequence of 2D real-world or pixel coordinates: $\{X_i^T, Y_i^\tau\}$, where $X_i^T = \{X_i^t | t \in [1, T_{obs}]\}$ is the observed trajectory with T_{obs} timesteps, $Y_i^\tau = \{Y_i^t | t \in (T_{obs}, T_{obs} + T_{pred}]\}$ is the ground truth of the future path with T_{pred} time steps and *i* is the index among N agents in a scene $i \in [1, N]$. Both X_i^t and Y_i^t contain 2D coordinates.

Trajectory Prediction The goal of *trajectory prediction* is to optimise a model f_{TP} to predict K future trajectories $\hat{Y}_{i,K}^{\tau} = \{\hat{Y}_{i,k}^{t} | k = 1, \cdots, K\}$ using observed information $X_i^T, X_{1:N\setminus i}^T, S$ as inputs: $\hat{Y}_{i,K}^{\tau} = f_{TP}(X_i^T, X_{1:N\setminus i}^T, S)$, where $X_{1:N\setminus i}^T$ are the set of agents *i*'s neighbours' observed trajectories and S is the scene information which can be the LIDAR data, high-definition (HD) maps, scene images, etc. When K = 1, where only a single prediction is allowed for each agent, the task is *deterministic trajectory prediction* (*DTP*) and expects a minimum prediction error compared to Y_i^{τ} . Otherwise, it becomes *multimodal trajectory prediction* (*MTP*) and aims to predict a distribution of all acceptable future trajectories.

Standard Framework for DTP The framework for DTP usually follows the sequence-to-sequence structure as shown in Fig. 3a, where the *past encoder* extracts the spatial and temporal information from the observed information and the *decoder* predicts the future path. To build a DTP model, the past encoder can be (1) the combination of encoding modules for temporal, social and physical features [Xue *et al.*, 2018; Sadeghian *et al.*, 2019; Dendorfer *et al.*, 2021]; (2) a CNN-based encoding module on raster HD maps [Wang *et al.*, 2020] or heatmaps [Mangalam *et al.*, 2021]; or (3) a

graph neural network-based encoding module on vectorised HD maps [Gao *et al.*, 2020]. The decoder can be a recurrent network-based autoregressive module or an MLP-based or a CNN-based non-autoregressive module. The reconstruction loss such as l_1 or l_2 loss is used to optimise the prediction with the expectation of less error to the ground truth. MTP models can also use these past encoders and decoders in their frameworks, except that their decoders are executed repeatedly with different feature inputs.

Multimodality in Trajectory Prediction Given the observed information, there can be multiple plausible and socially acceptable future predictions for the agent. Therefore, it is different from the data modality in other multimodal learning tasks. It is unlikely to expect a model to predict only one future trajectory consistently and precisely to match the ground truth due to limited clues that can be obtained from the environment and the inherent randomisation for each movement. Therefore, MTP requires the model to provide multiple proposals that are acceptable to humans.

3 Frameworks for MTP

A "good" distribution predicted from an MTP model is expected to satisfy the following aspects: (1) *Diversity*, where the predicted distribution should cover all possible solutions; (2) *Social Acceptance*, where the predicted paths should be realistic with the past trajectory and follow social norms; (3) *Explanablity/Controllability*, where each prediction should follow a reasonable intention or be controlled by understandable conditions. It is challenging because optimal distributions are estimated using only one ground truth which often leads to less diverse and unacceptable predictions. To tackle this problem, many advanced frameworks are proposed. In this section, we review the MTP frameworks with their taxonomy in Fig. 2 and general pipelines in Fig. 3.

3.1 Noise-based MTP Framework

The simplest way to convert DTP to MTP is to inject random noise into the model. In this section, we discuss the *Noisebased MTP framework* introduced by Gupta *et al.* [2018]

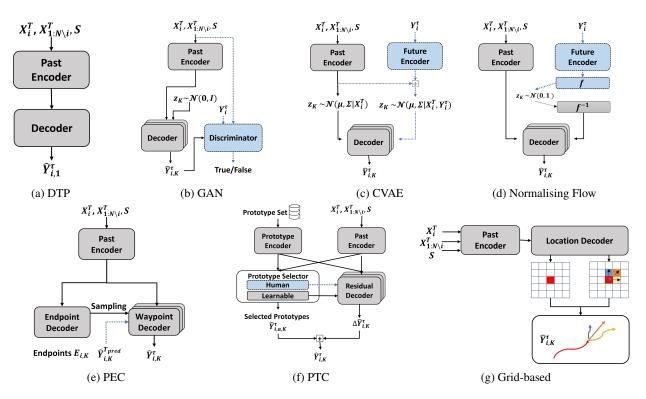


Figure 3: General Pipelines of DTP and MTP frameworks. The block with multiple layers is executed repeatedly with K different inputs. Dashed blue lines and blocks are executed for training only.

where features from the past encoder are concatenated with Gaussian noise vectors and sent together into the decoder for diverse predictions. The prediction is optimised by *variety loss* using the minimum reconstruction error:

$$L_{variety}(\hat{Y}_{K,i}^{\tau}, Y_i^{\tau}) = \min_{k < K} L_{rec}(\hat{Y}_{k,i}^{\tau}, Y_i^{\tau}).$$
(1)

As mentioned in Gupta *et al.* [2018], variety loss can successfully alleviate the mode collapse problem brought from the reconstruction loss. Thiede and Brahma [2019] explain that a learner trained with variety loss can converge to the square root of the ground truth probability density function, which further illustrates the success of this loss function.

This framework can be simply integrated into any DTP model and has been widely used in trajectory prediction. However, this framework may generate unrealistic predictions and is difficult to control. To tackle this problem, many advanced generative frameworks are proposed.

Generative Adversarial Network (GAN) To encourage high-quality predictions, a special loss function is needed to discriminate between bad and good predictions, known as adversarial loss. Gupta *et al.* [2018] introduce the *GAN-based MTP framework* with its first model S-GAN. The general pipeline is shown in Fig. 3b, where a discriminator is learned to classify whether the future trajectory is the ground truth or the prediction and the adversarial loss is its cross entropy result. Further works aim to improve the performance using more advanced GAN frameworks. For example, Kosaraju *et al.* [2019] propose Social-BiGAT which follows the BicycleGAN to perform reversible transformations between each generation and its latent noise vector to further alleviate the mode collapse. Concurrently, Amirian *et al.* [2019] claim that the reconstruction loss is the main factor that causes mode collapse. Hence, their model S-Way depreciates this loss and follows InfoGAN to use latent code to control the prediction. Dendorfer *et al.* [2021] suggest that the manifold of the distribution of future paths is discontinued and thus cannot be well covered by other GAN-based methods. Therefore, they propose MG-GAN by using multiple decoders, each one handling a continuous sub-manifold.

Conditional Variational Autoencoder (CVAE) CVAEbased trajectory prediction models [Lee *et al.*, 2017; Yuan *et al.*, 2021; Chen *et al.*, 2021] follow [Sohn *et al.*, 2015] that maximise the evidence lower-bound of feature distribution as shown in Fig. 3c and is an alternative to encourage diverse predictions. In addition, the latent distribution of CVAE can be better controlled and enhanced. For instance, Dis-Dis [Chen *et al.*, 2021] and ABC [Halawa *et al.*, 2022] predict personalised and action-aware motion patterns by distinguishing the feature distributions via contrastive learning. A recent model named SocialVAE [Xu *et al.*, 2022] uses a timewise CVAE by applying CVAE with recurrent networks. We strongly recommend [Ivanovic *et al.*, 2021] for a comprehensive review of CVAE in trajectory prediction.

Normalising Flow (NF) GAN or CVAE-based models are difficult to train due to the implicit distribution modelling. Therefore, the NF-based MTP framework is proposed to explicitly learn the data distribution through an invertible network shown in Fig. 3d, which can convert a complicated

distribution into a tractable form via invertible transformations. For example, HBAFlow [Bhattacharyya *et al.*, 2021] uses a Haar wavelets based block autoregressive model that splits couplings to learn distributions for motion prediction while FloMo [Schöller and Knoll, 2021] utilises monotonic rational-quadratic splines for expressive and fast inversion. STGlow [Liang *et al.*, 2022] proposes the generative flow with pattern normalisation to learn the motion behaviour conditioned on the representation of social interactions. However, there is no NF-based model capable of handling discontinued manifolds. A plausible solution is to follow MG-GAN to use multiple invertible decoders.

Denoise Defusion Probabilistic Model (DDPM) A new and interesting framework, motion indeterminacy diffusion (MID) [Gu *et al.*, 2022] is proposed for predictions with controllable diversity. It follows DDPM [Ho *et al.*, 2020] that the latent vector z_K is sampled from Gaussian distributions with controlled stochasticity via parameterised Markov Chain. The limitation is that this framework suffers from significant time consumption during the reverse diffusion process due to the required number of steps.

3.2 Anchor Conditioned MTP Framework

To effectively guide the model to predict trajectories with controlled behaviours, it has been proposed that each prediction should be conditioned on a prior [Chai et al., 2020; Zhao et al., 2021], also named anchors, explicit to each modality. Well-known anchors include endpoints, the final locations the agent may arrive at, or prototype trajectories, the basic motions the agent may follow. Ideally, using anchors can effectively alleviate the mode collapse problem and encourage more robust and explainable predictions. We categorise the framework using anchors as anchor conditioned MTP framework. This framework usually contains two sub-tasks: (1) anchor selection, which selects K plausible anchors from an anchor set and; (2) waypoint decoding, which predicts waypoints, the final prediction of future trajectory, based on the given anchor. The anchor selection can be performed via random sampling or top K ranking. Then the "best" anchor is selected to optimise the waypoint decoding during training as teacher force [Williams and Zipser, 1989]. In this section, we discuss two derivative frameworks named the predicted endpoint conditioned (PEC) and prototype trajectory conditioned (PTC) framework that use endpoints and prototype trajectories as anchors respectively.

Predicted Endpoint Conditioned (PEC) Framework Intuitively, agents can first decide the location they will arrive and then plan their future trajectories [Rehder and Kloeden, 2015]. This introduces the *PEC* framework where the endpoints can be predicted as an anchor and waypoints are generated to reach those positions. As shown in Fig. 3e, this framework firstly predicts the endpoint distribution via an *endpoint decoder*. Then, the *waypoint decoder* predicts the middle locations given each selected endpoint. During training, the ground truth endpoint is selected so that the relationship between predicted waypoints and the conditioned endpoint is enhanced. During testing, the endpoint is selected via random or top K sampling from a heatmap. The PEC framework is widely used in current trajectory prediction methods due to its simplicity and effectiveness.

Mangalam et al. [2020] first introduced the PEC framework and propose PECNet, which uses a CVAE to generate multiple endpoints. Further methods suggest that models can achieve better performance if predictions can be controlled by scene-compliant endpoints. For example, TNT [Zhao et al., 2021] and DenseTNT [Gu et al., 2021] predict vehicles' endpoints by sampling positions on center lanes while YNet [Mangalam et al., 2021] and Goal-GAN [Dendorfer et al., 2020] directly predict an endpoint heatmap by integrating the observed trajectory and the scene segmentation image. Meanwhile, ExpertTraj [Zhao and Wildes, 2021] suggests that endpoints can be obtained with a training-free process by sampling from existing trajectory repositories with minimal dynamic time-warping differences. Moreover, the PEC framework can help the long-term prediction by conditioning on the endpoint and middle waypoints [Mangalam et al., 2021; Wang et al., 2022]. Tran et al. [2021] estimate the destination of the entire journey where the agent leaves the observed region to better control the future trajectory in a dynamic prediction horizon. Future PEC models can focus on avoiding unreachable endpoints due to the middle barrier and leveraging the multimodality of waypoints to the same endpoint.

Prototype Trajectory Conditioned (PTC) Framework The anchor set of the PTC framework are prototype trajectories, each one representing a modality and providing a basic motion that the waypoints should follow with necessary refinement. As shown in Fig. 3f, the PTC framework learns to select the candidate prototype trajectories from the anchor set and predict their residuals to the ground truth via the resid*ual decoder* during the waypoint decoding stage. To build the anchor set with sufficient diversity, prototypes can be collected by *clustering* trajectories in existing datasets using the k-means algorithm in MultiPath [Chai et al., 2020] and bagging using a greedy approximation algorithm in CoverNet [Phan-Minh et al., 2020]. Moreover, S-Anchor [Kothari et al., 2021] constructs the set with different levels of speeds and directions via a discrete choice model [Antonini et al., 2006] to integrate social interactions. SIT [Shi et al., 2022] builds a tree-like route map and dynamically selects and refines the path segments. Apparently, using prototype trajectories can simplify the training and achieve diversity. However, current prototype trajectories are usually too simple to handle complex scenarios. Therefore, more advanced prototype trajectories can be explored in future works.

3.3 Grid-based MTP Framwork

Grid-based MTP framework is an alternative way by employing occupancy grid maps to indicate which location the agent will go to in the next time step. As shown in Fig. 3g, the scene is divided into grid cells and the model predicts the occupancy probability in each cell determined by observed information for each timestep. Multimodal predictions can be obtained by sampling exact decision for the next location via Gumbel-Softmax in TDOR [Guo *et al.*, 2022] or beam search for trajectories with top *K* accumulated log probabilities in Multiverse [Liang *et al.*, 2020] and ST-MR [Li *et al.*, 2022]. The main benefit of the grid-based framwork is that they can be highly compliant with scenes with advanced training strategies such as reinforcement learning or occupancy losses and are suitable for long-term prediction. However, it is rarely used due to significant computation from the convolutional operations and high sensitivity to the resolution of the maps.

3.4 Bivariate Gaussian for Outputs Representation

Instead of regressing the exact 2D coordinates, some models hypothesise a bi-variate Gaussian distribution of locations at each time step. The objective of these models is to maximise the likelihood of ground truth in the predicted distribution via negative log-likelihood loss. This strategy was first used in S-LSTM [Alahi *et al.*, 2016] for deterministic prediction but was depreciated by GAN-based models due to its non-differentiable position sampling. Then, it is reused in Social-STGCNN [Mohamed *et al.*, 2020] and [Shi *et al.*, 2021] for MTP where multiple trajectories can be obtained by sampling K futures positions from the predicted distributions.

However, the output positions are sampled individually and may not be temporally correlated, causing unrealistic predictions. One solution is to integrate it with recurrent neural networks to generate diverse predictions as a special grid-based framework. It can also be combined with anchor-based MTP frameworks to avoid the expectation-maximisation training procedure and visualise the uncertainties under each time step for better optimisation [Chai *et al.*, 2020].

3.5 Other Techniques for Improved MTP

Advanced Discriminators Advanced discriminators in GAN-based models have been proposed to improve the quality of generated trajectories. For example, Parth and Alexandre [2019] and Huang *et al.* [2020] propose improved discriminators to simplify the adversarial training for recurrent neural networks. SC-GAN [Wang *et al.*, 2020] enhances the discriminator to check scene compliance using differentiable rasterised maps and scene images while some methods propose an improved discriminator to ensure social acceptance [Kothari and Alahi, 2022; van der Heiden *et al.*, 2019].

Advanced Sampling Tricks Random sampling from an MTP model may not cover all modes due to limited sampling numbers. Therefore, advanced *sampling tricks* are proposed to ensure the coverage of the distribution. For example, Ma *et al.* [2021] propose *post-hoc* methods named Likelihood Diverse Sampling (LDS) to enhance the quality and diversity for flow-based methods by training a sampling model by balancing the likelihood of an individual trajectory and the spatial separation among trajectories and can also be adapted to other frameworks. Mangalam *et al.* [2021] propose the Test Time Sampling Trick to cluster sampled endpoints into K centres for wider coverage of predicted endpoints. Bae *et al.* [2022] propose the Non-Probability Sampling Network via a Quasi-Monte Carlo method to generate non-biased samples.

4 Datasets and Benchmarks for MTP

Datasets and Benchmarks for Trajectory Prediction Existing widely used benchmarks for both MTP and DTP include ETH & UCY [Lerner *et al.*, 2007] and Stanford Drone Dataset [Robicquet *et al.*, 2016] for pedestrians and

NuScenes [Caesar *et al.*, 2020], Argoverse [Chang *et al.*, 2019] and Waymo [Ettinger *et al.*, 2021] for vehicles. Each provides annotated trajectories and the environment information presented by videos, reference images or high-definition (HD) maps.

Synthetic Dataset for Toy Experiments The distribution of trajectories in each dataset is implicit and hence it is hard to evaluate whether the model correctly fits the distribution. Therefore, synthetic datasets have been proposed with simple and controllable distributions for evaluation. For example, Amirian *et al.* [2019] propose a toy dataset with six groups of trajectories, each group starting from one specific point and following three different ways to the endpoint. Chai *et al.* [2020] propose a 3-way intersection toy dataset with the probability of choosing the left, middle or right path set. Experiments using these datasets highlight the mode collapse problem and socially-acceptance in current frameworks.

ForkingPath: A Special Benchmark for MTP Liang *et al.* [2020] suggest that current trajectory prediction benchmarks all share the same problem that only one possible ground truth trajectory is provided for each agent, which is not suitable for MTP evaluation. To tackle this problem, they propose the ForkingPath dataset that provides multiple human-annotated ground truth trajectories for each agent so that ground truth distribution is visible. Further studies [Dendorfer *et al.*, 2021; Ma *et al.*, 2021] also use it to compare the predicted and ground truth distributions.

5 Evaluation Metrics

In DTP, the default evaluation metrics are average displacement error (ADE) and final displacement error (FDE), which measure the l_2 distances to ground truth trajectories through all future timesteps and the last future timestep respectively. In addition, there are multiple metrics examining social acceptance such as collision rate, overlap rate and offroad rate which measure whether the predicted trajectory of the agent collides with surrounding agents or enters inaccessible regions. Evaluation metrics for MTP need to take all predictions into consideration and thus are more challenging. In this section, we review these MTP metrics summarised by the taxonomy in Fig. 4 and their challenges.

5.1 Lower-bound-based MTP Metrics

Lower-bound-based MTP metrics are simple and widely used in MTP. Given K predicted trajectories, each prediction is compared with the ground truth and the best score is recorded without considering the exact confidence. Therefore, these metrics can be simply converted from those for DTP and are valid for any models in trajectory prediction.

Minimum-of-N (MoN) MoN is first proposed in [Gupta *et al.*, 2018] and is the default metric for most MTP works. It calculates the minimum error among all predictions:

$$MoN = \mathbb{E}_{i,t\in\tau} \min_{k< K} DE(Y_{i,k}^t, Y_i^t)$$
(2)

where DE can be any distance metrics used in DTP. Many works adopt this strategy to adapt ADE and FDE for multimodal prediction, abbreviated as *minADE*_K and *minFDE*_K

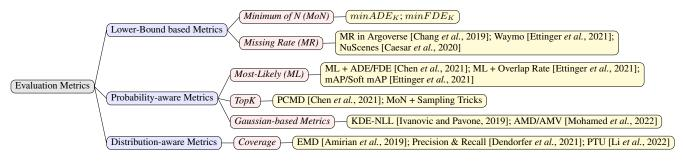


Figure 4: An overview of the taxonomy of MTP evaluation metrics.

and they become the default metrics in all multimodal trajectory prediction methods and benchmarks.

Miss Rate (MR) Some vehicle trajectory prediction benchmarks such as Waymo, Argoverse and nuScenes use MR to indicate whether the ground truth can be covered by the predictions. A prediction *misses* the ground truth if it is more than d meters from the ground truth according to their displacement error and *hits* otherwise. MR counts the scenarios that all predictions miss the ground truth:

$$MR = \mathbb{E}_{i,t\in\tau} \operatorname{sign}((\min_{k< K} DE(\hat{Y}_{i,k}^t, Y_i^t)) - d) \qquad (3)$$

where FDE is used as the displacement metric in Argoverse and Waymo benchmarks and ADE is used in NuScenes. The distance threshold d is 2 meters in Argoverse and NuScenes and is adjusted with speed in Waymo benchmark.

Challenge: Information Leak

Lower-bound-based metrics are sensitive to randomisation and are insufficient indicators of the performance of models. Information leaks happen during the testing since only the best prediction is used for evaluation based on the distances to the ground truth. This allows a distribution with high entropy for a lower error. For example, the constant velocity model (CVM) [Schöller *et al.*, 2020] may even "outperform" deep learning-based models by adjusting the angles for a wider spread distribution. This further results in an unreliable indication of interaction handling. For example, a prediction that violates the social rules can be generated from a DTP model without social interaction modules and neglected in MTP since the best one is selected.

5.2 Probability-aware MTP Metrics

Probability-aware metrics measure how likely the ground truth can be sampled from the predicted distribution. In contrast to lower-bound metrics, MTP models are required to assign the highest probability to the best prediction.

Most-likely (ML) based Metrics The simplest way is to select the prediction with the highest probability to perform the DTP evaluation. For example, the ML metric [Chen *et al.*, 2021] simply selects the most likely prediction for ADE and FDE calculation, as well as the overlap rate calculation in the Waymo benchmark. Similarly, the *mean average precision (mAP)* is used in the Waymo benchmark [Ettinger *et al.*, 2021]. The most likely prediction is considered a true positive if it aligns with the ground truth; otherwise, it is a

false positive. All other predictions are assigned a false positive. Then, it computes the area under the precision-recall curve. From 2022, Waymo benchmark uses *Soft mAP*, which is the same as mAP except that it ignores the penalty from the predictions other than the most likely one.

TopK based Metrics Chen *et al.* [2021] suggest that one prediction cannot represent the whole distribution. Therefore, we can select candidates with a probability larger than a threshold γ among $M \gg K$ predictions for MoN evaluation, known as the *probability cumulative minimum distance* (*PCMD*):

$$PCMD = MoN(Y_{i,k}|\mathcal{P}(Y_{i,k'}|X_i^T, k' < M) \ge \gamma) \quad (4)$$

Then, predictions with top K probabilities are selected. However, it cannot be used if the probability of each prediction is not provided. To tackle that, we can select K predictions using sampling tricks in Sec. 3.5.

Gaussian based Metrics If no probability is provided, an alternative method is to first estimate a Gaussian distribution given *K* discrete predictions using a method such as *kernel density estimation* (KDE), by estimating the probability density function given a sequence of independent random variables. In trajectory prediction, [Ivanovic and Pavone, 2019] firstly introduces KDE-NLL as one of the evaluation metrics in MTP, which computes the mean log-likelihood of the ground truth trajectory for each future timestep:

$$\text{KDE-NLL} = -\mathbb{E}_{i,t\in\tau} \log \mathcal{P}(Y_i^t | \text{KDE}(\hat{Y}_{i,K}^t)), \quad (5)$$

and is further used in subsequent studies such as [Mangalam *et al.*, 2020, 2021]. Mohamed *et al.* [2022] further improves KDE-NLL by proposing *Average Mahalanobis Distance* (AMD), which measures the distance between the ground truth and the generated distribution, and *Average Maximum Eigenvalue* (AMV) to measure the confidence of the predictions.

Challenge: Ground Truth May Not Be Most Likely

Probability-aware metrics hypothesise that ground truth is expected to be sampled with the highest probability. However, datasets are noisy and the predictions can be more reasonable than the ground truth based on observed clues and thus should not be penalised. For example, *if an agent has a behaviour such as "zig zag" in pedestrian datasets and "sudden cut in" in vehicle datasets, how likely should this behaviour happen?* In these cases, we believe that lower-bound based metrics are more suitable.

5.3 Distribution-aware Metric

None of the metrics above penalises the unacceptable predictions that are outside the ground truth distribution. The main barrier is that only one ground truth is provided and its distribution cannot be estimated. To address this issue, datasets such as ForkingPath provide multiple ground truth trajectories for each agent so that we can directly evaluate the coverage of the predicted and ground truth distributions.

Coverage-based Metrics Amirian *et al.* [2019] propose the *earth-moving distance* (EMD) by calculating the ADE results with linear sum assignment between predicted and ground truth samples. Dendorfer *et al.* [2021] propose the *recall* and *precision* metrics for generative networks to measure the coverage. Given the predicted and real future trajectory set, *recall* counts how many predicted trajectories can find a ground truth trajectory that lies inside a certain range *d*.

$$Recall = \mathbb{E}_{k < K_G} (\min_{k' < K_R} || \hat{Y}_{i,k}^t - Y_{i,k'}^t ||_2) < d$$
 (6)

where K_G is the number of predictions and K_R is the number of annotated ground truths for agent *i*. In other words, the predicted distribution should cover all ground truth trajectories. On the other hand, the *precision*, also named *Pecentage of Trajectory Usage* (PTU) in [Li *et al.*, 2022], calculates the ratio of generated samples in the support of the ground truth distribution and penalise out-of-distribution predictions:

$$Precision = \mathbb{E}_{k < K_R} (\min_{k' < K_G} ||Y_{i,k}^t - \hat{Y}_{i,k'}^t||_2) < d \quad (7)$$

Challenge: Heavy Labour Effort

Apparently, distribution-aware metrics require extra annotations and corrections by human experts on real-world datasets which is labour intensive. In addition, even human annotation cannot guarantee the coverage of all modalities. Although synthetic datasets can alleviate this problem, they can only evaluate simple and unrealistic interactions. Therefore, these metrics are not used in most benchmarks.

6 Conclusions and Future Directions

In this survey, we provide a comprehensive review for MTP with our taxonomies of frameworks, datasets and evaluation metrics. Deep analysis and discussions are provided regarding their benefits and problems. Finally, we suggest several directions for future research as follows:

Better Evaluation Metrics Evaluation metrics are important to guide the design of the model architecture and loss functions. Unfortunately, current metrics described in Sec. 5 either neglect unacceptable predictions or are constrained by the datasets and frameworks. Therefore, it is essential to propose more comprehensive evaluation metrics which can correctly indicate the performance of MTP models without being constrained on datasets or frameworks.

Motion Planning using Multimodal Predictions We believe that MTP will be finally used for downstream tasks such as motion planning and control in autonomous systems. The planning model can provide safe and collision-free routes based on trajectory predictions with diverse modalities. However, to our knowledge, motion planning and MTP are currently developed independently. To connect these two fields, we first suggest exploring *MTP-aware motion planning models* that can benefit from multimodal predictions. Then, the performance of these models can be used as an evaluation metric and *planning-aware MTP models* can be investigated to help motion planning models achieve better results.

Language Guided Explainable MTP To build a trustable and safe autonomous system, it is essential to build explainable MTP frameworks that provide human-understandable decision-making for multimodal predictions. Currently, most MTP frameworks provide multiple predictions without explaining their decisions [Kothari *et al.*, 2021]. Although the anchor-based MTP framework alleviates this problem by controlling the modality of each prediction using anchors, they are far from being explainable.

Recently, Xue and Salim [2022] have proposed a new prompt-based learning paradigm named PromptCast, suggesting that human language can be a prompt to guide time series forecasting with the form of questioning and answering. We hence suggest a *language-guided MTP framework* can be a plausible solution for explainable MTP. We believe that language can be used as prompts to guide predictions with complex modalities and to provide human-readable explanations for predicted future trajectories.

Lightweight MTP Frameworks It is also beneficial to predict trajectories with a longer horizon which requires a larger K to cover all modalities. Moreover, some trajectory prediction models such as YNet [Mangalam *et al.*, 2021] use convolutional decoders to generate heatmaps and encourage scenecompliant predictions. However, decoders in MTP frameworks are executed repeatedly as shown in Fig. 3 which results in excessive time and memory consumption. Therefore, exploring the lightweight MTP frameworks can benefit realtime autonomous systems.

MTP with Out-of-distribution (OOD) Modalities Predictions from current MTP models are expected to match existing modalities in the dataset and hence the datasets are required to cover all kinds of modalities. It is challenging to predict OOD modalities especially when the dataset is biased and thus is not robust in an unseen environment. It will be interesting to propose a generalised framework to tackle this problem. Future directions can be building more comprehensive datasets or considering approaches for the OOD problem in domain generalisation to help tackle this problem.

Urban-wide MTP Current MTP focuses on the future movement over short distances. However, we believe it can be extended to an urban-wide location prediction: *human mobility prediction* (HMP), which is to predict the next place-of-interest (POI) based on previous locations and rich context information such as the semantics of locations. HMP is naturally multimodal since multiple POIs are acceptable with different uncertainties and hence the advances in MTP can be applied on it as well. Besides, MobTCast [Xue *et al.*, 2021] uses DTP to enhance the geographical contextual for HMP. Therefore, we believe that MTP can be an even stronger auxiliary task to consider the uncertainty of future POIs.

References

- Alexandre Alahi, Kratarth Goel, Vignesh Ramanathan, Alexandre Robicquet, Li Fei-Fei, and Silvio Savarese. Social LSTM: Human Trajectory Prediction in Crowded Spaces. In *CVPR*, pages 961–971, 2016.
- Javad Amirian, Jean-Bernard Hayet, and Julien Pettre. Social Ways: Learning Multi-Modal Distributions of Pedestrian Trajectories With GANs. In *CVPR Workshops*, 2019.
- Gianluca Antonini, Michel Bierlaire, and Mats Weber. Discrete choice models of pedestrian walking behavior. *TR_B*, pages 667–687, 2006.
- Inhwan Bae, Jin-Hwi Park, and Hae-Gon Jeon. Nonprobability sampling network for stochastic human trajectory prediction. In *CVPR*, pages 6477–6487, 2022.
- Apratim Bhattacharyya, Christoph-Nikolas Straehle, Mario Fritz, and Bernt Schiele. Haar Wavelet based Block Autoregressive Flows for Trajectories. In *DAGM GCPR*, pages 275–288, 2021.
- Holger Caesar, Varun Bankiti, Alex H. Lang, Sourabh Vora, et al. NuScenes: A Multimodal Dataset for Autonomous Driving. In *CVPR*, pages 11621–11631, 2020.
- Yuning Chai, Benjamin Sapp, Mayank Bansal, and Dragomir Anguelov. MultiPath: Multiple Probabilistic Anchor Trajectory Hypotheses for Behavior Prediction. In *CoRL*, pages 86–99, 2020.
- Ming-Fang Chang, John Lambert, Patsorn Sangkloy, Jagjeet Singh, Slawomir Bak, et al. Argoverse: 3D Tracking and Forecasting With Rich Maps. In *CVPR*, 2019.
- Guangyi Chen, Junlong Li, Nuoxing Zhou, Liangliang Ren, and Jiwen Lu. Personalized trajectory prediction via distribution discrimination. In *ICCV*, pages 15580–15589, 2021.
- Patrick Dendorfer, Aljosa Osep, and Laura Leal-Taixe. Goal-GAN: Multimodal Trajectory Prediction Based on Goal Position Estimation. In *ACCV*, 2020.
- Patrick Dendorfer, Sven Elflein, and Laura Leal-Taixé. MG-GAN: A Multi-Generator Model Preventing Out-of-Distribution Samples in Pedestrian Trajectory Prediction. In *ICCV*, pages 13158–13167, 2021.
- Scott Ettinger, Shuyang Cheng, Benjamin Caine, Chenxi Liu, Hang Zhao, et al. Large Scale Interactive Motion Forecasting for Autonomous Driving: The Waymo Open Motion Dataset. In *ICCV*, pages 9710–9719, 2021.
- Jiyang Gao, Chen Sun, Hang Zhao, Yi Shen, Dragomir Anguelov, et al. Vectornet: Encoding HD maps and Agent Dynamics from Vectorized Representation. In *CVPR*, pages 11525–11533, 2020.
- Junru Gu, Chen Sun, and Hang Zhao. DenseTNT: End-toend trajectory prediction from dense goal sets. In *ICCV*, pages 15303–15312, 2021.
- Tianpei Gu, Guangyi Chen, Junlong Li, Chunze Lin, Yongming Rao, Jie Zhou, and Jiwen Lu. Stochastic trajectory prediction via motion indeterminacy diffusion. In *CVPR*, pages 17113–17122, 2022.

- Ke Guo, Wenxi Liu, and Jia Pan. End-to-End Trajectory Distribution Prediction Based on Occupancy Grid Maps. In *CVPR*, pages 2242–2251, 2022.
- Agrim Gupta, Justin Johnson, Li Fei-Fei, Silvio Savarese, and Alexandre Alahi. Social GAN: Socially Acceptable Trajectories with Generative Adversarial Networks. In *CVPR*, pages 2255–2264, 2018.
- Marah Halawa, Olaf Hellwich, and Pia Bideau. Action-based contrastive learning for trajectory prediction. In *ECCV*, pages 143–159, 2022.
- Helbing and Molnár. Social Force Model for Pedestrian Dynamics. *Physical Review E*, pages 4282–4286, 1995.
- Jonathan Ho, Ajay Jain, and Pieter Abbeel. Denoising diffusion probabilistic models. *NeurIPS*, 33:6840–6851, 2020.
- Yingfan Huang, Huikun Bi, Zhaoxin Li, Tianlu Mao, and Zhaoqi Wang. STGAT: Modeling spatial-temporal interactions for human trajectory prediction. In *ICCV*, pages 6272–6281, 2019.
- Renhao Huang, Yang Song, and Maurice Pagnucco. An Improved Discriminator for GAN-Based Trajectory Prediction Models. In *DICTA*, pages 1–3, 2020.
- B. Ivanovic and Marco Pavone. The Trajectron: Probabilistic Multi-Agent Trajectory Modeling With Dynamic Spatiotemporal Graphs. *ICCV*, pages 2375–2384, 2019.
- B. Ivanovic, Karen Leung, Edward Schmerling, and Marco Pavone. Multimodal Deep Generative Models for Trajectory Prediction: A Conditional Variational Autoencoder Approach. *RA-L*, 6:295–302, 2021.
- Vineet Kosaraju, Amir Sadeghian, Roberto Martín-Martín, Ian D. Reid, et al. Social-BiGAT: Multimodal Trajectory Forecasting using Bicycle-GAN and Graph Attention Networks. In *NeurIPS*, 2019.
- Parth Kothari and Alexandre Alahi. Safety-compliant generative adversarial networks for human trajectory forecasting. *arXiv preprint arXiv:2209.12243*, 2022.
- Parth Kothari, Brian Sifringer, and Alexandre Alahi. Interpretable Social Anchors for Human Trajectory Forecasting in Crowds. In *CVPR*, pages 15556–15566, 2021.
- Namhoon Lee, Wongun Choi, Paul Vernaza, Christopher B Choy, Philip HS Torr, and Manmohan Chandraker. Desire: Distant future prediction in dynamic scenes with interacting agents. In *CVPR*, pages 336–345, 2017.
- Alon Lerner, Yiorgos Chrysanthou, and Dani Lischinski. Crowds by Example. *Comput. Graph. Forum*, pages 655–664, 2007.
- Lihuan Li, Maurice Pagnucco, and Yang Song. Graph-Based Spatial Transformer With Memory Replay for Multi-Future Pedestrian Trajectory Prediction. In *CVPR*, pages 2231–2241, 2022.
- Junwei Liang, Lu Jiang, Kevin Murphy, Ting Yu, and Alexander Hauptmann. The Garden of Forking Paths: Towards Multi-Future Trajectory Prediction, 2020.

- Rongqin Liang, Yuanman Li, Jiantao Zhou, and Xia Li. STGlow: A Flow-based Generative Framework with Dual Graphormer for Pedestrian Trajectory Prediction. *ArXiv*, 2022.
- Yecheng Jason Ma, Jeevana Priya Inala, Dinesh Jayaraman, and Osbert Bastani. Likelihood-based diverse sampling for trajectory forecasting. In *ICCV*, pages 13279–13288, 2021.
- Karttikeya Mangalam, Harshayu Girase, Shreyas Agarwal, Kuan-Hui Lee, Ehsan Adeli, et al. It is Not the Journey but the Destination: Endpoint Conditioned Trajectory Prediction. In *ECCV*, pages 759–776, 2020.
- Karttikeya Mangalam, Yang An, Harshayu Girase, and Jitendra Malik. From Goals, Waypoints & Paths to Long Term Human Trajectory Forecasting. In *ICCV*, pages 15233– 15242, 2021.
- Abduallah Mohamed, Kun Qian, Mohamed Elhoseiny, and Christian Claudel. Social-STGCNN: A Social Spatio-Temporal Graph Convolutional Neural Network for Human Trajectory Prediction. In *CVPR*, pages 14424–14432, 2020.
- Abduallah Mohamed, Deyao Zhu, Warren Vu, et al. Social-Implicit: Rethinking Trajectory Prediction Evaluation and The Effectiveness of Implicit Maximum Likelihood Estimation. In *ECCV*, pages 463–479, 2022.
- Kothari Parth and Alahi Alexandre. Adversarial loss for human trajectory prediction. In *hEART*, 2019.
- Tung Phan-Minh, Elena Corina Grigore, Freddy A. Boulton, Oscar Beijbom, and Eric M. Wolff. CoverNet: Multimodal Behavior Prediction Using Trajectory Sets. In *CVPR*, pages 14062–14071, 2020.
- Eike Rehder and Horst Kloeden. Goal-directed pedestrian prediction. In *ICCV Workshops*, pages 50–58, 2015.
- Alexandre Robicquet, Amir Sadeghian, Alexandre Alahi, and Silvio Savarese. Learning social etiquette: Human trajectory understanding in crowded scenes. In *ECCV*, pages 549–565, 2016.
- Andrey Rudenko, Luigi Palmieri, Michael Herman, Kris M Kitani, Dariu M Gavrila, and Kai O Arras. Human Motion Trajectory Prediction: A Survey. *IJRR*, pages 895–935, 2020.
- Amir Sadeghian, Vineet Kosaraju, Ali Sadeghian, Noriaki Hirose, Hamid Rezatofighi, and Silvio Savarese. SoPhie: An Attentive GAN for Predicting Paths Compliant to Social and Physical Constraints. In *CVPR*, pages 1349–1358, 2019.
- Christoph Schöller and Alois Knoll. Flomo: Tractable motion prediction with normalizing flows. In *IROS*, pages 7977–7984, 2021.
- Christoph Schöller, Vincent Aravantinos, Florian Samuel Lay, and Alois Knoll. What the Constant Velocity Model Can Teach Us About Pedestrian Motion Prediction. *RA-L*, pages 1696–1703, 2020.
- Liushuai Shi, Le Wang, Chengjiang Long, Sanping Zhou, Mo Zhou, et al. Sparse Graph Convolution Network for

Pedestrian Trajectory Prediction. In CVPR, pages 8994–9003, 2021.

- Liushuai Shi, Le Wang, Chengjiang Long, Sanping Zhou, Fang Zheng, Nanning Zheng, and Gang Hua. Social Interpretable Tree for Pedestrian Trajectory Prediction. In *AAAI*, pages 2235–2243, 2022.
- Kihyuk Sohn, Honglak Lee, and Xinchen Yan. Learning Structured Output Representation using Deep Conditional Generative Models. In *NeurIPS*, 2015.
- Izzeddin Teeti, Salman Khan, Ajmal Shahbaz, Andrew Bradley, and Fabio Cuzzolin. Vision-based Intention and Trajectory Prediction in Autonomous Vehicles: A Survey. In *IJCAI*, pages 5630–5637, 2022.
- Luca Anthony Thiede and Pratik Prabhanjan Brahma. Analyzing the variety loss in the context of probabilistic trajectory prediction. *ICCV*, pages 9953–9962, 2019.
- Hung Tran, Vuong Le, and Truyen Tran. Goal-driven longterm trajectory prediction. In WACV, pages 796–805, 2021.
- Tessa van der Heiden, Naveen Shankar Nagaraja, Christian Weiss, and Efstratios Gavves. SafeCritic: Collision-Aware Trajectory Prediction. *ArXiv*, 2019.
- Eason Wang, Henggang Cui, Sai Yalamanchi, et al. Improving movement predictions of traffic actors in bird's-eye view models using gans and differentiable trajectory rasterization. In *KDD*, pages 2340–2348, 2020.
- Chuhua Wang, Yuchen Wang, Mingze Xu, and David J. Crandall. Stepwise goal-driven networks for trajectory prediction. *ICRA*, 2022.
- Ronald J. Williams and David Zipser. A Learning Algorithm for Continually Running Fully Recurrent Neural Networks. *Neural Computation*, pages 270–280, 1989.
- Pei Xu, Jean-Bernard Hayet, and Ioannis Karamouzas. SocialVAE: Human Trajectory Prediction using Timewise Latents. In *ECCV*, 2022.
- Hao Xue and Flora Salim. Promptcast: A new prompt-based learning paradigm for time series forecasting. 2022.
- Hao Xue, Du Q. Huynh, and Mark Reynolds. SS-LSTM: A Hierarchical LSTM Model for Pedestrian Trajectory Prediction. In WACV, pages 1186–1194, 2018.
- Hao Xue, Flora Salim, Yongli Ren, and Nuria Oliver. MobT-Cast: Leveraging Auxiliary Trajectory Forecasting for Human Mobility Prediction. *NeurIPS*, pages 30380–30391, 2021.
- Ye Yuan, Xinshuo Weng, Yanglan Ou, and Kris Kitani. Agentformer: Agent-aware transformers for sociotemporal multi-agent forecasting. In *ICCV*, pages 9813– 9823, 2021.
- He Zhao and Richard P. Wildes. Where Are You Heading? Dynamic Trajectory Prediction With Expert Goal Examples. In *ICCV*, pages 7629–7638, 2021.
- Hang Zhao, Jiyang Gao, Tian Lan, Chen Sun, Ben Sapp, Balakrishnan Varadarajan, Yue Shen, et al. TNT: Target-driven Trajectory Prediction. In *CoRL*, pages 895–904, 2021.