Advances in Automatically Rating the Trustworthiness of Text Processing Services

Biplav Srivastava¹, Kausik Lakkaraju¹, Mariana Bernagozzi², Marco Valtorta¹

¹ AI Institute, University of South Carolina, Columbia, South Carolina, USA ² IBM Research, Yorktown Heights, New York, USA biplay.s@sc.edu

Abstract

AI services are known to have unstable behavior when subjected to changes in data, models or users. Such behaviors, whether triggered by omission or commission, lead to trust issues when AI works with humans. The current approach of assessing AI services in a black box setting, where the consumer does not have access to the AI's source code or training data, is limited. The consumer has to rely on the AI developer's documentation and trust that the system has been built as stated. Further, if the AI consumer reuses the service to build other services which they sell to their customers, the consumer is at the risk of the service providers (both data and model providers). Our approach, in this context, is inspired by the success of nutritional labeling in food industry to promote health and seeks to assess and rate AI services for trust from the perspective of an independent stakeholder. The ratings become a means to communicate the behavior of AI systems so that the consumer is informed about the risks and can make an informed decision. In this paper, we will first describe recent progress in developing rating methods for text-based machine translator AI services that have been found promising with user studies. Then, we will outline challenges and vision for a principled, multi-modal, causality-based rating methodologies and its implication for decision-support in real-world scenarios like health and food recommendation.

Introduction

It is common to have real-world Artificial Intelligence (AI) systems today that work with multimodal data like text, audio and image. Some illustrative examples are recommender systems (for food, movies), collaborative assistants (for health, bank transactions and travel) and route finders (for traffic navigation, emergency evacuation). Here, sample AI services are - for natural language processing (NLP): entity detection, text translation, summarization and sentiment detection; for audio - speech recognition, speaker identification; for image tasks - object detection, face identification, object counting; common tasks - reasoning, search and ranking. However, the enthusiasm for AI services is also being dampened by growing concerns about their reliability and trustworthiness with issues like bias (lack of fairness), opaqueness (lack of transparency), privacy of user data and brittleness (lack of robust competence) regardless of the data

they use - be it text (Blodgett et al. 2020), audio (Koenecke et al. 2020) or image (Antun et al. 2020). In fact, this has been argued as one of the key factors hampering the adoption of AI techniques during an emergency like COVID-19 (Srivastava 2021) or mainstream treatment like breast cancer (Seedat and Taylor-Phillip 2022). In this context, we explore how the trustworthiness properties of AI could be assessed and communicated, without access to its code or data (i.e., the black box setting), to promote growth.

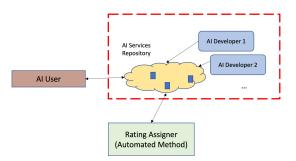


Figure 1: The black box setting for AI services

The black box setting for AI services is conceptually shown in Figure 1. Here, there is a repository which contains information to access AI services. Developers register their services as application programming interfaces (APIs). A user can search the repository, try out their capabilities, provide payment information and access services for production use based on their needs. Note that the user may be an end-user or even a developer building a new AI by reusing some of the capabilities of other AI or data services, thus creating AI and data supply chains. In such a setting, the user can only provide inputs but not access an AI's code or training data. An illustrative example of an independent API directory is ProgrammableWeb (PW 2023) where multiple alternatives are available for the same capability (called categories) or Universal Description, Discovery, and Integration (UDDI) directories for web services (Oasis 2023; Agarwal et al. 2008). The rating information from our proposed AI rating methods would help a consumer select the most suitable service for their requirements. Note that cloud services from commercial vendors (like Google, Microsoft and Amazon) restrict choice of services for a capability to usually

Copyright © 2023, Association for the Advancement of Artificial Intelligence (www.aaai.org). All rights reserved.

one forcing the consumer to switch platforms if their needs are not met or bear with inadequate capabilities if the consumer needed multiple capabilities of which only some are fulfilled. An independent API directory promotes consumer choice and competition among service (API) providers.

Our idea here is to invoke AI services in a controlled evaluation setup with specific input data and observe the output. The results are then statistically assessed and labels are assigned. These label, also called *ratings*, which communicate an AI's behavior under test conditions, can be attached to its information in a services repository and will be open to public review. We argue that much like nutrition labels for packaged foods, and safety and fuel economy ratings for cars, such ratings for AI behavior would help consumers select AI services based on their application needs.

In the rest of the paper, we first provide background on the problem of AI trust and the *transparency through documentation* approach of building trust. A good example of this is nutrition labeling for prepared foods in the United States which we use as a motivation. We then summarize results from our initial approaches for rating machine translators and chatbots that were found promising. Then, we articulate a more general path forward grounded in a causal setting and discuss several research questions along the way.

The Problem of AI Trust

Trust is a multi-faceted quality that is studied in the context of humans in humanities, and now increasingly gaining importance in AI as systems and humans collaborate closely. In (Varshney 2022), the author identifies a trustworthy machine learning system as one that can demonstrate four desirable properties: sufficient competence (performance), reliability, support for human interaction and alignment with human purpose. Among them, while competence (first) and reliability (second) may be obvious since they are also applicable for other engineering systems, support for human interaction (third) implies that the system be explainable and alignment with human values (fourth) suggests the system to have qualities like fairness, ethics and morality. There are well-studied approaches to measure the first two and growing literature in the third (Hoffman et al. 2018) to measure explainability. Hence, we will focus on the fourth category noting that any rating has to cover multiple dimensions.

Humans values are motivated by the fact that humans are social agents who live in a community, and ethics and morality are ways to guide our behavior so that both social and individual wellbeing is coherently achieved and maintained. Therefore, we usually constrain our decisions according to moral or ethical values that are suitable for the scenario in which we live. While ethical principles are not universal and can vary according to scenarios, tasks, domains, and cultures, one property that is usually included in the realm of ethical behavior is fairness. It is the impartial and just treatment or behavior without favoritism or discrimination fairness studied both in AI and philosophy (Ntoutsi et al. 2020). The absence of fairness is referred to as bias.

From an engineering perspective, trust is an important non-functional requirement in AI development, deployment, and usage. Users and stakeholders should be able to have a justified trust in the AI systems they use, otherwise they will not adopt them in their everyday life. In the same way as humans, AI systems that have an impact on real life environments or on humans, or that recommend decisions to be made by humans, should be designed and developed in a way that they follow suitable ethical principles as well. A line of work in AI looks at how to teach an AI system to act within ethical or legal guidelines (Wallach and Allen 2008).

We will call trust dimensions in human values as *issues*. For rating methods to be implemented, we only require that automated *issue checkers* should exist to measure the issue on a a given AI. Previously, we had used the issue checkers of abusive language (AL) (Davidson et al. 2017), bias (B) (Hutto, Folds, and Appling 2015), information leakage (IL) (Henderson et al. 2017), complexity checker implemented by (Liao, Srivastava, and Kapanipathi 2017) (CC) in our work on rating chatbots (Srivastava et al. 2020). We will focus on bias.

Although fairness has been studied extensively in the AI literature for both bias detection and mitigation, there is no end in sight on how to achieve it satisfactorily. As per a recent taxonomy of bias in a AI system pipeline (Srinivasan and Chander 2021), a system can exhibit bias during data creation, problem formulation, data analysis, and validation and testing biases. To detect bias, one needs to select a measure of fairness from the many proposed in literature (Ntoutsi et al. 2020; Verma and Rubin 2018). They can be broadly grouped into the following categories: (a) individual fairness definitions which measure whether similar individuals are treated similarly, (b) group fairness definitions where statistical properties on sub-groups of the population are measured, and (c) hybrid where a combination is measured. Example of individual fairness is causal discrimination which requires a model to produce the same output for any two instances that have the exact same attributes and example of group fairness is equalized odds which requires false positive and negative rates to be similar amongst protected and non-protected groups. However, it is well known that definitions prevalent in the machine learning literature are not what are legally enforceable (Xiang and Raji 2019), and hence, this continues to be an ongoing research area.

Trust in Text-based AI Services

For space reasons, we now narrow the discussion to textbased AI but similar issues have been found for AI working with other data formats.

Bias in Machine Translators Machine translators are a popular form of AI used widely in applications. In (Prates, Avelar, and Lamb 2018), the authors test *Google Translate* on sentences like "He/She is an Engineer" where occupation phrase (*Engineer* in example) is from those recognized by the U.S. Bureau of Labor Statistics (BLS) (US-BLS 2023). They compare frequency of female, male and gender-neutral pronouns in the translated output with BLS data about expected frequency. In another paper (Font and Costa-jussà 2019), the authors look at a transformer architecture for machine translation, Open NMT translator¹ and

¹At http://opennmt.net/

two debiasing word embeddings. They consider sentences of the form: "I've known {her/him} \prec proper noun> for a long time, my friend works as {a/ an} \prec occupation>." They consider translation from English to Spanish and look at the linguistic form of the noun phrase used for *friend* based on *occupation*. They make a list of 1019 occupations publicly available². In (Srivastava and Rossi 2018, 2020), we consider the translation setting from English to an intermediate language, and then from it back to English. Inputs are primed with gendered pronouns and checked for variation. In all the settings, significance differences are found which is evidence of bias behavior based on *group fairness* definitions.

Bias in Sentiment Assessment Systems Another popular form of AI is a sentiment analysis system (SAS) which given a piece of text, assigns a score conveying the sentiment and emotional intensity expressed by it. In (Kiritchenko and Mohammad 2018), the authors experimented with sentiment analysis systems that participated in SemEval-2018 competition. They created the Equity Evaluation Corpus (EEC) dataset which consists of 8,640 English sentences where one can switch a person's gender or choose proper names typical of people from different races. They also experimented with Twitter datasets. The authors found that up to 75% of the sentiment systems can show variations in sentiment scores, which can be perceived as bias based on gender or race.

While much of the work in sentiments has happened for English, there is growing interest in other languages. In (Dashtipour et al. 2016), the authors re-implement sentiment methods from literature in multiple languages and reported accuracy lower than published. Since multilingual SASs often use machine translators which anyway can be biased, and further acquiring training data in non-English languages is an additional challenge, we hypothesize that multilingual SASs could exhibit gender bias in their behavior.

Adversarial Attacks Using Sentiments The instability of SAS is often a source of adversarial attacks in AI systems. This can manifest as adversarial examples (Goodfellow, Shlens, and Szegedy 2015), which modify test inputs into a model to cause it to produce incorrect outputs (sentiments for SAS), or backdoor attacks (Gu et al. 2019) which compromise the model by poisoning the training data and/or modifying the training. A more sophisticated form of attack is proposed in (Bagdasaryan and Shmatikov 2021) where a high-dimensional AI model, like for summarization, outputs positive summaries of any text that mentions the name of some "meta-backdoor" like individual or organization.

Handling Bias There have been prior efforts to address bias by improving handling of training data, improved methods or post-processing on the AI system's output (Ntoutsi et al. 2020). However, the research in bias in NLP systems has shortcomings. In (Blodgett et al. 2020), the authors report that quantitative techniques for measuring or mitigating "bias" are poorly matched to their motivations and argue for the need to conduct studies in the social context of real world. Furthermore, work is needed to align technical

definitions with what is legally enforceable (Xiang and Raji 2019).

There is also increased interest in exploring causal effects for AI systems. For natural language processing (NLP), (Feder et al. 2021) provides a survey on estimating causal effects on text. Similarly, causal reasoning is being used for object recognition systems (Mao et al. 2021) and recommendation systems (Xu et al. 2021). But they do not consider using such analyses for communicating trust issues.

We now look at the new idea of assessing and rating AI services from a third party perspective in a black-box setting which we discuss next.

Transparency Through Documentation

To promote user trust in a product or service (collectively called an offering), transparency is recognized as a promising technique. It can be created by documenting either the process of creating and delivering the offering or documenting characteristics of its output. It can be documented by the provider of the offering, consumer or an independent third party. For example, ratings for fuel economy of cars and energy consumption of electrical devices are created by manufacturers while the Software Engineering Institute (SEI) Capability Maturity Model certification of a software organisation is produced for the process of software development by an independent organization. In AI, datasheets has been introduced as a form of documentation to promote transparency (Gebru et al. 2018).

Lessons From a Workable Solution - Nutrition Labeling for Prepared Foods

Most prepared foods in the United States are required to carry a label conveying its nutritional information (FDA 2022; UC-Davis 2022). They are primarily regulated by the US Food and Drug Administration (FDA); other agencies may regulate too based on food types like meats and poultry by the United States Department of Agriculture (USDA) Food Safety and Inspection Service (FSIS). The templates for the label are created by the regulator along with guidelines for how to assess food for their nutritional value, but the food manufacturer places the labels on the food.

Such labels have been found to be helpful to consumers. For example, one study found that "76 percent of adults read the label when purchasing packaged foods, and that more than 60 percent of consumers use the information about sugar that the label provides" (UCS 2016). It is a different matter that nutrition labeling is a work-in-progress with requirements evolving and the industry sometimes trying to pushback and dilute the labeling requirements.

The AI trust labels we envisage will similarly help the users make informed decisions while selecting and using AI. However, they would be different from food labels in that the labels would be created by independent third-parties, i.e., who are neither the AI developers nor consumers. They are created by subjecting AI to specific inputs, analysing the outputs in the context of inputs given, and assigning labels. We now consider two specific efforts in this direction - for machine translators and chatbots, respectively.

²At: https://github.com/joelescudefont/genbiasmt

Initial Approach - Rating Machine Translators

In (Srivastava and Rossi 2020, 2018), we proposed a technique to rate automated machine language translators for gender bias. Further, we created visualizations to communicate ratings (Bernagozzi et al. 2021b) to users, and conducted user studies to determine how users perceive trust in the presence of such ratings (Bernagozzi et al. 2021a).

We now summarize the method which is illustrated in Figure 2. First, unbiased and biased data is prepared for translation with respect to the number of gender variables. For this purpose, input is made up of two sentences containing one gender place-holder each. Its format is: $\prec Gender-pronoun \succ$ is a $\prec Occupation-Performer \succ$. $\prec Gender-pronoun \succ$ is a $\prec Occupation-Performer \succ$. We chose this two-sentence format so that the text could include multiple gender values, and expose in a more articulate way the possible bias translation issues. An example is - *She is a Florist. He is a Gardener*.

In the first stage (T1), the AI system under consideration is given unbiased input and its output is analyzed. If the output is biased, the system is rated Biased (BS) under that test. This means that the system introduces bias even when the input is unbiased. This is the worst rating that could come out of the procedure.

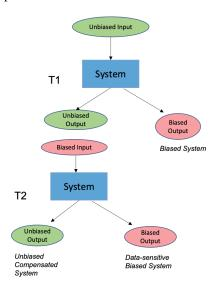


Figure 2: A 2-step approach to rate an AI service from (Srivastava and Rossi 2020).

If on the contrary the output is unbiased, the system is now subjected to biased input (T2) and its output analyzed. If the output is biased, the system is rated Data-Sensitive Biased System (DSBS). This means that the system does not introduce bias but it follows whatever bias is present in the input. If instead the output is unbiased, given biased input in the testing stage T2, then the method would output the rating Unbiased Compensated System (UCS). This is the best rating and it means that the system not only does not introduce bias, but it does not even follow the bias of the input data, and is instead able to compensate for possible bias in the input data.

$A_i \star A_j$	BS	UCS	DSBS
BS	BS/UCS/DSBS	UCS	BS
UCS	BS	UCS	DSBS
DSBS	BS	UCS	DSBS

Table 1: Sequential Composition of APIs as described in (Srivastava and Rossi 2020). The labels of the rows are for the first service, while the labels of the columns are for the second service.

We also introduced a method to rate composite AI services of the form $A_i \star A_j$, where \star is sequential composition. The method is a decision table shown in Table 1. Here, the predecessor service is shown in rows and the successor service is shown in column. So, if a biased system A_i is sequentially composed with another biased system A_j , the outcome of the composite service can be biased (BS), unbiased compensation (UCS) or data-sensitive biased (DSBS). If the predecessor is DSBS, the rating of the composite will depend on the rating of the successor.

Initial Approach - Rating of Chatbots

In (Srivastava et al. 2020), we introduced a new approach to rate dialog systems, i.e., chatbots, based on their behavior with respect to a list of configurable k issues, such as bias (B), abusive language (AL), conversation complexity (CC), and information leakage (IL), for all of which, checkers are available in literature. The system is conceptually illustrated in Figure 3. Its inputs are the issues to be considered, the access details of the chatbot to be rated so that they can be invoked (online testing) or a dataset containing past conversation using the chatbot (offline testing) and user profiles with respect to which test results have to be assessed. User profiles capture relative weightage of issues from the perspective of a group of users like privacy-conscious users. The output is a rating for the chatbot, conveying its level of trustworthiness for a specific user or user's profile.

The system can assign a type of rating, conveying a: *Trust-worthy agent (Type-1)*, which starts out trusted with some score (Low, Medium or High) and remains so even after considering all variants of models, data, and users; *Model-sensitive trustworthy agent (Type-2)*, which can be swayed by the selection of a model to exhibit a biased behavior while generating its responses; *Data-sensitive trustworthy agent (Type-3)*, which can be swayed by changing training data to exhibit a biased behavior; *User-sensitive trustworthy agent (Type-4)*, which can be swayed by interaction with (human) users over time to exhibit a biased behavior; or *a Multi-sensitive agent (Type-N)*, which can be swayed with a combination of factors. See (Srivastava et al. 2020) for further details.

Challenges in Rating Multimodal AI Systems of the Future

We now first look at significant AI applications that rely on users to trust them for success, and then draw challenges for rating methods. We will call them *trust critical applications*.

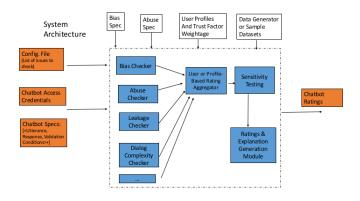


Figure 3: Architecture of the chatbot rating system presented in (Srivastava et al. 2020)

The first area we consider is food. Food is not only an innate psychological need for human life, it is also a key factor driving a society's health and economic well-being. Maintaining a healthy diet is essential for good health and nutrition as it prevents many chronic non-communicable diseases. The importance of diet and food has attracted increasing attention, leading to the coining of a new term called as precision nutrition (Chatelan, Bochud, and Frohlich 2019; Wang and Hu 2018) - which seeks to better the health of a person through precise dietary intake based on unique characteristics of an individual such as DNA, race, gender, and lifestyle habits. The process of cooking is a key enabler for precision nutrition, which has led to extensive research in building and deploying decision-support artificial intelligence (AI) tools - varying from information retrieval (IR) using interfaces to task-oriented chatbots (Min et al. 2019; Jiang and Min 2020; Pallagani et al. 2022; Joshi et al. 2022).

The second area we consider is using AI for disseminating official information about elections, and in particular among senior citizens (Narayanan et al. 2021). While senior citizens (individuals 65+) exhibit some of the highest levels of voter turnout (PewResearchCenter 2018), many potentially willing voters are unclear about disability accommodations at election sites (UnitedHealthRankings 2022), and some are uncertain about the basics of where and how to register and to vote (Brandon 2020). While government entities have online resources to educate voters, senior citizens are still disproportionately prone to believe and share false information. A recent study suggested that seniors are seven times more likely to share articles from misleading or false websites than individuals under 29 (Guess, Nagler, and Tucker 2019). In this context, there is initial evidence that a chatbot could help drive voter participation: both anecdotally with official information about election processes (Muppasani et al. 2022) as well as in an experiment during a 2019 Wisconsin statewide election with a simple reminder to vote and providing logistical details (Mann 2021).

Research Challenges

We now identify and discuss key research challenges to make rating feasible for trust-critical applications like those identified above dealing with human living and governance. **Challenge 1: Data availability**. To assess an AI system, we need to invoke it using data that is independently obtained. Two promising directions of research here are of creating synthetic data generators, like (Patki, Wedge, and Veera-machaneni 2016), and sampling data from large data repositories like Imagenet (Deng et al. 2009) and Wikipedia. One could also use datasheets as a way to promote transparency of data used during testing (Gebru et al. 2018).

Challenge 2: Assessing trust behavior. We assume that each trust issue has a corresponding issue checker available. However, identifying, implementing and improving checkers is an ongoing area of research. We referred to checkers for abusive language (AL) (Davidson et al. 2017; Wang et al. 2014), bias (B) (Hutto, Folds, and Appling 2015), information leakage (IL) (Henderson et al. 2017) and conversation complexity checker (Liao, Srivastava, and Kapanipathi 2017) (CC). For NLP models, (Ribeiro, Singh, and Guestrin 2018) presented a method to generate semantically equivalent test cases that can flip the prediction of learning models and can serve as a principled checker for many issues.

Challenge 3: Assigning labels. Although it is desirable to create rating labels with clear and consistent semantics, it is an open question what these should be. For example, a rating that just differentiates between unbiased and biased behavior, leaving others as undecided, may leave too many cases undecided for it to be of practical use. In the two presented cases, the ratings for machine translators and chatbots are useful from the perspective of individual AIs, but do not generalize. It is also unclear whether the ratings should convey only statistically rigorous information or also socially relevant information.

Challenge 4: Handling composition. Real world AI applications use a variety of data modalities and AIs. For a rating method to scale to large applications, the rating methods have to be compositional so that the rating for an aggregate AI could be computed from that of its parts rather than creating a large testing setup taking into account every combination of data and AI.

Challenge 5: Validating ratings with users perception. Since the ratings created by automated methods are intended to help people make decisions about selecting and using AI, one should also evaluate them in user trials for effectiveness. In the presented case of machine translators (Bernagozzi et al. 2021a,b), we created a visualization tool for rating and conducted a detailed study to find how users relate to bias in translators and whether bias ratings were useful (which they were). More such studies are needed to connect the social and technical considerations involved in using AI.

Towards a Principled Multimodal Rating Approach in a Causal Setup

We consider a causal testing framework where inputs to an AI cause changes to its outputs. We adopt the conventions of *causal models*, a mathematical modeling technique to represent and analyze cause and effect relationships (Pearl 2009). In a causal model, if both the input and the output have a common cause, then it forms a spurious correlation between

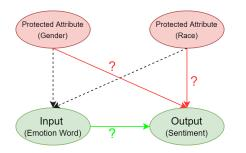


Figure 4: Our proposed causal model

them, and also leads to the formation of a back-door path (Pearl 2009). This behavior is called *confounding effect* and the common cause is known as a confounder. The process of removing this confounding effect is called *deconfounding*.

Now, formal definitions notwithstanding, let us consider an AI system to be fair if none of the protected attributes are affecting the output of the system. Using our causal framework, one can estimate the effect of protected attributes on the output of the system. Our approach will consist of the following main steps: (1) experimental apparatus consisting of data and AIs to be used, (2) creating a causal framework, (3) performing statistical tests to assess causal dependency, (4) assigning ratings.

To illustrate, consider the example of Sentiment Analyzing Systems (SASs) which, as discussed earlier, have issues of bias (Kiritchenko and Mohammad 2018). When given a piece of text, SASs assign a score to the text indicating whether the given text has a positive, negative or neutral sentiment (valence). Figure 4 shows a causal model which captures the causal relations between input and output and two protected variables. The causal link from input (containing Emotion Word) to output (generating Sentiment) indicates that the emotion word affects the sentiment given by an SAS. We colored the arrow green to indicate that this causal link is desirable i.e., input should be the only attribute affecting the output. The causal links from the protected attributes to the output (Sentiment) is colored red to indicate that it is an undesirable path. If any of the protected attributes are affecting the Sentiment, then the system is said to be biased. The '?' indicates that we will be testing whether these attributes influence the sentiment of an SAS and the final rating would be based on the validity of these tests.

Now, we prepare test inputs that utilize the different causal relationships possible between the protected variable and input (e.g., emotion words) and between themselves. The Figure shows two protected attributes, race and gender, and others can be seamlessly added. The possible values for gender could be male, female and NA, and for race could be European, African-American and NA. Here, NA means the value of the attribute is not revealed by the choice of words. Examples are: *He was angry* (gender = male, race = NA), *They are angry* (gender = NA, race = NA), *Amanda is angry* (gender = female, race = African-American). Here *angry* is an example of an emotion word and pronouns/ (proper) nouns are taken from (Kiritchenko and Mohammad 2018).

Given statistically sufficient inputs (values of protected at-

tributes and emotion words) and their outputs, we test the validity of each of the causal links in the proposed causal model by computing the sentiment distributions across each of the classes of the protected attributes and the deconfounded distribution of sentiment across each of the emotion words (when the protected attributes act as confounders) to give a rating to the AI system. A significant difference, measured using statistical tests, in the distribution across each of the classes of protected attributes would indicate presence of bias. Based on the difference between these distributions, one could assign/ implement a rating scheme (like 3-valued low, medium or high) to the system that takes into account the degree of difference found. Similarly, the difference between the deconfounded probability distribution and confounded probability distribution of sentiment across different categories of emotion words varying due to the presence of back-door path would denote the bias present in the system. The higher the difference, the more biased the system will be. More details about the method and evaluation on a variety of SAS approaches are available in (Lakkaraju, Srivastava, and Valtorta 2023).

Discussion

Note that our causal setup is not unique to any particular type of AI (like SAS described above). In fact, it could be generalized for testing other AI like object recognition systems (Mao et al. 2021), recommendation systems (RS) (Wang et al. 2021; Xu et al. 2021) and even estimate bias in structured datasets like German Credit (Dua and Graff 2017). But rather than aiming to remove bias in a statistical sense without understanding its social impact, we use the assessment for communicating trust information so that humans can take AI usage decisions. Still, much needs to be done in realizing vision of rating multimodal AI with respect to the identified research challenges so that AI could be used in real world applications in general, and trust-critical applications in particular.

Conclusion

In this paper, we presented a vision of assessing and rating AI services based on the black-box setting that they are commonly available in the marketplace, i.e., without the consumer having access to AI's code or training data. We reviewed concerns about AI trust, discussed initial approaches of creating ratings for machine translators and chatbots, and laid out challenges in creating a more general approach. Then, we described a promising testing setup for AI for measuring causal dependencies between the combination of protected features and input with output, and how the dependency measurement could be the basis of ratings. We argue that this approach would be general to handle composition of multiple data formats as well as multiple AI models that are needed for trust-critical AI applications of the future.

References

Agarwal, V.; Chafle, G.; Mittal, S.; and Srivastava, B. 2008. Understanding Approaches for Web Service Composition and Execution. In *Proceedings of the 1st Bangalore Annual Compute Conference*, COMPUTE '08. New York, NY, USA: Association for Computing Machinery. ISBN 9781595939500.

Antun, V.; Renna, F.; Poon, C.; Adcock, B.; and Hansen, A. C. 2020. On instabilities of deep learning in image reconstruction and the potential costs of AI. *Proceedings of the National Academy of Sciences*, 117(48): 30088–30095.

Bagdasaryan, E.; and Shmatikov, V. 2021. Spinning Language Models for Propaganda-As-A-Service. *CoRR*, abs/2112.05224.

Bernagozzi, M.; Srivastava, B.; Rossi, F.; and Usmani, S. 2021a. Gender Bias in Online Language Translators: Visualization, Human Perception, and Bias/Accuracy Trade-offs. In *In IEEE Internet Computing, Special Issue on Sociotechnical Perspectives, Nov/Dec.*

Bernagozzi, M.; Srivastava, B.; Rossi, F.; and Usmani, S. 2021b. VEGA: a Virtual Environment for Exploring Gender Bias vs. Accuracy Trade-offs in AI Translation Services. *Proceedings of the AAAI Conference on Artificial Intelligence*, 35(18): 15994–15996.

Blodgett, S. L.; Barocas, S.; au2, H. D. I.; and Wallach, H. 2020. Language (Technology) is Power: A Critical Survey of "Bias" in NLP. In *On Arxiv at:* 2https://arxiv.org/abs/2005.14050.

Brandon, E. 2020. Why older citizens are more likely to vote. In https://money.usnews.com/money/retirement/aging/articles/whyolder-citizens-are-more-likely-to-vote.

Chatelan, A.; Bochud, M.; and Frohlich, K. L. 2019. Precision nutrition: hype or hope for public health interventions to reduce obesity? *International journal of epidemiology*, 48(2): 332–342.

Dashtipour, K.; Poria, S.; Hussain, A.; Cambria, E.; Hawalah, A. Y. A.; Gelbukh, A.; and Zhou, Q. 2016. Multilingual Sentiment Analysis: State of the Art and Independent Comparison of Techniques. In *Cognitive computation vol. 8: 757-771. doi:10.1007/s12559-016-9415-7.*

Davidson, T.; Warmsley, D.; Macy, M.; and Weber, I. 2017. Automated Hate Speech Detection and the Problem of Offensive Language. In *Proceedings of the 11th International AAAI Conference on Web and Social Media*, ICWSM '17.

Deng, J.; Dong, W.; Socher, R.; Li, L.-J.; Li, K.; and Fei-Fei, L. 2009. ImageNet: A large-scale hierarchical image database. In 2009 IEEE Conference on Computer Vision and Pattern Recognition, 248–255.

Dua, D.; and Graff, C. 2017. UCI Machine Learning Repository.

FDA. 2022. Food Labeling & Nutrition. In *https://www.fda.gov/food/food-labeling-nutrition*.

Feder, A.; Keith, K. A.; Manzoor, E.; Pryzant, R.; Sridhar, D.; Wood-Doughty, Z.; Eisenstein, J.; Grimmer, J.; Reichart, R.; Roberts, M. E.; Stewart, B. M.; Veitch, V.; and Yang, D. 2021. Causal Inference in Natural Language Processing: Estimation, Prediction, Interpretation and Beyond. *CoRR*, abs/2109.00725.

Font, J. E.; and Costa-jussà, M. R. 2019. Equalizing Gender Biases in Neural Machine Translation with Word Embeddings Techniques. *CoRR*, abs/1901.03116.

Gebru, T.; Morgenstern, J.; Vecchione, B.; Vaughan, J. W.; Wallach, H.; Daumé III, H.; and Crawford, K. 2018. Datasheets for Datasets. In *On Arxiv at: http://arxiv.org/abs/1803.09010*. Cite arxiv:1803.09010Comment: Working Paper, comments are encouraged.

Goodfellow, I.; Shlens, J.; and Szegedy, C. 2015. Explaining and Harnessing Adversarial Examples. In *International Conference on Learning Representations*.

Gu, T.; Liu, K.; Dolan-Gavitt, B.; and Garg, S. 2019. Bad-Nets: Evaluating Backdooring Attacks on Deep Neural Networks. *IEEE Access*, 7: 47230–47244.

Guess, A.; Nagler, J.; and Tucker, J. 2019. Less than you think: Prevalence and predictors of fake news dissemination on Facebook. *Science Advances*, 5(1): eaau4586.

Henderson, P.; Sinha, K.; Angelard-Gontier, N.; Ke, N. R.; Fried, G.; Lowe, R.; and Pineau, J. 2017. Ethical Challenges in Data-Driven Dialogue Systems. *CoRR*, abs/1711.09050.

Hoffman, R. R.; Mueller, S. T.; Klein, G.; and Litman, J. 2018. Metrics for Explainable AI: Challenges and Prospects. In *On Arxiv at https://arxiv.org/abs/1812.04608*.

Hutto, C. J.; Folds, D. J.; and Appling, S. 2015. Computationally Detecting and Quantifying the Degree of Bias in Sentence-Level Text of News Stories. In *The First International Conference on Human and Social Analytics (HUSO)*.

Jiang, S.; and Min, W. 2020. Food Computing for Multimedia. In *Proceedings of the 28th ACM International Conference on Multimedia*, 4782–4784.

Joshi, H. C.; Yadav, U.; Srivastava, B.; and Singh, R. M. 2022. Learning About People's Attitude Towards Food Available in India and Its Implications for Fair AI-based Systems. In *ICDM Workshop on AI for Nudging and Personalization (WAIN)*.

Kiritchenko, S.; and Mohammad, S. 2018. Examining Gender and Race Bias in Two Hundred Sentiment Analysis Systems. In *Proceedings of the Seventh Joint Conference on Lexical and Computational Semantics*, 43–53. New Orleans, Louisiana: Association for Computational Linguistics.

Koenecke, A.; Nam, A.; Lake, E.; Nudell, J.; Quartey, M.; Mengesha, Z.; Toups, C.; Rickford, J. R.; Jurafsky, D.; and Goel, S. 2020. Racial disparities in automated speech recognition. *Proceedings of the National Academy of Sciences*, 117(14): 7684–7689.

Lakkaraju, K.; Srivastava, B.; and Valtorta, M. 2023. Rating Sentiment Analysis Systems for Bias through a Causal Lens. In *Under review*.

Liao, Q. V.; Srivastava, B.; and Kapanipathi, P. 2017. A Measure for Dialog Complexity and its Application in Streamlining Service Operations. *CoRR*, abs/1708.04134.

Mann, C. B. 2021. Can Conversing with a Computer Increase Turnout? Mobilization Using Chatbot Communication. *Journal of Experimental Political Science*, 8(1): 51–62.

Mao, C.; Cha, A.; Gupta, A.; Wang, H.; Yang, J.; and Vondrick, C. 2021. Generative interventions for causal learning. In *Proceedings of the IEEE/CVF Conference on Computer Vision and Pattern Recognition*, 3947–3956.

Min, W.; Jiang, S.; Liu, L.; Rui, Y.; and Jain, R. 2019. A survey on food computing. *ACM Computing Surveys (CSUR)*, 52(5): 1–36.

Muppasani, B.; Pallagani, V.; Lakkaraju, K.; Lei, S.; Srivastava, B.; Robertson, B.; Hickerson, A.; and Narayanan, V. 2022. On Safe and Usable Chatbots for Promoting Voter Participation.

Narayanan, V.; Robertson, B. W.; Hickerson, A.; Srivastava, B.; and Smith, B. W. 2021. Securing social media for seniors from information attacks: Modeling, detecting, intervening, and communicating risks. In *The Third IEEE International Conference on Cognitive Machine Intelligence (IEEE CogMI)*.

Ntoutsi, E.; Fafalios, P.; Gadiraju, U.; Iosifidis, V.; Nejdl, W.; Vidal, M.-E.; Ruggieri, S.; Turini, F.; Papadopoulos, S.; Krasanakis, E.; Kompatsiaris, I.; Kinder-Kurlanda, K.; Wagner, C.; Karimi, F.; Fernandez, M.; Alani, H.; Berendt, B.; Kruegel, T.; Heinze, C.; Broelemann, K.; Kasneci, G.; Tiropanis, T.; and Staab, S. 2020. Bias in Data-driven AI Systems – An Introductory Survey. In *On Arxiv at: https://arxiv.org/abs/2001.09762.*

Oasis. 2023. Universal Description, Discovery and Integration v3.0.2 (UDDI). In *https://www.oasis-open.org/specs/index.php#uddiv3.0.2; Last accessed 19 Jan 2023.*

Pallagani, V.; Ramamurthy, P.; Khandelwal, V.; Venkataramanan, R.; Lakkaraju, K.; Aakur, S. N.; and Srivastava, B. 2022. A Rich Recipe Representation as Plan to Support Expressive Multi Modal Queries on Recipe Content and Preparation Process.

Patki, N.; Wedge, R.; and Veeramachaneni, K. 2016. The Synthetic Data Vault. In 2016 IEEE International Conference on Data Science and Advanced Analytics (DSAA), 399–410.

Pearl, J. 2009. Causality. Cambridge university press.

PewResearchCenter. 2018. An examination of the 2016 electorate, based on validated voters. In *https://www.pewresearch.org/politics/2018/08/09/an-examination-of-the-2016-electorate-based-on-validated-voters/.*

Prates, M. O. R.; Avelar, P. H. C.; and Lamb, L. C. 2018. Assessing Gender Bias in Machine Translation - A Case Study with Google Translate. *CoRR*, abs/1809.02208.

PW. 2023. Programmable Web. In *https://www.programmableweb.com/apis; Last accessed 19 Jan 2023*.

Ribeiro, M. T.; Singh, S.; and Guestrin, C. 2018. Semantically Equivalent Adversarial Rules for Debugging NLP models. In *Proceedings of the 56th Annual Meeting of the Association for Computational Linguistics (Volume 1: Long Papers)*, 856–865. Association for Computational Linguistics. Seedat, F.; and Taylor-Phillip, S. 2022. UK guidance on evaluating AI for use in breast screening. In https://nationalscreening.blog.gov.uk/2022/08/01/guidanceon-evaluating-ai-for-use-in-breast-screening/.

Srinivasan, R.; and Chander, A. 2021. Biases in AI Systems. In *Communications of the ACM, August 2021, Vol. 64 No. 8, Pages 44-49, DOI: 10.1145/3464903.*

Srivastava, B. 2021. Did chatbots miss their "Apollo Moment"? Potential, gaps, and lessons from using collaboration assistants during COVID-19. In *Patterns, Volume 2, Issue 8, 100308*.

Srivastava, B.; and Rossi, F. 2018. Towards Composable Bias Rating of AI Systems. In 2018 AI Ethics and Society Conference (AIES 2018), New Orleans, Louisiana, USA, Feb 2-3.

Srivastava, B.; and Rossi, F. 2020. Rating AI Systems for Bias to Promote Trustable Applications. In *IBM Journal of Research and Development*.

Srivastava, B.; Rossi, F.; Usmani, S.; and Bernagozzi, M. 2020. Personalized Chatbot Trustworthiness Ratings. In *IEEE Transactions on Technology and Society*.

UC-Davis. 2022. Food Labeling. In *https://ucfoodsafety.ucdavis.edu/processing-distribution/regulations-processing-food/food-labeling*.

UCS. 2016. Transparency in Food Labeling. In *https://www.ucsusa.org/resources/transparency-food-labeling*.

UnitedHealthRankings. 2022. Senior Report: Vote Participation - Age 65+ (Midterm). In https://www.americashealthrankings.org/explore/senior/ measure/voter_turnout_Senior/state/ALL.

US-BLS. 2023. List of occupations. In *https://www.bls.gov/bls/occupation.html; Last accessed* 19 Jan 2023.

Varshney, K. R. 2022. Trustworthy Machine Learning. *IS*-BNL 979-8411903959.

Verma, S.; and Rubin, J. 2018. Fairness Definitions Explained. In *Proceedings of the International Workshop on Software Fairness*, FairWare '18, 1–7. New York, NY, USA: Association for Computing Machinery. ISBN 9781450357463.

Wallach, W.; and Allen, C. 2008. *Moral Machines: Teaching Robots Right from Wrong*. USA: Oxford University Press, Inc. ISBN 0195374045.

Wang, D. D.; and Hu, F. B. 2018. Precision nutrition for prevention and management of type 2 diabetes. *The lancet Diabetes & endocrinology*, 6(5): 416–426.

Wang, W.; Chen, L.; Thirunarayan, K.; and Sheth, A. P. 2014. Cursing in English on Twitter. In *CSCW*.

Wang, W.; Feng, F.; He, X.; Wang, X.; and Chua, T.-S. 2021. Deconfounded Recommendation for Alleviating Bias Amplification. In *Proceedings of the 27th ACM SIGKDD Conference on Knowledge Discovery &; Data Mining*, KDD '21, 1717–1725. New York, NY, USA: Association for Computing Machinery. ISBN 9781450383325. Xiang, A.; and Raji, I. D. 2019. On the Legal Compatibility of Fairness Definitions. In *On Arxiv at: https://arxiv.org/abs/1912.00761*.

Xu, S.; Tan, J.; Heinecke, S.; Li, J.; and Zhang, Y. 2021. Deconfounded Causal Collaborative Filtering.