User Response in Ad Auctions: An MDP Formulation of Long-Term Revenue Optimization

Yang Cai Yale University yang.cai@yale.edu Zhe Feng Google zhef@google.com

Christopher Liaw Google cvliaw@google.com

Aranyak Mehta Google aranyak@google.com

February 17, 2023

Abstract

We propose a new Markov Decision Process (MDP) model for ad auctions to capture the user response to the quality of ads, with the objective of maximizing the long-term discounted revenue. By incorporating user response, our model takes into consideration all three parties involved in the auction (advertiser, auctioneer, and user). The state of the user is modeled as a user-specific click-through rate (CTR) with the CTR changing in the next round according to the set of ads shown to the user in the current round. We characterize the optimal mechanism for this MDP as a Myerson's auction with a notion of modified virtual value, which relies on the value distribution of the advertiser, the current user state, and the future impact of showing the ad to the user. Moreover, we propose a *simple* mechanism built upon second price auctions with personalized reserve prices and show it can achieve a constant-factor approximation to the optimal long term discounted revenue.

1 Introduction

Auctions have proved to be highly robust mechanisms for price discovery and for optimizing revenue or social welfare. Recent high impact applications of auctions include auctions for internet advertising [11, 31] and wireless spectrum allocations [18]. The classic design and analysis of auctions naturally focuses on the outcomes for two parties: the auctioneer and the bidders, i.e., the seller and the buyers. The seminal works of Vickrey [32], Clarke [10], and Groves [13] give auction mechanisms which guarantee an outcome with the optimal *social welfare*. Another seminal work of Myerson [23] gives the design of optimal auctions, i.e., those which maximize *revenue* for the auctioneer.

However, in many applications, there are additional parties involved in the transaction. We are specifically interested in the domain of internet advertising auctions. Here, besides the auction platform and the advertisers, an important party involved in the auction is the *user* herself who is viewing and interacting with the ads on the search results page. The business objective of the auction is to provide relevant ads to the user. For example, in sponsored search, the user is issuing a search query with some intent of purchasing a good or a service, and the goal of the advertising system is to connect the user to sellers who can provide the desired goods or services.

The key metric for capturing this business objective is the *long-term* social welfare or revenue across millions of repeated auctions. Most prior works on ad auctions (see exceptions in Section 1.2), focus on single-shot auctions and do not incorporate user response to ad quality, thus are unable to capture any sort of long-term effects. As two examples, a user may see completely irrelevant ads, or see seemingly relevant and useful ads which turn out to be malware. Both these examples results in very poor experiences to the

user and the user may no longer interact with any ads shown in future. This effect has been nicely captured by Hohnhold et al. [15] in a paper which established the empirical importance of showing higher quality ads. They established that user satisfaction is driven by the quality of ads viewed or clicked in the past and described an experimental design which measures long-term effects on the users' propensity to click on ads: they show, based on real-world and large-scale experiments, how low-quality ads can lead to *ads blindness*, i.e., the user will stop viewing the ad blocks in the future (even if the future ads are relevant and of good quality). Similarly, high quality ads can lead to *ads sightedness*. We discuss other related work in Section 1.2.

In this paper, we capture this important empirical observation via a theoretical model which is amenable to an auction design analysis. Specifically, we propose a model based on a Markov Decision Process (MDP) to capture the user's response to the quality of the ad. With this model in mind, we design an auction that uses these signals to obtain an optimal (or approximately optimal) auction in terms of the long-term revenue.

Our Model. We model the setting as a repeated interaction between a user, who is modelled using an MDP, and an ads system, who is the decision maker of the MDP. In each auction, ad candidate *i* comes with a bid b_i . The user state is modeled via their click-through-rate (CTR), which we think of as the user's propensity to click.¹ We assume that the auctioneer knows, or can estimate, the impact on the user's CTR when a set *W* of ads is shown to the user. In Section 4, we further assume that in each auction, ad candidate *i* also comes with a signal q_i . While our theory in Section 4 does not require the signal to have any semantic meaning, we will think of q_i as some sort of quality score indicating whether an ad is "good" or "bad".

1.1 Our Results

In this model, we first provide (Section 3) a characterization of the long-term (discounted) revenue-optimal auction which balances both the (short-term) revenue considerations per round and the positive or negative longer-term effects of showing a good or bad ad. A well-known result in the reinforcement learning literature is that the auction that optimizes the long-term discounted revenue must satisfy a recursive equation known as the Bellman Equation and that the optimal auction can be found using an algorithm such as value iteration [27]. Naively, this would require that we optimize a particular function over the (infinite-sized) space of all possible auctions. Thus, it is not a priori clear whether or not this optimization problem is even tractable.

Interestingly, the long-term revenue-optimal auction takes a recognizable form. A seminal result due to Myerson [23] showed that, when bidders' valuations are drawn from some regular distribution, the revenue optimal auction maximizes *virtual welfare*, which is a function of both the bid and the value distribution of each bidder. In our model, we define the notion of a *modified virtual welfare* which consists of the original virtual welfare plus a correction term that takes into account the long-term impact of showing a particular set of ads. This correction term is calculated based on the MDP formulation and depends on the current user state and the set of ads shown. We show that the long-term revenue-optimal auction is the one which maximizes this modified virtual welfare in each round, and prices the ads accordingly. In other words, the optimal auction is a Myerson auction with modified virtual welfare. One immediate benefit of such a characterization is that, in the single-slot setting, the optimization problem in the Bellman Equation now becomes not only tractable but indeed has a closed-form solution.

Having reduced the long-term problem to a modified Myerson auction, we now follow the spirit of the "simple versus optimal" literature [14] in seeking a mechanism whose structure is similar to a second-price auction that can approximate the long-term revenue under user response. This has two key benefits. First, the pricing and allocation is more transparent to the advertisers. Second, from the auctioneer's perspective, this reduces the design space to help make the auction tuning more tractable in practice. One particular implementation of this, which is similar to the one that will be discussed in this paper, is to first filter out all bidders that do not meet their personalized reserve. We then allocate to the highest bidder in the auction and they are charged the higher of their personalized reserve and the second second-highest bid.

 $^{^{1}}$ The user state can be considered as a multiplier for the ad-specific CTR. Note that, in this paper, we hide the ad-specific CTR into the value of the ad. In general, however, both the value of the ad and/or the ad-specific CTR may be correlated with the quality signal.

They showed that this simple auction with the appropriate reserves (in particular, the Myerson reserve) achieves a 2-approximation of the optimal revenue in the single-shot setting. In our setting, it is of course natural to explore what can be achieved using auctions that fall into this family of second-price auction with personalized reserves.

Our second result (Section 4) shows that there is indeed a version of a second-price auction with personalized reserves which provides a constant factor approximation to the long-term revenue-optimal auction from Section 3. A technical challenge in designing such an auction is that the auction may cause the state transition of the user to behave very differently than the optimal auction. In particular, if we use such an auction, we need to utilize the personalized reserve prices to control the user state transitions and use this as a proxy to trade-off the current round revenue with the long-term impact. Ideally, we would like for two things to be true. First, we want that the personalized reserves that we introduce induces user state transitions that are very similar, or even identical, to the user state transitions of the optimal mechanism. Second, we would like to guarantee that, at each step of the auction, the personalized reserves are chosen in a way that the revenue is a constant factor approximation to the revenue obtained using the long-term revenue-optimal auction. Indeed, it turns out that it is possible to achieve both desiderata simultaneously.

Finally, we provide some experimental results in Section 5 which compares a number of different natural auctions that involve user state.

To summarize, our work generalizes classical auction theory to the setting of long-term revenue optimization with user response. We bring together the reinforcement learning theory and auction theory by using an MDP to capture the user response. Additionally, we characterize the optimal mechanism for this setting by combining the Bellman Equation and Myerson's auction. Furthermore, we extend the simple versus optimal auctions from the static case to approximate long-term revenue.

1.2 Related Work

A number of other models have been studied in the literature that incorporate some form of user response. Athey and Ellison [3] and Linden et al. [20] consider a single-stage position auction where a user has some budget and clicking on an advertisement incurs some search cost and consumes a portion of this budget. Some relevant literature, including Abrams and Schwarz [1], Bachrach et al. [5], Lahaie and Pennock [17], Schroedl et al. [28], Thompson and Leyton-Brown [30] incorporate the user's externality in determining ad *placement*. While these papers focus on some form of user response for a single query, our model is focused on understanding user response *across* queries. Another point of view of this paper is that we use an MDP to capture the effect of future user response created by showing an ad in the current round, and incorporate that into the auction design.

In another set of related works, Li et al. [19], Stourm and Bax [29] use "shadow costs" or "hidden costs" to capture the effect of negative user experiences on the ad platform's future revenue. They design good auctions to maximize long-term revenue assuming these costs are given. In this paper, we use an MDP model to provide micro-foundations for these costs (or gains) and show how to learn the optimal auction without knowing the costs (or gains) a priori. Ashlagi et al. [2] consider a mathematical model where there may be multiple search engines competing for users. The user has a cost for user a search engine depending on a search cost and also their "distance" from a search engine. They study equilibria of search engines in this setting.

Another stream of related work includes the problem of dynamic mechanism design which has been heavily studied in the literature (e.g. [4, 7, 9, 16, 21, 22, 25, 26]; see also the surveys [6, 8] and the references therein). Some of these works also consider an MDP setting [16, 26]. For example, Kakade et al. [16] consider a setting where the *advertisers*' values evolve according to a Markov process, although their specific setting requires separability assumptions that do not capture our setting involving the user. A key differentiator between these sequences of works on dynamic mechanisms is that they assume the *advertisers* are long-lived and they evolve over time, say via an MDP. Thus, the advertisers are assumed to satisfy a long-term incentive compatibility constraint which themselves resemble Bellman Equations (for example, see Section 2 of [8]). On the other hand, we assume that advertisers are short-lived and our model assumes that it is the *user* that

evolves over time. As a result, we only need to guarantee that the auction is incentive compatible for each individual round which allows us to have a particularly clean characterization of the optimal mechanism.

2 Model and Preliminaries

In this section, we describe the model we consider in this paper. We assume that we are in a repeated auction setting with n advertisers (bidders) competing for one of k identical ad slots of a query from a single user in each round.² At each round t, the advertiser $i \in [n]$ has a value v_i drawn from a (regular) distribution \mathcal{F}_i with CDF F_i and PDF f_i . In Section 3, we assume that showing a set W of ads to the user has a known affect on the user; this is discussed more in the next paragraph. In Section 4, we assume instead that each ad i comes with a signal $q_i \in \{-1, 1\}$. Although q_i need not have any semantic meaning, we refer to it as a quality signal where $q_i = 1$ means the ad is good and $q_i = -1$ means the ad is bad. We note that the value distributions and quality signals may change over time but since most of our analysis focus on a single point in time, we omit a subscript on the time. For simplicity, we assume the advertisers are myopic. In other words, we assume that each advertiser aims to optimize their utility only in the current auction and does not try to optimize their utility across all auctions. We believe this is a valid assumption since the advertisers do not know the identity of the user and the advertisers may be involved in many other auctions all involving different users. In fact, an advertiser may not even see the same user twice.³ Thus, it may be difficult for an advertiser to directly benefit from any specific user response.

A novel contribution of the paper is to provide a natural, yet general, model of the effect of the ad quality on the user's responsiveness to ads in the future. We model the user effects of showing good or poor ads using a Markov Decision Process (MDP). Suppose that the user, at round t has a user-specific click-through rate (or propensity to click), ctr_t, which is used to measure the probability that the user is willing to click an ad that is shown to her. Without loss of generality,⁴ we assume ctr_t is independent of the ad shown to the user. If $W \subseteq [n]$ is the set of ads that are shown then we assume that that the next round click-through-rate ctr_{t+1} is drawn from some distribution denoted by $P_W(\cdot|\text{ctr}_t)$. In the case of single-slot auctions, we will also use P_i to denote $P_{\{i\}}$ for $i \in [n]$ and P_0 to denote P_{\emptyset} . For our results in Section 4, which focuses on single-slot auctions, we do make a further simplifying assumption that assumes the ctr in the next round ctr_{t+1} depends only on ctr_t and q_i and not on the identity of the ad. We also assume that quality is binary. Intuitively, this means an ad is either good or bad.

With this user model in mind, we can then describe the repeated auction setting as an MDP $\mathcal{M} = (\mathcal{S}, \mathcal{A}, P(\cdot|a, \operatorname{ctr}), R(a, \operatorname{ctr}))$ where

- The set of states S is the interval [0,1]. We represent a state by ctr which denotes the user-level click-through rate.
- The set of actions \mathcal{A} is the set of all mechanisms that the auctioneer may use. In this paper, we restrict the auctioneer to using incentive compatible mechanisms (see Subsection 2.1 for some background in auction theory).
- $P(\cdot|a, \operatorname{ctr})$ is the transition probability which determines the ctr of the user at the next state. We assume it is given as follows. Let \mathcal{D}^a be the distribution of winners for the auction a when the value distributions are F_1, \ldots, F_n . Then $P(\cdot|a, \operatorname{ctr}) = \mathbb{E}_{W \sim \mathcal{D}^a} [P_W(\cdot|\operatorname{ctr})]$. In particular, note that the transition is independent of the auction given once we know which ads are shown.⁵
- R(a, ctr) is the (expected) reward function. Given a truthful mechanism a with allocation $x^a(v) \in [0, 1]^n$ where $\sum_{i=1}^n x_i^a(v) \leq k$ and (expected) payment function $p^a(v) \in \mathbb{R}^n_{\geq 0}$, we have that R(a, ctr) =

 $^{^{2}}$ Our analysis never makes use of the fact that the number of advertisers are the same so we can allow the number of advertisers to be different in every round. For simplicity, we will assume that the number of advertisers in each round is the same.

³For example, if a user submits two search queries, it is quite likely that the set of advertisers for the two queries are disjoint. ⁴Our model allows the ad-specific click-through rate, but we hide this factor in the value v_i of each ad *i*.

⁵Note that P without a subscript will correspond to the transition of the chain given an action (i.e., auction) and P_X denotes the transition when the ad set X is shown.

 $\operatorname{ctr} \cdot \mathbb{E} \left[\sum_{i=1}^{n} p_i^a(v)\right]$. Note that (x^a, p^a) must be chosen in an incentive compatible manner (see Subsection 2.1).

Finally, we assume an infinite-horizon MDP setting and we let $\gamma < 1$ be the discount factor. For a policy $\pi: S \to \Delta_A$, the long-term discounted revenue starting at state ctr₀ is given by

$$V^{\pi}(\operatorname{ctr}_{0}) = \mathbb{E}\left[\sum_{t=0}^{\infty} \gamma^{t} \mathop{\mathbb{E}}_{a_{t} \sim \pi(\operatorname{ctr}_{t})} \left[R(\operatorname{ctr}_{t}, a_{t})\right]\right], \text{ where } \operatorname{ctr}_{t+1} \sim P(\cdot|a_{t}, \operatorname{ctr}_{t})$$
(2.1)

Note that a distribution over IC mechanisms is itself an IC mechanism, so $\Delta_{\mathcal{A}} = \mathcal{A}$. Thus, without loss of generality, given a state ctr_t , we assume that the policy π outputs a single (possibly, randomized) mechanism and so the policy is actually deterministic. Finally, we note that we can extend all our results to the finite-time horizon setting with the caveat that our policies may depend on the number of rounds t so far.

2.1 Standard Auction Preliminaries

In this work, we focus on incentive compatible (IC) mechanisms,⁶ i.e., reporting true value is the optimal bidding strategy for each bidder no matter how the other bidders bid. For each IC auction $a \in \mathcal{A}$, we have an allocation rule $x^a : \mathbb{R}^n_{\geq 0} \to [0, 1]^n$ and payment function $p^a : \mathbb{R}^n_{\geq 0} \to \mathbb{R}^n_{\geq 0}$, where $\sum_{i=1}^n x_i^a(v) \leq k$. Here, $x_i^a(v)$ and $p_i^a(v)$ represent the allocation probability and (expected) payment of bidder *i* respectively when the reports (bids) are *v* (we may write *v* as the bids since the auctions are assumed to be IC). Given Myerson's Lemma [23], for any IC mechanism $a \in \mathcal{A}$, allocation $x^a(\cdot)$ is monotone with the input bid and the payment rule satisfies the payment identity $p^a(b) = b \cdot x^a(b) - \int_0^b x^a(v) dv, \forall b \in \mathbb{R}_{\geq 0}$. Therefore, we can rewrite the expected reward function $R(a, \operatorname{ctr})$ as $R(a, \operatorname{ctr}) = \operatorname{ctr} \cdot \mathbb{E}_v \left[\sum_{i=1}^n x_i^a(v)\phi_i(v_i)\right]$ where $\phi_i(v) \coloneqq v - \frac{1-F_i(v)}{f_i(v)}$ is the virtual value function for each advertiser *i*. Throughout this paper, we assume value distribution \mathcal{F}_i is regular so that $\phi_i(\cdot)$ is non-decreasing for each bidder *i*. Moreover, since we focus on IC mechanisms, we slightly abuse the notation to use allocation rule *x* to represent the mechanism and the payment rule can be induced by *x* following Myerson's Lemma [23]. Throughout the paper, we interchange advertiser and bidder to refer to the same entity.

3 Optimal Mechanism

In this section, we characterizes the optimal policy in our MDP setting. Recall that the policy maps each state to an IC mechanism $a \in \mathcal{A}$. Following the standard notations in infinite-horizon MDP literature, let V^* denote the value function under the optimal policy, i.e. $V^*(\operatorname{ctr}) = \sup_{\pi} V^{\pi}(\operatorname{ctr})$ for all $\operatorname{ctr} \in [0, 1]$, where V^{π} is defined in Eq. (2.1). For notation, for a set $W \subseteq [n]$, we let $P_W(\cdot|\operatorname{ctr})$ denote the transition probability function if we show the ads in W when the state is ctr and $P(\cdot|a, \operatorname{ctr})$ denotes the overall transition probability (over the randomness in value distributions) when the auction is a and the state is ctr.

Theorem 3.1. Suppose that the advertiser distributions are regular and that there are k identical slots. In each state ctr, the optimal (IC) mechanism allocates the slots to the advertisers in the set $W \subseteq [n]$ with $0 < |W| \le k$ that maximizes

$$ctr \cdot \sum_{i \in W} \phi_i(v_i) + \gamma \left(\mathop{\mathbb{E}}_{ctr' \sim P_W(\cdot | ctr')} [V^*(ctr')] - \mathop{\mathbb{E}}_{ctr' \sim P_{\emptyset}(\cdot | ctr)} [V^*(ctr')] \right),$$
(3.1)

provided that Eq. (3.1) is positive (otherwise, the mechanism does not allocate).

Before diving into the proof of Theorem 3.1, it is instructive to compare this mechanism with Myerson's optimal auction. Recall that Myerson's auction chooses the set W that maximizes the virtual welfare,

 $^{^{6}}$ In the single-parameter setting, Bayesian incentive compatibility (BIC) is equivalent to dominant strategy incentive compatibility (DSIC). So we use "IC" or "truthful" interchangeably in this paper, depending on context.

i.e. $\sum_{i \in W} \phi_i(v_i)$; this latter term is precisely the LHS of Eq. (3.1) (modulo the ctr term which is independent of the set W). Theorem 3.1 asserts that to optimize the discounted long term-revenue, it suffices to incorporate an additive correction term to the virtual welfare, i.e. the RHS of Eq. (3.1).

Proof. For a mechanism $a \in \mathcal{A}$, let x^a denote the allocation of a with the payment defined as discussed in Subsection 2.1. We begin with the Bellman equations which assert that

$$V^{*}(\operatorname{ctr}) = \max_{a \in \mathcal{A}} \left\{ R(a, \operatorname{ctr}) + \gamma \cdot \mathop{\mathbb{E}}_{\operatorname{ctr}' \sim P(\cdot | a, \operatorname{ctr})} \left[V^{*}(\operatorname{ctr}') \right] \right\}.$$
(3.2)

Let X^a be the random set that gives the winning set of advertisers in the auction. Observe that

$$\mathbb{E}_{\operatorname{ctr}' \sim P(\cdot|a,\operatorname{ctr})} \left[V^{*}(\operatorname{ctr}') \right] = \mathbb{E} \left[\mathbb{E}_{\operatorname{ctr}'} \left[V^{*}(\operatorname{ctr}') | X^{a} \right] \right]$$

$$= \sum_{\substack{W \subseteq [n] \\ |W| \leq k}} \mathbb{E}_{V} \left[V^{*}(\operatorname{ctr}') | X^{a} = W \right] \cdot P(X^{a} = W)$$

$$= \sum_{\substack{W \subseteq [n] \\ |W| \leq k}} \mathbb{E}_{V} \left[V^{*}(\operatorname{ctr}') \right] \cdot \mathbb{E}_{v} \left[x_{W}^{a}(v) \right], \qquad (3.3)$$

where in the last equality, we used that $P(X^a = W) = \mathbb{E}_v [x_W^a(v)]$. For notation convenience, let us write $M_W(\text{ctr}) = \gamma \cdot \mathbb{E}_{\text{ctr}' \sim P_W(\cdot | \text{ctr})} [V^*(\text{ctr}')]$. Plugging Eq. (3.3) into Eq. (3.2), we get that

$$V^{*}(\operatorname{ctr}) = \max_{a \in \mathcal{A}} \left\{ \sum_{\substack{W \subseteq [n] \\ 0 < |W| \le k}} \left[\operatorname{ctr} \cdot \mathop{\mathbb{E}}_{v} \left[x_{W}^{a}(v) \sum_{i \in W} \phi_{i}(v_{i}) \right] + \mathop{\mathbb{E}}_{v} \left[x_{W}^{a}(v) \cdot M_{W}(\operatorname{ctr}) \right] \right] + \mathop{\mathbb{E}}_{v} \left[x_{0}^{a}(v) \cdot M_{\emptyset}(\operatorname{ctr}) \right] \right\}$$
$$= \max_{a \in \mathcal{A}} \left\{ \sum_{\substack{W \subseteq [n] \\ 0 < |W| \le k}} \left[\mathop{\mathbb{E}}_{v} \left[x_{W}^{a}(v) \cdot \left(\operatorname{ctr} \cdot \sum_{i \in W} \phi_{i}(v_{i}) + M_{W}(\operatorname{ctr}) - M_{\emptyset}(\operatorname{ctr}) \right) \right] \right] \right\} + M_{\emptyset}(\operatorname{ctr}). \quad (3.4)$$

In the first equality, we used that

$$R(a, \operatorname{ctr}) = \sum_{\substack{W \subseteq [n] \\ 0 < |W| \le k}} \operatorname{ctr} \cdot \mathbb{E}_{v} \left[x_{W}^{a}(v) \cdot \sum_{i \in W} \phi_{i}(v_{i}) \right]$$

and also that $M_W(\text{ctr})$ is independent of the current values v and so $\mathbb{E}_{\text{ctr}' \sim P_W(\cdot | \text{ctr})} [V^*(\text{ctr}')] \cdot \mathbb{E}_v [x^a_W(v)] = \mathbb{E}_v [x^a_W(v) \cdot M_W(\text{ctr})]$. In the second equality, we used that

$$x^a_{\emptyset}(v) = 1 - \sum_{\substack{W \subseteq [n]\\0 < |W| < k}} x^a_W(v).$$

Finally, observe that we can optimize Eq. (3.4) by finding a set W with $0 < |W| \le k$ that maximizes $\operatorname{ctr} \cdot \sum_{i \in W} \phi_i(v_i) + M_W(\operatorname{ctr}) - M_{\emptyset}(\operatorname{ctr})$ if this quantity is positive. Otherwise, the mechanism that does allocate to any advertiser.

Remark 3.2. Regularity is not strictly necessary for Theorem 3.1. Indeed, if the distributions are not regular then one may always use Myerson's ironing procedure [23] to the modified virtual value, so that the resulting ironed modified virtual value is monotone in the bidder's value.

3.1 Single-slot auctions

In this subsection, we show that we can further simplify the form of the optimal mechanism presented in the previous section when there is only a single slot. Recall that, for $i \in [n]$, we let $P_i(\cdot|\text{ctr})$ denote the transition probability function if we show ad i when the the state is ctr, and let $P_0(\cdot|\text{ctr})$ denote the transition probability function if no ads are shown.

Definition 3.3 (Modified virtual value). Fix an advertiser $i \in [n]$ whose value is drawn from a distribution F_i . We define the modified virtual value as

$$\widetilde{\phi}_i(v_i, ctr) = ctr \cdot \phi_i(v_i) + \gamma \left(\mathbb{E}_{ctr' \sim P_i(\cdot | ctr)} \left[V^*(ctr') \right] - \mathbb{E}_{ctr' \sim P_0(\cdot | ctr)} \left[V^*(ctr') \right] \right).$$

Corollary 3.4. Suppose that the advertiser distributions are regular. In each state ctr, the optimal (IC) mechanism allocates to the advertiser that maximizes the modified virtual value $\tilde{\phi}_i(v_i, \text{ctr})$ if at least one of the modified virtual values is positive (otherwise, the mechanism does not allocate).

Proof. This follows immediately from Theorem 3.1 since the modified virtual value is precisely Eq. (3.1).

4 Constant-factor Approximation Simple Mechanism

As mentioned in the section above, the revenue-optimal mechanism is a Myerson's auction with modified virtual value. However, Myerson's auction can be quite complex in general, even in the single-slot setting. In this section, we focus on designing a *simple* mechanism, for single slots, to achieve a constant-approximation to optimal mechanism characterized in Section 3.1, following the spirit of the seminal work "simple versus optimal mechanism" [14]. In particular, our aim is to design a mechanism that is similar in spirit to a second-price auction with personalized reserves. The version of such an auction that is most relevant to this section works as follows. First we remove all advertisers whose bid is below their personalized reserve. Among the remaining bidders, we allocate to the highest bidder and charge them the larger of their reserve and the second-highest remaining bid. This is known as a second-price auction with eager reserves [24].

The main challenge of designing a good *simple* mechanism to achieve a constant-factor approximation to the optimal mechanism is that we need to take both the revenue guarantee in each round and the MDP transition into account. For example, if we have a *simple* auction that achieves a good revenue in round t but leads to a bad transition for the user's click-through rate in the next round, then this may hurt the revenue dramatically in the long run. In an extreme case, the user may leave the platform and the seller loses all future revenue if our proposed simple mechanism incurs a terrible transition.

Given the above intuition, the key to our simple mechanism is to ensure that (i) we can obtain a constant approximation to the optimal mechanism in each round and (ii) the transitions of our simple mechanism exactly matches the transition of the MDP induced by the optimal mechanism. In this section, we assume that the possible qualities belong in the set $\{1, -1\}$ and that the transition functions depend only on the quality and not the actual ad shown. We refer to an ad with quality 1 as a good ad and an ad with quality -1 as a bad ad, although we do not require the assumption that showing a good ad is "better" than showing a bad ad. Our mechanism is stated in Mechanism 1. Our main result in this section is the following theorem.

Theorem 4.1. Assume that the set of qualities has cardinality 2 and that the user state transitions depend only on the ad's quality. There is a policy π that, for each state (i.e., in every round), the policy uses a two-stage second-price auction with personalized reserves and obtains an 8-approximation to the optimal long-term discounted revenue. In fact,

$$V^{\pi}(ctr) \ge \frac{1}{8}V^{*}(ctr), \forall ctr \in \mathcal{S}$$

Recall we focus on the Bayesian Mechanism Design setting such that the transition probability function $P_i(\cdot | \text{ctr})$, value function V^* , and value distributions F_i are all known. As a first step, we describe a simple

mechanism, for each round, (see Mechanism 2 in Subsection 4.1), which is a two-stage second-price auction with the following guarantee. Given a disjoint partition of the advertisers S_1, S_2 , this mechanism allocates to S_1 (i.e., to some advertiser in S_1) with exactly the same probability as the optimal MDP mechanism, x^* , and similarly for S_2 . Moreover, the simple mechanism guarantees that the revenue is at least 1/4 of the revenue that x^* extracts from S_1 . However, note that it does not have any revenue guarantee from S_2 . The following lemma formalizes the guarantee of this mechanism. Recall that, we sometimes abuse notation, and refer to a mechanism by its allocation.

Lemma 4.2. For any state of the MDP, there is a mechanism x with the following guarantee. Given a disjoint partition S_1, S_2 of [n], the mechanism guarantees:

- 1. x allocates to some bidder in S_1 with the same probability as the optimal MDP mechanism x^* and also for S_2 .
- 2. The revenue that x extracts from S_1 is at least 1/4 of the revenue that x^* extracts from S_1 .

The mechanism that achieves Lemma 4.2 can be found below in Mechanism 4.1. The proof of Lemma 4.2 can be found in Subsection 4.1. We now describe how we plan to use Mechanism 4.1 as a subroutine to obtain an 8-approximation to the optimal discounted long-term revenue. Given a state ctr of the MDP, we let $S_{\text{GOOD}} = \{i : q_i = 1\}$ be the set of good ads and $S_{\text{BAD}} = \{i : q_i = -1\}$ be the set of bad ads.

If the revenue contribution (in the current round) from S_{GOOD} (using x^*) is more than that the revenue contribution from S_{BAD} then we run Mechanism 2 with $S_1 = S_{\text{GOOD}}$ and $S_2 = S_{\text{BAD}}$. Since Mechanism 2 guarantees that we extract at least 1/4 of the revenue generated from S_{GOOD} , this guarantees we extract 1/8of the total revenue. On the other hand, if S_{BAD} is contributing more than S_{GOOD} then we use Mechanism 2 with $S_1 = S_{\text{BAD}}$ and $S_2 = S_{\text{GOOD}}$ instead. This reduction is described in Mechanism 1.

Mechanism 1 Simple mechanism in each round of the MDP

1: Input: Value distribution \mathcal{F}_i for each bidder *i*, current state ctr, qualities q_1, \ldots, q_n , optimal mechanism x^* from Corollary 3.4.

- 2: Let $S_{\text{GOOD}} = \{i : q_i = 1\}$ and $S_{\text{BAD}} = \{i : q_i = -1\}$. 3: Let $R_{\text{GOOD}} = \sum_{i \in S_{\text{GOOD}}} \mathbb{E}_v [x_i^*(v)\phi_i(v_i)]$ and $R_{\text{BAD}} = \sum_{i \in S_{\text{BAD}}} \mathbb{E}_v [x_i^*(v)\phi_i(v_i)]$.
- 4: if $R_{\text{GOOD}} \ge R_{\text{BAD}}$ then
- Run Mechanism 2 with $S_1 = S_{\text{GOOD}}$ and $S_2 = S_{\text{BAD}}$. 5:
- 6: else
- 7: Run Mechanism 2 with $S_1 = S_{BAD}$ and $S_2 = S_{GOOD}$.
- 8: end if

The following lemma shows that Mechanism 1 extracts at least 1/8 of the (present) revenue that x^* extracts in each state while maintaining the same transitions as x^* .

Lemma 4.3. Mechanism 1 shows a good (resp. bad) ad with exactly the same probability as x^* and extracts at least 1/8-fraction of the revenue from x^* at each state.

Proof. Follows directly from Lemma 4.2 and the fact that $\max\{R_{\text{GOOD}}, R_{\text{BAD}}\}$ is already a 1/2-approximation to the revenue extracted from x^* at each state.

We have proved that we can 8-approximate the revenue at each state and maintain the transition probability the same as the optimal mechanism. We now show how this implies an 8-approximation to the optimal MDP policy, thus proving the main theorem in this section.

Proof of Theorem 4.1. Recall that the discounted reward for a policy π is

$$\mathbb{E}_{\pi}\left[\sum_{t=0}^{\infty}\gamma^{t}R(\operatorname{ctr}_{t},a_{t})\right] = \sum_{t=0}^{\infty}\gamma^{t}\mathbb{E}_{\pi}\left[R(\operatorname{ctr}_{t},a_{t})\right] = \sum_{t=0}^{\infty}\gamma^{t}\mathbb{E}_{\pi}\left[\mathbb{E}\left[R(\operatorname{ctr}_{t},a_{t})|\operatorname{ctr}_{t}\right]\right].$$

Let π correspond to the policy by running Mechanism 1 in each state and let π^* correspond to the optimal MDP policy from Corollary 3.4. Let a_t (resp. a_t^*) denote the (random) auction chosen by π (resp. π^*) at time t. Note that, conditioned on ctr_t, both a_t and a_t^* are actually deterministic. Then, by Lemma 4.3, we have $\mathbb{E}[R(\text{ctr}_t, a_t)|\text{ctr}_t] \geq \frac{1}{8} \mathbb{E}[R(\text{ctr}_t, a_t^*)|\text{ctr}_t]$. Since the distribution of ctr_t under policy π or π^* is the same, taking expectations on both sides completes the proof.

4.1 Description and Analysis of the Mechanism from Lemma 4.2

In this subsection, we discuss the mechanism described in Lemma 4.2 and prove the lemma.

First, we provide a high-level overview of Mechanism 2 and explain some of the intricacies in its design. Let x^* refer to the optimal MDP mechanism described in Corollary 3.4. We begin by ignoring the bidders in S_2 and first describe the allocation to bidders in S_1 . We will return to how we allocate to bidders in S_2 at the end of our high-level discussion.

Sketch of our proof of Lemma 4.2. One can think of each of the bidders in S_1 as facing a reserve price set using their own modified virtual value and the highest modified virtual value from the bidders in S_2 . Note that if $|S_1| = 1$ then this turns out to be very straightforward. In x^* , the sole bidder in S_1 is facing a threshold price from its own reserve and the competition from S_2 . So, in Mechanism 2, we simply set this as its reserve price. This extracts the same revenue from all bidders in S_1 as x^* does.

From now on, we assume that $|S_1| \ge 2$ and our goal now is to show that Mechanism 2 can extract at least $(1 - 1/|S_1|) \ge 1/2$ fraction of the revenue from S_1 that x^* extracts. At this point, we note a technical issue that arises. If the modified virtual value for a bidder *i* is constructed by adding a *positive* correction term, it may be that when advertiser *i* wins, their (unmodified) virtual value is negative. Constructing a simple auction using negative virtual value reserves is not something that needed to be addressed in prior works on simple one-shot auctions, and turns out to be slightly tricky. To fix this, in the mechanism, we consider an auxiliary auction x' which is identical to x^* except (i) it does not allocate to bidders in S_2 and (ii) it sets an additional reserve to bidders in S_1 to ensure they only win when their (unmodified) virtual value is non-negative. This also had the additional benefit that the revenue that x' extracts from S_1 is no less than the revenue that x^* extracts from S_1 . We remark that even though x' extracts at least as much revenue from S_1 as x^* , it may not be that x' is an optimal mechanism. The reason is that x' allocates less often than x^* and so the MDP transitions under x' and x^* are different.

At this point, we could turn x' into a simple auction for bidders in S_1 by running a second price auction with the reserves used in x'. This would yield a simple auction which allocates to an advertiser in S_1 with exactly the same probability as x' does and 2-approximate the contribution from S_1 . The only issue is that x'may allocate to a bidder in S_1 with probability less than x^* . So, we must somehow increase the probability that x' allocates to a bidder. We do this as follows. Recall that we assume $|S_1| \ge 2$. From S_1 , we remove the bidder that is contributing the least amount of revenue according to x'. Since we remove the bidder that is contributing the least revenue, we only lose at most 1/2 of the revenue. Let i^* denote the identity of the removed bidder. Now observe that, if we reintroduce this bidder with a reserve of 0 then we allocate to a bidder in S_1 with probability 1. Analogously, if we set an infinite reserve for i^* then we allocate to a bidder in S_1 with probability no more than x' did. However, we can tune this reserve so that the probability, over the value distribution, with which we allocate to a bidder in S_1 exactly matches that of x^* . Moreover, as we shall prove in Lemma 4.5, running a second price auction with these new reserves extracts at least 1/2revenue that x' does from $S_1 \setminus \{i^*\}$ which in turn is at least 1/4 of the revenue that x' extracts from S_1 (according to x^*).

The above describes the first stage of the two-stage second-price auction. At this point, we have matched the probability of allocating to S_1 and have extracted good revenue from S_1 . It remains to match the probability of allocating to S_2 . For this, with a well-chosen probability, we run a second price auction with no reserves for the bidders in S_2 . This probability is chosen to guarantee that Mechanism 2 allocates to some bidder in S_2 with the same probability as x^* . **Mechanism 2** Two-stage second-price auction with (S_1, S_2)

- 1: Input: Value distribution \mathcal{F}_i for each bidder *i*, current state ctr, disjoint sets S_1, S_2 such that $S_1 \cup S_2 =$ [n], optimal mechanism x^* from Corollary 3.4.
- 2: **Output:** A two-stage second-price auction with reserves that allocates to S_1 (resp. S_2) with the same probability as the optimal mechanism from Corollary 3.4.
- 3: Let $R_1 = \sum_{i \in S_1} \mathbb{E}_v [x_i^*(v)\phi_i(v_i)]$ and $R_2 = \sum_{i \in S_2} \mathbb{E}_v [x_i^*(v)\phi_i(v_i)]$. 4: Let $p_1 = \sum_{i \in S_1} \mathbb{E}_v [x_i^*(v)]$ and $p_2 = \sum_{i \in S_2} \mathbb{E}_v [x_i^*(v)]$.
- 5: For each $i \in S_2$, sample $\tilde{v}_i \sim F_i$.
- 6: Let $\widetilde{\phi} = \max_{i \in S_2} \widetilde{\phi}_i(\widetilde{v}_i, \operatorname{ctr})$ and $\Delta_i = \gamma \left(\mathbb{E}_{\operatorname{ctr}' \sim P_i(\cdot | \operatorname{ctr})} \left[V^*(\operatorname{ctr}') \right] \mathbb{E}_{\operatorname{ctr}' \sim P_0(\cdot | \operatorname{ctr})} \left[V^*(\operatorname{ctr}') \right] \right)$.
- 7: if $|S_1| = 1$ then
- Let *i* be the only bidder in S_1 and set $r_i = \phi_i^{-1}(\max\{-\Delta_i, \widetilde{\phi} \Delta_i\}/\operatorname{ctr})$ as its reserve price. 8:
- Allocate to bidder i if they meet their reserve. 9:
- 10: else
- Let $r_i = \phi_i^{-1}(\max\{-\Delta_i, \widetilde{\phi} \Delta_i, 0\}/\text{ctr}).$ 11:
- Define the allocation $x'_i(v) = x^*_i(v) \cdot \mathbb{I}[i \in S_1 \land \phi_i(v_i) \ge 0].$ 12:
- Let $i^* \in \operatorname{argmin}_{i \in S_1} \{ \mathbb{E}_v [x'_i(v)\phi_i(v_i)] \}.$ 13:
- Let $p'_1 = \mathbf{Pr}[\exists i \in S_1 \setminus \{i^*\}, v_i \ge r_i].$ 14:
- 15:Let $\rho_1 = 1 - (1 - p_1)/(1 - p'_1)$.
- Redefine $r_{i*} = F_{i^*}^{-1}(1 \rho_1).$ 16:
- 17:Run a second price auction with reserves r_i for all advertisers $i \in S_1$.
- 18: end if
- 19: If there is no winner so far then with probability $p_2/(1-p_1)$ run a second price auction with no reserves for all advertisers $i \in S_2$.

We split the proof of Lemma 4.2 into parts. Lemma 4.4 shows that allocation of Mechanism 2 matches that of x^* and Lemma 4.6 gives the revenue guarantee for Mechanism 2.

Lemma 4.4. Let S_1, S_2 be disjoint sets such that $S_1 \cup S_2 = [n]$. Then Mechanism 2, given input S_1, S_2 , outputs an ad in S_1 (resp. S_2) with exactly the same probability as the optimal MDP mechanism described in Corollary 3.4.

Proof. We focus on the case where $|S_1| \ge 2$ since if $|S_1| = 1$ then the only bidder in S_1 is facing the same (random) reserve in Mechanism 2 as it is in x^* .

Let i^* be as defined in Line 13. Note that the allocation x' defined in Line 12 allocates as long as some ad $i \in S_1$ exceeds their reserve of r_i as defined in Line 11. By definition of r_i , this probability is at most p_1 . Next, p'_1 is the probability that some bidder in $S_1 \setminus \{i^*\}$ exceeds their reserve r_i which is at most the p_1 . In Line 16, we set the reserve of i^* so that the probability that advertiser i^* fails to meet their reserve is $1 - \rho_1 = (1 - p_1)/(1 - p'_1)$. Therefore the probability that some advertiser in S_1 exceeds their reserve is exactly $1 - (1 - \rho_1)(1 - p'_1) = p_1$. This latter probability is exactly that probability that an ad is shown by x^* and by the second price auction in Line 17. Finally, note that by Line 19, an ad in S_2 is shown with probability p_2 .

Before we prove Lemma 4.6, we require the following lemma. This lemma states that second price with reserves is a 2-approximation to the optimal mechanism with the same reserves. This can be viewed as an extension on previous results due to [14], [12], and [24] which prove this for the monopoly reserve.

Lemma 4.5. Suppose we have n independent bidders with virtual value functions ϕ_1, \ldots, ϕ_n . Let r_1, \ldots, r_n be such that $r_i \ge \phi_i^{-1}(0)$ for all i. Let z^* be the revenue-optimal auction that allocates to bidder i only if their value is at least r_i . Then running a second price auction with reserve r_i for bidder i extracts at least 1/2 the revenue as z^* .

Proof. Let x be the allocation of the second price auction with reserve r_i for bidder i. Let $\mathcal{E}_1 = \{v : x(v) = z^*(v)\}$ and $\mathcal{E}_2 = \{v : x(v) \neq z^*(v)\}$. Then

$$\mathbb{E}_{v}\left[\sum_{i=1}^{n} x_{i}(v)\phi_{i}(v_{i})\right] \geq \mathbb{E}_{v}\left[\sum_{i=1}^{n} x_{i}(v)\phi_{i}(v_{i})\mathbb{I}[\mathcal{E}_{1}]\right] = \mathbb{E}_{v}\left[\sum_{i=1}^{n} z_{i}^{*}(v)\phi_{i}(v_{i})\mathbb{I}[\mathcal{E}_{1}]\right],$$
(4.1)

where the inequality is because if $v_i \ge r_i$ then $\phi_i(v_i) \ge 0$ and $x_i(v) = 1$ only if $v_i \ge r_i$.

Next, let $p_i(v)$ be the revenue generated by SPA with reserves r_1, \ldots, r_n when the bidder values are $v = (v_1, \ldots, v_n)$. We claim that on the event \mathcal{E}_2 , we have $\sum_{i \in [n]} p_i(v) \ge \sum_{i=1}^n z_i^*(v)v_i$. Indeed, if $\sum_{i=1}^n z_i^*(v) = 0$ then this is trivial. On the other hand, if $\sum_i z_i^*(v) \ge 1$ and $x \ne z^*$ then there must be at least two bidders that exceed their reserve (otherwise, we must have $x = z^*$ since there is only one eligible bidder). In SPA with reserves, the payment is at least the second-highest value which is at least the value of the advertiser that wins the auction according to z^* . Thus, $\sum_{i \in [n]} p_i(v) \ge \sum_{i=1}^n z_i^*(v)v_i$. Therefore,

$$\mathbb{E}_{v}\left[\sum_{i=1}^{n} p_{i}(v)\mathbb{I}[\mathcal{E}_{2}]\right] \geq \mathbb{E}_{v}\left[\sum_{i=1}^{n} z_{i}^{*}(v_{i})v_{i}\mathbb{I}[\mathcal{E}_{2}]\right] \geq \mathbb{E}_{v}\left[\sum_{i=1}^{n} z_{i}^{*}(v_{i})\phi_{i}(v_{i})\mathbb{I}[\mathcal{E}_{2}]\right],$$
(4.2)

where the last inequality is because value is always an upper bound on the virtual value. Note that the left-hand-side of both Eq. (4.1) and Eq. (4.2) give the value of SPA with reserves so combining the two equations completes the proof of the lemma.

Lemma 4.6. Fix a state s and disjoint sets S_1, S_2 such that $S_1 \cup S_2 = [n]$. The auction in Mechanism 2 obtains revenue at least $\frac{1}{4} \cdot \sum_{i \in S_1} \mathbb{E}_v [x_i^*(v)\phi_i(v_i)]$.

Recall $\sum_{i \in S_1} \mathbb{E}_v [x_i^*(v)\phi_i(v_i)]$ is the revenue contributed by advertisers in S_1 in x^* .

Proof. First, we claim that, with the allocation defined in Line 12, we have $\mathbb{E}_{v}[x_{i}'(v)\phi_{i}(v_{i})] \geq \mathbb{E}_{v}[x_{i}^{*}(v)\phi_{i}(v_{i})]$ for all $i \in S_{1}$. Indeed, for $i \in S_{1}$, we have

$$\mathbb{E}_{v}\left[x_{i}^{*}(v)\phi_{i}(v_{i})\right] = \mathbb{E}_{v}\left[x_{i}^{*}(v)\phi_{i}(v_{i})\mathbb{I}[\phi_{i}(v_{i})<0]\right] + \mathbb{E}_{v}\left[x_{i}^{*}(v)\phi_{i}(v_{i})\mathbb{I}[\phi_{i}(v_{i})\geq0]\right] \\
\leq \mathbb{E}_{v}\left[x_{i}^{*}(v)\phi_{i}(v_{i})\mathbb{I}[\phi_{i}(v_{i})\geq0]\right] = \mathbb{E}_{v}\left[x_{i}^{\prime}(v)\phi_{i}(v_{i})\right].$$

Hence the mechanism x' obtains at least as much as revenue as x^* . We now show that the second price auction defined in Line 17 extracts at least a 1/4 of the revenue from x' (and thus, from x^*).

First, suppose that there is only one bidder in S_1 . Let *i* be this single bidder. In this case, in x^* , bidder *i* is just facing a threshold price set by its own reserve and the competition from S_2 . In this case, Mechanism 2 sets this threshold as a reserve for bidder *i*.

On the other hand, suppose there are at least two bidders in S_1 . Let x'' be the auction with the same allocation as x' except $x''_{i^*}(v) = 0$ for all v. Then the auction x'' extracts at least $(1 - 1/|S_1|) \ge 1/2$ fraction of the revenue from x'. From Lemma 4.5, a SPA auction with the same reserves r_i for bidders in $S_1 \setminus \{i^*\}$ extracts at least 1/2 of the revenue as x''. Thus, SPA with reserves defined in Line 17 extracts at least 1/2 of the revenue as x''. \Box

5 Experiments

5.1 The setup

We ran synthetic experiments and compared against the following mechanisms.

1. Static multiplier. The first family of mechanisms uses a static multiplier on the quality. Specifically, in each round, the score of ad *i* with value v_i , quality q_i , and virtual function ϕ_i is given by $\phi_i(v_i) + \eta q_i$ where η is a fixed constant. The winner is the ad with the highest score and the payment is computed using Myerson's payment formula (so that it is truthful).

- 2. **CTR-scaled multiplier.** A second family of mechanisms uses a multiplier that is scaled by the user's state, i.e. the user's current CTR. Specifically, in each round, the score of ad *i* with value v_i , quality q_i , and virtual function ϕ_i is given by $\phi_i(v_i) + \eta \cdot (1 \operatorname{ctr}) \cdot q_i$. Note that as $\operatorname{ctr} \to 1$, less emphasis is placed on quality. Again, the winner is the ad with the highest score and the payment is computed using Myerson's payment formula.
- 3. **Optimal MDP mechanism.** Next, we consider the optimal MDP mechanism that ranks ads via the modified virtual value from Corollary 3.4, i.e.

$$\widetilde{\phi}_i(v_i, \operatorname{ctr}) = \operatorname{ctr} \cdot \phi_i(v_i) + \gamma \left(\underset{\operatorname{ctr}' \sim P_i(\cdot | \operatorname{ctr})}{\mathbb{E}} \left[V^*(\operatorname{ctr}') \right] - \underset{\operatorname{ctr}' \sim P_0(\cdot | \operatorname{ctr})}{\mathbb{E}} \left[V^*(\operatorname{ctr}') \right] \right).$$

Note that we assume binary quality types in our simulations so for all good ads i, P_i is the same and similarly for bad ads.

4. Second-price auction with adjusted bids and reserves. The last auction we compare against is a second-price auction that uses the V^* function learned by the optimal MDP mechanism as well as a reserve. Specifically, we assume that there is a base reserve r that is common for all ads. For ad i, if they bid b_i then their adjusted bid is given by

$$b'_{i} = b_{i} + \frac{\eta}{\operatorname{ctr}} \left(\mathbb{E}_{\operatorname{ctr}' \sim P_{i}(\cdot | \operatorname{ctr})} \left[V^{*}(\operatorname{ctr}') \right] - \mathbb{E}_{\operatorname{ctr}' \sim P_{0}(\cdot | \operatorname{ctr})} \left[V^{*}(\operatorname{ctr}') \right] \right).$$

We check each ad if their modified bid is above the reserve r. Among the ads that are above the reserve, the ad with the highest adjusted bid wins and pays the minimum bid they needed to have placed to win the auction.

While we do not yet have any formal guarantees for the second-price auction described above, Theorem 4.1 suggests that some variant of a second-price auction could plausibly achieve good performance. It also has the advantage of being significantly simpler to implement. As another reference point, we also added a comparison between two user-agnostic mechanisms:

- 5. Myerson's optimal auction. Note that this is a special case of (1) and (2) above with $\eta = 0$.
- 6. Second price with reserve. Note that this is special case of (4) above with $\eta = 0$.

In the above auctions, the η parameter in (1), (2), and (4) as well as the reserve r used in (4) and (6) are tuned. For the discount factor γ parameter used in auction (3), we tried values in {0.8, 0.9, 0.95}. Unsurprisingly, $\gamma = 0.95$ gives the best empirical performance for auction (3).

User transitions. In all of our experiments, we assumed the same user transitions. Namely, the initial user CTR is equal to 0.5.

- If a good ad (i.e. quality is 1) is shown to the user, then the user's CTR increases by 0.1 with probability 0.2 and remains the same with probability 0.8.
- If a bad ad (i.e. quality is -1) is shown to the user, then the user's CTR decreases by 0.1 with probability 0.8 and remains the same with probability 0.2.
- If no ad is shown to the user, then the user's CTR increases by 0.1 with probability 0.1 and remains the same with probability 0.9.

Note that, if we showed a random ad then the user transitions are biased towards 0. As one should expect, user-agnostic mechanisms such as a standard second-price auction and Myerson's optimal auction perform poorly because the user state decreases rapidly. Nonetheless, we include these as a point of comparison.

5.2 Experimental results

In this subsection, we describe specific details about the experiments and present some experimental results. In all experiments, there are exactly 3 ads in every round and there are 500 rounds in total. The differences between the experiments are in the value and quality distributions of these ads which are discussed in the respective sections below. We run each experiment 100 times and plot the empirical average of these plots without discounting. Note that our experiments try a large number of tuning points (i.e. η , γ and the reserve r) for the six mechanisms listed in Section 5 but, for each mechanism, we only plot the best tuning point we found.

5.2.1 Uniform distribution.

In the first set of experiments, the value distributions are drawn independently and uniformly at random from the uniform distribution over the interval [0, 1] and their qualities are drawn uniformly at random from $\{1, -1\}$. The results are plotted in Figure 1.

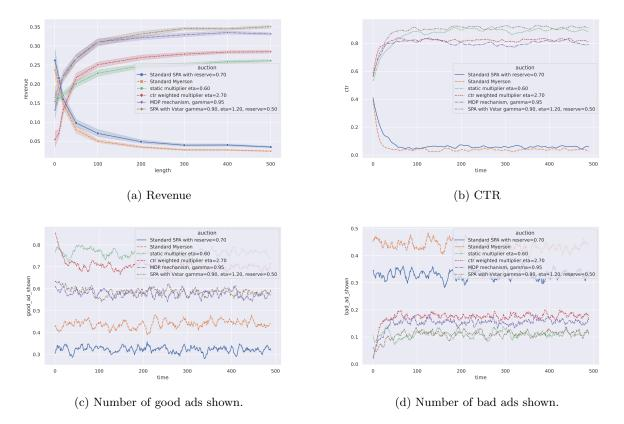


Figure 1: Plots for the uniform distribution experiments. Figure 1a plots the average revenue so far as a function of time. Figure 1b plots the user CTR (i.e. state) at each time step. Figure 1c and Figure 1d show the empirical proportion of ads that are good or bad, respectively, at each time step.

5.2.2 Correlated values and quality.

In the second set of experiments, we assume that the values and qualities are correlated.

• The quality of ads 1 and 2 are deterministically 1. Their value is drawn from the uniform distribution over the interval [0, 1].

• The quality of ad 3 is deterministically -1. Its value is drawn from the uniform distribution over [1, 2]. The results are plotted in Figure 2.

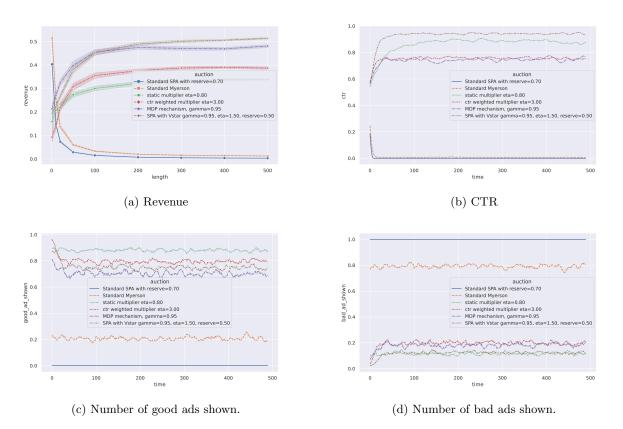


Figure 2: Plots for the correlated distribution experiments. Figure 2a plots the average revenue so far as a function of time. Figure 2b plots the user CTR (i.e. state) at each time step. Figure 2c and Figure 2d show the empirical proportion of ads that are good or bad, respectively, at each time step.

5.2.3 Log-normal values and uniform quality.

In the last set of experiments, we assume that the values are drawn from a log-normal distribution and the qualities are drawn uniformly from $\{-1, 1\}$. The results are plotted in Figure 3.

5.3 Experimental discussions

The experiments clearly show a need to trade-off some short-term revenue in favor of quality in order to increase the overall long-term revenue. In the experiments, the revenue of Myerson's auction and the second-price auction is very poor since the user quickly learns to avoid clicking on ads at all. Among the mechanisms that do make use of the quality signal, the mechanisms that make use of V^* perform quite well; these are the discounted revenue-optimal mechanism (3) and the second-price auction (SPA) with reserves and adjusted bids (4) described in Section 5. We note that, interestingly, SPA with reserves and adjusted bids outperforms the discounted revenue-optimal mechanism in the experiments described in Subsections 5.2.1 and 5.2.2. This is likely because (i) the latter auction aims to optimize the *discounted* revenue so the MDP mechanism weighs the revenue achieved in the beginning rounds more, the evidence is that MDP mechanism outperforms than SPA with reserves and adjusted bids in the beginning rounds; (ii) the former auction is tuned well and thus

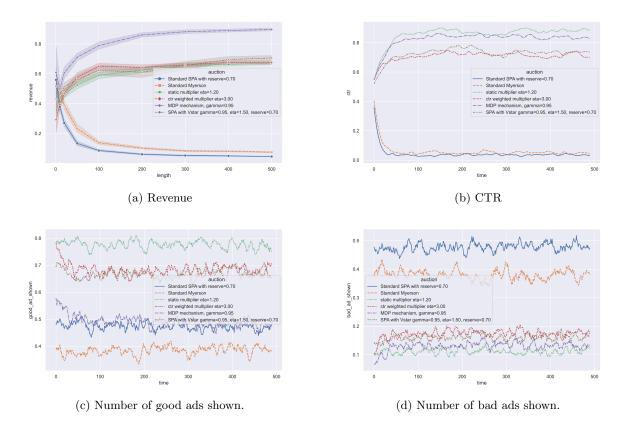


Figure 3: Plots for the log-normal distribution experiments. Figure 3a plots the average revenue so far as a function of time. Figure 3b plots the user CTR (i.e. state) at each time step. Figure 3c and Figure 3d show the empirical proportion of ads that are good or bad, respectively, at each time step.

found a tuning point that performed better; (iii) auction (4) is close to the optimal mechanism due to the specific valuation and quality distribution, specified in subsections 5.2.1 and 5.2.2, and we do observe the MDP mechanism outperforms than the fine-tuned SPA mechanism when the valuation follows log-normal distribution in Fig. 3.

6 Discussions and Future Work

Beyond binary types. The characterization of the optimal MDP mechanism in Theorem 3.1 and Corollary 3.4 does not require that the types are binary. On the other hand, we did make small use of the binary types in Section 4 in designing a simple two-stage mechanism. However, all we required is that the ads belong to one of two categories and the state transition depends only on the category. We note that it is straightforward to extend this to assume there are k categories in which case we would achieve a 4k-approximation. We leave it as another open question to see whether it is possible to obtain a o(n)-approximation in general, where n is the number of advertisers. In addition, our MDP model can be as general as to allow the qualities of ads to transition depending on whether it wins or not and our characterization of the optimal MDP mechanism still holds. This leaves an open question whether we can still provide a simple mechanism to achieve constant-factor approximation to the optimal mechanism in this general setting. Better than 8-approximation for simple auctions. We do not believe that the constant of 8 is tight in Theorem 4.1. In fact, as the number of good and bad advertisers grows, we are able to improve the constant arbitrary close to 4. Moreover, we note that when splitting it up into good and bad ads, we only focus on the revenue from one of the groups which incurs a factor 2 in the constant. We leave it as future work to improve the constant 8.

Reinforcement learning algorithm. In this paper, we assumed that the MDP is known to the auctioneer. A natural question is whether or not one can also obtain a good algorithm for this setting when the MDP must also be learned at the same time. While it is reasonable to assume that the state space is finite, we note that action space is, at best if we discretize, exponential in size since it corresponds to the space of all (truthful) auctions. However, there are some reasonable assumptions that one may be able to make which may provide enough structure for the problem to be tractable. For example, one may assume that the transitions depend only on the quality signal and that the set of quality signals is finite. In this case, the set of possible transitions is the total number of quality signals even though the action space is still very large. Thus, it is conceivable that some type of explore-then-commit type algorithms may work for this setting. On the other hand, this is clearly a wasteful algorithm and we leave it as future work to find a more (sample-)efficient algorithm. An even more difficult problem is to further assume that the value distributions are not known to the auctioneer and instead rely on sampling based auction techniques.

Dependence on state. The mechanisms we described in this paper require knowledge of the user's state (i.e., its CTR). A natural question to ask is whether or not this is necessary. First, we note that a static mechanism has no hope of approximating the optimal MDP mechanism. Indeed, consider the following simple example. There are three CTR states $\{0, 1/2, 1\}$ and two advertisers. Advertiser 1 always has value ε for some small ε and is a good ad while advertiser 2 has value 1 and is a bad ad. The transitions are defined as follows. We assume 0 is an absorbing state. In states 1/2 and 1, showing a good ad causes a deterministic transition to 1 while showing a bad ad causes a deterministic transition to 0 and 1/2, respectively. The initial state is 1/2. In this case, the optimal mechanism is to alternate between showing a good and bad ad to achieve per-round revenue of roughly 1/2. On the other hand, any static mechanism can obtain per-round revenue of at most ε . However, this example does not necessarily rule out a dynamic, but stateless mechanism. For instance, one can consider using the past history of the shown ads and one can also observe "bandit-style" feedback to obtain some estimate of the user CTR. We leave this as yet another challenging open question to explore.

References

- Zoë Abrams and Michael Schwarz. Ad auction design and user experience. In International Workshop on Web and Internet Economics, pages 529–534. Springer, 2007.
- [2] Itai Ashlagi, Benjamin G Edelman, and Hoan Lee. Competing ad auctions. Harvard Business School NOM Unit Working Paper, (10-055), 2013.
- [3] Susan Athey and Glenn Ellison. Position auctions with consumer search. The Quarterly Journal of Economics, 126(3):1213–1270, 2011.
- [4] Susan Athey and Ilya Segal. An efficient dynamic mechanism. *Econometrica*, 81(6):2463–2485, 2013.
- [5] Yoram Bachrach, Sofia Ceppi, Ian A Kash, Peter Key, and David Kurokawa. Optimising trade-offs among stakeholders in ad auctions. In *Proceedings of the fifteenth ACM conference on Economics and* computation, pages 75–92, 2014.
- [6] Dirk Bergemann and Maher Said. Dynamic auctions: A survey. 2010.

- [7] Dirk Bergemann and Juuso Välimäki. The dynamic pivot mechanism. *Econometrica*, 78(2):771–789, 2010.
- [8] Dirk Bergemann and Juuso Välimäki. Dynamic mechanism design: An introduction. Journal of Economic Literature, 57(2):235–274, 2019.
- [9] Shuchi Chawla, Nikhil R Devanur, Anna R Karlin, and Balasubramanian Sivan. Simple pricing schemes for consumers with evolving values. *Games and Economic Behavior*, 134:344–360, 2022.
- [10] Edward H Clarke. Multipart pricing of public goods. Public choice, pages 17–33, 1971.
- [11] Benjamin Edelman, Michael Ostrovsky, and Michael Schwarz. Internet advertising and the generalized second-price auction: Selling billions of dollars worth of keywords. *American Economic Review*, 97(1): 242–259, March 2007.
- [12] Hu Fu. Vcg auctions with reserve prices: Lazy or eager. EC, 2013 Proceedings ACM, 2013.
- [13] Theodore Groves. Incentives in teams. Econometrica: Journal of the Econometric Society, pages 617– 631, 1973.
- [14] Jason D Hartline and Tim Roughgarden. Simple versus optimal mechanisms. In Proceedings of the 10th ACM conference on Electronic commerce, pages 225–234, 2009.
- [15] Henning Hohnhold, Deirdre O'Brien, and Diane Tang. Focusing on the long-term: It's good for users and business. In Proceedings of the 21th ACM SIGKDD International Conference on Knowledge Discovery and Data Mining, pages 1849–1858, 2015.
- [16] Sham M Kakade, Ilan Lobel, and Hamid Nazerzadeh. Optimal dynamic mechanism design and the virtual-pivot mechanism. Operations Research, 61(4):837–854, 2013.
- [17] Sébastien Lahaie and David M Pennock. Revenue analysis of a family of ranking rules for keyword auctions. In Proceedings of the 8th ACM Conference on Electronic Commerce, pages 50–56, 2007.
- [18] Kevin Leyton-Brown, Paul Milgrom, and Ilya Segal. Economics and computer science of a radio spectrum reallocation. Proceedings of the National Academy of Sciences, 114(28):7202–7209, 2017.
- [19] Jun Li, De Liu, and Shulin Liu. Optimal keyword auctions for optimal user experiences. Decision Support Systems, 56:450–461, 2011.
- [20] Greg Linden, Christopher Meek, and Max Chickering. The pollution effect: Optimizing keyword auctions by favoring relevant advertising. arXiv preprint arXiv:1109.6263, 2011.
- [21] Vahab Mirrokni, Renato Paes Leme, Rita Ren, and Song Zuo. Dynamic mechanism design in the field. In Proceedings of the 2018 World Wide Web Conference, pages 1359–1368, 2018.
- [22] Vahab S Mirrokni, Renato Paes Leme, Pingzhong Tang, and Song Zuo. Dynamic auctions with bank accounts. In *IJCAI*, volume 16, pages 387–393, 2016.
- [23] Roger B Myerson. Optimal auction design. Mathematics of operations research, 6(1):58–73, 1981.
- [24] Renato Paes Leme, Martin Pal, and Sergei Vassilvitskii. A field guide to personalized reserve prices. In Proceedings of the 25th International Conference on World Wide Web, WWW '16, page 1093–1102. International World Wide Web Conferences Steering Committee, 2016.
- [25] David C Parkes and Satinder Singh. An mdp-based approach to online mechanism design. In S. Thrun, L. Saul, and B. Schölkopf, editors, *Advances in Neural Information Processing Systems*, volume 16. MIT Press, 2003.

- [26] Alessandro Pavan, Ilya Segal, and Juuso Toikka. Dynamic mechanism design: A myersonian approach. Econometrica, 82(2):601–653, 2014.
- [27] Martin L Puterman. Markov decision processes: discrete stochastic dynamic programming. John Wiley & Sons, 2014.
- [28] Stefan Schroedl, Anandsudhakar Kesari, Anish Nair, Leonardo Neumeyer, and Sharath Rao. Generalized utility in web search advertising. *Proc. of AdKDD*, 2010.
- [29] Valeria Stourm and Eric Bax. Incorporating hidden costs of annoying ads in display auctions. International Journal of Research in Marketing, 34(3):622–640, 2017.
- [30] David RM Thompson and Kevin Leyton-Brown. Revenue optimization in the generalized second-price auction. In *Proceedings of the fourteenth ACM conference on Electronic commerce*, pages 837–852, 2013.
- [31] Hal R. Varian. Position auction. International Journal of Industrial Organization, 2006.
- [32] William Vickrey. Counterspeculation, auctions, and competitive sealed tenders. The Journal of finance, 16(1):8–37, 1961.