Learning to Substitute Ingredients in Recipes

Bahare Fatemi^{1*} Quentin Duval² Rohit Girdhar² Michal Drozdzal² Adriana Romero-Soriano² ¹ Google Research ² Meta AI

Abstract

Recipe personalization through ingredient substitution has the potential to help people meet their dietary needs and preferences, avoid potential allergens, and ease culinary exploration in everyone's kitchen. To address ingredient substitution, we build a benchmark, composed of a dataset of substitution pairs with standardized splits, evaluation metrics, and baselines. We further introduce Graph-based Ingredient Substitution Module (GISMo), a novel model that leverages the context of a recipe as well as generic ingredient relational information encoded within a graph to rank plausible substitutions. We show through comprehensive experimental validation that GISMo surpasses the best performing baseline by a large margin in terms of mean reciprocal rank. Finally, we highlight the benefits of GISMo by integrating it in an improved image-to-recipe generation pipeline, enabling recipe personalization through user intervention. Quantitative and qualitative results show the efficacy of our proposed system, paving the road towards truly personalized cooking and tasting experiences.

1. Introduction

In the current digital era, different food recipes from different cultures and regions in the world are spreading faster than ever. This widespread exposure to different types of cuisines inevitably sparks our interest to try new dishes. Being exposed to this wide variety of foods from different cuisines has widened our horizons and increased, in many cases, our curiosity and willingness to bring the exploration of new recipes home. However, cooking a new dish often requires some degree of recipe personalization due to the potential unavailability of certain ingredients, allergies (e.g. to nuts or gluten), personal preferences, or lifestyle. Such recipe personalization usually occurs at the ingredient level, with some ingredients being substituted with alternatives. However, coming up with an ingredient substitution that would maintain the original dish taste as closely as possible is not trivial and requires broad cooking knowl-

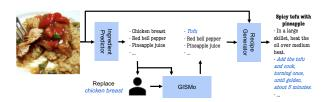


Figure 1. Overview of personalized image-to-recipe generation system with ingredient substitution. Given an ingredient to substitute, our ingredient substitution model, GISMo, suggests an alternative ingredient. The set of ingredients is updated and then used together with the image to generate the personalized recipe.

edge, as one ingredient might need to be substituted with different alternatives when appearing in different recipes. For example, *applesauce* may be a good substitute for *oil* when baking a cake but may not be as well suited when frying chicken. Overall, recipe personalization via ingredient substitution has the potential to improve our culinary experiences by helping us avoid ingredients that might be expensive, rare, allergic, or outside our dietary preferences.

Most existing approaches to ingredient substitution are based on information extracted from textual recipes, including simple statistics - e.g. Term Frequency-Inverse Document Frequency [3, 53, 60] -, and ingredient cooccurrences [1, 29, 31, 39]. Only recently, researchers have started to explore advances in natural language processing (NLP) - e.g. word2vec [38], BERT [13], and R-BERT [58]- to obtain ingredient embeddings [45, 54], showing the benefits of representation learning to improve the task of This has been further emphaingredient substitution. sized with the development of node embedding methods to learn ingredient substitutions from the recently introduced large-scale FlavorGraph of ingredient relations and flavor molecules [43]. However, all the above-mentioned methods assume that ingredients have universal substitutions that are suitable in the context of any recipe. Moreover, obtaining high-quality ingredient substitutions is not sufficient to personalize recipes, since substituted ingredients oftentimes require adapting the cooking instructions. For example, when baking a cake, we may want to use *banana* instead of *egg*. However, the way to process eggs - whisk eggs - is differentfrom the way to process bananas - mash bananas. There-

^{*}Work done during an internship at Meta AI (FAIR). Correspondence to: baharef@google.com

fore, learning-based approaches have been further extended in [33] to not only propose ingredient substitutions but also alter the cooking instructions accordingly. This has been achieved by introducing a fully supervised pipeline that assumes access to pairs of original and personalized recipes, which are rather rare to find at scale and which are unfortunately not made publicly available.

Therefore, in this paper, we decouple the ingredient substitution from the recipe editing task, and instead, we focus on extracting ingredient substitution pairs from the flurry of readily accessible user comments found on recipe websites. As a result, we create a benchmark for ingredient substitutions called Recipe1MSubs, with substitution pairs associated with the Recipe1M dataset [51] recipes. Our benchmark contains a dataset of valid ingredient substitution pairs together with their corresponding recipes as well as standardized dataset splits and metrics.

Moreover, we introduce Graph-based Ingredient Substitution Module (GISMo), a novel ingredient substitution model which leverages not only the substitution context from a recipe but also generic ingredient relational information found in a large corpus of recipes, available through the FlavorGraph. More precisely, GISMo leverages recent advances in graph neural networks (GNNs) to capture common ingredient interactions within the learned ingredient embeddings, which are then updated with contextual information from a given recipe to predict plausible ingredient substitutions. We extensively evaluate our model and compare it with baselines, showing a performance improvement of ~14% in mean reciprocal rank over the best performing approach, and highlighting the value of leveraging complementary recipe-specific and generic ingredient relational information.

Finally, we plug GISMo into the inverse cooking system from [49] to enable recipe editing. Inverse cooking first predicts the set of ingredients in an image and then generates a cooking recipe from the predicted ingredients and the input image. We modify the pipeline such that predicted ingredients are fed to GISMo together with a mask indicating the ingredient to be substituted, as specified by the user. The resulting updated set of ingredients is used along the input image to generate the edited recipe, leveraging the compositionality captured by language models to operate outside of training distribution at inference time as opposed to requiring full supervision to generate personalized recipes. We further improve this pipeline by taking advantage of a vision transformer (ViT) [15] backbone to predict the ingredients in the input image. Figure 1 depicts the proposed personalized inverse cooking pipeline.

The contributions of this paper can be summarized as:

- We create Recipe1MSubs, a benchmark for ingredient substitution.
- · We develop GISMo, a novel GNN-based ingredi-

ent substitution model, which leverages both recipespecific context and generic ingredient relations to predict and rank plausible substitutes and improves upon previous approaches by a large margin.

• We extend the inverse cooking pipeline [49] by enabling recipe personalization and show through extensive evaluation that the generated recipes effectively incorporate the modifications suggested by GISMo.

Code for the personalized inverse cooking pipeline and the benchmark RecipelMSubs available at https: //github.com/facebookresearch/gismo.

2. Ingredient substitution benchmark

Ingredient substitution task. The goal of ingredient substitution is to propose a valid substitution for a given ingredient in a recipe. Each recipe, r, is composed of a title, t, a set of ingredients, \mathcal{I} , and a list of preparation instructions, P. During ingredient substitution, we modify the set of ingredients \mathcal{I} and update it into \mathcal{I}' with the substituted ingredient, assuming that an ingredient may be replaced by a single ingredient. More precisely, given an ingredient vocabulary \mathcal{D}_{ing} containing all ingredients in all recipes, the objective is to substitute a source ingredient $s \in \mathcal{D}_{ing}$ for a target ingredient $y \in \mathcal{D}_{ing}$ such that $\mathcal{I}' = \mathcal{I} \setminus \{s\} \cup \{y\}$. We call (s, y) a substitution tuple. It is worth noting that substitution tuples are directional and may only be valid given the context of the recipe. Therefore, we assume that we have access to a large dataset of J recipes and substitution tuples $\tau = \{(s, y)_j, r_j\}_{j=1}^{j=J}$, and denote as τ_{train}, τ_{val} , and τ_{test} its respective training, validation and test splits.

Ingredient substitution dataset. Recipe1M [51] is the largest publicly available collection of recipe data composed of 1,029,720 recipes scraped from cooking websites. It contains 720,639 training, 155,036 validation and 154,045 test recipes, with a title, a set of ingredients, a list of cooking instructions and (optionally) an image. However, this dataset does not contain ingredient substitution information. Inspired by [45], we crawled the Recipe1M recipe websites, identified all comments in the recipes, and extracted all sentences in the comments containing keywords potentially related to substitutions: "instead", "substitute", "in place of" and "replace". Next, we filtered the phrases containing substitution keywords as follows:

- We kept phrases that contain exactly two ingredients, as a different number of ingredients in the same sentence might not reflect a valid substitution.
- We kept phrases where the ingredients and substitution keywords are not *far away* from each other to ensure keywords refer to the substitution (a distance of \geq 7 is considered as *far away*, value set by visual inspection).
- We kept phrases where *only* one of the two identified ingredients is part of the original recipe ingredient set and store just the ingredient substitution pair by drop-

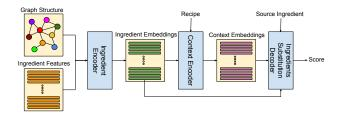


Figure 2. Overview of GISMo, which is composed of: 1) ingredient encoder, 2) context encoder, and 3) ingredient substitution decoder. The input graph models generic ingredient and food molecule-ingredient relations.

ping all non-ingredients from the phrase.

As a result, we obtain Recipe1MSubs dataset that enables benchmarking models for the ingredient substitution problem. Each data point in Recipe1MSubs contains a substitution tuple (s, y), as well as the recipe ID (from the Recipe1M dataset) for which the substitution is valid. Using the recipe IDs and following the Recipe1M dataset ID splits, we get 49,044, 10,729 and 10,747 substitution samples for training, validation, and test sets respectively.

Evaluation metrics. We follow the literature on recommender systems and link predictors on graphs [2,17,61] and evaluate the ingredient substitution task with Mean Reciprocal Rank (MRR) and Hit@ $k, k \in \{1, 3, 10\}$. Both MRR and Hit@k rely on *ranking* the ingredients in $\mathcal{D}_{ing} \setminus \{s\}$ for each recipe and source ingredient. The MRR computes the multiplicative inverse of the rank of the correct substitution answer, as determined by y. Hit@k measures the proportion of correct substitutions that rank among the top k answers. However, since there are cases for which different substitutions (target ingredients) might be proposed for the same source ingredient within a recipe, we avoid penalizing for such cases through their ranking by accepting all valid target ingredients as correct answers at evaluation time.

3. GISMo

Given the context recipe r and an ingredient to be substituted s, the objective of GISMo is to predict the target ingredient y to use as a substitution. GISMo consists of three components: 1) an ingredient encoder, 2) a context encoder, and 3) an ingredient substitution decoder. See Figure 2 for an illustration of the pipeline.

Ingredient encoder (IE). This module takes as input a matrix of ingredient features as well as a graph structure – represented using an adjacency matrix – capturing ingredient relations and producing an embedding for each ingredient in the graph. The encoder is built from an optional embedding layer – required when the ingredient features are one-hot encodings of the ingredients in \mathcal{D}_{ing} –, followed by multiple Graph Isomorphism Network (GIN) [59] layers, given their properties, high performance, and ubiquitous use in

the literature [26]. Each GIN layer is defined as follows:

$$\mathbf{h}_{v}^{(l)} = f^{(l)} \left((1 + \epsilon^{(l)}) \mathbf{h}_{v}^{(l-1)} + \sum_{u \in \mathcal{N}(v)} (e_{vu} \mathbf{h}_{u}^{(l-1)}); \theta^{(l)} \right),$$

where $\mathbf{h}_v^{(l)}$ represents the features of node v at the *l*-th layer, $l \in [1, ..., L]$, L is the number of GIN layers in the ingredient encoder, $f^{(l)}$ is a neural network function parameterized by $\theta^{(l)}$, $\epsilon^{(l)}$ is a learnable parameter, and e_{vu} represents the weight of the edge connecting nodes v and u (a weight equal to 0 means no connection).

Context encoder (CE). This module computes the context embeddings from a given recipe r. In GISMo, we capture the context by averaging the embeddings of the ingredients in \mathcal{I} . Additionally, in the ablations, we also consider the context captured in the recipe's title t and use the pre-trained CLIP [47] model to obtain the context embedding.

Ingredient substitution decoder (ISD). This module assigns a score to all existing ingredients to determine the best substitution for a given source ingredient and recipe. More precisely, the substitution decoder takes as input the source ingredient, the ingredient embeddings from the ingredient encoder, and the context embedding from the context encoder. Then, it concatenates the ingredient embedding $\mathbf{h}_{s}^{(L)}$ corresponding to the source ingredient s with the embedding $\mathbf{h}_v^{(L)}$ of every other ingredient v as well as the context embedding \mathbf{c}_r of a recipe r. The concatenation is fed through a multi-layer perceptron which predicts a score for each ingredient pair and recipe $\{(s, v), r\}$: $\phi_{s,v,r} = g\left(\mathbf{h}_{s}^{(L)}||\mathbf{h}_{v}^{(L)}||\mathbf{c}_{r};\psi\right)$, where g is a neural network function parameterized by ψ , and || denotes concatenation. Objective function and training. To learn the parameters of GISMo $\{\theta^{(1)}, ..., \theta^{(L)}\} \cup \{\epsilon^{(1)}, ..., \epsilon^{(L)}\} \cup \{\psi\}$, we use a self-supervised contrastive loss function [10, 28]. The goal is to maximize the score $\phi_{s,y,r}$ for the substitution tuple (s, y) and recipe r, and minimize the score $\phi_{s,v,r}$ for all other tuples (s, v) given the same recipe r. For a data sample in au_{train} (positive sample), we let $\mathcal{M}_{s,r}$ = $\{(s,v_m),r)\}_{m=1}^{|\mathcal{M}|}$, such that $v_m \neq s$ and $v_m \neq y$, be the corresponding set of negative substitution samples, and minimize the following objective:

$$\sum_{\{(s,y),r\}\in\tau_{train}} -\log\frac{\mathrm{e}^{\phi_{s,y,r}}}{\sum_{v\in\{y\}\cup\mathcal{M}_{s,r}}\mathrm{e}^{\phi_{s,v,r}}}.$$

We train all three modules of GISMo end-to-end using mini-batch stochastic gradient descent [5]. At each training iteration, the model takes in a batch of substitution tuples and recipes. In practice, as we only have positive substitution samples available in our data, we generate negative samples for each positive sample following [2, 61], *i.e.* for

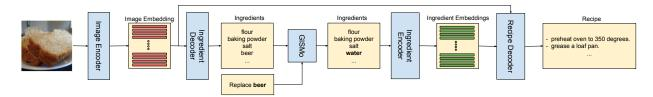


Figure 3. Overview of the personalized inverse cooking pipeline. An image encoder takes as input an image and produces an image embedding, which is fed to an ingredient decoder to predict the ingredients present in the image. The predicted ingredients are used as input to GISMo together with an ingredient to be substituted, specified by the user. GISMo outputs an updated set of ingredients, which is fed together with the image embedding to generate a personalized recipe.

each positive sample, we obtain a subset of negative samples of cardinality ζ by replacing y in the valid substitution tuples with random ingredients from \mathcal{D}_{ing} , one at a time.

4. Personalized inverse cooking pipeline

To enable recipe personalization, we integrate GISMo in the inverse cooking pipeline described in [49] and introduce the personalized inverse cooking pipeline. Figure 3 illustrates the full pipeline at inference time. First, an image is fed to the image encoder and an image embedding is obtained. The image embedding is then used to predict a set of ingredients. GISMo module acts on the predicted ingredient set and substitutes one selected ingredient specified by the user. Next, the ingredient encoder of inverse cooking takes as an input the modified ingredient set and produces ingredient embeddings. Finally, both the ingredient embeddings of the modified ingredient set as well as the image embedding are fed into a recipe decoder that outputs a generated and personalized recipe. Important modifications w.r.t. [49] include the image encoder architecture, where we swap ResNet [24] for Vision Transformers (ViT) [15]. We further extend the ViT architecture by concatenating features corresponding to odd layers' outputs in the classification token as it proved to perform slightly better in our experiments than the vanilla ViT architecture. We refer to this modified ViT architecture as ViT Multi Layer Sequence, ViT MLS. Moreover, in contrast to [49] and as suggested in [46] we train our image encoder using the binary crossentropy loss. At training time, we remove the GISMo module and train the pipeline following the inverse cooking approach. Thus, at inference time, the personalized inverse cooking pipeline operates out of training distribution.

5. Experiments

In this section, we evaluate GISMo and the personalized inverse cooking pipeline. We start by providing experimental details, followed by results and ablations of both models.

5.1. Experimental details

Relations between ingredients. To represent the relations between ingredients we use FlavorGraph [43]. FlavorGraph is a graph of ingredient relations extracted from Recipe1M [51], which models ingredient co-occurrences in recipes. The graph also incorporates flavor molecules associated with the ingredients. In particular, it contains 6,653 food ingredient nodes and 1,645 flavor molecule (or chemical compound) nodes. Edges between two ingredient nodes reflect their association, computed as their normalized point-wise mutual information [6]. Edges between ingredients and chemical compounds capture the chemical compounds in a food ingredient. Future work can study whether structure learning techniques [12, 16] can identify latent structures between ingredients that help the task.

Ingredient vocabulary. Since FlavorGraph contains a subset of ingredients from Recipe1M, we process the ingredients in Recipe1M and Recipe1MSubs such that they match those in FlavorGraph, *e.g.* by merging singulars and plurals, different spellings of the same ingredient, or very infrequent ingredients with their closest match. As a result, our ingredient vocabulary contains 6,653 ingredients. Note that the original inverse cooking pipeline [49] uses a preprocessed vocabulary of 1,488 ingredients, which is more than $4 \times$ smaller than the FlavorGraph-based one.

GISMo details. We implement our model in PyTorch [44], and use deep graph library (DGL) [57] for the sparse operations. We use the Adam [30] optimizer, and perform early stopping and hyperparameter tuning based on the MRR on the validation set in all cases. We defer more details to the supplementary material.

Personalized inverse cooking pipeline details. We train our pipeline following [49]. We start by training the image-to-ingredient prediction module, and then train the recipe generator using teacher forcing both from the ground truth ingredients and recipe. We add weight decay in the recipe generation training stage, as we found it helped mitigate the overfitting caused by the increased number of ingredients in our vocabulary. The weight decay was set to 10^{-5} after a sweep among $[0.0, 10^{-6}, 10^{-5}, 10^{-4}, 10^{-3}]$.

Model	MRR	Hit@1	Hit@3	Hit@10
Random	0.15 ± 0.02	0.02 ± 0.01	0.05 ± 0.03	0.17 ± 0.05
Mode	1.62 ± 0.00	1.61 ± 0.00	1.61 ± 0.00	1.61 ± 0.00
LT	2.53 ± 0.00	0.15 ± 0.00	0.88 ± 0.00	5.80 ± 0.00
Freq	3.81 ± 0.00	1.61 ± 0.00	2.77 ± 0.00	6.41 ± 0.00
LT+Freq	27.66 ± 0.00	18.10 ± 0.00	32.26 ± 0.00	47.50 ± 0.00
Food2Vec	9.65 ± 0.00	4.79 ± 0.00	10.71 ± 0.00	19.99 ± 0.00
FoodBERT	9.32 ± 0.01	4.53 ± 0.01	9.27 ± 0.02	22.79 ± 0.03
R-FoodBERT	10.09 ± 0.01	7.13 ± 0.01	12.48 ± 0.02	15.31 ± 0.02
Metapath2vec	0.79 ± 0.00	0.03 ± 0.00	0.03 ± 0.00	2.18 ± 0.00
PinSAGE	17.86 ± 0.51	6.93 ± 0.61	20.59 ± 0.49	41.84 ± 1.20
GISMo (Ours)	31.51 ± 0.10	20.56 ± 0.14	35.89 ± 0.16	54.27 ± 0.19

Table 1. Test results on Recipe1MSubs. Our method outperforms the baselines on all metrics. Results are averaged over 5 runs, and the mean \pm std are reported.

Note that GISMo is trained on its own and only used at inference time within the pipeline.

5.2. Evaluating GISMo

Baselines. We consider the following statistical, language model-based, and graph-based baselines. Random: This baseline randomly ranks all possible ingredient substitutions given a source ingredient and a recipe. Mode: This baseline finds the ingredient that appears the most often as a target ingredient across all data samples in τ_{train} , and uses it as a proposed substitution in all cases. Lookup table (LT): For each source ingredient, this baseline assigns rank 1 to all target ingredients that appear together with said source ingredient in the substitution tuples of τ_{train} . Frequency (Freq): This baseline counts the number of times each $v \in \mathcal{D}_{ing}$ is suggested as a target ingredient in τ_{train} , and uses these frequencies to rank ingredient substitutions. Lookup table + Frequency (LT+freq): This baseline combines the LT and Freq ranking approaches and computes how often a target ingredient appears for each source ingredient in τ_{train} . Those frequencies are then used to rank ingredient substitutions for each source ingredient. Food2Vec, FoodBERT, and R-FoodBERT: Those are language model-based approaches introduced in [45]. Food2Vec and FoodBERT finetune respectively word2vec [38] and BERT [13] models on cooking instructions of the Recipe1M dataset, and then use the updated word embeddings to suggest ingredients substitutions. The assumption is that ingredients that are close to each other in the embedding space are good candidate substitutions for each other. R-FoodBERT further finetunes the FoodBERT model on user comments crawled from the Recipe1M recipe websites, which contain substitution information. Metapath2vec [43]: This baseline implicitly learns structural node embeddings by leveraging the metapath2vec [14], an extension of node2vec [21] that operates on graphs with different node types. The approach enhances the node embedding learning of metapath2vec by

including chemical property information.

Results. Results are averaged over 5 runs and are reported in Table 1. The strongest statistical approach is LT+Freq, which is a combination of LT and Freq baselines, and achieves an MRR score of 27.66. We can also see that using LT and Freq on their own leads in both cases to relatively poor MRR scores. Among the language model baselines, R-FoodBERT performs the best, reaching 10.09 MRR score. However, none of the language model baselines outperforms the LT+Freq baseline, suggesting that direct access to ingredient substitution tuples is beneficial. When it comes to node embeddings learned from random walks on the graph (metapath2vec), results drop by a large margin and are among the weakest ones. This is perhaps unsurprising given that FlavorGraph captures ingredient cooccurrences but has no direct information about plausible ingredient substitutions. To assess the importance of leveraging the information captured by FlavorGraph in a more explicit way and in the context of ingredient substitution, we borrow a model from the GNN-based recommender system literature and simplify it to fit our task. The simplification comes from the absence of user-item interactions in our data. The model [61], PinSAGE, leverages Graph-SAGE [22] layers to learn node embeddings through a maxmargin ranking loss. The learned embeddings are then used to suggest ingredient substitutions through nearest neighbor lookups. As shown in the table, PinSAGE outperforms all the language model-based approaches, with an MRR of 17.86, suggesting that the generic ingredient relational information captured by the FlavorGraph is useful¹. However, the approach still falls far behind the LT+Freq baseline. Finally, we notice that our model can outperform all alternative approaches, improving the MRR score by 14% w.r.t. the LT+Freq baseline. Similar trends hold for the Hit@ metrics, with GISMo consistently outperforming other methods.

Stratified results for ingredient substitution. To gain further understanding of models' behavior, we report the MRR score on the stratified dataset in Table 2. In particular, we investigate how well the model generalizes if the substitution tuple appears in the training set but with a different context - referred to as in distribution scenario (ID) -, and contrast it with a situation when the substitution tuple does not appear in the training set - referred to as out of training data distribution scenario (OOD). The results show that GISMo outperforms all baselines consistently both ID and OOD. Since the previously discussed overall results are dominated by the ID case, we focus the discussion on the OOD scenario. Leveraging the graph structure of Flavor-Graph enables node ingredients in OOD tuples to update their embeddings through messages from their neighbors in the GNN forward pass. Therefore, the message pass-

¹We also tested a variant of PinSAGE with GIN layers and observed that the results were unaffected.

Model	ID	OOD	Average
Random	0.15 ± 0.03	0.13 ± 0.01	0.14 ± 0.01
Mode	2.31 ± 0.00	0.39 ± 0.00	1.35 ± 0.00
LT	3.91 ± 0.00	0.02 ± 0.00	1.97 ± 0.00
Freq	5.11 ± 0.00	1.44 ± 0.00	3.27 ± 0.00
LT+Freq	42.95 ± 0.00	0.03 ± 0.00	21.49 ± 0.00
Food2Vec	11.93 ± 0.00	4.74 ± 0.00	8.33 ± 0.00
FoodBERT	11.69 ± 0.01	4.48 ± 0.05	8.08 ± 0.03
R-FoodBERT	13.06 ± 0.01	3.76 ± 0.03	8.41 ± 0.01
Metapath2vec	0.91 ± 0.0	0.61 ± 0.0	0.76 ± 0.0
PinSAGE	25.09 ± 0.49	4.75 ± 0.43	14.92 ± 0.46
GISMo (Ours)	46.53 ± 0.17	5.77 ± 0.31	26.15 ± 0.22

Table 2. Stratified in distribution (ID) and out of training distribution (OOD) MRR test results.

ing information helps GISMo to be able to handle OOD samples better than the baselines. The stratified results of PinSAGE further confirm this hypothesis, achieving OOD results comparable to those of GISMo even though its performance ID suffers.

5.3. Ablative analysis

Importance of different modules. We ablate the importance of different modules in the architecture by, 1) removing the ingredient encoder (IE) to assess the importance of leveraging the graph structure, and 2) the context encoder (CE) to assess the importance of leveraging the recipe context. We also measure the contribution of different data modalities used in the context encoder (ingredient set vs recipe title). The ablation results are reported on the validation set and depicted in Table 3.

As it can be seen, the best performing version of GISMo has the three modules of IE, CE, and ISD, suggesting that both contextual recipe information, as well as ingredient relations, are important for the ingredient substitution task. The ISD-based model, which takes as input the ingredient features directly and does not leverage context nor the graph structure, achieves the lowest performance in terms of MRR. When adding context information to ISD, improvements are dependent on the context used, with recipe titles appearing to be beneficial ($CE_t + ISD$). When considering the graph structure (IE + ISD), we also notice improvements, which are however below those achieved when leveraging context and graph structure at the same time. When considering both the graph structure and contextual information (IE + CE + ISD), the kind of contextual information used becomes less important, with all variants performing similarly. However, it is worth noting that $IE + CE_{\mathcal{I}} + ISD$ requires less computation at inference time since it does not need any extra module to embed the recipe title.

Exploring different ingredient features as input. Here,

Context	MRR	Hit@1	Hit@3	Hit@10
ISD	29.33 ± 0.09	18.93 ± 0.16	33.72 ± 0.15	50.89 ± 0.11
IE + ISD	29.69 ± 0.08	18.97 ± 0.12	33.93 ± 0.08	51.82 ± 0.17
$\begin{array}{c} \text{CE}_{\mathcal{I}} + \text{ISD} \\ \text{CE}_t + \text{ISD} \\ \text{CE}_{\mathcal{I},t} + \text{ISD} \end{array}$	$\begin{array}{c} 28.97 \pm 0.14 \\ 29.95 \pm 0.08 \\ 29.04 \pm 0.32 \end{array}$	$\begin{array}{c} 18.73 \pm 0.19 \\ 20.12 \pm 0.11 \\ 18.85 \pm 0.31 \end{array}$	$\begin{array}{c} 32.71 \pm 0.12 \\ 34.24 \pm 0.19 \\ 32.80 \pm 0.33 \end{array}$	$\begin{array}{c} 50.10 \pm 0.39 \\ 50.04 \pm 0.31 \\ 49.98 \pm 0.27 \end{array}$
$\begin{tabular}{c} \hline $\mathrm{IE} + \mathrm{CE}_{\mathcal{I}} + \mathrm{ISD}$\\ $\mathrm{IE} + \mathrm{CE}_t + \mathrm{ISD}$\\ $\mathrm{IE} + \mathrm{CE}_{\mathcal{I},t} + \mathrm{ISD}$\\ \hline $\mathrm{IE} + \mathrm{CE}_{\mathcal{I},t} + \mathrm{ISD}$\\ \hline \end{tabular}$	31.33 ± 0.11	20.72 ± 0.18	35.56 ± 0.21	53.09 ± 0.11

Table 3. Ablations to assess the importance of leveraging context and generic ingredient relations in GISMo. Results are reported on the validation set.

Input features	ID	OOD	Avg	Overall
Random init.	46.65 ± 0.14	5.69 ± 0.43	26.17 ± 0.24	$\overline{31.25\pm0.12}$
Metapath2vec [43]	46.29 ± 0.16	5.19 ± 0.51	25.74 ± 0.31	31.22 ± 0.11
Node2vec [21]	46.26 ± 0.08	6.52 ± 0.51	26.39 ± 0.27	31.30 ± 0.08
FoodBERT [45]	44.37 ± 0.17	8.44 ± 0.53	26.40 ± 0.28	30.35 ± 0.12
FoodBERT finetuned	45.88 ± 0.35	8.02 ± 0.28	26.95 ± 0.16	31.18 ± 0.21

Table 4. Ablation on input features. Stratified MRR results for GISMo with different input features on the validation set.

we test the effect of ingredient feature initialization on the overall model performance. Since the FlavorGraph does not come with ingredient features, GISMo uses a randomly initialized embedding layer which is updated during training. In this ablation, we leverage pretrained ingredient features learned by language models or through node structural encodings instead. In particular, we consider metapath2vec augmented with chemical structures [43], random walks (node2vec) [21], as well as FoodBERT ingredient features [45]. Additionally, we take the pretrained ingredient features which best perform OOD (FoodBERT) and enable finetuning of those features at training time². From the results, we observe that leveraging pretrained ingredient features leads to an overall MRR performance that is comparable to the one achieved by learnable randomly initialized embeddings. However, when it comes to OOD results, structural node embeddings appear to bring some performance improvements, with node2vec achieving better results than metapath2vec. Those improvements are even more remarkable when leveraging embeddings from Food-BERT. However, those trends are not preserved ID. Finally, when enabling gradient propagation through FoodBERT, the benefits of generalizing OOD are reduced.

Are substitutions directional? In this experiment, we test if we can swap the source and target ingredients during training and maintain or improve the system's performance. To this end, at training time, we introduce a data augmentation layer that swaps the source and target ingredients randomly with a probability of 0.5. The validation set MRR

²We use L2 regularization on the learnable values to avoid the input features going too far from the FoodBERT embeddings

Model	F1 ↑	GT ingr PPL \downarrow	Pred Ingr PPL \downarrow
ResNet50 [49]	30.3 ± 0.03	7.35 ± 0.03	9.69 ± 0.03
ViT-32 ViT-16	$\begin{array}{c} 31.5 \pm 0.13 \\ \textbf{33.1} \pm \textbf{0.12} \end{array}$	$\begin{array}{c} {\bf 7.18 \pm 0.02} \\ {\bf 7.19 \pm 0.02} \end{array}$	$\begin{array}{c} 9.80 \pm 0.04 \\ 9.57 \pm 0.04 \end{array}$
ViT-32 MLS ViT-16 MLS	31.6 ± 0.10 33.2 ± 0.04	$\begin{array}{c} {\bf 7.18 \pm 0.01} \\ {\bf 7.17 \pm 0.01} \end{array}$	$\begin{array}{c} 9.67 \pm 0.03 \\ \textbf{9.47} \pm \textbf{0.04} \end{array}$

Table 5. Image encoder comparisons in terms of F1 score and PPL from both ground truth and predicted ingredients. Results report mean \pm std over 5 runs with different seeds. ViT MLS achieves the best performance on average across all metrics.

Metric	No sub.	GT sub.	GISMo sub.	Rand. sub.
PPL	6.60 ± 0.01	6.84 ± 0.01	6.84 ± 0.01	6.91 ± 0.01
GPT2 PPL	8.58 ± 0.31	8.50 ± 0.25	8.51 ± 0.30	8.35 ± 0.28
Recipe length	75.42 ± 1.32	75.53 ± 1.34	75.39 ± 1.47	76.37 ± 1.42
Unique words	41.99 ± 0.67	41.96 ± 0.62	41.95 ± 0.67	42.35 ± 0.66
IoU	48.02 ± 0.73	47.19 ± 0.74	47.87 ± 0.88	44.01 ± 0.70

Table 6. Measuring the effect of ingredient substitutions on the quality of the generated recipes. No sub.: no substitution, GT sub.: using ground truth substitutions from Recipe1MSubs, GISMo sub.: using predicted substitutions, Rand. sub.: using random substitutions.

for this experiment reaches 30.61 ± 0.10 , while the original GISMo model obtained 31.25 ± 0.12 , thus we observe a decrease of 0.64 on average. This suggests that the directionality of the ingredients in the substitution tuple provides an important signal. This drop can be further explained by looking at examples, *e.g.* when cooking a cake one might substitute sugar for applesauce to make the cake healthier; however, it would be unlikely to substitute applesauce for sugar. In general, we observe that users tend to substitute rare, allergen, expensive, or unhealthy ingredients for their frequent, non-allergen, cheaper, or healthier versions.

5.4. Personalized inverse cooking evaluation

We start by evaluating the modifications we introduced to the inverse cooking pipeline, namely the architecture of the ingredient encoder. Table 5 compares the performance of the ResNet50-based inverse cooking pipeline of [49] to the ones using ViT and ViT MLS image encoders on the Recipe1M dataset. Note that in this experiment, we do not use GISMo module. The table reports the F1 score of the image-to-ingredients prediction task as well as the perplexity (PPL) of the generated recipes when using either the predicted ingredients or the ground truth ingredients. We observe that the proposed ViT MLS obtains the best results on average, reaching an F1 score of 33.2% and a PPL from predicted ingredients of 9.47, improving the ResNet50 baseline by 2.9 and 0.22, respectively.

Next, we evaluate the effect of GISMo on the quality of the generated recipes. As we do not have ground truth recipes with the modified ingredient set, we rely on multiple complementary metrics to judge the quality of generated recipes. First, we consider the perplexity of personalized recipes from modified ingredients w.r.t. the ground truth recipe (PPL). We compare the personalized recipes, both from ground truth substitutions and predicted substitutions, to the ones generated from the original ground truth ingredients to determine how much the personalized recipes deviate from the non-personalized ones. Second, we compute the perplexity of the generated recipes w.r.t. a pretrained GPT2-medium [48] (GPT2 PPL) to further assess the quality of the generated recipes, following [52,62]. The GPT2 PPL metric is obtained by concatenating the generated recipes to an initial prompt "recipe instructions:" which serves as a context for GPT2 to switch to a recipe world. As GPT2 has been shown to be sensitive to text features such as text length [37], we complement the metric by reporting the average length of the generated recipes, and the number of unique vocabulary words in them. These metrics help us identify potential short and non-specific generations such as "mix all ingredients". Finally, we include the intersection over union (IoU) to measure the consistency between the ingredients used as a conditioning and those appearing in the generated recipes. However, since the recipes often contain ambiguous references to the ingredients such as *pepper* to refer to *cayenne pepper* or *dry ingredients* to refer to a bunch of dry ingredients all together, the results of this metric should be interpreted as a rough indication of consistency. We complete our analysis with a qualitative evaluation of the generated recipe by visual inspections.

The results for this experiment are reported in Table 6, which shows average metrics for 25 models obtained by changing random seed (5 runs of the GISMo model and 5 runs of the inverse cooking one). The table measures the effect of ingredient substitutions on the quality of the generated recipes. In particular, it contrasts the effect of introducing no substitutions, with substitutions coming from the ground truth tuples of Recipe1MSubs, the substitutions predicted by GISMo, as well as random substitutions. Based on the results, we can conclude that the inverse cooking pipeline does not deviate too much from the generated recipe when we substitute the ground truth ingredients and maintains ingredient consistency in the generated recipes as indicated by the IoU metric. Recipes generated with substitutions do not increase the number of non-specific recipes -i.e., the ingredient IoU stays within standard deviation for all three tested scenarios and the recipe length is also approximately maintained, suggesting that leveraging the compositionality captured by language models is a good alternative to collecting supervised recipe pairs when it comes to recipe editing. When it comes to random substitution, we observe an expected increase in PPL and a decrease in IoU w.r.t. other substitution strategies. However, the GPT2 PPL does not appear to be affected (within std).

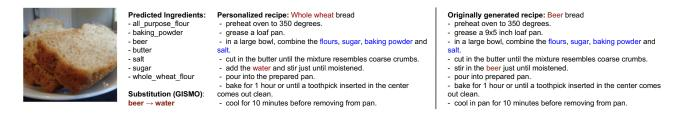


Figure 4. Example of a personalized recipe. The image of a "beer bread loaf" is fed to the inverse cooking pipeline. We then ask to substitute *beer* and GISMo suggests using *water* instead. The generated recipe is entitled by the model as "whole wheat bread". When comparing the personalized (left) recipe with the non-personalized one (right), we observe that only one instruction is modified (fifth from the top).

Finally, we report a qualitative result in Figure 4. One can observe that the GISMo module proposes a reasonable substitution in this case – suggesting to use *water* instead of *beer* –, and that the generated recipe reflects well the changes in the personalized recipe. When comparing the personalized recipe to the recipe obtained by the inverse cooking pipeline, we observe that the substitution proposed by GISMo affected only one cooking instruction and modified the recipe title, changing it from *beer bread* to *whole wheat bread*.

6. Related work

Food understanding. Food understanding has been gaining momentum in the computer vision community since the introduction of large-scale datasets [4]. The researchers have investigated a variety of food-related recognition tasks, such as image classification [25, 32], ingredient classification [8], calorie estimation [36] quantity prediction [9], and food question answering [11]. More recently, the inception of Recipe1M dataset [35] triggered the research in cross-modal recipe retrieval [34, 50, 64], image-to-recipe generation [7, 40, 49, 56] as well as recipe-to-image generation [23, 41, 63]. It is worth noting that topics of food understanding have also been explored in the natural language processing literature, where significant effort has been devoted to advancing recipe generation [42, 55], and food recommendation systems [27].

Ingredient substitution and recipe editing. The vast amount of cooking recipes available online has triggered the exploration of ingredient substitution methods which leverage textual information. In particular, [3, 53, 60] have applied statistical methods such as Term Frequency–Inverse Document Frequency on recipe instructions to propose valid ingredient substitution. Similarly, recipe editing has been studied by leveraging ingredient co-occurrences [1, 29, 31, 39, 54] to meet dietary restrictions and adapt recipes to regional cuisines. More recently, researchers have leveraged recent advances in the natural language processing literature – *e.g.*, word2vec [38], BERT [13], and R-BERT [58] – to learn ingredient embeddings from recipe instructions and/or user comments [45]. The learned embeddings are

then used in the context of ingredient substitution by applying the *k*-nearest neighbors algorithm [20]. Moreover, [33] has tackled the problem of recipe editing by collecting pairs of original and edited recipes. Finally, the introduction of a large-scale graph of ingredient co-occurrences and food molecules, the FlavorGraph [43], has triggered the exploration of node embedding methods. In particular, metapath2vec [14, 43] has been extended to incorporate chemical properties, and as a result, improve food pairing.

7. Discussion

Conclusions. In this paper, we tackled the problem of recipe personalization by decoupling ingredient substitution from recipe editing. We addressed ingredient substitution by introducing a benchmark for the task. We then devised a graph-based ingredient substitution module able to leverage recipe-specific context and generic ingredient relational information encoded as a graph simultaneously to predict plausible substitutions. Finally, we took advantage of the compositionality captured by pretrained language models to integrate the proposed ingredient substitution model within the inverse cooking pipeline, and highlighted the effectiveness of the system to come up with plausible substitutions and adequate recipe modifications. Our research takes one step forward to increase creativity in everyone's kitchen through personalized tasting experiences.

Limitations. We consider a single ingredient substitution. Although this setup works well in our experiments, the users might want to substitute multiple ingredients at once. Moreover, by design we always consider one-to-one substitutions, meaning that a single source ingredient can be substituted by one target ingredient. This might be unrealistic in some scenarios, where a single ingredient should be substituted by multiple ingredients. Future work can study whether learning with hypergraphs (*e.g.* [18, 19]) can help with many-to-many substitutions.

Potential negative societal impact. Our work is based on the Recipe1M dataset that was scraped from mostly US-centric food webpages. Thus, as a result, the learned substitutions might have a bias toward western cuisines, and the system might not work equally well for everyone.

References

- Palakorn Achananuparp and Ingmar Weber. Extracting food substitutes from food diary via distributional similarity. *arXiv preprint arXiv:1607.08807*, 2016. 1, 8
- [2] Antoine Bordes, Nicolas Usunier, Alberto Garcia-Duran, Jason Weston, and Oksana Yakhnenko. Translating embeddings for modeling multi-relational data. *Advances in neural information processing systems*, 26, 2013. 3
- [3] Corrado Boscarino, Vladimir Nedović, Nicole JJP Koenderink, and Jan L Top. Automatic extraction of ingredient's substitutes. In Proceedings of the 2014 ACM International Joint Conference on Pervasive and Ubiquitous Computing: Adjunct Publication, pages 559–564, 2014. 1, 8
- [4] Lukas Bossard, Matthieu Guillaumin, and Luc Van Gool. Food-101-mining discriminative components with random forests. In *European conference on computer vision*, pages 446–461. Springer, 2014. 8
- [5] Léon Bottou. On-line learning and stochastic approximations. In *In On-line Learning in Neural Networks*, pages 9– 42. Cambridge University Press, 1998. 3
- [6] Gerlof Bouma. Normalized (pointwise) mutual information in collocation extraction. *Proceedings of GSCL*, 30:31–40, 2009. 4
- [7] Khyathi Chandu, Eric Nyberg, and Alan W Black. Storyboarding of recipes: Grounded contextual generation. In *Proceedings of the 57th Annual Meeting of the Association for Computational Linguistics*, pages 6040–6046, Florence, Italy, July 2019. Association for Computational Linguistics.
 8
- [8] Jing-jing Chen, Chong-Wah Ngo, and Tat-Seng Chua. Crossmodal recipe retrieval with rich food attributes. In *Proceedings of the 25th ACM international conference on Multimedia*, pages 1771–1779, 2017. 8
- [9] Mei-Yun Chen, Yung-Hsiang Yang, Chia-Ju Ho, Shih-Han Wang, Shane-Ming Liu, Eugene Chang, Che-Hua Yeh, and Ming Ouhyoung. Automatic chinese food identification and quantity estimation. In SIGGRAPH Asia 2012 Technical Briefs, pages 1–4. 2012. 8
- [10] Ting Chen, Simon Kornblith, Mohammad Norouzi, and Geoffrey Hinton. A simple framework for contrastive learning of visual representations. In *International conference on machine learning*, pages 1597–1607. PMLR, 2020. 3
- [11] Yu Chen, Ananya Subburathinam, Ching-Hua Chen, and Mohammed J. Zaki. Personalized food recommendation as constrained question answering over a large-scale food knowledge graph. *CoRR*, abs/2101.01775, 2021. 8
- [12] Yu Chen, Lingfei Wu, and Mohammed Zaki. Iterative deep graph learning for graph neural networks: Better and robust node embeddings. In *Advances in Neural Information Processing Systems*, volume 33, pages 19314–19326, 2020. 4
- [13] Jacob Devlin, Ming-Wei Chang, Kenton Lee, and Kristina Toutanova. Bert: Pre-training of deep bidirectional transformers for language understanding. arXiv preprint arXiv:1810.04805, 2018. 1, 5, 8
- [14] Yuxiao Dong, Nitesh V Chawla, and Ananthram Swami. metapath2vec: Scalable representation learning for hetero-

geneous networks. In *KDD '17*, pages 135–144. ACM, 2017. 5, 8

- [15] Alexey Dosovitskiy, Lucas Beyer, Alexander Kolesnikov, Dirk Weissenborn, Xiaohua Zhai, Thomas Unterthiner, Mostafa Dehghani, Matthias Minderer, Georg Heigold, Sylvain Gelly, Jakob Uszkoreit, and Neil Houlsby. An image is worth 16x16 words: Transformers for image recognition at scale. In *International Conference on Learning Representations*, 2021. 2, 4
- [16] Bahare Fatemi, Layla El Asri, and Seyed Mehran Kazemi. Slaps: Self-supervision improves structure learning for graph neural networks. *Advances in Neural Information Processing Systems*, 34:22667–22681, 2021. 4
- [17] Bahare Fatemi, Siamak Ravanbakhsh, and David Poole. Improved knowledge graph embedding using background taxonomic information. In *Proceedings of the AAAI conference on artificial intelligence*, volume 33, pages 3526–3533, 2019. 3
- [18] Bahare Fatemi, Perouz Taslakian, David Vazquez, and David Poole. Knowledge hypergraphs: Prediction beyond binary relations. arXiv preprint arXiv:1906.00137, 2019.
- [19] Yifan Feng, Haoxuan You, Zizhao Zhang, Rongrong Ji, and Yue Gao. Hypergraph neural networks. In *Proceedings of the AAAI conference on artificial intelligence*, volume 33, pages 3558–3565, 2019. 8
- [20] E. Fix and J.L. Hodges. Discriminatory Analysis: Nonparametric Discrimination: Consistency Properties. USAF School of Aviation Medicine, 1951. 8
- [21] Aditya Grover and Jure Leskovec. node2vec: Scalable feature learning for networks. In Proceedings of the 22nd ACM SIGKDD international conference on Knowledge discovery and data mining, pages 855–864, 2016. 5, 6
- [22] Will Hamilton, Zhitao Ying, and Jure Leskovec. Inductive representation learning on large graphs. In I. Guyon, U. V. Luxburg, S. Bengio, H. Wallach, R. Fergus, S. Vishwanathan, and R. Garnett, editors, *Advances in Neural Information Processing Systems*, volume 30. Curran Associates, Inc., 2017. 5
- [23] Fangda Han, Ricardo Guerrero, and Vladimir Pavlovic. Cookgan: Meal image synthesis from ingredients. *CoRR*, abs/2002.11493, 2020. 8
- [24] Kaiming He, Xiangyu Zhang, Shaoqing Ren, and Jian Sun. Deep residual learning for image recognition. *CoRR*, abs/1512.03385, 2015. 4
- [25] Shota Horiguchi, Sosuke Amano, Makoto Ogawa, and Kiyoharu Aizawa. Personalized classifier for food image recognition. *IEEE Transactions on Multimedia*, 20(10):2836– 2848, 2018. 8
- [26] Weihua Hu, Matthias Fey, Marinka Zitnik, Yuxiao Dong, Hongyu Ren, Bowen Liu, Michele Catasta, and Jure Leskovec. Open graph benchmark: Datasets for machine learning on graphs, 2021. 3
- [27] Hao Jiang, Wenjie Wang, Meng Liu, Liqiang Nie, Ling-Yu Duan, and Changsheng Xu. Market2dish: A health-aware food recommendation system. In *Proceedings of the 27th* ACM International Conference on Multimedia, pages 2188– 2190, 2019. 8

- [28] Rudolf Kadlec, Ondrej Bajgar, and Jan Kleindienst. Knowledge base completion: Baselines strike back. In *RepL4NLP*, 2017. 3
- [29] Masahiro Kazama, Minami Sugimoto, Chizuru Hosokawa, Keisuke Matsushima, Lav R Varshney, and Yoshiki Ishikawa. A neural network system for transformation of regional cuisine style. *Frontiers in ICT*, 5:14, 2018. 1, 8
- [30] Diederik P Kingma and Jimmy Ba. Adam: A method for stochastic optimization. arXiv preprint arXiv:1412.6980, 2014. 4, 11
- [31] DENNIS LAWO, LUKAS BÖHM, and GUNNAR STEVENS. Veganaizer: Ai-assisted ingredient substitution. 2020. 1, 8
- [32] Kuang-Huei Lee, Xiaodong He, Lei Zhang, and Linjun Yang. Cleannet: Transfer learning for scalable image classifier training with label noise. In *CVPR*, pages 5447–5456, 2018. 8
- [33] Shuyang Li, Yufei Li, Jianmo Ni, and Julian McAuley. Share: a system for hierarchical assistive recipe editing. arXiv preprint arXiv:2105.08185, 2021. 2, 8
- [34] Yen-Chieh Lien, Hamed Zamani, and W. Bruce Croft. Recipe retrieval with visual query of ingredients. In Proceedings of the 43rd International ACM SIGIR Conference on Research and Development in Information Retrieval, SI-GIR '20, page 1565–1568, New York, NY, USA, 2020. Association for Computing Machinery. 8
- [35] Javier Marin, Aritro Biswas, Ferda Ofli, Nicholas Hynes, Amaia Salvador, Yusuf Aytar, Ingmar Weber, and Antonio Torralba. Recipe1m+: A dataset for learning cross-modal embeddings for cooking recipes and food images. *IEEE transactions on pattern analysis and machine intelligence*, 43(1):187–203, 2019. 8
- [36] Austin Meyers, Nick Johnston, Vivek Rathod, Anoop Korattikara, Alex Gorban, Nathan Silberman, Sergio Guadarrama, George Papandreou, Jonathan Huang, and Kevin P. Murphy. Im2calories: Towards an automated mobile vision food diary. In *ICCV*, December 2015. 8
- [37] Alessio Miaschi, Dominique Brunato, Felice Dell'Orletta, and Giulia Venturi. What makes my model perplexed? a linguistic investigation on neural language models perplexity. In Proceedings of Deep Learning Inside Out (DeeLIO): The 2nd Workshop on Knowledge Extraction and Integration for Deep Learning Architectures, pages 40–47, Online, June 2021. Association for Computational Linguistics. 7
- [38] Tomas Mikolov, Ilya Sutskever, Kai Chen, Greg S Corrado, and Jeff Dean. Distributed representations of words and phrases and their compositionality. In Advances in neural information processing systems, pages 3111–3119, 2013. 1, 5, 8
- [39] Andrea Morales-Garzón, Juan Gómez-Romero, and Maria J Martin-Bautista. A word embedding-based method for unsupervised adaptation of cooking recipes. *IEEE Access*, 9:27389–27404, 2021. 1, 8
- [40] Taichi Nishimura, Atsushi Hashimoto, and Shinsuke Mori. Procedural text generation from a photo sequence. In Proceedings of the 12th International Conference on Natural Language Generation, pages 409–414, Tokyo, Japan, Oct.– Nov. 2019. Association for Computational Linguistics. 8

- [41] Siyuan Pan, Ling Dai, Xuhong Hou, Huating Li, and Bin Sheng. Chefgan: Food image generation from recipes. In Proceedings of the 28th ACM International Conference on Multimedia, MM '20, page 4244–4252, New York, NY, USA, 2020. Association for Computing Machinery. 8
- [42] Yuran Pan, Qiangwen Xu, and Yanjun Li. Food recipe alternation and generation with natural language processing techniques. In 2020 IEEE 36th International Conference on Data Engineering Workshops (ICDEW), pages 94–97, 2020. 8
- [43] Donghyeon Park, Keonwoo Kim, Seoyoon Kim, Michael Spranger, and Jaewoo Kang. Flavorgraph: a large-scale food-chemical graph for generating food representations and recommending food pairings. *Scientific reports*, 11(1):1–13, 2021. 1, 4, 5, 6, 8
- [44] Adam Paszke, Sam Gross, Soumith Chintala, Gregory Chanan, Edward Yang, Zachary DeVito, Zeming Lin, Alban Desmaison, Luca Antiga, and Adam Lerer. Automatic differentiation in pytorch. 2017. 4, 11
- [45] Chantal Pellegrini, Ege Özsoy, Monika Wintergerst, and Georg Groh. Exploiting food embeddings for ingredient substitution. In *HEALTHINF*, pages 67–77, 2021. 1, 2, 5, 6, 8
- [46] Luis Pineda, Amaia Salvador, Michal Drozdzal, and Adriana Romero. Elucidating image-to-set prediction: An analysis of models, losses and datasets. *CoRR*, abs/1904.05709, 2019. 4
- [47] Alec Radford, Jong Wook Kim, Chris Hallacy, Aditya Ramesh, Gabriel Goh, Sandhini Agarwal, Girish Sastry, Amanda Askell, Pamela Mishkin, Jack Clark, et al. Learning transferable visual models from natural language supervision. arXiv preprint arXiv:2103.00020, 2021. 3
- [48] Alec Radford, Jeff Wu, Rewon Child, David Luan, Dario Amodei, and Ilya Sutskever. Language models are unsupervised multitask learners. 2019. 7
- [49] Amaia Salvador, Michal Drozdzal, Xavier Giro-i Nieto, and Adriana Romero. Inverse cooking: Recipe generation from food images. In CVPR, pages 10453–10462, 2019. 2, 4, 7, 8
- [50] Amaia Salvador, Erhan Gundogdu, Loris Bazzani, and Michael Donoser. Revamping cross-modal recipe retrieval with hierarchical transformers and self-supervised learning. In *The IEEE Conference on Computer Vision and Pattern Recognition (CVPR)*, June 2021. 8
- [51] Amaia Salvador, Nicholas Hynes, Yusuf Aytar, Javier Marin, Ferda Ofli, Ingmar Weber, and Antonio Torralba. Learning cross-modal embeddings for cooking recipes and food images. In CVPR, pages 3020–3028, 2017. 2, 4
- [52] Thibault Sellam, Dipanjan Das, and Ankur P. Parikh. BLEURT: learning robust metrics for text generation. *CoRR*, abs/2004.04696, 2020. 7
- [53] Yuka Shidochi, Tomokazu Takahashi, Ichiro Ide, and Hiroshi Murase. Finding replaceable materials in cooking recipe texts considering characteristic cooking actions. In *Proceedings of the ACM multimedia 2009 workshop on Multimedia for cooking and eating activities*, pages 9–14, 2009. 1, 8
- [54] Sola S Shirai, Oshani Seneviratne, Minor E Gordon, Ching-Hua Chen, and Deborah L McGuinness. Identifying ingredient substitutions using a knowledge graph of food. *Frontiers in Artificial Intelligence*, 3, 2020. 1, 8

- [55] Sushant Singh and Ausif Mahmood. The NLP cookbook: Modern recipes for transformer based deep learning architectures. *CoRR*, abs/2104.10640, 2021. 8
- [56] Hao Wang, Guosheng Lin, Steven C. H. Hoi, and Chunyan Miao. Structure-aware generation network for recipe generation from images. In Andrea Vedaldi, Horst Bischof, Thomas Brox, and Jan-Michael Frahm, editors, *Computer Vision – ECCV 2020*, pages 359–374, Cham, 2020. Springer International Publishing. 8
- [57] Minjie Wang, Lingfan Yu, Da Zheng, Quan Gan, Yu Gai, Zihao Ye, Mufei Li, Jinjing Zhou, Qi Huang, Chao Ma, et al. Deep graph library: Towards efficient and scalable deep learning on graphs. *arXiv preprint arXiv:1909.01315*, 2019. 4, 11
- [58] Shanchan Wu and Yifan He. Enriching pre-trained language model with entity information for relation classification. In *Proceedings of the 28th ACM international conference on information and knowledge management*, pages 2361–2364, 2019. 1, 8
- [59] Keyulu Xu, Weihua Hu, Jure Leskovec, and Stefanie Jegelka. How powerful are graph neural networks? arXiv preprint arXiv:1810.00826, 2018. 3, 11
- [60] Ryosuke Yamanishi, Naoki Shino, Yoko Nishihara, Junichi Fukumoto, and Aya Kaizaki. Alternative-ingredient recommendation based on co-occurrence relation on recipe database. *Procedia Computer Science*, 60:986–993, 2015. 1,8
- [61] Rex Ying, Ruining He, Kaifeng Chen, Pong Eksombatchai, William L Hamilton, and Jure Leskovec. Graph convolutional neural networks for web-scale recommender systems. In Proceedings of the 24th ACM SIGKDD International Conference on Knowledge Discovery & Data Mining, pages 974–983, 2018. 3, 5
- [62] Tianyi Zhang*, Varsha Kishore*, Felix Wu*, Kilian Q. Weinberger, and Yoav Artzi. Bertscore: Evaluating text generation with bert. In *International Conference on Learning Representations*, 2020. 7
- [63] Bin Zhu and Chong-Wah Ngo. Cookgan: Causality based text-to-image synthesis. In Proceedings of the IEEE/CVF Conference on Computer Vision and Pattern Recognition (CVPR), June 2020. 8
- [64] Bin Zhu, Chong-Wah Ngo, Jingjing Chen, and Yanbin Hao. R2gan: Cross-modal recipe retrieval with generative adversarial network. In *Proceedings of the IEEE/CVF Conference* on Computer Vision and Pattern Recognition (CVPR), June 2019. 8

A. GISMo Implementation Details

We implemented our model in PyTorch [44], used deep graph library (DGL) [57] for the sparse operations, and used Adam [30] as the optimizer. We performed early stopping and hyperparameter tuning based on the MRR on the validation set for all models, and used a maximum number of epochs of 1000. We tuned the learning rate lr using the set $\{0.005, 0.001, 0.0005, 0.0001, 0.00005, 0.00001, 0.00005\}$,

and both the number of features F and ingredient embedding dimension d using the set {200, 300, 400, 500, 600}.

Our final model consists of an ingredient encoder (IE) composed of two GIN [59] layers, and an ingredient substitution decoder (ISD) composed of a multi-layer perceptron with three layers. The model uses F = 300. The input ingredient features are one-hot encodings and the ingredient ent embedding dimension is set to d = 300. The model is trained with a learning rate lr = 0.00005, and is regularized using a weight decay of 0.0001 and a dropout rate of 0.25.

B. Visual inspection of recipes

All ingredient predictions and recipe generations visualized in the figures are based on our best ViT-16 MLS.

We first look at the ability of GISMo to provide interesting and plausible substitutions. Figure 5 shows substitution examples when using ground truth ingredients as input, and Figure 6 depicts the predicted substitutions when using ingredients predicted by the personalized inverse cooking pipeline as input. In both cases, GISMo comes up with reasonable substitutions given the recipe context. We also compare the suggestions of GISMo to those of the LT-Freq (Lookup Table + Frequency) approach, our strongest baseline, in Figures 7 - 8, showing qualitatively that GISMo can adapt to context and to propose substitutions not seen during training.

We then select some of the top-5 substitutions proposed by GISMo in Figure 6 to generate new recipes with the personalized inverse cooking pipeline, and experiment with the effect of replacing two ingredients with GISMo's suggestions instead of just one. The results are shown in Figure 9. We extend this qualitative experiment to highlight the importance of using reliable candidate substitutions from GISMo, as opposed to random substitutions. Figure 10 presents these results. Note that random substitutions are often ignored by the recipe generator, leading to lower IoU (consistency) scores.

Finally, we look at some failure modes of the personalized inverse cooking pipeline when used in combination with GISMo, pointing to potential areas of improvement. Figure 11 shows how the creativity of GISMo to come up with ingredient substitutions might be negatively impacted by incomplete, wrong, or near duplicate ingredient predictions of the personalized inverse cooking pipeline. Recall that, in this case, the ingredients predicted by the inverse cooking pipeline constitute the context of GISMo, therefore impacting the kind of substitutions that GISMo can propose. Improving the ingredient prediction step in the personalized inverse cooking pipeline holds the promise to improve GISMo's suggestions as a result. Moreover, Figure 12 shows the phenomenon of recipe collapse that sometimes occurs when performing (even minor) substitutions with the personalized inverse cooking pipeline. However, as shown in Figure 13, this phenomenon also appears in the inverse cooking pipeline which does not consider any substitution, pointing to potential areas of improvement of the recipe generator module of the personalized inverse cooking pipeline.



Real Ingredients:

- brine
 - chicken piece
 - kaffir lime leaf
 - light brown sugar
 - light_coconut_milk - marinade
- - red_curry_paste
- Generated recipe: Thai chicken
 - preheat oven to 350 degrees f.
 - place chicken in a large bowl and pour in the coconut milk,
- curry paste, brown sugar, lime juice, and red pepper paste.
- stir to combine.
- pour marinade over chicken and stir to coat.
- place chicken in a 9x13 baking dish and bake for 1 hour.
- remove chicken from oven and let cool for 10 minutes.
- slice chicken into thin strips and place on top of chicken.

chicken_piece:

- chicken breast
- chicken
- fried tofu
- turkey - tofu
- cayenne_pepper - pepper - sugar

- curry_powder

red_curry_paste:

- saffron

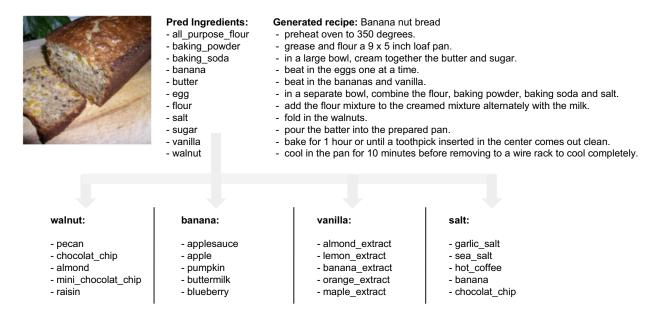
kaffir_lime_leaf:

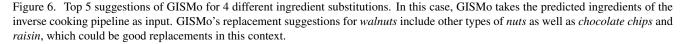
- lemon_juice - ground_ginger - orange juice
- fresh_ginger
- lemon_zest

light_brown_sugar:

- honey
- maple_syrup
- white sugar
- sucanat
- dark_brown_sugar

Figure 5. Top 5 suggestions of GISMo for 4 different ingredients on a Thai chicken recipe. Here, GISMo is used on the ground truth ingredients of a recipe. GISMo's suggestions to replace chicken include vegetarian options although the chicken piece ingredient itself never appears together with tofu in the training set.







Title: Beer bread

Ingredients:

- all_purpose_flour
- baking_powder
- beer
- butter
- salt
- sugar
- whole wheat flour



Title: Thai Chicken Grilled

Ingredients:

- marinade

chicken_piece
kaffir lime leaf

- light brown sugar

- light coconut milk

- red curry paste

LT+freq

chicken_piece - chicken_breast - saltine - turkey_thigh - prawn - water

- brine

GISMo	LT+freq	GISMo
beer	beer	chicken_piece
- water	- water	- chicken_breast
- milk	- beef_broth	- chicken
- apple_juice	- chicken_broth	- fried_tofu
- club_soda	- wine	- turkey
- warm_water	- red_wine	- tofu

Figure 7. Qualitative comparison of the performance of GISMo against the LT-Freq approach by showing the top-5 suggestions for each approach on two examples where the ingredient to substitute (*beer* or *chicken piece*) appears in the training set (in distribution). GISMo can provide better substitutions by leveraging the context: *chicken broth*, although often associated with *water* or *beer*, is not a good substitution in the context of a cake.



Figure 8. Comparing the performance of GISMo against the LT-freq approach by showing the top-5 suggestions for each approach on examples where the ingredient to substitute (*jam* or *banana cream instant pudding*) does not appear in the training set (out of distribution). GISMo is able to provide creative substitutions for ingredients never seen at the training time, whereas the LT-freq approach will fall in a default mode (returning ingredients by alphabetical order). Note that approximately half of the ingredients in the ingredients vocabulary never appear in the training set, so this generalization to unseen ingredients is very important.

14



- all purpose flour

- baking_powder
- baking soda
- banana
- butter
- eqq
- egg - flour
- flour - salt
 - san
- sugar - vanilla
- · walnut

Generated recipe: Banana nut bread

- preheat oven to 350 degrees.
- grease and flour a 9 x 5 inch loaf pan.
- in a large bowl, cream together the butter and sugar.
- beat in the eggs one at a time.
- beat in the bananas and vanilla.
- in a separate bowl, combine the flour, baking powder, baking soda and salt.
- add the flour mixture to the creamed mixture alternately with the milk.
- fold in the walnuts.
- pour the batter into the prepared pan.
- bake for 1 hour or until a toothpick inserted in the center comes out clean.
- cool in the pan for 10 minutes before removing to a wire rack to cool completely.

Substitute: walnut \rightarrow raisin

Banana bread

- preheat oven to 350 degrees.
- grease and flour a 9 x 5 inch loaf pan.
- in a large bowl, cream together the butter and sugar.
- beat in the eggs one at a time.
- beat in the bananas and vanilla.

- combine the flour, baking powder, baking soda and salt ; stir into the creamed mixture.

- fold in the raisins.
- pour into prepared pan.
- bake for 1 hour or until a toothpick inserted in the center comes out clean.

- cool in pan for 10 minutes before removing to a wire rack to cool completely.

Substitute: vanilla \rightarrow almond_extract

Banana nut bread

- preheat oven to 350 degrees.
- grease and flour a 9 x 5 inch loaf pan.
- in a large bowl, cream together the butter and sugar.
- beat in eggs one at a time, then stir in the bananas and

extracts.

- in a separate bowl, combine the flour, baking powder, baking soda and salt.

- add the flour mixture to the creamed mixture and mix just until combined.

- fold in the nuts.
- pour the batter into the prepared pan and bake for 1 hour or
- until a toothpick inserted in the center comes out clean. - cool in the pan for 10 minutes, then remove from the pan and

cool completely on a wire rack.

Substitute: banana → apple

Apple bread

- preheat oven to 350 degrees.
- grease and flour a 9 x 5 inch loaf pan.
- in a large bowl, cream butter and sugar.
- beat in eggs one at a time.
- beat in vanilla.
- combine flour, baking powder, baking soda and salt ; add to
- creamed mixture alternately with the apples.
- fold in walnuts.
- pour into prepared pan.
- bake for 1 hour or until a toothpick inserted in the center comes out clean.

- cool in pan for 10 minutes before removing to a wire rack to cool completely.

Substitute: walnut \rightarrow raisin + banana \rightarrow apple

Apple bread

- preheat oven to 350 degrees.
- grease and flour a 9 x 5 inch loaf pan.
- in a large bowl, cream together the butter and sugar.
- beat in the eggs one at a time.
- beat in the vanilla.

- combine the flour, baking powder, baking soda and salt ; stir into the creamed mixture.

- fold in the apples and raisins.
- pour into prepared pan.

- bake for 1 hour or until a toothpick inserted in the center

comes out clean.

- cool for 10 minutes before removing from pan.

Figure 9. Trying out some of the replacement suggestions of GISMo for *walnut* and *banana* in a "banana nut bread recipe". In the bottom right example, we try to combine two GISMo substitutions suggestions. The title is correctly adapted in all cases, and instructions changes go beyond searching and replacing ingredients.



Pred Ingredients:

- all_purpose_flour - bacon
- baking_powder
- butter
- cheddar cheese
- egg
- fresh_chive
- milk
- salt
- sugar

- Generated recipe: Bacon and cheddar muffins
- preheat oven to 400 degrees.
- grease 12 muffin cups.
- in a large bowl, combine flour, sugar, baking powder, and salt.
- in a small bowl, whisk together milk, egg, and melted butter.
- add to dry ingredients and stir just until moistened.
- fold in bacon, cheese, and chives.
- spoon batter into muffin cups.
- bake for 20 to 25 minutes or until a toothpick inserted in the center comes out clean.
- remove from pan and cool on a wire rack.

GISMo $milk \rightarrow buttermilk$

Bacon cheddar muffins

- preheat oven to 400 degrees.
- grease muffin tins.
- in a large bowl, combine flour, sugar, baking powder, and salt.
- in a small bowl, whisk together egg, buttermilk, and melted butter.
- add to dry ingredients and stir just until moistened.
- fold in bacon, cheese, and chives.

and served at room temperature.

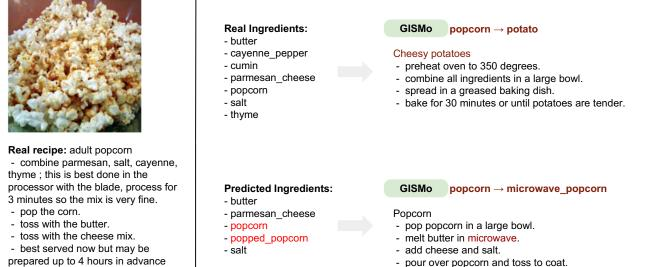
- fill muffin tins 2/3 full.
- bake for 20-25 minutes or until a toothpick inserted in the center comes out clean
- remove from pan and cool on a wire rack.

Random milk \rightarrow ground pork

Bacon and cheddar muffins

- preheat oven to 375 degrees
- line 12 muffin cups with paper liners.
- in a large bowl, combine the flour, baking powder, salt and sugar.
- in a small bowl, whisk together the eggs, melted butter and chives.
- add the egg mixture to the flour mixture and stir until just
- combined.
- divide the batter among the muffin cups.
- clean, about 20 minutes.

Figure 10. Comparison of the effect of providing correct substitutions vs incorrect substitutions on the recipe generation process. Substituting beer with a random ingredient (here ground pork) instead of relying on GISMo, leads to the correct removal of the substituted ingredient, but the new ingredient is ignored. This is in line with our metrics in which we saw that random substitutions decrease the IoU between ingredients used to generate the recipe and ingredients appearing in the generated recipe.



- pour over popcorn and toss to coat.

Figure 11. GISMo can leverage the context to come up with creative ingredient substitutions. Here we show the top-1 suggestion of GISMo for replacing popcorn in a "popcorn recipe". GISMo suggests potato as substitution, and the personalized inverse cooking pipeline creates a "cheesy potato recipe". The ability of GISMo to come up with interesting substitutions may be negatively impacted by the incomplete, wrong or near duplicate ingredient predictions (second row) resulting from the inverse cooking pipeline, as GISMo leverages these predictions as context.

- sprinkle with the bacon and cheese.
 - bake until a toothpick inserted in the center of a muffin comes out
 - let cool for 5 minutes before removing from the pan.

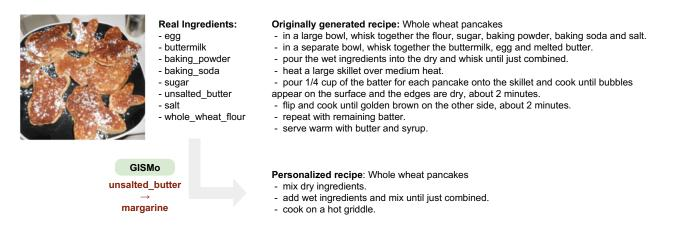


Figure 12. Example of recipe collapse when performing a substitution that would appear to be minor. Although the title is preserved, the instructions of the personalized recipe are generic, lacking all the details of the originally generated recipe.





Real Ingredients:

- fresh_basil_leaf
- garlic clove
- olive_oil - parmesan_cheese
- pine_nut

Real Ingredients:

- cocktail_onion - curry_powder

frozen_pea

- garlic_powder

- lemon_juice - lettuce

- mayonnaise - quick_oatmeal - slivered almond - soy_sauce

- water chestnut

- tuna

chow mein noodle

celery

- salt

Ground truth recipe: Fresh basil pesto - freezer directions

- put the basil, garlic, pine nuts, and salt in a food processor or blender and puree until smooth
- drizzle olive oil.
- taste and add more salt if needed.
- if freezing : line ice cube trays with plastic wrap.
- scoop pesto into trays using 1-2 tablespoons of pesto per cube. "
- freeze.
- put in ziplock after solid.
- to use : thaw and add cheese.
- if using fresh : add the cheese and process a few seconds until just incorporated.
- enough pesto for a pound of pasta and recommended it tossed with linguine, capellini or meat or cheese tortellini.

Generated recipe: Pesto

- place all ingredients in a food processor and pulse until smooth.
- serve with pasta, chicken, fish, or pork.
- Ground truth recipe: Oriental tuna salad
- dump undrained tuna into bowl and mix with oatmeal.
- let set about 15 minutes for the oatmeal to absorb the juice.
- mix with veggies, mayo, juice, soy sauce and spices.
- if tuna appears to dry add a bit more mayo.
- if too moist add a bit more oatmeal.
- chill overnight for flavors to set.
- just before serving add chow mein noodles.
- serve on a lettuce leaf topped with slivered almonds.

Generated recipe: Tuna salad

- mix all ingredients together.
- serve on lettuce leaves.

