Jiayan Guo* guojiayan@pku.edu.cn School of Intelligence Science and Technology, Peking University Beijing, China

> Qiang Fu qifu@microsoft.com Microsoft Research Asia Beijing, China

Shi Han shihan@microsoft.com Microsoft Research Asia Beijing, China

ABSTRACT

With the rapid development of the World Wide Web (WWW), heterogeneous graphs (HG) have explosive growth. Recently, heterogeneous graph neural network (HGNN) has shown great potential in learning on HG. Current studies of HGNN mainly focus on some HGs with strong homophily properties (nodes connected by metapath tend to have the same labels), while few discussions are made in those that are less homophilous. Recently, there have been many works on homogeneous graphs with heterophily. However, due to heterogeneity, it is non-trivial to extend their approach to deal with HGs with heterophily. In this work, based on empirical observations, we propose a meta-path-induced metric to measure the homophily degree of a HG. We also find that current HGNNs may have degenerated performance when handling HGs with less homophilous properties. Thus it is essential to increase the generalization ability of HGNNs on non-homophilous HGs. To this end, we propose HDHGR, a homophily-oriented deep heterogeneous graph rewiring approach that modifies the HG structure to increase the performance of HGNN. We theoretically verify HDHGR. In addition, experiments on real-world HGs demonstrate the effectiveness of HDHGR, which brings at most more than 10% relative gain.

CCS CONCEPTS

• Computing methodologies \rightarrow Neural networks.

*Work performed during the internship at MSRA. [†]Corresponding authors

WWW '23, May 1-5, 2023, Austin, TX, USA

Lun Du[†] lun.du@microsoft.com Microsoft Research Asia Beijing, China

Xiaojun Ma xiaojunma@microsoft.com Microsoft Research Asia Beijing, China

Dongmei Zhang dongmeiz@microsoft.com Microsoft Research Asia Beijing, China

KEYWORDS

Heterogeneous Graph Neural Network

ACM Reference Format:

Jiayan Guo, Lun Du, Wendong Bi, Qiang Fu, Xiaojun Ma, Xu Chen, Shi Han, Dongmei Zhang, and Yan Zhang. 2023. Homophily-oriented Heterogeneous Graph Rewiring. In *Proceedings of the ACM Web Conference 2023 (WWW* '23), May 1–5, 2023, Austin, TX, USA. ACM, New York, NY, USA, 12 pages. https://doi.org/10.1145/3543507.3583454

Wendong Bi*

biwendong20@mails.ucas.ac.cn

Institute of Computing Technology,

Chinese Academy of Sciences

Beijing, China

Xu Chen

xu.chen@microsoft.com

Microsoft Research Asia

Beijing, China

Yan Zhang

zhyzhy001@pku.edu.cn

School of Intelligence Science and

Technology, Peking University Beijing, China

1 INTRODUCTION

Heterogeneous graph (HG), also known as heterogeneous information network [51], has shown great potential in representing complex semantic relationships among real-world entities. Recently, heterogeneous graph neural network (HGNN) arises and becomes a popular approach in learning on HG [15, 20, 38, 59, 66, 67]. As a special kind of graph neural network (GNN), it is able to capture attribute and semantic structural patterns of HG and has been widely used in many applications like recommender systems [6, 11, 16, 17, 19, 42, 69, 70], drug discovery [29, 65, 71], fraud detection [31, 34, 36, 56, 60] and natural language processing [21, 33, 49].

Homophily is a well-known property in real-world graphs [27, 40]. Recent stuties [10, 61, 77] designs ways to measure the homophily of a graph and find that the homophily property of a graph plays a vital role in influencing the performance of GNNs on homogeneous graphs. Current research on HGNN usually focus on some HGs with strong homophily property like academic collaboration network, i.e., authors of the same research direction usually publish papers at similar conferences. However, in many situations, HGs with less homophilous properties exist. For example, in a movie association network, movies performed by the same actor usually have different categories. However, due to the nature of heterogeneity, it is hard to directly extend the homophily measurement and the results derived from homogeneous graph to heterogeneous graph. In our research, we conduct empirical studies and find that the performance of HGNN is related to the homophily property

Permission to make digital or hard copies of all or part of this work for personal or classroom use is granted without fee provided that copies are not made or distributed for profit or commercial advantage and that copies bear this notice and the full citation on the first page. Copyrights for components of this work owned by others than the author(s) must be honored. Abstracting with credit is permitted. To copy otherwise, or republish, to post on servers or to redistribute to lists, requires prior specific permission and/or a fee. Request permissions from permissions@acm.org.

^{© 2023} Copyright held by the owner/author(s). Publication rights licensed to ACM. ACM ISBN 978-1-4503-XXXX-X/23/06...\$15.00 https://doi.org/10.1145/3543507.3583454

of meta-path subgraphs. We find HGNNs tend to perform better on HGs with homophilous meta-path subgraphs while performing worse on HGs with only non-homophilous meta-path subgraphs. The observations show that HGNN tends to have degenerated performance on HG with less homophilous properties. Thus inspecting the homophily degree of a HG would be helpful when deploying HGNN models. However, 1) *how to measure the degree of a HG* and 2) *how to make current HGNNs generalize better on heterophily HGs* remains unresolved.

In this work, based on the observation that HGNN performance tends to be related to the most homophilous meta-path subgraph, we design a meta-path-induced metric to measure the homophily degree of a HG. Further, we design a homophily-oriented deep heterogeneous graph rewiring approach (HDHGR) to modify the HG structure to increase the generalization ability of HGNN on non-homophilous HGs. Specifically, based on the intuition that nodes in the same class tend to have similar local distribution statistics, HDHGR uses local neighborhood feature distribution and label distribution to compute the similarities among node pairs. A meta-path similarity leaner (MSL) is then used to learn pairwise similarity under different meta-paths. It is trained via multiobjective optimization to balance the importance of different metapaths. The learned MSL can be used to rewire meta-path subgraphs by removing edges with low similarities and adding edges with high similarities. The method is generic and can be applied to any kind of HGNN. For meta-path-based methods, e.g., HAN and MAGNN, the rewired meta-path instances can be used as their input. Moreover, the rewired meta-path subgraphs can be seen as new auxiliary relations between target nodes for models that directly process the whole HG, e.g., GCN, GAT, and SHGN. In addition, from the complexity measurement perspective, we provide the theoretical analysis of the benefit of our approach for improving the generalization ability of HGNNs. The effectiveness of HDHGR is verified through empirical studies on non-homophilous HGs and homophilous HGs.

Our contributions are summarized as follows:

- We design a meta-path-induced metric to measure the homophily degree of HGs. Such a metric enables us to do quantitative analysis and identify the insightful observations that homophily has a big impact on the performance of HGNN.
- We propose HDHGR, a homophily-oriented deep heterogeneous graph rewiring approach to boost the performance of HGNNs by reducing heterophily. The method is generic and can be applied to HGNNs with or without meta-path input. From the complexity measurement perspective, we provide the theoretical analysis of the benefit of our approach for improving the generalization ability of HGNNs.
- Extensive experiments on diverse HG datasets, including both non-homophilous HGs and homophilous HGs, demonstrate the effectiveness of our method, which brings at most more than 10% relative gain on non-homophilous HGs.

2 PRELIMINARY

Definition 2.1 Heterogeneous Graph. Heterogeneous graph (HG) can be represented as $\mathcal{G} = (\mathcal{V}, \mathcal{E}, \phi, \psi)$, where $\mathcal{V} = v_i$ is the node

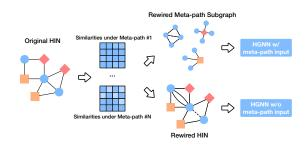


Figure 1: Pipeline of heterogeneous graph rewiring. It computes the similarity matrix under different meta-paths and uses it to rewire the HG for better performance on HGNN.

set and \mathcal{E} is the edge set. $\phi : \mathcal{V} \to \mathcal{T}$ maps nodes to their corresponding types, where $\mathcal{T} = \{\phi(v) : v \in \mathcal{V}\}$. Similarly, $\psi : \mathcal{E} \to \mathcal{R}$ maps each edge to the type set, where $\mathcal{R} = \{\psi(e) : e \in \mathcal{E}\}$.

Definition 2.2 Meta-path. Meta-path defines the semantic relationships between nodes in HG. A meta-path P is defined as a path in the form of $\mathcal{T}_1 \xrightarrow{R_1} \mathcal{T}_2 \xrightarrow{R_2} \cdots \xrightarrow{R_L} \mathcal{T}_L$ (abbreviated as $\mathcal{T}_1 \mathcal{T}_2 \cdots \mathcal{T}_L$), which is the composition of the relation $R_1 \circ R_2 \circ \cdots \circ R_L$ between node type \mathcal{T}_1 and \mathcal{T}_L , where \circ denotes the composition operator. **Definition 2.3 Meta-path Subgraph.** A meta-path subgraph is a graph $G_{\Phi} = (\mathcal{V}_{\Phi}, \mathcal{E}_{\Phi})$ induced by meta-path $\Phi = \mathcal{T}_1 \cdots \mathcal{T}_L$. When $\mathcal{T}_1 = \mathcal{T}_L$, the meta-path subgraph is a homogeneous graph with edges in the relation defined by meta-path Φ .

Definition 2.4 Heterogeneous Graph Neural Network. Heterogeneous graph neural networks typically map node features of different types into the same latent space via linear mapping. Then based on the mapped embeddings, one typical way is to leverage the message-passing mechanism to distinguish different relation types. Given self-loops a special type of edges, a classic HGNN like RGCN can be formulated as:

$$\boldsymbol{h}_{i}^{(l+1)} = \sigma \left(\sum_{r \in \mathcal{R}} \sum_{j \in \mathcal{N}_{r}(i)} \frac{1}{\mathcal{N}_{r}(i)} \mathbf{W}_{r} \boldsymbol{h}_{j}^{(l)} \right),$$
(1)

where $\mathbf{W}_r \in \mathbb{R}^{d \times d}$ is learnable weights. $\mathbf{h}_j^{(l)}$ is the hidden state in layer-*l*. $N_r(v_i)$ is the set of neighbors of node v_i under relation *r*. HGCN captures information on various relations by assigning different weights to different edge types.

Definition 2.5 Meta-path Subgraph Homophily Ratio. Homophily ratio evaluates the overall homophily of a graph. It is defined as the ratio of edges connecting nodes with the same labels over the entire edge set:

$$H(\mathcal{G}_{\Phi}) = \frac{\sum_{(v_i, v_j) \in \mathcal{E}_{\Phi}} \mathbb{1}(y_i = y_j)}{|\mathcal{E}_{\Phi}|},\tag{2}$$

where $\mathbb{1}(\cdot)$ is the indicator function (i.e., $\mathbb{1}(\cdot) = 1$ if the condition holds, otherwise $\mathbb{1}(\cdot) = 0$). y_i is the label of node v_i and $|\mathcal{E}|$ is the size of the edge set.

Definition 2.6 Heterogeneous Graph Rewiring. Given a heterogeneous graph $\mathcal{G} = (\mathcal{V}, \mathcal{E}, \phi, \psi)$ with node features $\mathbf{X} \in \mathbb{R}^{N \times d}$ as the input, heterogeneous graph rewiring (MPSR) aims at learning an optimal graph $\mathcal{G}^* = (\mathcal{V}, \mathcal{E}^*, \phi, \psi)$ by updating the edge set with fixed node set under a specific criterion. Let $A, A^* \in \mathbb{R}^{N \times N}$ denotes

Table 1: Node classification result with GCN and HAN. HR denotes the meta-path subgraph homophily ratio in Sec 2.

Dataset	Meta-path	HR (%)	ACC (%)	Overall GCN ACC (%)	Overall HAN ACC (%)
ACM	PcP PAP PSP PcPAP PcPSP	87.89 79.36 63.98 75.84 58.85	$\begin{array}{c} 91.49 \pm 0.27 \\ 89.76 \pm 0.22 \\ 68.21 \pm 1.13 \\ 87.54 \pm 0.55 \\ 68.16 \pm 1.22 \end{array}$	92.12 ± 0.23	90.79 ± 0.43
Liar	NSpN NSuN NCN	21.25 18.14 18.85	$\begin{array}{c} 24.75 \pm 0.96 \\ 22.79 \pm 0.41 \\ 23.34 \pm 0.67 \end{array}$	23.49 ± 0.57	26.75 ± 0.35
IMDB	MDM MAM	61.41 44.43	$\begin{array}{c} 52.78 \pm 1.01 \\ 51.31 \pm 0.68 \end{array}$	56.84 ± 2.66	55.81 ± 1.69

the adjacent matrix of \mathcal{G} and \mathcal{G}^* , respectively. The rewired heterogeneous graph G^* is used as input of HGNNs, which is expected to be more effective than the original HG. As shown in Figure 1, the pipeline of heterogeneous graph rewiring models usually involves two stages: similarity learning and heterogeneous graph rewiring based on the learned similarity.

3 EMPIRICAL OBSERVATIONS

We conduct an empirical study to show the relation between metapath subgraph homophily and HGNN performance. The results are reported in Table 1. We use a 2-layer GCN with Relu activation and a hidden size of 64 as the base model for semi-supervised node classification task on each meta-path subgraph. We also train a GCN and a HAN on the entire HG following the settings of [38]. From Table 1, we have the following discoveries:

- (1) GCN consistently performs better on meta-path subgraph with a higher homophily ratio. In ACM, the highest homophily meta-path subgraph is induced by PcP, and the model achieves the best performance under this scene. In Liar and IMDB, the model also obtains the best classification results on meta-path subgraphs with relatively high homophily ratios.
- (2) Performance on the entire HG is related to the meta-path subgraph homophily ratio. The accuracy of GCN on the entire ACM graph is 92.12%, which is almost the same as the result on PcP-induced meta-path subgraph. The evaluation metric in Liar and IMDB are 23.49% and 56.84%, which are also similar to the result of NSpN and MDM respectively.

The two discoveries show that the homophily ratio of the meta-pathinduced subgraph influences the performance of GCN. In Section 6 we further show that this conclusion holds for most HGNNs. Such results inspire us that we can improve the meta-path subgraph homophily ratio of HG to enable a better matching with HGNNs, and it leads to our key idea, a homophily-oriented heterogeneous graph rewiring method.

Definition 3.1 Heterogeneous Graph Homophily Ratio. Given a HG $\mathcal{G} = (\mathcal{V}, \mathcal{E}, \phi, \psi)$, and *k*-hop meta-path set \mathcal{M}_k , the heterogeneous graph homophily ratio of HG is defined by:

$$MH(\mathcal{G}) = \max\left(\{H(\mathcal{G}_{\Phi}) | \Phi \in \mathcal{M}_k, k = 1, ...\}\right).$$
(3)

It calculates the maximum homophily ratio over subgraphs with different hops of meta-path, which is the maximum potential homophily ratio of a given graph.

4 METHODOLOGY

In this section, based on the observation and discussion above, we introduce the <u>Homophily-oriented Deep Heterogeneous Graph</u> <u>Rewiring</u> method (HDHGR). We first show how to compute the meta-path-based similarity from both attribute and label perspectives. Then we give the description of the heterogeneous graph similarity learner and how to rewire the HG via the learner.

4.1 Meta-path based Similarity Computing

Before training the similarity learner, we first construct the objective of the learner. We utilize two important factors that are helpful in preserving node similarities under the corresponding semantic space, 1) **neighborhood attribute distribution** (NAD) and 2) **neighborhood label distribution** (NLD). For a meta-path subgraph $\mathcal{G}_{\Phi} = (\mathcal{V}_{\Phi}, \mathcal{E}_{\Phi})$, the *k*-hop NAD and *k*-hop NLD are computed as:

$$D_{\mathbf{X}}^{(k)}(\Phi) = (D_{\Phi}^{-1}A_{\Phi})^{k} \mathbf{X}_{\tau}, \quad D_{\mathbf{Y}}^{(k)}(\Phi) = (D_{\Phi}^{-1}A_{\Phi})^{k} \mathbf{Y}_{\tau}^{\text{train}}$$
(4)

where $D_{\mathbf{X}}^{(k)} \in \mathbb{R}^{N_{\tau} \times d_{\text{in}}}$ and $D_{\mathbf{Y}}^{(k)} \in \mathbb{R}^{N_{\tau} \times c}$ are the *k*-hop attribute distribution and label distribution matrix of meta-path induced subgraph G_{Φ} respectively. $A_{\Phi} \in \mathbb{R}^{N_{\tau} \times N_{\tau}}$ is the adjacency matrix of G_{Φ} and $D_{\Phi} \in \mathbb{R}^{N_{\tau} \times N_{\tau}}$ is the corresponding degree diagonal matrix. $\mathbf{X}_{\tau} \in \mathbb{R}^{N_{\tau} \times d_{\text{in}}}$ is the attribute matrix and $\mathbf{Y}_{\tau}^{\text{train}} \in \mathbb{R}^{N_{\tau} \times c}$ is the onehot label matrix of node type τ in the training set. The *i*-th row of $\mathbf{Y}_{\tau}^{\text{train}}$ is a one-hot label vector if v_i belongs to the training set else an all 0 vector. Then for each node, we can get the observed labeldistribution vector and feature-distribution vector of its neighbors. Next we calculate the cosine distance between each node-pair in G_{Φ} with respect to $D_X^{(k)}$ and $D_Y^{(k)}$, which forms the attribute similarity matrix $S_X(\Phi)$ and the label similarity matrix $S_Y^{\text{train}}(\Phi)$:

$$\begin{cases} S_{\mathbf{X}}(\Phi)[i,j] &= \prod_{k=1}^{K} \cos\left(D_{\mathbf{X}}^{(k)}(\Phi)[i,:], D_{\mathbf{X}}^{(k)}(\Phi)[j,:]\right) \\ S_{\mathbf{Y}}^{\text{train}}(\Phi)[i,j] &= \prod_{k=1}^{K} \cos\left(D_{\mathbf{Y}}^{(k)}(\Phi)[i,:], D_{\mathbf{Y}}^{(k)}(\Phi)[j,:]\right) \end{cases}$$
(5)

where

$$\operatorname{Cos}(\boldsymbol{x}_i, \boldsymbol{x}_j) = \frac{\overline{\boldsymbol{x}}_i \cdot \overline{\boldsymbol{x}}_j}{\|\overline{\boldsymbol{x}}_i\| \|\overline{\boldsymbol{x}}_j\|}, \ \overline{\boldsymbol{x}}_i = \boldsymbol{x}_i - \frac{1}{|V_{\tau}|} \sum_{v_i \in V_{\tau}} x_j \tag{6}$$

The cosine similarity is calculated after subtracting the mean of the variable of all the nodes. It should be noted that we only use the labels in the training set, thus not all labels have observable values. To make the label similarity estimation more accurate, we only use the label distribution of a node when the portion of its neighbors that have observable labels exceeds a threshold. In specifically, we restrict the utilization condition of neighbor label-distribution by using a mask, by:

$$\mathbf{M}_{\mathbf{Y}}^{\Phi}(v_i) = \begin{cases} 1, & r_i > \alpha \\ 0, & r_i \le \alpha \end{cases}, \text{ where } r_i = \frac{|\mathcal{N}_{\Phi}(v_i) \cap \mathcal{V}_{\tau}^{\text{train}}|}{\mathcal{N}_{\Phi}(v_i)} \quad (7) \end{cases}$$

where $\mathbf{M}_{\mathbf{Y}}^{\Phi}(v_i)$ is the mask vector, $\mathcal{N}_{\Phi}(v_i)$ is the neighborhood set of v_i under meta-path Φ , $\mathcal{V}_{\tau}^{\text{train}}$ is the set of nodes in the training

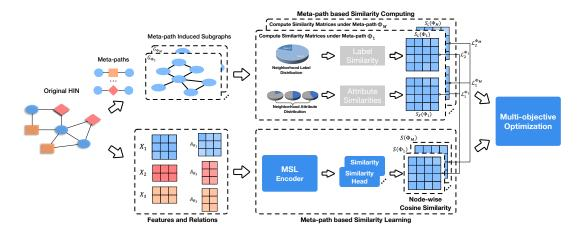


Figure 2: Overview of HDHGR. The meta-path subgraphs are first extracted and are used to compute the attribute similarity and label similarity matrices. Then the meta-path similarity learner (MSL) takes the original HR as input and generates the similarity score under different semantic (meta-path) space. Finally, the MSL is trained by multi-objective optimization.

set. We will show in detail how this mask can be used to filter out nodes with few label observable neighbors.

4.2 Meta-path based Similarity Learning

After constructing the training objective, we use a Meta-path Similarity Learner (MSL) to fit the object. The MSL should consider the whole information of the original HG, thus we use a heterogeneous graph encoder to encode the whole graph. We first map each node type into the same hidden space by a linear mapping. To stay efficient, we take the HG as its homogeneous counterpart and use it to encode the graph, by:

$$\mathbf{H}^{(k)} = (D^{-1}A\mathbf{H}^{(0)})^k \mathbf{W}^{(l)}$$
(8)

where \mathbf{H}_0 is the mapped hidden states of nodes. As each meta-path contains different semantics, we use a different linear mapping encoder to map the node hidden states $\mathbf{H} \in \mathbb{R}^{N_\tau \times d}$ into the corresponding space $\mathbf{H}_{\Phi} \in \mathbb{R}^{N_\tau \times d}$:

$$\mathbf{H}_{\Phi} = \mathbf{H}^{(k)} \mathbf{W}_{\Phi} \tag{9}$$

where \mathbf{W}_{Φ} is the parameter under meta-path Φ . Then we can use the representations to compute the semantic level similarities of each node pairs in meta-path induced subgraph G_{Φ} :

$$S(\Phi)[i,j] = \prod_{k=1}^{K} \cos(\mathbf{h}_{i}^{(k)}, \mathbf{h}_{j}^{(k)})$$
(10)

where $S(\Phi)[i, j]$ is the similarity score of node v_i and v_j under meta-path Φ . In practice, we also optionally use the concatenation of distribution feature \boldsymbol{h}_i^k and $\boldsymbol{h}_i \cdot \boldsymbol{W}_{\Phi}$ for similarity calculation. We then use $S_{\mathbf{X}}(\Phi)$ and $S_{\mathbf{Y}}^{\text{train}}(\Phi)$ to guide the training of the MSL, by

$$\mathcal{L}_{1}^{\Phi} = \|S(\Phi) - S_{\mathbf{X}}(\Phi)\|_{F}^{2}$$

$$\mathcal{L}_{2}^{\Phi} = \|(S(\Phi) - S_{\mathbf{Y}}(\Phi)^{\text{train}}) \odot (\mathbf{M}_{\mathbf{Y}}^{\Phi} \mathbf{M}_{\mathbf{Y}}^{\Phi^{T}})\|_{F}^{2}$$
(11)

The final loss function for meta-path Φ is the summation of the two loss functions:

$$\mathcal{L}^{\Phi} = \mathcal{L}_{1}^{\Phi} + \mathcal{L}_{2}^{\Phi} \tag{12}$$

4.3 Multi-objective Optimization

As each meta-path contains different semantic meanings and different similarities and may contain useful information for node relations, we need to optimize for all of them. However, directly optimizing each meta-path equally may make MSL unable to fully learn the knowledge of some important meta-paths. Besides, some meta-path may have a negative influence on the training of MSL. Thus we use multi-task learning and assign a unique weight λ_{Φ} for each meta-path to balance different objectives:

$$\mathcal{L} = \frac{1}{M} \sum_{i=1}^{M} \lambda_{\Phi_i} \mathcal{L}^{\Phi_k}$$
(13)

where $\sum_{i=1}^{M} \lambda_{\Phi_i} = 1$. We then use multi-objective optimization [48] to determine the weight for each objective. In specific, it uses an efficient Frank-Wolfe-based optimizer to find the Pareto optimal solution of λ_{Φ_i} , i = 1..., M under realistic assumptions.

4.4 Efficient Implementation

Directly optimizing the objective function mentioned above has quadratic computational complexity. For node attributes $\mathbf{X}_{\tau} \in \mathbb{R}^{N_{\tau} \times d}$, the $O(N_{\tau}^2)$ complexity is unacceptable for large graphs when $N_{\tau} >> d$. So we design a scalable training strategy with stochastic mini-batch. Specifically, we randomly select $k_1 \times k_2$ target nodepairs as a batch and optimize the similarity matrix $S(\Phi)$ by a $(k_1 \times k_2)$ -sized sliding window in each iteration. We can assign small numbers to $k_1, k_2 \in [1, N_{\tau}]$. Besides, we can use the same batch to optimize different meta-paths at the same time.

4.5 Meta-Path Subgraph Rewiring via Similarity Learner

After obtaining the similarity of each target node pair, we can use the learned similarity $S(\Phi)$ to rewire the meta-path Φ . Specifically, we add edges between node pairs with high similarity and remove edges with low similarity on the original meta-path-induced subgraph. There are three parameters are set to control this process: *K*

Table 2: Dataset Statistics.

Dataset	#Nodes	#Nodes Types	#Edges	#Edge Types	Target	#Classes	MH
FB-American	6,386	7	519,631	12	person	2	0.52
Actor	16,255	3	99,265	18	actor	3	0.34
Liar	14,395	4	146,935	6	news	7	0.21
IMDB	11,616	3	17106	2	movie	3	0.61
ACM	10,942	4	547,872	8	paper	3	0.88
DBLP	26,128	4	239,566	6	author	4	0.80

determines the maximum number of edges that can be added for each node; ϵ constrains the threshold that the similarity of nodepairs to add edges must be larger. Another parameter γ is set for pruning edges with a similarity smaller than γ . Finally, for HGNN directly use meta-paths, we use the rewired meta-path instances as input. While for HGNN that does not need meta-paths, we add the rewired instances to the original HG \mathcal{G} . Then we can use these models to do node classification tasks.

4.6 Complexity Analysis

In this section, we analyze the computational complexity of MSC and MSL. For MSL, Given the hidden dimension for computing similarity matrix D, the number of hops is K. By using sparse matrix multiplication when computing multi-hop representations, constructing the feature and label similarity matrix takes $O(K|\mathcal{V}||\mathcal{E}| + Dk_1k_2)$, where k_1 and k_2 are constants representing the batch size of target nodes. For MSL, the complexity is the same as MSC. Then the final time complexity is $O(K|\mathcal{V}||\mathcal{E}| + Dk_1k_2)$. For space complexity, the HDHGR needs to store the computed attribute level and label level similarity matrices under each meta-path of target nodes thus are $O(\mathcal{V}_{\tau}^2)$. Besides, it needs to store the parameters of MSL, which is $O(K\mathcal{D}^2)$. The final space complexity is $O(\mathcal{V}_{\tau}^2 + K\mathcal{D}^2)$.

5 THEORETICAL ANALYSIS

We theoretically analyze the role of homophily for HGNNs with complexity measure (CM). The complexity measure is given by: **Definition 1** Complexity measure (CM) is a measure function \mathcal{M} : $\mathcal{H}, S \to \mathbb{R}^+$ to measure the complexity of models, where \mathcal{H} is a class of models and S is a training set. Note that a lower complexity measure means better generalization ability.

Under the setting of the heterogeneous graph, we can set \mathcal{H} as RGCN with different parameters and S as HG data. In this paper, we use Consistency of Representations [41] as the CM. This measure is designed based on Davies-Bouldin Index [8]. Mathematically, for a given dataset and a given layer of a model,

$$S_{i} = \left(\frac{1}{n_{k}} \sum_{t=1}^{n_{i}} |O_{i}^{(t)} - \mu_{O_{i}}|^{p}\right)^{\frac{1}{p}}, \quad i = 1, ..., k$$
(14)

$$M_{i,j} = ||\mu_{O_i} - \mu_{O_j}||_p, \quad i, j = 1, ..., k$$
(15)

where *i*, *j* are the class index, $O_i^{(t)}$ is the representation of *t*-th sample in class *i*, μ_{O_i} is the cluster centroid of class *i*. S_i can be seen as a scalar measure of the intra-class distance and $M_{i,j}$ can be seen as a scalar that measures the separation of representations of class *i* and *j*. The Davies Bouldin Index CM can be written as:

$$C = \frac{1}{k} \sum_{i=0}^{k-1} \max_{i \neq j} \frac{S_i + S_j}{M_{i,j}}$$
(16)

When p = 2, the measure can be seen as the ratio of intra-class variance and inter-class variance. Under these settings, we have the following theorem.

Theorem 1. On the heterogeneous graph $\mathcal{G} = (\mathcal{V}, \mathcal{E}, \phi, \psi)$ with meta-path set \mathcal{R} , we consider a binary classification task under the condition that the neighbors of each node $v_i \in \mathcal{V}$ have the probability of P^r to belong to the same class with v_i under meta-path r. For an arbitrary meta-path type $r \in \mathcal{R}$, when $P^r \to 1$, the upper bound of the HGNN's generalization ability reaches optimal.

And this theorem motivates us to improve the generalization ability of HGNN by reducing the heterophily degree of heterogeneous graphs. And in this paper, we propose to reduce the heterophily degree of the heterogeneous graph with graph rewiring. The whole proof of the theorem can be found in Appendix A.

6 EXPERIMENT

6.1 Experimental Setup

6.1.1 **Datasets**. We consider different kinds of HGs to demonstrate the effectiveness of our rewiring method. They are 4 heterophily HGs and 2 Homophily HGs:

Non-homophilous heterogeneous graphs:

- **FB-American**¹ [54] One of the FB100 dataset. The dataset contains Facebook users in American University. It has 7 node types and 12 edge types. We use the dataset to predict the gender of the user.
- Actor² [52] A heterogeneous network data that crawled on Wiki. There are three kinds of nodes, actor, director and writer and 18 edge types. The task is to predict the actor's property based on the clusters of the actor description.
- Liar³ [58] A heterogeneous network data that is mainly used for fraud detection. The nodes contain news, speaker, Twitter, and context.
- IMDB⁴ is an online database about movies and television programs, including information such as cast, production crew, and plot summaries. We choose the version in [15] for fair comparisons.

homophilous heterogeneous graphs⁵ [38]:

- ACM a citation network in heterogeneous graph benchmark. HGB uses the subset hosted in HAN [59], but preserves all edges including paper citations and references.
- **DBLP** is a bibliography website of computer science that is also in heterogeneous graph benchmark. HGB uses a commonly used subset in 4 areas with nodes representing authors, papers, terms, and venues.

6.1.2 **Baselines**. HDHGR can be decoupled with HGNN training. Then we select 4 homogeneous GNNs and 5 heterogeneous GNNs. Besides, to validate the effectiveness of HDHGR as a heterogeneous graph rewiring method, we also compare DHGR with three heterogeneous graph structure learning methods.

Homogeneous graph neural networks:

⁴https://www.imdb.com

¹https://archive.org/details/oxford-2005-facebook-matrix

²https://lfs.aminer.cn/lab-datasets/soinf/

³https://huggingface.co/datasets/liar

⁵https://github.com/THUDM/HGB

Model	/	FB-An	nerican	Ac	tor	Li	ar	IM	DB
wiouei	1	Macro-F1	Micro-F1	Macro-F1	Micro-F1	Macro-F1	Micro-F1	Macro-F1	Micro-F1
GCN	origin	69.60 ± 0.88	72.73 ± 0.76	55.38 ± 0.32	65.79 ± 0.21	19.94 ± 1.83	23.49 ± 0.57	55.49 ± 4.28	56.84 ± 2.66
GCN	HDHGR	$\textbf{72.04} \pm \textbf{0.91}$	$\textbf{74.70} \pm \textbf{0.89}$	$\textbf{67.21} \pm \textbf{0.94}$	$\textbf{75.07} \pm \textbf{0.38}$	$\textbf{21.02} \pm \textbf{1.24}$	$\textbf{24.08} \pm \textbf{0.37}$	$\textbf{58.22} \pm \textbf{0.46}$	$\textbf{58.97} \pm \textbf{0.41}$
GAT	origin	70.91 ± 1.63	73.83 ± 1.05	45.78 ± 1.00	60.91 ± 0.58	20.35 ± 0.42	24.12 ± 1.30	54.99 ± 3.16	55.82 ± 2.11
GAI	HDHGR	$\textbf{73.23} \pm \textbf{2.25}$	$\textbf{75.53} \pm \textbf{1.82}$	$\textbf{63.83} \pm \textbf{0.56}$	$\textbf{74.23} \pm \textbf{0.28}$	$\textbf{21.50} \pm \textbf{0.64}$	$\textbf{24.67} \pm \textbf{0.70}$	$\textbf{57.26} \pm \textbf{3.10}$	$\textbf{57.99} \pm \textbf{2.16}$
H ₂ GCN	origin	75.97 ± 0.47	77.58 ± 0.36	49.70 ± 0.67	63.65 ± 0.76	19.80 ± 0.57	23.23 ± 0.48	53.44 ± 0.68	54.29 ± 0.62
H ₂ GCN	HDHGR	$\textbf{76.44} \pm \textbf{0.68}$	$\textbf{78.30} \pm \textbf{0.64}$	62.67 ± 1.13	$\textbf{72.66} \pm \textbf{0.51}$	$\textbf{22.71} \pm \textbf{0.80}$	$\textbf{23.27} \pm \textbf{0.13}$	$\textbf{55.47} \pm \textbf{0.24}$	$\textbf{56.03} \pm \textbf{0.24}$
LINKX	origin	72.85 ± 0.23	73.05 ± 0.24	57.98 ± 2.01	63.97 ± 1.77	15.02 ± 0.25	20.78 ± 0.42	43.88 ± 1.22	44.11 ± 1.12
LINKA	HDHGR	$\textbf{73.73} \pm \textbf{0.52}$	$\textbf{74.35} \pm \textbf{0.49}$	$\textbf{63.79} \pm \textbf{2.05}$	$\textbf{70.23} \pm \textbf{1.83}$	$\textbf{23.09} \pm \textbf{0.23}$	$\textbf{24.20} \pm \textbf{0.33}$	$\textbf{47.99} \pm \textbf{0.78}$	$\textbf{48.30} \pm \textbf{0.85}$
RGCN	origin	51.50 ± 1.14	63.88 ± 0.17	49.21 ± 2.48	71.61 ± 0.82	17.87 ± 0.51	23.54 ± 0.10	50.33 ± 4.40	52.51 ± 2.67
KGCN	HDHGR	$\textbf{55.50} \pm \textbf{1.20}$	$\textbf{65.69} \pm \textbf{0.17}$	$\textbf{53.33} \pm \textbf{1.58}$	$\textbf{74.83} \pm \textbf{0.39}$	19.55 ± 0.10	$\textbf{24.69} \pm \textbf{0.14}$	$\textbf{55.07} \pm \textbf{1.08}$	$\textbf{55.45} \pm \textbf{0.71}$
HAN	origin	58.86 ± 0.83	66.28 ± 0.60	54.78 ± 1.54	68.95 ± 0.26	22.51 ± 0.90	26.75 ± 0.35	53.85 ± 3.31	55.81 ± 1.69
TIAN	HDHGR	$\textbf{64.93} \pm \textbf{1.87}$	$\textbf{69.99} \pm \textbf{0.96}$	$\textbf{71.13} \pm \textbf{1.38}$	$\textbf{80.89} \pm \textbf{0.39}$	$\textbf{22.87} \pm \textbf{1.08}$	$\textbf{27.33} \pm \textbf{0.37}$	$\textbf{58.97} \pm \textbf{0.58}$	59.32 ± 0.53
HGT	origin	55.65 ± 0.50	64.60 ± 0.41	75.58 ± 0.48	82.97 ± 0.29	21.38 ± 0.61	26.27 ± 0.55	39.34 ± 0.54	50.88 ± 0.41
1101	HDHGR	$\textbf{62.49} \pm \textbf{1.37}$	$\textbf{67.43} \pm \textbf{1.41}$	$\textbf{77.25} \pm \textbf{0.53}$	$\textbf{84.06} \pm \textbf{0.29}$	$\textbf{21.87} \pm \textbf{0.54}$	$\textbf{26.66} \pm \textbf{0.37}$	$\textbf{49.46} \pm \textbf{2.67}$	$\textbf{52.93} \pm \textbf{1.62}$
SHGN	origin	74.62 ± 4.30	76.72 ± 3.76	71.66 ± 1.62	80.85 ± 0.29	18.45 ± 1.60	23.45 ± 0.76	51.60 ± 1.07	52.50 ± 0.91
SHGN	HDHGR	$\textbf{76.03} \pm \textbf{1.65}$	$\textbf{77.84} \pm \textbf{1.50}$	$\textbf{72.73} \pm \textbf{0.35}$	$\textbf{81.36} \pm \textbf{0.37}$	$\textbf{22.29} \pm \textbf{0.72}$	$\textbf{23.82} \pm \textbf{1.08}$	$\textbf{55.69} \pm \textbf{0.61}$	$\textbf{56.56} \pm \textbf{0.48}$
ARI	/	5.11%	2.75%	17.37%	10.46%	12.93%	3.99%	9.35%	5.50%

Table 3: Experimental Results on Non-homophilous HGs.

- GCN [26] is a semi-supervised graph convolutional network model which learns node representations by aggregating information from neighbors.
- **GAT** [55] is a graph neural network model using the attention mechanism to aggregate node features.
- H₂GCN [77] is a graph neural network that combines ego and neighbor-embedding separation, higher-order neighborhoods, and a combination of intermediate representations, which performs better on heterophily graph data.
- LINKX [32] is a graph neural network that decouples structure and feature transformation and combines both information. It performs better on heterophily graph data.

Heterogeneous graph neural networks:

- **RGCN** [47] is a HGNN that assigns different parameters on different relations, and representations of neighbors are aggregated under different relations.
- HAN [59] is an attention-based HGNN that designs instancelevel and semantic-level attention to aggregate neighborhood information along different meta-paths.
- HGT [20] a self-attention-based HGNN that assigns learnable weight for each node type and relations.
- SHGN [38] a HGNN that distinguishes different relations when computing attention score and uses *l*₂-norm to normalize the model output.

Graph structure learning and rewiring methods:

- LDS [14] is a graph structure learning method that uses bilevel optimization to optimize the graph structure learning.
- **IDGL** [7] is a graph structure learning method that iteratively updates the learned graph structure by the guidance of the task performance.
- HGSL [72] is a heterogeneous graph structure learning method that designs attribute, meta-path, and structural representations to guide relation learning.

6.1.3 **Implementation**. For baseline GNN methods, we use the best hyper-parameter reported in their original paper. For HGNN

baselines, we use the implementation released by HGB [38] and tune through the best effort. For graph structure learning methods that are originally on homogeneous graphs, we ignore the node and edge type of the HG and use it as the input. For each HG dataset, following the typical processing of previous works [15, 59], we choose one node type as a target with training/validation/test splitting ratio 0.6/0.2/0.2. For HDHGR, we perform grid search to choose the best hyper-parameters. The growing threshold *K* is searched in {3, 6, 8, 16}. The minimum similarity threshold ϵ is searched in {0.0, 0.3, 0.6, 0.9}. The degree threshold α is searched in {0.1, 0.3, 0.6, 0.9, 0.95}. We train HDHGR 200 epochs with $S_{\mathbf{X}}(\Phi)$ and finetune 30 epochs with $S_{\mathbf{Y}}^{\text{train}}(\Phi)$. The result is averaged under 5 random seeds. We use Adam optimizer to optimize all methods. The learning rate is fixed to 5e-4 and the weight decay is 1e-4. We use 4 Tesla V100 GPUs to conduct experiments.

6.1.4 **Evaluation**. We use F1-macro and F1-micro to evaluate the performance of HGNNs. We also use the average relative improvement (ARI) as the metric to evaluate the effectiveness of HDHGR. Given \mathcal{M} the evaluated model set, ARI works as:

$$ARI = \frac{1}{|\mathcal{M}|} \sum_{m_i \in \mathcal{M}} \left(\frac{ACC(m_i(\hat{\mathcal{G}})) - ACC(m_i(\mathcal{G}))}{ACC(m_i(\mathcal{G}))} \right)$$
(17)

where $\hat{\mathcal{G}}$ is the rewired HG and \mathcal{G} is the original HG. AGR can also be used to evaluate the effectiveness of other HG rewire methods and structure learning methods.

6.2 Main Performance

We compare different methods on HGs before and after HDHGR. The results are shown in Table 3 and Table 4. From the results, we have the following discoveries:

Homophily has a great impact on HGNN performance. From Table 3 and Table 4, we find that homophily has a great impact on the performance of HGNNs in the semi-supervised node classification task. HGNNs tend to perform better on homophilous HG, e.g. academic collaborative networks like ACM and DBLP. However,

Table 4: Experimental Results on HGB datasets.

		AC	CM	DBLP		
Model	/	Macro-F1	Micro-F1	Macro-F1	Micro-F1	
GCN	origin HDHGR	$\begin{array}{c}92.17\pm0.24\\\textbf{92.87}\pm\textbf{0.24}\end{array}$	$\begin{array}{c}92.12\pm0.23\\\textbf{92.80}\pm\textbf{0.25}\end{array}$	$\begin{array}{c} 90.84\pm0.32\\ \textbf{91.58}\pm\textbf{0.13} \end{array}$	$\begin{array}{c} 91.47 \pm 0.34 \\ \textbf{92.01} \pm \textbf{0.10} \end{array}$	
GAT	origin HDHGR	$\begin{array}{c}92.26\pm0.94\\\textbf{93.00}\pm\textbf{0.29}\end{array}$	$\begin{array}{c}92.19\pm0.93\\\textbf{92.93}\pm\textbf{0.29}\end{array}$	$\begin{array}{c} 93.83\pm0.27\\ \textbf{94.31}\pm\textbf{0.12} \end{array}$	$\begin{array}{c} 93.39 \pm 0.30 \\ \textbf{94.70} \pm \textbf{0.11} \end{array}$	
H2GCN	origin HDHGR	$\begin{array}{c} 88.79\pm0.45\\ \textbf{90.87}\pm\textbf{0.17}\end{array}$	$\begin{array}{c} 88.63\pm0.48\\ \textbf{90.76}\pm\textbf{0.18}\end{array}$	$\begin{array}{c} 92.13 \pm 0.21 \\ \textbf{92.56} \pm \textbf{0.23} \end{array}$	$\begin{array}{c}92.34\pm0.22\\\textbf{92.77}\pm\textbf{0.31}\end{array}$	
LINKX	origin HDHGR	$\begin{array}{c} 84.75\pm0.38\\ \textbf{89.79}\pm\textbf{0.23}\end{array}$	$\begin{array}{c} 84.80\pm0.38\\ \textbf{89.71}\pm\textbf{0.25}\end{array}$	$\begin{array}{c} 93.32\pm0.20\\ \textbf{93.75}\pm\textbf{0.24} \end{array}$	$\begin{array}{c} 93.24\pm0.18\\ \textbf{93.69}\pm\textbf{0.26}\end{array}$	
RGCN	origin HDHGR	$\begin{array}{c} 91.55\pm0.74\\ \textbf{91.84}\pm\textbf{0.66} \end{array}$	$\begin{array}{c} 91.41\pm0.75\\ \textbf{91.78}\pm\textbf{0.67} \end{array}$	$\begin{array}{c} 91.52\pm0.50\\ \textbf{91.88}\pm\textbf{0.76} \end{array}$	$\begin{array}{c} 92.07 \pm 0.50 \\ \textbf{92.59} \pm \textbf{0.63} \end{array}$	
HAN	origin HDHGR	$\begin{array}{c} 90.89\pm0.43\\ \textbf{93.88}\pm\textbf{0.20}\end{array}$	$\begin{array}{c} 90.79\pm0.43\\ \textbf{93.80}\pm\textbf{0.20} \end{array}$	$\begin{array}{c} 91.67\pm0.49\\ \textbf{92.03}\pm\textbf{0.44} \end{array}$	$\begin{array}{c} 92.05 \pm 0.62 \\ \textbf{92.57} \pm \textbf{0.56} \end{array}$	
SHGN	origin HDHGR	$\begin{array}{c} 93.42\pm0.44\\ \textbf{93.75}\pm\textbf{0.22} \end{array}$	$\begin{array}{c} 93.35\pm0.45\\ \textbf{93.67}\pm\textbf{0.21} \end{array}$	$\begin{array}{c} 94.01\pm0.24\\ \textbf{94.43}\pm\textbf{0.20} \end{array}$	$\begin{array}{c} 94.46\pm0.22\\ \textbf{94.73}\pm\textbf{0.16} \end{array}$	
ARI	/	1.97%	1.97%	0.50%	0.62%	

when dealing with non-homophilous HGs like movie-specific social network Actor and IMDB or news network Liar, the performance will degenerate a lot. The reason is that in homophilous HG, the meta-paths tend to have a higher homophily ratio thus the target nodes of the same class are easily aggregated to a similar point in hidden space. While in non-homophilous HG, the complexity measure tends to become very large according to the theory, making the model harder to distinguish different classes.

HDHGR consistently improves HGNN. In most cases, HGNNs perform better after the HG is processed by HDHGR. It demonstrates the effectiveness of HDHGR in finding the correct connection between test target nodes of the same class. Besides, we find such performance gain is consistent with different types of HGNNs. i.e., those with semantic level and instance level aggregation and those with only instance level aggregations, showing that HD-HGR is a universal algorithm that is not only suitable for some special kind of HGNNs. We also find that compared with GNNs that are originally designed for homogeneous graphs (e.g. GCN, GAT, H2GCN and LINKX), HDHGR brings more gain on HGNNs that distinguishes different semantics (e.g. RGCN, HGT, HAN and MAGNN). It indicates that mining useful semantic level information is helpful for node classification, which is consistent with [73]. Moreover, although HGNNs do not always perform better than homogeneous GNNs on HGs, after the process of HDHGR, they sometimes outperform their homogeneous counterparts. One more interesting discovery is that HDHGR helps make classification on long-tailed classes, as the ARI on Macro-F1 is always larger than that on Micro-F1, and Macro-F1 weighs each class equally.

HDHGR is more effective on Non-homophilous HG. Compared with the result in Table 4, HGNNs have a larger performance gain after the processing of HDHGR in Table 3. It indicates that HD-HGR can effectively improve the local homophily ratio thus making HGNNs more easily classify the target nodes. As homophilous HG already has a high local homophily ratio, continue increasing the homophily ratio will have little help. We also show the result of the homophily ratio of meta-path subgraphs after being rewired by HDHGR in Table 5. We find that the homophily ratio increased after HDHGR. It indicates that HDHGR learns node similarity accurately.

Table 5: Homophily Ratio After HDHGR.

Dataset	Meta-path	H	R	MR		
Dataset	meta-path	w/o HDHGR	w/ HDHGR	w/o HDHGR	w/ HDHGR	
	PP	49.91%	50.77%			
FB_American	PSP	52.14%	57.21%	52.14%	57.21%	
	PMP	51.81%	56.07%			
	SS	34.18%	94.67%			
Actor	SWS	27.16%	78.89%	34.18%	94.67%	
	SDS	27.06%	77.91%			
Liar	NSpN	21.25%	58.54%	21.25%	66.21%	
Lidi	NCN	18.85%	66.21%	21.23%	00.21%	
IMDB	MAM	61.41%	65.37%	61.41%	67.07%	
	MDM	51.60%	67.07%	01.41%	07.07%	

Table 6: Comparisons of HGSL and HGR methods.

Model	Ac	tor	Liar		
Model	Macro-F1	Micro-F1	Macro-F1	Micro-F1	
OriMetapath	42.18 ± 0.46	58.51 ± 0.21	18.56 ± 2.21	23.68 ± 0.84	
LDS	56.22 ± 3.24	62.35 ± 2.89	15.65 ± 1.27	19.76 ± 1.74	
IDGL	59.64 ± 1.71	65.91 ± 2.73	18.07 ± 1.87	21.11 ± 0.86	
HGSL	58.35 ± 1.23	63.26 ± 2.54	16.74 ± 2.33	20.32 ± 1.41	
HDHGR	$\textbf{67.21} \pm \textbf{0.94}$	$\textbf{75.07} \pm \textbf{0.38}$	$\textbf{21.01} \pm \textbf{1.24}$	$\textbf{24.08} \pm \textbf{0.37}$	

6.3 Comparison of Graph Structure Learning and Rewiring Methods

We compare the performance of graph structure learning methods LDS, IDGL, and HGSL with HDHGR. Nevertheless, we also compare a baseline that uses the original meta-paths denoted by OriMetapath. The results are shown in Table 6. We use GCN as the base model. We find that directly adding original meta-path instances leads to poor performance compared to the result by HDHGR. A proper explanation is that the original meta-path contains lots of instances connecting nodes from different classes, and HDHGR can prune redundant meta-path instances and only remain instances that are useful for node classification. Besides, the heterogeneous graph structure learning method HGSL shows comparative performance compared with homogeneous graph structure learning methods. Moreover, we also find that HDHGR outperforms graph structure learning methods LDS, IDGL, and HGSL, indicating its effectiveness in alternating HG structure to facilitate HGNN learning.

6.4 Ablation Study

We conduct an ablation study to show the influence of different modules, i.e., the label information, the attribute information, and the multi-objective optimization of HDHGR. For HDHGR w/o Label, we only use the attribute similarity matrix to learn MSL. For HDHGR w/o Attr, we only use the label similarity matrix to learn MSL. As for HDHGR w/o MO, we uniformly assign weights to the loss for each meta-path. The result is shown in Table 7. We find that label information, attribute information, and multi-objective optimization all have positive effects on HDHGR. Among the four datasets, FB_American and IMDB are more influenced by the label information, while Actor and Liar are more influenced by the attribute information. Although the two kinds of similarities are all effective, we also need multi-objective optimization to weigh different meta-paths to perform better.

Variants	FB_American		Actor		Liar		IMDB	
variants	Macro-F1	Micro-F1	Macro-F1	Micro-F1	Macro-F1	Micro-F1	Macro-F1	Micro-F1
HDHGR w/o Label	72.97 ± 1.66	75.44 ± 1.67	72.05 ± 0.49	80.37 ± 0.30	19.66 ± 1.08	23.42 ± 0.58	52.33 ± 0.96	53.44 ± 0.75
HDHGR w/o Attr	75.02 ± 1.20	77.17 ± 1.91	71.43 ± 0.60	79.53 ± 0.24	18.35 ± 0.55	23.26 ± 0.38	54.65 ± 0.67	55.68 ± 0.72
HDHGR w/o MO	74.04 ± 0.48	76.46 ± 0.25	71.90 ± 0.42	79.70 ± 0.21	19.40 ± 0.35	23.53 ± 0.37	54.51 ± 0.37	55.77 ± 0.54
HDHGR	$\textbf{76.03} \pm \textbf{1.65}$	$\textbf{77.84} \pm \textbf{1.50}$	$\textbf{72.73} \pm \textbf{0.35}$	$\textbf{81.36} \pm \textbf{0.37}$	$\textbf{22.29} \pm \textbf{0.72}$	$\textbf{23.82} \pm \textbf{1.08}$	55.69 ± 0.61	$\textbf{56.56} \pm \textbf{0.48}$

Table 7: Ablation Study with SHGN.

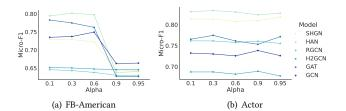


Figure 3: Hyper-parameter Study of α .

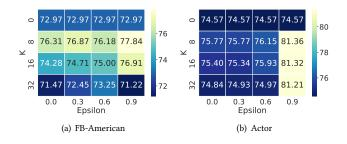


Figure 4: Hyper-parameter Study of K and ϵ .

6.5 Hyper-parameter Study

6.5.1 **Influence of the Degree Threshold** α . From Figure 3, we find that the minimum degree thresholds α influences the performance of HGNNs. Besides, such influence varies according to different HGNNs and datasets. In most cases, the middle value of 0.3 to 0.6 generates better results. It shows that α should not be too small or too large otherwise it may degenerate the performance.

6.5.2 **Influence of the Growing Threshold** *K* **and Minimum Similarity** ϵ . *K* and ϵ influences the density of the rewired subgraph. From the experimental result, We observe that the performance usually increases when increasing ϵ with fixed *K*, while decreases when increasing *K* with fixed ϵ , demonstrating the effectiveness and robustness of the rewired HG learned by HDHGR.

7 RELATED WORK

Heterogeneous Graph Neural Networks. There is a broad range of works on HGNNs in recent years [15, 18, 20, 22, 38, 59, 64, 66– 68, 73, 78]. Many HGNNs are designed to enhance the GNN architecture with the capability of capturing the node and edge heterogeneous contextual signals. For example, HetGNN [68] jointly encodes the graph topology and context heterogeneity for representation learning. HAN [59] and MAGNN [15] design message passing along meta-path to integrate semantic patterns. GTN [67] designs a learnable gate to assign weights to different meta-paths to automatically select useful meta-paths. Recently, some works show that directly applying message passing with type regularized information on HG without predefined meta-paths achieves better performance [4, 18, 38, 66]. Space4HGNN [73] studies the design space for HGNN. Although these researches directly focus on the model design, there is a lack of a study of what kind of heterogeneous graphs the HGNNs are good at handling.

Heterophily and Graph Neural Network. Recent works show that GNNs degenerate performance on non-homophilous graphs [10, 12, 23, 30, 39, 43, 57, 61–63, 74–77]. This issue is also known in classical semi-supervised learning [44]. To address this issue, several GNN designs for handling heterophilous connections have been proposed [1, 3, 5, 9, 28, 45]. GGCN [61] recently discusses the connection between heterophily and over-smoothing for GNNs, and designs message-passing strategies to address both issues. [37] studies how locally occurring heterophily affects the fairness of GNNs. Zhu et al. [75] studies the formal connection between heterophily and the robustness of GNNs. Here we focus on a simple yet powerful design that significantly improves performance under heterophily [77] and can be readily incorporated into HGNNs.

Graph Rewiring and Structure Learning. Recent graph structure learning methods [7, 14, 24, 35, 46, 50, 72, 79] aims to learn a graph structure from the original graph or noisy data points that reflect data relationships. Different from GSL, which learns a graph structure via training GNN, graph rewiring (GR) aims to decouple the structure learning and the downstream task. It adjusts the graph structure first to further facilitate downstream model training and inference [2, 25, 53]. A recent study uses rewiring to reduce the bottleneck of a graph or make adversarial attacks.

8 CONCLUSION

In this paper, we study how the homophily property of HGs affects HGNN performance. We find that HGNN tends to perform better on homophilous HGs. To help HGNN better process non-homophilous HG, we propose HDHGR, a homophily-oriented deep heterogeneous graph rewiring method to improve the meta-paths subgraph homophily ratio thus making HGNNs generalize better. Extensive experiments demonstrate the effectiveness of our method. In the future, we will consider extending the method to dynamic heterogeneous graphs. Besides, we will consider developing rewiring methods for heterogeneous hypergraphs. Moreover, we will consider rewiring the graph for tasks that beyond node classification. For example, link prediction and graph classification.

REFERENCES

- Sami Abu-El-Haija, Bryan Perozzi, Amol Kapoor, Nazanin Alipourfard, Kristina Lerman, Hrayr Harutyunyan, Greg Ver Steeg, and Aram Galstyan. 2019. Mixhop: Higher-order graph convolutional architectures via sparsified neighborhood mixing. In *international conference on machine learning*. PMLR, 21–29.
- [2] Wendong Bi, Lun Du, Qiang Fu, Yanlin Wang, Shi Han, and Dongmei Zhang. 2022. Make Heterophily Graphs Better Fit GNN: A Graph Rewiring Approach. arXiv preprint arXiv:2209.08264 (2022).
- [3] Wendong Bi, Lun Du, Qiang Fu, Yanlin Wang, Shi Han, and Dongmei Zhang. 2022. MM-GNN: Mix-Moment Graph Neural Network towards Modeling Neighborhood Feature Distribution. arXiv preprint arXiv:2208.07012 (2022).
- [4] Wendong Bi, Bingbing Xu, Xiaoqian Sun, Zidong Wang, Huawei Shen, and Xueqi Cheng. 2022. Company-as-Tribe: Company Financial Risk Assessment on Tribe-Style Graph with Hierarchical Graph Neural Networks. In Proceedings of the 28th ACM SIGKDD Conference on Knowledge Discovery and Data Mining. 2712–2720.
- [5] Deyu Bo, Xiao Wang, Chuan Shi, and Huawei Shen. 2021. Beyond low-frequency information in graph convolutional networks. In Proceedings of the AAAI Conference on Artificial Intelligence, Vol. 35. 3950–3957.
- [6] Chong Chen, Weizhi Ma, Min Zhang, Zhaowei Wang, Xiuqiang He, Chenyang Wang, Yiqun Liu, and Shaoping Ma. 2021. Graph heterogeneous multi-relational recommendation. In Proceedings of the AAAI Conference on Artificial Intelligence, Vol. 35, 3958–3966.
- [7] Yu Chen, Lingfei Wu, and Mohammed Zaki. 2020. Iterative deep graph learning for graph neural networks: Better and robust node embeddings. Advances in neural information processing systems 33 (2020), 19314–19326.
- [8] David L. Davies and Donald W. Bouldin. 1979. A Cluster Separation Measure. IEEE Transactions on Pattern Analysis and Machine Intelligence PAMI-1 (1979), 224-227.
- [9] Yushun Dong, Kaize Ding, Brian Jalaian, Shuiwang Ji, and Jundong Li. 2021. AdaGNN: Graph Neural Networks with Adaptive Frequency Response Filter. In Proceedings of the 30th ACM International Conference on Information & Knowledge Management. 392–401.
- [10] Lun Du, Xiaozhou Shi, Qiang Fu, Xiaojun Ma, Hengyu Liu, Shi Han, and Dongmei Zhang. 2022. GBK-GNN: Gated Bi-Kernel Graph Neural Networks for Modeling Both Homophily and Heterophily. In *Proceedings of the ACM Web Conference* 2022. 1550–1558.
- [11] Shaohua Fan, Junxiong Zhu, Xiaotian Han, Chuan Shi, Linmei Hu, Biyu Ma, and Yongliang Li. 2019. Metapath-Guided Heterogeneous Graph Neural Network for Intent Recommendation. In Proceedings of the 25th ACM SIGKDD International Conference on Knowledge Discovery & Data Mining (Anchorage, AK, USA) (KDD '19). Association for Computing Machinery, New York, NY, USA, 2478–2486. https://doi.org/10.1145/3292500.3330673
- [12] Zheng Fang, Lingjun Xu, Guojie Song, Qingqing Long, and Yingxue Zhang. 2022. Polarized Graph Neural Networks. In Proceedings of the ACM Web Conference 2022. 1404–1413.
- [13] Ronald A Fisher. 1936. The use of multiple measurements in taxonomic problems. Annals of eugenics 7, 2 (1936), 179–188.
- [14] Luca Franceschi, Mathias Niepert, Massimiliano Pontil, and Xiao He. 2019. Learning discrete structures for graph neural networks. In *International conference on machine learning*. PMLR, 1972–1982.
- [15] Xinyu Fu, Jiani Zhang, Ziqiao Meng, and Irwin King. 2020. Magnn: Metapath aggregated graph neural network for heterogeneous graph embedding. In Proceedings of The Web Conference 2020. 2331–2341.
- [16] Jiayan Guo, Yaming Yang, Xiangchen Song, Yuan Zhang, Yujing Wang, Jing Bai, and Yan Zhang. 2022. Learning Multi-granularity User Intent Unit for Sessionbased Recommendation. In Proceedings of the 15'th ACM International Conference on Web Search and Data Mining WSDM'22.
- [17] Jiayan Guo, Peiyan Zhang, Chaozhuo Li, Xing Xie, Yan Zhang, and Sunghun Kim. 2022. Evolutionary Preference Learning via Graph Nested GRU ODE for Session-based Recommendation. In Proceedings of the 31st ACM International Conference on Information & Knowledge Management.
- [18] Huiting Hong, Hantao Guo, Yucheng Lin, Xiaoqing Yang, Zang Li, and Jieping Ye. 2020. An attention-based graph neural network for heterogeneous structural learning. In Proceedings of the AAAI conference on artificial intelligence, Vol. 34. 4132–4139.
- [19] Linmei Hu, Siyong Xu, Chen Li, Cheng Yang, Chuan Shi, Nan Duan, Xing Xie, and Ming Zhou. 2020. Graph Neural News Recommendation with Unsupervised Preference Disentanglement. In Proceedings of the 58th Annual Meeting of the Association for Computational Linguistics. Association for Computational Linguistics, Online, 4255–4264. https://doi.org/10.18653/v1/2020.acl-main.392
- [20] Ziniu Hu, Yuxiao Dong, Kuansan Wang, and Yizhou Sun. 2020. Heterogeneous graph transformer. In Proceedings of The Web Conference 2020. 2704–2710.
- [21] Ruipeng Jia, Yanan Cao, Hengzhu Tang, Fang Fang, Cong Cao, and Shi Wang. 2020. Neural extractive summarization with hierarchical attentive heterogeneous graph network. In Proceedings of the 2020 Conference on Empirical Methods in Natural Language Processing (EMNLP). 3622–3631.

- WWW '23, May 1-5, 2023, Austin, TX, USA
- [22] Di Jin, Cuiying Huo, Chundong Liang, and Liang Yang. 2021. Heterogeneous graph neural network via attribute completion. In Proceedings of the Web Conference 2021. 391–400.
- [23] Di Jin, Zhizhi Yu, Cuiying Huo, Rui Wang, Xiao Wang, Dongxiao He, and Jiawei Han. 2021. Universal graph convolutional networks. Advances in Neural Information Processing Systems 34 (2021), 10654–10664.
- [24] Wei Jin, Yao Ma, Xiaorui Liu, Xianfeng Tang, Suhang Wang, and Jiliang Tang. 2020. Graph structure learning for robust graph neural networks. In Proceedings of the 26th ACM SIGKDD international conference on knowledge discovery & data mining. 66–74.
- [25] Henry Kenlay, Dorina Thano, and Xiaowen Dong. 2021. On the stability of graph convolutional neural networks under edge rewiring. In ICASSP 2021-2021 IEEE International Conference on Acoustics, Speech and Signal Processing (ICASSP). IEEE, 8513–8517.
- [26] Thomas N Kipf and Max Welling. 2016. Semi-supervised classification with graph convolutional networks. *International Conference on Learning Representations* (2016).
- [27] Gueorgi Kossinets and Duncan J Watts. 2009. Origins of homophily in an evolving social network. American journal of sociology 115, 2 (2009), 405–450.
- [28] Shouheng Li, Dongwoo Kim, and Qing Wang. 2021. Beyond low-pass filters: Adaptive feature propagation on graphs. In *Joint European Conference on Machine Learning and Knowledge Discovery in Databases*. Springer, 450–465.
- [29] Yuhui Li, Wei Liang, Li Peng, Dafang Zhang, Cheng Yang, and Kuan-Ching Li. 2022. Predicting Drug-Target Interactions via Dual-Stream Graph Neural Network. *IEEE/ACM Transactions on Computational Biology and Bioinformatics* (2022).
- [30] You Li, Bei Lin, Binli Luo, and Ning Gui. 2022. Graph Representation Learning Beyond Node and Homophily. *IEEE Transactions on Knowledge and Data Engineering* (2022).
- [31] Zhao Li, Haishuai Wang, Peng Zhang, Pengrui Hui, Jiaming Huang, Jian Liao, Ji Zhang, and Jiajun Bu. 2021. Live-Streaming Fraud Detection: A Heterogeneous Graph Neural Network Approach. In Proceedings of the 27th ACM SIGKDD Conference on Knowledge Discovery & Data Mining. 3670–3678.
- [32] Derek Lim, Felix Hohne, Xiuyu Li, Sijia Linda Huang, Vaishnavi Gupta, Omkar Bhalerao, and Ser Nam Lim. 2021. Large scale learning on non-homophilous graphs: New benchmarks and strong simple methods. Advances in Neural Information Processing Systems 34 (2021), 20887–20902.
- [33] Hu Linmei, Tianchi Yang, Chuan Shi, Houye Ji, and Xiaoli Li. 2019. Heterogeneous graph attention networks for semi-supervised short text classification. In Proceedings of the 2019 Conference on Empirical Methods in Natural Language Processing and the 9th International Joint Conference on Natural Language Processing (EMNLP-IJCNLP). 4821–4830.
- [34] Can Liu, Li Sun, Xiang Ao, Jinghua Feng, Qing He, and Hao Yang. 2021. Intentionaware heterogeneous graph attention networks for fraud transactions detection. In Proceedings of the 27th ACM SIGKDD Conference on Knowledge Discovery & Data Mining. 3280–3288.
- [35] Yixin Liu, Yu Zheng, Daokun Zhang, Hongxu Chen, Hao Peng, and Shirui Pan. 2022. Towards unsupervised deep graph structure learning. In Proceedings of the ACM Web Conference 2022. 1392–1403.
- [36] Ziqi Liu, Chaochao Chen, Xinxing Yang, Jun Zhou, Xiaolong Li, and Le Song. 2018. Heterogeneous graph neural networks for malicious account detection. In Proceedings of the 27th ACM International Conference on Information and Knowledge Management. 2077–2085.
- [37] Donald Loveland, Jiong Zhu, Mark Heimann, Ben Fish, Michael T Schaub, and Danai Koutra. 2022. On graph neural network fairness in the presence of heterophilous neighborhoods. arXiv preprint arXiv:2207.04376 (2022).
- [38] Qingsong Lv, Ming Ding, Qiang Liu, Yuxiang Chen, Wenzheng Feng, Siming He, Chang Zhou, Jianguo Jiang, Yuxiao Dong, and Jie Tang. 2021. Are we really making much progress? Revisiting, benchmarking and refining heterogeneous graph neural networks. In Proceedings of the 27th ACM SIGKDD Conference on Knowledge Discovery & Data Mining. 1150–1160.
- [39] Xiaojun Ma, Qin Chen, Yuanyi Ren, Guojie Song, and Liang Wang. 2022. Meta-Weight Graph Neural Network: Push the Limits Beyond Global Homophily. In Proceedings of the ACM Web Conference 2022. 1270–1280.
- [40] Miller McPherson, Lynn Smith-Lovin, and James M Cook. 2001. Birds of a feather: Homophily in social networks. Annual review of sociology (2001), 415–444.
- [41] Parth Natekar and Manik Sharma. 2020. Representation based complexity measures for predicting generalization in deep learning. arXiv preprint arXiv:2012.02775 (2020).
- [42] Yitong Pang, Lingfei Wu, Qi Shen, Yiming Zhang, Zhihua Wei, Fangli Xu, Ethan Chang, Bo Long, and Jian Pei. 2022. Heterogeneous global graph neural networks for personalized session-based recommendation. In Proceedings of the Fifteenth ACM International Conference on Web Search and Data Mining. 775–783.
- [43] Jinyoung Park, Sungdong Yoo, Jihwan Park, and Hyunwoo J Kim. 2022. Deformable Graph Convolutional Networks. In Proceedings of the AAAI Conference on Artificial Intelligence, Vol. 36. 7949–7956.
- [44] Leto Peel. 2017. Graph-based semi-supervised learning for relational networks. In Proceedings of the 2017 SIAM international conference on data mining. SIAM, 435–443.

- [45] Hongbin Pei, Bingzhen Wei, Kevin Chen-Chuan Chang, Yu Lei, and Bo Yang. 2020. Geom-GCN: Geometric Graph Convolutional Networks. *International Conference on Learning Representations* abs/2002.05287 (2020).
- [46] Liang Peng, Rongyao Hu, Fei Kong, Jiangzhang Gan, Yujie Mo, Xiaoshuang Shi, and Xiaofeng Zhu. 2022. Reverse graph learning for graph neural network. *IEEE Transactions on Neural Networks and Learning Systems* (2022).
- [47] Michael Schlichtkrull, Thomas N Kipf, Peter Bloem, Rianne van den Berg, Ivan Titov, and Max Welling. 2018. Modeling relational data with graph convolutional networks. In European semantic web conference. Springer, 593–607.
- [48] Ozan Sener and Vladlen Koltun. 2018. Multi-task learning as multi-objective optimization. Advances in neural information processing systems 31 (2018).
- [49] Dongming Sheng, Dong Wang, Ying Shen, Haitao Zheng, and Haozhuang Liu. 2020. Summarize before aggregate: a global-to-local heterogeneous graph inference network for conversational emotion recognition. In Proceedings of the 28th International Conference on Computational Linguistics. 4153–4163.
- [50] Qingyun Sun, Jianxin Li, Hao Peng, Jia Wu, Xingcheng Fu, Cheng Ji, and S Yu Philip. 2022. Graph structure learning with variational information bottleneck. In Proceedings of the AAAI Conference on Artificial Intelligence, Vol. 36. 4165–4174.
- [51] Yizhou Sun and Jiawei Han. 2012. Mining heterogeneous information networks: principles and methodologies. *Synthesis Lectures on Data Mining and Knowledge Discovery* 3, 2 (2012), 1–159.
- [52] Jie Tang, Jimeng Sun, Chi Wang, and Zi Yang. 2009. Social influence analysis in large-scale networks. In Proceedings of the 15th ACM SIGKDD international conference on Knowledge discovery and data mining. 807–816.
- [53] Jake Topping, Francesco Di Giovanni, Benjamin Paul Chamberlain, Xiaowen Dong, and Michael M Bronstein. 2021. Understanding over-squashing and bottlenecks on graphs via curvature. *International Conference on Learning Representations* (2021).
- [54] Amanda L Traud, Peter J Mucha, and Mason A Porter. 2012. Social structure of facebook networks. *Physica A: Statistical Mechanics and its Applications* 391, 16 (2012), 4165–4180.
- [55] Petar Veličković, Guillem Cucurull, Arantxa Casanova, Adriana Romero, Pietro Lio, and Yoshua Bengio. 2017. Graph attention networks. arXiv preprint arXiv:1710.10903 (2017).
- [56] Li Wang, Peipei Li, Kai Xiong, Jiashu Zhao, and Rui Lin. 2021. Modeling Heterogeneous Graph Network on Fraud Detection: A Community-based Framework with Attention Mechanism. In Proceedings of the 30th ACM International Conference on Information & Knowledge Management. 1959–1968.
- [57] Tao Wang, Di Jin, Rui Wang, Dongxiao He, and Yuxiao Huang. 2022. Powerful Graph Convolutional Networks with Adaptive Propagation Mechanism for Homophily and Heterophily. In Proceedings of the AAAI Conference on Artificial Intelligence, Vol. 36. 4210–4218.
- [58] William Yang Wang. 2017. " liar, liar pants on fire": A new benchmark dataset for fake news detection. arXiv preprint arXiv:1705.00648 (2017).
- [59] Xiao Wang, Houye Ji, Chuan Shi, Bai Wang, Yanfang Ye, Peng Cui, and Philip S Yu. 2019. Heterogeneous graph attention network. In *The world wide web conference*. 2022–2032.
- [60] Rui Wen, Jianyu Wang, Chunming Wu, and Jian Xiong. 2020. Asa: Adversary situation awareness via heterogeneous graph convolutional networks. In *Companion Proceedings of the Web Conference 2020.* 674–678.
- [61] Yujun Yan, Milad Hashemi, Kevin Swersky, Yaoqing Yang, and Danai Koutra. 2021. Two sides of the same coin: Heterophily and oversmoothing in graph convolutional neural networks. arXiv preprint arXiv:2102.06462 (2021).
- [62] Liang Yang, Mengzhe Li, Liyang Liu, Chuan Wang, Xiaochun Cao, Yuanfang Guo, et al. 2021. Diverse message passing for attribute with heterophily. Advances in Neural Information Processing Systems 34 (2021), 4751–4763.
- [63] Liang Yang, Wenmiao Zhou, Weihang Peng, Bingxin Niu, Junhua Gu, Chuan Wang, Xiaochun Cao, and Dongxiao He. 2022. Graph Neural Networks Beyond Compromise Between Attribute and Topology. In Proceedings of the ACM Web Conference 2022. 1127–1135.

- [64] Xiaocheng Yang, Mingyu Yan, Shirui Pan, Xiaochun Ye, and Dongrui Fan. 2023. Simple and Efficient Heterogeneous Graph Neural Network. In In Proceedings of AAAI Conference on Artificial Intelligence (AAAI).
- [65] Liyi Yu, Wangren Qiu, Weizhong Lin, Xiang Cheng, Xuan Xiao, and Jiexia Dai. 2022. HGDTI: predicting drug-target interaction by using information aggregation based on heterogeneous graph neural network. *BMC bioinformatics* 23, 1 (2022), 1–18.
- [66] Pengyang Yu, Chaofan Fu, Yanwei Yu, Chao Huang, Zhongying Zhao, and Junyu Dong. 2022. Multiplex Heterogeneous Graph Convolutional Network. In Proceedings of the 28th ACM SIGKDD Conference on Knowledge Discovery and Data Mining. 2377–2387.
- [67] Seongjun Yun, Minbyul Jeong, Raehyun Kim, Jaewoo Kang, and Hyunwoo J Kim. 2019. Graph transformer networks. Advances in neural information processing systems 32 (2019).
- [68] Chuxu Zhang, Dongjin Song, Chao Huang, Ananthram Swami, and Nitesh V Chawla. 2019. Heterogeneous graph neural network. In Proceedings of the 25th ACM SIGKDD international conference on knowledge discovery & data mining. 793–803.
- [69] Peiyan Zhang, Jiayan Guo, Chaozhuo Li, Yueqi Xie, Jaeboum Kim, Y. Zhang, Xing Xie, Haohan Wang, and Sunghun Kim. 2022. Efficiently Leveraging Multi-level User Intent for Session-based Recommendation via Atten-Mixer Network. arXiv preprint arXiv:2206.12781 (2022).
- [70] Xiaokun Zhang, Bo Xu, Liang Yang, Chenliang Li, Fenglong Ma, Haifeng Liu, and Hongfei Lin. 2022. Price DOES Matter! Modeling Price and Interest Preferences in Session-Based Recommendation. In Proceedings of the 45th International ACM SIGIR Conference on Research and Development in Information Retrieval (Madrid, Spain) (SIGIR '22). Association for Computing Machinery, New York, NY, USA, 1684–1693. https://doi.org/10.1145/3477495.3532043
- [71] Di Zhao, Jian Wang, Shengtian Sang, Hongfei Lin, Jiabin Wen, and Chunmei Yang. 2019. Relation path feature embedding based convolutional neural network method for drug discovery. *BMC medical informatics and decision making* 19, 2 (2019), 121–130.
- [72] Jianan Zhao, Xiao Wang, Chuan Shi, Binbin Hu, Guojie Song, and Yanfang Ye. 2021. Heterogeneous graph structure learning for graph neural networks. In Proceedings of the AAAI Conference on Artificial Intelligence, Vol. 35. 4697–4705.
- [73] Tianyu Zhao, Cheng Yang, Yibo Li, Quan Gan, Zhenyi Wang, Fengqi Liang, Huan Zhao, Yingxia Shao, Xiao Wang, and Chuan Shi. 2022. Space4HGNN: A Novel, Modularized and Reproducible Platform to Evaluate Heterogeneous Graph Neural Network. arXiv preprint arXiv:2202.09177 (2022).
- [74] Xin Zheng, Yixin Liu, Shirui Pan, Miao Zhang, Di Jin, and Philip S Yu. 2022. Graph neural networks for graphs with heterophily: A survey. arXiv preprint arXiv:2202.07082 (2022).
- [75] Jiong Zhu, Junchen Jin, Donald Loveland, Michael T Schaub, and Danai Koutra. 2022. How does Heterophily Impact the Robustness of Graph Neural Networks? Theoretical Connections and Practical Implications. In Proceedings of the 28th ACM SIGKDD Conference on Knowledge Discovery and Data Mining. 2637–2647.
- [76] Jiong Zhu, Ryan A Rossi, Anup Rao, Tung Mai, Nedim Lipka, Nesreen K Ahmed, and Danai Koutra. 2021. Graph neural networks with heterophily. In Proceedings of the AAAI Conference on Artificial Intelligence, Vol. 35. 11168–11176.
- [77] Jiong Zhu, Yujun Yan, Lingxiao Zhao, Mark Heimann, Leman Akoglu, and Danai Koutra. 2020. Beyond homophily in graph neural networks: Current limitations and effective designs. Advances in Neural Information Processing Systems 33 (2020), 7793–7804.
- [78] Shichao Zhu, Chuan Zhou, Shirui Pan, Xingquan Zhu, and Bin Wang. 2019. Relation structure-aware heterogeneous graph neural network. In 2019 IEEE international conference on data mining (ICDM). IEEE, 1534–1539.
- [79] Yanqiao Zhu, Weizhi Xu, Jinghao Zhang, Qiang Liu, Shu Wu, and Liang Wang. 2021. Deep graph structure learning for robust representations: A survey. arXiv preprint arXiv:2103.03036 (2021).

A THEORETICAL ANALYSIS

Theorem 1. On the heterogeneous graph $\mathcal{G} = (\mathcal{V}, \mathcal{E}, \phi, \psi)$ with metapath set \mathcal{R} , we consider a binary classification task under the condition that the neighbors of each node $v_i \in \mathcal{V}$ have the probability of P^r to belong to the same class with v_i under metapath r. For an arbitrary metapath type $r \in \mathcal{R}$, when $P^r \to 1$, the upper bound of the HGNN's generalization ability reach optimal.

PROOF. We prove the theorem by analyzing the **exact lower bound** of the complexity measure *C* of the general heterogeneous graph convolutional layer. Based on the Consistency of Representations [41] and Fisher discriminant analysis [13], which all use the ratio of the within-class variance to the between-class variance as an indicator, we rewrite the Consistency of Representations for the convenience of theoretical analysis:

$$C = \frac{1}{k} \sum_{i=0}^{k-1} \max_{i \neq j} \frac{S_i^2 + S_j^2}{M_{i,j}^2}$$
(18)

Firstly we derive μ_{O_0} and μ_{O_1}

$$\mu_{O_0} = \mathbb{E}\left(\sum_{r \in \mathcal{R}} \mathbf{W}_r \sum_{j \in \mathcal{N}_r(v_i)} \frac{1}{|\mathcal{N}_r(v_i)|} \mathbf{X}^{(j)}\right)$$
$$= \sum_{r \in \mathcal{R}} \mathbb{E}\left(\mathbf{W}_r \sum_{j \in \mathcal{N}_r(v_i)} \frac{1}{|\mathcal{N}_r(v_i)|} \mathbf{X}^{(j)}\right)$$
$$= \sum_{r \in \mathcal{R}} \mathbf{W}_r \left(P^r \mu_{\mathbf{X}_0} + (1 - P^r) \mu_{\mathbf{X}_1}\right)$$
(19)

Similarly, we have:

$$\mu_{O_{1}} = \mathbb{E}\left(\sum_{r \in \mathcal{R}} \mathbf{W}_{r} \sum_{j \in \mathcal{N}_{r}(v_{i})} \frac{1}{|\mathcal{N}_{r}(v_{i})|} X^{(j)}\right)$$
$$= \sum_{r \in \mathcal{R}} \mathbb{E}\left(\mathbf{W}_{r} \sum_{j \in \mathcal{N}_{r}(v_{i})} \frac{1}{|\mathcal{N}_{r}(v_{i})|} X^{(j)}\right)$$
$$= \sum_{r \in \mathcal{R}} \mathbf{W}_{r} \left(P^{r} \mu_{\mathbf{X}_{1}} + (1 - P^{r}) \mu_{\mathbf{X}_{0}}\right)$$
(20)

Then we can derive $M_{0,1}$:

$$M_{0,1}^{2} = \left\| \mu_{O_{0}} - \mu_{O_{1}} \right\|^{2}$$

$$= \left\| \sum_{r \in \mathcal{R}} \mathbf{W}_{r} \left(P^{r} \mu_{\mathbf{X}_{0}} + (1 - P^{r}) \mu_{\mathbf{X}_{1}} \right) - \sum_{r \in \mathcal{R}} \mathbf{W}_{r} \left(P^{r} \mu_{\mathbf{X}_{1}} + (1 - P^{r}) \mu_{\mathbf{X}_{0}} \right) \right\|^{2}$$

$$= \left\| \sum_{r \in \mathcal{R}} \left(2P^{r} - 1 \right) \mathbf{W}_{r} \left(\mu_{\mathbf{X}_{0}} - \mu_{\mathbf{X}_{1}} \right) \right\|^{2}$$

$$\leq \sum_{r \in \mathcal{R}} \left(2P^{r} - 1 \right)^{2} \cdot \left\| \mathbf{W}_{r} \left(\mu_{\mathbf{X}_{0}} - \mu_{\mathbf{X}_{1}} \right) \right\|^{2}$$
(21)

The final result is derived by Jensen's Inequality.

Then we can calculate the intra-class variance S_0^2 for class 0.

$$S_{0}^{2} = \mathbb{E}\left(\langle O_{0}^{(i)} - \mu_{O_{0}}, O_{0}^{(i)} - \mu_{O_{0}} \rangle\right)$$

$$= \mathbb{E}\left(\sum_{r_{1}, r_{2} \in \mathcal{R}} P^{r_{1}} P^{r_{2}} \cdot (X_{0} - \mu_{X_{0}})^{T} \cdot \mathbf{W}_{r_{1}}^{T} \mathbf{W}_{r_{2}}) \cdot (X_{0} - \mu_{X_{0}})\right)$$

$$+ \mathbb{E}\left(\sum_{r_{1}, r_{2} \in \mathcal{R}} (1 - P^{r_{1}}) (1 - P^{r_{2}}) \cdot (X_{0} - \mu_{X_{0}})^{T} \cdot \mathbf{W}_{r_{1}}^{T} \mathbf{W}_{r_{2}}) \cdot (X_{0} - \mu_{X_{0}})\right)$$

$$= \mathbb{E}\left((X_{0} - \mu_{X_{0}})^{T} \cdot \left(\sum_{r \in \mathcal{R}} P^{r} \mathbf{W}_{r}\right)^{T} \cdot \left(\sum_{r \in \mathcal{R}} P^{r} \mathbf{W}_{r}\right) \cdot (X_{0} - \mu_{X_{0}})\right)$$

$$+ \mathbb{E}\left((X_{1} - \mu_{X_{1}})^{T} \cdot \left(\sum_{r \in \mathcal{R}} (1 - P^{r}) \mathbf{W}_{r}\right)^{T} \cdot \left(\sum_{r \in \mathcal{R}} (1 - P^{r}) \mathbf{W}_{r}\right) \cdot (X_{1} - \mu_{X_{1}})\right)$$
(22)

Then we denote $X_0 - \mu_{X_0}$ as ΔX_0 and $X_1 - \mu_{X_1}$ as ΔX_1 . Then we denote $\sum_{r \in \mathcal{R}} P^r \mathbf{W}_r$ as matrix A and $\sum_{r \in \mathcal{R}} (1 - P^r) \mathbf{W}_r$ as matrix B. And we can further simplify the equation:

$$S_0^2 = \mathbb{E}\left(\sum_{r_1, r_2 \in \mathcal{R}} (\Delta X_0)^T \cdot A^T A \cdot \Delta X_0\right) + \mathbb{E}\left(\sum_{r_1, r_2 \in \mathcal{R}} (\Delta X_1)^T \cdot B^T B \cdot \Delta X_1\right)$$
(23)

Similarity, S_1^2 is:

$$S_1^2 = \mathbb{E}\left(\sum_{r_1, r_2 \in \mathcal{R}} (\Delta X_0)^T \cdot B^T B \cdot \Delta X_0\right) + \mathbb{E}\left(\sum_{r_1, r_2 \in \mathcal{R}} (\Delta X_1)^T \cdot A^T A \cdot \Delta X_1\right)$$
(24)

We can further simplify the above equations with the inequality $x^T \cdot (A^T A + B^T B) \cdot x \ge x^T \cdot (\frac{1}{2} \cdot (A + B)^T (A + B)) \cdot x$, which is rigorous and takes the equal sign when *A* and *B* are equal (i.e., $\sum_{r \in \mathcal{R}} P^r \mathbf{W}_r = \sum_{r \in \mathcal{R}} (1 - P^r) \mathbf{W}_r$. Besides, we have $A + B = \sum_{r \in \mathcal{R}} \mathbf{W}_r$, and the result of $S_0^2 + S_1^2$ can be written as follows:

$$S_{0}^{2} + S_{1}^{2} = \mathbb{E} \left[\Delta X_{0}^{T} \cdot \left(A^{T} A + B^{T} B \right) \cdot \Delta X_{0} \right] \\ + \mathbb{E} \left[\Delta X_{1}^{T} \cdot \left(B^{T} B + A^{T} A \right) \cdot \Delta X_{1} \right] \\ \geq \frac{1}{2} \mathbb{E} \left[\Delta X_{0}^{T} \cdot \left(A + B \right)^{T} \left(A + B \right) \cdot \Delta X_{0} \right] \\ + \frac{1}{2} \mathbb{E} \left[\Delta X_{1}^{T} \cdot \left(A + B \right)^{T} \left(A + B \right) \cdot \Delta X_{1} \right]$$
(25)
$$\geq \frac{1}{2} \mathbb{E} \left[\Delta X_{0}^{T} \cdot \left(\sum_{r \in \mathcal{R}} \mathbf{W}_{r} \right)^{T} \left(\sum_{r \in \mathcal{R}} \mathbf{W}_{r} \right) \cdot \Delta X_{0} \right] \\ + \frac{1}{2} \mathbb{E} \left[\Delta X_{1}^{T} \cdot \left(\sum_{r \in \mathcal{R}} \mathbf{W}_{r} \right)^{T} \left(\sum_{r \in \mathcal{R}} \mathbf{W}_{r} \right) \cdot \Delta X_{1} \right]$$

For simplification, we further define a mathematical operator, denoted as $\Gamma(\cdot)$:

$$\Gamma(X) = X^T X$$

Then we further simplify Eq. 25 as follows:

$$S_{0}^{2} + S_{1}^{2} \geq \frac{1}{2} \mathbb{E} \left[\Delta X_{0}^{T} \cdot \Gamma \left(\sum_{r \in \mathcal{R}} \mathbf{W}_{r} \right) \cdot \Delta X_{0} \right] + \frac{1}{2} \mathbb{E} \left[\Delta X_{1}^{T} \cdot \Gamma \left(\sum_{r \in \mathcal{R}} \mathbf{W}_{r} \right) \cdot \Delta X_{1} \right]$$

$$(26)$$

And we get the exact lower bound *C*^{lower} of the complexity measure *C*:

$$C = \frac{S_0^2 + S_1^2}{M_{0,1}^2}$$

$$\geq \frac{\frac{1}{2}\mathbb{E}\left[\Delta X_0^T \cdot \Gamma\left(\sum_{r \in \mathcal{R}} \mathbf{W}_r\right) \cdot \Delta X_0\right] + \frac{1}{2}\mathbb{E}\left[\Delta X_1^T \cdot \Gamma\left(\sum_{r \in \mathcal{R}} \mathbf{W}_r\right) \cdot \Delta X_1\right]}{\sum_{r \in \mathcal{R}} (2P^r - 1)^2 \cdot \left\|\mathbf{W}_r\left(\mu_{\mathbf{X}_0} - \mu_{\mathbf{X}_1}\right)\right\|^2}$$
(27)

Table 8: Meta-path Statistics.

Dataset	Meta-path	HR (%)	Meaning
FB-American	PP PSP PMP	49.91 52.14 51.81	P: person S: status M: major H: house
Actor	SS SWS SDS	34.18 27.16 27.06	S: star W:writer D:director
Liar	NSpN NSuN NCN	21.25 18.14 18.85	N: news Sp: speaker Su: subject C: context
IMDB	MDM MAM	61.41 44.43	M: movie D: director A: actor
ACM	PcP, PrP PAP PSP PTP	87.95 79.36 63.98 33.36	P: paper A: author S: subject T: term c: citation relation r: reference relation
DBLP	APC APTPA APVPA	79.88 32.45 66.97	A: author P: paper T: term V: venue

Then the derivative of the exact lower bound C^{lower} according to $P^{r'}, r' \in \mathcal{R}$ is:

$$\frac{\partial C^{lower}}{\partial P^{r'}} = (2P^{r'} - 1) \cdot \frac{4S_{lower}^2 \cdot \|\mathbf{W}_r (\mu_{\mathbf{X}_0} - \mu_{\mathbf{X}_1})\|^2}{\left(\sum_{r \in \mathcal{R}} (1 - 2P^r)^2 \|\mathbf{W}_r (\mu_{\mathbf{X}_0} - \mu_{\mathbf{X}_1})\|^2\right)^2} = (2p^{r'} - 1) \cdot O_+$$
(28)

where

$$O_{+} = \frac{4S_{I_{O}wer}^{2} \cdot \left\|\mathbf{W}_{r}\left(\boldsymbol{\mu}_{\mathbf{X}_{0}} - \boldsymbol{\mu}_{\mathbf{X}_{1}}\right)\right\|^{2}}{\left(\sum_{r \in \mathcal{R}} (1 - 2P^{r})^{2} \left\|\mathbf{W}_{r}\left(\boldsymbol{\mu}_{\mathbf{X}_{0}} - \boldsymbol{\mu}_{\mathbf{X}_{1}}\right)\right\|^{2}\right)^{2}} > 0$$

$$(29)$$

and

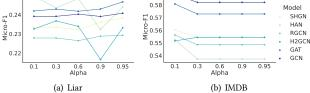
$$S_{lower}^{2} = \frac{1}{2} \mathbb{E} \left[\Delta X_{0}^{T} \cdot \Gamma \left(\sum_{r \in \mathcal{R}} \mathbf{W}_{r} \right) \cdot \Delta X_{0} \right] + \frac{1}{2} \mathbb{E} \left[\Delta X_{1}^{T} \cdot \Gamma \left(\sum_{r \in \mathcal{R}} \mathbf{W}_{r} \right) \cdot \Delta X_{1} \right]$$
(30)

, which is constant to P^r . According to the derivative in Eq. 28, it is obvious that the exact lower bound of complexity measure C^{lower} reaches the minimum value when $P^r = 1$. Besides, it is continuous and decreases monotonically around $P^r = 1$. Based on the proof, we conclude that: Given an arbitrary metapath type $r \in \mathcal{R}$, when $P^r \rightarrow 1$, the upper-bound of the HGNN's generalization ability reach optimal. This motivates us to reduce the heterophily degree of heterogeneous graph with graph rewiring.

B DETAILED STATISTICS OF THE DATASETS

The meta-paths statistics are shown in Table 8.





0.25

Figure 5: Hyper-parameter Study of α .

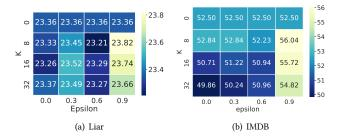


Figure 6: Hyper-parameter Study of K and ϵ .

Table 9: Impact of Batch Size k_1, k_2 .

Batch Size	Ac	tor	Liar		
Batch Size	Macro-F1	Micro-F1	Macro-F1	Micro-F1	
1000×1000	69.79 ± 0.51	78.58 ± 0.32	20.34 ± 0.65	24.31 ± 0.53	
5000×5000	70.27 ± 0.88	79.44 ± 0.55	20.00 ± 0.51	23.98 ± 0.40	
10000×10000	71.26 ± 0.77	80.00 ± 0.31	21.23 ± 0.33	25.32 ± 0.22	
$N_{\tau} \times N_{\tau}$	72.73 ± 0.35	81.36 ± 0.37	22.29 ± 0.72	23.82 ± 1.08	

C EXTENSIVE EXPERIMENTAL REULSTS

C.1 Hyper-parameter Study on α

The results on dataset Liar and IMDB are shown in Figure 5. We can have similar conclusions in the former discussions.

C.2 Hyper-parameter Study on K and ϵ

The results on dataset Liar and IMDB are shown in Figure 6.

C.3 Influences of Batch Size k_1, k_2

The results in Table V show that the proposed approach has stable improvements over different batch sizes. To be specific, SHGN with HDHGR decreases little when decreasing the batch size. We can adjust it to balance efficiency and effectiveness.

Jiayan Guo and Lun Du, et al.