Cyclic and Randomized Stepsizes Invoke Heavier Tails in SGD than Constant Stepsize

Mert Gürbüzbalaban mg1366@rutgers.edu

Department of Management Science and Information Systems Rutgers Business School, Piscataway, NJ, USA. & Center for Statistics and Machine Learning Princeton University, Princeton, NJ, USA.

Yuanhan Hu* yuanhan.hu@rutgers.edu

Department of Management Science and Information Systems Rutgers Business School, Piscataway, NJ, USA

Umut Şimşekli umut.simsekli@inria.fr

Inria, CNRS, Ecole Normale Supérieure PSL Research University, Paris, France

Lingjiong Zhu zhu@math.fsu.edu

Department of Mathematics Florida State University, Tallahassee, FL, USA.

Abstract

Cyclic and randomized stepsizes are widely used in the deep learning practice and can often outperform standard stepsize choices such as constant stepsize in SGD. Despite their empirical success, not much is currently known about when and why they can theoretically improve the generalization performance. We consider a general class of Markovian stepsizes for learning, which contain i.i.d. random stepsize, cyclic stepsize as well as the constant stepsize as special cases, and motivated by the literature which shows that heaviness of the tails (measured by the so-called "tail-index") in the SGD iterates is correlated with generalization, we study tail-index and provide a number of theoretical results that demonstrate how the tail-index varies on the stepsize scheduling. Our results bring a new understanding of the benefits of cyclic and randomized stepsizes compared to constant stepsize in terms of the tail behavior. We illustrate our theory on linear regression experiments and show through deep learning experiments that Markovian stepsizes can achieve even a heavier tail and be a viable alternative to cyclic and i.i.d. randomized stepsize rules.

1 Introduction

Stochastic optimization problems are ubiquitous in supervised learning. In particular, the learning problem in neural networks can be expressed as an instance of the stochastic optimization problem

$$\min_{x \in \mathbb{R}^d} \mathbb{E}_{z \sim \mathcal{D}}[f(x, z)],\tag{1}$$

where $x \in \mathbb{R}^d$ are the parameters, $z \in \mathcal{Z}$ is the random data which is assumed to obey an unknown probability distribution \mathcal{D} , and f is the loss of misprediction with parameters x corresponding to data z. Since the population distribution \mathcal{D} is unknown, in practice, we often approximately solve the empirical version of (1):

$$\min_{x \in \mathbb{R}^d} F(x) := \frac{1}{n} \sum_{i=1}^n f_i(x), \text{ where } f_i(x) := f(x, z_i),$$
 (2)

^{*} Most of this work was conducted while Y.H. was a Ph.D. student at Rutgers University.

based on a dataset $(z_1, z_2, ..., z_n) \in \mathbb{Z}^n$ which consists of independent identically distributed (i.i.d.) samples from data. Stochastic gradient descent (SGD) methods are workhorse methods for solving such problems due to their scalability properties and their favorable performance in practice (Bottou, 2010; 2012). SGD with batch-size b consists of the updates

$$x_{k+1} = x_k - \eta_{k+1} \tilde{\nabla} f(x_k) , \qquad (3)$$

where η_{k+1} is the stepsize and $\tilde{\nabla} f(x_k) := \frac{1}{b} \sum_{i \in \Omega_k} \nabla f_i(x_k)$ is the stochastic gradient at k-th iterate with Ω_k being a set of data points with cardinality $|\Omega_k| = b$ (see Sec. 2 for details).

Understanding the generalization behavior of SGD, i.e. how a solution found by SGD performs on unseen data has been a major question of research in the last decades (see e.g. Keskar & Socher (2017); Hardt et al. (2016); Lei & Ying (2020); Lin et al. (2016)). Recent empirical and theoretical studies have revealed an interesting phenomenon in this direction. Heavy tails in fact can arise in SGD iterates due to multiplicative noise and the amount of heavy tails (measured by the so-called "tail-index") is significantly correlated with the generalization performance in deep learning practice (Gürbüzbalaban et al., 2021; Hodgkinson & Mahoney, 2021). This phenomenon is not specific to deep learning in the sense that it arises even in surprisingly simple settings such as linear regression (when the loss is a quadratic) with Gaussian input data. This raises the natural question of how the choice of the stepsize sequence $\{\eta_k\}$ affects the tail-index and generalization properties which will be the main topic of study in this work.

The stepsize sequence $\{\eta_k\}$ can be chosen in various ways in a deterministic or a randomized fashion. Constant stepsize as well as varying stepsizes are proposed in the literature (Robbins & Monro, 1951; Kiefer & Wolfowitz, 1952; Smith, 2017; Bottou et al., 2018). For constant stepsize and for (least squares) linear regression problems where the loss f is a quadratic, Gürbüzbalaban et al. (2021) showed that the tails are monotonic with respect to the stepsize and the batch-size and there exists a range of stepsizes for which there exists a stationary distribution with an infinite variance. In a very recent work, Gürbüzbalaban et al. (2022) showed that even heavier tails can arise in the decentralized stochastic gradient descent with constant stepsize and this correlates with generalization. However, other (non-constant) choices of the stepsize can often outperform constant stepsize. Musso (2020) suggests that in the small learning rate regime, uniformlydistributed random learning rate yields better regularization without extra computational cost compared to constant stepsize. Also, cyclic stepsizes where the stepsize changes in a cyclic fashion (obeying lower and upper bounds) have been numerically demonstrated to be very useful for some problems. Among this line of work, Smith (2017) argued that cyclic stepsizes require less tuning in deep learning and can lead to often better performance. Smith (2015) suggests that experiments with sinusoidal learning rates versus cyclic stepsize with equal grid points lead to similar results. Smith & Topin (2017) demonstrates that the cyclical learning rate can produce greater testing accuracy than traditional training despite using large learning rates for different network structures and datasets. Huang et al. (2017) argues that cyclic stepsize allows to train better models compared to constant stepsize. Kalousek (2017) studies a steepest descent method with random stepsizes and shows that it can achieve faster asymptotic rate than gradient descent without knowing the details of the Hessian information. Zhang et al. (2020b) suggests cosine cyclical stepsize for Bayesian deep learning. Gulde et al. (2020) investigates cyclical learning rate and proposes a method for defining a general cyclical learning rate for various deep reinforcement learning problems. They show that using cyclical learning rate achieves similar or even better results than highly tuned fixed learning rates. Wang et al. (2023) applies the cyclical learning rate to train transformer-based neural networks for neural machine translation. They show that the choice of optimizers and the associated cyclical learning rate policy can have a significant impact on performance. Alyafi et al. (2018) argues that with a cyclical learning rate, the neural networks will have better results with similar or even smaller number of epochs on unbalanced datasets without extra computational cost compared to constant stepsize. In addition, due to their popularity, cyclic stepsizes are also part of popular packages such as PyTorch.¹

Despite the empirical success of randomized stepsize and cyclical stepsize rules, to our knowledge, the effect of the stepsize scheduling (cyclic, randomized versus constant etc.) on the generalization performance is not well studied from a theoretical standpoint except numerical results that highlight the benefits of randomized

 $^{^1\}mathrm{See}$ e.g. the "CyclicLR package" available at the website https://pytorch.org/docs/stable/generated/torch.optim.lr_scheduler.CyclicLR.html.

and cyclic stepsize rules compared to a constant stepsize choice. While studying the generalization itself as a function of the stepsize sequence appears to be a difficult problem; building on the literature which demonstrates that tail-index is correlated with generalization (see e.g. Şimşekli et al. (2020); Barsbey et al. (2021); Şimşekli et al. (2019); Gürbüzbalaban et al. (2021)), we study tail-index as a proxy to generalization performance and demonstrate how the tail-index depends on the stepsize scheduling, highlighting the benefits of using cyclic and randomized stepsizes compared to constant stepsize in terms of the tail behavior.

Contributions. We propose a general class of Markovian stepsizes for learning, where the stepsize sequence η_k evolves according to a finite-state Markov chain where transitions between the states happen with a certain probability $p \in [0,1]$. This class recovers i.i.d. random stepsize, cyclic stepsize as well as the constant stepsize as special cases. For losses that have quadratic growth outside a compact set in dimension one, one can infer from the results of Mirek (2011) that SGD iterates with Markovian stepsizes will be heavy-tailed (see Thm. 15 and Thm. 1). However, the assumptions involved are highly nontrivial to check and do not hold for dimension two or higher even for linear regression.² Furthermore, these results do neither specify how the tail-index depends on quantities of interest such as the batch-size, dimension nor compare the tails with that of the constant stepsize. Hence, to get finer characterizations of the tail-index and further intuition about the tails, we focus on linear regression as a case study throughout this paper and obtain explicit characterizations that provides further insights as well as theoretical support for the use of cyclic and randomized stepsizes in deep learning practice. We find that even in the linear regression setting, there are significant technical challenges. Here, viewing SGD as an iterated random recursion, we make novel technical contributions in analyzing the iterated random recursions with cyclic and Markovian structure with finite state space. We borrow the idea of regeneration times from probability theory, and consider iterates at those regeneration times to utilize the hidden renewal structure of the underlying iterated random recursions (see Sec. 3 for further details). As a result, we are able to study and characterize the tail-index of the SGD iterates with cyclic stepsizes (Thm. 5), Markovian stepsizes (Thm. 2) as well as i.i.d. random stepsizes (Thm. 11).

For cyclic, Markovian and i.i.d. stepsizes, under Gaussian data assumptions for linear regression, we also give a sharp characterization of the tail-index and provide a formula for the range of stepsizes in which SGD iterates admit a stationary distribution with an infinite variance (Lem. 9, Prop. 7, Lem. 11, Prop. 9, Lem. 7, Prop. 6 in the Appendix). We provide non-asymptotic bounds moment bounds for SGD iterates and provide non-asymptotic convergence rates to the stationary distribution in the Wasserstein metric (Thm. 16, Thm. 21, Thm. 14 in the Appendix). These results are obtained by using various technical inequalities, synchronous coupling, and spherical symmetry of Gaussian distributions and are deferred to the Appendix due to space considerations.

In Sec. 4, we compare the tail-indices among these stepsize rules theoretically for linear regression. We show that i.i.d. random stepsizes (where η_k are i.i.d. with the same distribution as η) centered around an expected value $\hat{\eta}$ and a positive range R has heavier tail compared to constant stepsize with $\hat{\eta}$ (Prop. 1) as well as cyclic stepsize centered around $\hat{\eta}$ on a uniform grid with the same range (Prop. 2). Our results show that coarser the grid for the stepsize or wider the stepsize range R, heavier the tails become in a sense that we will precise (Thm. 13, Thm. 19, Thm. 20). We prove that reducing the batch-size or increasing the dimension also leads to heavier tails, provided that the tail-index is not too small (Thm. 7, Thm. 4, Thm. 12). These results are obtained by employing delicate analysis leveraging convexity and Jensen's inequality. When the transition probability $p \in (0,1/2)$ and there are two states, we completely work out the distribution of the regeneration time and the sample path of the Markov chain till the regeneration time to show that Markovian stepsizes can achieve even heavier tail with respect to cyclic and i.i.d. stepsizes and the tail gets heavier if p gets smaller (Prop. 5). We also discuss in Appendix B.4 how our comparisons can be extended to general state spaces. Since smaller tail-indices are correlated with better generalization in deep learning practice, our results shed further light into why random and cyclic stepsizes could perform better than constant stepsize in some deep learning settings. In Sec. 5, we illustrate our theory on linear regression experiments and show through deep learning experiments that our proposed Markovian stepsizes can be a viable alternative to other standard choices in the literature, leading to the best performance in some cases.

²In Mirek (2011), it is required that the Hessians of the component functions $f(x, z_i)$ have certain orthogonality properties which does not typically hold in linear regression or more generally in statistical learning.

2 Technical Background and Literature Review

Heavy-tailed power-law distributions. A real-valued random variable X is said to be heavy-tailed if the right tail or the left tail of the distribution decays slower than any exponential distribution. A real-valued random variable X is said to have heavy right tail if $\lim_{x\to\infty} \mathbb{P}(X\geq x)e^{cx}=\infty$ for any c>0, and a real-valued random variable X is said to have heavy left tail if $\lim_{x\to\infty} \mathbb{P}(X\leq -x)e^{c|x|}=\infty$ for any c>0. Similarly, an \mathbb{R}^d -valued random vector X is said to have heavy tail if u^TX has heavy right tail for some vector $u\in\mathbb{S}^{d-1}$, where $\mathbb{S}^{d-1}:=\{u\in\mathbb{R}^d:\|u\|=1\}$ is the unit sphere in \mathbb{R}^d . Heavy tail distributions include α -stable distributions, Pareto distribution, log-normal distribution and Weilbull distribution. An important class of the heavy-tailed distributions is the distributions with power-law decay, which is the focus of our paper. That is, $\mathbb{P}(X\geq x)\sim c_0x^{-\alpha}$ as $x\to\infty$ for some $c_0>0$ and a>0, where a is known as the tail-index, which determines the tail thickness of the distribution. Similarly, the random vector X is said to have power-law decay with tail-index a if for some a>0, we have a>0.

Tail-index in SGD with constant stepsize. It is possible to show that SGD iterates are heavy-tailed with polynomially-decaying tails admitting a unique stationary distribution, when the loss is strongly convex outside a compact set (Hodgkinson & Mahoney, 2021) or when the loss has linear growth for large x (Mirek, 2011; Gürbüzbalaban et al., 2021) (see Thm. 8 in the Appendix for details), however in these results verifying the assumptions behind are highly non-trivial; and the dependence of the tail-index to the parameters of SGD such as the stepsize is not explicitly given. This motivates the study of least square problems (when f is a quadratic) where more precise characterizations of the tail-index can be obtained (see e.g. (Gürbüzbalaban et al., 2021; Raj et al., 2023a;b; Gürbüzbalaban et al., 2022)). It is also known that slow algorithms that can generalize well subject to heavier tails can be slower for optimization purposes. For example, heavier tails in the gradients and iterates can often result in slower convergence rates in the training process in different optimization settings Şimşekli et al. (2019); Wang et al. (2021), where clipping the gradients and robust versions of stochastic gradient descent have been proposed for achieving faster convergence Zhang et al. (2020a); Gorbunov et al. (2022). Therefore, we believe understanding the heavy-tailedness of the iterates can be beneficial for understanding both optimization and generalization performance of an algorithm, and least square problems serve as a fundamental case where stronger results can be obtained due to their special structure.

Consider the least squares problem $\min_{x \in \mathbb{R}^d} \frac{1}{2n} ||Ax - y||^2$, where A is an $n \times d$ matrix, with i.i.d. entries, $y \in \mathbb{R}^n$ and $x \in \mathbb{R}^d$. This problem can be written in the form of (2) as

$$F(x) = \frac{1}{n} \sum_{i=1}^{n} f_i(x), \text{ where } f_i(x) := \frac{1}{2} (a_i^T x - y_i)^2,$$
 (4)

where a_i^T is the *i*-th row of the data matrix A. Using the fact that $\nabla f_i(x) = a_i \left(a_i^T x - y_i \right)$, we can rewrite SGD iterations (3) as

$$x_{k+1} = (I - (\eta_{k+1}/b)H_{k+1})x_k + q_{k+1},$$
(5)

where $H_k := \sum_{i \in \Omega_k} a_i a_i^T$ and $q_k := \frac{\eta_k}{b} \sum_{i \in \Omega_k} y_i$ with $\Omega_k := \{b(k-1)+1, b(k-1)+2, \dots, bk\}$ and $|\Omega_k| = b$. Here, for simplicity, throughout the paper, we assume that we are in the streaming regime (also called the one-pass setting (Frostig et al., 2015; Jain et al., 2017; Gao et al., 2022)) where each sample is used once and is not recycled. We also make the following assumptions on the data throughout the paper:

- (A1) a_i 's are i.i.d. with a continuous density supported on \mathbb{R}^d with all the moments being finite.
- (A2) y_i are i.i.d. with a continuous density whose support is \mathbb{R} with all the moments finite.

Assumptions (A1) and (A2) are satisfied in a large variety of cases, for instance when a_i and y_i are Gaussian distributed. When the stepsize $\eta_k \equiv \eta$ is constant, and H_k are i.i.d., x_k converges to x_∞ , where x_∞ has a heavy tail distribution with a tail-index that can be characterized (Gürbüzbalaban et al., 2021). However, to the best of our knowledge, cyclic stepsizes or Markovian stepsizes are not studied in the literature in terms of the tail behavior that they result in the SGD iterates which will be the subject of this work. We also note that decaying stepsize rules where $\eta_k \to 0$ are also widely used and they can ensure convergence of the SGD iterates Sebbouh et al. (2021); Gower et al. (2019). However, in this case, the iterates often converge to a limit point

almost surely and therefore the stationary distribution of the iterates will typically be degenerate as a Dirac mass where characterizing the tail-index of the iterates will no longer be meaningful at stationarity. Therefore, in our analysis, we will assume that the stepsize is bounded away from zero, often lying on a finite grid.

3 Main Results

Stochastic Gradient Descent with Markovian Stepsizes. We consider Markovian stepsizes with finite state spaces. The discussions with general state spaces will be provided in Section B.4.1 in the Appendix. Let us consider the finite state space

$$\{\eta_1, \eta_2, \dots, \eta_m, \eta_{m+1}\} = \{c_1, c_2, \dots, c_{K-1}, c_K, c_{K-1}, \dots, c_2, c_1\},\tag{6}$$

where m = 2K - 2 and $(c_1, c_2, ..., c_K)$ is the stepsize grid. We assume the stepsize goes from η_1 to η_2 with probability 1 and it goes from η_K to η_{K-1} with probability 1. In between, for any i = 2, 3, ..., K - 1, K + 1, ..., m, the stepsize goes from η_i to η_{i+1} with probability p and from η_i to η_{i-1} with probability 1 - p with the understanding that $\eta_{m+1} := \eta_1$. Therefore, p = 1 reduces to the case of cyclic stepsizes. We assume c_i is not the same for every i; otherwise this setting reduces to the case of constant stepsizes.

We first observe that SGD (3) is an iterated random recursion of the form

$$x_k = \Psi_k(x_{k-1}, \eta_k), \tag{7}$$

where the map $\Psi_k : \mathbb{R}^d \times \mathbb{R}_+ \to \mathbb{R}^d$, hides the dependence on Ω_k which are random and i.i.d. and η_k are Markovian with the finite state space (6). To the best of our knowledge, there is no general stochastic linear recursion theory for Markovian coefficients, except for some special cases, e.g. with heavy-tailed coefficients (Hay et al., 2011). However, we will show that in the case of finite-state space, it is possible to use the idea of regeneration times from probability theory to analyze the iterated random recursion. The key idea is to introduce the regeneration times r_k , which are defined as $r_0 = 0$ and for any $k \geq 1$:

$$r_k := \inf \{ j > r_{k-1} : \eta_j = \eta_0 \}.$$
 (8)

That is, r_k are the random times that the stepsizes start at η_0 at k=0. It is easy to see that $\{r_k-r_{k-1}\}_{k\in\mathbb{N}}$ are i.i.d. with the same distribution as r_1 . By iterating (7), we have

$$x_{r_{k+1}} = \Psi_{k+1}^{(r)}(x_{r_k}),\tag{9}$$

with $\Psi_{k+1}^{(r)}(\cdot) := \Psi_{r_{k+1}}\left(\cdots \Psi_{r_k+2}(\Psi_{r_k+1}(\cdot,\eta_{r_k+1}),\eta_{r_k+2}),\ldots,\eta_{r_{k+1}}\right)$, where the superscript (r) refers to the random choice of stepsizes and it also happens to be the first letter of "regeneration". Since Ω_k are i.i.d. over k, by the definition of the regeneration time, it follows that $\Psi_k^{(r)}$ are i.i.d. over k. We denote that $\Psi_k^{(r)}$ has the common distribution as $\Psi^{(r)}$. If we assume that the random map $\Psi^{(r)}$ is Lipschitz on average, i.e. $\mathbb{E}[L^{(r)}] < \infty$ with $L^{(r)} := \sup_{x,y \in \mathbb{R}^d} \frac{\|\Psi^{(r)}(x) - \Psi^{(r)}(y)\|}{\|x-y\|}$, and is mean-contractive, i.e. if $\mathbb{E}\log(L^{(r)}) < 0$ then it can be shown under further technical assumptions that the distribution of the iterates converges to a unique stationary distribution x_{∞} geometrically fast (Diaconis & Freedman, 1999).

The following result can be obtained in dimension d = 1, which follows directly from Mirek (2011) by adapting it to our setting (see also Buraczewski et al. (2016)). Mirek (2011) also considers higher dimensions; but for d > 1, the assumptions required are not satisfied for quadratic losses nor for least square problems.

Theorem 1 (Adaptation of Mirek (2011)). Assume stationary solution to (12) exists, d = 1, and:

- (i) There exists a random variable $M^{(r)}$ and a random variable $B^{(r)} > 0$ such that a.s. $|\Psi^{(r)}(x) M^{(r)}x| \leq B^{(r)}$ for every x where $|\cdot|$ denotes the absolute value;
- (ii) The conditional law of $\log |M^{(r)}|$ given $M^{(r)} \neq 0$ is non-arithmetic; i.e. its support is not equal to $a\mathbb{Z}$ for any scalar a where \mathbb{Z} is the set of integers;
- (iii) There exists $\alpha^{(r)} > 0$ such that $\mathbb{E}[|M^{(r)}|^{\alpha^{(r)}}] = 1$, $\mathbb{E}[|B^{(r)}|^{\alpha^{(r)}}] < \infty$ and $\mathbb{E}[|M^{(r)}|^{\alpha^{(r)}}\log^+|M^{(r)}|] < \infty$, where $\log^+(x) := \max(\log(x), 0)$.

Then, there exists some constant $c_0^{(r)} > 0$ such that $\lim_{t \to \infty} t^{\alpha^{(r)}} \mathbb{P}(|x_{\infty}| > t) = c_0^{(r)}$.

For linear regression, $\Psi^{(r)}$ is a composition of affine maps and stays affine (see our discussion in the proof of Thm. 2); therefore Thm. 1 is applicable in dimension one. More generally, Thm. 1 can be applicable to the restricted class of smooth losses that can be non-convex on a compact while having a quadratic structure outside the compact (so that the gradient is affine up to a constant), and says that heavy tails arises in SGD in this setting but does not precise the tail-index $\alpha^{(r)}$ and this result works only in dimension d=1. This motivates the study of more structured losses in high dimensional settings where more insights can be obtained. When the objective is a quadratic, we will provide a more detailed analysis.

For Markovian stepsizes, we observe that the SGD iterates are given by (5) where (H_k, q_k) is an i.i.d. sequence and η_k is a stationary Markov chain with finite state space independent of $(H_k, q_k)_{k \in \mathbb{N}}$. Next, we will show that one can fully characterize the tail-index when the stepsizes follow a Markov chain with a finite state space using a renewal argument based on regeneration times. Let us introduce

$$h^{(r)}(s) := \lim_{k \to \infty} \left(\mathbb{E} \left\| M_k^{(r)} M_{k-1}^{(r)} \dots M_1^{(r)} \right\|^s \right)^{1/k} , \tag{10}$$

where

$$M_{k+1}^{(r)} := \left(I - (\eta_{r_{k+1}}/b)H_{r_{k+1}}\right)\left(I - (\eta_{r_{k+1}-1}/b)H_{r_{k+1}-1}\right)\cdots\left(I - (\eta_{r_{k}+1}/b)H_{r_{k}+1}\right)$$

and r_k 's are regeneration times defined in (8). We also define

$$\Pi_k^{(r)} := M_k^{(r)} M_{k-1}^{(r)} \dots M_1^{(r)},$$

and

$$\rho^{(r)} := \lim_{k \to \infty} (2k)^{-1} \log \left(\text{largest eigenvalue of } \left(\Pi_k^{(r)} \right)^T \left(\Pi_k^{(r)} \right) \right).$$

We have the following result that characterizes the tail-index for the SGD with Markovian stepsizes.

Theorem 2. Consider the SGD iterations (5) with Markovian stepsizes in a finite-state space. If $\rho^{(r)} < 0$ and there exists a unique positive $\alpha^{(r)}$ such that $h^{(r)}\left(\alpha^{(r)}\right) = 1$, then (5) admits a unique stationary solution $x_{\infty}^{(r)}$ and the SGD iterations with Markovian stepsizes converge to $x_{\infty}^{(r)}$ in distribution, where the distribution of $x_{\infty}^{(r)}$ satisfies $\lim_{t\to\infty} t^{\alpha^{(r)}} \mathbb{P}(u^T x_{\infty}^{(r)} > t) = e_{\alpha^{(r)}}(u)$, for any $u \in \mathbb{S}^{d-1}$, for some positive and continuous function $e_{\alpha^{(r)}}$ on \mathbb{S}^{d-1} .

Proof. We recall from (5) that the SGD iterates are given by $x_{k+1} = \left(I - \frac{\eta_{k+1}}{b}H_{k+1}\right)x_k + q_{k+1}$, where (H_k, q_k) is an i.i.d. sequence and η_k is a stationary Markov chain with finite state space independent of $(H_k, q_k)_{k \in \mathbb{N}}$. We recall from (8) the regeneration times r_k , such that $r_0 = 0$ and for any $k \geq 1$: $r_k := \inf\{j > r_{k-1} : \eta_j = \eta_0\}$. That is r_k are the random times that the stepsizes start at η_0 at k = 0. It is easy to see that $\{r_k - r_{k-1}\}_{k \in \mathbb{N}}$ are i.i.d. with the same distribution as r_1 . It follows that $x_{r_{k+1}} = M_{k+1}^{(r)}x_{r_k} + q_{k+1}^{(r)}$, where $M_{k+1}^{(r)}$ and $q_{k+1}^{(r)}$ are defined as:

$$M_{k+1}^{(r)} := \left(I - (\eta_{r_{k+1}}/b)H_{r_{k+1}}\right) \left(I - (\eta_{r_{k+1}-1}/b)H_{r_{k+1}-1}\right) \cdots \left(I - (\eta_{r_{k}+1}/b)H_{r_{k}+1}\right),$$

$$q_{k+1}^{(r)} := \sum_{i=r_k}^{r_{k+1}} \left(I - (\eta_{r_{k+1}}/b)H_{r_{k+1}}\right) \left(I - (\eta_{r_{k+1}-1}/b)H_{r_{k+1}-1}\right) \cdots \left(I - (\eta_{i+1}/b)H_{i+1}\right) q_i.$$

Since r_k are regeneration times, one can easily check that $\left(M_k^{(r)},q_k^{(r)}\right)$ are i.i.d. in k. The rest of the proof follows from Theorem 4.4.15 in Buraczewski et al. (2016) which goes back to Theorem 1.1 in Alsmeyer & Mentemeier (2012) and Theorem 6 in Kesten (1973). See also Goldie (1991); Buraczewski et al. (2015). The proof is complete.

Remark 1. It is possible to extend some of our results given in Thm. 2 for linear regression to problems where the loss function is a convex quadratic up to an error term outside a compact set. Smoothed Lasso problems where the penalty term is a smooth version of the ℓ_1 penalty would be an example. In this more general case, while it is not possible to provide a formula for the tail-index exactly, one can still provide lower and upper bounds on the tail-index. The details can be found in Appendix F.

In general, there is no simple explicit formula for $h^{(r)}(s)$ to evaluate $\alpha^{(r)}$. However, we can easily obtain the following bound using the sub-multiplicativity of the norm of matrix products:

$$h^{(r)}(s) \le \hat{h}^{(r)}(s) := \mathbb{E}\left[\prod_{i=1}^{r_1} \|I - (\eta_i/b)H_i\|^s\right] = \mathbb{E}\left[\prod_{i=1}^{r_1} \mathbb{E}_H\left[\|I - (\eta_i/b)H\|^s\right]\right],\tag{11}$$

where \mathbb{E}_H denotes the expectation taken over H_i , which are i.i.d. distributed as H, and which are independent of $(\eta_k)_{k\in\mathbb{N}}$, where r_1 is the regeneration time defined in (8). We define the lower bound $\hat{\alpha}^{(r)}$ for the tail-index $\alpha^{(r)}$ as the unique positive value such that $\hat{h}^{(r)}\left(\hat{\alpha}^{(r)}\right)=1$, provided that $\hat{\rho}^{(r)}:=\mathbb{E}\left[\sum_{i=1}^{r_1}\mathbb{E}_H\left[\log\left\|I-\frac{\eta_i}{b}H\right\|\right]\right]<0$. In the following, we show that the lower bound $\hat{\alpha}^{(r)}$ for the tail-index is increasing in batch-size.

Theorem 3. $\hat{\alpha}^{(r)}$ is strictly increasing in batch-size b provided that $\hat{\alpha}^{(r)} \geq 1$.

Our proof of Theorem 3 is based on the fact that the function $h^{(r)}(s)$ is strictly decreasing in b for $s \ge 1$ which follows from Jensen's inequality and convexity of the function $\|\cdot\|^s$ for $s \ge 1$. The function $\|\cdot\|^s$ is not convex for s < 1; this is the reason why the condition $\hat{\alpha}^{(r)} \ge 1$ is needed in Theorem 3 within our analysis. Note also that the tail-index $\alpha^{(r)}$ is the unique positive value such that $h^{(r)}(\alpha^{(r)}) = 1$ provided that $\rho^{(r)} < 0$. In general, there is no simple closed-form expression for $h^{(r)}(s)$ that is defined in (10).

However, when the input data a_i are Gaussian, we are able to obtain more explicit expression for $h^{(r)}(s)$.

(A3) $a_i \sim \mathcal{N}(0, \sigma^2 I_d)$ are Gaussian distributed for every i.

Under (A3), we can obtain a more explicit expression (see Lem. 11 and Lem. 12 in the Appendix) to characterize the tail-index $\alpha^{(r)}$. Under (A3), we obtain the following result that shows the tail-index $\alpha^{(r)}$ is increasing in batch-size b and decreasing in dimension d.

Theorem 4. Assume (A3) holds and $\rho^{(r)} < 0$. Then: (i) The tail-index $\alpha^{(r)}$ is strictly increasing in batch-size b provided that $\alpha^{(r)} \ge 1$; (ii) The tail-index $\alpha^{(r)}$ is strictly decreasing in dimension d.

Stochastic Gradient Descent with Cyclic Stepsizes. As a special case of the Markovian stepsizes, we consider the stochastic gradient descent method with cyclic stepsizes. More specifically, we assume that η_k takes values on a grid (c_1, c_2, \ldots, c_K) in a cyclic manner satisfying (6) and the length of the cycle is m = 2K - 2. In other words $\eta_{mk+i} = \eta_i$, $i = 1, 2, \ldots, m$, for any $k = 0, 1, 2, \ldots$ Note that we can view cyclic stepsizes as a special case of Markovian stepsizes with transition probability p = 1.

As a special case of the Markovian stepsizes, the SGD (3) can be iterated and we can consider:

$$x_{(k+1)m} = \Psi_{k+1}^{(m)}(x_{km}), \tag{12}$$

where $\Psi_{k+1}^{(m)}(\cdot) := \Psi_{(k+1)m}\left(\cdots\Psi_{km+2}(\Psi_{km+1}(\cdot,\eta_{km+1}),\eta_{km+2}),\ldots,\eta_{(k+1)m}\right)$ are i.i.d. over k. This is basically the map that corresponds to consecutive m iterations of SGD, which demonstrates an i.i.d. structure. We denote $\Psi^{(m)}$ as the common distribution of $\Psi_k^{(m)}$ where the superscript (m) highlights the dependence on the cycle length m. In this case, an analogue of Thm. 1 can be obtained in dimension one (see Thm. 15 in the Appendix); but as before in the rest of the discussion, we focus on the quadratic case to have finer results for the tail-index. We recall the SGD iterates from (5), where we consider the stepsize η_k to be deterministic and cyclic with a cycle length m. Next, let us introduce

$$h^{(m)}(s) := \lim_{k \to \infty} \left(\mathbb{E} \left\| M_k^{(m)} M_{k-1}^{(m)} \dots M_1^{(m)} \right\|^s \right)^{1/k} , \tag{13}$$

where

$$M_k^{(m)} := \left(I - (\eta_m/b)H_{km}\right)\left(I - (\eta_{m-1}/b)H_{km-1}\right)\cdots\left(I - (\eta_1/b)H_{(k-1)m+1}\right),\tag{14}$$

is the product of consecutive m iteration matrices. We also define

$$\rho^{(m)} := \lim_{k \to \infty} (2k)^{-1} \log \left(\text{largest eigenvalue of } \left(\Pi_k^{(m)} \right)^T \left(\Pi_k^{(m)} \right) \right), \quad \Pi_k^{(m)} := M_k^{(m)} M_{k-1}^{(m)} \dots M_1^{(m)}.$$

We can iterate the SGD from (5) to obtain $x_{(k+1)m} = M_{k+1}^{(m)} x_{km} + q_{k+1}^{(m)}$, where $M_{k+1}^{(m)}$ is defined in (14) and $q_{k+1}^{(m)} := \sum_{i=km+1}^{(k+1)m} \left(I - \frac{\eta_{(k+1)m}}{b} H_{(k+1)m}\right) \left(I - \frac{\eta_{(k+1)m-1}}{b} H_{(k+1)m-1}\right) \cdots \left(I - \frac{\eta_{i+1}}{b} H_{i+1}\right) q_i$. We have the following result that characterizes the tail-index.

Theorem 5. Consider the SGD iterations (5) with cyclic stepsizes $\{\eta_k\}$ where the length of the cycle is m. If $\rho^{(m)} < 0$ and there exists a unique positive $\alpha^{(m)}$ such that $h^{(m)}\left(\alpha^{(m)}\right) = 1$, then (5) admits a unique stationary solution $x_{\infty}^{(m)}$ and the SGD iterations with cyclic stepsizes converge to $x_{\infty}^{(m)}$ in distribution, where the distribution of $x_{\infty}^{(m)}$ satisfies $\lim_{t\to\infty} t^{\alpha^{(m)}} \mathbb{P}(u^T x_{\infty}^{(m)} > t) = e_{\alpha^{(m)}}(u)$, for any $u \in \mathbb{S}^{d-1}$, for some positive and continuous function $e_{\alpha^{(m)}}$ on \mathbb{S}^{d-1} .

Proof. This follows immediately from Theorem 2, by noting that Markovian stepsizes reduce to the cyclic stepsizes in the special case when p = 1.

Determining the exact value of the tail-index $\alpha^{(m)}$ for the stationary distribution $x_{\infty}^{(m)}$ seems to be a hard problem; nevertheless, we can characterize a lower bound for the tail-index to control how heavy tailed SGD iterates can be by following a similar approach to our discussions for the Markovian stepsizes. We start by noticing that $h^{(m)}(s) = 1$ if and only if $\left(h^{(m)}(s)\right)^{1/m} = 1$. In general, there is no simple explicit formula for $h^{(m)}(s)$. However, we have the following bound due to the sub-multiplicativity of the norm of matrix products:

$$\left(h^{(m)}(s)\right)^{1/m} \le \hat{h}^{(m)}(s) := \left(\prod_{i=1}^{m} \mathbb{E}\left[\left\|I - \frac{\eta_i}{h}H\right\|^s\right]\right)^{1/m}.$$

Let $\hat{\alpha}^{(m)}$ be the unique positive value such that $\hat{h}^{(m)}\left(\hat{\alpha}^{(m)}\right)=1$ provided that $\hat{\rho}^{(m)}:=\sum_{i=1}^m \mathbb{E}\left[\log\left\|I-\frac{\eta_i}{b}H\right\|\right]<0$. This provides a lower bound for the tail-index $\alpha^{(m)}$. Next, we show that the lower bound $\hat{\alpha}^{(m)}$ for tail-index is increasing in batch-size. We next state analogues of Thm. 3 and Thm. 4 in the cyclic stepsize setting, the proofs are similar, with the only difference that regeneration times (the time it takes to revisit a particular stepsize) are random for Markovian stepsizes, whereas they are deterministic for cyclic stepsizes. The proofs are given in the appendix for the sake of completeness.

Theorem 6. $\hat{\alpha}^{(m)}$ is strictly increasing in batch-size b provided that $\hat{\alpha}^{(m)} \geq 1$.

Under (A3), we can get a more explicit formula for $h^{(m)}(s)$ and $\rho^{(m)}$ (see Lem. 9, Lem. 10 in the Appendix) and hence can obtain further properties of the tail-index $\alpha^{(m)}$. Under (A3), we obtain the monotonic dependence of the tail-index $\alpha^{(m)}$ on the batch-size b and the dimension d.

Theorem 7. Assume (A3) holds and $\rho^{(m)} < 0$. Then: (i) The tail-index $\alpha^{(m)}$ is strictly increasing in batch-size b provided $\alpha^{(m)} \geq 1$. (ii) The tail-index $\alpha^{(m)}$ is strictly decreasing in dimension d.

4 Comparisons of Tail-Indices

In this section, we compare the tail-indices of SGD with constant, i.i.d., cyclic and Markovian stepsizes. The i.i.d. stepsizes can be considered as a special case of the Markovian stepsizes and in Sec. B.2 in the Appendix, we study the SGD with i.i.d. stepsizes in detail. Under Assumption (A3), we compare the tail-index α of the SGD with i.i.d. stepsizes (where $\eta_k = \eta$ has the same distribution for every k) with the SGD with constant stepsize (where stepsize is fixed at $\mathbb{E}[\eta]$).

Proposition 1. Assume (A3) holds and $\rho < 0$. Then the tail-index α with i.i.d. stepsize is strictly less than the tail-index α_c with constant stepsize $\mathbb{E}[\eta]$ provided $\alpha \geq 1$.

In Prop. 1, we showed that the tail-index α is strictly less than the tail-index α_c with constant stepsize $\mathbb{E}[\eta]$. Under (A3), we can also compare the tail-index $\alpha^{(m)}$ of the SGD with cyclic stepsizes and the tail-index α of the SGD with i.i.d. uniformly distributed stepsizes such that $\mathbb{P}(\eta = \eta_i) = \frac{1}{m}$, for any $1 \leq i \leq m$. Then, we have the following result which says i.i.d. stepsizes have heavier tail.

Proposition 2. Assume (A3) holds. The tail-index α for the SGD with i.i.d. stepsizes such that $\mathbb{P}(\eta = \eta_i) = \frac{1}{m}$ for any $1 \leq i \leq m$ is smaller than the tail-index $\alpha^{(m)}$ for SGD with cyclic stepsizes.

Next, we compare the the tail-index $\alpha^{(m)}$ with cyclic stepsizes and the tail-index α_c with constant stepsize $\frac{1}{m}\sum_{i=1}^{m}\eta_i$. When the batch-size is not too large relative to the dimension (i.e. when $d \geq b+3$), we can show that cyclic stepsizes lead to heavier tails under (A3). The proof is based on exploiting log-convexity properties of the $h^{(m)}(\cdot)$ function when the batch-size is in this regime.

Proposition 3. Assume (A3) holds and $d \ge b+3$. Then the tail-index $\alpha^{(m)}$ with cyclic stepsizes is strictly smaller than the tail-index α_c with constant stepsize $\frac{1}{m} \sum_{i=1}^{m} \eta_i$ provided that η_i 's are sufficiently small.

In general, for SGD with Markovian stepsizes, the regeneration time is hard to analyze. Next, we consider the simplest example of a Markov chain, i.e., a homogeneous Markov chain with two-state space $\{\eta_l, \eta_u\}$ such that $\mathbb{P}(\eta_1 = \eta_u | \eta_0 = \eta_l) = p$ and $\mathbb{P}(\eta_1 = \eta_l | \eta_0 = \eta_u) = p$. This Markov chain exhibits a unique stationary distribution $\mathbb{P}(\eta_0 = \eta_\ell) = \mathbb{P}(\eta_0 = \eta_u) = \frac{1}{2}$. We notice that the special case p = 1 reduces to the cyclic stepsizes. Indeed, we have the following monotonicity result of the tail-index depending on the parameter p.

Proposition 4. Consider the two-state Markov chain, i.e. $\mathbb{P}(\eta_1 = \eta_u | \eta_0 = \eta_l) = p$ and $\mathbb{P}(\eta_1 = \eta_l | \eta_0 = \eta_u) = p$ and assume that $p \in \mathcal{P}$, where

$$\mathcal{P} := \left\{ p \in [0, 1] : (1 - p) \max \left(\mathbb{E}_H \left[\left\| \left(I - \frac{\eta_l}{b} H \right) e_1 \right\|^{\alpha^{(r)}} \right], \mathbb{E}_H \left[\left\| \left(I - \frac{\eta_u}{b} H \right) e_1 \right\|^{\alpha^{(r)}} \right] \right) < 1 \right\}. \tag{15}$$

Then, the tail-index $\alpha^{(r)}$ is increasing in $p \in \mathcal{P}$. In particular, $\alpha^{(r)} \leq \alpha^{(m)}$.

Prop. 4 shows that Markovian stepsizes lead to heavier tails than cyclic stepsizes. In Prop. 2, we showed that SGD with i.i.d. stepsizes lead to heavier tail than the SGD with cyclic stepsizes, which has heavier tail than the SGD with constant stepsizes (Prop. 3). The next result states that Markovian stepsizes may lead to heavier tails than i.i.d. stepsizes depending on whether p is greater or less than $\frac{1}{2}$.

Proposition 5. Under the setting of Propositions 3 and 4, we have $\alpha < \alpha^{(r)} < \alpha^{(m)} < \alpha_c$ for any $\frac{1}{2} and we have <math>\alpha^{(r)} < \alpha < \alpha^{(m)} < \alpha_c$ for any $p < \frac{1}{2}$, where α_c , α , $\alpha^{(m)}$, $\alpha^{(r)}$ denote the tail-index for SGD with constant, i.i.d., cyclic and Markovian stepsizes respectively.

5 Numerical Experiments

In this section, we present the numerical experiments including the tail-index estimation of linear regression using uniform stepsize and Markovian stepsize and the performance of uniform, Markovian, cyclic and constant stepsize on deep learning settings.

Linear regression (least squares). In the following experiments, we investigate the relationship between the tail-index and the stepsize choice. We consider the following model: $w \sim \mathcal{N}\left(0, \sigma^2 I\right)$, $x_i \sim \mathcal{N}\left(0, \sigma_x^2 I\right)$, and $y_i|w, x_i \sim \mathcal{N}\left(x_i^T w, \sigma_y^2\right)$, where $w, x_i \in \mathbb{R}^d$, $y_i \in \mathbb{R}$ for $i=1,\ldots,n$, and $\sigma, \sigma_x, \sigma_y > 0$. In the experiments, we set d=100, take $\sigma=3, \sigma_x=1, \sigma_y=3$, and generate $\{x_i, y_i\}_{i=1}^n$ by simulating the statistical model. To estimate the stationary measure, we iterate SGD for 1000 iterations and we repeat this for 10000 runs. At each run, we take the average of the last 500 SGD iterates; in the Appendix (Cor. 1, 2 and 3) we argue that the average follows an α -stable distribution under some assumptions. This enables us to use advanced estimators (Mohammadi et al., 2015) specific to α -stable distributions. For constant stepsize schedules, we set the stepsize to be constant $\hat{\eta}$ during the training process. For i.i.d. uniformly distributed stepsize, cyclic stepsize, and Markovian stepsize, the interval of stepsize is set as $[\hat{\eta} - R, \hat{\eta} + R]$.

To compare different stepsize (learning rate) schedules, we calculate the tail-index for the linear regression experiment in Fig. 1(a). In this experiment, we set batch-size 10 for all stepsize schedules, R=0.05 and K=10 for uniform, cyclic, and Markovian stepsize schedules. For Markovian stepsize, we set p=0.6. We can conclude from the figure that the tail-index of all these stepsize schedules will decrease when the mean of stepsize $\hat{\eta}$ increases, meanwhile the tail-index of SGD with i.i.d. uniformly distributed stepsize is smaller than the tail-index of cyclic stepsize schedule, which validate our Prop. 2. We can also observe that the tail-index of Markovian stepsize is smaller than the cyclic stepsize schedule, which is predicted by our Prop. 5.

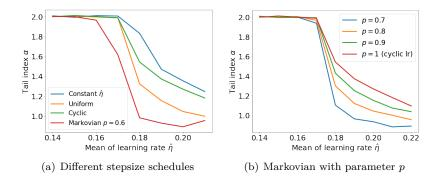


Figure 1: Center of the stepsize interval $(\hat{\eta})$ vs. tail-index for linear regression. (Left panel) Comparison of constant, uniform, cyclic and Markovian stepsizes with p=0.6 with batch-size b=10, and the stepsize grid parameters R=0.05 and K=10. (Right panel) Comparison of Markovian stepsizes with different transition probabilities p when the mean of the learning rate $\hat{\eta}$ is varied, with batch-size b=10, R=0.05.

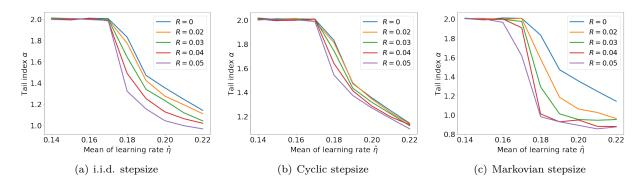


Figure 2: Tail-index corresponding to different range values (R) as a function of the mean stepsize $\hat{\eta}$ for linear regression, for i.i.d. random stepsizes (left panel), for cyclic stepsize (middle panel) and for Markovian stepsizes with p = 0.6 (right panel). We fix K = 10 and vary δ from 0 to 0.05.

In the next sets of experiments, we will investigate the influence of different values of parameters on the tail-index for different stepsize schedules. In the first experiment, we test different transition probability p for Markovian stepsize. The result is shown in Fig. 1(b), where the values of p is varied from 0.6 to 1 where we set batch-size b=10, R=0.05. When p=1, the Markovian stepsize schedule will degenerate to cyclic stepsize. We observe that with a smaller p value, the tail-index of Markovian stepsize will become smaller. This result validates our Prop. 4. In another experiment, we test different range R values for i.i.d. uniformly distributed, cyclic and Markovian stepsize schedules where we set the batch-size b=10 and p=0.6 for Markovian stepsize. To vary $R=(K-1)\delta/2$, we keep K=10 as a constant and vary δ from 0 to 0.05. As shown in Fig. 2, the tail-index of all schedules will decrease when the range R increases. These results validate our Thm. 19 and Thm. 13 in the Appendix. Finally, in Fig. 3, we test different batch-size values from 5 to 15 where we set range R=0.05 and for Markovian stepsize p=0.6. We observe that the tail-index of every stepsize schedule is strictly increasing in batch-size, which is consistent with our theory (Thm. 7, 4 and Thm. 12 in the Appendix).

Deep Learning. In our second set of experiments, we investigate the performance of uniform stepsize, Markovian stepsize, cyclic stepsize, and constant stepsize beyond the linear regression setting. Here we consider the 3-layer fully connected network with the cross entropy loss on the MNIST dataset. We train the models using SGD with batch-size b=20. Similar to the linear regression setting, we test different stepsizes centered at $\hat{\eta}$ where we vary $\hat{\eta}$ while keeping the range of stepsize fixed with R=0.05 and K=100 for cyclic and Markovian stepsize schedules. We display the results of the deep learning experiment in Table 1. Following the literature (Chen et al., 2018), we measure generalization in terms of the difference between the

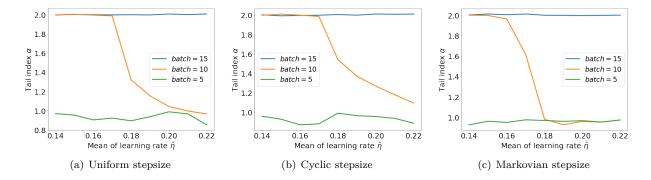


Figure 3: Tail-index of batch-size value for linear regression for uniform stepsize (left panel), cyclic stepsize (middle panel) and Markovian stepsize with p = 0.6 (right panel). We test different batch-size values $b \in \{5, 10, 15\}$ with range parameter R = 0.05 and K = 10.

training and test loss; the smaller difference is the better generalization. As an alternative but correlated metric, we also consider the difference between test and training accuracy for quantifying the generalization performance. For different center stepsize $\hat{\eta}$, we can observe that uniform, cyclic, and Markovian stepsize schedules lead to a smaller tail-index compared to the constant stepsize. While the tail-index and heavy tail are well correlated according to existing theoretical and numerical results (Şimşekli et al., 2020; Barsbey et al., 2021; Raj et al., 2023a;b; Gürbüzbalaban et al., 2021), the relationship is not a perfect straight line. For example, we can see that for $\hat{\eta}=0.06$ case, the smallest tail-index does not lead to the better generalization power in the sense of smaller error difference and accuracy difference. But for all the other cases where $\hat{\eta}=0.08, 0.09$, Markovian stepsize schedule with p=0.5 has both the smallest tail-index and best generalization performance.

As a larger-scale deep learning experiment, we next consider the VGG-11 architecture that has 8 convolutional layers and 3 fully-connected layers and we use the CIFAR10 dataset. For the stepsize grid parameters, we use R=0.03 and K=100 and take batchsize b=25. We use SGD for training and compare different stepsize schedules in Table 2 for different choices of the mean stepsize $\hat{\eta}$, similarly to the previous experiment. We observe that i.i.d. stepsize has the heaviest tails (with the lowest tail index) in all cases, and the constant stepsize has the lightest tails (with the highest tail index) whereas the cyclic and Markovian stepsizes are in between except when $\hat{\eta}=0.12$. As a general trend, these results are roughly inline with our results given in Prop. 5 that compares the tails of different stepsizes schedules under some assumptions. In Figure 2, we also see that the heaviest tails led to the best generalization in terms of accuracy, except for the $\hat{\eta}=0.11$ case. It would be interesting to investigate how the tails are related to generalization and optimization performance further as a part of future work.

To summarize, our results suggest that good performance associated to cyclic, randomized and Markovian stepsize can be due to the incurrence of heavier tails compared to constant stepsize in the deep learning settings. While deep learning setting is significantly more complicated than the linear regression setting we considered in our theoretical results, our results offer theoretical support into why alternative stepsizes (randomized, cyclic) can be successful and offers new Markovian stepsize rules that can perform better in some cases.

6 Conclusion

In this work, we proposed Markovian stepsizes which recovers uniformly random, cyclic and constant stepsizes as special cases. We developed proof techniques where we show that uniformly random, cyclic and Markovian stepsizes can lead to heavier tails in the distribution of SGD iterates. Since smaller tail-indices are correlated with better generalization in deep learning practice, our results shed further light into why random and cyclic stepsizes can perform better than constant stepsize in deep learning. We also showed that our proposed

Schedule	$\hat{\eta}$	Train Err	Test Err	Error diff	Train Acc	Test Acc	Acc diff	Tail-index
Constant	0.06	3.81E-07	0.0055	5.54E-03	100%	98.39%	1.61%	1.95
Uniform		1.70E-07	0.0067	6.69E-03	100%	98.38%	1.62%	1.93
Cyclic		3.27E-07	0.0065	6.50E-03	100%	98.33%	1.67%	1.98
Markovian $p=0.6$		2.97E-07	0.0062	6.16E-03	100%	98.36%	1.64%	1.90
Markovian $p=0.5$		2.79E-07	0.0068	6.84E-03	100%	98.34%	1.66%	1.90
Constant	0.08	0.00194	0.0332	3.13E-02	99.55%	97.64%	1.91%	1.95
Uniform		0.00221	0.0346	3.24E-02	99.59%	97.63%	1.96%	1.94
Cyclic		0.01490	0.0346	1.97E-02	94.99%	93.17%	1.82%	1.78
Markovian p=0.6		0.00055	0.0198	1.93E-02	99.76%	97.80%	1.96%	1.89
Markovian $p=0.5$		2.10E-07	0.0071	7.14E-03	100%	98.35%	1.65%	1.69
Constant	0.09	0.00154	0.0366	3.50E-02	99.61%	97.71%	1.90%	1.85
Uniform		0.00208	0.0283	2.62E-02	99.49%	97.48%	2.01%	1.77
Cyclic		0.00294	0.0316	2.87E-02	99.18%	97.22%	1.96%	1.62
Markovian p=0.6		0.00433	0.0266	2.22E-02	99.04%	97.05%	1.99%	1.69
Markovian $p=0.5$		0.00168	0.0217	2.00E-02	99.38%	97.52%	1.86%	1.51

Table 1: 3-layer fully connected network on the MNIST dataset. We vary the mean of the stepsize $\hat{\eta}$ and compare the stepsize schedules, where in the third to nineth columns we report the training error, test error, difference between the test and training errors, training accuracy, test accuracy, difference between the test and training accuracy and the tail-index respectively.

Schedule	$\hat{\eta}$	Train Err	Test Err	Error diff	Train Acc	Test Acc	Acc diff	Tail-index
Constant	0.10	3.49E-08	0.012	1.18E-02	1	85.15%	14.85%	1.83
Uniform		3.38E-08	0.011	1.15E-02	1	85.19%	14.81%	1.80
Cyclic		3.81E-08	0.011	1.14E-02	1	84.69%	15.31%	1.82
Markovian $p=0.7$		2.81E-08	0.012	1.18E-02	1	85.05%	14.95%	1.83
Constant	0.11	5.59E-08	0.011	1.14E-02	1	85.21%	$\boxed{14.79\%}$	1.84
Uniform		3.39E-08	0.012	1.20E-02	1	84.77%	15.23%	1.79
Cyclic		2.74E-08	0.012	1.17E-02	1	84.91%	15.09%	1.82
Markovian $p=0.7$		3.24E-08	0.012	1.16E-02	1	85.13%	14.87%	1.79
Constant	0.12	3.99E-08	0.012	1.18E-02	1	85.33%	14.67%	1.80
Uniform		6.85E-08	0.012	1.21E-02	1	85.41%	14.59%	1.76
Cyclic		4.25E-08	0.012	1.16E-02	1	85.15%	14.85%	1.80
Markovian $p=0.7$		3.02E-08	0.013	1.29E-02	1	84.57%	15.43%	1.81

Table 2: VGG11 network on the CIFAR10 dataset. We vary the mean of the stepsize $\hat{\eta}$ and compare the stepsize schedules, where in the third to nineth columns we report the training error, test error, difference between the test and training errors, training accuracy, test accuracy, difference between the test and training accuracy and the tail-index respectively.

Markovian stepsizes can be a viable alternative to other standard choices in the literature, leading to the best performance in some cases.

Acknowledgments

Mert Gürbüzbalaban and Yuanhan Hu acknowledge Rutgers Business School for creating a supportive research atmosphere, most of this work was completed when Yuanhan Hu was a Ph.D. student at the Rutgers Business School. Mert Gürbüzbalaban and Yuanhan Hu's research are supported in part by the grants Office of Naval Research Award Number N00014-21-1-2244, National Science Foundation (NSF) CCF-1814888, NSF DMS-2053485. Umut Şimşekli's research is supported by the French government under management of Agence Nationale de la Recherche as part of the "Investissements d'avenir" program, reference ANR-19-P3IA-0001 (PRAIRIE 3IA Institute) and the European Research Council Starting Grant DYNASTY -101039676. Lingjiong Zhu is grateful to the partial support from a Simons Foundation Collaboration Grant and the grant NSF DMS-2053454 from the National Science Foundation.

References

- Gerold Alsmeyer and Sebastian Mentemeier. Tail behaviour of stationary solutions of random difference equations: the case of regular matrices. *Journal of Difference Equations and Applications*, 18(8):1305–1332, 2012.
- Basel Alyafi, Fakrul Islam Tushar, and Zafar Toshpulatov. Cyclical learning rates for training neural networks with unbalanced data sets. *Jmd in medical image analysis and applicationspattern recognition module*, 2018.
- Melih Barsbey, Milad Sefidgaran, Murat A Erdogdu, Gael Richard, and Umut Simsekli. Heavy tails in SGD and compressibility of overparametrized neural networks. In *Advances in Neural Information Processing Systems*, volume 34, pp. 29364–29378, 2021.
- Heiko Bauke. Parameter estimation for power-law distributions by maximum likelihood methods. *The European Physical Journal B*, 58(2):167–173, 2007.
- Léon Bottou. Large-scale machine learning with stochastic gradient descent. In *Proceedings of COMP-STAT'2010: 19th International Conference on Computational Statistics, Paris France, August 22-27, 2010 Keynote, Invited and Contributed Papers*, pp. 177–186. Springer, 2010.
- Léon Bottou. Stochastic gradient descent tricks. In Neural Networks: Tricks of the Trade: Second Edition, pp. 421–436. Springer, 2012.
- Léon Bottou, Frank E Curtis, and Jorge Nocedal. Optimization methods for large-scale machine learning. SIAM Review, 60(2):223–311, 2018.
- Dariusz Buraczewski, Ewa Damek, Yves Guivarc'h, and Sebastian Mentemeier. On multidimensional Mandelbrot cascades. *Journal of Difference Equations and Applications*, 20(11):1523–1567, 2014.
- Dariusz Buraczewski, Ewa Damek, and Tomasz Przebinda. On the rate of convergence in the Kesten renewal theorem. *Electronic Journal of Probability*, 20(22):1–35, 2015.
- Dariusz Buraczewski, Ewa Damek, and Thomas Mikosch. Stochastic Models with Power-Law Tails. Springer, 2016.
- Yuansi Chen, Chi Jin, and Bin Yu. Stability and convergence trade-off of iterative optimization algorithms. arXiv preprint arXiv:1804.01619, 2018.
- Aaron Clauset, Cosma Rohilla Shalizi, and Mark EJ Newman. Power-law distributions in empirical data. SIAM Review, 51(4):661–703, 2009.
- Persi Diaconis and David Freedman. Iterated random functions. SIAM Review, 41(1):45-76, 1999.

- Roy Frostig, Rong Ge, Sham M Kakade, and Aaron Sidford. Competing with the empirical risk minimizer in a single pass. In *Conference on Learning Theory*, pp. 728–763, 2015.
- Xuefeng Gao, Mert Gürbüzbalaban, and Lingjiong Zhu. Global convergence of stochastic gradient Hamiltonian Monte Carlo for nonconvex stochastic optimization: Nonasymptotic performance bounds and momentum-based acceleration. *Operations Research*, 70(5):2931–2947, 2022.
- Charles M Goldie. Implicit renewal theory and tails of solutions of random equations. *Annals of Applied Probability*, 1(1):126–166, 1991.
- Michel L Goldstein, Steven A Morris, and Gary G Yen. Problems with fitting to the power-law distribution. The European Physical Journal B-Condensed Matter and Complex Systems, 41(2):255–258, 2004.
- Eduard Gorbunov, Marina Danilova, David Dobre, Pavel Dvurechenskii, Alexander Gasnikov, and Gauthier Gidel. Clipped stochastic methods for variational inequalities with heavy-tailed noise. In *Advances in Neural Information Processing Systems*, volume 35, pp. 31319–31332, 2022.
- Robert Mansel Gower, Nicolas Loizou, Xun Qian, Alibek Sailanbayev, Egor Shulgin, and Peter Richtárik. SGD: General analysis and improved rates. In *International Conference on Machine Learning*, pp. 5200–5209. PMLR, 2019.
- Ralf Gulde, Marc Tuscher, Akos Csiszar, Oliver Riedel, and Alexander Verl. Deep reinforcement learning using cyclical learning rates. In 2020 Third International Conference on Artificial Intelligence for Industries (AI4I), pp. 32–35. IEEE, 2020.
- Mert Gürbüzbalaban, Umut Şimşekli, and Lingjiong Zhu. The heavy-tail phenomenon in SGD. In *International Conference on Machine Learning*, 2021.
- Mert Gürbüzbalaban, Yuanhan Hu, Umut Şimşekli, Kun Yuan, and Lingjiong Zhu. Heavy-tail phenomenon in decentralized SGD. arXiv preprint arXiv:2205.06689, 2022.
- Moritz Hardt, Ben Recht, and Yoram Singer. Train faster, generalize better: Stability of stochastic gradient descent. In *International Conference on Machine Learning*, pp. 1225–1234. PMLR, 2016.
- Hamed Haselimashhadi. A unified class of penalties with the capability of producing a differentiable alternative to ℓ_1 norm penalty. Communications in Statistics Theory and Methods, 48(22):5530–5545, 2019.
- Diana Hay, Reza Rastegar, and Alexander Roitershtein. Multivariate linear recursions with Markov-dependent coefficients. *Journal of Multivariate Analysis*, 102(3):521–527, 2011.
- Liam Hodgkinson and Michael W Mahoney. Multiplicative noise and heavy tails in stochastic optimization. In *International Conference on Machine Learning*, 2021.
- Gao Huang, Yixuan Li, Geoff Pleiss, Zhuang Liu, John E. Hopcroft, and Kilian Q. Weinberger. Snapshot ensembles: Train 1, get M for free. In *International Conference on Learning Representations*, 2017.
- Prateek Jain, Sham M Kakade, Rahul Kidambi, Praneeth Netrapalli, and Aaron Sidford. Accelerating stochastic gradient descent. In *Proc. STAT*, volume 1050, pp. 26, 2017.
- Zdeněk Kalousek. Steepest descent method with random step lengths. Foundations of Computational Mathematics, 17:359–422, 2017.
- Nitish Shirish Keskar and Richard Socher. Improving generalization performance by switching from Adam to SGD. arXiv preprint arXiv:1712.07628, 2017.
- Harry Kesten. Random difference equations and renewal theory for products of random matrices. *Acta Mathematica*, 131:207–248, 1973.
- Jack Kiefer and Jacob Wolfowitz. Stochastic estimation of the maximum of a regression function. *The Annals of Mathematical Statistics*, 23(3):462–466, 1952.

- Yunwen Lei and Yiming Ying. Fine-grained analysis of stability and generalization for stochastic gradient descent. In *International Conference on Machine Learning*, pp. 5809–5819. PMLR, 2020.
- Junhong Lin, Raffaello Camoriano, and Lorenzo Rosasco. Generalization properties and implicit regularization for multiple passes SGM. In *International Conference on Machine Learning*, pp. 2340–2348. PMLR, 2016.
- Mariusz Mirek. Heavy tail phenomenon and convergence to stable laws for iterated Lipschitz maps. *Probability Theory and Related Fields*, 151(3-4):705–734, 2011.
- Mohammadi, Adel Mohammadpour, and Hiroaki Ogata. On estimating the tail index and the spectral measure of multivariate α -stable distributions. *Metrika*, 78(5):549–561, 2015.
- Daniele Musso. Stochastic gradient descent with random learning rate. arXiv preprint arXiv:2003.06926, 2020.
- Anant Raj, Melih Barsbey, Mert Gürbüzbalaban, Lingjiong Zhu, and Umut Şimşekli. Algorithmic stability of heavy-tailed stochastic gradient descent on least squares. In *International Conference on Algorithmic Learning Theory*, 2023a.
- Anant Raj, Lingjiong Zhu, Mert Gürbüzbalaban, and Umut Şimşekli. Algorithmic stability of heavy-tailed SGD with general loss functions. In *International Conference on Machine Learning*, 2023b.
- Herbert Robbins and Sutton Monro. A stochastic approximation method. The Annals of Mathematical Statistics, 22(3):400–407, 1951.
- Othmane Sebbouh, Robert M Gower, and Aaron Defazio. Almost sure convergence rates for stochastic gradient descent and stochastic heavy ball. In *Conference on Learning Theory*, pp. 3935–3971. PMLR, 2021.
- Umut Şimşekli, Ozan Sener, George Deligiannidis, and Murat A Erdogdu. Hausdorff dimension, heavy tails, and generalization in neural networks. In *Advances in Neural Information Processing Systems*, volume 33, pp. 5138–5151, 2020.
- Umut Şimşekli, Mert Gürbüzbalaban, Thanh Huy Nguyen, Gaël Richard, and Levent Sagun. On the heavy-tailed theory of stochastic gradient descent for deep neural networks. arXiv preprint arXiv:1912.00018, 2019
- Leslie N. Smith. No more pesky learning rate guessing games. arXiv:1506.01186v2, 2015.
- Leslie N. Smith. Cyclical learning rates for training neural networks. In 2017 IEEE Winter Conference on Applications of Computer Vision (WACV), pp. 464–472, 2017.
- Leslie N Smith and Nicholay Topin. Exploring loss function topology with cyclical learning rates. arXiv preprint arXiv:1702.04283, 2017.
- Cédric Villani. Optimal Transport: Old and New. Springer, Berlin, 2009.
- Hongjian Wang, Mert Gurbuzbalaban, Lingjiong Zhu, Umut Simsekli, and Murat A Erdogdu. Convergence rates of stochastic gradient descent under infinite noise variance. In Advances in Neural Information Processing Systems, volume 34, pp. 18866–18877, 2021.
- Weixuan Wang, Choon Meng Lee, Jianfeng Liu, Talha Colakoglu, and Wei Peng. An empirical study of cyclical learning rate on neural machine translation. *Natural Language Engineering*, 29(2):316–336, 2023.
- Jingzhao Zhang, Tianxing He, Suvrit Sra, and Ali Jadbabaie. Why gradient clipping accelerates training: A theoretical justification for adaptivity. In *International Conference on Learning Representations*, 2020a.
- Ruqi Zhang, Chunyuan Li, Jianyi Zhang, Changyou Chen, and Andrew Gordon Wilson. Cyclical stochasitc gradient MCMC for Bayesian deep learning. In *International Conference on Learning Representations*, 2020b.

A Technical Background

Wasserstein metric. For any $p \geq 1$, define $\mathcal{P}_p(\mathbb{R}^d)$ as the space consisting of all the Borel probability measures ν on \mathbb{R}^d with the finite p-th moment (based on the Euclidean norm). For any two Borel probability measures $\nu_1, \nu_2 \in \mathcal{P}_p(\mathbb{R}^d)$, we define the standard p-Wasserstein metric as (Villani, 2009):

$$\mathcal{W}_p(\nu_1, \nu_2) := \left(\inf \mathbb{E} \left[\|Z_1 - Z_2\|^p \right] \right)^{1/p},$$

where the infimum is taken over all joint distributions of the random variables Z_1, Z_2 with marginal distributions ν_1, ν_2 .

B Technical Results

B.1 Stochastic Gradient Descent with Constant Stepsizes

In this section, let us recall some technical results from Gürbüzbalaban et al. (2021) for the SGD with constant stepsizes. When the stepsizes $\eta_k \equiv \eta$ are constant, the SGD iterates are given by

$$x_{k+1} = x_k - \eta \tilde{\nabla} f_{k+1} (x_k) , \qquad (16)$$

where $\eta > 0$ is the stepsize and $\tilde{\nabla} f_k(x) := \frac{1}{b} \sum_{i \in \Omega_k} \nabla f_i(x)$. We first observe that SGD (16) is an iterated random recursion of the form

$$x_k = \Psi(x_{k-1}, \Omega_k), \tag{17}$$

where the map $\Psi: \mathbb{R}^d \times \mathcal{S} \to \mathbb{R}^d$, \mathcal{S} denotes the set of all subsets of $\{1,2,\ldots,n\}$ and Ω_k is random and i.i.d. If we write $\Psi_{\Omega}(x) = \Psi(x,\Omega)$ for simplicity where Ω has the same distribution as Ω_k , and assume that the random map Ψ_{Ω} is Lipschitz on average, i.e. $\mathbb{E}[L_{\Omega}] < \infty$ with $L_{\Omega} := \sup_{x,y \in \mathbb{R}^d} \frac{\|\Psi_{\Omega}(x) - \Psi_{\Omega,\eta}(y)\|}{\|x-y\|}$, and is mean-contractive, i.e. if $\mathbb{E}\log(L_{\Omega}) < 0$ then it can be shown under further technical assumptions that the distribution of the iterates converges to a unique stationary distribution x_{∞} geometrically fast (Diaconis & Freedman, 1999). We recall the following result from Gürbüzbalaban et al. (2021) that characterize the tail-index for x_{∞} .

Theorem 8 (Theorem 1 in Gürbüzbalaban et al. (2021), see also Mirek (2011)). Assume stationary solution to $x_k = \Psi_{\Omega_k}(x_{k-1})$ exists and:

- (i) There exists a random matrix $M(\Omega)$ and a random variable $B(\Omega) > 0$ such that for a.e. Ω , $|\Psi_{\Omega}(x) M(\Omega)x| \leq B(\Omega)$ for every x;
- (ii) The conditional law of $\log |M(\Omega)|$ given $M(\Omega) \neq 0$ is non-arithmetic; i.e. its support is not equal to $a\mathbb{Z}$ for any scalar a where \mathbb{Z} is the set of integers.
- (iii) There exists $\alpha_c > 0$ such that $\mathbb{E}|M(\Omega)|^{\alpha_c} = 1$, $\mathbb{E}|B(\Omega)|^{\alpha_c} < \infty$ and

$$\mathbb{E}[|M(\Omega)|^{\alpha_c}\log^+|M(\Omega)|] < \infty,$$

where $\log^+(x) := \max(\log(x), 0)$.

Then, it holds that $\lim_{t\to\infty} t^{\alpha_c} \mathbb{P}(|x_{\infty}| > t) = c_{0,c}$ for some constant $c_{0,c} > 0$.

When the objective is quadratic, it is possible to characterize the tail-index α_c in a more explicit way and also go beyond the one-dimensional case. For the quadratic objective, we can rewrite SGD iterations (16) as

$$x_{k+1} = (I - (\eta/b)H_{k+1})x_k + q_{k+1}, \tag{18}$$

where $H_k := \sum_{i \in \Omega_k} a_i a_i^T$ and $q_k := \frac{\eta}{b} \sum_{i \in \Omega_k} y_i$. Let us introduce

$$h_c(s) := \lim_{k \to \infty} \left(\mathbb{E} \| M_k M_{k-1} \dots M_1 \|^s \right)^{1/k} ,$$
 (19)

where $M_k := I - \frac{\eta}{b} H_k$, which arises in stochastic matrix recursions (see e.g. Buraczewski et al. (2014)) where $\|\cdot\|$ denotes the matrix 2-norm (i.e. largest singular value of a matrix). Since $\mathbb{E}\|M_k\|^s < \infty$ for all k and s > 0, we have $h_c(s) < \infty$. Let us also define

$$\rho_c := \lim_{k \to \infty} (2k)^{-1} \log \left(\text{largest eigenvalue of } \Pi_k^T \Pi_k \right) , \tag{20}$$

where $\Pi_k := M_k M_{k-1} \dots M_1$. In (20), the quantity ρ_c is called the top Lyapunov exponent of the stochastic recursion (5). Furthermore, if ρ_c exists and is negative, it can be shown that a stationary distribution of the recursion (5) exists. Indeed, we have the following result from Gürbüzbalaban et al. (2021) that characterizes the tail-index for the stationary distribution.

Theorem 9 (Theorem 2 in Gürbüzbalaban et al. (2021)). Consider the SGD iterations (5). If $\rho_c < 0$ and there exists a unique positive α_c such that $h_c(\alpha_c) = 1$, where h_c and ρ_c are defined in (19) and (20), then (5) admits a unique stationary solution x_{∞} and the SGD iterations converge to x_{∞} in distribution, where the distribution of x_{∞} satisfies

$$\lim_{t \to \infty} t^{\alpha_c} \mathbb{P}\left(u^T x_{\infty} > t\right) = e_{\alpha_c}(u), \quad u \in \mathbb{S}^{d-1}, \tag{21}$$

for some positive and continuous function e_{α} on \mathbb{S}^{d-1} .

In general, the tail-index α_c does not have a simple formula since $h_c(s)$ function lacks a simple expression. A lower bound $\hat{\alpha}_c \leq \alpha_c$ holds where $\hat{\alpha}_c$ is the unique positive solution to $\hat{h}_c(\hat{\alpha}_c) = 1$, where $\hat{h}_c(s) := \mathbb{E}\left[\left\|I - \frac{\eta}{b}H_1\right\|^s\right]$, provided that $\hat{\rho}_c := \mathbb{E}\log\left\|I - \frac{\eta}{b}H_1\right\| < 0$.

B.2 Stochastic Gradient Descent with i.i.d. Stepsizes

In this section, we consider the stochastic gradient descent method with i.i.d. stepsizes. We first observe that SGD (3) is an iterated random recursion of the form

$$x_k = \Psi(x_{k-1}, \Omega_k, \eta_k), \tag{22}$$

where the map $\Psi: \mathbb{R}^d \times \mathcal{S} \times \mathbb{R}_+ \to \mathbb{R}^d$, \mathcal{S} denotes the set of all subsets of $\{1, 2, \dots, n\}$ and Ω_k is random and i.i.d. When the stepsize η_k are i.i.d., if we write $\Psi_{\Omega,\eta}(x) = \Psi(x,\Omega,\eta)$ for simplicity where (Ω,η) has the same distribution as (Ω_k,η_k) , and assume that the random map $\Psi_{\Omega,\eta}$ is Lipschitz on average, i.e. $\mathbb{E}[L_{\Omega,\eta}] < \infty$ with $L_{\Omega,\eta} := \sup_{x,y \in \mathbb{R}^d} \frac{\|\Psi_{\Omega,\eta}(x) - \Psi_{\Omega,\eta}(y)\|}{\|x-y\|}$, and is mean-contractive, i.e. if $\mathbb{E}\log(L_{\Omega,\eta}) < 0$ then it can be shown under further technical assumptions that the distribution of the iterates converges to a unique stationary distribution x_{∞} geometrically fast (Diaconis & Freedman, 1999). We have the following result that characterizes the tail-index under such assumptions for dimension d=1, which can be derived from Mirek (2011) by adapting it to our setting (see also Buraczewski et al. (2016).

Theorem 10 (Adaptation of Mirek (2011)). Assume stationary solution to

$$x_k = \Psi_{\Omega_k, \eta_k}(x_{k-1})$$

exists and: (i) There exists a random matrix $M(\Omega, \eta)$ and a random variable $B(\Omega, \eta) > 0$ such that for a.e. $\Omega, \eta, |\Psi_{\Omega,\eta}(x) - M(\Omega, \eta)x| \leq B(\Omega, \eta)$ for every x; (ii) The conditional law of $\log |M(\Omega, \eta)|$ given $M(\Omega, \eta) \neq 0$ is non-arithmetic; i.e. its support is not equal to a \mathbb{Z} for any scalar a where \mathbb{Z} is the set of integers. (iii) There exists $\alpha > 0$ such that $\mathbb{E}|M(\Omega, \eta)|^{\alpha} = 1$, $\mathbb{E}|B(\Omega, \eta)|^{\alpha} < \infty$ and $\mathbb{E}[|M(\Omega, \eta)|^{\alpha} \log^{+}|M(\Omega, \eta)|] < \infty$, where $\log^{+}(x) := \max(\log(x), 0)$. Then, it holds that $\lim_{t \to \infty} t^{\alpha} \mathbb{P}(|x_{\infty}| > t) = c_{0}$ for some constant $c_{0} > 0$.

Theorem 10 shows that heavy tails arises for general losses that has an almost linear growth outside compact sets, however it does not characterize how the tail-index α depends on the stepsize, furthermore it is highly non-trivial how to verify its assumptions in general. Also, it works only in the one dimensional setting; Mirek (2011) studies more general d but requires the matrices $M(\Omega, \eta)$ form an orthogonal group which is not satisfied by SGD in general. This motivates us to study more structured losses in high dimensional settings where more insights can be obtained. We next study quadratic f which corresponds to linear regression to obtain finer characterizations. In this case, we have the iterates:

$$x_{k+1} = \left(I - \frac{\eta_{k+1}}{b} H_{k+1}\right) x_k + q_{k+1} \,, \tag{23}$$

where $H_k := \sum_{i \in \Omega_k} a_i a_i^T$ are i.i.d. Hessian matrices and $q_k := \frac{\eta_k}{b} \sum_{i \in \Omega_k} y_i$, and η_k are i.i.d. with a distribution supported on an interval $[\eta_l, \eta_u]$, where $\eta_u > \eta_l > 0$. Under some mild conditions, by following the same arguments as in Gürbüzbalaban et al. (2021), x_k converges to x_∞ in distribution, where x_∞ exhibits the heavy-tail behavior with the tail-index α which is the unique positive value such that $h(\alpha) = 1$, where

$$h(s) := \lim_{k \to \infty} \left(\mathbb{E} \| M_k M_{k-1} \dots M_1 \|^s \right)^{1/k}, \tag{24}$$

provided that

$$\rho := \lim_{k \to \infty} (2k)^{-1} \log \left(\text{largest eigenvalue of } \Pi_k^T \Pi_k \right) < 0, \tag{25}$$

where $\Pi_k := M_k M_{k-1} \dots M_1$.

Similar to the SGD with constant stepsize case (Theorem 9), we have the following result that states that the iterations converge to a stationary distribution with heavy tails.

Theorem 11. Consider the SGD iterations with i.i.d. stepsizes (23). If $\rho < 0$ and there exists a unique positive α such that $h(\alpha) = 1$, where h and ρ are defined in (24)-(25), then (23) admits a unique stationary solution x_{∞} and the SGD iterations with cyclic stepsizes converge to x_{∞} in distribution, where the distribution of x_{∞} satisfies

$$\lim_{t \to \infty} t^{\alpha} \mathbb{P}\left(u^T x_{\infty} > t\right) = e_{\alpha}(u), \quad u \in \mathbb{S}^{d-1}, \tag{26}$$

for some positive and continuous function e_{α} on \mathbb{S}^{d-1} .

Theorem 11 says the tail-index α is the unique positive value such that $h(\alpha) = 1$ provided that $\rho < 0$. However, the expressions of h(s) and ρ are not very explicit. Under Assumption (A3), we can simplify the expressions for h(s) and ρ (see Lem. 7 and Lem. 8 in the Appendix). Moreover, under Assumption (A3), we have the following result which characterizes the dependence of the tail-index α on the batch-size and the dimension.

Theorem 12. Assume (A3) holds and $\rho < 0$. Then we have: (i) the tail-index α is strictly increasing in batch-size b provided $\alpha \ge 1$. (ii) The tail-index α is strictly decreasing in dimension d.

In Theorem 12, we showed that that smaller batch-sizes lead to (smaller tail-index) heavier tail provided that $\alpha \geq 1$ and higher dimension leads to (smaller tail-index) heavier tail. On the other hand, it is also natural to conjecture that the tail-index gets smaller if the distribution of η is more spread out. The formalize our intuition, we assume that the stepsize is uniformly distributed with mean $\bar{\eta}$ and range R, i.e. the stepsize is uniformly distributed on the interval $(\bar{\eta} - R, \bar{\eta} + R)$. Next, we show that the tail-index decreases as the range R increases provided the tail-index α is greater than 1.

Theorem 13. Assume (A3) holds and $\rho < 0$. Assume η is uniformly distributed on $(\bar{\eta} - R, \bar{\eta} + R)$. Then, the tail-index α is decreasing in the range R provided that $\alpha \geq 1$.

Under Assumption (A3), our next result characterizes the tail-index α depending on the choice of the batchsize b, the variance σ^2 , which determines the curvature around the minimum and the stepsize; in particular we provide critical threshold such that the stationary distribution will become heavy tailed with an infinite variance.

Proposition 6. Assume (A3) holds. Define

$$c := 1 - 2\mathbb{E}[\eta]\sigma^2 + \frac{\mathbb{E}[\eta^2]\sigma^4}{b}(d+b+1). \tag{27}$$

The following holds: (i) There exists $\delta > 0$ such that for any $1 < c < 1 + \delta$, tail-index $0 < \alpha < 2$. (ii) If c = 1, tail-index $\alpha = 2$. (iii) If c < 1, then tail-index $\alpha > 2$.

Theorem 11 is of asymptotic nature which characterizes the stationary distribution x_{∞} of SGD iterations with a tail-index α . Next, we provide non-asymptotic moment bounds for x_k at each k-th iterate for p such that h(p) < 1.

Lemma 1. Assume (A3) holds.

(i) For any $p \leq 1$ and h(p) < 1,

$$\mathbb{E}||x_k||^p \le (h(p))^k \mathbb{E}||x_0||^p + \frac{1 - (h(p))^k}{1 - h(p)} \mathbb{E}||q_1||^p.$$
(28)

(ii) For any p > 1, $\epsilon > 0$ and $(1 + \epsilon)h(p) < 1$,

$$\mathbb{E}\|x_k\|^p \le ((1+\epsilon)h(p))^k \mathbb{E}\|x_0\|^p + \frac{1 - ((1+\epsilon)h(p))^k}{1 - (1+\epsilon)h(p)} \frac{(1+\epsilon)^{\frac{p}{p-1}} - (1+\epsilon)}{\left((1+\epsilon)^{\frac{1}{p-1}} - 1\right)^p} \mathbb{E}\|q_1\|^p.$$
 (29)

Next, we will study the speed of convergence of the k-th iterate x_k to its stationary distribution x_{∞} in the Wasserstein metric \mathcal{W}_p for any p such that h(p) < 1.

Theorem 14. Assume (A3) holds. Let ν_k , ν_∞ denote the probability laws of x_k and x_∞ respectively. Then

$$\mathcal{W}_p(\nu_k, \nu_\infty) \le (h(p))^{k/p} \, \mathcal{W}_p(\nu_0, \nu_\infty), \tag{30}$$

for any $p \ge 1$ and h(p) < 1, where the convergence rate $(h(p))^{1/p} \in (0,1)$.

When the tail-index $\alpha > 2$, by Lemma 1, the second moments of the iterates x_k are finite, in which case central limit theorem (CLT) says that if the cumulative sum of the iterates $S_K := \sum_{k=1}^K x_k$ is scaled properly, the resulting distribution is Gaussian. In the case where $\alpha < 2$, the variance of the iterates is not finite; however in this case, we derive the following generalized CLT (GCLT) which says if the iterates are properly scaled, the limit will be an α -stable distribution. This is stated in a more precise manner as follows.

Corollary 1. Assume (A3) holds and the conditions of Theorem 11 are satisfied. Then, we have the following:

- (i) If $\alpha \in (0,1) \cup (1,2)$, then there is a sequence $d_K = d_K(\alpha)$ and a function $C_\alpha : \mathbb{S}^{d-1} \to \mathbb{C}$ such that as $K \to \infty$ the random variables $K^{-\frac{1}{\alpha}}(S_K d_K)$ converge in law to the α -stable random variable with characteristic function $\Upsilon_\alpha(tv) = \exp(t^\alpha C_\alpha(v))$, for t > 0 and $v \in \mathbb{S}^{d-1}$.
- (ii) If $\alpha = 1$, then there are functions $\xi, \tau : (0, \infty) \to \mathbb{R}$ and $C_1 : \mathbb{S}^{d-1} \to \mathbb{C}$ such that as $K \to \infty$ the random variables $K^{-1}S_K K\xi(K^{-1})$ converge in law to the random variable with characteristic function $\Upsilon_1(tv) = \exp(tC_1(v) + it\langle v, \tau(t)\rangle)$, for t > 0 and $v \in \mathbb{S}^{d-1}$.
- (iii) If $\alpha = 2$, then there is a sequence $d_K = d_K(2)$ and a function $C_2 : \mathbb{S}^{d-1} \mapsto \mathbb{R}$ such that as $K \to \infty$ the random variables $(K \log K)^{-\frac{1}{2}} (S_K d_K)$ converge in law to the random variable with characteristic function $\Upsilon_2(tv) = \exp(t^2 C_2(v))$, for t > 0 and $v \in \mathbb{S}^{d-1}$.
- (iv) If $\alpha \in (0,1)$, then $d_K = 0$, and if $\alpha \in (1,2]$, then $d_K = K\bar{x}$, where $\bar{x} = \int_{\mathbb{R}^d} x \nu_{\infty}(dx)$.

In addition to its evident theoretical interest, Corollary 1 has also an important practical implication: estimating the tail-index of a generic heavy-tailed distribution is a challenging problem (see e.g. Clauset et al. (2009); Goldstein et al. (2004); Bauke (2007)); however, for the specific case of α -stable distributions, accurate and computationally efficient estimators, which do not require the knowledge of the functions C_{α} , τ , ξ , have been proposed (Mohammadi et al., 2015). Thanks to Corollary 1, we will be able to use such estimators in our numerical experiments in Section 5.

B.3 Technical Results for SGD with Cyclic Stepsizes

In this section, we provide some additional technical results for SGD with cyclic stepsizes.

If we assume that the random map $\Psi^{(m)}$ is Lipschitz on average, i.e. $\mathbb{E}\left[L^{(m)}\right] < \infty$ with $L^{(m)} := \sup_{x,y \in \mathbb{R}^d} \frac{\|\Psi^{(m)}(x) - \Psi^{(m)}(y)\|}{\|x-y\|}$, and is mean-contractive, i.e. if $\mathbb{E}\log\left(L^{(m)}\right) < 0$ then it can be shown under further technical assumptions that the iterates converges to a unique stationary distribution x_{∞} geometrically fast (Diaconis & Freedman, 1999).

First, we have the following analogue of Theorem 1 which is a special case of Theorem 1.

Theorem 15 (Adaptation of Mirek (2011)). Assume stationary solution to (12) exists and: (i) There exists a random variable $M^{(m)}$ and a random variable $B^{(m)} > 0$ such that a.s. $|\Psi^{(m)}(x) - M^{(m)}x| \leq B^{(m)}$ for every x; (ii) The conditional law of $\log |M^{(m)}|$ given $M^{(m)} \neq 0$ is non-arithmetic; i.e. its support is not equal to $a\mathbb{Z}$ for any scalar a where \mathbb{Z} is the set of integers. (iii) There exists $\alpha^{(m)} > 0$ such that $\mathbb{E}[|M^{(m)}|^{\alpha^{(m)}}] = 1$, $\mathbb{E}[|B^{(m)}|^{\alpha^{(m)}}] < \infty$ and $\mathbb{E}[|M^{(m)}|^{\alpha^{(m)}}\log^+|M^{(m)}|] < \infty$, where $\log^+(x) := \max(\log(x), 0)$. Then there exists some constant $c_0^{(m)} > 0$ such that $\lim_{t\to\infty} t^{\alpha^{(m)}} \mathbb{P}(|x_\infty| > t) = c_0^{(m)}$.

Next, we consider the setting of the linear regression. We can iterate the SGD from (5) to obtain $x_{(k+1)m} = M_{k+1}^{(m)} x_{km} + q_{k+1}^{(m)}$, where $M_{k+1}^{(m)}$ is defined in (14) and $q_{k+1}^{(m)} := \sum_{i=km+1}^{(k+1)m} \left(I - \frac{\eta_{(k+1)m}}{b} H_{(k+1)m}\right) \left(I - \frac{\eta_{(k+1)m-1}}{b} H_{(k+1)m-1}\right) \cdots \left(I - \frac{\eta_{i+1}}{b} H_{i+1}\right) q_i$. We showed in Theorem 5 that x_{∞} has heavy tails with a tail-index $\alpha^{(m)}$ and further properties of the tail-index $\alpha^{(m)}$ were obtained under Assumption (A3) in Theorem 7.

Under Assumption (A3), our next result characterizes the tail-index $\alpha^{(m)}$ depending on the choice of the batch-size b, the variance σ^2 , which determines the curvature around the minimum and the stepsize; in particular we provide critical threshold such that the stationary distribution will become heavy tailed with an infinite variance.

Proposition 7. Assume (A3) holds. Define

$$c^{(m)} := \prod_{i=1}^{m} \left(1 - 2\eta_i \sigma^2 + \frac{\eta_i^2 \sigma^4}{b} (d+b+1) \right).$$
 (31)

The following holds: (i) There exists $\delta > 0$ such that for any $1 < c^{(m)} < 1 + \delta$, tail-index $0 < \alpha^{(m)} < 2$. (ii) If $c^{(m)} = 1$, tail-index $\alpha^{(m)} = 2$. (iii) If $c^{(m)} < 1$, then tail-index $\alpha^{(m)} > 2$.

In Section 3, Theorem 5 is of asymptotic nature which characterizes the stationary distribution x_{∞} of SGD iterations with a tail-index $\alpha^{(m)}$. Next, we provide non-asymptotic moment bounds for x_{mk} at each mk-th iterate for p such that $h^{(m)}(p) < 1$.

Lemma 2. Assume (A3) holds.

(i) For any $p \le 1$ and $h^{(m)}(p) < 1$,

$$\mathbb{E}\|x_{mk}\|^p \le \left(h^{(m)}(p)\right)^k \mathbb{E}\|x_0\|^p + \frac{1 - (h^{(m)}(p))^k}{1 - h^{(m)}(p)} \mathbb{E}\left\|q_1^{(m)}\right\|^p. \tag{32}$$

(ii) For any p > 1, $\epsilon > 0$ and $(1 + \epsilon)h^{(m)}(p) < 1$,

$$\mathbb{E}\|x_{mk}\|^{p} \leq \left((1+\epsilon)h^{(m)}(p)\right)^{k} \mathbb{E}\|x_{0}\|^{p} + \frac{1 - ((1+\epsilon)h^{(m)}(p))^{k}}{1 - (1+\epsilon)h^{(m)}(p)} \frac{(1+\epsilon)^{\frac{p}{p-1}} - (1+\epsilon)}{\left((1+\epsilon)^{\frac{1}{p-1}} - 1\right)^{p}} \mathbb{E}\|q_{1}^{(m)}\|^{p}.$$
(33)

Next, we will study the speed of convergence of the mk-th iterate x_{mk} to its stationary distribution x_{∞} in the Wasserstein metric \mathcal{W}_p for any p such that $h^{(m)}(p) < 1$.

Theorem 16. Assume (A3) holds. Let ν_{mk} , ν_{∞} denote the probability laws of x_{mk} and x_{∞} respectively. Then

$$\mathcal{W}_p(\nu_{mk}, \nu_{\infty}) \le \left(h^{(m)}(p)\right)^{k/p} \mathcal{W}_p(\nu_0, \nu_{\infty}), \tag{34}$$

for any $p \ge 1$ and $h^{(m)}(p) < 1$, where the convergence rate $(h^{(m)}(p))^{1/p} \in (0,1)$.

Similar as in Corollary 1, we have the following generalized CLT (GCLT) result for $S_K^{(m)} := \sum_{k=1}^K x_{mk}$ when it is scaled properly so that the limit will be an alpha-stable distribution.

Corollary 2. Assume (A3) holds and the conditions of Theorem 5 are satisfied. Then, we have the following:

- (i) If $\alpha^{(m)} \in (0,1) \cup (1,2)$, then there is a sequence $d_K = d_K(\alpha^{(m)})$ and a function $C_{\alpha^{(m)}} : \mathbb{S}^{d-1} \mapsto \mathbb{C}$ such that as $K \to \infty$ the random variables $K^{-\frac{1}{\alpha^{(m)}}}\left(S_K^{(m)} d_K\right)$ converge in law to the $\alpha^{(m)}$ -stable random variable with characteristic function $\Upsilon_{\alpha^{(m)}}(tv) = \exp(t^{\alpha^{(m)}}C_{\alpha^{(m)}}(v))$, for t > 0 and $v \in \mathbb{S}^{d-1}$.
- (ii) If $\alpha^{(m)} = 1$, then there are functions $\xi, \tau : (0, \infty) \to \mathbb{R}$ and $C_1 : \mathbb{S}^{d-1} \to \mathbb{C}$ such that as $K \to \infty$ the random variables $K^{-1}S_K^{(m)} K\xi(K^{-1})$ converge in law to the random variable with characteristic function $\Upsilon_1(tv) = \exp(tC_1(v) + it\langle v, \tau(t)\rangle)$, for t > 0 and $v \in \mathbb{S}^{d-1}$.
- (iii) If $\alpha^{(m)} = 2$, then there is a sequence $d_K = d_K(2)$ and a function $C_2 : \mathbb{S}^{d-1} \to \mathbb{R}$ such that as $K \to \infty$ the random variables $(K \log K)^{-\frac{1}{2}} \left(S_K^{(m)} d_K \right)$ converge in law to the random variable with characteristic function $\Upsilon_2(tv) = \exp\left(t^2 C_2(v)\right)$, for t > 0 and $v \in \mathbb{S}^{d-1}$.
- (iv) If $\alpha^{(m)} \in (0,1)$, then $d_K = 0$, and if $\alpha^{(m)} \in (1,2]$, then $d_K = K\bar{x}$, where $\bar{x} = \int_{\mathbb{R}^d} x \nu_{\infty}(dx)$.

For the specific case of α -stable distributions, accurate and computationally efficient estimators, which do not require the knowledge of the functions C_{α} , τ , ξ , have been proposed (Mohammadi et al., 2015). Thanks to Corollary 2, we will be able to use such estimators in our numerical experiments in Section 5.

B.4 Technical Results for SGD with Markovian Stepsizes

In this section, we provide some additional technical results for SGD with Markovian stepsizes. In Section 3, we restricted our discussions to the finite state space. In the following section, we provide some technical results for the general state space.

B.4.1 Markovian Stepsizes with General State Space

When the objective is quadratic, we recall that the iterates of the SGD are given by:

$$x_{k+1} = M_{k+1}x_k + q_{k+1}. (35)$$

In this case, $M_k = I - \frac{\eta_k}{b} H_k$, where η_k is a stationary Markov chain with a common distribution η supported on an interval $[\eta_l, \eta_u]$, where $\eta_u > \eta_l > 0$, and H_k are i.i.d. Hessian matrices.

To the best of our knowledge, there is no general stochastic linear recursion theory for Markovian coefficients, except for some special cases, e.g. with heavy-tail coefficient (Hay et al., 2011). Nevertheless, using a direct approach, we can obtain a lower bound for the tail-index for the limit of the SGD with Markovian stepsizes as follows. Since η_k is stationary and H_k are i.i.d., M_k is stationary, we have:

$$h^{(r)}(s) \le \hat{h}^{(g)}(s) := \mathbb{E}\left[\|M_1\|^s\right] = \mathbb{E}\left[\|I - \frac{\eta_1}{b}H_1\|^s\right], \quad \text{for any } s \ge 0,$$
 (36)

where $\hat{h}^{(g)}(s)$ is an upper bound on $h^{(r)}(s)$ (defined in (10)) and we also define

$$\hat{\rho}^{(g)} := \mathbb{E}\left[\log \|M_1\|\right] = \mathbb{E}\left[\log \left\|I - \frac{\eta_1}{b}H_1\right\|\right]. \tag{37}$$

While having a grasp of the exact value of the tail-index for the stationary distribution of x_{∞} is difficult when the stepsizes are Markovian, in the next result, based on a technical lemma (Lem. 3 in the Appendix) for the moment bounds for x_k , we can characterize a lower bound $\hat{\alpha}^{(g)}$ for the tail-index to control how heavy tailed SGD iterates can be, in the sense that we have $\mathbb{P}(\|x_{\infty}\| > t) < C_p/t^p$ for some constant C_p as long as $p < \hat{\alpha}^{(g)}$.

Proposition 8. Let $\hat{\alpha}^{(g)}$ be the unique positive value such that $\hat{h}^{(g)}(\hat{\alpha}^{(g)}) = 1$, provided that $\hat{\rho}^{(g)} < 0$, where $\hat{h}^{(g)}$ and $\hat{\rho}^{(g)}$ are defined in (36)-(37). Then, for any $p \leq 1$ and $\hat{h}^{(g)}(p) < 1$,

$$\mathbb{P}(\|x_{\infty}\| \ge t) \le \frac{1}{1 - \hat{h}^{(g)}(p)} \frac{\mathbb{E}\|q_1\|^p}{t^p}, \quad \text{for any } t > 0,$$
 (38)

and for any p > 1, $\epsilon > 0$ and $(1 + \epsilon)\hat{h}^{(g)}(p) < 1$,

$$\mathbb{P}(\|x_{\infty}\| \ge t) \le \frac{1}{1 - (1 + \epsilon)\hat{h}^{(g)}(p)} \frac{(1 + \epsilon)^{\frac{p}{p-1}} - (1 + \epsilon)}{\left((1 + \epsilon)^{\frac{1}{p-1}} - 1\right)^p} \frac{\mathbb{E}\|q_1\|^p}{t^p}, \quad \text{for any } t > 0,$$
(39)

Next, in the following result, we discuss how the tail-index (lower bound) estimate $\hat{\alpha}^{(g)}$ depends on the batch-size and how it compares with the tail-index (lower bound) estimate $\hat{\alpha}_c$ with constant stepsize $\mathbb{E}[\eta]$.

Theorem 17. (i) The lower bound for the tail-index $\hat{\alpha}^{(g)}$ is strictly increasing in batch-size b provided that $\hat{\alpha}^{(g)} \geq 1$. (ii) The lower bound for the tail-index $\hat{\alpha}^{(g)}$ is strictly less than the lower bound for the tail-index $\hat{\alpha}_c$ with constant stepsize $\mathbb{E}[\eta]$ provided that $\hat{\alpha}^{(g)} > 1$.

Under Assumption (A3), our next result characterizes the tail-index $\alpha^{(r)}$ depending on the choice of the batch-size b, the variance σ^2 , which determines the curvature around the minimum and the stepsize; in particular we provide critical threshold such that the stationary distribution will become heavy tailed with an infinite variance.

Proposition 9. Assume (A3) holds. Define

$$c^{(r)} := \mathbb{E}\left[\prod_{i=1}^{r_1} \left(1 - 2\eta_i \sigma^2 + \frac{\eta_i^2 \sigma^4}{b} (d+b+1)\right)\right]. \tag{40}$$

The following holds: (i) There exists $\delta > 0$ such that for any $1 < c^{(r)} < 1 + \delta$, tail-index $0 < \alpha^{(r)} < 2$. (ii) If $c^{(r)} = 1$, tail-index $\alpha^{(r)} = 2$. (iii) If $c^{(r)} < 1$, then tail-index $\alpha^{(r)} > 2$.

In Section 3, Theorem 2 is of asymptotic nature which characterizes the stationary distribution x_{∞} of SGD iterations with a tail-index $\alpha^{(r)}$. Next, we provide non-asymptotic moment bounds for the finite iterates when $\hat{h}^{(g)}(p) < 1$, where we recall that the definition of $\hat{h}^{(g)}(s)$ from (36).

Lemma 3. (i) For any p < 1 and $\hat{h}^{(g)}(p) < 1$,

$$\mathbb{E}\|x_k\|^p \le \left(\hat{h}^{(g)}(p)\right)^k \mathbb{E}\|x_0\|^p + \frac{1 - (\hat{h}^{(g)}(p))^k}{1 - \hat{h}^{(g)}(p)} \mathbb{E}\|q_1\|^p. \tag{41}$$

(ii) For any p > 1, $\epsilon > 0$ and $(1 + \epsilon)\hat{h}^{(g)}(p) < 1$,

$$\mathbb{E}\|x_k\|^p \le \left((1+\epsilon)\hat{h}^{(g)}(p) \right)^k \mathbb{E}\|x_0\|^p + \frac{1 - ((1+\epsilon)\hat{h}^{(g)}(p))^k}{1 - (1+\epsilon)\hat{h}^{(g)}(p)} \frac{(1+\epsilon)^{\frac{p}{p-1}} - (1+\epsilon)}{\left((1+\epsilon)^{\frac{1}{p-1}} - 1 \right)^p} \mathbb{E}\|q_1\|^p. \tag{42}$$

Next, we provide the convergence rate to the stationary distribution in p-Wasserstein distance provided that $\hat{h}^{(g)}(p) < 1$.

Theorem 18. Let ν_k , ν_{∞} denote the probability laws of x_k and x_{∞} respectively. Then

$$\mathcal{W}_p(\nu_k, \nu_\infty) \le \left(\hat{h}^{(g)}(p)\right)^{k/p} \mathcal{W}_p(\nu_0, \nu_\infty),\tag{43}$$

for any $p \ge 1$ and $\hat{h}^{(g)}(p) < 1$, where the convergence rate $(\hat{h}^{(g)}(p))^{1/p} \in (0,1)$.

B.4.2 Markovian Stepsizes with Finite State Space

In this section, we provide additional technical results for SGD with Markovian stepsizes with finite state space. It is natural to conjecture that the tail-index gets smaller if the distribution of η is more spread out. The formalize our intuition, we assume that the stepsize is uniformly distributed with mean $\bar{\eta}$. Without loss

of generality, we assume that K is an odd number, and the stepsizes are equally spaced with distance $\delta > 0$ in the sense that the state space of the stepsizes is given by

$$\{\bar{\eta}, \bar{\eta} \pm \delta, \bar{\eta} \pm 2\delta, \dots, \bar{\eta} \pm (K-1)\delta/2\}.$$
 (44)

Then, the range of the stepsizes is $(K-1)\delta$, which increases as either δ or K increases. The stationary distribution of the simple random walk is uniform on the set (44). The following result shows that if the range of stepsizes increases, the tails gets heavier in the sense that tails admit a smaller lower bound $\hat{\alpha}^{(g)}$, which is the unique positive value such that $\hat{h}^{(g)}(\hat{\alpha}^{(g)}) = 1$, where $\hat{h}^{(g)}(s) := \mathbb{E}[\|M_1\|^s] = \mathbb{E}[\|I - \frac{\eta_1}{b}H_1\|^s]$ (see Prop. 8 in the Appendix for detailed discussions).

Theorem 19. Assume the stationary distribution of the Markovian stepsizes is uniform on the set (44). Then, the lower bound for the tail-index $\hat{\alpha}^{(g)}$ is decreasing in the range, i.e. decreasing in δ and K, provided that $\hat{\alpha}^{(g)} > 1$.

Next, we assume that the range $\frac{K-1}{2}\delta=R$ is fixed, so that given K, we have $\delta=\frac{2R}{K-1}$. For simplicity, we assume that $K=2^n+1$ for some $n\in\mathbb{N}$ such that the state space of the stepsizes is:

$$\left\{\bar{\eta}, \bar{\eta} \pm \left(R2^{-(n-1)}\right), \bar{\eta} \pm 2\left(R2^{-(n-1)}\right), \dots, \bar{\eta} \pm 2^{n-1}\left(R2^{-(n-1)}\right)\right\}.$$
 (45)

Note that the larger the value of $K = 2^n + 1$, the finer the grid for stepsizes is. We are interested in studying how the lower bound for the tail-index $\hat{\alpha}^{(g)}$ depends on $K = 2^n + 1$. We have the following result that shows that the lower bound for the tail-index $\hat{\alpha}^{(g)}$ is increasing in the $K = 2^n + 1$.

Theorem 20. Assume the stationary distribution of the Markovian stepsizes is uniform on the set (45). Then, $\hat{\alpha}^{(g)}$ is increasing in the $K = 2^n + 1$ provided that $\hat{\alpha}^{(g)} > 1$.

This result shows that the finer the grid for stepsizes is, the larger the lower bound for the tail-index so that the tail gets lighter, that is, the lower bound on the tail gets lighter. In Theorem 20, if we write $\hat{\alpha}_n^{(g)} := \hat{\alpha}^{(g)}$ to emphasize the dependence on n, then we showed that $\hat{\alpha}_n^{(g)}$ is increasing in $n \in \mathbb{N}$. However, we also showed in Theorem 17 that for any $n \in \mathbb{N}$, $\hat{\alpha}_n^{(g)}$ is less than the lower bound $\hat{\alpha}_c$ for the tail-index for the SGD with the constant stepsize $\bar{\eta}$.

The following result shows that Markovian stepsizes in fact can lead to heavier tails (in the sense of lower bound for the tail-index $\hat{\alpha}^{(g)}$ values) compared to cyclic stepsizes.

Proposition 10. Assume the stationary distribution of the Markovian stepsizes is uniform on the set (6). Then, the lower bound for the tail-index $\hat{\alpha}^{(g)}$ is strictly less than the lower bound for the tail-index $\hat{\alpha}^{(m)}$ for the SGD with cyclic stepsizes.

Theorem 2 in the main text is of asymptotic nature which characterizes the stationary distribution x_{∞} of SGD iterations with a tail-index $\alpha^{(r)}$. Next, we provide non-asymptotic moment bounds for x_{r_k} at each r_k -th iterate, and also for the limit x_{∞} .

Lemma 4. Assume (A3) holds.

(i) For any $p \le 1$ and $h^{(r)}(p) < 1$,

$$\mathbb{E}\|x_{r_k}\|^p \le \left(h^{(r)}(p)\right)^k \mathbb{E}\|x_0\|^p + \frac{1 - (h^{(r)}(p))^k}{1 - h^{(r)}(p)} \mathbb{E}\left\|q_1^{(r)}\right\|^p. \tag{46}$$

(ii) For any p > 1, $\epsilon > 0$ and $(1 + \epsilon)h^{(r)}(p) < 1$,

$$\mathbb{E}\|x_{r_k}\|^p \le \left((1+\epsilon)h^{(r)}(p) \right)^k \mathbb{E}\|x_0\|^p + \frac{1 - ((1+\epsilon)h^{(r)}(p))^k}{1 - (1+\epsilon)h^{(r)}(p)} \frac{(1+\epsilon)^{\frac{p}{p-1}} - (1+\epsilon)}{\left((1+\epsilon)^{\frac{1}{p-1}} - 1 \right)^p} \mathbb{E}\left\|q_1^{(r)}\right\|^p. \tag{47}$$

Next, we will study the speed of convergence of the SGD to its stationary distribution x_{∞} in the Wasserstein metric W_p for any p such that $h^{(r)}(p) < 1$.

Theorem 21. Assume (A3) holds. Let ν_{r_k} , ν_{∞} denote the probability laws of x_{r_k} and x_{∞} respectively. Then

$$\mathcal{W}_p(\nu_{r_k}, \nu_{\infty}) \le \left(h^{(r)}(p)\right)^{k/p} \mathcal{W}_p(\nu_0, \nu_{\infty}), \tag{48}$$

for any $p \ge 1$ and $h^{(r)}(p) < 1$, where the convergence rate $(h^{(r)}(p))^{1/p} \in (0,1)$.

Similar as in Corollary 1, we have the following generalized CLT (GCLT) result for $S_K^{(r)} := \sum_{k=1}^K x_{r_k}$ when it is scaled properly so that the limit will be an alpha-stable distribution.

Corollary 3. Assume (A3) holds and the conditions of Theorem 5 are satisfied. Then, we have the following:

- (i) If $\alpha^{(r)} \in (0,1) \cup (1,2)$, then there is a sequence $d_K = d_K(\alpha^{(r)})$ and a function $C_{\alpha^{(r)}} : \mathbb{S}^{d-1} \mapsto \mathbb{C}$ such that as $K \to \infty$ the random variables $K^{-\frac{1}{\alpha^{(r)}}}\left(S_K^{(r)} d_K\right)$ converge in law to the $\alpha^{(r)}$ -stable random variable with characteristic function $\Upsilon_{\alpha^{(r)}}(tv) = \exp(t^{\alpha^{(r)}}C_{\alpha^{(r)}}(v))$, for t > 0 and $v \in \mathbb{S}^{d-1}$.
- (ii) If $\alpha^{(r)} = 1$, then there are functions $\xi, \tau : (0, \infty) \to \mathbb{R}$ and $C_1 : \mathbb{S}^{d-1} \to \mathbb{C}$ such that as $K \to \infty$ the random variables $K^{-1}S_K^{(r)} K\xi(K^{-1})$ converge in law to the random variable with characteristic function $\Upsilon_1(tv) = \exp(tC_1(v) + it\langle v, \tau(t)\rangle)$, for t > 0 and $v \in \mathbb{S}^{d-1}$.
- (iii) If $\alpha^{(r)} = 2$, then there is a sequence $d_K = d_K(2)$ and a function $C_2 : \mathbb{S}^{d-1} \to \mathbb{R}$ such that as $K \to \infty$ the random variables $(K \log K)^{-\frac{1}{2}} \left(S_K^{(r)} d_K \right)$ converge in law to the random variable with characteristic function $\Upsilon_2(tv) = \exp(t^2 C_2(v))$, for t > 0 and $v \in \mathbb{S}^{d-1}$.
- (iv) If $\alpha^{(r)} \in (0,1)$, then $d_K = 0$, and if $\alpha^{(r)} \in (1,2]$, then $d_K = K\bar{x}$, where $\bar{x} = \int_{\mathbb{R}^d} x \nu_{\infty}(dx)$.

For the specific case of α -stable distributions, accurate and computationally efficient estimators, which do not require the knowledge of the functions C_{α} , τ , ξ , have been proposed (Mohammadi et al., 2015). Thanks to Corollary 3, we will be able to use such estimators in our numerical experiments in Section 5.

We end the discussions of this section by providing some additional technical results concerning the stationary distribution of the Markovian stepsizes, and provide a more explicit formula for the function $h^{(r)}(s)$ that plays a central role of defining the tail-index $\alpha^{(r)}$. We recall from (6) that the state space is given by

$$\{\eta_1, \eta_2, \dots, \eta_m, \eta_{m+1}\} = \{c_1, c_2, \dots, c_{K-1}, c_K, c_{K-1}, \dots, c_2, c_1\},\$$

where m=2K-2. The stepsize goes from η_1 to η_2 with probability 1 and it goes from η_K to η_{K-1} with probability 1. In between, for any $i=2,3,\ldots,K-1,K+1,\ldots,m$, the stepsize goes from η_i to η_{i+1} with probability p and from η_i to η_{i-1} with probability 1-p with the understanding that $\eta_{m+1}:=\eta_1$. Therefore, p=1 reduces to the case of cyclic stepsizes. The Markov chain exhibits a unique stationary distribution $\pi_i:=\mathbb{P}(\eta_0=\eta_i)$ that is characterized in the following lemma.

Lemma 5. The Markov chain exhibits a unique stationary distribution $\pi_i := \mathbb{P}(\eta_0 = \eta_i)$, where

$$\pi_1 = (1-p)\frac{p-1}{2p-1} \left(\frac{1-p}{p}\right)^{K-2} \pi_m + \frac{p^2}{2p-1} \pi_m, \tag{49}$$

and for any $2 \le i \le K - 1$,

$$\pi_i = \frac{p-1}{2p-1} \left(\frac{1-p}{p} \right)^{K-i} \pi_m + \frac{p}{2p-1} \pi_m, \tag{50}$$

and

$$\pi_K = \frac{p(p-1)}{2p-1} \left(\frac{1-p}{p}\right)^{m-K} \pi_m + \frac{p^2}{2p-1} \pi_m, \tag{51}$$

and for any $K + 1 \le i \le m$,

$$\pi_i = \frac{p-1}{2p-1} \left(\frac{1-p}{p}\right)^{m-i} \pi_m + \frac{p}{2p-1} \pi_m, \tag{52}$$

where

$$\pi_m = \left(\frac{4p^3 + 2(m-3)p^2 - (m-3)p - 1}{(2p-1)^2} + \frac{2p^3}{(2p-1)^2} \left(\frac{1-p}{p}\right)^{K+1} + \frac{2p(p-1)^2}{(2p-1)^2} \left(\frac{1-p}{p}\right)^{m-K}\right)^{-1}. (53)$$

Next, let us provide an analytic expression for $h^{(r)}(s)$. Under Assumption (A3), we define:

$$h^{(r)}(s;\eta_i,\eta_j) := \mathbb{E}_{\eta_0 = \eta_i} \left[\prod_{i=1}^{r_1(\tau_j)} \mathbb{E}_H \left[\left\| \left(I - \frac{\eta_i}{b} H \right) e_1 \right\|^s \right] \right], \tag{54}$$

where $r_1(\tau_j) := \inf\{k \geq 1 : \eta_k = \eta_j\}$, and we have the following result.

When the initialization η_0 follows the stationary distribution, i.e., $\mathbb{P}(\eta_0 = \eta_i) = \pi_i$, we conclude that

$$h^{(r)}(s) = \sum_{i=1}^{m} \mathbb{P}(\eta_0 = \eta_i) h^{(r)}(s; \eta_i, \eta_i) = \sum_{i=1}^{m} \pi_i h^{(r)}(s; \eta_i, \eta_i),$$
 (55)

where π_i are given in Lemma 5 and $h^{(r)}(s; \eta_i, \eta_i)$ is defined in (54). In the next proposition, we compute out $h^{(r)}(s; \eta_i, \eta_i)$ explicitly and hence we obtain an explicit formula for $h^{(r)}(s)$ using (55) and Lemma 5.

Proposition 11. Under Assumption (A3), for any $1 \le i, j \le m$,

$$h^{(r)}(s;\eta_i,\eta_j) = ((I - Q^j)^{-1} p^j)_i,$$
(56)

where $p^{j} := [p_{1j}, p_{2j}, \dots, p_{mj}]^{T}$, where for any $i = 2, \dots, K-1, K+1, \dots, m$

$$p_{ij} := p\mathbb{E}_H \left[\left\| \left(I - \frac{\eta_{i+1}}{b} H \right) e_1 \right\|^s \right] 1_{j=i+1} + (1-p)\mathbb{E}_H \left[\left\| \left(I - \frac{\eta_{i-1}}{b} H \right) e_1 \right\|^s \right] 1_{j=i-1}, \tag{57}$$

and

$$p_{1j} := \mathbb{E}_H \left[\left\| \left(I - \frac{\eta_2}{b} H \right) e_1 \right\|^s \right] 1_{j=2}, \qquad p_{Kj} := \mathbb{E}_H \left[\left\| \left(I - \frac{\eta_{K+1}}{b} H \right) e_1 \right\|^s \right] 1_{j=K+1}, \tag{58}$$

and $Q^j := (Q^j_{i\ell})_{1 \leq i,\ell \leq m}$ such that for any $i = 2, \ldots, K-1, K+1, \ldots, m$

$$Q_{i\ell}^{j} := p\mathbb{E}_{H} \left[\left\| \left(I - \frac{\eta_{i+1}}{h} H \right) e_{1} \right\|^{s} \right] 1_{j \neq i+1} 1_{\ell=i+1} + (1-p)\mathbb{E}_{H} \left[\left\| \left(I - \frac{\eta_{i-1}}{h} H \right) e_{1} \right\|^{s} \right] 1_{j \neq i-1} 1_{\ell=i-1}, \quad (59)$$

and

$$Q_{1\ell}^j := 1_{j \neq 2} 1_{\ell=2}, \qquad Q_{K\ell}^j := 1_{j \neq K+1} 1_{\ell=K+1}.$$
 (60)

B.4.3 Markovian Stepsizes with Two-State Space

In this section, we study the SGD with Markovian stepsizes with two-state space. With the general finite state space, we have seen previously that the tail-index $\alpha^{(r)}$ is the unique positive value such that $h^{(r)}\left(\alpha^{(r)}\right)=1$. However, the expression for $h^{(r)}(s)$ is quite complicated. We are able to characterize $h^{(r)}(s)$ in a more explicit way for the two-state space case. First, we recall from Lemma 11 that $h^{(r)}(s) = \tilde{h}^{(r)}(s)$ and $\tilde{\rho}^{(r)}(s) = \tilde{\rho}^{(r)}(s)$, with $\tilde{h}^{(r)}(s)$ and $\tilde{\rho}^{(r)}(s) = \tilde{h}^{(r)}(s)$ given in Lemma 11. We have the following result, which plays a central role in order to obtain Proposition 4.

Lemma 6. Consider the two-state Markov chain, i.e. $\mathbb{P}(\eta_1 = \eta_u | \eta_0 = \eta_l) = p$ and $\mathbb{P}(\eta_1 = \eta_l | \eta_0 = \eta_u) = p$ and assume that $(1-p)\mathbb{E}_H\left[\left\|\left(I - \frac{\eta_l}{b}H\right)e_1\right\|^s\right] < 1$ and $(1-p)\mathbb{E}_H\left[\left\|\left(I - \frac{\eta_u}{b}H\right)e_1\right\|^s\right] < 1$. Then, we have

$$\tilde{h}^{(r)}(s) = \frac{\mathbb{E}_{H} \left[\left\| \left(I - \frac{\eta_{u}}{b} H \right) e_{1} \right\|^{s} \right] \left(1 - p + (2p - 1) \mathbb{E}_{H} \left[\left\| \left(I - \frac{\eta_{u}}{b} H \right) e_{1} \right\|^{s} \right] \right)}{2 \left(1 - \left(1 - p \right) \mathbb{E}_{H} \left[\left\| \left(I - \frac{\eta_{u}}{b} H \right) e_{1} \right\|^{s} \right] \right)} + \frac{\mathbb{E}_{H} \left[\left\| \left(I - \frac{\eta_{u}}{b} H \right) e_{1} \right\|^{s} \right] \left(1 - p + (2p - 1) \mathbb{E}_{H} \left[\left\| \left(I - \frac{\eta_{u}}{b} H \right) e_{1} \right\|^{s} \right] \right)}{2 \left(1 - \left(1 - p \right) \mathbb{E}_{H} \left[\left\| \left(I - \frac{\eta_{u}}{b} H \right) e_{1} \right\|^{s} \right] \right)},$$
(61)

and

$$\tilde{\rho}^{(r)} = \mathbb{E}_H \left[\log \left\| \left(I - \frac{\eta_l}{b} H \right) e_1 \right\| \right] + \mathbb{E}_H \left[\log \left\| \left(I - \frac{\eta_u}{b} H \right) e_1 \right\| \right]. \tag{62}$$

In particular, when p=1, we get $\tilde{h}^{(r)}(s)=\mathbb{E}_{H}\left[\left\|\left(I-\frac{\eta_{l}}{b}H\right)e_{1}\right\|^{s}\right]\mathbb{E}_{H}\left[\left\|\left(I-\frac{\eta_{u}}{b}H\right)e_{1}\right\|^{s}\right]=h^{(m)}(s)$.

In Proposition 9, we can write $c^{(r)}$ as $c^{(r)} = \tilde{h}^{(r)}(2)$. Therefore, we immediately obtain the following result by applying Lemma 6.

Corollary 4. Consider stepsizes following the two-state Markov chain, i.e. $\mathbb{P}(\eta_1 = \eta_u | \eta_0 = \eta_l) = p$ and $\mathbb{P}(\eta_1 = \eta_l | \eta_0 = \eta_u) = p$. In Proposition 9, we have

$$c^{(r)} = \frac{\left(1 - 2\eta_{l}\sigma^{2} + \frac{\eta_{l}^{2}\sigma^{4}}{b}(d+b+1)\right)\left(1 - p + (2p-1)\left(1 - 2\eta_{u}\sigma^{2} + \frac{\eta_{u}^{2}\sigma^{4}}{b}(d+b+1)\right)\right)}{2\left(1 - (1-p)\left(1 - 2\eta_{u}\sigma^{2} + \frac{\eta_{u}^{2}\sigma^{4}}{b}(d+b+1)\right)\right)} + \frac{\left(1 - 2\eta_{u}\sigma^{2} + \frac{\eta_{u}^{2}\sigma^{4}}{b}(d+b+1)\right)\left(1 - p + (2p-1)\left(1 - 2\eta_{l}\sigma^{2} + \frac{\eta_{l}^{2}\sigma^{4}}{b}(d+b+1)\right)\right)}{2\left(1 - (1-p)\left(1 - 2\eta_{l}\sigma^{2} + \frac{\eta_{l}^{2}\sigma^{4}}{b}(d+b+1)\right)\right)}.$$
 (63)

We recall from Proposition 9 that (i) There exists $\delta > 0$ such that for any $1 < c^{(r)} < 1 + \delta$, tail-index $0 < \alpha^{(r)} < 2$. (ii) If $c^{(r)} = 1$, tail-index $\alpha^{(r)} = 2$. (iii) If $c^{(r)} < 1$, then tail-index $\alpha^{(r)} > 2$.

C Technical Lemmas

Lemma 7. Assume (A3) holds. Then, we have

$$\rho = \tilde{\rho}, \quad h(s) = \tilde{h}(s), \quad \text{for every } s \ge 0,$$
(64)

where

$$\tilde{\rho} := \mathbb{E}\left[\log\left\|\left(I - \frac{\eta_1}{h}H_1\right)e_1\right\|\right],\tag{65}$$

and

$$\tilde{h}(s) := \mathbb{E}\left[\|M_1 e_1\|^s \right] = \mathbb{E}\left[\left\| \left(I - \frac{\eta_1}{b} H_1 \right) e_1 \right\|^s \right]. \tag{66}$$

Lemma 8. Assume (A3) holds. For any $s \ge 0$, $h(s) = \tilde{h}(s)$ and $\rho = \tilde{\rho}$, where

$$\tilde{h}(s) = \mathbb{E}\left[\left(\left(1 - \frac{\eta \sigma^2}{b}X\right)^2 + \frac{\eta^2 \sigma^4}{b^2}XY\right)^{s/2}\right],$$

and

$$\tilde{\rho} := \frac{1}{2} \mathbb{E} \left[\log \left(\left(1 - \frac{\eta \sigma^2}{b} X \right)^2 + \frac{\eta^2 \sigma^4}{b^2} X Y \right) \right],$$

where η, X, Y are independent and X is chi-square random variable with degree of freedom b and Y is a chi-square random variable with degree of freedom (d-1).

Lemma 9. Assume (A3) holds. For any $s \ge 0$,

$$\left(h^{(m)}(s)\right)^{1/m} = \tilde{h}^{(m)}(s),\tag{67}$$

where

$$\tilde{h}^{(m)}(s) := \left(\prod_{i=1}^{m} \mathbb{E}\left[\left\| \left(I - \frac{\eta_i}{b} H\right) e_1 \right\|^s \right] \right)^{1/m}. \tag{68}$$

Moreover

$$\rho^{(m)} = \tilde{\rho}^{(m)} := \sum_{i=1}^{m} \mathbb{E}\left[\log\left\|\left(I - \frac{\eta_i}{b}H\right)e_1\right\|\right]. \tag{69}$$

Lemma 10. Assume (A3) holds. For any $s \ge 0$, we have $h^{(m)}(s) = \tilde{h}^{(m)}(s)$ and $\rho^{(m)} = \tilde{\rho}^{(m)}$, where

$$\tilde{h}^{(m)}(s) = \left(\prod_{i=1}^{m} \mathbb{E}\left[\left(\left(1 - \frac{\eta_i \sigma^2}{b} X\right)^2 + \frac{\eta_i^2 \sigma^4}{b^2} XY\right)^{s/2}\right]\right)^{1/m},$$

$$\tilde{\rho}^{(m)} = \frac{1}{2} \sum_{i=1}^{m} \mathbb{E}\left[\log\left(\left(1 - \frac{\eta_i \sigma^2}{b} X\right)^2 + \frac{\eta_i^2 \sigma^4}{b^2} XY\right)\right],$$

where X, Y are independent and X is chi-square random variable with degree of freedom b and Y is a chi-square random variable with degree of freedom (d-1).

Lemma 11. For any $s \ge 0$,

$$h^{(r)}(s) = \tilde{h}^{(r)}(s) := \mathbb{E}\left[\prod_{i=1}^{r_1} \mathbb{E}_H\left[\left\| \left(I - \frac{\eta_i}{b} H\right) e_1 \right\|^s\right]\right],\tag{70}$$

and moreover,

$$\rho^{(r)} = \tilde{\rho}^{(r)} := \mathbb{E}\left[\sum_{i=1}^{r_1} \mathbb{E}_H\left[\log\left\|\left(I - \frac{\eta_i}{b}H\right)e_1\right\|\right]\right],\tag{71}$$

where r_1 is defined in (8).

Lemma 12. Assume (A3) holds. For any $s \ge 0$, we have $h^{(r)}(s) = \tilde{h}^{(r)}(s)$ and $\rho^{(r)} = \tilde{\rho}^{(r)}$, where

$$\tilde{h}^{(r)}(s) = \mathbb{E}\left[\prod_{i=1}^{r_1} \mathbb{E}_{X,Y} \left[\left(\left(1 - \frac{\eta_i \sigma^2}{b} X \right)^2 + \frac{\eta_i^2 \sigma^4}{b^2} X Y \right)^{s/2} \right] \right],$$

$$\tilde{\rho}^{(r)} = \frac{1}{2} \mathbb{E}\left[\sum_{i=1}^{r_1} \mathbb{E}_{X,Y} \left[\log \left(\left(1 - \frac{\eta_i \sigma^2}{b} X \right)^2 + \frac{\eta_i^2 \sigma^4}{b^2} X Y \right) \right] \right],$$

where $\mathbb{E}_{X,Y}$ denotes the expectation w.r.t. X,Y, where X,Y are independent and X is chi-square random variable with degree of freedom b and Y is a chi-square random variable with degree of freedom (d-1) and X,Y are independent of $(\eta_k)_{k\in\mathbb{N}}$.

D Technical Proofs

D.1 Proof of results in Section 3

Proof of Theorem 3

It follows from the proof of Theorem 4 in Gürbüzbalaban et al. (2021) that for any $s \geq 1$, conditional on η_i , $\mathbb{E}_H\left[\left\|I - \frac{\eta_i}{b}H\right\|^s\right]$ is strictly decreasing in b. Therefore, $\hat{h}^{(r)}(s)$ is strictly decreasing in b. It thus follows from the arguments in the proof of Theorem 4 in Gürbüzbalaban et al. (2021) that $\hat{\alpha}^{(r)}$ is strictly increasing in batch-size b provided that $\hat{\alpha}^{(r)} \geq 1$. The proof is complete.

Proof of Theorem 4

Given $\rho^{(r)} < 0$, the tail-index $\alpha^{(r)}$ is the unique positive value such that $\tilde{h}^{(r)}(s) \left(\alpha^{(r)}\right) = 1$. It follows from Theorem 4 in Gürbüzbalaban et al. (2021) that conditional on η_i , $\mathbb{E}_H \left[\left\| \left(I - \frac{\eta_i}{b} H \right) e_1 \right\|^s \right]$ is strictly decreasing in batch-size b for any $s \ge 1$, and it is strictly increasing in dimension d. Therefore, $\tilde{h}^{(r)}(s)$ is strictly decreasing in batch-size b for any $s \ge 1$, and it is strictly increasing in dimension d, and the conclusion follows.

Proof of Theorem 6

It follows from the proof of Theorem 4 in Gürbüzbalaban et al. (2021) that for any $s \geq 1$, the function

$$\mathbb{E}\left[\left\|I - \frac{\eta_i}{b}H\right\|^s\right]$$

is strictly decreasing in b. Therefore, $\hat{h}^{(m)}(s)$ is strictly decreasing in b. It thus follows from the arguments in the proof of Theorem 4 in Gürbüzbalaban et al. (2021) that $\hat{\alpha}^{(m)}$ is strictly increasing in batch-size b provided that $\hat{\alpha}^{(m)} \geq 1$. The proof is complete.

Proof of Theorem 7

Given that $\rho^{(m)} < 0$, the tail-index $\alpha^{(m)}$ is the unique positive value such that $\tilde{h}^{(m)}\left(\alpha^{(m)}\right) = 1$. It follows from Theorem 4 in Gürbüzbalaban et al. (2021) that $\mathbb{E}\left[\left\|\left(I - \frac{\eta_i}{b}H\right)e_1\right\|^s\right]$ is strictly decreasing in batch-size b for any $s \geq 1$, and it is strictly increasing in dimension d. Therefore, $\tilde{h}^{(m)}(s)$ is strictly decreasing in batch-size b for any $s \geq 1$, and it is strictly increasing in dimension d, and the conclusion follows. \square

D.2 Proofs of Results in Section 4

Proof of Proposition 1

By Lemma 13, for any given positive semi-definite symmetric matrix H fixed, the function $F_H:[0,\infty)\to\mathbb{R}$ defined as $F_H(a):=\|(I-aH)e_1\|^s$ is convex for $s\geq 1$. By tower property and Jensen's inequality,

$$h(s) = \mathbb{E}\left[\mathbb{E}\left[\left\|\left(I - \frac{\eta}{b}H\right)e_1\right\|^s \middle| H\right]\right]$$

$$\geq \mathbb{E}\left[\left\|\mathbb{E}\left[\left(I - \frac{\eta}{b}H\right)e_1\middle| H\right]\right\|^s\right] = \mathbb{E}\left[\left\|\left(I - \frac{\mathbb{E}[\eta]}{b}H\right)e_1\right\|^s\right],$$

which is the h function with constant stepsize $\mathbb{E}[\eta]$. Since η is random, the above inequality is strict, hence we conclude that the tail-index α is strictly less than the tail-index α_c with constant stepsize $\mathbb{E}[\eta]$ provided that $\alpha \geq 1$. The proof is complete.

Proof of Proposition 2

We recall that the tail-index $\alpha^{(m)}$ for the SGD with cyclic stepsizes is the unique positive value such that $h^{(m)}(\alpha^{(m)}) = 1$. By the inequality of arithmetic and geometric means, we obtain

$$h^{(m)}(s) \le \frac{1}{m} \sum_{i=1}^{m} \mathbb{E}\left[\left\| \left(I - \frac{\eta_i}{b} H\right) e_1 \right\|^s \right] = h(s). \tag{72}$$

Since η_i is not constant, the above inequality is strict. Therefore, we conclude that the tail-index α of SGD with i.i.d. stepsizes is strictly less than the tail-index $\alpha^{(m)}$ for the SGD with cyclic stepsizes. The proof is complete.

Proof of Proposition 3

Under the assumption (A3), we have $h_c(\alpha_c) = 1$ and $h^{(m)}(\alpha^{(m)}) = 1$, where by Lemma 10

$$h_c(s) := h\left(s; \frac{1}{m} \sum_{i=1}^m \eta_i\right), \quad \text{and} \quad h^{(m)}(s) = \left(\prod_{i=1}^m h(s; \eta_i)\right)^{1/m},$$

where

$$h(s;\eta) := \mathbb{E}\left[\left(\left(1 - \frac{\eta\sigma^2}{b}X\right)^2 + \frac{\eta^2\sigma^4}{b^2}XY\right)^{s/2}\right],$$

where X, Y are independent and X is a chi-square random variable with a degree of freedom b and Y is a chi-square random variable with a degree of freedom (d-1). We can compute that

$$\frac{\partial}{\partial \eta} h(s;\eta) = \mathbb{E}\left[\frac{s}{2}\left(\left(1 - \frac{\eta\sigma^2}{b}X\right)^2 + \frac{\eta^2\sigma^4}{b^2}XY\right)^{\frac{s}{2} - 1}\left(-\frac{2\sigma^2}{b}X + \frac{2\eta\sigma^4}{b^2}X^2 + \frac{2\eta\sigma^4}{b^2}XY\right)\right],$$

and

$$\begin{split} \frac{\partial^2}{\partial \eta^2} h(s;\eta) &= \mathbb{E}\left[\frac{s}{2} \left(\left(1 - \frac{\eta \sigma^2}{b} X\right)^2 + \frac{\eta^2 \sigma^4}{b^2} XY \right)^{\frac{s}{2} - 1} \left(\frac{2\sigma^4}{b^2} X^2 + \frac{2\sigma^4}{b^2} XY \right) \right] \\ &+ \mathbb{E}\left[\frac{s}{2} \left(\frac{s}{2} - 1\right) \left(\left(1 - \frac{\eta \sigma^2}{b} X\right)^2 + \frac{\eta^2 \sigma^4}{b^2} XY \right)^{\frac{s}{2} - 2} \left(- \frac{2\sigma^2}{b} X + \frac{2\eta \sigma^4}{b^2} X^2 + \frac{2\eta \sigma^4}{b^2} XY \right)^2 \right], \end{split}$$

and therefore

$$\begin{split} &h(s;0)\frac{\partial^{2}}{\partial\eta^{2}}h(s;0) - \left(\frac{\partial}{\partial\eta}h(s;0)\right)^{2} \\ &= \mathbb{E}\left[\frac{s}{2}\left(\frac{2\sigma^{4}}{b^{2}}X^{2} + \frac{2\sigma^{4}}{b^{2}}XY\right)\right] + \mathbb{E}\left[\frac{s}{2}\left(\frac{s}{2} - 1\right)\frac{4\sigma^{4}}{b^{2}}X^{2}\right] - \frac{s^{2}}{4}\frac{4\sigma^{4}}{b^{2}}(\mathbb{E}[X])^{2} \\ &= \frac{s\sigma^{4}}{b}(d+b+1) + s(s-2)\frac{\sigma^{4}}{b}(b+2) - s^{2}\sigma^{4} = \frac{s\sigma^{4}}{b}(d-b+2s-3) > 0, \end{split}$$

for any s>0 provided that $d\geq b+3$. This implies that under the assumption $d\geq b+3$ and the stepsize $\eta>0$ is sufficiently small, $h(s;\eta)$ is log-convex in η and hence by Jensen's inequality, $h^{(m)}(s)\geq h_c(s)$, which implies that $\alpha^{(m)}\leq \alpha_c$. This completes the proof.

Proof of Proposition 4

Let us denote

$$x := \mathbb{E}_{H} \left[\left\| \left(I - \frac{\eta_{l}}{b} H \right) e_{1} \right\|^{s} \right], \qquad y := \mathbb{E}_{H} \left[\left\| \left(I - \frac{\eta_{u}}{b} H \right) e_{1} \right\|^{s} \right]. \tag{73}$$

We also define:

$$F(p) := \frac{x(1-p+(2p-1)y)}{2(1-(1-p)y)} + \frac{y(1-p+(2p-1)x)}{2(1-(1-p)x)}.$$
 (74)

Then, it follows from Lemma 6 that $\tilde{h}^{(r)}(s) = F(p)$ provided that (1-p)x < 1 and (1-p)y < 1. For any $p \in \mathcal{P}$ where \mathcal{P} is defined in (15) and $s \in \mathcal{S}$ where \mathcal{S} is a sufficiently small interval that contains $\alpha^{(r)}$, we have (1-p)x < 1 and (1-p)y < 1. We can compute that

$$\begin{split} \frac{\partial F}{\partial p} &= \frac{x(-1+2y)(1-(1-p)y)-x(1-p+(2p-1)y)y}{2(1-(1-p)y)^2} \\ &+ \frac{y(-1+2x)(1-(1-p)x)-y(1-p+(2p-1)x)x}{2(1-(1-p)x)^2} \\ &= \frac{-x(1-y)^2}{2(1-(1-p)y)^2} + \frac{-y(1-x)^2}{2(1-(1-p)x)^2} < 0, \end{split}$$

so that $\tilde{h}^{(r)}(s)$ is decreasing in $p \in \mathcal{P}$ for any $s \in \mathcal{S}$ and hence the tail-index $\alpha^{(r)}$ is increasing in $p \in \mathcal{P}$. Finally, $p = 1 \in \mathcal{P}$ and $\alpha^{(r)}$ reduces to $\alpha^{(m)}$ when p = 1 which implies that $\alpha^{(r)} \leq \alpha^{(m)}$. The proof is complete.

Proof of Proposition 5

First of all, we recall that α is the tail-index for SGD with i.i.d. stepsizes which is the unique position value such that $h(\alpha) = 1$ and $\alpha^{(m)}$ is the tail-index for SGD with cyclic stepsizes which is the unique position value such that $h^{(m)}(\alpha^{(m)}) = 1$. It is easy to see that

$$h^{(m)}(s) = \mathbb{E}_{H} \left[\left\| \left(I - \frac{\eta_{l}}{b} H \right) e_{1} \right\|^{s} \right] \mathbb{E}_{H} \left[\left\| \left(I - \frac{\eta_{u}}{b} H \right) e_{1} \right\|^{s} \right]$$

$$\leq \left(\frac{\mathbb{E}_{H} \left[\left\| \left(I - \frac{\eta_{l}}{b} H \right) e_{1} \right\|^{s} \right] + \mathbb{E}_{H} \left[\left\| \left(I - \frac{\eta_{u}}{b} H \right) e_{1} \right\|^{s} \right]}{2} \right)^{2} = (h(s))^{2},$$

which implies that $\alpha \leq \alpha^{(m)}$.

Note that α and $\alpha^{(m)}$ are independent of p and by Proposition 4, $\alpha^{(r)}$ is increasing in p, and in particular, $\alpha^{(r)} = \alpha^{(m)}$ when p = 1. Moreover, as

$$p \to \max\left(1 - \frac{1}{\mathbb{E}_{H}\left[\left\|\left(I - \frac{\eta_{l}}{b}H\right)e_{1}\right\|^{s}\right]}, 1 - \frac{1}{\mathbb{E}_{H}\left[\left\|\left(I - \frac{\eta_{u}}{b}H\right)e_{1}\right\|^{s}\right]}\right),\tag{75}$$

by Lemma 6, we have $\tilde{h}^{(r)}(s) \to \infty$, and hence we conclude that there exists some critical $p_c \in (0,1)$ such that for any $p_c , we have <math>\alpha < \alpha^{(r)} < \alpha^{(m)}$ and for any $p < p_c$, we have $\alpha^{(r)} < \alpha < \alpha^{(m)}$.

Indeed one can determine the critical p_c explicitly. Note that p_c is the critical value such that $\alpha = \alpha^{(r)}$, which is equivalent to the critical value p_c such that $\tilde{h}^{(r)}(\alpha) = 1$. Hence, p_c is determined by the equation:

$$\frac{\mathbb{E}_{H} \left[\left\| \left(I - \frac{\eta_{u}}{b} H \right) e_{1} \right\|^{\alpha} \right] \left(1 - p_{c} + (2p_{c} - 1) \mathbb{E}_{H} \left[\left\| \left(I - \frac{\eta_{u}}{b} H \right) e_{1} \right\|^{\alpha} \right] \right)}{2 \left(1 - \left(1 - p_{c} \right) \mathbb{E}_{H} \left[\left\| \left(I - \frac{\eta_{u}}{b} H \right) e_{1} \right\|^{\alpha} \right] \right)} + \frac{\mathbb{E}_{H} \left[\left\| \left(I - \frac{\eta_{u}}{b} H \right) e_{1} \right\|^{\alpha} \right] \left(1 - p_{c} + (2p_{c} - 1) \mathbb{E}_{H} \left[\left\| \left(I - \frac{\eta_{u}}{b} H \right) e_{1} \right\|^{\alpha} \right] \right)}{2 \left(1 - \left(1 - p_{c} \right) \mathbb{E}_{H} \left[\left\| \left(I - \frac{\eta_{u}}{b} H \right) e_{1} \right\|^{\alpha} \right] \right)} = 1.$$
(76)

After some algebraic computations, one can rewrite the above equation for p_c as a quadratic equation in p_c :

$$(2(yx^{2} + y^{2}x) - (x+y)^{2}) p_{c}^{2} - (3(yx^{2} + y^{2}x) + 3(x+y) - 4xy - 2(x+y)^{2}) p_{c} + 3(x+y) - 2xy + yx^{2} + y^{2}x - (x+y)^{2} - 2 = 0,$$
(77)

where

$$x := \mathbb{E}_{H} \left[\left\| \left(I - \frac{\eta_{l}}{b} H \right) e_{1} \right\|^{\alpha} \right], \qquad y := \mathbb{E}_{H} \left[\left\| \left(I - \frac{\eta_{l}}{b} H \right) e_{1} \right\|^{\alpha} \right]. \tag{78}$$

By the definition of α , we have

$$h(\alpha) = \frac{1}{2}x + \frac{1}{2}y = 1,\tag{79}$$

which implies that x + y = 2 so that the quadratic equation (77) can be simplified as:

$$(4xy - 4)p_c^2 - (2xy - 2)p_c = 0, (80)$$

which yields that $p_c = \frac{1}{2}$. The proof is complete.

D.3 Proofs of Results in Section B.2

Proof of Theorem 11

The proof is similar to the proof of Theorem 2 in Gürbüzbalaban et al. (2021) and is omitted here.

Proof of Theorem 12

By following the proof of Theorem 4 in Gürbüzbalaban et al. (2021), it suffices to show that for any $s \ge 1$, h(s) is decreasing in batch-size $b \in \mathbb{N}$ and for any $s \ge 0$, h(s) is increasing in dimension $d \in \mathbb{N}$. Under the assumption of the Gaussian input data, by tower property,

$$h(s) = \mathbb{E}[h(s|\eta)], \qquad h(s|\eta) := \mathbb{E}\left[\left\|\left(I - \frac{\eta}{b}H\right)e_1\right\|^s \middle| \eta\right].$$
 (81)

In the proof of Theorem 4 in Gürbüzbalaban et al. (2021), it showed that for any given η , for any $s \geq 1$, $h(s|\eta)$ is decreasing in batch-size $b \in \mathbb{N}$ and for any $s \geq 0$, $h(s|\eta)$ is increasing in dimension $d \in \mathbb{N}$. Since $h(s) = \mathbb{E}[h(s|\eta)]$, we conclude that h(s) is decreasing in batch-size $b \in \mathbb{N}$ and for any $s \geq 0$, h(s) is increasing in dimension $d \in \mathbb{N}$. Hence, by following the same arguments as in the proof of Theorem 4 in Gürbüzbalaban et al. (2021), we conclude that the tail-index α is strictly increasing in batch-size b provided that $\alpha \geq 1$ and the tail-index α is strictly decreasing in dimension d. The proof is complete.

Proof of Theorem 13

When η is uniformly distributed on $(\bar{\eta} - R, \bar{\eta} + R)$,

$$h(s) = \frac{1}{2R} \int_{\bar{\eta} - R}^{\bar{\eta} + R} \mathbb{E}\left[\left\| \left(I - \frac{x}{b} H \right) e_1 \right\|^s \right] dx. \tag{82}$$

It suffices to show that h(s) is increasing in R for any $s \ge 1$. We can compute that

$$\frac{\partial}{\partial R}h(s) = \frac{-1}{2R^2} \int_{\bar{\eta}-R}^{\bar{\eta}+R} \mathbb{E}\left[\left\| \left(I - \frac{x}{b}H \right) e_1 \right\|^s \right] dx
+ \frac{1}{2R} \left(\mathbb{E}\left[\left\| \left(I - \frac{\bar{\eta}+R}{b}H \right) e_1 \right\|^s \right] + \mathbb{E}\left[\left\| \left(I - \frac{\bar{\eta}-R}{b}H \right) e_1 \right\|^s \right] \right).$$
(83)

Then, it suffices to show that

$$R(f(\bar{\eta}+R)+f(\bar{\eta}-R)) \ge \int_{\bar{\eta}-R}^{\bar{\eta}+R} f(x)dx, \tag{84}$$

where

$$f(x) := \mathbb{E}\left[\left\| \left(I - \frac{x}{b} H \right) e_1 \right\|^s \right] \tag{85}$$

is convex in x for any $s \ge 1$ according to Lemma 13. Note that (84) is equivalent to

$$F\left(\bar{\eta} + R; \bar{\eta} - R\right) \ge 0,\tag{86}$$

where

$$F(x;a) := \frac{x-a}{2}(f(x) + f(a)) - \int_{a}^{x} f(y)dy.$$
 (87)

Then we have F(a; a) = 0 and

$$\frac{\partial}{\partial x}F(x;a) = \frac{f(a) - f(x) + (x-a)f'(x)}{2} \ge 0,$$
(88)

which holds since f(x) is convex in x. This implies that $F(x;a) \ge 0$ for any $x \ge a > 0$. and thus $F(\bar{\eta} + R; \bar{\eta} - R) \ge 0$, which implies (84). This completes the proof.

Proof of Proposition 6

We first prove (i). Let us first recall from Lemma 8 that

$$\begin{split} \tilde{h}(s) &= \mathbb{E}\left[\left(\left(1 - \frac{\eta \sigma^2}{b} X\right)^2 + \frac{\eta^2 \sigma^4}{b^2} XY\right)^{s/2}\right], \\ \tilde{\rho} &= \frac{1}{2} \mathbb{E}\left[\log\left(\left(1 - \frac{\eta \sigma^2}{b} X\right)^2 + \frac{\eta^2 \sigma^4}{b^2} XY\right)\right], \end{split}$$

where X,Y are independent and X is chi-square random variable with degree of freedom b and Y is a chi-square random variable with degree of freedom (d-1), and X,Y are independent of η . When $c=1-2\mathbb{E}[\eta]\sigma^2+\frac{\mathbb{E}[\eta^2]\sigma^4}{b}(d+b+1)=1$, we can compute that

$$\tilde{\rho} \leq \frac{1}{2} \log \mathbb{E} \left[1 - \frac{2\eta \sigma^2}{b} X + \frac{\eta^2 \sigma^4}{b^2} (X^2 + XY) \right]$$

$$= \frac{1}{2} \log \left(1 - 2\mathbb{E}[\eta] \sigma^2 + \frac{\mathbb{E}[\eta^2] \sigma^4}{b} (d+b+1) \right) = 0.$$
(89)

Note that since $1 - \frac{2\eta\sigma^2}{b}X + \frac{\eta^2\sigma^4}{b^2}(X^2 + XY)$ is random, the inequality in (89) is a strict inequality from Jensen's inequality. Thus, when c = 1, we have $\tilde{\rho} < 0$. By continuity, there exists some $\delta > 0$ such that for any $1 < c < 1 + \delta$ we have $\tilde{\rho} < 0$. Moreover, when c > 1, we have

$$\begin{split} \tilde{h}(2) &= \mathbb{E}\left[1 - \frac{2\eta\sigma^2}{b}X + \frac{\eta^2\sigma^4}{b^2}(X^2 + XY)\right] \\ &= 1 - 2\mathbb{E}[\eta]\sigma^2 + \frac{\mathbb{E}[\eta^2]\sigma^4}{b}(d+b+1) = c > 1, \end{split}$$

which implies that there exists some $0 < \alpha < 2$ such that $\tilde{h}(\alpha) = 1$.

Finally, let us prove (ii) and (iii). When $c \leq 1$, we have $\tilde{h}(2) \leq 1$, which implies that $\alpha \geq 2$. In particular, when c = 1, the tail-index $\alpha = 2$. The proof is complete.

Proof of Lemma 1

We recall that

$$x_k = M_k x_{k-1} + q_k, (90)$$

which implies that

$$||x_k|| \le ||M_k x_{k-1}|| + ||q_k||. \tag{91}$$

(i) For any $p \le 1$ and h(p) < 1, by Lemma 14,

$$||x_k||^p \le ||M_k x_{k-1}||^p + ||q_k||^p. \tag{92}$$

Since M_k is independent of x_{k-1} and conditional on x_{k-1} the distribution of $||M_k x_{k-1}||$ is the same as $||M_k e_1|| \cdot ||x_{k-1}||$, we have

$$\mathbb{E}\|x_k\|^p \le \mathbb{E}\|M_k e_1\|^p \mathbb{E}\|x_{k-1}\|^p + \mathbb{E}\|q_k\|^p, \tag{93}$$

where e_1 is the first basis vector in \mathbb{R}^d , so that

$$\mathbb{E}\|x_k\|^p \le h(p)\mathbb{E}\|x_{k-1}\|^p + \mathbb{E}\|q_1\|^p. \tag{94}$$

By iterating over k, we get

$$\mathbb{E}||x_k||^p \le (h(p))^k \mathbb{E}||x_0||^p + \frac{1 - (h(p))^k}{1 - h(p)} \mathbb{E}||q_1||^p.$$
(95)

(ii) For any p > 1 and h(p) < 1, by Lemma 14, for any $\epsilon > 0$, we have

$$||x_k||^p \le (1+\epsilon)||M_k x_{k-1}||^p + \frac{(1+\epsilon)^{\frac{p}{p-1}} - (1+\epsilon)}{\left((1+\epsilon)^{\frac{1}{p-1}} - 1\right)^p}||q_k||^p, \tag{96}$$

which (similar as in (i)) implies that

$$\mathbb{E}\|x_k\|^p \le (1+\epsilon)\mathbb{E}\|M_k e_1\|^p \mathbb{E}\|x_{k-1}\|^p + \frac{(1+\epsilon)^{\frac{p}{p-1}} - (1+\epsilon)}{\left((1+\epsilon)^{\frac{1}{p-1}} - 1\right)^p} \mathbb{E}\|q_k\|^p,\tag{97}$$

so that

$$\mathbb{E}\|x_k\|^p \le (1+\epsilon)h(p)\mathbb{E}\|x_{k-1}\|^p + \frac{(1+\epsilon)^{\frac{p}{p-1}} - (1+\epsilon)}{\left((1+\epsilon)^{\frac{1}{p-1}} - 1\right)^p}\mathbb{E}\|q_1\|^p.$$
(98)

We choose $\epsilon > 0$ so that $(1 + \epsilon)h(p) < 1$. By iterating over k, we get

$$\mathbb{E}\|x_k\|^p \le ((1+\epsilon)h(p))^k \mathbb{E}\|x_0\|^p + \frac{1 - ((1+\epsilon)h(p))^k}{1 - (1+\epsilon)h(p)} \frac{(1+\epsilon)^{\frac{p}{p-1}} - (1+\epsilon)}{\left((1+\epsilon)^{\frac{1}{p-1}} - 1\right)^p} \mathbb{E}\|q_1\|^p.$$
(99)

The proof is complete.

Proof of Theorem 14

For any $\nu_0, \tilde{\nu}_0 \in \mathcal{P}_p(\mathbb{R}^d)$, there exists a couple $x_0 \sim \nu_0$ and $\tilde{x}_0 \sim \tilde{\nu}_0$ independent of $(M_k, q_k)_{k \in \mathbb{N}}$ and $\mathcal{W}_p^p(\nu_0, \tilde{\nu}_0) = \mathbb{E} \|x_0 - \tilde{x}_0\|^p$. We define x_k and \tilde{x}_k starting from x_0 and \tilde{x}_0 respectively, via the iterates

$$x_k = M_k x_{k-1} + q_k, (100)$$

$$\tilde{x}_k = M_k \tilde{x}_{k-1} + q_k, \tag{101}$$

and let ν_k and $\tilde{\nu}_k$ denote the probability laws of x_k and \tilde{x}_k respectively. For any $p \geq 1$, since $\mathbb{E}||M_k||^p < \infty$ and $\mathbb{E}||q_k||^p < \infty$, we have $\nu_k, \tilde{\nu}_k \in \mathcal{P}_p(\mathbb{R}^d)$ for any k. Moreover, we have

$$x_k - \tilde{x}_k = M_k(x_{k-1} - \tilde{x}_{k-1}), \tag{102}$$

which yields that

$$\begin{split} \mathbb{E}\|x_{k} - \tilde{x}_{k}\|^{p} &\leq \mathbb{E}\left[\|M_{k}(x_{k-1} - \tilde{x}_{k-1})\|^{p}\right] \\ &= \mathbb{E}\left[\|M_{k}e_{1}\|^{p}\|x_{k-1} - \tilde{x}_{k-1}\|^{p}\right] \\ &= \mathbb{E}\left[\|M_{k}e_{1}\|^{p}\right] \mathbb{E}\left[\|x_{k-1} - \tilde{x}_{k-1}\|^{p}\right] = h(p)\mathbb{E}\left[\|x_{k-1} - \tilde{x}_{k-1}\|^{p}\right], \end{split}$$

where e_1 is the first basis vector in \mathbb{R}^d , which by iterating implies that

$$\mathcal{W}_{p}^{p}(\nu_{k}, \tilde{\nu}_{k}) \leq \mathbb{E} \|x_{k} - \tilde{x}_{k}\|^{p} \leq (h(p))^{k} \mathbb{E} \|x_{0} - \tilde{x}_{0}\|^{p} = (h(p))^{k} \mathcal{W}_{p}^{p}(\nu_{0}, \tilde{\nu}_{0}). \tag{103}$$

By taking $\tilde{\nu}_0 = \nu_{\infty}$, the probability law of the stationary distribution x_{∞} , we conclude that

$$\mathcal{W}_p(\nu_k, \nu_\infty) \le \left((h(p))^{1/q} \right)^k \mathcal{W}_p(\nu_0, \nu_\infty). \tag{104}$$

The proof is complete.

Proof of Corollary 1

The result is obtained by a direct application of Theorem 1.15 in Mirek (2011) to the recursions (23), where it can be checked in a straightforward manner that the conditions for this theorem hold. \Box

D.4 Proofs of Results in Section B.3

Proof of Proposition 7

We first prove (i). Let us first recall from Lemma 10 that

$$\tilde{h}^{(m)}(s) = \left(\prod_{i=1}^{m} \mathbb{E}\left[\left(\left(1 - \frac{\eta_i \sigma^2}{b} X\right)^2 + \frac{\eta_i^2 \sigma^4}{b^2} XY\right)^{s/2}\right]\right)^{1/m},$$

$$\tilde{\rho}^{(m)} = \frac{1}{2} \sum_{i=1}^{m} \mathbb{E}\left[\log\left(\left(1 - \frac{\eta_i \sigma^2}{b} X\right)^2 + \frac{\eta_i^2 \sigma^4}{b^2} XY\right)\right],$$

where X, Y are independent and X is chi-square random variable with degree of freedom b and Y is a chi-square random variable with degree of freedom (d-1). When

$$c^{(m)} = \prod_{i=1}^{m} \left(1 - 2\eta_i \sigma^2 + \frac{\eta_i^2 \sigma^4}{b} (d+b+1) \right) = 1,$$

we can compute that

$$\tilde{\rho}^{(m)} \leq \frac{1}{2} \sum_{i=1}^{m} \log \mathbb{E} \left[1 - \frac{2\eta_i \sigma^2}{b} X + \frac{\eta_i^2 \sigma^4}{b^2} (X^2 + XY) \right]$$

$$= \frac{1}{2} \sum_{i=1}^{m} \log \left(1 - 2\eta_i \sigma^2 + \frac{\eta_i^2 \sigma^4}{b} (d+b+1) \right) = 0.$$
(105)

Note that since $1 - \frac{2\eta_i\sigma^2}{b}X + \frac{\eta_i^2\sigma^4}{b^2}(X^2 + XY)$ is random, the inequality in (105) is a strict inequality from Jensen's inequality. Thus, when $c^{(m)} = 1$, we have $\tilde{\rho}^{(m)} < 0$. By continuity, there exists some $\delta > 0$ such that for any $1 < c^{(m)} < 1 + \delta$ we have $\tilde{\rho}^{(m)} < 0$. Moreover, when $c^{(m)} > 1$, we have

$$\begin{split} \left(h^{(m)}(2)\right)^m &= \prod_{i=1}^m \mathbb{E}\left[1 - \frac{2\eta_i \sigma^2}{b} X + \frac{\eta_i^2 \sigma^4}{b^2} (X^2 + XY)\right] \\ &= \prod_{i=1}^m \left(1 - 2\eta_i \sigma^2 + \frac{\eta_i^2 \sigma^4}{b} (d+b+1)\right) = c^{(m)} > 1, \end{split}$$

which implies that there exists some $0 < \alpha^{(m)} < 2$ such that $h^{(m)}\left(\alpha^{(m)}\right) = 1$.

Finally, let us prove (ii) and (iii). When $c^{(m)} \leq 1$, we have $\tilde{h}^{(m)}(2) \leq 1$, which implies that $\alpha^{(m)} \geq 2$. In particular, when $c^{(m)} = 1$, the tail-index $\alpha^{(m)} = 2$. The proof is complete.

Proof of Lemma 2

The proof is similar to the proof of Lemma 1 and is hence omitted here.

Proof of Theorem 16

The proof is similar to the proof of Theorem 14 and is hence omitted here.

Proof of Corollary 2

The proof is similar to the proof of Corollary 1 and is hence omitted here.

D.5 Proofs of Results in Section B.4

Proof of Proposition 8

For any $p < \hat{\alpha}^{(g)}$, we have $\hat{h}^{(g)}(p) < 1$. By Lemma 3 and Fatou's lemma, we have that for any $p \leq 1$ and $\hat{h}^{(g)}(p) < 1$,

$$\mathbb{E}\|x_{\infty}\|^{p} \le \frac{1}{1 - \hat{h}^{(g)}(p)} \mathbb{E}\|q_{1}\|^{p}, \tag{106}$$

and for any p > 1, $\epsilon > 0$ and $(1 + \epsilon)\hat{h}^{(g)}(p) < 1$,

$$\mathbb{E}\|x_{\infty}\|^{p} \leq \frac{1}{1 - (1 + \epsilon)\hat{h}^{(g)}(p)} \frac{(1 + \epsilon)^{\frac{p}{p-1}} - (1 + \epsilon)}{\left((1 + \epsilon)^{\frac{1}{p-1}} - 1\right)^{p}} \mathbb{E}\|q_{1}\|^{p}.$$

$$(107)$$

Finally, by applying Chebyshev's inequality inequality, we complete the proof.

Proof of Theorem 17

By following the proof of Theorem 4 in Gürbüzbalaban et al. (2021), it suffices to show that for any $s \ge 1$, $\hat{h}^{(g)}(s)$ is decreasing in batch-size $b \in \mathbb{N}$. By tower property,

$$\hat{h}^{(g)}(s) = \mathbb{E}\left[\hat{h}^{(g)}(s|\eta)\right], \qquad \hat{h}^{(g)}(s|\eta) := \mathbb{E}\left[\left\|I - \frac{\eta}{b}H\right\|^{s} \middle| \eta\right]. \tag{108}$$

With slight abuse of notation, we define the function $\hat{h}^{(g)}(b,s|\eta) = \hat{h}^{(g)}(s|\eta)$ to emphasize the dependence on b. We have

$$\hat{h}^{(g)}(b,s|\eta) = \mathbb{E}\left[\left\|I - \frac{\eta}{b} \sum_{i=1}^{b} a_i a_i^T\right\|^s \middle| \eta \right]. \tag{109}$$

When $s \ge 1$, the function $x \mapsto ||x||^s$ is convex, and by Jensen's inequality, we get for any $b \ge 2$ and $b \in \mathbb{N}$,

$$\begin{split} \hat{h}^{(g)}(b,s|\eta) &= \mathbb{E}\left[\left\|\frac{1}{b}\sum_{i=1}^{b}\left(I - \frac{\eta}{b-1}\sum_{j\neq i}a_{j}a_{j}^{T}\right)\right\|^{s}|\eta\right] \\ &\leq \mathbb{E}\left[\frac{1}{b}\sum_{i=1}^{b}\left\|I - \frac{\eta}{b-1}\sum_{j\neq i}a_{j}a_{j}^{T}\right\|^{s}|\eta\right] \\ &= \frac{1}{b}\sum_{i=1}^{b}\mathbb{E}\left[\left\|I - \frac{\eta}{b-1}\sum_{j\neq i}a_{j}a_{j}^{T}\right\|^{s}|\eta\right] = \hat{h}^{(g)}(b-1,s|\eta), \end{split}$$

where we used the fact that a_i are i.i.d. independent of the distribution of η . Indeed, from the condition for equality to hold in Jensen's inequality, and the fact that a_i are i.i.d. random, the inequality above is a strict inequality. Hence when $d \in \mathbb{N}$ for any $s \geq 1$, $\hat{h}^{(g)}(b,s|\eta)$ is strictly decreasing in b. Since $\hat{h}^{(g)}(s) = \mathbb{E}[\hat{h}^{(g)}(s|\eta)]$, we conclude that $\hat{h}^{(g)}(s)$ is decreasing in batch-size $b \in \mathbb{N}$. Hence, by following the same arguments as in the proof of Theorem 4 in Gürbüzbalaban et al. (2021), we conclude that the lower bound for the tail-index $\hat{\alpha}^{(g)}$ is strictly increasing in batch-size b provided that $\hat{\alpha}^{(g)} \geq 1$.

Moreover, by adapting the proof of Lemma 13 (Lemma 22 in Gürbüzbalaban et al. (2021)), one can show that for any given positive semi-definite symmetric matrix H fixed, the function $F_H : [0, \infty) \to \mathbb{R}$ defined as $F_H(a) := \|(I - aH)\|^s$ is convex for $s \ge 1$. The rest of the proof follows from the similar arguments as in the proof of Theorem 12. The proof is complete.

Proof of Proposition 9

We first prove (i). Let us first recall from Lemma 12 that

$$\tilde{h}^{(r)}(s) = \mathbb{E}\left[\prod_{i=1}^{r_1} \mathbb{E}_{X,Y} \left[\left(\left(1 - \frac{\eta_i \sigma^2}{b} X \right)^2 + \frac{\eta_i^2 \sigma^4}{b^2} X Y \right)^{s/2} \right] \right],$$

$$\tilde{\rho}^{(r)} = \frac{1}{2} \mathbb{E}\left[\sum_{i=1}^{r_1} \mathbb{E}_{X,Y} \left[\log \left(\left(1 - \frac{\eta_i \sigma^2}{b} X \right)^2 + \frac{\eta_i^2 \sigma^4}{b^2} X Y \right) \right] \right],$$

where r_1 is defined in (8), and X,Y are independent and X is chi-square random variable with degree of freedom b and Y is a chi-square random variable with degree of freedom (d-1). When $c^{(r)} = \mathbb{E}\left[\prod_{i=1}^{r_1}\left(1-2\eta_i\sigma^2+\frac{\eta_i^2\sigma^4}{b}(d+b+1)\right)\right] = 1$, we can compute that

$$\tilde{\rho}^{(r)} \leq \frac{1}{2} \mathbb{E} \left[\sum_{i=1}^{r_1} \log \mathbb{E}_{X,Y} \left[\left(\left(1 - \frac{\eta_i \sigma^2}{b} X \right)^2 + \frac{\eta_i^2 \sigma^4}{b^2} X Y \right) \right] \right]$$

$$= \frac{1}{2} \mathbb{E} \left[\sum_{i=1}^{r_1} \log \left(1 - 2\eta_i \sigma^2 + \frac{\eta_i^2 \sigma^4}{b} (d+b+1) \right) \right] = 0.$$
(110)

Note that since $1 - \frac{2\eta_i\sigma^2}{b}X + \frac{\eta_i^2\sigma^4}{b^2}(X^2 + XY)$ is random, the inequality in (110) is a strict inequality from Jensen's inequality. Thus, when $c^{(r)} = 1$, we have $\tilde{\rho}^{(r)} < 0$. By continuity, there exists some $\delta > 0$ such that for any $1 < c^{(r)} < 1 + \delta$ we have $\tilde{\rho}^{(r)} < 0$. Moreover, when $c^{(r)} > 1$, we have

$$h^{(r)}(2) = \mathbb{E}\left[\prod_{i=1}^{r_1} \mathbb{E}\left[1 - \frac{2\eta_i \sigma^2}{b} X + \frac{\eta_i^2 \sigma^4}{b^2} (X^2 + XY)\right]\right]$$
$$= \mathbb{E}\left[\prod_{i=1}^{r_1} \left(1 - 2\eta_i \sigma^2 + \frac{\eta_i^2 \sigma^4}{b} (d+b+1)\right)\right] = c^{(r)} > 1,$$

which implies that there exists some $0 < \alpha^{(r)} < 2$ such that $h^{(r)}(\alpha^{(r)}) = 1$.

Finally, let us prove (ii) and (iii). When $c^{(r)} \leq 1$, we have $\tilde{h}^{(r)}(2) \leq 1$, which implies that $\alpha^{(r)} \geq 2$. In particular, when $c^{(r)} = 1$, the tail-index $\alpha^{(r)} = 2$. The proof is complete.

Proof of Lemma 3

We recall that

$$x_k = M_k x_{k-1} + q_k, (111)$$

which implies that

$$||x_k|| \le ||M_k x_{k-1}|| + ||q_k||. \tag{112}$$

(i) For any $p \leq 1$ and $\hat{h}^{(g)}(p) < 1$, by Lemma 14,

$$||x_k||^p \le ||M_k x_{k-1}||^p + ||q_k||^p. \tag{113}$$

Since M_k is independent of x_{k-1} , we have

$$\mathbb{E}\|x_k\|^p \le \mathbb{E}\|M_k\|^p \mathbb{E}\|x_{k-1}\|^p + \mathbb{E}\|q_k\|^p, \tag{114}$$

so that

$$\mathbb{E}\|x_k\|^p \le \hat{h}^{(g)}(p)\mathbb{E}\|x_{k-1}\|^p + \mathbb{E}\|q_1\|^p.$$
(115)

By iterating over k, we get

$$\mathbb{E}\|x_k\|^p \le (\hat{h}^{(g)}(p))^k \mathbb{E}\|x_0\|^p + \frac{1 - (\hat{h}^{(g)}(p))^k}{1 - \hat{h}^{(g)}(p)} \mathbb{E}\|q_1\|^p.$$
(116)

(ii) For any p > 1 and $\hat{h}^{(g)}(p) < 1$, by Lemma 14, for any $\epsilon > 0$, we have

$$||x_k||^p \le (1+\epsilon)||M_k x_{k-1}||^p + \frac{(1+\epsilon)^{\frac{p}{p-1}} - (1+\epsilon)}{\left((1+\epsilon)^{\frac{1}{p-1}} - 1\right)^p}||q_k||^p, \tag{117}$$

which (similar as in (i)) implies that

$$\mathbb{E}\|x_k\|^p \le (1+\epsilon)\mathbb{E}\|M_k\|^p \mathbb{E}\|x_{k-1}\|^p + \frac{(1+\epsilon)^{\frac{p}{p-1}} - (1+\epsilon)}{\left((1+\epsilon)^{\frac{1}{p-1}} - 1\right)^p} \mathbb{E}\|q_k\|^p, \tag{118}$$

so that

$$\mathbb{E}\|x_k\|^p \le (1+\epsilon)\hat{h}^{(g)}(p)\mathbb{E}\|x_{k-1}\|^p + \frac{(1+\epsilon)^{\frac{p}{p-1}} - (1+\epsilon)}{\left((1+\epsilon)^{\frac{1}{p-1}} - 1\right)^p}\mathbb{E}\|q_1\|^p.$$
(119)

We choose $\epsilon > 0$ so that $(1 + \epsilon)\hat{h}^{(g)}(p) < 1$. By iterating over k, we get

$$\mathbb{E}\|x_k\|^p \le ((1+\epsilon)\hat{h}^{(g)}(p))^k \mathbb{E}\|x_0\|^p + \frac{1 - ((1+\epsilon)\hat{h}^{(g)}(p))^k}{1 - (1+\epsilon)\hat{h}^{(g)}(p)} \frac{(1+\epsilon)^{\frac{p}{p-1}} - (1+\epsilon)}{\left((1+\epsilon)^{\frac{1}{p-1}} - 1\right)^p} \mathbb{E}\|q_1\|^p.$$
(120)

The proof is complete.

Proof of Theorem 18

For any $\nu_0, \tilde{\nu}_0 \in \mathcal{P}_p(\mathbb{R}^d)$, there exists a couple $x_0 \sim \nu_0$ and $\tilde{x}_0 \sim \tilde{\nu}_0$ independent of $(M_k, q_k)_{k \in \mathbb{N}}$ and $\mathcal{W}_p^p(\nu_0, \tilde{\nu}_0) = \mathbb{E} \|x_0 - \tilde{x}_0\|^p$. We define x_k and \tilde{x}_k starting from x_0 and \tilde{x}_0 respectively, via the iterates

$$x_k = M_k x_{k-1} + q_k, (121)$$

$$\tilde{x}_k = M_k \tilde{x}_{k-1} + q_k, \tag{122}$$

and let ν_k and $\tilde{\nu}_k$ denote the probability laws of x_k and \tilde{x}_k respectively. For any $p \geq 1$, since $\mathbb{E}||M_k||^p < \infty$ and $\mathbb{E}||q_k||^p < \infty$, we have $\nu_k, \tilde{\nu}_k \in \mathcal{P}_p(\mathbb{R}^d)$ for any k. Moreover, we have

$$x_k - \tilde{x}_k = M_k(x_{k-1} - \tilde{x}_{k-1}), \tag{123}$$

which yields that

$$\begin{split} \mathbb{E}\|x_{k} - \tilde{x}_{k}\|^{p} &\leq \mathbb{E}\left[\|M_{k}(x_{k-1} - \tilde{x}_{k-1})\|^{p}\right] \\ &\leq \mathbb{E}\left[\|M_{k}\|^{p}\right] \mathbb{E}\left[\|x_{k-1} - \tilde{x}_{k-1}\|^{p}\right] = \hat{h}^{(g)}(p)\mathbb{E}\left[\|x_{k-1} - \tilde{x}_{k-1}\|^{p}\right], \end{split}$$

which by iterating implies that

$$\mathcal{W}_{p}^{p}(\nu_{k}, \tilde{\nu}_{k}) \leq \mathbb{E}\|x_{k} - \tilde{x}_{k}\|^{p} \leq (\hat{h}^{(g)}(p))^{k} \mathbb{E}\|x_{0} - \tilde{x}_{0}\|^{p} = (\hat{h}^{(g)}(p))^{k} \mathcal{W}_{p}^{p}(\nu_{0}, \tilde{\nu}_{0}). \tag{124}$$

By taking $\tilde{\nu}_0 = \nu_{\infty}$, the probability law of the stationary distribution x_{∞} , we conclude that

$$\mathcal{W}_p(\nu_k, \nu_\infty) \le \left(\left(\hat{h}^{(g)}(p) \right)^{1/q} \right)^k \mathcal{W}_p(\nu_0, \nu_\infty). \tag{125}$$

The proof is complete.

Proof of Theorem 19

When the stationary distribution of the Markovian stepsizes is uniform on the set (44), we have

$$\hat{h}^{(g)}(s) = \frac{1}{K} \mathbb{E}\left[\left\|I - \frac{\bar{\eta}}{b}H\right\|^{s}\right] + \frac{1}{K} \sum_{j=1}^{\frac{K-1}{2}} \left(\mathbb{E}\left[\left\|I - \frac{\bar{\eta} - j\delta}{b}H\right\|^{s}\right] + \mathbb{E}\left[\left\|I - \frac{\bar{\eta} + j\delta}{b}H\right\|^{s}\right]\right). \tag{126}$$

It suffices to show that for any $s \ge 1$, $\hat{h}^{(g)}(s)$ is increasing in δ . It suffices to show that for any $s \ge 1$ and $j = 1, \ldots, \frac{K-1}{2}$,

$$\hat{h}_{j}^{(g)}(s) := \mathbb{E}\left[\left\|I - \frac{\bar{\eta} - j\delta}{b}H\right\|^{s}\right] + \mathbb{E}\left[\left\|I - \frac{\bar{\eta} + j\delta}{b}H\right\|^{s}\right]$$
(127)

is increasing in δ . By adapting the proof of Lemma 13 (Lemma 22 in Gürbüzbalaban et al. (2021)), one can show that the function

$$f(x) := \mathbb{E}\left[\left\|I - \frac{x}{h}H\right\|^{s}\right] \tag{128}$$

is convex in x for any $s \ge 1$. It remains to show that $f(\bar{\eta} - j\delta) + f(\bar{\eta} + j\delta)$ is increasing in δ . We claim that

$$F(x;a) := f(x-a) + f(x+a)$$
(129)

is increasing in x for any $x \ge a > 0$. To see this, we can compute that F'(a; a) = 0 and $F''(x; a) = f''(x - a) + f''(x + a) \ge 0$ since f(x) is convex in x, which implies that $F'(x; a) \ge 0$ for any $x \ge a$ and thus F(x; a) is increasing in x for any $x \ge a > 0$. Hence, the lower bound for the tail-index $\hat{\alpha}^{(g)}$ is decreasing δ provided that $\hat{\alpha}^{(g)} > 1$.

Next, let us show that $\hat{\alpha}^{(g)}$ is increasing in K (where we recall that K is odd without loss of generality) for any $\hat{\alpha}^{(g)} \geq 1$. Let $\hat{h}^{(g)}(s;K) = \hat{h}^{(g)}(s)$ that emphasizes the dependence on K. Let us show that $\hat{h}^{(g)}(s;K+2) \geq \hat{h}^{(g)}(s;K)$ for any odd K and $s \geq 1$. We can compute that

$$\begin{split} \hat{h}^{(g)}(s;K+2) - \hat{h}^{(g)}(s;K) &= \left(\frac{1}{K+2} - \frac{1}{K}\right) \mathbb{E}\left[\left\|I - \frac{\bar{\eta}}{b}H\right\|^s\right] \\ &+ \left(\frac{1}{K+2} - \frac{1}{K}\right) \sum_{j=1}^{K-1} \left(\mathbb{E}\left[\left\|I - \frac{\bar{\eta} - j\delta}{b}H\right\|^s\right] + \mathbb{E}\left[\left\|I - \frac{\bar{\eta} + j\delta}{b}H\right\|^s\right]\right) \\ &+ \frac{1}{K+2} \left(\mathbb{E}\left[\left\|I - \frac{\bar{\eta} - \frac{K+1}{2}\delta}{b}H\right\|^s\right] + \mathbb{E}\left[\left\|I - \frac{\bar{\eta} + \frac{K+1}{2}\delta}{b}H\right\|^s\right]\right). \end{split}$$

Therefore, it suffices to show that

$$\mathbb{E}\left[\left\|I - \frac{\bar{\eta} - \frac{K+1}{2}\delta}{b}H\right\|^{s}\right] + \mathbb{E}\left[\left\|I - \frac{\bar{\eta} + \frac{K+1}{2}\delta}{b}H\right\|^{s}\right] \\
\geq \frac{2}{K}\mathbb{E}\left[\left\|I - \frac{\bar{\eta}}{b}H\right\|^{s}\right] + \frac{2}{K}\sum_{i=1}^{\frac{K-1}{2}}\left(\mathbb{E}\left[\left\|I - \frac{\bar{\eta} - j\delta}{b}H\right\|^{s}\right] + \mathbb{E}\left[\left\|I - \frac{\bar{\eta} + j\delta}{b}H\right\|^{s}\right]\right). \tag{130}$$

Since the function f(x) defined in (128) is convex for any $s \ge 1$, for any $j = 0, 1, 2, \dots, \frac{K-1}{2}$,

$$\mathbb{E}\left[\left\|I - \frac{\bar{\eta} - j\delta}{b}H\right\|^{s}\right] + \mathbb{E}\left[\left\|I - \frac{\bar{\eta} + j\delta}{b}H\right\|^{s}\right] \\
\leq \mathbb{E}\left[\left\|I - \frac{\bar{\eta} - \frac{K+1}{2}\delta}{b}H\right\|^{s}\right] + \mathbb{E}\left[\left\|I - \frac{\bar{\eta} + \frac{K+1}{2}\delta}{b}H\right\|^{s}\right], \tag{131}$$

which implies that

$$\begin{split} &\frac{2}{K}\mathbb{E}\left[\left\|I-\frac{\bar{\eta}}{b}H\right\|^{s}\right]+\frac{2}{K}\sum_{j=1}^{\frac{K-1}{2}}\left(\mathbb{E}\left[\left\|I-\frac{\bar{\eta}-j\delta}{b}H\right\|^{s}\right]+\mathbb{E}\left[\left\|I-\frac{\bar{\eta}+j\delta}{b}H\right\|^{s}\right]\right)\\ &\leq \left(\frac{1}{K}+\frac{2}{K}\frac{K-1}{2}\right)\left(\mathbb{E}\left[\left\|I-\frac{\bar{\eta}-\frac{K+1}{2}\delta}{b}H\right\|^{s}\right]+\mathbb{E}\left[\left\|I-\frac{\bar{\eta}+\frac{K+1}{2}\delta}{b}H\right\|^{s}\right]\right)\\ &=\mathbb{E}\left[\left\|I-\frac{\bar{\eta}-\frac{K+1}{2}\delta}{b}H\right\|^{s}\right]+\mathbb{E}\left[\left\|I-\frac{\bar{\eta}+\frac{K+1}{2}\delta}{b}H\right\|^{s}\right], \end{split}$$

which proves (130). Hence, the lower bound for the tail-index $\hat{\alpha}^{(g)}$ is decreasing K provided that $\hat{\alpha}^{(g)} \geq 1$. The proof is complete.

Proof of Theorem 20

When the stationary distribution of the Markovian stepsizes is uniform on the set (45), we have

$$\begin{split} \hat{h}^{(g)}(s) &= \frac{1}{2^n+1} \mathbb{E}\left[\left\| I - \frac{\bar{\eta}}{b} H \right\|^s \right] \\ &+ \frac{1}{2^n+1} \sum_{j=1}^{2^{n-1}} \left(\mathbb{E}\left[\left\| I - \frac{\bar{\eta} - j\frac{R}{2^{n-1}}}{b} H \right\|^s \right] + \mathbb{E}\left[\left\| I - \frac{\bar{\eta} + j\frac{R}{2^{n-1}}}{b} H \right\|^s \right] \right). \end{split}$$

Let us use the notation $\hat{h}^{(g)}(s;n) := \hat{h}^{(g)}(s)$ to emphasize the dependence on n. We can compute that

$$\begin{split} \hat{h}^{(g)}(s;n) - \hat{h}^{(g)}(s;n+1) \\ &= \left(\frac{1}{2^n+1} - \frac{1}{2^{n+1}+1}\right) \mathbb{E}\left[\left\|I - \frac{\bar{\eta}}{b}H\right\|^s\right] \\ &+ \frac{1}{2^n+1} \sum_{j=1}^{2^{n-1}} \left(\mathbb{E}\left[\left\|I - \frac{\bar{\eta} - j\frac{R}{2^{n-1}}}{b}H\right\|^s\right] + \mathbb{E}\left[\left\|I - \frac{\bar{\eta} + j\frac{R}{2^{n-1}}}{b}H\right\|^s\right]\right) \\ &- \frac{1}{2^{n+1}+1} \sum_{j=1}^{2^n} \left(\mathbb{E}\left[\left\|I - \frac{\bar{\eta} - j\frac{R}{2^n}}{b}H\right\|^s\right] + \mathbb{E}\left[\left\|I - \frac{\bar{\eta} + j\frac{R}{2^n}}{b}H\right\|^s\right]\right) \\ &= \left(\frac{1}{2^n+1} - \frac{1}{2^{n+1}+1}\right) \mathbb{E}\left[\left\|I - \frac{\bar{\eta}}{b}H\right\|^s\right] \\ &+ \left(\frac{1}{2^n+1} - \frac{1}{2^{n+1}+1}\right) \sum_{j=1}^{2^{n-1}} \left(\mathbb{E}\left[\left\|I - \frac{\bar{\eta} - j\frac{R}{2^{n-1}}}{b}H\right\|^s\right] + \mathbb{E}\left[\left\|I - \frac{\bar{\eta} + j\frac{R}{2^{n-1}}}{b}H\right\|^s\right]\right) \\ &- \frac{1}{2^{n+1}+1} \sum_{j=1}^{2^{n-1}} \left(\mathbb{E}\left[\left\|I - \frac{\bar{\eta} - (2j-1)\frac{R}{2^n}}{b}H\right\|^s\right] + \mathbb{E}\left[\left\|I - \frac{\bar{\eta} + (2j-1)\frac{R}{2^n}}{b}H\right\|^s\right]\right). \end{split}$$

By adapting the proof of Lemma 13 (Lemma 22 in Gürbüzbalaban et al. (2021)), one can show that the function

$$f(x) := \mathbb{E}\left[\left\|I - \frac{x}{b}H\right\|^{s}\right] \tag{132}$$

is convex in x for any $s \ge 1$. Therefore, by Jensen's inequality,

$$\mathbb{E}\left[\left\|I-\frac{\bar{\eta}-(2j-1)\frac{R}{2^n}}{b}H\right\|^s\right] \leq \frac{1}{2}\mathbb{E}\left[\left\|I-\frac{\bar{\eta}-(j-1)\frac{R}{2^{n-1}}}{b}H\right\|^s\right] + \frac{1}{2}\mathbb{E}\left[\left\|I-\frac{\bar{\eta}-j\frac{R}{2^{n-1}}}{b}H\right\|^s\right],$$

and similarly

$$\mathbb{E}\left[\left\|I - \frac{\bar{\eta} + (2j-1)\frac{R}{2^n}}{b}H\right\|^s\right] \leq \frac{1}{2}\mathbb{E}\left[\left\|I - \frac{\bar{\eta} + (j-1)\frac{R}{2^{n-1}}}{b}H\right\|^s\right] + \frac{1}{2}\mathbb{E}\left[\left\|I - \frac{\bar{\eta} + j\frac{R}{2^{n-1}}}{b}H\right\|^s\right],$$

which implies that

$$\begin{split} \hat{h}^{(g)}(s;n) &- \hat{h}^{(g)}(s;n+1) \\ &\geq \left(\frac{1}{2^n+1} - \frac{2}{2^{n+1}+1}\right) \mathbb{E}\left[\left\|I - \frac{\bar{\eta}}{b}H\right\|^s\right] \\ &+ \left(\frac{1}{2^n+1} - \frac{2}{2^{n+1}+1}\right) \sum_{j=1}^{2^{n-1}-1} \left(\mathbb{E}\left[\left\|I - \frac{\bar{\eta} - j\frac{R}{2^{n-1}}}{b}H\right\|^s\right] + \mathbb{E}\left[\left\|I - \frac{\bar{\eta} + j\frac{R}{2^{n-1}}}{b}H\right\|^s\right]\right) \\ &+ \left(\frac{1}{2^n+1} - \frac{\frac{3}{2}}{2^{n+1}+1}\right) \left(\mathbb{E}\left[\left\|I - \frac{\bar{\eta} - 2^{n-1}\frac{R}{2^{n-1}}}{b}H\right\|^s\right] + \mathbb{E}\left[\left\|I - \frac{\bar{\eta} + 2^{n-1}\frac{R}{2^{n-1}}}{b}H\right\|^s\right]\right) \\ &= -\frac{1}{(2^n+1)(2^{n+1}+1)} \mathbb{E}\left[\left\|I - \frac{\bar{\eta}}{b}H\right\|^s\right] \\ &- \frac{1}{(2^n+1)(2^{n+1}+1)} \sum_{j=1}^{2^{n-1}-1} \left(\mathbb{E}\left[\left\|I - \frac{\bar{\eta} - j\frac{R}{2^{n-1}}}{b}H\right\|^s\right] + \mathbb{E}\left[\left\|I - \frac{\bar{\eta} + j\frac{R}{2^{n-1}}}{b}H\right\|^s\right]\right) \\ &+ \left(\frac{1}{2^n+1} - \frac{\frac{3}{2}}{2^{n+1}+1}\right) \left(\mathbb{E}\left[\left\|I - \frac{\bar{\eta} - 2^{n-1}\frac{R}{2^{n-1}}}{b}H\right\|^s\right] + \mathbb{E}\left[\left\|I - \frac{\bar{\eta} + j\frac{R}{2^{n-1}}}{b}H\right\|^s\right]\right). \end{split}$$

Since we proved in the proof of Theorem 19 that f(x-a) + f(x+a) is increasing in x for any $x \ge a > 0$, we have

$$\begin{split} \hat{h}^{(g)}(s;n) - \hat{h}^{(g)}(s;n+1) \\ &\geq -\frac{1}{(2^n+1)(2^{n+1}+1)} \frac{1}{2} \left(\mathbb{E} \left[\left\| I - \frac{\bar{\eta} - 2^{n-1} \frac{R}{2^{n-1}}}{b} H \right\|^s \right] + \mathbb{E} \left[\left\| I - \frac{\bar{\eta} + 2^{n-1} \frac{R}{2^{n-1}}}{b} H \right\|^s \right] \right) \\ &- \frac{1}{(2^n+1)(2^{n+1}+1)} \cdot \sum_{j=1}^{2^{n-1}-1} \left(\mathbb{E} \left[\left\| I - \frac{\bar{\eta} - 2^{n-1} \frac{R}{2^{n-1}}}{b} H \right\|^s \right] + \mathbb{E} \left[\left\| I - \frac{\bar{\eta} + 2^{n-1} \frac{R}{2^{n-1}}}{b} H \right\|^s \right] \right) \\ &+ \left(\frac{1}{2^n+1} - \frac{\frac{3}{2}}{2^{n+1}+1} \right) \cdot \left(\mathbb{E} \left[\left\| I - \frac{\bar{\eta} - 2^{n-1} \frac{R}{2^{n-1}}}{b} H \right\|^s \right] + \mathbb{E} \left[\left\| I - \frac{\bar{\eta} + 2^{n-1} \frac{R}{2^{n-1}}}{b} H \right\|^s \right] \right) = 0. \end{split}$$

Hence $\hat{h}^{(g)}(s;n)$ is decreasing in n provided that $s \ge 1$ and therefore the lower bound for the tail-index $\hat{\alpha}^{(g)}$ is increasing in n provided that $\hat{\alpha}^{(g)} \ge 1$. This completes the proof.

Proof of Proposition 10

Under the assumption that the stationary distribution of the Markovian stepsizes is uniform on the set (6), we have

$$\mathbb{P}(\eta = \eta_i) = \frac{1}{m}, \qquad i = 1, 2, \dots, m,$$
(133)

so that

$$\hat{h}^{(g)}(s) = \mathbb{E}\left[\left\|I - \frac{\eta}{b}H\right\|^{s}\right] = \frac{1}{m} \sum_{i=1}^{m} \mathbb{E}\left[\left\|I - \frac{\eta_{i}}{b}H\right\|^{s}\right]. \tag{134}$$

On the other hand, we recall that the lower bound for the tail-index $\hat{\alpha}^{(m)}$ for the SGD with cyclic stepsizes is the unique positive value such that $\hat{h}^{(m)}$ ($\hat{\alpha}^{(m)}$) = 1. By the inequality of arithmetic and geometric means,

we obtain

$$\hat{h}^{(m)}(s) \le \frac{1}{m} \sum_{i=1}^{m} \mathbb{E}\left[\left\| I - \frac{\eta_i}{b} H \right\|^s \right] = \hat{h}^{(g)}(s). \tag{135}$$

Since η_i is not constant, the above inequality is strict. Therefore, we conclude that the lower bound for the tail-index $\hat{\alpha}^{(g)}$ is strictly less than the lower bound for the tail-index $\hat{\alpha}^{(m)}$ for SGD with cyclic stepsizes. The proof is complete.

Proof of Lemma 4

The proof is similar to the proof of Lemma 1 and is hence omitted here.

Proof of Theorem 21

The proof is similar to the proof of Theorem 14 and is hence omitted here.

Proof of Corollary 3

The proof is similar to the proof of Corollary 1 and is hence omitted here.

Proof of Lemma 5

First of all, the Markov chain exhibits a unique stationary distribution $\pi_i := \mathbb{P}(\eta_0 = \eta_i)$ that satisfy the equations:

$$\pi_{1} = (1 - p)\pi_{2} + p\pi_{m}, \qquad \pi_{2} = \pi_{1} + (1 - p)\pi_{3},$$

$$\pi_{3} = p\pi_{2} + (1 - p)\pi_{4},$$

$$\dots$$

$$\pi_{K-2} = p\pi_{K-3} + (1 - p)\pi_{K-1}, \qquad \pi_{K-1} = p\pi_{K-2},$$

$$\pi_{K} = p\pi_{K-1} + (1 - p)\pi_{K+1}, \qquad \pi_{K+1} = \pi_{K} + (1 - p)\pi_{K+2},$$

$$\pi_{K+2} = p\pi_{K+1} + (1 - p)\pi_{K+3},$$

$$\dots$$

$$\pi_{m-1} = p\pi_{m-2} + (1 - p)\pi_{m}, \qquad \pi_{m} = p\pi_{m-1}.$$

Let us solve for $(\pi_i)_{i=1}^m$. First, $\pi_{m-1} = \frac{\pi_m}{p}$ and for any $K+1 \leq i \leq m-2$, we have

$$\pi_{i+1} = p\pi_i + (1-p)\pi_{i+2},\tag{136}$$

and we can solve the characteristic equation:

$$(1-p)x^2 - x + p = 0, (137)$$

to obtain $x = \frac{p}{1-p}$ or x = 1, which implies that for any $K + 1 \le i \le m - 2$,

$$\pi_i = d_1 \left(\frac{p}{1-p}\right)^i + d_2, \tag{138}$$

where d_1 and d_2 can be determined via the equations:

$$d_1 \left(\frac{p}{1-p}\right)^m + d_2 = \pi_m, (139)$$

$$d_1 \left(\frac{p}{1-p}\right)^{m-1} + d_2 = \frac{\pi_m}{p},\tag{140}$$

so that

$$d_1 = \frac{p-1}{2p-1} \left(\frac{1-p}{p}\right)^m \pi_m, \qquad d_2 = \frac{p}{2p-1} \pi_m. \tag{141}$$

Hence, for any $K+1 \le i \le m-2$, we have

$$\pi_i = \frac{p-1}{2p-1} \left(\frac{1-p}{p} \right)^{m-i} \pi_m + \frac{p}{2p-1} \pi_m.$$
 (142)

Therefore,

$$\pi_{K} = \pi_{K+1} - (1-p)\pi_{K+2}$$

$$= \frac{p-1}{2p-1} \left(\frac{1-p}{p}\right)^{m-K-1} \pi_{m} + \frac{p}{2p-1}\pi_{m} - (1-p) \left(\frac{p-1}{2p-1} \left(\frac{1-p}{p}\right)^{m-K-2} \pi_{m} + \frac{p}{2p-1}\pi_{m}\right)$$

$$= \frac{p(p-1)}{2p-1} \left(\frac{1-p}{p}\right)^{m-K} \pi_{m} + \frac{p^{2}}{2p-1}\pi_{m},$$

and

$$\pi_{K-1} = \frac{\pi_K}{p} - \frac{1-p}{p} \pi_{K+1}$$

$$= \frac{p-1}{2p-1} \left(\frac{1-p}{p}\right)^{m-K} \pi_m + \frac{p}{2p-1} \pi_m - \frac{p-1}{2p-1} \left(\frac{1-p}{p}\right)^{m-K} \pi_m - \frac{1-p}{2p-1} \pi_m$$

$$= \pi_m.$$

Similar as before, we obtain that $\pi_{K-2} = \frac{\pi_m}{p}$ and for any $2 \le i \le K-3$,

$$\pi_i = \frac{p-1}{2p-1} \left(\frac{1-p}{p}\right)^{K-i} \pi_m + \frac{p}{2p-1} \pi_m.$$
 (143)

Moreover, we can compute that

$$\pi_{1} = \pi_{2} - (1 - p)\pi_{3}$$

$$= \frac{p - 1}{2p - 1} \left(\frac{1 - p}{p}\right)^{K - 2} \pi_{m} + \frac{p}{2p - 1}\pi_{m} - (1 - p) \left(\frac{p - 1}{2p - 1} \left(\frac{1 - p}{p}\right)^{K - 3} \pi_{m} + \frac{p}{2p - 1}\pi_{m}\right)$$

$$= (1 - p)\frac{p - 1}{2p - 1} \left(\frac{1 - p}{p}\right)^{K - 2} \pi_{m} + \frac{p^{2}}{2p - 1}\pi_{m}.$$

Finally, the constraint $\sum_{i=1}^{m} \pi_i = 1$ yields that

$$(1-p)\frac{p-1}{2p-1}\left(\frac{1-p}{p}\right)^{K-2}\pi_m + \frac{p^2}{2p-1}\pi_m + \sum_{i=2}^{K-1}\left(\frac{p-1}{2p-1}\left(\frac{1-p}{p}\right)^{K-i}\pi_m + \frac{p}{2p-1}\pi_m\right) \\ + \frac{p(p-1)}{2p-1}\left(\frac{1-p}{p}\right)^{m-K}\pi_m + \frac{p^2}{2p-1}\pi_m + \sum_{i=K+1}^m\left(\frac{p-1}{2p-1}\left(\frac{1-p}{p}\right)^{m-i}\pi_m + \frac{p}{2p-1}\pi_m\right) = 1,$$

which implies that

$$-\frac{(1-p)^2}{2p-1} \left(\frac{1-p}{p}\right)^{K-2} + \frac{2p^2}{2p-1} + \frac{(m-2)p}{2p-1} + \frac{(1-p)^2}{(2p-1)^2} \left(\left(\frac{1-p}{p}\right)^{K-2} - 1\right) + \frac{p(p-1)}{2p-1} \left(\frac{1-p}{p}\right)^{m-K} + \frac{p(p-1)}{(2p-1)^2} \left(1 - \left(\frac{1-p}{p}\right)^{m-K}\right) = \frac{1}{\pi_m},$$

so that

$$\frac{2p^2 + (m-2)p}{2p-1} + \frac{2(1-p)^3}{(2p-1)^2} \left(\frac{1-p}{p}\right)^{K-2} + \frac{2p(p-1)^2}{(2p-1)^2} \left(\frac{1-p}{p}\right)^{m-K} + \frac{p-1}{(2p-1)^2} = \frac{1}{\pi_m},$$

which implies that

$$\pi_m = \left(\frac{4p^3 + 2(m-3)p^2 - (m-3)p - 1}{(2p-1)^2} + \frac{2p^3}{(2p-1)^2} \left(\frac{1-p}{p}\right)^{K+1} + \frac{2p(p-1)^2}{(2p-1)^2} \left(\frac{1-p}{p}\right)^{m-K}\right)^{-1}.$$

This completes the proof.

Proof of Proposition 11

We can compute that

$$h^{(r)}(s; \eta_1, \eta_j) = \mathbb{E}_H \left[\left\| \left(I - \frac{\eta_2}{b} H \right) e_1 \right\|^s \right] \left(1_{j=2} + 1_{j \neq 2} h^{(r)}(s; \eta_2, \eta_j) \right),$$

$$h^{(r)}(s; \eta_K, \eta_j) = \mathbb{E}_H \left[\left\| \left(I - \frac{\eta_{K+1}}{b} H \right) e_1 \right\|^s \right] \left(1_{j=K+1} + 1_{j \neq K+1} h^{(r)}(s; \eta_{K+1}, \eta_j) \right),$$

and for any i = 2, ..., K - 1, K + 1, ..., m

$$h^{(r)}(s; \eta_i, \eta_j) = p \mathbb{E}_H \left[\left\| \left(I - \frac{\eta_{i+1}}{b} H \right) e_1 \right\|^s \right] \left(1_{j=i+1} + 1_{j \neq i+1} h^{(r)}(s; \eta_{i+1}, \eta_j) \right) + (1 - p) \mathbb{E}_H \left[\left\| \left(I - \frac{\eta_{i-1}}{b} H \right) e_1 \right\|^s \right] \left(1_{j=i-1} + 1_{j \neq i-1} h^{(r)}(s; \eta_{i-1}, \eta_j) \right).$$

To simplify the notation, we define:

$$h_{ij} := h^{(r)}(s; \eta_i, \eta_j), \qquad a_i := \mathbb{E}_H \left[\left\| \left(I - \frac{\eta_i}{h} H \right) e_1 \right\|^s \right]. \tag{144}$$

Then, we have

$$h_{1j} = a_2 (1_{j=2} + 1_{j\neq 2} h_{2j}),$$

 $h_{Kj} = a_{K+1} (1_{j=K+1} + 1_{j\neq K+1} h_{(K+1)j}),$

and for any i = 2, ..., K - 1, K + 1, ..., m,

$$h_{ij} = pa_{i+1} \left(1_{j=i+1} + 1_{j \neq i+1} h_{(i+1)j} \right) + (1-p)a_{i-1} \left(1_{j=i-1} + 1_{j \neq i-1} h_{(i-1)j} \right).$$

Let us define the vectors $h^j = [h_{1j}, h_{2j}, \dots, h_{mj}]^T$, $p^j = [p_{1j}, p_{2j}, \dots, p_{mj}]^T$, where for any $i = 2, \dots, K - 1, K + 1, \dots, m$

$$p_{i,i} = pa_{i+1} 1_{i=i+1} + (1-p)a_{i-1} 1_{i=i-1}, \tag{145}$$

and

$$p_{1j} = a_2 1_{j=2}, \qquad p_{Kj} = a_{K+1} 1_{j=K+1},$$

and the matrices $Q^j = (Q^j_{i\ell})_{1 \leq i,\ell \leq m}$ such that for any $i = 2, \ldots, K-1, K+1, \ldots, m$

$$Q_{i\ell}^{j} = pa_{i+1}1_{j\neq i+1}1_{\ell=i+1} + (1-p)a_{i-1}1_{j\neq i-1}1_{\ell=i-1},$$
(146)

and

$$Q_{1\ell}^j = 1_{j \neq 2} 1_{\ell=2}, \qquad Q_{K\ell}^j = 1_{j \neq K+1} 1_{\ell=K+1}.$$

Thus, we have

$$h^j = p^j + Q^j h^j, (147)$$

such that

$$h^j = (I - Q^j)^{-1} p^j. (148)$$

This completes the proof.

Proof of Lemma 6

It is easy to compute that:

$$\mathbb{P}(r_1 = 1) = 1 - p, \qquad \mathbb{P}(r_1 = k) = p^2 (1 - p)^{k - 2}, \qquad k = 2, 3, \dots,$$
(149)

where r_1 is defined in (8). Conditional on $\eta_0 = \eta_l$, we have

$$\mathbb{E}_{\eta_{0}=\eta_{l}}\left[\prod_{i=1}^{r_{1}}\mathbb{E}_{H}\left[\left\|\left(I-\frac{\eta_{i}}{b}H\right)e_{1}\right\|^{s}\right]\right] \\
= (1-p)\mathbb{E}_{H}\left[\left\|\left(I-\frac{\eta_{l}}{b}H\right)e_{1}\right\|^{s}\right] + \sum_{k=2}^{\infty}p^{2}(1-p)^{k-2}\mathbb{E}_{H}\left[\left\|\left(I-\frac{\eta_{l}}{b}H\right)e_{1}\right\|^{s}\right]\left(\mathbb{E}_{H}\left[\left\|\left(I-\frac{\eta_{u}}{b}H\right)e_{1}\right\|^{s}\right]\right)^{k-1} \\
= \frac{\mathbb{E}_{H}\left[\left\|\left(I-\frac{\eta_{l}}{b}H\right)e_{1}\right\|^{s}\right](1-p+(2p-1)\mathbb{E}_{H}\left[\left\|\left(I-\frac{\eta_{u}}{b}H\right)e_{1}\right\|^{s}\right])}{1-(1-p)\mathbb{E}_{H}\left[\left\|\left(I-\frac{\eta_{u}}{b}H\right)e_{1}\right\|^{s}\right]}, \tag{150}$$

where we used the assumption that $(1-p)\mathbb{E}_H\left[\left\|\left(I-\frac{\eta_u}{b}H\right)e_1\right\|^s\right]<1$ and moreover

$$\mathbb{E}_{\eta_0 = \eta_l} \left[\sum_{i=1}^{r_1} \mathbb{E}_H \left[\log \left\| \left(I - \frac{\eta_i}{b} H \right) e_1 \right\| \right] \right]$$

$$= (1 - p) \mathbb{E}_H \left[\log \left\| \left(I - \frac{\eta_l}{b} H \right) e_1 \right\| \right]$$

$$+ \sum_{k=2}^{\infty} p^2 (1 - p)^{k-2} \left(\mathbb{E}_H \left[\log \left\| \left(I - \frac{\eta_l}{b} H \right) e_1 \right\| \right] + (k - 1) \mathbb{E}_H \left[\log \left\| \left(I - \frac{\eta_u}{b} H \right) e_1 \right\| \right] \right)$$

$$= \mathbb{E}_H \left[\log \left\| \left(I - \frac{\eta_l}{b} H \right) e_1 \right\| \right] + \mathbb{E}_H \left[\log \left\| \left(I - \frac{\eta_u}{b} H \right) e_1 \right\| \right],$$

where we applied Lemma 15 to obtain the last equality above.

Similarly, we can compute that

$$\mathbb{E}_{\eta_{0}=\eta_{u}}\left[\prod_{i=1}^{r_{1}}\mathbb{E}_{H}\left[\left\|\left(I-\frac{\eta_{i}}{b}H\right)e_{1}\right\|^{s}\right]\right] \\
=\frac{\mathbb{E}_{H}\left[\left\|\left(I-\frac{\eta_{u}}{b}H\right)e_{1}\right\|^{s}\right]\left(1-p+(2p-1)\mathbb{E}_{H}\left[\left\|\left(I-\frac{\eta_{l}}{b}H\right)e_{1}\right\|^{s}\right]\right)}{1-(1-p)\mathbb{E}_{H}\left[\left\|\left(I-\frac{\eta_{l}}{b}H\right)e_{1}\right\|^{s}\right]},$$
(151)

where we used the assumption that $(1-p)\mathbb{E}_H\left[\left\|\left(I-\frac{\eta_l}{b}H\right)e_1\right\|^s\right]<1$ and moreover

$$\mathbb{E}_{\eta_0 = \eta_u} \left[\sum_{i=1}^{r_1} \mathbb{E}_H \left[\log \left\| \left(I - \frac{\eta_i}{b} H \right) e_1 \right\| \right] \right] = \mathbb{E}_H \left[\log \left\| \left(I - \frac{\eta_i}{b} H \right) e_1 \right\| \right] + \mathbb{E}_H \left[\log \left\| \left(I - \frac{\eta_u}{b} H \right) e_1 \right\| \right].$$

Since the Markov chain exhibits a unique stationary distribution $\mathbb{P}(\eta_0 = \eta_\ell) = \mathbb{P}(\eta_0 = \eta_u) = \frac{1}{2}$, we conclude that

$$\mathbb{E}\left[\prod_{i=1}^{r_{1}}\mathbb{E}_{H}\left[\left\|\left(I-\frac{\eta_{i}}{b}H\right)e_{1}\right\|^{s}\right]\right] = \frac{\mathbb{E}_{H}\left[\left\|\left(I-\frac{\eta_{i}}{b}H\right)e_{1}\right\|^{s}\right]\left(1-p+(2p-1)\mathbb{E}_{H}\left[\left\|\left(I-\frac{\eta_{u}}{b}H\right)e_{1}\right\|^{s}\right]\right)}{2(1-(1-p)\mathbb{E}_{H}\left[\left\|\left(I-\frac{\eta_{u}}{b}H\right)e_{1}\right\|^{s}\right]\right)} + \frac{\mathbb{E}_{H}\left[\left\|\left(I-\frac{\eta_{u}}{b}H\right)e_{1}\right\|^{s}\right]\left(1-p+(2p-1)\mathbb{E}_{H}\left[\left\|\left(I-\frac{\eta_{u}}{b}H\right)e_{1}\right\|^{s}\right]\right)}{2(1-(1-p)\mathbb{E}_{H}\left[\left\|\left(I-\frac{\eta_{u}}{b}H\right)e_{1}\right\|^{s}\right]\right)}, \tag{152}$$

and

$$\mathbb{E}\left[\sum_{i=1}^{r_1} \mathbb{E}_H\left[\log\left\|\left(I - \frac{\eta_i}{b}H\right)e_1\right\|\right]\right] = \mathbb{E}_H\left[\log\left\|\left(I - \frac{\eta_l}{b}H\right)e_1\right\|\right] + \mathbb{E}_H\left[\log\left\|\left(I - \frac{\eta_u}{b}H\right)e_1\right\|\right].$$

The proof is complete.

Proof of Corollary 4

Since $c^{(r)} = \tilde{h}^{(r)}(2)$, it immediately follows from Lemma 6 that

$$c^{(r)} = \frac{\mathbb{E}_{H} \left[\left\| \left(I - \frac{\eta_{l}}{b} H \right) e_{1} \right\|^{2} \right] \left(1 - p + (2p - 1) \mathbb{E}_{H} \left[\left\| \left(I - \frac{\eta_{u}}{b} H \right) e_{1} \right\|^{2} \right] \right)}{2 \left(1 - \left(1 - p \right) \mathbb{E}_{H} \left[\left\| \left(I - \frac{\eta_{u}}{b} H \right) e_{1} \right\|^{2} \right] \right)} + \frac{\mathbb{E}_{H} \left[\left\| \left(I - \frac{\eta_{u}}{b} H \right) e_{1} \right\|^{2} \right] \left(1 - p + (2p - 1) \mathbb{E}_{H} \left[\left\| \left(I - \frac{\eta_{l}}{b} H \right) e_{1} \right\|^{2} \right] \right)}{2 \left(1 - \left(1 - p \right) \mathbb{E}_{H} \left[\left\| \left(I - \frac{\eta_{l}}{b} H \right) e_{1} \right\|^{2} \right] \right)}.$$
(153)

Moreover, we can compute that

$$\mathbb{E}_{H}\left[\left\|\left(I - \frac{\eta_{l}}{b}H\right)e_{1}\right\|^{2}\right] = \mathbb{E}\left[1 - \frac{2\eta_{l}\sigma^{2}}{b}X + \frac{\eta_{l}^{2}\sigma^{4}}{b^{2}}(X^{2} + XY)\right]$$

$$= 1 - 2\eta_{l}\sigma^{2} + \frac{\eta_{l}^{2}\sigma^{4}}{b}(d + b + 1), \tag{154}$$

where X, Y are independent and X is chi-square random variable with degree of freedom b and Y is a chi-square random variable with degree of freedom (d-1). Similarly, we have

$$\mathbb{E}_{H} \left[\left\| \left(I - \frac{\eta_{u}}{b} H \right) e_{1} \right\|^{2} \right] = 1 - 2\eta_{u} \sigma^{2} + \frac{\eta_{u}^{2} \sigma^{4}}{b} (d + b + 1). \tag{155}$$

Finally, by plugging (154) and (155) into (153), we complete the proof.

D.6 Proofs of Results in Section C

Proof of Lemma 7

If we have i.i.d. Guassian data, i.e. $a_i \sim \mathcal{N}(0, \sigma^2 I_d)$ are Gaussian distributed for every i, then conditional on the stepsize η_k , due to spherical symmetry of the isotropic Gaussian distribution, the distribution of $\frac{\|M_k x\|}{\|x\|}$ does not depend on the choice of $x \in \mathbb{R}^d \setminus \{0\}$ and is i.i.d. over k with the same distribution as $\|M_1 e_1\|$ where we chose $x = e_1$, where e_1 is the first basis vector in \mathbb{R}^d .

To see this, for any $x \in \mathbb{R}^d$ with ||x|| = 1, we can write $x = Re_1$ for some orthonormal matrix R, where e_1 is the first basis vector in \mathbb{R}^d . Define $b_i := R^T a_i$, here $a_i \sim \mathcal{N}(0, \sigma^2 I_d)$, and since R is orthonormal, b_i are also i.i.d. $\mathcal{N}(0, \sigma^2 I_d)$ distributed. Then, we can compute that

$$||M_k x|| = \left\| \left(I - \frac{\eta_k}{b} \sum_{i \in \Omega_k} a_i a_i^T \right) x \right\| = \left\| \left(RR^T - \frac{\eta_k}{b} \sum_{i \in \Omega_k} Rb_i b_i^T R^T \right) Re_1 \right\|$$

$$= \left\| R \left(I - \frac{\eta_k}{b} \sum_{i \in \Omega_k} b_i b_i^T \right) R^T Re_1 \right\|$$

$$= \left\| \left(I - \frac{\eta_k}{b} \sum_{i \in \Omega_k} b_i b_i^T \right) e_1 \right\|,$$

which has the same distribution as $||M_k e_1||$. By following the similar arguments as the proof of Theorem 3 in Gürbüzbalaban et al. (2021), the conclusion follows.

Proof of Lemma 8

Conditional on the stepsize η , it follows from Lemma 19 in Gürbüzbalaban et al. (2021) that for any $s \geq 0$,

$$\mathbb{E}\left[\left\|\left(I - \frac{\eta}{b}H\right)e_1\right\|^s \middle| \eta\right] = \mathbb{E}\left[\left(\left(1 - \frac{\eta\sigma^2}{b}X\right)^2 + \frac{\eta^2\sigma^4}{b^2}XY\right)^{s/2} \middle| \eta\right],$$

and

$$\mathbb{E}\left[\log\left\|\left(I - \frac{\eta}{b}H\right)e_1\right\| \middle| \eta\right] = \frac{1}{2}\mathbb{E}\left[\log\left(\left(1 - \frac{\eta\sigma^2}{b}X\right)^2 + \frac{\eta^2\sigma^4}{b^2}XY\right) \middle| \eta\right],$$

where X, Y are independent and X is chi-square random variable with degree of freedom b and Y is a chi-square random variable with degree of freedom (d-1). Hence, the conclusion follows.

Proof of Lemma 9

We follow the similar arguments as the proof of Theorem 3 in Gürbüzbalaban et al. (2021) and the key observation is that the distribution of $\|M_1^{(m)}\|/\|x\| = \|M_m M_{m-1} \cdots M_1 x\|/\|x\|$ is the same for every $x \in \mathbb{R}^d \setminus \{0\}$. For any $x \in \mathbb{R}^d$ with $\|x\| = 1$, we can write $x = Re_1$ for some orthonormal matrix R, where e_1 is the first basis vector in \mathbb{R}^d . Define $b_i := R^T a_i$, here $a_i \sim \mathcal{N}(0, \sigma^2 I_d)$, and since R is orthonormal, b_i are also i.i.d. $\mathcal{N}(0, \sigma^2 I_d)$ distributed. Then, we can compute that

$$\begin{aligned} \left\| M_1^{(m)} \right\| &= \left\| M_m M_{m-1} \cdots M_1 x \right\| \\ &= \left\| \left(I - \frac{\eta_m}{b} \sum_{i \in \Omega_m} a_i a_i^T \right) \left(I - \frac{\eta_{m-1}}{b} \sum_{i \in \Omega_{m-1}} a_i a_i^T \right) \cdots \left(I - \frac{\eta_1}{b} \sum_{i \in \Omega_1} a_i a_i^T \right) x \right\| \\ &= \left\| R \left(I - \frac{\eta_m}{b} \sum_{i \in \Omega_m} b_i b_i^T \right) R^T R \left(I - \frac{\eta_{m-1}}{b} \sum_{i \in \Omega_{m-1}} b_i b_i^T \right) R^T \cdots R \left(I - \frac{\eta_1}{b} \sum_{i \in \Omega_1} b_i b_i^T \right) R^T R e_1 \right\| \\ &= \left\| R \left(I - \frac{\eta_m}{b} \sum_{i \in \Omega_m} b_i b_i^T \right) \left(I - \frac{\eta_{m-1}}{b} \sum_{i \in \Omega_{m-1}} b_i b_i^T \right) \cdots \left(I - \frac{\eta_1}{b} \sum_{i \in \Omega_1} b_i b_i^T \right) e_1 \right\| \\ &= \left\| \left(I - \frac{\eta_m}{b} \sum_{i \in \Omega_m} b_i b_i^T \right) \left(I - \frac{\eta_{m-1}}{b} \sum_{i \in \Omega_{m-1}} b_i b_i^T \right) \cdots \left(I - \frac{\eta_1}{b} \sum_{i \in \Omega_1} b_i b_i^T \right) e_1 \right\|, \end{aligned}$$

which has the same distribution as $||M_m M_{m-1} \cdots M_1 x|| / ||e_1||$. By following the similar arguments as the proof of Theorem 3 in Gürbüzbalaban et al. (2021), we obtain:

$$h^{(m)}(s) = \mathbb{E}\left[\left\| \left(I - \frac{\eta_m}{b} H_m\right) \left(I - \frac{\eta_{m-1}}{b} H_{m-1}\right) \cdots \left(I - \frac{\eta_1}{b} H_1\right) e_1 \right\|^s \right]. \tag{156}$$

By tower property and the fact that the distribution of $||M_m M_{m-1} \cdots M_1 x|| / ||x||$ is the same for every $x \in \mathbb{R}^d \setminus \{0\}$ and (η_i, H_i) are i.i.d., we have

$$h^{(m)}(s) = \mathbb{E}\left[\mathbb{E}\left[\left\|\left(I - \frac{\eta_m}{b}H_m\right)\left(I - \frac{\eta_{m-1}}{b}H_{m-1}\right)\cdots\left(I - \frac{\eta_1}{b}H_1\right)e_1\right\|^s \middle| \eta_1, H_1\right]\right]$$

$$= \mathbb{E}\left[\mathbb{E}\left[\left\|\left(I - \frac{\eta_m}{b}H_m\right)\cdots\left(I - \frac{\eta_2}{b}H_2\right)e_1\right\|^s \middle| \eta_1, H_1\right]\left\|\left(I - \frac{\eta_1}{b}H_1\right)e_1\right\|^s\right]$$

$$= \mathbb{E}\left[\left\|\left(I - \frac{\eta_m}{b}H_m\right)\cdots\left(I - \frac{\eta_2}{b}H_2\right)e_1\right\|^s\right]\mathbb{E}\left[\left\|\left(I - \frac{\eta_1}{b}H_1\right)e_1\right\|^s\right],$$

and therefore inductively we get

$$h^{(m)}(s) = \mathbb{E}\left[\left\|\left(I - \frac{\eta_m}{b}H_m\right)e_1\right\|^s\right] \mathbb{E}\left[\left\|\left(I - \frac{\eta_{m-1}}{b}H_{m-1}\right)e_1\right\|^s\right] \cdots \mathbb{E}\left[\left\|\left(I - \frac{\eta_1}{b}H_1\right)e_1\right\|^s\right].$$

Hence, we conclude that

$$\left(h^{(m)}(s)\right)^{1/m} = \tilde{h}^{(m)}(s),$$
 (157)

where

$$\tilde{h}^{(m)}(s) := \left(\prod_{i=1}^{m} \mathbb{E}\left[\left\| \left(I - \frac{\eta_i}{b} H\right) e_1 \right\|^s \right] \right)^{1/m}. \tag{158}$$

Similarly, we can derive that

$$\rho^{(m)} = \tilde{\rho}^{(m)},\tag{159}$$

where

$$\tilde{\rho}^{(m)} := \sum_{i=1}^{m} \mathbb{E}\left[\log\left\|\left(I - \frac{\eta_i}{b}H\right)e_1\right\|\right]. \tag{160}$$

The proof is complete.

Proof of Lemma 10

It follows from Lemma 19 in Gürbüzbalaban et al. (2021) that

$$\mathbb{E}\left[\left\|\left(I - \frac{\eta_i}{b}H\right)e_1\right\|^s\right] = \mathbb{E}\left[\left(\left(1 - \frac{\eta_i\sigma^2}{b}X\right)^2 + \frac{\eta_i^2\sigma^4}{b^2}XY\right)^{s/2}\right],\tag{161}$$

$$\mathbb{E}\left[\log\left\|\left(I - \frac{\eta_i}{b}H\right)e_1\right\|\right] = \frac{1}{2}\mathbb{E}\left[\log\left(\left(1 - \frac{\eta_i\sigma^2}{b}X\right)^2 + \frac{\eta_i^2\sigma^4}{b^2}XY\right)\right],\tag{162}$$

where X, Y are independent and X is chi-square random variable with degree of freedom b and Y is a chi-square random variable with degree of freedom (d-1). The conclusion follows.

Proof of Lemma 11

We follow the similar arguments as the proof of Theorem 3 in Gürbüzbalaban et al. (2021) and the key observation is that conditional on $(\eta_i)_{i=1}^{r_1}$ the distribution of $\left\|M_1^{(r)}x\right\|/\|x\|$ is the same for every $x \in \mathbb{R}^d \setminus \{0\}$, where r_1 is defined in (8). By tower property, we have

$$h^{(r)}(s) = \mathbb{E}\left[\mathbb{E}\left[\left\|\left(I - \frac{\eta_{r_1}}{b}H_{r_1}\right)\left(I - \frac{\eta_{r_1-1}}{b}H_{r_1-1}\right)\cdots\left(I - \frac{\eta_1}{b}H_1\right)e_1\right\|^s \left|(\eta_i)_{i=1}^{r_1}\right]\right]$$

$$= \mathbb{E}\left[\mathbb{E}_{H_{r_1}}\left[\left\|\left(I - \frac{\eta_{r_1}}{b}H_{r_1}\right)e_1\right\|^s\right]\mathbb{E}_{H_{r_1-1}}\left[\left\|\left(I - \frac{\eta_{r_1-1}}{b}H_{r_1-1}\right)e_1\right\|^s\right]\mathbb{E}_{H_1}\left[\left\|\left(I - \frac{\eta_1}{b}H_1\right)e_1\right\|^s\right]\right],$$

and therefore inductively we conclude that

$$h^{(r)}(s) = \tilde{h}^{(r)}(s) := \mathbb{E}\left[\prod_{i=1}^{r_1} \mathbb{E}_H\left[\left\| \left(I - \frac{\eta_i}{b} H\right) e_1 \right\|^s\right]\right].$$
 (163)

Similarly, we can derive that $\rho = \rho^{(r)}$, where

$$\rho^{(r)} := \mathbb{E}\left[\sum_{i=1}^{r_1} \mathbb{E}_H\left[\log\left\|\left(I - \frac{\eta_i}{b}H\right)e_1\right\|\right]\right]. \tag{164}$$

The proof is complete.

Proof of Lemma 12

It follows from Lemma 19 in Gürbüzbalaban et al. (2021) that conditional on η_i ,

$$\mathbb{E}_{H}\left[\left\|\left(I - \frac{\eta_{i}}{b}H\right)e_{1}\right\|^{s}\right] = \mathbb{E}_{X,Y}\left[\left(\left(1 - \frac{\eta_{i}\sigma^{2}}{b}X\right)^{2} + \frac{\eta_{i}^{2}\sigma^{4}}{b^{2}}XY\right)^{s/2}\right],\tag{165}$$

$$\mathbb{E}_{H}\left[\log\left\|\left(I - \frac{\eta_{i}}{b}H\right)e_{1}\right\|\right] = \frac{1}{2}\mathbb{E}_{X,Y}\left[\log\left(\left(1 - \frac{\eta_{i}\sigma^{2}}{b}X\right)^{2} + \frac{\eta_{i}^{2}\sigma^{4}}{b^{2}}XY\right)\right],\tag{166}$$

where X, Y are independent and X is chi-square random variable with degree of freedom b and Y is a chi-square random variable with degree of freedom (d-1). The conclusion follows.

E Supporting Lemmas

In this section, we provide a few supporting technical lemmas that are used in the proofs of the main results in the paper.

Lemma 13 (Lemma 22 in Gürbüzbalaban et al. (2021)). For any given positive semi-definite symmetric matrix H fixed, the function $F_H: [0, \infty) \to \mathbb{R}$ defined as

$$F_H(a) := \|(I - aH) e_1\|^s$$

is convex in $a \ge 0$ for any $s \ge 1$.

Lemma 14 (Lemma 23 in Gürbüzbalaban et al. (2021)). (i) Given $0 , for any <math>x, y \ge 0$,

$$(x+y)^p \le x^p + y^p. \tag{167}$$

(ii) Given p > 1, for any $x, y \ge 0$, and any $\epsilon > 0$,

$$(x+y)^{p} \le (1+\epsilon)x^{p} + \frac{(1+\epsilon)^{\frac{p}{p-1}} - (1+\epsilon)}{\left((1+\epsilon)^{\frac{1}{p-1}} - 1\right)^{p}}y^{p}.$$
 (168)

Lemma 15. For any a > 0, and $k \in \mathbb{N}$,

$$\sum_{i=1}^{k} ia^{i} = \frac{ka^{k+2} - (k+1)a^{k+1} + a}{(a-1)^{2}}.$$

In particular, for any 0 < a < 1,

$$\sum_{i=1}^{\infty} ia^i = \frac{a}{(a-1)^2}.$$

Proof of Lemma 15

We can compute that

$$\sum_{i=1}^k ia^i = a\sum_{i=1}^k ia^{i-1} = a\frac{d}{da}\sum_{i=1}^k a^i = a\frac{d}{da}\frac{a^{k+1}-a}{a-1} = \frac{ka^{k+2}-(k+1)a^{k+1}+a}{(a-1)^2}.$$

The proof is complete.

F Additional Results

In this section, our purpose is to extend our analysis beyond linear regression, where we will assume that component functions $f_i(x) = f(x, z_i)$ arising in the empirical risk minimization problem (2) are twice continuously differentiable, and that F(x) is bounded below so that a minimizer x_* of F(x) exists. In this case, by Taylor's formula, we can write

$$\nabla f_i(x) = (\bar{H}_i(x_k))(x_k - x_*) + \nabla f_i(x_*)$$
 where $\bar{H}_i(x) := \int_{t=0}^1 \nabla^2 f_i(x^* + t(x - x^*)) dt$

is an averaged Hessian of the function f_i . We then introduce the following stochastic estimate of the averaged Hessian of F, defined analogously to the stochastic gradient, according to the formula

$$H_{k+1}(x_k) := \sum_{i \in \Omega_k} \bar{H}_i(x_k).$$

With this notation, SGD updates are equivalent to

$$x_{k+1} - x_* = (M_{k+1}(x_k))(x_k - x_*) + \tilde{q}_{k+1}, \quad M_{k+1}(x_k) := I - \frac{\eta_{k+1}}{b} H_{k+1}(x_k), \tag{169}$$

with $\tilde{q}_k := \frac{-\eta_k}{b} \sum_{i \in \Omega_k} \nabla f_i(x_*)$, $\Omega_k := \{b(k-1)+1, b(k-1)+2, \dots, bk\}$ and $|\Omega_k| = b$. Here, the distribution of the stochastic Hessian estimate $H_{k+1}(x_k)$ depends on the iterate x_k ; therefore the update (169) can be thought as a generalization of the update rule (5) that arises for linear regression (where the Hessian's distribution did not depend on x_k).

We first consider the case that the stepsizes are cyclic with a cycle length m, lying on a grid (c_1, c_2, \ldots, c_K) . We consider the products

$$\overline{\sigma}^{(m)} := \prod_{j=1}^{m} \sup_{z \in \mathbb{R}^d} \|M_j(z)\|, \quad \underline{\sigma}^{(m)} := \prod_{j=1}^{m} \left(\liminf_{\|z\| \to \infty} \sigma_{\min} \left(M_j(z) \right) \right), \tag{170}$$

which are random quantities (as $M_{k+1}(z)$ is random when z is fixed, due to the randomness in the data) that roughly speaking measure the maximal and minimal growth of $M_{k+1}(x_k)$ in a cycle of length m where $\sigma_{\min}(\cdot)$ denotes the smallest singular value. The following result shows that the distributions can be heavy-tailed at stationarity with cyclic stepsizes provided that the minimal growth is large enough, i.e. if $\mathbb{P}(\underline{\sigma}^{(m)} > 1) > 0$.

Proposition 12. Let batch-size b be given and fixed. Consider the SGD recursion with cyclic stepsize of period m when f_i are twice continuously differentiable and lower bounded for every $i=1,2,\ldots,m$. Assume $\mathbb{E}(\log \overline{\sigma}^{(m)}) < 0$, $\mathbb{E}(\overline{\sigma}^{(m)}) < \infty$ and $\mathbb{P}(\underline{\sigma}^{(m)} > 1) > 0$ where $\underline{\sigma}^{(m)}$ and $\overline{\sigma}^{(m)}$ are defined according to (170). Then, there exists positive constants $\underline{\alpha}, \overline{\alpha}$ such that the tail-index α lies in the interval $[\underline{\alpha}, \overline{\alpha}]$, i.e. for every $\delta > 0$, $\limsup_{t \to \infty} t^{\underline{\alpha} + \delta} \mathbb{P}(\|x^{(\infty)}\| > t) > 0$, and $\limsup_{t \to \infty} t^{\overline{\alpha} - \delta} \mathbb{P}(\|x_{\infty}\| > t) < \infty$ where x_{∞} is the stationary distribution of the SGD recursion with cyclic stepsize of period m. Furthermore, we have $\mathbb{E}[(\overline{\sigma}^{(m)})^{\underline{\alpha}}] = 1$ and $\mathbb{E}[(\sigma^{(m)})^{\underline{\alpha}}] = 1$.

Proof. If we introduce $z_k = x_k - x_*$, then from (169),

$$z_{k+1} = \Phi_{k+1}(z_k)$$
 where $\Phi_{k+1}(z_k) := (M_{k+1}(z_k + x_*)) z_k + \tilde{q}_{k+1}$.

In particular, the map Φ_{k+1} admits a linear growth and Lipschitz behavior satisfying

$$\underline{s}_{k+1}\|z\| \le \|\Phi_{k+1}(z) - \Phi_{k+1}(0)\| = \|(M_{k+1}(z+x_*))z\| \le \overline{s}_{k+1}\|z\|,\tag{171}$$

where the first inequality holds for ||z|| large enough, whereas the second inequality holds for every z and

$$\underline{s}_{k+1} := \liminf_{\|z\| \to \infty} \sigma_{\min} (M_{k+1}(z)) \quad \text{and} \quad \overline{s}_{k+1} = \sup_{z \in \mathbb{R}^d} \|M_{k+1}(z)\|.$$

Then, we follow a similar approach to the proof of Theorem 5 and introduce

$$z_{(k+1)m} = \mathcal{F}_{k+1}(z_{km})$$
 where $\mathcal{F}_{k+1}(z_{km}) = \Phi_{(k+1)m} \circ \Phi_{(k+1)m-1} \circ \cdots \circ \Phi_{km+1}(z_{km})$

is the composition of consecutive m iterations. Then, the composition \mathcal{F}_{k+1} will also be Lipschitz satisfying

$$\sigma^{(m)} \|z\| \le \|\mathcal{F}_{k+1}(z) - \mathcal{F}_{k+1}(0)\| \le \overline{\sigma}^{(m)} \|z\|,$$

for ||z|| large enough, and the second inequality will be satisfied for every z. Or equivalently, there exists a non-negative random variable y_{k+1} (that depends on the sampled data points at steps km to (k+1)m) such that for every z we have

$$\underline{\sigma}^{(m)} ||z|| - y_{k+1} \le ||\mathcal{F}_{k+1}(z) - \mathcal{F}_{k+1}(0)|| \le \overline{\sigma}^{(m)} ||z||.$$

Using this inequality, the result follows from (Hodgkinson & Mahoney, 2021, Thm. 1). □

³We use the convention that $\infty > 0$.

Remark 2. Consider the smoothed Lasso loss with $f_i(x) = \frac{1}{2}(a_i^T x - y_i)^2 + \lambda pen(x)$ where the function $x \mapsto pen(x)$ is a smoothed version of the ℓ_1 loss and $\lambda > 0$ is the penalty parameter. We take $pen(x) = \sqrt{\|x\|^2 + 1}$ here, but many other versions are proposed in the literature (see e.g. Haselimashhadi (2019)). Then, by straightforward calculations it follows that the Hessian matrix $\nabla^2 pen(x)$ is uniformly bounded and satisfies $-\frac{c_1}{R}I \leq \nabla^2 pen(x) \leq \frac{c_1}{R}I$ for a positive constant c_1 whenever $\|x\| \geq R$. Under similar assumptions to (A1) and (A2) on the data, it can be checked that when the stepsizes $(\eta_1, \eta_2, \dots, \eta_m)$ are small enough, the assumptions behind Propositions 12 and 13 will hold.

Next, we assume as in (6) that the stepsizes follow a Markov chain with the finite state space

$$\{\eta_1, \eta_2, \dots, \eta_m, \eta_{m+1}\} = \{c_1, c_2, \dots, c_{K-1}, c_K, c_{K-1}, \dots, c_2, c_1\},\tag{172}$$

and let r_1 be the regeneration time such that $r_1 = \inf\{j > 0 : \eta_j = \eta_0\}$. Similar to (170), we define the products:

$$\overline{\sigma}^{(r)} := \prod_{j=1}^{r_1} \sup_{z \in \mathbb{R}^d} \|M_j(z)\|, \quad \underline{\sigma}^{(r)} := \prod_{j=1}^{r_1} \left(\liminf_{\|z\| \to \infty} \sigma_{\min} \left(M_j(z) \right) \right). \tag{173}$$

By using the similar argument as in the proof of Proposition 12, we have the following analogue of Proposition 12 for the Markovian stepsizes.

Proposition 13. Let batch-size b be given and fixed. Consider the SGD recursion with Markovian stepsizes with finite state space (6) when f_i are twice continuously differentiable and lower bounded for every $i=1,2,\ldots,m$. Assume $\mathbb{E}(\log \overline{\sigma}^{(r)}) < 0$, $\mathbb{E}(\overline{\sigma}^{(r)}) < \infty$ and $\mathbb{P}(\underline{\sigma}^{(r)} > 1) > 0$ where $\underline{\sigma}^{(r)}$ and $\overline{\sigma}^{(r)}$ are defined according to (173). Then, there exists positive constants $\underline{\alpha}, \overline{\alpha}$ such that the tail-index α lies in the interval $[\underline{\alpha}, \overline{\alpha}]$, i.e. for every $\delta > 0$, $\limsup_{t \to \infty} t^{\underline{\alpha} + \delta} \mathbb{P}(\|x^{(\infty)}\| > t) > 0$, and $\limsup_{t \to \infty} t^{\overline{\alpha} - \delta} \mathbb{P}(\|x_{\infty}\| > t) < \infty$ where x_{∞} is the stationary distribution of the SGD recursion with Markovian stepsizes. Furthermore, we have $\mathbb{E}[(\overline{\sigma}^{(r)})^{\underline{\alpha}}] = 1$ and $\mathbb{E}[(\underline{\sigma}^{(r)})^{\underline{\alpha}}] = 1$.