CHiLS: Zero-Shot Image Classification with Hierarchical Label Sets

Zachary Novack¹ Julian McAuley¹ Zachary Lipton² Saurabh Garg²

Abstract

Open vocabulary models (e.g. CLIP) have shown strong performance on zero-shot classification through their ability generate embeddings for each class based on their (natural language) names. Prior work has focused on improving the accuracy of these models through prompt engineering or by incorporating a small amount of labeled downstream data (via finetuning). However, there has been little focus on improving the richness of the class names themselves, which can pose issues when class labels are coarsely-defined and are uninformative. We propose Classification with Hierarchical Label Sets (or CHiLS), an alternative strategy for zero-shot classification specifically designed for datasets with implicit semantic hierarchies. CHiLS proceeds in three steps: (i) for each class, produce a set of subclasses, using either existing label hierarchies or by querying GPT-3; (ii) perform the standard zero-shot CLIP procedure as though these subclasses were the labels of interest; (iii) map the predicted subclass back to its parent to produce the final prediction. Across numerous datasets with underlying hierarchical structure, CHiLS leads to improved accuracy in situations both with and without ground-truth hierarchical information. CHiLS is simple to implement within existing zero-shot pipelines and requires no additional training cost. Code is available at: https://github.com/ acmi-lab/CHILS.

1. Introduction

There has been a recent growth of interest in the capabilities of pretrained *open vocabulary models* (Radford et al., 2021;

Wortsman et al., 2021; Jia et al., 2021; Gao et al., 2021;

Pham et al., 2021; Cho et al., 2022; Pratt et al., 2022). These models, e.g., CLIP (Radford et al., 2021) and ALIGN (Jia et al., 2021), learn to map images and captions into shared embedding spaces such that images are close in embedding space to their corresponding captions but far from randomly sampled captions. The resulting models can then be used to assess the relative compatibility of a given image with an arbitrary set of textual "prompts". Radford et al. (2021) observed that by inserting each class name directly within a natural language prompt, one can then use CLIP embeddings to perform zero-shot image classification with high success rates (Radford et al., 2021; Zhang et al., 2021b).

Despite the documented successes, the current interest in open vocabulary models poses a new question: How should we represent our classes for a given problem in natural language? As class names are now part of the predictive pipeline (as opposed to mostly an afterthought in traditional scenarios) for models like CLIP in the zero-shot setting, CLIP's performance is now directly tied to the descriptiveness of the class "prompts" (Santurkar et al., 2022). While there is a growing body of work on improving the quality of the prompts into which class names are embedded (Radford et al., 2021; Pratt et al., 2022; Zhou et al., 2022b;a; Huang et al., 2022), surprisingly little attention has been paid to improving the richness of the class names themselves. This can be particularly crucial in cases where datasets may contain a rich underlying structure but have uninformative class labels. Consider, for an example, the class "large man-made outdoor things" in the CIFAR20 dataset (Krizhevsky, 2009), which includes "bridges" and "roads" but also "castles" and "skyscrapers" (see Section 4 for a more in-depth analysis).

In this paper, we introduce a new method to tackle zeroshot classification with CLIP models for classification tasks with coarsely-defined class labels. We refer to our method as Classification with **Hi**erarchical **Label Sets** (CHiLS for short). Our method utilizes a hierarchical map to convert each class into a list of subclasses, performs standard CLIP zero-shot prediction across the union set of all *subclasses*, and finally uses the inverse mapping to convert the subclass prediction to the requisite superclass. We additionally include a reweighting step wherein we leverage the raw superclass probabilities in order to make our method robust to lessconfident predictions at the superclass and subclass level.

¹Department of Computer Science and Engineering, University of California - San Diego ²Machine Learning Department, Carnegie Mellon University. Correspondence to: Zachary Novack <znovack@ucsd.edu>, Saurabh Garg <sgarg2@andrew.cmu.edu>.

Proceedings of the 40th International Conference on Machine Learning, Honolulu, Hawaii, USA. PMLR 202, 2023. Copyright 2023 by the author(s).

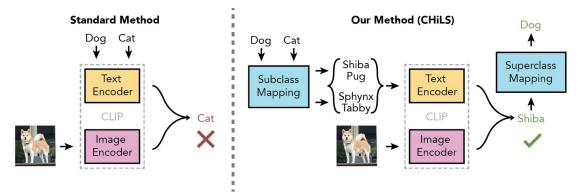


Figure 1: (Left) *Standard CLIP Pipeline for Zero-Shot Classification*. For inference, a standard CLIP takes in input a set of classes and an image where we want to make a prediction and makes a prediction from that set of classes. (**Right**) *Our proposed method CHiLS for leveraging hierarchical class information into the zero-shot pipeline*. We map each individual class to a set of subclasses, perform inference in the subclass space (i.e., union set of all subclasses), and map the predicted subclass back to its original superclass.

We evaluate CHiLS on a wide array of image classification benchmarks with *and* without available hierarchical information. These datasets share the property of having an underlying semantic substructure that is not captured in the initial set of class label names. In the former case, leveraging preexisting hierarchies leads to strong accuracy gains across all datasets. In the latter, we show that rather than enumerating the hierarchy by hand, using GPT-3 to query a list of *possible* subclasses for each class (whether or not they are actually present in the dataset) still leads to consistent improved accuracy over raw superclass prediction. We summarize our main contributions below:

- We propose CHiLS, a new method for improving zeroshot CLIP performance in scenarios with ill-defined and/or overly coarse class structures (see Section 4), which only requires the class names themselves and is flexible to both existing and synthetically generated hierarchies.
- We show that CHiLS consistently performs as well or better than standard zero-shot practices in situations with only synthetic hierarchies, and that CHiLS can achieve up to 30% accuracy gains when ground truth hierarchies are available.

2. Related Work

2.1. Few-Shot Learning with CLIP

While the focus of this paper is to improve CLIP models in the zero-shot regime, there is a large body of work exploring improvements to CLIP's few-shot capabilities. In the standard fine-tuning paradigm for CLIP models, practitioners discard the text encoder and only use the image embeddings as inputs for some additional training layers. One particular line of work on improving the fine-tuned capabilities of CLIP models leverages model weight interpolation. Wortsman et al. (2021) propose to linear interpolate the weights of a fine-tuned and a zero-shot CLIP model to improve the fine-tuned model under distribution shifts. This idea is extended by Wortsman et al. (2022) into a general purpose paradigm for ensembling models' weights in order to improve robustness. Ilharco et al. (2022) then build on both these works and put forth a method to "patch" finetuned and zero-shot CLIP weights together in order to avoid the issue of catastrophic forgetting. Among all the works in this section, our paper is perhaps most similar to this vein of work (albeit in spirit), as CHiLS too seeks to combine two different predictive methods. Ding et al. (2022) also tackle catastrophic forgetting, though they propose an orthogonal direction and fine-tune both the image encoder and the text encoder, where the latter draws from a replay vocabulary of text concepts from the original CLIP database.

There is another line of work that seeks to improve CLIP models by injecting a small amount of learnable parameters into the frozen CLIP backbone. This has been commonly achieved through the adapter framework (Houlsby et al., 2019) from parameter-efficient learning; specifically, in Gao et al. (2021) they fine-tune a small number of additional weights on top of the encoder blocks, which is then connected with the original embeddings through residual connections. Zhang et al. (2021a) build on this method by removing the need for additional training and simply uses a cached model. In contrast to these works, Jia et al. (2022) forgo the adapter framework when using a Vision Transformer backbone for inserting learnable "prompt" vectors into the transformer's input layers, which shows superior performance over the aforementioned methods.

Additionally, some have looked at circumventing the entire

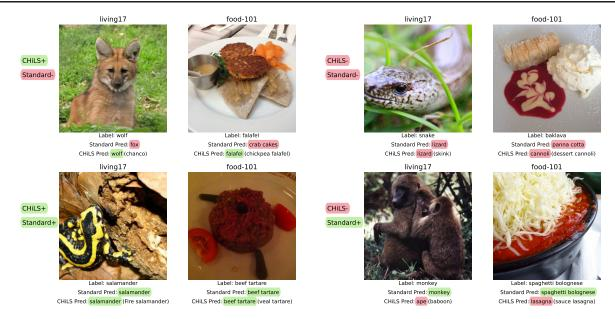


Figure 2: Selected examples of behavior differences between the standard and CHiLS performance across two different datasets. (Upper left): CHiLS is correct, standard prediction is not. (Lower left): Both correct. (Upper right): Both wrong. (Lower Right): standard prediction is correct, CHiLS is not.

process of prompt engineering. Zhou et al. (2022a) and Zhou et al. (2022b) tackle this by treating the tokens within each prompt as learnable vectors, which are then optimized within only a few images per class. Huang et al. (2022) echo these works, but instead do not utilize any labeled data and learns the prompt representations in an unsupervised manner. Zhai et al. (2022) completely forgo the notion of fine-tuning in the first place, instead proposing to reframe the pre-training process as only training a language model to match a pre-trained and frozen image model. In all the above situations, *some* amount of data, whether labeled or not, is used in order to improve the predictive accuracy of the CLIP model.

2.2. Zero-Shot Prediction

The field of zero-shot learning has existed well before the emergence of open vocabularly models, with its inception traced to Larochelle et al. (2008). With regards to non-CLIP related methods, the zero-shot learning paradigm has shown success in improving multilingual question answering (Kuo & Chen, 2022) with large language models, and also in image classification tasks where wikipedia-like context is used in order to perform the classification without access to the training labels (Bujwid & Sullivan, 2021; Shen et al., 2022).

With CLIP models, zero-shot learning success has been found in a variety of tasks. Namely, Zhang et al. (2021b) expand the CLIP 2D paradigm for 3D point clouds. Tewel et al. (2021) show that CLIP models can be retrofitted to perform the reverse task of image-to-text generation, and Shen et al. (2021) likewise display CLIP's ability to improve performance on an array of Vision&Language tasks. Both Yu et al. (2022) and Cho et al. (2022) expand CLIP's zeroshot abilities through techniques drawn from reinforcement learning (RL), with the former using CLIP for the task of audio captioning. Gadre et al. (2022) similarly work with the RL literature and retrofit CLIP to improve the embodied AI task of object navigation without any additional training. Zeng et al. (2022) show the capabilities of composing CLIPlike models and LLMs together to extend the zero-shot capabilities to tasks like assitive dialogue and open-ended reasoning. Unlike our work here, these prior directions mostly focus on generative problems or, in the case of Bujwid & Sullivan (2021) and Shen et al. (2022), require rich external knowledge databases to employ their methods.

In the realm of improving CLIP's zero-shot capabilities for image classification, we particularly note the contemporary work of Pratt et al. (2022). Here, authors explore using GPT-3 to generate rich textual prompts for each class rather than using preexisting prompt templates, and show improvements in zero-shot accuracy across a variety of image classification baselines. In another work, Ren et al. (2022) propose leveraging preexisting captions in order to improve performance, though this is restricted to querying the pretraining set of captions. In contrast, our work explores a complementary direction of leveraging hierarchy in class names to improve zero-shot performance of CLIP with a fixed set of preexisting prompt templates.

2.3. Hierarchical Classification

Our work is related to Hierarchical Classification (Silla & Freitas, 2010), i.e., classification tasks when the set of labels can be arranged in a DAG-like class hierarchy. Methodologies from hierarchical classification have been extensively used for multi-label classification (Dimitrovski et al. (2011); Liu et al. (2021), and Chalkidis et al. (2020) to name a few), and recent works have shown that this paradigm can aid in zero-shot learning by attempting to uncover hierarchical relations between classes (Chen et al., 2021; Mensink et al., 2014) and/or leveraging existing hierarchical information during training (Yi et al., 2022; Cao et al., 2020). While our work is similar in spirit to prior work on hierarchical classification, we note that there are two crucial distinctions: (i) we are concerned only with the zero-shot training-free regime (as we only require class names during inference) while most previous work assumes some amount of training, and (ii) CHiLS only leverages the class hierarchy for the flat task of superclass prediction without requiring any supervision at the subclass level.

3. Proposed Method: CHiLS

In this paper, we are primarily concerned with the problem of zero-shot image classification in CLIP models (see App. B for an introduction to CLIP and relevant terminology). For CLIP models, zero-shot classification involves using both a pretrained image encoder and a pretrained text encoder (see the left part of Figure 1). To perform zero-shot classification, we need a predefined set of classes written in natural language. Let $C = \{c_1, c_2, \dots, c_k\}$ be such a set. Given an image and set of classes, each class is embedded within a natural language prompt (through some function $T(\cdot)$) to produce a "caption" for each class (e.g. one standard prompt mentioned in Radford et al. (2021) is "A photo of a {}."). These prompts are then fed into the text encoder and after passing the image through the image encoder, we calculate the cosine similarity between the image embedding and each class-prompt embedding. These similarity scores form the output "logits" of the CLIP model, which can be passed through a softmax to generate the class probabilities.

While prior works have focused on improving the $T(\cdot)$ for each class label c_i (refer to Section 2), we instead focus on the complementary task of directly modifying the set of classes C when C is ill-formed or overly general, keeping $T(\cdot)$ fixed. Our method involves two main steps: (1) performing zero-shot prediction over label *subclasses* and (2) aligning subclass probabilities with the raw superclass outputs to reconcile both inference methods. Next, we describe our proposed method.

3.1. Zero-Shot Prediction with Hierarchical Label Sets

Our method CHiLS slightly modifies the standard approach for zero-shot CLIP prediction. As each class label c_i represents some concept in natural language (e.g. the label "dog"), we acquire a **subclass set** $S_{c_i} = \{s_{c_i,1}, s_{c_i,2}, \ldots, s_{c_i,m_i}\}$ through some mapping function G, where each $s_{c_i,j}$ is a linguistic hyponym, or subclass, of c_i (e.g. corgi for dogs) and m_i is the size of the set S_{c_i} .

Given a label set S_{c_i} for each class, we proceed with the standard process for zero-shot prediction, but now using the *union* of all label sets as the set of classes. Through this, CHiLS will output a distribution over all subclasses \hat{y}_{sub} . We then leverage the inverse mapping function G^{-1} to map the argmax subclass probability back into the corresponding superclass $G^{-1}(\arg \max \hat{y}_{sub})$. Our method is detailed more formally in Algorithm 1.

In our work, we experiment with two scenarios: (i) when hierarchy information is available and can be readily queried; and (ii) when hierarchy information is *not* available and the label set for each class must be generated, which we do so by prompting GPT-3.

3.2. Reweighting Probabilities With Superclass Confidence

While the above method is able to effectively utilize CLIP's ability to identify relatively fine-grained concepts, by predicting on only subclass labels we lose any positive benefits of the superclass label, and performance may vary widely based on the quality of the subclass labels. Given recent evidence (Minderer et al., 2021; Kadavath et al., 2022) that large language models (like the text encoder in CLIP) are well-calibrated and generally assign higher probability to correct predictions, we modify our initial algorithm to leverage this behavior and use *both* superclass and subclass information. We provide empirical evidence of this property in Appendix A.

Specifically, we include an additional reweighting step within our main algorithm (see lines 4-9 in Algorithm 1). Here, we reweight each set of subclass probabilities by its superclass probability. Heuristically, as the prediction is now taken as the argmax over *products* of probabilities, large disagreements between subclass and superclass probabilities will be down-weighted (especially if one particular superclass is confident) and subclass probabilities will be more important in cases where the superclass probabilities are roughly uniform. We show ablations on the choice of the reweighting algorithm in Section 5.4.

Algorithm 1 Classification with Hierarchical Label Sets (CHiLS) input : data point x, class labels C, prompt function T, label set mapping G, CLIP model f		
2: $\widehat{\boldsymbol{y}}_{sub} = \sigma(f(\boldsymbol{x}, T(\mathcal{C}_{sub})))$	▷ Subclass probabilities	
3: $\widehat{\boldsymbol{y}}_{sup} = \sigma(f(\boldsymbol{x}, T(\mathcal{C})))$	▷ Superclass probabilities	
4: for $i = 1$ to $ \mathcal{C} $ do		
$5: S_{c_i} = G(c_i)$		
6: for $s_{c_i,j} \in S_{c_i}$ do		
7: $\widehat{\boldsymbol{y}}_{\text{sub}}[s_{c_i,j}] = \widehat{\boldsymbol{y}}_{\text{sub}}[s_{c_i,j}] * \widehat{\boldsymbol{y}}_{\text{sup}}[c_i]$		
⊳ Cor	mbining subclass and superclass prediction probability	
8: end for		

8: end fo 9: end for

output : $G^{-1}(\arg\max \widehat{y}_{sub})$

4. A Motivating Example for CHiLS

Before validating the effectiveness of CHiLS across standard benchmarks, we provide a more nuanced investigation on the ImageNet dataset at different hierarchy levels. Given that ImageNet is arranged in a rich taxonomical structure, we perform zero-shot classification at progressively finer levels of the hierarchy, where CHiLS is given access to all the leaf nodes in each class at the current level (unless the classes are themselves leaf nodes).

In Table 1, we see that at lower depths (e.g. depth 1 or 2), CHiLS significantly improves on top of standard zero-shot performance. As the depth in the hierarchy increase, the gap between CHiLS's performance and the standard zero shot decreases while the number of leaf nodes increases. This behavior highlights a key fact about CHiLS's potential use cases: CHiLS can help for tasks where class labels resemble intermediate nodes of the ImageNet hierarchy.

Table 1: Zero-Shot performance at different levels of ImageNet hierarchy, where CHiLS has access to true ImageNet leaf node classes. CHiLS shows clear performance gains over the baseline at coarse-to-intermediate granularities.

ImageNet Depth	Standard	CHiLS	% Leaf Classes
1	67.43	97.08	0.0
2	69.22	90.47	0.0
3	63.97	86.20	0.0
4	49.48	80.31	32.03
5	63.80	74.08	77.90
6	62.96	65.07	96.28

5. Experiments

5.1. Setup

Datasets. As we are primarily concerned with improving zero-shot CLIP performance in situations with uninforma-

Table 2: Zero-shot accuracy performance across 16 image benchmarks with superclass labels (baseline), CHiLS with existing hierarchy (whenever available), and CHiLS with GPT-3 generated hierarchy. CHiLS improves classification accuracy in all situations with given label sets and all but 2 datasets with GPT-3 generated label sets.

Dataset	Superclass	CHiLS (True Map)	CHiLS (GPT-3 Map)
Nonliving26	79.8	90.7 (+10.9)	81.7 (+1.9)
Living17	91.1	93.8 (+2.7)	91.6 (+0.5)
Entity13	77.5	92.6 (+15.1)	78.1 (+0.7)
Entity30	70.3	88.9 (+18.5)	71.7 (+1.4)
CIFAR20	59.6	85.3 (+25.7)	65.0(+5.4)
Food-101	93.9	N/A	93.8 (-0.1)
Fruits-360	58.8	59.2 (+0.5)	60.1 (+1.4)
Fashion1M	45.8	N/A	47.4 (+1.7)
Fashion- MNIST	68.5	N/A	70.8 (+2.2)
LSUN-Scene	88.1	N/A	88.8(+0.7)
Office31	89.1	N/A	90.5 (+1.4)
OfficeHome	88.8	N/A	88.8 (-0.0)
ObjectNet	53.1	85.3 (+32.2)	53.5(+0.4)
EuroSAT	62.1	N/A	62.4(+0.3)
RESISC45	72.6	N/A	72.7 (+0.1)

tive and/or semantically coarse class labels as described in Section 4, we test our method on the 16 following image benchmarks: the four BREEDS imagenet subsets (Living17, Nonliving26, Entity13, and Entity30) (Santurkar et al., 2021), CIFAR20 (the coarse-label version of CIFAR100; Krizhevsky (2009)), Food-101 (Bossard et al., 2014), Fruits-360 (Mureşan & Oltean, 2018), Fashion1M (Xiao et al., 2015), Fashion-MNIST (Xiao et al., 2017), LSUN-Scene (Yu et al., 2015), Office31 (Saenko et al., 2010), Office-Home (Venkateswara et al., 2017), ObjectNet (Barbu et al., 2019), EuroSAT (Helber et al., 2019; 2018), and RESISC45 (Cheng et al., 2017). We use the validation sets for each dataset (if present). These datasets constitute a wide range of different image domains and include datasets with and without available hierarchy information. Additionally, the chosen datasets vary widely in the semantic granularity of their classes, from overly general cases (CIFAR20) to settings with a mixture of general and specific classes (Food-101, OfficeHome).

We also examine CHiLS's robustness to distribution shift within a dataset by averaging all results for the BREEDS datasets, Office31, and OfficeHome across different shifts (see Appendix H for more information). We additionally modify the Fruits-360 and ObjectNet datasets to create existing taxonomies. More details for dataset preparation are detailed in Appendix H.

Model Architecture. Unless otherwise specified, we use the ViTL/14@336px backbone (Radford et al., 2021) for our CLIP model, and used DaVinci-002 (with temperature fixed at 0.7) for all ablations involving GPT-3. For the choice of the prompt embedding function $T(\cdot)$, for each dataset we experiment (where applicable) with two different functions: (1) Using the average text embeddings of the 75 different prompts for each label used for ImageNet in Radford et al. (2021), where the prompts cover a wide array of captions and (2) Following the procedure that Radford et al. (2021) puts forth for more specialized datasets, we modify the standard prompt to be of the form "A photo of a {}, a type of [context].", where [context] is dataset-dependent (e.g. "food" in the case of food-101). In the case that a custom prompt set exists for a dataset, as is the case with multiple datasets that the present work shares with Radford et al. (2021), we use the given prompt set for the latter option rather than building it from scratch. For each dataset, we use the prompt set that gives us the best baseline (i.e. superclass) zero-shot performance. More details are in Appendix C.

Choice of Mapping Function *G*. In our experiments, we primarily look at how the choice of the mapping function *G* influences the performance of CHiLS. In Section 5.2, we focus on the datasets with available hierarchy information. Here, *G* and G^{-1} are simply table lookups to find the list of subclasses and corresponding superclass respectively. In Section 5.3, we explore situations in which the true set of subclasses in each superclass is unknown. In these scenarios, we use GPT-3 to generate our mapping function *G*. Specifically, given some label set size *m*, superclass name class-name, and optional **context** (which we use whenever using the context-based prompt embedding), we query GPT-3 with the prompt:

Generate a list of **m** types of the following [context]: class-name

The resulting output list from GPT-3 thus defines our mapping G from superclass to subclass. Unless otherwise specified, we fix m = 10 for all datasets. Note here that m is only fixed for *GPT-generated* sets, as the true label sets may have variable sizes for each superclass in a given dataset. Additionally, in Section 5.4 we explore situations in which hierarchical information is present but noisy, i.e. the label set for each superclass contains the true subclasses *and* erroneous subclasses that are not present in the dataset.

5.2. Leveraging Available Hierarchy Information

We first concern ourselves with the scenario where hierarchy information is already available for a given dataset. In this situation, the set of subclasses for each superclass is specified and correct (i.e. every image within each superclass falls into one of the subclasses). We emphasize that here we do *not* need information about which example belongs to which subclass, we just need a mapping of superclass to subclass. For example, each class in the BREEDS dataset living17 is made up of 4–8 ImageNet subclasses at finer granularity (e.g. 'parrot' includes 'african grey' and 'macaw').

Results. In Table 2, we can see that our method performs better than using the baseline superclass labels alone across all 7 of the datasets with available hierarchy information, often leading to +15% improvements in accuracy.

5.3. CHiLS in Unknown Hierarchy Settings

Though we have seen considerable success in situations with access to the true hierarchical structure, in some realworld settings our dataset may not include any available information about the subclasses within each class. In this scenario, we turn to using GPT-3 to approximate the hierarchical map G (as specified in Section 5.1). It is important to note that GPT-3 may sometimes output suboptimal label sets, most notably in situations where GPT-3 chooses the wrong wordsense or when GPT-3 only lists modifiers on the original superclass (e.g. producing the list [red, yellow, green] for types of apples). In order to account for these issues in an out-of-the-box fashion, we make two adjustments: (i) append the superclass name (if not already present) to each generated subclass label, and (ii) include the superclass itself within the label set. For a controlled analysis about the effect of including the superclass itself in the label set, see Appendix D.

Results. In this setting, our method is still able to beat the baseline performance in most datasets, albeit with lower accuracy gains (see Table 2). Thus, while knowing the true subclass hierarchy can lead to large accuracy gains, it is enough to simply enumerate a list of possible subclasses for each class with no prior information about the dataset in order to improve the predictive accuracy. In Figure 2, we show selected examples to highlight CHiLS's behavior across two datasets. Table 3: Average accuracy across datasets for superclass prediction, CHiLS (ours), and CHiLS *without* the reweighting step. While when given the true hierarchy omitting the reweighting step can slightly boost performance beyond CHiLS, in situations without the true hierarchy the reweighting step is crucial to improving on the baseline accuracy.

Experiment	Average Accuracy
Standard	73.28
CHiLS (True Map, No RW)	86.40
CHiLS (True Map, RW)	85.11
CHiLS (GPT Map, No RW)	71.61
CHiLS (GPT Map, RW)	74.49

Table 4: Average accuracy across datasets with GPTgenerated label sets for different reweighting algorithms. Using aggregate subclass probabilities for reweighting performs noticeably worse than our initial method and reweighting in superclass space. CHiLS too only performs slightly worse than the contrived best possible union of subclass and superclass predictions.

Experiment	Average Accuracy
Best Possible	78.69
Standard	73.28
CHiLS	74.49
CHiLS (RW subclass w/mean subclass)	72.79
CHiLS (RW mean subclass w/superclass)	74.45

5.4. Ablations

Is Reweighting Necessary? Though the reweighting step in CHiLS is motivated by the evidence that CLIP generally assigns higher probability to correct predictions rather than incorrect ones (see Appendix A for empirical verification), it is not immediately clear whether the reweighting step is truly necessary. Averaged across all documented datasets, in Table 3 we show that in the true hierarchy setting, not reweighting the subclass probabilities can actually slightly boost performance (as the label sets are adequately tuned to the distribution of images). However, in situations where the true hierarchy is not present, omitting the reweighting step puts accuracy below the baseline performance. We attribute this difference in behavior to the fact that reweighting multiplicatively combines the superclass and subclass predictions, and thus if subclass performance is sufficient on its own (as is the case when the true hierarchy is available) then combining it with superclass predictions can cause the model to more closely follow the behavior of the underperforming superclass predictor. Thus, as the presence of a ground-truth hierarchy is not guaranteed in the wild, the reweighting step is necessary for CHiLS to improve zero-shot performance.

7

Table 5: CHiLS zero-shot accuracy when G includes all subclasses in the ImageNet hierarchy descended from the respective root node. Even in the presence of noise added to the true label sets, CHiLS is provides large accuracy gains.

Dataset	Standard	CHiLS - True Map	CHiLS - True Map + Noise
nonliving26	79.8	90.7 (+10.9)	89.8 (+10.0)
living17	91.1	93.8 (+2.7)	93.2 (+2.1)
entity13	77.5	92.6 (+15.1)	90.7 (+13.2)
entity30	70.3	88.9 (+18.6)	86.7 (+16.4)

Different Reweighting Strategies. We also experimented with different mechanisms for reweighting superclass and subclass predictions. Namely, we investigated whether superclass probabilities could be replaced by the sum over the matching subclass probabilities, and whether we can aggregate subclass probabilities and reweight them with the matching superclass probabilities (i.e. performing the normal reweighting step but in the space of superclasses). In Table 4 we show that replacing the superclass probabilities in the reweighting step with aggregate subclass probabilities removes any accuracy gains from CHiLS, but doing the reweighting step in superclass space does maintain CHiLS accuracy performance. This suggests that the beneficial behavior of CHiLS may be due to successfully combining two different sets of class labels. We also display the upper bound for combining superclass and subclass prediction (i.e. the accuracy when a datum is correctly labeled if the superclass or subclass predictions are correct), which we note is impossible in practice, and observe that even the best possible performance is not much higher than the performance of CHiLS.

Noisy Available Hierarchies While the situation described in Section 5.3 is the most probable in practice, we additionally investigate the situation in which the hierarchical information is present but overestimates the set of subclasses. For example, the scenario in which a dataset with the class "dog" includes huskies and corgis, but CHiLS is provided with huskies, corgis, and labradors as possible subclasses, with the last being out-of-distribution. To do this, we return to the BREEDS datasets presented in Santurkar et al. (2021). As the BREEDS datasets were created so that each class contains the same number of subclasses (which are ImageNet classes), we modify G such that the label set for each superclass corresponds to all the ImageNet classes descended from that node in the hierarchy (see Appendix G for more information). As we can see in Table 5, CHiLS is able to improve upon the baseline performance even in the presence of added noise in each label set.

Label Set Size. In previous works investigating importance of prompts in CLIP's performance, it has been documented that the number of prompts used can have a decent effect on the overall performance (Pratt et al., 2022; Santurkar et al., 2022). Along this line, we investigate how the size of the subclass set generated for each class effects the overall accuracy by re-running our main experiments with varying values of m (namely, 1, 5, 10, 15, and 50). In Figure 3 (bottom), there is little variation across label set sizes that is consistent over all datasets, with the exception of the extreme label set sizes which have a few lowperforming outliers. We observe that the optimal label set size is context-specific, and depends upon the total number of classes present and the semantic granularity of the classes themselves. Individual dataset results are available in Appendix E.

Model Size. To examine whether the performance of CHiLS continues to hold with CLIP backbones other than ViT-L/14@336, we measure the average relative change in accuracy performance between CHiLS and the baseline superclass predictions across all datasets for an array of different CLIP models. Namely, we investigate the RN50, RN101, RN50x4, ViT-B/16, ViT-B/32, and ViT-L/14@336 CLIP backbones (see Radford et al. (2021) for more information on the model specifications). In Figure 3 (top), we show that across the 6 specified CLIP backbones, CHiLS performance leads to relatively consistent relative accuracy gains, with a slight (but not confidently significant) trend showing improved performance for the ResNet backbones over the ViT backbones, which is to be expected given their worse base capabilities. Thus, CHiLS's benefits do not seem to be an artifact of model scaling.

Alternative Aggregating Methods. We experimented with alternative aggregation methods for different parts of the CHiLS pipeline, though we found that the proposed design (i.e. using a set-based mapping for aggregating subclasses together and linear averaging for aggregating prompt templates) performed the best (see Appendix F for more).

6. Conclusion

In this work, we demonstrated that the zero-shot image classification capabilities of CLIP models can be improved by leveraging hierarchical information for a given set of classes. When hierarchical structure is available in a given dataset, our method shows large improvements in zero-shot accuracy, and even when subclass information *isn't* explicitly present, we showed that we can leverage GPT-3 to generate subclasses for each class and still improve upon the baseline (superclass) accuracy.

We remark that CHiLS may be quite beneficial to practi-

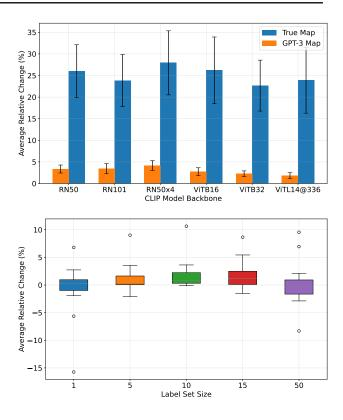


Figure 3: (Top) Average relative change between CHiLS and baseline for true mapping and GPT-3 generated mapping. Across changes in CLIP backbone size and structure, the effectiveness of CHiLS at improving performance only varies slightly. (Bottom) Average relative accuracy change from the baseline to CHiLS (across all datasets), for varying label set sizes. In all, there is not much difference in performance across label set sizes.

tioners using CLIP as an out-of-the-box image classifier. Namely, we show that in scenarios where the class labels may be ill-formed or overly coarse, even without existing hierarchical data accuracy can be improved with a *fully automated* pipeline (via querying GPT-3), yet CHiLS is flexible enough that any degree of hand-crafting label sets can be worked into the zero-shot pipeline. Our method has the added benefit of being both *completely zero-shot* (i.e. no training or fine-tuning necessary) and is resource efficient.

Limitations and Future Work. As with usual zero-shot learning, we don't have a way to validate the performance of our method. Additionally, we recognize that CHiLS is suited for scenarios in which a semantic hierarchy likely exists, and thus may not be particularly useful in classification tasks where the classes are already fine-grained. We believe that this limitation will not hinder the applicability of our method, as practitioners would know if their task contains any latent semantic hierarchy and thus choose to use our method or not *a priori*. Given CHiLS's empirical successes, we hope to perform more investigation to develop an understanding of *why* CHiLS is able to improve zero-shot accuracy and whether there is a more principled way of reconciling superclass and subclass predictions.

Acknowledgments

SG acknowledges Amazon Graduate Fellowship and JP Morgan AI Ph.D. Fellowship for their support. ZL acknowledges Amazon AI, Salesforce Research, Facebook, UPMC, Abridge, the PwC Center, the Block Center, the Center for Machine Learning and Health, and the CMU Software Engineering Institute (SEI) via Department of Defense contract FA8702-15-D-0002. ZN acknowledges Aaron Broukhim for their help in figure design, as well as Honey the Shiba Inu for donating their likeness to the opening figure.

References

- Barbu, A., Mayo, D., Alverio, J., Luo, W., Wang, C., Gutfreund, D., Tenenbaum, J., and Katz, B. Objectnet: A large-scale bias-controlled dataset for pushing the limits of object recognition models. In Advances in Neural Information Processing Systems (NeurIPS), 2019.
- Bossard, L., Guillaumin, M., and Van Gool, L. Food-101 mining discriminative components with random forests. In *European Conference on Computer Vision (ECCV)*, 2014.
- Bujwid, S. and Sullivan, J. Large-scale zero-shot image classification from rich and diverse textual descriptions. In *Proceedings of the Third Workshop on Beyond Vision and LANguage: inTEgrating Real-world kNowledge* (*LANTERN*), 2021.
- Cao, Z., Lu, J., Cui, S., and Zhang, C. Zero-shot handwritten chinese character recognition with hierarchical decomposition embedding. *Pattern Recognition*, 2020.
- Chalkidis, I., Fergadiotis, M., Kotitsas, S., Malakasiotis, P., Aletras, N., and Androutsopoulos, I. An empirical study on large-scale multi-label text classification including few and zero-shot labels. *arXiv preprint arXiv:2010.01653*, 2020.
- Chen, S., Xie, G., Liu, Y., Peng, Q., Sun, B., Li, H., You, X., and Shao, L. Hsva: Hierarchical semantic-visual adaptation for zero-shot learning. 2021.
- Cheng, G., Han, J., and Lu, X. Remote sensing image scene classification: Benchmark and state of the art. *Proceed*ings of the IEEE, 2017.
- Cho, J., Yoon, S., Kale, A., Dernoncourt, F., Bui, T., and Bansal, M. Fine-grained image captioning with clip reward. In *Findings of NAACL*, 2022.

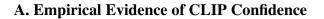
- Deng, J., Dong, W., Socher, R., Li, L.-J., Li, K., and Fei-Fei, L. ImageNet: A Large-Scale Hierarchical Image Database. In *Computer Vision and Pattern Recognition* (CVPR), 2009.
- Dimitrovski, I., Kocev, D., Loskovska, S., and Džeroski, S. Hierarchical annotation of medical images. *Pattern Recognition*, 2011.
- Ding, Y., Liu, L., Tian, C., Yang, J., and Ding, H. Don't stop learning: Towards continual learning for the clip model, 2022.
- Gadre, S. Y., Wortsman, M., Ilharco, G., Schmidt, L., and Song, S. Clip on wheels: Zero-shot object navigation as object localization and exploration. *arXiv preprint arXiv:2203.10421*, 2022.
- Gao, P., Geng, S., Zhang, R., Ma, T., Fang, R., Zhang, Y., Li, H., and Qiao, Y. Clip-adapter: Better visionlanguage models with feature adapters. *arXiv preprint arXiv:2110.04544*, 2021.
- Gao, T., Fisch, A., and Chen, D. Making pre-trained language models better few-shot learners. *arXiv preprint arXiv:2012.15723*, 2020.
- Helber, P., Bischke, B., Dengel, A., and Borth, D. Introducing eurosat: A novel dataset and deep learning benchmark for land use and land cover classification. 2018.
- Helber, P., Bischke, B., Dengel, A., and Borth, D. Eurosat: A novel dataset and deep learning benchmark for land use and land cover classification. *IEEE Journal of Selected Topics in Applied Earth Observations and Remote Sensing*, 2019.
- Houlsby, N., Giurgiu, A., Jastrzebski, S., Morrone, B., De Laroussilhe, Q., Gesmundo, A., Attariyan, M., and Gelly, S. Parameter-efficient transfer learning for nlp. In *International Conference on Machine Learning (ICML)*, 2019.
- Huang, T., Chu, J., and Wei, F. Unsupervised prompt learning for vision-language models, 2022.
- Ilharco, G., Wortsman, M., Gadre, S. Y., Song, S., Hajishirzi, H., Kornblith, S., Farhadi, A., and Schmidt, L. Patching open-vocabulary models by interpolating weights. arXiv preprint arXiv:2208.05592, 2022.
- Jia, C., Yang, Y., Xia, Y., Chen, Y.-T., Parekh, Z., Pham, H., Le, Q., Sung, Y.-H., Li, Z., and Duerig, T. Scaling up visual and vision-language representation learning with noisy text supervision. In *International Conference on Machine Learning (ICML)*, 2021.

- Jia, M., Tang, L., Chen, B.-C., Cardie, C., Belongie, S., Hariharan, B., and Lim, S.-N. Visual prompt tuning. arXiv preprint arXiv:2203.12119, 2022.
- Kadavath, S., Conerly, T., Askell, A., Henighan, T., Drain, D., Perez, E., Schiefer, N., Dodds, Z. H., DasSarma, N., Tran-Johnson, E., Johnston, S., El-Showk, S., Jones, A., Elhage, N., Hume, T., Chen, A., Bai, Y., Bowman, S., Fort, S., Ganguli, D., Hernandez, D., Jacobson, J., Kernion, J., Kravec, S., Lovitt, L., Ndousse, K., Olsson, C., Ringer, S., Amodei, D., Brown, T., Clark, J., Joseph, N., Mann, B., McCandlish, S., Olah, C., and Kaplan, J. Language models (mostly) know what they know, 2022.
- Krizhevsky, A. Learning multiple layers of features from tiny images. Technical report, 2009.
- Kuo, C.-C. and Chen, K.-Y. Toward zero-shot and zeroresource multilingual question answering. *IEEE Access*, 2022.
- Larochelle, H., Erhan, D., and Bengio, Y. Zero-data learning of new tasks. In *Association for the Advancement of Artificial Intelligence (AAAI)*, 2008.
- Liu, H., Zhang, D., Yin, B., and Zhu, X. Improving pretrained models for zero-shot multi-label text classification through reinforced label hierarchy reasoning. arXiv preprint arXiv:2104.01666, 2021.
- Mensink, T., Gavves, E., and Snoek, C. G. Costa: Cooccurrence statistics for zero-shot classification. In *Proceedings of the IEEE conference on computer vision and pattern recognition*, 2014.
- Minderer, M., Djolonga, J., Romijnders, R., Hubis, F., Zhai, X., Houlsby, N., Tran, D., and Lucic, M. Revisiting the calibration of modern neural networks. In Advances in Neural Information Processing Systems (NeurIPS), 2021.
- Mureşan, H. and Oltean, M. Fruit recognition from images using deep learning. Acta Universitatis Sapientiae, Informatica, 2018.
- Pham, H., Dai, Z., Ghiasi, G., Kawaguchi, K., Liu, H., Yu, A. W., Yu, J., Chen, Y.-T., Luong, M.-T., Wu, Y., et al. Combined scaling for open-vocabulary image classification. arXiv preprint arXiv: 2111.10050, 2021.
- Pratt, S., Liu, R., and Farhadi, A. What does a platypus look like? generating customized prompts for zero-shot image classification, 2022.
- Radford, A., Kim, J. W., Hallacy, C., Ramesh, A., Goh, G., Agarwal, S., Sastry, G., Askell, A., Mishkin, P., Clark, J., et al. Learning transferable visual models from natural language supervision. In *International Conference on Machine Learning (ICML)*, 2021.

- Ren, S., Li, L., Ren, X., Zhao, G., and Sun, X. Rethinking the openness of clip, 2022.
- Saenko, K., Kulis, B., Fritz, M., and Darrell, T. Adapting visual category models to new domains. In *European Conference on Computer Vision (ECCV)*, 2010.
- Santurkar, S., Tsipras, D., and Madry, A. Breeds: Benchmarks for subpopulation shift. In *International Conference on Learning Representations (ICLR)*, 2021.
- Santurkar, S., Dubois, Y., Taori, R., Liang, P., and Hashimoto, T. Is a caption worth a thousand images? a controlled study for representation learning, 2022.
- Shen, S., Li, L. H., Tan, H., Bansal, M., Rohrbach, A., Chang, K.-W., Yao, Z., and Keutzer, K. How much can clip benefit vision-and-language tasks? *arXiv preprint arXiv:2107.06383*, 2021.
- Shen, S., Li, C., Hu, X., Xie, Y., Yang, J., Zhang, P., Rohrbach, A., Gan, Z., Wang, L., Yuan, L., Liu, C., Keutzer, K., Darrell, T., and Gao, J. K-lite: Learning transferable visual models with external knowledge, 2022.
- Silla, C. N. and Freitas, A. A. A survey of hierarchical classification across different application domains. *Data Mining and Knowledge Discovery*, 2010.
- Tewel, Y., Shalev, Y., Schwartz, I., and Wolf, L. Zerocap: Zero-shot image-to-text generation for visual-semantic arithmetic, 2021.
- Venkateswara, H., Eusebio, J., Chakraborty, S., and Panchanathan, S. Deep hashing network for unsupervised domain adaptation. In *Conference on Computer Vision* and Pattern Recognition (CVPR), 2017.
- Wortsman, M., Ilharco, G., Kim, J. W., Li, M., Kornblith, S., Roelofs, R., Gontijo-Lopes, R., Hajishirzi, H., Farhadi, A., Namkoong, H., and Schmidt, L. Robust fine-tuning of zero-shot models. arXiv preprint arXiv:2109.01903, 2021.
- Wortsman, M., Ilharco, G., Gadre, S. Y., Roelofs, R., Gontijo-Lopes, R., Morcos, A. S., Namkoong, H., Farhadi, A., Carmon, Y., Kornblith, S., et al. Model soups: averaging weights of multiple fine-tuned models improves accuracy without increasing inference time. In *International Conference on Machine Learning*, pp. 23965–23998. PMLR, 2022.
- Xiao, H., Rasul, K., and Vollgraf, R. Fashion-mnist: a novel image dataset for benchmarking machine learning algorithms, 2017.

- Xiao, J., Hays, J., Ehinger, K. A., Oliva, A., and Torralba, A. Sun database: Large-scale scene recognition from abbey to zoo. In 2010 IEEE Computer Society Conference on Computer Vision and Pattern Recognition, 2010.
- Xiao, T., Xia, T., Yang, Y., Huang, C., and Wang, X. Learning from massive noisy labeled data for image classification. In *Conference on Computer Vision and Pattern Recognition (CVPR)*, 2015.
- Yi, K., Shen, X., Gou, Y., and Elhoseiny, M. Exploring hierarchical graph representation for large-scale zero-shot image classification. arXiv preprint arXiv:2203.01386, 2022.
- Yu, F., Seff, A., Zhang, Y., Song, S., Funkhouser, T., and Xiao, J. Lsun: Construction of a large-scale image dataset using deep learning with humans in the loop, 2015.
- Yu, Y., Chung, J., Yun, H., Hessel, J., Park, J., Lu, X., Ammanabrolu, P., Zellers, R., Bras, R. L., Kim, G., and Choi, Y. Multimodal knowledge alignment with reinforcement learning, 2022.
- Zeng, A., Attarian, M., Ichter, B., Choromanski, K., Wong, A., Welker, S., Tombari, F., Purohit, A., Ryoo, M., Sindhwani, V., Lee, J., Vanhoucke, V., and Florence, P. Socratic models: Composing zero-shot multimodal reasoning with language. arXiv, 2022.
- Zhai, X., Wang, X., Mustafa, B., Steiner, A., Keysers, D., Kolesnikov, A., and Beyer, L. Lit: Zero-shot transfer with locked-image text tuning. In *Proceedings of the IEEE/CVF Conference on Computer Vision and Pattern Recognition*, 2022.
- Zhang, R., Fang, R., Gao, P., Zhang, W., Li, K., Dai, J., Qiao, Y., and Li, H. Tip-adapter: Training-free clip-adapter for better vision-language modeling. *arXiv preprint arXiv:2111.03930*, 2021a.
- Zhang, R., Guo, Z., Zhang, W., Li, K., Miao, X., Cui, B., Qiao, Y., Gao, P., and Li, H. Pointclip: Point cloud understanding by clip. *arXiv preprint arXiv:2112.02413*, 2021b.
- Zhou, K., Yang, J., Loy, C. C., and Liu, Z. Conditional prompt learning for vision-language models. In *IEEE/CVF Conference on Computer Vision and Pattern Recognition (CVPR)*, 2022a.
- Zhou, K., Yang, J., Loy, C. C., and Liu, Z. Learning to prompt for vision-language models. *International Journal of Computer Vision (IJCV)*, 2022b.

Appendix



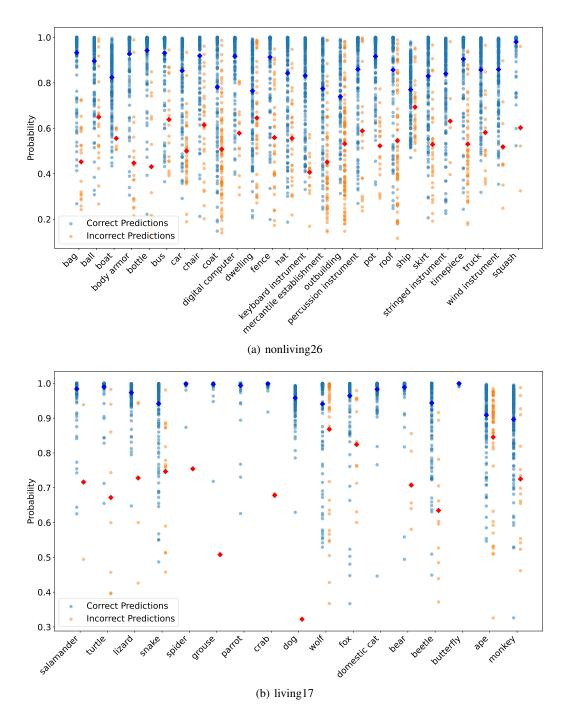
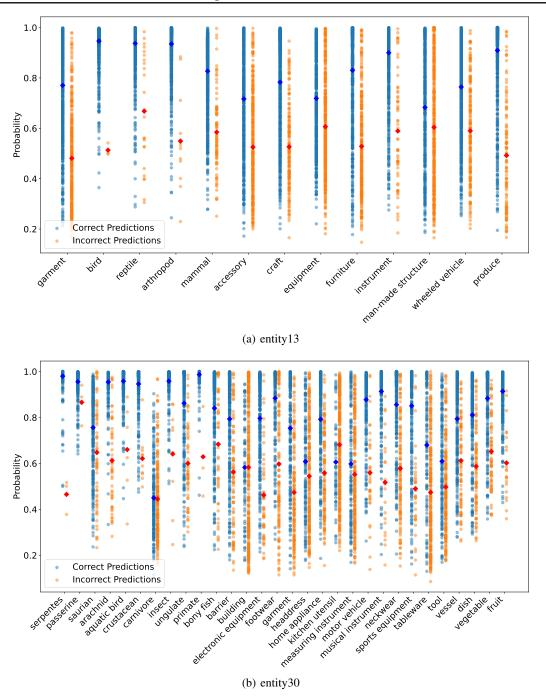


Figure 4: Distribution of argmax probabilities across ImageNet BREEDS datasets for correctly and incorrectly classified data points, with the diamonds representing average probability for each class. Correctly classified probabilities are on average higher than the misclassified probabilities.



The motivation behind the reweighting step of CHiLS primarily comes from the heuristic that LLMs make correct predictions with high estimated probabilities assigned to them (Kadavath et al., 2022), and that CLIP models themselves are wellcalibrated (Minderer et al., 2021). However, we also verify whether there is some evidence of this behavior in CLIP models. Given that the output of a CLIP model is a probability distribution over the provided classes, we care specifically about the probability of the *argmax* class (i.e. the predicted class) when the model is correct and when it is incorrect. Across the BREEDS datasets for the standard ImageNet domain, in Figure 4 we show the distribution of the correct and incorrect argmax probabilities for each class (i.e. for each class c_i , we show the output probabilities for c_i when it was correctly classified and the output probabilities of the predicted classes when the true class is c_i). Whenever CLIP is correct, the associated probability is on average much higher than the probabilities associated with misclassification.

B. CLIP Primer

Open Vocabulary models (as termed in Pham et al. (2021)) refer to models that are able to classify images by associating them with natural language descriptions of each class. These models are "open" in the sense that they are to predict on an *arbitrary* vocabulary of descriptions (as opposed to a fix set), thus allowing for arbitrary-way image classification. Popular open vocabulary models include the model of focus CLIP (Radford et al., 2021) and ALIGN (Jia et al., 2021) as examples.

Contrastive Language Image Pretraining (CLIP) is a family of open vocabulary models, and the focus of the present work. CLIP, which is comprised of a text encoder and an image encoder that project into the same latent space, is trained in the following way: Given a set of image-caption pairs (e.g. a photo of a dog with the caption "a photo of a dog."), CLIP is trained to predict which caption goes with which image as a contrastive learning objective by comparing the similarity between each image embedding and each caption embedding.

At inference time (in the zero-shot setting), a naïve method for image classification (which is the initial baseline tried in Radford et al. (2021)) involves simply passing in the list of class names for a given dataset, and calculating the similarity between a particular image embedding and each one of these class embeddings. However, Radford et al. (2021) found that by taking a cue from the recent literature on prompt engineering for large language models (Gao et al., 2020), CLIP can perform significantly better as a zero-shot predictor if each class name is included in a natural language **prompt** that resembles some sort of image caption (as that is what CLIP was trained on). As an example, the standard baseline prompt mentioned is "A photo of a $\{\}$.". In our work, we define a prompt (or prompt template, which we use interchangeably) as any caption-like phrase in natural language that a class name can be injected into.

C. Adding Context to Prompts and GPT-3 Queries

Dataset	[context]	Prompt Set Used
Nonliving26	N/A	ImageNet
Living17	N/A	ImageNet
Entity13	N/A	ImageNet
Entity30	N/A	ImageNet
CIFAR20	N/A	ImageNet
Food-101	"food"	Dataset-Specific
Fruits-360	"fruit"	Dataset-Specific
Fashion1M	"article of clothing"	Dataset-Specific
Fashion-MNIST	"article of clothing"	ImageNet
LSUN-Scene	N/A	ImageNet
Office31	"office supply"	Dataset-Specific
OfficeHome	"office supply"	ImageNet
ObjectNet	N/A	ImageNet
EuroSAT	N/A	Dataset-Specific
RESISC45	N/A	Dataset-Specific

Table 6: Context tokens and prompt sets used for each dataset.

In order to disentangle the effect that well-formed prompt templates have on the success of CHiLS, for each dataset (besides the BREEDS datasets and ObjectNet as they are already semantically similar to ImageNet) we compare the ImageNet 75 classes against a dataset-specific set of prompt templates. In the case of EuroSAT, RESISC45, CIFAR20 and Food-101, we directly use the prompt template set from Radford et al. (2021). For LSUN-Scene, we use the prompt template set for SUN397 (Xiao et al., 2010), as the two datasets are semantically similar. For the rest of the datasets not yet mentioned (namely Fruits360, Fashion1M, Fashion-MNIST, Office31, and OfficeHome) we add the [context] marker into the standard prompt template as mentioned in Section 5.1. The prompt sets themselves can be directly found in the code implementation for this project.

For the GPT-3 Query with additional context, we add the respective [context] token to the query *if* the dataset-specific prompt template is used. Note that we did not create [context] tokens for EuroSAT, LSUN-Scene, or RESISC45 despite testing dataset-specific prompt templates, as there did not seem to be a concise semantic label to describe the classes in these datasets. In Table 6, we list the dataset, the [context] token (if applicable), and the final prompt set used for all the experiments. Here, we found that while dataset-specific prompts often improved baseline performance, they were not *gauranteed* to improve

performance, as in both Fasion-MNIST and OfficeHome the general ImageNet prompt set performed better.

D. Including Superclass Labels in Label Sets

Table 7: Zero-Shot Accuracy Performance across benchmarks, controlling for the presence of the superclass label within each respective label set. In the existing map case, adding the superclass labels removes some of the performance gains of the raw existing map. In the GPT-3 Map case, adding the superclass is crucial to maintaining performance in most datasets

Dataset	CHiLS Accuracy (Existing Map)	CHiLS Accuracy (Existing Map+)	CHiLS Accuracy (GPT-3 Map)	CHiLS Accuracy (GPT-3 Map+)
Nonliving26	90.68 (+10.85)	89.80 (+9.97)	81.46 (+1.63)	81.68 (+1.85)
Living17	93.81 (+2.72)	93.62 (+2.53)	91.30 (+0.21)	91.56 (+0.46)
Entity13	92.59 (+15.13)	92.06 (+14.60)	76.97 (-0.48)	78.10 (+0.65)
Entity30	88.87 (+18.55)	87.29 (+16.96)	71.79 (+1.47)	71.72 (+1.39)
CIFAR20	85.28 (+25.71)	81.45 (+21.88)	65.67 (+6.10)	65.05 (+5.48)
Food-101	N/A	N/A	93.66 (-0.21)	93.82 (-0.05)
Fruits-360	59.22 (+0.48)	58.88 (+0.15)	60.53 (+1.79)	60.14 (+1.40)
Fashion1M	N/A	N/A	47.51 (+1.73)	47.44 (+1.66)
Fashion-MNIST	N/A	N/A	70.79 (+2.27)	70.81 (+2.29)
LSUN-Scene	N/A	N/A	88.80(+0.67)	88.83 (+0.70)
Office31	N/A	N/A	86.58(-2.71)	90.55 (+1.42)
OfficeHome	N/A	N/A	87.88 (-0.97)	88.76 (-0.09)
ObjectNet	85.34 (+32.24)	81.30 (+28.20)	51.23(-2.07)	53.53 (+0.41)
EuroSAT	N/A	N/A	62.21 (+0.10)	62.40 (+0.29)
RESISC45	N/A	N/A	71.84 (-0.75)	72.71 (+0.12)

With CHiLS when the existing map is not available, we append the superclass name to each label set to account for possible noise in the GPT-generated label set. In Table 7, we show the effect that this inclusion has in both the existing map and GPT-map cases. Note that in the main paper, columns 1 and 4 correspond to the main results (i.e. no superclass labels in existing maps and superclass labels in GPT-3 maps). In both cases, the presence of the superclass label more effectively strikes a balance between subclass and superclass predictions. In the existing map case, this actually *hurts* performance, as the subclass labels are optimal in the given dataset. In the GPT-3 map case, while there are some datasets where removing the superclass label improves performance (namely Fruits360 and Entity30), in ever other case removing the superclass label hurts performance, sometimes by multiple percentage points.

E. Label Set Ablation Accuracy

Table 8 displays the raw accuracy scores for CHiLS across different label set sizes.

F. Alternative Aggregation Methods (Cont.)

While CHiLS is based on a *set-based* mapping approach for subclasses and a linear averaging for prompt templates (based on Radford et al. (2021)'s procedure), we experimented with two alternative ensembling methods for different parts of the CHiLS pipeline: (1) Using a *linear average* of subclass embeddings rather than the set-based mapping (that is, every superclass's text embedding is the average across all subclass embeddings, each themselves averaged across every prompt template) and (2) Using a *set-based* mapping for prompt templates rather than a linear average (i.e. instead of averaging across prompt templates, predict across each prompt template separately at inference time and then use embedded class to map back to the set of superclasses). Note in the latter case we only experiment with how this effects *superclass* prediction (where each class maps to a set of the dataset's chosen prompt embeddings), as using set-based ensembling for *both* prompts and subclasses within CHiLS quickly becomes computationally expensive. In Table 9, we see that using our initial aggregation methods (i.e. linear averaging for prompts and set mappings for subclasses) achieves greater accuracy.

Dataset	$\begin{array}{c} \text{CHiLS} \\ (m=1) \end{array}$	$\begin{array}{c} \text{CHiLS} \\ (m=5) \end{array}$	$\begin{array}{c} \text{CHiLS} \\ (m = 10) \end{array}$	$\begin{array}{c} \text{CHiLS} \\ (m = 15) \end{array}$	$\begin{array}{c} \text{CHiLS} \\ (m = 50) \end{array}$
Nonliving26	79.71 (-0.12)	81.12 (+1.29)	81.68 (+1.85)	81.98 (+2.15)	80.03 (+0.20)
Living17	91.14 (+0.04)	92.68 (+1.58)	91.56 (+0.46)	91.73 (+0.63)	91.41 (+0.31)
Entity13	77.43 (-0.02)	78.14 (+0.69)	78.10 (+0.65)	78.37 (+0.92)	78.28 (+0.83)
Entity30	71.06 (+0.73)	71.48 (+1.15)	71.72 (+1.39)	73.03 (+2.70)	72.62 (+2.29)
CIFAR20	60.15 (+0.58)	64.93 (+5.36)	65.05 (+5.48)	63.71 (+4.14)	64.99 (+5.42)
Food-101	93.84 (-0.03)	93.90 (+0.03)	93.82 (-0.05)	93.81 (-0.06)	93.73 (-0.14)
Fruits360	58.70 (-0.04)	59.70 (+0.96)	60.14 (+1.40)	59.75 (+1.01)	59.66 (+0.92)
Fashion1M	43.46(-2.32)	45.77 (-0.01)	47.44 (+1.66)	46.95 (+1.17)	43.61 (-2.17)
Fashion-MNIST	68.01 (-0.51)	71.00 (+2.48)	70.81 (+2.29)	69.07 (+0.55)	69.45 (+0.93)
LSUN-scene	88.43 (+0.30)	86.30 (-1.83)	88.83 (+0.70)	86.80 (-1.33)	85.97 (-2.16)
Office31	89.51 (+0.38)	88.15 (-0.98)	90.55 (+1.42)	89.43 (+0.30)	89.42 (+0.29)
OfficeHome	88.75 (-0.12)	89.11 (+0.24)	88.76 (-0.09)	89.16 (+0.29)	88.87 (+0.00)
ObjectNet	53.75 (+0.63)	53.27 (+0.15)	53.53 (+0.41)	57.70 (+4.58)	58.03 (+4.91)
EuroSAT	62.32 (+0.21)	62.21 (+0.10)	62.40 (+0.29)	62.72 (+0.61)	62.11 (0.00)
RESISC45	73.29 (+0.70)	73.05 (+0.46)	72.71 (+0.12)	72.67 (+0.08)	71.90 (-0.69)

Table 8: Accuracy across different label set sizes generated by GPT-3, with best performing label set size in each row bolded. In general, there is no consistent trend related to label set size and zero-shot performance across datasets.

Table 9: Average accuracy across datasets for varying aggregative methods on both the prompt and subclass steps of the zero-shot pipeline. In general, linear averaging for subclasses performs worse than our proposed set-based method, while linear averaging for prompts (for raw superclass prediction) performs better thant using a set-based mapping.

Experiment	Accuracy
Superclass (linear average)	73.28
Superclass (set-based prompt mapping)	72.25
CHiLS (True Map, set-based mapping)	85.11
CHiLS (True Map, linear average)	81.61
CHiLS (GPT Map, set-based mapping)	74.43
CHiLS (GPT Map, linear average)	72.25

G. Noisy Available Hierarchy Details

The ImageNet (Deng et al., 2009) dataset itself includes a rich hierarchical taxonomy, where every class is a leaf node of the hierarchy. In the original BREEDS (Santurkar et al., 2021) work, the authors modify the structure slightly in order to place concepts at semantically-similar levels of granularity at the same depth, and additional restrict the number of subclasses within each of the BREEDS datasets in order to balance the data. Thus, it is possible for each BREEDS dataset to use the dataset with its superclasses and restricted set of subclasses but provide CHiLS with *all* the subclass labels present in the ImageNet hierarchy for each superclass (i.e. all leaf nodes descended from each superclass node). In Table 11, we display a subset of the living17 BREEDS dataset class structure with the original subclasses and the ImageNet subclasses. Observe that in some cases, there are many subclass labels provided to CHiLS than is present in the data.

H. Dataset Details

Table 10: Domains used for BREEDS, Office31, and OfficeHome	•
---	---

Dataset	Domains	
BREEDS	ImageNet, ImageNet-Sketch, ImageNetv2, ImageNet-c {Fog-1, Contrast-2, Snow-3, Gaussian Blur-4, Saturate-5}	
Office31	Amazon, DSLR, webcam	
OfficeHome	Clipart, Art, Real World, Product	

Superclass	Original BREEDS subclasses	All ImageNet subclasses
salamander	European fire salamander, common newt, eft, spotted salamander	European fire salamander, common newt, eft, spotted salamander, axolotl
turtle	loggerhead, leatherback turtle, mud tur- tle, terrapin	loggerhead, leatherback turtle, mud tur- tle, terrapin, box turtle
lizard	common iguana, American chameleon, agama, frilled lizard	banded gecko, common iguana, Ameri- can chameleon, whiptail, agama, frilled lizard, alligator lizard, Gila monster, green lizard, African chameleon, Ko- modo dragon
snake	thunder snake, ringneck snake, diamond- back, sidewinder	thunder snake, ringneck snake, hognose snake, green snake, king snake, garter snake, water snake, vine snake, night snake, boa constrictor, rock python, In- dian cobra, green mamba, sea snake, horned viper, diamondback, sidewinder
spider	black and gold garden spider, barn spi- der, garden spider, black widow	black and gold garden spider, barn spi- der, garden spider, black widow, taran- tula, wolf spider
grouse	black grouse, ptarmigan, ruffed grouse, prairie chicken	black grouse, ptarmigan, ruffed grouse, prairie chicken
parrot	African grey, macaw, sulphur-crested cockatoo, lorikeet	African grey, macaw, sulphur-crested cockatoo, lorikeet
crab	Dungeness crab, rock crab, fiddler crab, king crab	Dungeness crab, rock crab, fiddler crab, king crab

Table 11: Subset of living17 class hierarchy, showing the difference between the original BREEDS subclasses and the ImageNet subclasses used for the ablation in Section 5.4: Noisy Available Hierarchies.

CHILS Across Domain Shifts For each of the BREEDS datasets (Santurkar et al., 2021), Office31 (Saenko et al., 2010), and OfficeHome (Venkateswara et al., 2017), all results presented are the average over different domains. The specific domains used are show in Table 10.

Fruits-360 For zero-shot classification with CLIP models, Fruits-360 (Mureşan & Oltean, 2018) in its raw form is somewhat ill-formed from a class name perspective, as there are classes only differentiated by a numeric index (e.g. "Apple Golden 1" and "Apple Golden 2") and classes at mixed granularity (e.g. "forest nut" and "hazelnut" are separate classes even though hazelnuts are a type of forest nut). We thus manually rename classes using the structure laid out in Table 13, which results in a 59-way superclass classification problem, with 102 ground-truth subclasses.

H.1. ObjectNet: A Case Study

The ObjectNet dataset (Barbu et al., 2019) has partial overlap (113 classes) with the ImageNet (Deng et al., 2009) hierarchical class structure. From this subset of ObjectNet, we use the BREEDS hierarchy (Santurkar et al., 2021) to generate a coarsegrained version of ObjectNet that is shown in Table 12. In this 11-way classification task, the true subclasses are the original ObjectNet classes. Additionally, here we show the GPT-generated subsets at m = 10.

In observing the ground truth vs. generated subsets for each class in ObjectNet, we can see that for the most part, GPT-3 fails to accurately guess most of the true subclasses, even in the case when the true number of subclasses is quite small. This is quite noticeable in classes such as "equipment" and "cooked food", where GPT-3 gets *none* of the subclasses correct. Thus, we posit that this behavior is the root cause for the relative poor performance of CHiLS when using GPT-generated subsets, as here in ObjectNet (and more broadly) superclass names may not be great indicators for the true subclass distribution. In ObjectNet in particular, the relative ambiguity of class names like "accessory," "appliance," and "equipment" most likely contribute to the poor baseline performance, as well as ObjectNet's inherent difficulty by design.

Superclass	Subclasses (Original ObjectNet)	Subclasses (GPT-Generated)
garment	Dress, Jeans, Skirt, Suit jacket, Sweater, Swimming trunks, T-shirt	T-shirt, dress, skirt, blouse, pants, shorts, leggings, jeans, overalls, jumpsuit
soft furnishings	Bath towel, Desk lamp, Dishrag or hand towel, Doormat, Lampshade, Pa- per towel, Pillow	curtains, drapes, blinds, shades, valances, swags, cornices, drapery hard- ware, upholstery, slipcovers
accessory	Backpack, Dress shoe (men), Helmet, Necklace, Plastic bag, Running shoe, Sandal, Sock, Sunglasses, Tie, Um- brella, Winter glove	earrings, necklace, bracelet, ring, brooch, belt, scarf, gloves, hat, glasses
appliance	Coffee/French press, Fan, Hair dryer, Iron (for clothes), Microwave, Portable heater, Toaster, Vacuum cleaner	blender, coffee maker, toaster, mixer, crock pot, rice cooker, dishwasher, dryer, washer, oven
equipment	Cellphone, Computer mouse, Keyboard, Laptop (open), Monitor, Printer, Remote control, Speaker, Still Camera, TV, Ten- nis racket, Weight (exercise)	trowel, hoe, rake, shovel, bucket, wheel- barrow, watering can, shears, gloves, hat
furniture	Bench, Chair	table, chair, dresser, bed, nightstand, lamp, couch, loveseat, coffee table, end table
toiletry	Band Aid, Lipstick	toothbrush, toothpaste, floss, mouth- wash, soap, shampoo, conditioner, body wash, lotion, deodorant
wheeled vehicle	Basket, Bicycle	car, bus, train, bike, skateboard, rollerblades, wheelchair, tractor, dune buggy, gokart
cooked food	Bread loaf	stir fry, spaghetti, soup, salad, roast, rice, quinoa, pancakes, omelette, pasta
produce	Banana, Lemon, Orange	apple, banana, orange, grapefruit, lemon, lime, watermelon, cantaloupe, honey- dew, pineapple
beverage	Drinking Cup	coffee, tea, water, soda, milk, orange juice, apple juice, grape juice, cranberry juice, tomato juice

Table 12: Class Structure for ObjectNet experiments.

	class names to new subclass an	

Original Class	Cleaned Subclass	Cleaned Superclass
Apple Braeburn	braeburn apple	apple
Apple Crimson Snow	crimson snow apple	apple
Apple Golden 1	golden apple	apple
Apple Golden 2	golden apple	apple
Apple Golden 3	golden apple	apple
Apple Granny Smith	granny smith apple	apple
Apple Pink Lady	pink lady apple	apple
Apple Red 1	red apple	apple
Apple Red 2	red apple	apple
Apple Red 3	red apple	apple
Apple Red Delicious	red delicious apple	apple
Apple Red Yellow 1	red yellow apple	apple
Apple Red Yellow 2	red yellow apple	apple
Apricot	apricot	apricot
Avocado	avocado	avocado
Avocado ripe	avocado	avocado
Banana	banana	banana
Banana Lady Finger	lady finger banana	banana

Banana Red	red banana	banana
Beetroot	beetroot	beetroot
Blueberry	blueberry	blueberry
Cactus fruit	cactus fruit	cactus fruit
Cantaloupe 1	melon	melon
_	melon	melon
Cantaloupe 2 Carambula	star fruit	star fruit
Cauliflower	cauliflower	cauliflower
Cherry 1	cherry	cherry
Cherry 2	cherry	cherry
Cherry Rainier	rainier cherry	cherry
Cherry Wax Black	black cherry	cherry
Cherry Wax Red	red cherry	cherry
Cherry Wax Yellow	yellow cherry	cherry
Chestnut	nut	nut
Clementine	orange	orange
Cocos	cocos	cocos
Corn	corn	corn
Corn Husk	corn husk	corn husk
Cucumber Ripe	cucumber	cucumber
Cucumber Ripe 2	cucumber	cucumber
Dates	date	date
Eggplant	eggplant	eggplant
Fig	fig	fig
Ginger Root	ginger root	ginger root
Granadilla	granadilla	passion fruit
Grape Blue	blue grape	grape
Grape Pink	pink grape	grape
Grape White	white grape	grape
Grape White 2	white grape	grape
Grape White 3	white grape	grape
Grape White 4	white grape	grape
Grapefruit Pink	pink grapefruit	grapefruit
Grapefruit White	white grapefruit	grapefruit
Guava	gauva	gauva
Hazelnut	nut	nut
Huckleberry	huckleberry	huckleberry
Kaki	kaki	persimmon
Kiwi	kiwi	kiwi
Kohlrabi	kohlrabi	kohlrabi
Kumquats	kumquat	kumquat
Lemon	lemon	lemon
Lemon Meyer	meyer lemon	lemon
Limes	lime	lime
Lychee	lychee	lychee
Mandarine	orange	orange
Mango	mango	mango
Mango Red	red mango	mango
Mangostan	mangostan	mangostan
Maracuja	maracuja	passion fruit
Melon Piel de Sapo	melon	melon
Mulberry	mulberry	mulberry
Nectarine	nectarine	nectarine
Nectarine Flat	flat nectarine	nectarine

Nut Forest	forest nut	nut
Nut Pecan	pecan nut	nut
Onion Red	red onion	onion
Onion Red Peeled	red onion	onion
Onion White	white onion	onion
Orange	orange	orange
Papaya	papaya	papaya
Passion Fruit	passion fruit	passion fruit
Peach	peach	peach
Peach 2	peach	peach
Peach Flat	flat peach	peach
Pear	pear	pear
Pear 2	pear	pear
Pear Abate	abate pear	pear
Pear Forelle	forelle pear	pear
Pear Kaiser	kaiser pear	pear
Pear Monster	monster pear	pear
Pear Red	red pear	pear
Pear Stone	stone pear	pear
Pear Williams	williams pear	pear
Pepino	pepino	pepino
Pepper Green	green pepper	pepper
Pepper Orange	orange pepper	pepper
Pepper Red	red pepper	pepper
Pepper Yellow	yellow pepper	pepper
Physalis	groundcherry	groundcherry
Physalis with Husk	groundcherry	groundcherry
Pineapple	pineapple	pineapple
Pineapple Mini	mini pineapple	pineapple
Pitahaya Red	dragon fruit	dragon fruit
Plum	plum	plum
Plum 2	plum	plum
Plum 3	plum	plum
Pomegranate	pomegranate	pomegranate
Pomelo Sweetie	pomelo	pomelo
Potato Red	red potato	potato
Potato Red Washed	red potato	potato
Potato Sweet	sweet potato	potato
Potato White	white potato	potato
Quince	quince	quince
Rambutan	rambutan	rambutan
Raspberry	raspberry	raspberry
Redcurrant	redcurrant	redcurrant
Salak	salak	snake fruit
Strawberry	strawberry	strawberry
Strawberry Wedge	•	strawberry
Tamarillo	strawberry tamarillo	tamarillo
Tangelo		
U	tangelo	tangelo
Tomato 1	tomato	tomato
Tomato 2 Tomato 3	tomato	tomato
	tomato	tomato
Tomato 4	tomato	tomato
Tomato Cherry Red	cherry tomato	tomato
Tomato Heart	heart tomato	tomato

CHiLS: Zero-Shot Image	Classification wit	th Hierarchical Label Sets
------------------------	---------------------------	----------------------------

Tomato Maroon	maroon tomato	tomato
Tomato Yellow	yellow tomato	tomato
Tomato not Ripened	unripe tomato	tomato
Walnut	nut	nut
Watermelon	melon	melon