Prioritizing Speech Test Cases

Zhou Yang, Jieke Shi, Muhammad Hilmi Asyrofi, Bowen Xu, Xin Zhou, DongGyun Han, and David Lo *Fellow, IEEE*

Abstract—With the wide adoption of automated speech recognition (ASR) systems, it is increasingly important to test and improve ASR systems. However, collecting and executing speech test cases is usually expensive and time-consuming, motivating us to strategically prioritize speech test cases. A key question is: *how to determine the ideal order of collecting and executing speech test cases to uncover more errors as early as possible?* Each speech test case consists of a piece of *audio* and the corresponding *reference text.* In this work, we propose PROPHET (**PRiO**ritizing s**PeecH tEsT**), a tool that predicts potential error-uncovering speech test cases only based on their reference texts. Thus, PROPHET analyzes test cases and prioritize them without running the ASR system, which can analyze speech test cases at large scale. We evaluate 6 different prioritization methods on 3 ASR systems and 12 datasets. Given the same testing budget, we find that our approach uncovers 12.63% more wrongly recognized words than the state-of-the-art method. We select test cases from the prioritized list to fine-tune ASR systems and analyze how our approach can improve the ASR system performance. Statistical tests show that our proposed method can bring significantly larger performance improvement to ASR system using a dataset, on which the model performs worse, tends to improve the performance more.

Index Terms—Automated Speech Recognition, Test Case Prioritization, DNN Model Quality

1 INTRODUCTION

The Automated Speech Recognition (ASR) technique has been widely adopted in the interaction between humans and intelligent systems, including virtual assistants [1], robot control [2], and smart healthcare [3]. For example, the Voice Control¹ supported by ASR systems enables users to interact with apps and operating systems with voice commands. In addition, modern video platforms (e.g., YouTube) use speech recognition to automatically generate captions to make video content more accessible. However, low-quality ASR systems can cause negative impacts on user experience. As shown in recent studies [4], [5], vehicle systems that fail to understand spoken commands can distract to drivers, which may cause fatal accidents. Ramesh et al. [6] found that well-known ASR systems produce text content highly inappropriate for kids while transcribing YouTube Kids' videos. Besides, the operational environments of ASR systems are continuously changing. ASR systems are applied in multiple regions where people have different accents, and new words emerge (e.g., COVID-19, which has not been widely used until recently).

Consequently, ASR system testing [7], [8], [9], [10] is a vital task for which developers must exert great effort. Consider the following scenarios: Amy and Bob, as ASR system testers, are responsible for collecting and executing speech test cases that can uncover as many errors as possible

Manuscript received April 19, 2005; revised August 26, 2015.

1. https://support.apple.com/en-us/HT210417

in their target ASR systems. This goal is typically quantified by counting the number of wrongly transcribed words or characters. These test cases that expose the weakness of ASR systems are used to further improve the quality of the ASR systems by fine-tuning them. Amy and Bob are facing different scenarios.

Scenario 1. The company that Amy works for plans to extend its ASR services from the US to India and UK, where users have different accents. A large corpus of texts is available, but without the corresponding accented audio. To adapt the existing ASR systems to the new regions, Amy is asked to collect some additional audio from the local people to uncover errors in the systems. But due to the budget constraints, Amy can only select a limited number of texts that will most likely be wrongly recognized by the ASR system and collect the corresponding audio.

Scenario 2. To provide better services, Bob's company tries to implement a new ASR system using the latest deep neural network architecture. Although there are already a large number of available speech test cases, the task is practically constrained by insufficient time and resources to execute all of them. Bob needs to prioritize the test cases to be executed to uncover more errors early.

A speech test case $\langle u, r \rangle$ contains a piece of audio u and the corresponding ground-truth reference r. The reference r is a text consisting of a sequence of words. In Scenario 1, Amy only has a corpus of references and needs to decide which references are more valuable to annotate and create test cases. In Scenario 2, Bob already has enough speech test cases but needs to decide which subset to execute with higher priority. Issues in both scenarios can be mitigated by test case prioritization [11]:

How to decide the ideal order of collecting and executing speech test cases so that more errors can be uncovered

Z. Yang, J. Shi, B. Xu, X. Zhou, D. Lo are with the School of Computing and Information Systems, Singapore Management University. E-mail: {zyang, jiekeshi, bowenxu, davidlo}@smu.edu.sg, xinzhou.2020@phdcs.smu.edu.sg

H.M. Asyrofi is with PropertyGuru Group. E-mail: mhilmiasyrofi@qmail.com.

D. Han is with Royal Holloway, University of London. E-mail: Dong-Gyun.Han@rhul.ac.uk.

even if the testing is prematurely terminated?

Arbitrarily collecting and executing test cases may not lead to good testing results. Thus, a method to prioritize speech test cases is desired. With the help of such a method, testers can strategically collect and execute test cases in a more efficient way.

To achieve the goal, we propose PROPHET, a tool that can effectively prioritize speech test cases. Compared with previous methods [7], [12], [13], PROPHET has the following advantages. First, PROPHET conducts a fine-grained (i.e., word level) analysis to compare test cases, while the previous method [7] treats all the failed test cases equally even when their ability in uncovering errors is different. Second, the word-level analysis allows us to leverage the knowledge learned by pre-trained language models (e.g., BERT [14] and RoBERTa [15]) to accurately predict the words in a reference text that are likely to be wrongly recognized by an ASR system. However, previous methods [12], [13] based on phonemes have to build a small predictor from scratch as no such pre-trained models are available for phonemes. Third, rather than simply taking the model output to prioritize test cases, we design a more comprehensive error score to estimate the ability of a test case to reveal errors. A higher error score indicates that a test case tends to uncover more errors and is more worth executing. The test cases are prioritized based on the error score of each test case.

To evaluate PROPHET, we select 6 popular speech test case prioritization methods. Shinohara [13] proposes to select phonetically rich test cases (i.e., the phonemes should follow a uniform distribution). Asyrofi et al. [7] use an error predictor to predict whether a speech test case is a failure. Awasthi et al. [12] use an error predictor that can predict which phonemes are likely to be wrongly recognized (i.e., the phoneme error predictor). They also combine phoneme diversity with the phoneme error predictor to analyze test cases. We consider two variants of Awasthi et al.'s method [12]: the phoneme error predictors that consider and do not consider phoneme diversity. We take the phoneme error predictor from Awasthi et al.'s work [12] and use it as another method. Besides, we also include random selection (randomly sampling a certain amount of test cases constrained by the testing budget) as it is the most commonly considered baseline method. The cost of collecting and executing speech test cases mainly depends on the duration of the audio. In our experiment, the testing budget is the duration of the audio in a test suite to be executed.

We experiment with 3 ASR systems: Quartznet [16], Hu-BERT [17], and wav2vec 2.0 [18]. Quartznet, as a representative of small-scale and supervised-learning ASR models, is used by Awasthi et al. [12] to evaluate their phoneme error predictor. We additionally consider two Transformerbased [19] representation learning models that achieve stateof-the-art performance. In total, we experiment with 6 prioritization methods and evaluate them on 12 datasets and 3 ASR systems. We apply different methods to prioritize the same group of test cases. Then, we execute test cases (using the same testing budget) from each ranked list and compare the errors uncovered by each method. To mitigate the effects of randomness, we run the experiments with different configurations three times and compare the average values. Based on the large-scale experiments, we compare the investigated methods from multiple perspectives.

We find that PROPHET can better prioritize test cases to uncover more errors. More specifically, out of a total of 36 cases (3 ASR systems \times 12 datasets), PROPHET outperforms the other baseline methods in 35 cases. Given the same testing budget, our method uncovers 12.63% more word errors than the second-best method on average. We also evaluate the values of using the prioritized test cases to improve ASR system performance. We select the same number of test cases from the test suites prioritized by different methods and call them the *fine-tuning sets*, which are used to finetune ASR systems. We conduct statistical tests to compare the changes in model performance brought by different prioritization methods. The results demonstrate that our method can provide significantly larger model performance improvement than other investigated methods.

A correlation analysis is conducted to further understand what kind of fine-tuning sets can better improve ASR performance. We consider the 3 features of a fine-tuning set: the original model (i.e., an ASR system before fine-tuning) performance on this dataset, and two metrics describing how the phonemes distribute in this fine-tuning set. The latter two metrics are usually used to measure the diversity of an ASR dataset [20]. The result suggests that the original model performance on the fine-tuning set shows a stronger correlation than the features related to phoneme diversity. It contradicts the previous belief that phoneme diversity can help select representative subset of test cases to improve ASR systems [12], [21].

The contributions of this paper include:

- We propose PROPHET, a tool that is designed to predict word errors in ASR systems. Based on PROPHET, we design an algorithm that can effectively prioritize test cases for testing and improving ASR systems.
- We conduct large-scale experiments (obtaining 3, 024 ASR systems) to analyze the effectiveness of speech test case prioritization methods. The results show that our proposed method can achieve state-of-the-art results in both uncovering more errors.
- We find that our method also achieve state-of-the-art results in improving the model performance. Our analysis confirms that fine-tuning an ASR system on a dataset on which it produces more errors leads to higher model performance improvement.

The rest of this paper is organized as follows. Section 2 formalizes the speech test case prioritization problem and discusses the relevant baseline methods. In Section 3, we describe the details of our proposed approach. Section 4 explains the experiment settings. Section 5 reports research questions and experiment results. We discuss the threats to validity and related work in Section 6 and Section 7, respectively. Finally, we conclude the paper and present future work in Section 8.

2 BACKGROUND

This section formalizes the speech test case prioritization task and describes four related methods.

TABLE 1: The phonemes and triphones of the word 'speech.'

Word	Phonemes	Triphones				
speech	[s, p, i, t∫]	$[\langle \#-s-p \rangle, \langle s-p-i \rangle, \langle p-i-t \int \rangle, \langle i-t f-\# \rangle]$				

2.1 Speech Test Case Prioritization

The key question in both two testing scenarios presented previously is: *how to decide the ideal order of collecting and executing speech test cases so that more errors can be uncovered even if the testing is prematurely terminated?* In this paper, we assume that the prioritization process is based on the reference texts in the speech test cases. Following the definition of test case prioritization from previous works, e.g. [11], we formulate the *speech test case prioritization* as follows. We denote an existing ASR system under test as \mathcal{A} . The ASR system takes as input a piece of audio u and produces a transcript r, which is represented as $\mathcal{A} : u \mapsto r$. A speech test suite $\mathcal{T} = \{(u_1, r_1), (u_2, r_2), \cdots, (u_n, r_n)\}$ is given. The set of permutations of \mathcal{T} is denoted as $\mathcal{P}(\mathcal{T})$. Our goal is to find an optimal permutation $\mathcal{T}^* \in \mathcal{P}(\mathcal{T})$ such that:

$$f(\mathcal{T}^*, k) \ge f(\mathcal{T}', k), \forall \mathcal{T}' \in \mathcal{P}(\mathcal{T})$$
(1)

In the above equation, the function $f(\mathcal{T}^*, k)$ quantifies the errors uncovered when top k test cases are executed in the prioritized test suite \mathcal{T}^* . The commonly used metrics are the *word error rate* (*WER*) and *character error rate* (*CER*), which we will explain in Section 4.4.

2.2 Baseline Methods

The test case prioritization methods [22], [23], [24] designed for conventional software systems are not applicable to ASR systems as the concepts used (e.g., branch coverage metrics) are not well-defined for ASR systems. Recently, a series of methods [25], [26], [27], [28] have been proposed for selecting test cases for other DNN models (e.g., computer vision and natural language process systems). Ma et al. [29] summarized these methods and conducted an empirical study to evaluate their effectiveness. These methods work by analyzing the inputs (i.e., the audio in our case) and the outputs from models under test. In ASR testing, however, the audio is not always available. As a result, the metrics that require executing the deep learning models (e.g., neuron coverage [30], surprise adequacy [25], and model uncertainty [10], [31]) are not applicable in ASR testing. We consider a realistic ASR testing scenario and only utilize the reference text to prioritize speech test cases. We present methods (from both software engineering and speech recognition communities) that are designed to prioritize speech test cases.

2.2.1 Phoneme-Rich Selection

As shown in Table 1, an English word can be decomposed into a list of phonemes. For example, the word 'speech' can be decomposed into the phonemes 's', 'p', 'i', and 'tʃ'. A triphone, also known as the context-dependent phoneme, is a triple consisting of three phonemes, which captures the context of a phoneme. Shinohara [13] suggests sampling a test suite that follows a desired distribution over phonemes or triphones. The intuition is that texts in a corpus are usually distributed not in a uniform way (i.e., frequent phonemes might appear much more times than less frequent ones). As a result, random sampling will make the selected data still follow a similar distribution. When using the randomly sampled data to train an ASR system, the system tends to perform poorly on the less frequently appearing phonemes. Shinohara [13] proposed a Phoneme-Rich method to favor texts that appear less frequently. This method defines a utility function of a test suite *S*:

$$J(S) = \sum_{i=1}^{|P|} \pi_i \log f_i(S)$$
(2)

|P| represents the total number of phonemes, π_i is the desired distribution of the *i*th phoneme (e.g., uniform distribution in [13]), and $f_i(S)$ is the number of times that the i^{th} phoneme appears in S. This function is proved to have the following submodularity [13] feature. Consider two texts s_1 and s_2 ; for simplicity, we assume that they both have one phoneme. The text s_1 has the phoneme that is less frequently appearing than s_2 in S. Adding s_1 into S can produce a larger utility gain than adding s_2 into S, that is, $J(S \cup \{s_1\}) - J(S) > J(S \cup \{s_2\}) - J(S)$. It means that this function will favor the texts containing less frequent phonemes, and selecting these sentences can lead to the goal of having a test suite of uniform distribution. For a group of test cases to be evaluated, the proposed method computes utility gain of each test cases, i.e., $J(S \cup \{s\}) - J(S)$. The test case with the highest gain is augmented into S. This greedy selection process produces a prioritized list of given speech test cases based on their reference texts.

2.2.2 Phoneme Error Predictor

Awasthi et al. [12] utilize a few outputs from an ASR system to train an error predictor. Awasthi et al. [12] train a 4-layer Bi-LSTM model [32] that can predict error at the phoneme level (hereafter, we call it Phoneme Error Predictor (PEP)). The reference text in a test case is first converted into a list of phonemes as shown in Table 1, which is then fed into PEP to predict the probability that each phoneme is wrongly recognized. Awasthi et al. also consider the phoneme diversity to prioritize test cases using the submodular function value to assign a weight to each phoneme in a text. The intuition is that even a phoneme is highly likely to be wrongly recognized; we should avoid over-selecting it if this phoneme has appeared many times in the selected texts. Awasthi et al. [12] combine the submodular function and the results from PEP to compute a metric to evaluate the value of a text and give higher priority to the ones with higher values. The metric is formulated as follows:

$$\frac{1}{n}\sum_{\varphi\in\mathcal{P}}c_{\varphi}(S,s)\sum_{j\in\{s_j=\varphi\}}Pr_j(e^j=1|s)$$
(3)

 $Pr_j(e^j = 1|s)$ means the probability that an ASR system wrongly predicts the *j*-th phoneme in *s*, $c_{\varphi}(S, s)$ is the value gain of the submodular function if *s* is selected into *S*, and *n* is the number of phonemes in the text *s*. We call this method that considers both phoneme richness and errors as *PEP-D*.

2.2.3 Sentence Error Predictor

Asyrofi et al. [7] design *CrossASR*, a differential testing framework that leverages synthetic audio to test ASR systems. *CrossASR* can access two types of ASR systems: one

ASR system under test and several ASR systems for crossreference. *CrossASR* generates a speech test case by synthesizing audio from a text. A test case is called a *failure* only when the system under test fails to recognize the audio and at least one system for reference can recognize the audio correctly. Test case prioritization is one of the core elements for this framework to work effectively. *CrossASR* collects error information of the system under test and trains a failed test case predictor during the executing time, which takes as input a text and produces a binary label indicating whether the corresponding audio will be correctly recognized or not. This predictor allows *CrossASR* to strategically prioritize the texts to synthesize audio.

For a group of texts to be prioritized, *CrossASR* first leverages this predictor to estimate the probability that a text can lead to a failure. Then it ranks the texts according to their probabilities in descending order. *CrossASR* synthesizes test cases for prioritized texts until the budget is fully used, that is, reaching the execution time limit. Although *CrossASR* is designed as a differential testing tool, its failed test case predictor serves the purpose of test case prioritization, so we include it as a baseline method to compare.

3 METHODOLOGY

This section describes our proposed method, PROPHET (**PRiO**ritizing s**P**eec**H** t**E**s**T**). PROPHET addresses the limitations in the existing methods to prioritize test cases:

- 1) *CrossASR* [7] predicts errors at the sentence level, i.e., two failed test cases (e.g., one uncovering 1 word errors and the other uncovering 10 word errors) are treated equally. ASR developers care about the number of word errors. To overcome this limitation, we propose to tackle the task of predicting error the word-level error prediction (Section 3.1).
- 2) Awasthi et al. [12] aim to predict errors at the phoneme level. However, they only train a simple model (i.e., a 4layer LSTM model) on a small dataset, which produces an ineffective error predictor. The word-level error prediction task allows us to leverage knowledge in existing powerful pre-trained language models: producing contextualized embeddings for each word in a reference text and using the embeddings to predict word errors (Section 3.2).
- 3) Rather than simply taking the model output to prioritize test cases, we design a more comprehensive metric to estimate the ability of a test case to reveal errors (Section 3.3).

3.1 Word-level Error Prediction

To efficiently test and improve ASR systems, developers collect and execute the test cases that trigger more errors, i.e., wrongly recognized words. However, collecting data blindly may not produce good testing results. Thus, we provide a proxy to estimate the probability of each word in a text being wrongly recognized by an ASR system and then use the proxy to prioritize speech test cases. We call the task of predicting errors at the word level as *word-level error prediction*, which performs low-granularity analysis of the ASR system performance. We define the task as follows.

Reference										
ASR Output	t :	he	laid	as	ide	sixteen	hundred		eito	
Туре	:	С	С	Ι	S	С	С	D	S	
Label							0			

Fig. 1: An example of the reference (i.e., the ground truth output for a test case) and the output from an ASR system). Type caputres the edit distance between the reference and ASR output. All the 'S' and D edits are treated as errors.

Assuming that we have an ASR system under test denoted by \mathcal{A} , given a piece of audio u whose corresponding ground truth reference is r, the ASR system transcribes the audio uinto \hat{r} . The pair $\langle u, r \rangle$ is a *failed test case* for \mathcal{A} if r and \hat{r} are not exactly the same. To quantify the errors, we measure the difference between r and \hat{r} by first converting r and \hat{r} into two lists of words (separated by whitespace) and then using the Levenshtein distance [33] to capture the difference.

Figure 1 illustrates an example of the difference between a reference and an ASR output by using the power-asr library.² In the figure, Type means the types of difference, and Label indicates whether a word in the reference is wrongly recognized (1 means wrong transcription and 0 otherwise). There are four types of differences in Figure 1. 'C' denotes a correct match, i.e., the word in the reference is the same as the word in the ASR output. 'I' denotes an insertion, i.e., the word in the ASR output is not in the reference. 'D' means deletions, i.e., a word in the reference does not appear at the same position in the ASR output. 'S' represents substitutions, i.e., a word in the reference is recognized as another word. In our study, we only predict word errors caused by 'S' and 'D' edits, as the original word is either replaced or deleted. This task is to predict the words in the reference texts that are wrongly recognized.

Based on the edit distance between the reference and the ASR output, we derive a label for each word in the reference standing for whether it is a word error. We aim to predict the label for each word solely based on the reference r without accessing the corresponding audio and running the ASR system. This paper considers the textbased task for two reasons. On the one side, processing audio is usually time-consuming while it is more efficient to analyze the texts, allowing test case prioritization at scale. On the other side, the audio may be unavailable and texts need to be prioritized to collect audio efficiently (e.g., the testing scenario 1 in Section 1).

3.2 PROPHET

The word-level error prediction task can be viewed as a sequence labeling problem on texts: given a reference text consisting of several words, assigning a label to each word to indicate whether an ASR system will wrongly recognize it. However, building a model to tackle this task is non-trivial, especially considering that there is not much data available to train the model. Recently, large pre-trained language models [14], [15], [34] have demonstrated excellent

2. https://github.com/NickRuiz/power-asr

performance in the field of natural language processing and benefited a series of text processing tasks in particular [35]. These pre-trained models also enable us to train a model with a limited amount of data. Such pre-trained language models have achieved success in facilitating software engineering activities [36], [37], [38], [39]. We leverage BERT [14] (one of the most famous models) to build a sequence labeling model to predict word errors for an ASR system without running it. We now introduce input preparation and the feedforward process, how to collect training data from the ASR system behaviors, and the loss function to fine-tune the model.

3.2.1 Model Architecture

To alleviate the out-of-vocabulary problem [40], BERT adopts the WordPiece tokenizer [41] to split a word that is not in its vocabulary into several subwords. This process is called tokenization. Taking 'babbling' and 'chattering' as examples, the WordPiece tokenizer will convert them into ('ba', 'bbling') and ('chatter', 'ing'), respectively. Please note that a reference text of a speech test case consists of a list of words. By splitting a word into subwords, the text is tokenized into an *input sequence* made up of tokens of subwords. As shown in Figure 2, BERT puts two special tokens (i.e., $\langle CLS \rangle$ and $\langle SEP \rangle$) at the beginning and the end of the tokenized input sequence. Then, BERT produces a contextualized embedding for each token in the input sequence. We use a fully connected network to process the embeddings and obtain the predicted label for each token. Note that the fully connected network is shared for processing each embedding.

3.2.2 Data Preparation

To fine-tune this model, we need the ground truth labels for each token. We use the label 1 to represent that a token is wrongly recognized and 0 otherwise. PROPHET requires a small amount of labeled speech test cases and their corresponding outputs from an ASR to observe the behaviors of the ASR system under test. Note that the baselines [7], [12] also adopt the same setting. The label preparation process for the tokens (i.e., subwords) is as follows. We keep the labels for subwords the same as the label for the original word that they are tokenized from. For example, if the word 'babbling' is a word error, its two subwords 'ba' and 'bbling' shall be labeled as errors (i.e., have a label of 1) as well. The beginning and the end of a BERT input are two special tokens, which are assigned with the label -100 (the default value to let PyTorch ignore this label when computing the loss). By doing so, we obtain an aligned label sequence sharing the same length as the model input sequence.

3.2.3 Loss Function

We denote PROPHET as f, which is parameterized by θ_p and θ_f , the parameters for the BERT model and the fully connected network, respectively. Assuming that y_i is the ground truth label for a token x_i in the input and $f(x_i)$ is the prediction on this token, we fine-tune the model by optimizing the objective:

$$\arg\min_{\theta_p,\theta_f} \sum_{x \in D} \sum_{i=1}^n -y_i \log(f(x_i))$$
(4)

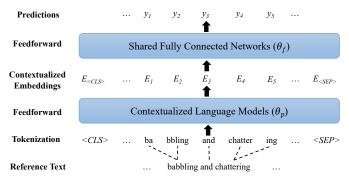


Fig. 2: The architecture of PROPHET. After obtaining the contextualized embeddings from BERT, we use a shared fully connected network to predict the label for each token in the input sequence.

In the above equation, *n* is the number of tokens in an input sequence *x*, and *D* is the dataset for training this model. Note that the gradient can flow through the parameters of both the BERT model and the fully connected network. To minimize the loss function on the training data, we use backpropagation to update both parameters θ_p and θ_f when fine-tuning ASR systems.

3.3 Prioritize Test Cases using PROPHET

The test cases are prioritized based on their likelihood of uncovering errors estimated by the approaches. Imagine that there are two failed test cases: the one uncovering only one word error and the other uncovering 10 word errors. Intuitively, the second one would be preferred as it uncovers more errors. Following this intuition, our prioritization method values test cases that can uncover more word errors. CrossASR [7] predicts errors at the sentence level (i.e., the probability that the transcription is not fully correct). However, a failed test case can uncover multiple (sub)word errors. To overcome the limitation of CrossASR [7], we design our approach to be capable of perceiving errors at the word-level. To achieve the goal, we define the error score as the average probability of each subword being an error in the input sequence, which approximates the 'error density' in a test case. Given a reference text r, we use $P(r_i = 1|r)$ to represent the probability that the i^{th} subword in r is an error. Assuming that there are n subwords in r, the error score is formally defined as:

$$error_score(r) = \frac{1}{n} \sum_{i=1}^{n} P(r_i = 1|r)$$
(5)

Last, our approach produces the error score of each of the given references and sort them accordingly for the prioritization purpose.

4 EXPERIMENT DESIGN AND SETTINGS

This section explains the settings of our experiments, including the investigated ASR systems and datasets, implementation details, and the metrics to evaluate the ASR system performance.

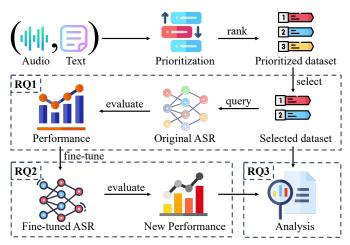


Fig. 3: An overview of evaluating and improving ASR systems on prioritized test cases and relationships between three investigated research questions.

4.1 Overview

Figure 3 provides an overview of how we systematically compare the speech test case prioritization methods. Given a corpus of speech test cases, we apply a method to rank all the test cases. Depending on the testing budget, the tester selects some test cases from the ranked list to produce the *selected dataset*. We evaluate the original model on the selected dataset to collect their performance metrics (explained in Section 4.4). We fine-tune ASR systems using the selected dataset to obtain new models. We compare the performance of the original and new models on an unseen test set (mutually exclusive to datasets for training and finetuning the ASR system) to analyze which method is more effective in finding the test cases that can better improve ASR systems.

4.2 ASR systems and Datasets

Our study considers three ASR systems: Quartznet [16], HuBERT [17], and wav2vec 2.0 [18]. Quartznet [16] is an end-to-end model that uses multiple blocks with residual connections. Quartznet is trained in a supervised way and can achieve near state-of-the-art performance with significantly fewer parameters. We include Quartznet and treat it as a representative of small-scale and supervised-learning models. Quartznet is also used by Awasthi et al. [12] to evaluate their phoneme error predictor. We consider two Transformer-based representation learning models that adopt unsupervised learning. The wav2vec 2.0 [18] model achieved state-of-the-art performance when it was proposed. Hsu et al. proposed HuBERT [17], which learns by predicting the masked hidden units. HuBERT can either match or even improve upon the performance of wav2vec 2.0.

The ASR systems are trained on popular datasets including Librispeech [42], Common Voice [43] and Libri-Light [44]. It is inappropriate to evaluate the test case prioritization methods on these datasets as they shall be already seen by the models and may introduce unexpected bias into the experiment. We follow the work by Awasthi et al. [12]

TABLE 2: Statistics of models under test and their performance on different datasets.

Datasets	Quartzl	Net [16]	HuBEF	RT [17]	wav2vec2.0 [18]		
Datasets	WER	CER	WER	CER	WER	CER	
YBAA	20.84	7.71	11.13	3.33	17.98	6.59	
ZHAA	20.75	8.05	13.22	4.38	20.35	7.57	
ASI	15.38	5.19	8.32	2.62	15.70	5.53	
TNI	18.28	7.01	9.66	3.15	19.63	7.44	
NCC	30.35	12.41	18.50	7.23	31.81	12.86	
TXHC	22.79	9.10	12.31	4.50	21.97	8.42	
EBVS	36.49	17.24	24.29	10.76	37.22	17.02	
ERMS	25.94	9.85	14.24	5.01	26.45	9.53	
YDCK	16.84	6.40	11.33	3.98	18.50	7.25	
WKWK	20.60	8.10	12.17	4.16	18.31	6.82	
THV	39.57	17.77	28.79	12.59	39.78	17.97	
TLV	46.39	20.81	35.91	16.20	45.57	20.22	

who used a subset of two datasets: IndicTTS [45] and L2-Arctic [46]. As the IndicTTS is not publicly available, to ensure that the following researchers can replicate and extend our work easily, we use 12 datasets from L2-Arctic [46]; each dataset contains 1,130 audio files on average. We randomly sample 10% of the audio files from each dataset and use them as the test set. Table 2 describes the performance of three ASR systems on sampled test set of these 12 datasets. The first column contains the names of each sub-dataset.

4.3 Implementation

For the implementation of ASR systems, we use the pretrained ASR systems released by the authors in our experiments. We use the code of Quartznet [16] and the pre-trained model from the official repository³ provided by Nvidia. The HuBERT and wav2vec 2.0 are both obtained from the huggingface platform.⁴ For HuBERT, we select a larger version of model, i.e., HuBERT-large. For the implementation of baseline prioritization methods, we reimplement Shinohara's work [13] on our own as the paper is not accompanied by the corresponding open-source implementations. We obtain the implementation of *PEP*⁵ and *CrossASR*⁶ from online repositories released by the authors [7], [12].

We run the experiments with 4 different budget settings, i.e., how many test cases should be executed from the prioritized list. We also run each method three times with different random seeds to mitigate the effect of the randomness. Given the configuration of 12 datasets, 3 ASR systems, 6 prioritization methods, 4 budgets and 3 random seeds, we obtain 3,024 models in the experiment. Due to the limited space, we describe other hyper-parameter settings (e.g., the learning rate for each model) in an online appendix in the replication package. Our experiments were performed on two machines running Ubuntu 18.04 OS with 8 NVIDIA GeForce P100 GPUs on each machine. To facilitate the experiment, we parallelize the fine-tuning process on multiple GPUs.

5. https://github.com/awasthiabhijeet/Error-Driven-ASR-

^{3.} https://github.com/NVIDIA/NeMo

^{4.} https://huggingface.co/

Personalization

^{6.} https://github.com/soarsmu/CrossASR

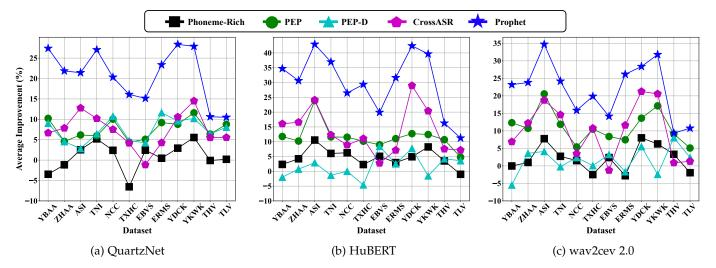


Fig. 4: The average improvement of different methods against the random selection. The x-axis of each sub-figure represents different datasets, and the y-axis represents the average improvement.

4.4 Evaluation Metrics

The metrics for evaluating test case prioritization algorithms on conventional software systems are not applicable to the ASR testing scenarios. For example, computing average percentage of fault detection (APFD) requires measuring faults detected by a test suite. However, just like other DNN-enabled systems, what constitutes a fault is unclear in ASR testing. Although Pan et al. [47] mention that APFD can be calculated based on the number of test case failures when the number of faults detected is unavailable, ASR developers prefer more fine-grained error information (e.g., which words or characters are wrongly recognized) rather than just the number of failed test cases. As a result, following the practices in evaluating ASR systems, we adopt two commonly used metrics to measure the performance of an ASR system on a certain dataset: word error rate (WER) and character error rate (CER), as the indicators of how a test case prioritization method performs.

As illustrated in Figure 1, we can compute the edit distance between the ASR output and the reference text. The distance is represented using a list of edit operations. We use S, I and D to represent Substitutions, Insertions and Deletions operations, respectively. A model's *WER* on a dataset is the ratio of the three operations in all the words, which can be computed using the following formula:

$$WER = \frac{\text{Number of } (S + I + D) \text{ edits}}{\text{Total number of words}}$$
(6)

Similarly, we can also calculate the edit distance at the character level. Having the total number of characters and character-level edits in the dataset, we can compute the *CER* using the formula:

$$CER = \frac{\text{Number of } (S + I + D) \text{ edits}}{\text{Total number of characters}}$$
(7)

A lower *WER* and *CER* indicate that an ASR system is better at recognizing the words or characters. An effective test case prioritization method should give higher priority to test cases that can uncover more word (character) errors. In other words, given the same testing budget, a more effective method should be able to identify a dataset on which an ASR system has a high *WER* (*CER*).

5 RESULTS

This section comprehensively evaluates the proposed PROPHET and the baseline methods (Section 2) on 3 ASR systems and 12 datasets to answer the following three research questions:

- RQ1. RQ1. How is the performance of PROPHET in uncovering ASR errors?
- RQ2. How is the performance of PROPHET in enhancing ASR systems performance?
- RQ3. What kind of datasets are more effective in improving ASR system performance?

RQ1. How is the performance of PROPHET in uncovering ASR errors?

We follow a ratio of 8:1:1 to randomly split each dataset into *selection set, validation set,* and *test set,* respectively. The selection set contains test cases to be prioritized. The validation set and test set are used to evaluate the performance of fine-tuned ASR systems. To train the error predictors (i.e., PROPHET, *CrossASR* [7] and *PEP* [12]), we randomly select 10% of test cases from the selection set (called *seed data*) and query the ASR system under test. Then, following the procedure mentioned in Section 3.2, we use the outputs from ASR systems to train the error predictors.

Following the previous study [12], to implement the random selection baseline, we randomly choose test cases (using 4 different settings: 50, 100, 200, 400) from the remaining test cases in the selection set. By using the wave library⁷ to measure the total duration of these randomly selected test cases, we take the total duration as the budget for all the considered test case prioritization methods to ensure a fair comparison.

The ASR performance on the selected test suites, i.e., WER and CER, can quantify the effectiveness of a test

7. https://docs.python.org/3/library/wave.html

TABLE 3: The linear correlation analysis between WER and CER across different models and datasets.

Models	Coefficient	<i>p</i> -value
QuartzNet	0.996	< 0.01
HuBERT	0.997	< 0.01
wav2vec 2.0	0.996	< 0.01

case prioritization method. We conduct a linear correlation analysis between WER and CER and present the results in Table 3. It shows that there is a strong linear correlation between the WER and CER across different models and datasets. In the following parts of the paper, therefore, we just use WER to measure the performance of ASR systems. We compute the relative improvement over a simple baseline: random selection. Assuming that the ASR performance on the randomly chosen test suites and the test suites chosen from the method A are WER_{rnd} and WER_A , we use $\frac{WER_A - WER_{rnd}}{WER_{rnd}}$ to measure the relative improvement achieved by method A over the random method.

To further interpret the results, we visualize them by plotting each method's average improvement in Figure 4. For each pair of methods and datasets, we ran the method on the dataset 12 times: 3 random seeds and 4 budget settings. We compute a relative improvement value for each of the 12 selected suites over the random selection. We use the average of the 12 relative improvement values as the *average improvement*. According to the types of ASR systems, we divide the average improvement results into three groups, presented in Figure 4 (a), (b), and (c), respectively. PROPHET achieves greater improvement than others, which suggests that it is more effective. We find that our method can achieve the best performance across all the three models and almost all the datasets (35 out of 36). On average, the WER on test suites prioritized by PROPHET is 12.63% higher than that prioritized by the second-best method, CrossASR. We conduct the Wilcoxon signed-rank tests, showing that our method is statistically significantly better than all other methods (*p*value less than 0.05). Besides, the method [48] that enhances phoneme richness significantly performs worse than other methods.

Answers to RQ1: PROPHET is the most effective method to prioritize test cases. On average, PROPHET can uncover 12.63% more word errors than the best-performing baseline under the same testing budget.

RQ2. How is the performance of **PROPHET** in enhancing ASR systems performance?

This research question explores the value of using selected suites to improve the performance of ASR systems. After fine-tuning an ASR system on the test suites obtained from RQ1, we evaluate the original models and fine-tuned models on the same test set to analyze the impact of different selected suites on the model performance changes.

We compute the relative difference of the WER after the model is fine-tuned on the selected suite. We denote the WER of the original model as WER_{ori} and the WER of the model fine-tuned on test suite selected by method A as WER_A . We use $\frac{WER_{orig} - WER_A}{WER_{orig}}$ to measure the relative improvement. A more effective method should lead to a greater relative improvement. Table 4 shows the average improvements of the models fine-tuned on the test suites obtained from different methods. We can observe that unlike the results in RQ1, none of the methods can always outperform others across different datasets and models. In Table 4, we use ■ blocks to label the methods leading to the largest improvement and ■ blocks to label the methods leading to the smallest improvement. Overall, PROPHET achieves the largest improvement for 11 cases (out of 36), followed by *CrossASR* (7 cases). Furthermore, we run 30 statistical tests to validate hypotheses of the following form:

The ASR performance improvement by fine-tuning models using data prioritized by $method_A$ is significantly larger than that of $method_B$.

The $method_A$ and $method_B$ are any two pairs of investigated methods. To test the hypothesis, we conduct a Wilcoxon signed-rank test for each pair of methods to investigate whether the improvement given by one method is significantly better than the improvement brought by the other method. The statistical test results are displayed in the last row of Table 4. A difference is viewed as significant if the *p*-value is less than 0.05. We observe that our proposed PROPHET is significantly better than 4 other methods, followed by *CrossASR* which significantly outperforms 3 methods. In all the investigated methods, none of them is significantly better than PROPHET.

Answers to RQ2: In terms of prioritizing test cases to improve model performance, PROPHET performs significantly better than 4 evaluated methods, followed by *CrossASR* which significantly outperforms 3 methods.

RQ3. What kind of datasets are more effective in improving ASR system performance?

This research question bridges the results of RQ1 and RQ2. In RQ2, we fine-tune ASR systems on the test suites selected in RQ1, which are called the *fine-tuning set*. We explore what features of the fine-tuning sets affect the improvement of ASR systems the most. We consider the following three features:

- 1) the original model's *WER* on the fine-tuning set. This feature corresponds to the objective of PROPHET, i.e., selecting test cases that uncover more word errors.
- 2) Euclidean distance between the phoneme distribution of the fine-tuning set and the uniform distribution. This feature measures the triphone richness [48] of a finetuning set.
- the value of the submodular function in Equation 2. This feature measures phoneme diversity of a finetuning set.

We use Spearman correlation analysis [49] to identify the correlation between features and performance improvement.

We first analyze the correlation between the feature (1), i.e., original model's WER on the fine-tuning set, and the ASR performance improvement. To control the data size at a similar level, we divide the data by the dataset, ASR system, and budget to get 144 groups; each group contains 18 data points (i.e., 6 methods and 3 seeds). In each group,

TABLE 4: The average improvement of different methods against the original ASR system performance. The blocks mean that a method achieves the smallest improvement, and the blocks mean that a method achieves the largest improvement. 'PR', 'CASR', and 'Ours' stand for Phoneme-Rich [13], *CrossASR* [7], and PROPHET, respectively. The last row shows the statistical test results. For example, 'e' means that a method is statistically better than *CrossASR*.

Dataset	Random	PR	PEP	PEP-D	CASR	Ours
YBAA	20.60	19.37	20.65	20.38	20.15	20.77
ZHAA	17.51	17.54	18.58	13.93	19.11	16.42
ASI	14.47	10.24	15.96	16.01	15.64	15.85
TNI	13.13	12.10	9.93	11.80	11.78	12.98
NCC	21.05	21.38	21.94	21.62	20.91	21.09
TXHC	28.77	26.91	28.65	28.43	28.06	29.55
EBVS	11.58	10.86	10.57	11.53	12.20	11.50
ERMS	18.96	19.91	19.96	20.25	18.29	19.11
YDCK	16.09	13.73	17.09	15.63	17.30	19.36
YKWK	20.78	18.39	21.63	22.46	19.41	20.91
THV	18.16	18.30	19.77	18.97	19.92	20.19
TLV	24.49	25.84	23.94	23.40	24.84	24.16
YBAA	22.15	22.53	22.39	16.91	21.14	23.00
ZHAA	22.35	19.89	23.49	23.37	22.52	23.75
ASI	13.19	14.84	14.30	13.79	14.21	15.78
TNI	22.23	21.61	17.65	23.21	23.03	22.44
NCC	24.55	24.23	22.68	21.28	21.05	23.58
TXHC	21.00	19.07	23.92	21.02	23.70	21.36
EBVS	20.81	22.22	21.93	18.01	21.72	22.15
ERMS	27.79	27.60	28.27	21.84	28.25	29.27
YDCK	22.53	21.65	22.46	25.66	23.46	23.39
YKWK	30.75	32.40	31.39	31.24	35.00	33.53
THV	26.18	26.47	26.50	24.32	26.44	26.42
TLV	32.95	33.10	32.72	29.21	31.79	33.59
YBAA	13.03	8.50	10.72	13.08	11.47	11.05
ZHAA	14.51	13.73	15.64	14.69	14.90	13.89
ASI	18.52	17.36	16.62	17.63	18.95	19.84
TNI	30.04	29.65	29.61	29.24	31.41	31.67
NCC	22.20	22.14	20.81	20.92	20.48	21.14
TXHC	24.67	21.55	22.13	23.48	24.68	22.37
EBVS	15.05	14.00	14.14	14.39	14.42	14.54
ERMS	26.83	27.06	26.60	26.74	28.78	28.02
YDCK	25.31	24.19	25.72	24.09	26.89	26.34
YKWK	13.07	13.15	11.59	11.07	13.49	13.04
THV	19.65	18.85	20.55	19.09	19.60	18.08
TLV	22.98	21.22	21.76	21.19	21.57	22.09
Results	bd	-	bd	-	bcd	abcd

a: > Random, b: > Phoneme-rich, c: > *PEP*, d: > *PEP-D*, e: > *CrossASR*, f: > PROPHET

we conduct the Spearman correlation analysis between the feature and the relative improvement. We find significant correlations in 35 groups (*p*-value < 0.05). According to the definition of correlation in Guildford scale [50], an absolute value smaller than 0.4 indicates a weak correlation; an absolute value between 0.4 and 0.7 means a moderate correlation; and otherwise, the correlation is high (0.7-0.9) or very high (above 0.9). We find high correlations in 55% (19/35) groups, moderate correlations in 34% (12/35) groups and weak correlations in 11% (4/35) groups. In the 144 groups, 99 show positive correlations, and the remaining 45 show negative correlations. Of the 99 positive correlations, 27 of them are significant, while only 2 of the 45 negative correlations, 28 are moderate, and 1 is high.

We then analyze the distance between triphone distribution and the uniform distribution. We find that only 12.5% of groups show significant correlations; 13 are positive and 5 are negative. The number of groups with sig-

nificant correlations between the submodular function and the performance improvement is even fewer: only 7.64% (i.e., 11 groups) from the 144 groups are significant. Eight correlations are negative and three correlations are positive.

The above results show that the ASR system's *WER* on the fine-tuning set is more important than the two metrics (measuring the phoneme and triphone richness) in impacting the model performance. It also explains why our method PROPHET, which can better prioritize test cases with stronger ability to uncover errors, is also significantly better than the method that aims to increase the phoneme richness.

Answers to RQ3: The original model's WER on the training data shows a stronger (positive) correlation than the other two features about diversity, suggesting that WER is a better indicator of a fine-tuning set's potential to improve ASR system performance.

6 DISCUSSION

This section discusses the impact of considering phoneme and triphone diversity, as well as the threats to validity.

6.1 The Impact of Considering Diversity

Awasthi et al. [12] measuring the importance of a test suite from two aspects, (1) the ability to uncover errors, (2) phoneme diversity. The intuition behind is twofold. First, diverse test cases can uncover diverse word errors (i.e., the reasons for a test case to fail). Similar to other learning-based models, the training and repair of ASR systems also follow a data-driven paradigm. Using more diverse data to finetune an ASR system may repair more miscellaneous errors and thus better improve model performance. Assuming that the word 'love' will be wrongly recognized, one can build a very large collection of test cases containing words like 'lovely', 'loved', and so on. However, if we use these test cases to retrain a model, we may only be able to repair limited word errors, i.e., word errors associated with 'love'. If we have a more diverse test suite of the same size, word errors beyond 'love' may get repaired via retraining, leading to more significant performance improvement.

Secondly, the performance improvement of ASR systems often shows diminishing returns with increasing amounts of training data [20], [51], [52]. For a specific word error, if we have already collected some relevant data to repair it, additionally collecting more data related to the same error cannot bring proportional performance improvement. However, the results from RQ3 suggest that diversity is not the main feature that can contribute to larger model performance improvement. Thus, we further analyze the impact of diversity in ASR testing.

Awasthi et al. [12] combine the diversity-enhancing function with the *PEP* and shows that its performance can outperform a method that only considers test case diversity. However, it is still unclear how the additional diversityenhancing function affects the performance of PEP. Thus, we conduct an ablation study to compare *PEP* and *PEP-D*. In Figure 4, we can observe that considering diversity harms the effectiveness of *PEP*, especially on the two Transformerbased models HuBERT and wav2vec 2.0. In the last row in Table 4, we can find that the performance improvement brought by *PEP* is significantly larger than that brought by its diversity-enhancing variant. The results also suggest that considering diversity can cause negative impacts on both prioritizing test cases to uncover ASR errors and improving ASR systems. It is also worthy of validating the findings on larger datasets and other models as future work.

6.2 Threats to Validity

Threats to internal validity. As stated in Section 4.2, for ASR systems we use their official implementation and the corresponding pre-trained models released by the authors. We use the repositories provided by the authors to implement the error predictor in *CrossASR*. However, Shinohara and Awasthi et al.'s works [12], [13] are not accompanied by any corresponding open-source implementation. We implement the two methods by ourselves and test the code to mitigate the threats to internal validity.

Threats to external validity. To minimize the threats, we evaluate 6 selection methods on 3 ASR systems and 12 datasets of different accents, using 4 budget settings and 3 random seeds. Still, the results may not be generalizable to other models and datasets. We encourage researchers to extend this study further with more models and datasets.

Threats to construct validity. Even for the same ASR system, its performance on different datasets can be greatly different. When we compare the ability to improve model performance (RQ2), thus we compute the average value of relative improvement rather than the absolute changes in ASR performance.

7 RELATED WORK

This section presents the previous studies about testing ASR systems (Section 7.1) and other DNN-based systems (Section 7.2).

7.1 ASR System Testing

As pointed out by Zhang et al. [53], there remain open exciting testing research opportunities in speech recognition. Du et al. [54] proposed DeepCruiser that defines a set of test coverage criteria specialized for RNN-based models. Although it is evaluated on a RNN-based ASR system, Deep-Cruiser is inapplicable to the state-of-the-art ASR systems that are based Transformer [17], [18]. Besides, DeepCruiser requires the parameter information to compute the test coverage criteria, but this paper assumes a practical blackbox testing scenario. Asyrofi et al. [7] propose CrossASR, a differential testing framework for ASR systems. CrossASR can also be applied in black-box settings and utilizes textto-speech systems to synthesize test cases. The nature of differential testing requires the framework to access other high-quality ASR systems as references. To facilitate the testing process, it leverages a failure estimator. CrossASR++ [8] is then proposed as an extension of CrossASR. Asyrofi et al. [55] use the generated test cases to retrain ASR systems and find that they can improve the model performance on synthetic datasets.

Wu and Rajan [56] generate speech test cases by manipulating the audio signal using a psychoacoustic model that maintains the audio perturbations below the thresholds of human perception. Ji et al. [10] adopt Gini impurity [31] to generate speech test cases and improve testing efficiency. Rajan et al. [9] focus on the fairness of ASR systems. They propose a method to identify words that are not robust to simulated environment noises and find that ASR systems are biased towards non-native and female speakers.

This paper evaluates the works on prioritizing ASR test cases based on texts. Here we briefly introduce the works on prioritizing test cases based on audio, aiming at finding the most informative audio from a large corpus of speech data. One branch of works in this direction is to use the uncertainty-based sampling method. The intuition is to select the input that a model is most uncertain about. The uncertainty can be measured using confidence score [57], entropy [58], etc. The active learning methods usually assume access to an existing model and a small amount of labeled data. For example, Malhotra et al. [59] leverage active learning to select a representative dataset from low-resources domains. The Submodular function can also be defined on the audio-related information. Lin and Bilmes [60] combine a submodular function and active learning to select a subset of training data for ASR systems. These works assume the existence of audio, which might be unavailable in some cases, e.g., the testing scenario 1 presented in Section 1. It will be worth exploring to select test cases based on audio in the future.

7.2 DNN Test Case Generation and Selection

With the wide adoption of DNN models in different domains, the testing and quality assurance of DNN models recently have attracted much attention from both software engineering and artificial intelligence communities. Researchers propose to test different aspects of DNN models, including correctness [7], [8], robustness [26], fairness [61], etc. Different methods are designed to test DNN models for various tasks, e.g., vulnerable code detection [62], reinforcement learning [63], etc. We refer interested readers to the paper by Zhang et al. [53] for a comprehensive survey of machine learning testing works. Here we discuss the test case generation and selection methods that are most relevant to this study.

As an analogy to the code coverage-driven testing in conventional software systems, Pei et al. [27] propose Deep-Xplore, a tool that generates DNN test cases by optimizing neuron coverage, to uncover the wrong behaviors in DNN. A sequence of works follows this direction and proposes structural neuron coverage metrics [26], [64], [65], [66] to generate DNN test cases. Recently, researchers [30], [67], [68], [69] have demonstrated that the existing coveragedriven methods are not effective in producing high-quality test cases. Hu et al. [70] and Ma et al. [29] conducted empirical studies on different test case selection methods on computer vision and natural language systems. As mentioned in Section 2.2, the existing metrics are not directly applicable to ASR testing scenarios in this paper, which aims to select test cases from texts in a black-box manner.

8 CONCLUSION AND FUTURE WORK

This paper proposes PROPHET, a tool that can predict which words in an ASR test case are likely to be wrongly recognized only based on the reference text. Based on PROPHET, we propose a method to prioritize speech test cases. We conduct large-scale experiments and obtained 3,024 ASR systems to compare the proposed method with other baselines. On average, the WER on test suites prioritized by PROPHET is 12.63% higher than that prioritized by the second-best method. We fine-tune ASR systems on the test cases obtained from different methods to investigate the value of using selected suites to enhance the model performance. The statistical testing shows that the model improvement brought by our method is significantly better than four evaluated methods, and none of the investigated methods is significantly better than our proposed method. We conduct additional statistical testing to analyze what features of a fine-tuning set are correlated with the model improvement. The original model's WER on the fine-tuning set shows a stronger correlation than the other two features about the triphone and phoneme richness. It suggests that *WER* is a better indicator of a fine-tuning set's potential to improve ASR system performance. It also explains why our proposed PROPHET, which can select more erroneous test cases, is also significantly better than the method that aims at increasing the phoneme richness.

In the future, we plan to extend the study to even more ASR systems and larger datasets. We also plan to explore the value of using synthetic audio to improve ASR systems.

Replication Package: We release the replication package online to facilitate future research.⁸

ACKNOWLEDGMENTS

This research is supported by the Ministry of Education, Singapore under its Academic Research Fund Tier 3 (Award ID: MOET32020-0004). Any opinions, findings and conclusions or recommendations expressed in this material are those of the author(s) and do not reflect the views of the Ministry of Education, Singapore.

REFERENCES

- [1] V. Këpuska and G. Bohouta, "Next-generation of virtual personal assistants (microsoft cortana, apple siri, amazon alexa and google home)," in 2018 IEEE 8th Annual Computing and Communication Workshop and Conference (CCWC), 2018, pp. 99–103.
- [2] N. Yoshimura, H. Yoshida, F. Matulic, and T. Igarashi, "Extending discrete verbal commands with continuous speech for flexible robot control," in *Extended Abstracts of the 2019 CHI Conference on Human Factors in Computing Systems*, ser. CHI EA '19. New York, NY, USA: Association for Computing Machinery, 2019, p. 1–6. [Online]. Available: https://doi.org/10.1145/3290607.3312791
- [3] A. B. Kocaballi, J. C. Quiroz, L. Laranjo, D. Rezazadegan, R. Kocielnik, L. Clark, Q. V. Liao, S. Y. Park, R. J. Moore, and A. Miner, "Conversational agents for health and wellbeing," in *Extended Abstracts of the 2020 CHI Conference on Human Factors in Computing Systems*, ser. CHI EA '20. New York, NY, USA: Association for Computing Machinery, 2020, p. 1–8. [Online]. Available: https://doi.org/10.1145/3334480.3375154
- [4] D. L. Strayer, J. Turrill, J. R. Coleman, E. V. Ortiz, and J. M. Cooper, "Measuring cognitive distraction in the automobile ii: Assessing in-vehicle voice-based interactive technologies," 2014.

- [5] J. M. Cooper, H. Ingebretsen, and D. L. Strayer, "Mental workload of common voice-based vehicle interactions across six different vehicle systems," 2014.
- [6] K. Ramesh, A. R. KhudaBukhsh, and S. Kumar, "'beach' to 'bitch': Inadvertent unsafe transcription of kids' content on youtube," 2022.
- [7] M. H. Asyrofi, F. Thung, D. Lo, and L. Jiang, "Crossasr: Efficient differential testing of automatic speech recognition via text-tospeech," in 2020 IEEE International Conference on Software Maintenance and Evolution (ICSME), 2020, pp. 640–650.
- [8] M. H. Asyrofi, Z. Yang, and D. Lo, "Crossasr++: A modular differential testing framework for automatic speech recognition," in Proceedings of the 29th ACM Joint Meeting on European Software Engineering Conference and Symposium on the Foundations of Software Engineering, ser. ESEC/FSE 2021. New York, NY, USA: Association for Computing Machinery, 2021, p. 1575–1579. [Online]. Available: https://doi.org/10.1145/3468264.3473124
- [9] S. S. Rajan, S. Udeshi, and S. Chattopadhyay, "Aequevox: Automated fairness testing of speech recognition systems," in 25th International Conference on Fundamental Approaches to Software Engineering (FASE), 2022.
- [10] P. Ji, Y. Feng, J. Liu, Z. Zhao, and Z. Chen, "Asrtest: Automated testing for deep-neural-network-driven speech recognition systems," in *Proceedings of the 31st ACM SIGSOFT International Symposium on Software Testing and Analysis*, ser. ISSTA 2022. New York, NY, USA: Association for Computing Machinery, 2022, p. 189–201. [Online]. Available: https://doi.org/10.1145/3533767.3534391
- [11] S. Yoo and M. Harman, "Regression testing minimization, selection and prioritization: A survey," *Softw. Test. Verif. Reliab.*, vol. 22, no. 2, p. 67–120, mar 2012. [Online]. Available: https://doi.org/10.1002/stv.430
- [12] A. Awasthi, A. Kansal, S. Sarawagi, and P. Jyothi, "Errordriven fixed-budget asr personalization for accented speakers," in ICASSP 2021 - 2021 IEEE International Conference on Acoustics, Speech and Signal Processing (ICASSP), 2021, pp. 7033–7037.
- [13] Y. Shinohara, "A submodular optimization approach to sentence set selection," in 2014 IEEE International Conference on Acoustics, Speech and Signal Processing (ICASSP), 2014, pp. 4112–4115.
 [14] J. Devlin, M.-W. Chang, K. Lee, and K. Toutanova, "BERT:
- [14] J. Devlin, M.-W. Chang, K. Lee, and K. Toutanova, "BERT: Pre-training of deep bidirectional transformers for language understanding," in *Proceedings of the 2019 Conference of the North American Chapter of the Association for Computational Linguistics: Human Language Technologies, Volume 1 (Long and Short Papers)*. Minneapolis, Minnesota: Association for Computational Linguistics, Jun. 2019, pp. 4171–4186. [Online]. Available: https://aclanthology.org/N19-1423
- [15] Y. Liu, M. Ott, N. Goyal, J. Du, M. Joshi, D. Chen, O. Levy, M. Lewis, L. Zettlemoyer, and V. Stoyanov, "Roberta: A robustly optimized BERT pretraining approach," *CoRR*, vol. abs/1907.11692, 2019. [Online]. Available: http://arxiv.org/abs/ 1907.11692
- [16] S. Kriman, S. Beliaev, B. Ginsburg, J. Huang, O. Kuchaiev, V. Lavrukhin, R. Leary, J. Li, and Y. Zhang, "Quartznet: Deep automatic speech recognition with 1d time-channel separable convolutions," in ICASSP 2022 - 2021 IEEE International Conference on Acoustics, Speech and Signal Processing (ICASSP), 2020, p. 6124–6128.
- [17] W.-N. Hsu, B. Bolte, Y.-H. H. Tsai, K. Lakhotia, R. Salakhutdinov, and A. Mohamed, "Hubert: Self-supervised speech representation learning by masked prediction of hidden units," *IEEE/ACM Transactions on Audio, Speech, and Language Processing*, vol. 29, pp. 3451– 3460, 2021.
- [18] A. Baevski, Y. Zhou, A. Mohamed, and M. Auli, "wav2vec 2.0: A framework for self-supervised learning of speech representations," Advances in Neural Information Processing Systems, vol. 33, pp. 12 449–12 460, 2020.
- [19] A. Vaswani, N. Shazeer, N. Parmar, J. Uszkoreit, L. Jones, A. N. Gomez, Ł. Kaiser, and I. Polosukhin, "Attention is all you need," Advances in neural information processing systems, vol. 30, 2017.
- [20] C. Ni, L. Wang, H. Liu, C.-C. Leung, L. Lu, and B. Ma, "Submodular data selection with acoustic and phonetic features for automatic speech recognition," in 2015 IEEE International Conference on Acoustics, Speech and Signal Processing (ICASSP), 2015, pp. 4629–4633.
- [21] A. H. Azeemi, I. A. Qazi, and A. A. Raza, "Towards representative subset selection for self-supervised speech recognition," *CoRR*, vol. abs/2203.09829, 2022. [Online]. Available: https://doi.org/ 10.48550/arXiv.2203.09829

^{8.} https://github.com/yangzhou6666/ASRProphet

- [22] S. Elbaum, A. Malishevsky, and G. Rothermel, "Incorporating varying test costs and fault severities into test case prioritization," in *Proceedings of the 23rd International Conference on Software Engineering*. ICSE 2001, 2001, pp. 329–338.
- [23] R. Cheng, L. Zhang, D. Marinov, and T. Xu, "Test-case prioritization for configuration testing," in *Proceedings of the 30th* ACM SIGSOFT International Symposium on Software Testing and Analysis, ser. ISSTA 2021. New York, NY, USA: Association for Computing Machinery, 2021, p. 452–465. [Online]. Available: https://doi.org/10.1145/3460319.3464810
- [24] J. Chen, Y. Lou, L. Zhang, J. Zhou, X. Wang, D. Hao, and L. Zhang, "Optimizing test prioritization via test distribution analysis," in Proceedings of the 2018 26th ACM Joint Meeting on European Software Engineering Conference and Symposium on the Foundations of Software Engineering, ser. ESEC/FSE 2018. New York, NY, USA: Association for Computing Machinery, 2018, p. 656–667. [Online]. Available: https://doi.org/10.1145/3236024.3236053
- [25] J. Kim, R. Feldt, and S. Yoo, "Guiding deep learning system testing using surprise adequacy," in *Proceedings of* the 41st International Conference on Software Engineering, ser. ICSE '19. IEEE Press, 2019, p. 1039–1049. [Online]. Available: https://doi.org/10.1109/ICSE.2019.00108
- [26] X. Xie, L. Ma, F. Juefei-Xu, M. Xue, H. Chen, Y. Liu, J. Zhao, B. Li, J. Yin, and S. See, "Deephunter: A coverage-guided fuzz testing framework for deep neural networks," in *Proceedings of the 28th ACM SIGSOFT International Symposium on Software Testing and Analysis*, ser. ISSTA 2019. New York, NY, USA: Association for Computing Machinery, 2019, p. 146–157. [Online]. Available: https://doi.org/10.1145/3293882.3330579
- [27] K. Pei, Y. Cao, J. Yang, and S. Jana, "Deepxplore: Automated whitebox testing of deep learning systems," *Commun. ACM*, vol. 62, no. 11, p. 137–145, Oct. 2019. [Online]. Available: https://doi.org/10.1145/3361566
- [28] X. Gao, R. K. Saha, M. R. Prasad, and A. Roychoudhury, "Fuzz testing based data augmentation to improve robustness of deep neural networks," in *Proceedings of the ACM/IEEE* 42nd International Conference on Software Engineering, ser. ICSE '20. New York, NY, USA: Association for Computing Machinery, 2020, p. 1147–1158. [Online]. Available: https: //doi.org/10.1145/3377811.3380415
- [29] W. Ma, M. Papadakis, A. Tsakmalis, M. Cordy, and Y. L. Traon, "Test selection for deep learning systems," ACM Transactions on Software Engineering and Methodology (TOSEM), vol. 30, no. 2, jan 2021. [Online]. Available: https://doi.org/10.1145/3417330
- [30] F. Harel-Canada, L. Wang, M. A. Gulzar, Q. Gu, and M. Kim, "Is neuron coverage a meaningful measure for testing deep neural networks?" in *Proceedings of the 28th ACM Joint Meeting on European Software Engineering Conference and Symposium on the Foundations* of *Software Engineering*, ser. ESEC/FSE 2020. New York, NY, USA: Association for Computing Machinery, 2020, p. 851–862. [Online]. Available: https://doi.org/10.1145/3368089.3409754
- [31] Y. Feng, Q. Shi, X. Gao, J. Wan, C. Fang, and Z. Chen, "Deepgini: Prioritizing massive tests to enhance the robustness of deep neural networks," in *Proceedings of the 29th ACM SIGSOFT International Symposium on Software Testing and Analysis*, ser. ISSTA 2020. New York, NY, USA: Association for Computing Machinery, 2020, p. 177–188. [Online]. Available: https://doi.org/10.1145/3395363.3397357
- [32] S. Hochreiter and J. Schmidhuber, "Long short-term memory," Neural computation, vol. 9, no. 8, pp. 1735–1780, 1997.
- [33] G. Navarro, "A guided tour to approximate string matching," ACM Comput. Surv., vol. 33, no. 1, p. 31–88, mar 2001. [Online]. Available: https://doi.org/10.1145/375360.375365
- [34] T. Zhang, B. Xu, F. Thung, S. A. Haryono, D. Lo, and L. Jiang, "Sentiment analysis for software engineering: How far can pre-trained transformer models go?" in 2020 IEEE International Conference on Software Maintenance and Evolution (ICSME), 2020, pp. 70–80.
- [35] X. Mengge, B. Yu, Z. Zhang, T. Liu, Y. Zhang, and B. Wang, "Coarse-to-Fine Pre-training for Named Entity Recognition," in Proceedings of the 2020 Conference on Empirical Methods in Natural Language Processing (EMNLP), 2020, pp. 6345–6354.
- [36] C. Yang, B. Xu, J. Khan, G. Uddin, D. Han, Z. Yang, and D. Lo, "Aspect-based api review classification: How far can pre-trained transformer model go?" in 2022 IEEE International Conference on Software Analysis, Evolution and Reengineering (SANER). Los Alamitos, CA, USA: IEEE Computer Society, mar 2022, pp. 385–395. [Online]. Available: https: //doi.ieeecomputersociety.org/10.1109/SANER53432.2022.00054

- [37] J. He, B. Xu, Z. Yang, D. Han, C. Yang, and D. Lo, "Ptm4tag: Sharpening tag recommendation of stack overflow posts with pretrained models," in 2022 IEEE/ACM 30th International Conference on Program Comprehension (ICPC). Los Alamitos, CA, USA: IEEE Computer Society, may 2022, pp. 1–11. [Online]. Available: https://doi.ieeecomputersociety.org/10.1145/3524610.3527897
- [38] C. Yang, B. Xu, F. Thung, Y. Shi, T. Zhang, Z. Yang, X. Zhou, J. Shi, J. He, D. Han, and D. Lo, "Answer summarization for technical queries: Benchmark and new approach," in *Proceedings* of the 37th IEEE/ACM International Conference on Automated Software Engineering, ser. ASE '22. New York, NY, USA: Association for Computing Machinery, 2023. [Online]. Available: https://doi.org/10.1145/3551349.3560421
- [39] J. Shi, Z. Yang, B. Xu, H. J. Kang, and D. Lo, "Compressing pre-trained models of code into 3 mb," in *Proceedings* of the 37th IEEE/ACM International Conference on Automated Software Engineering, ser. ASE '22. New York, NY, USA: Association for Computing Machinery, 2023. [Online]. Available: https://doi.org/10.1145/3551349.3556964
- [40] J. Šhi, Z. Yang, J. He, B. Xu, and D. Lo, "Can identifier splitting improve open-vocabulary language model of code?" in 2022 IEEE International Conference on Software Analysis, Evolution and Reengineering (SANER). IEEE Computer Society, 2022.
- [41] Y. Wu, M. Schuster, Z. Chen, Q. V. Le, M. Norouzi, W. Macherey, M. Krikun, Y. Cao, Q. Gao, K. Macherey, J. Klingner, A. Shah, M. Johnson, X. Liu, L. Kaiser, S. Gouws, Y. Kato, T. Kudo, H. Kazawa, K. Stevens, G. Kurian, N. Patil, W. Wang, C. Young, J. Smith, J. Riesa, A. Rudnick, O. Vinyals, G. Corrado, M. Hughes, and J. Dean, "Google's neural machine translation system: Bridging the gap between human and machine translation," CoRR, vol. abs/1609.08144, 2016. [Online]. Available: http://arxiv.org/abs/1609.08144
- [42] V. Panayotov, G. Chen, D. Povey, and S. Khudanpur, "Librispeech: An asr corpus based on public domain audio books," in 2015 IEEE International Conference on Acoustics, Speech and Signal Processing (ICASSP), 2015, pp. 5206–5210.
- [43] R. Ardila, M. Branson, K. Davis, M. Kohler, J. Meyer, M. Henretty, R. Morais, L. Saunders, F. Tyers, and G. Weber, "Common voice: A massively-multilingual speech corpus," in *Proceedings of the 12th Language Resources and Evaluation Conference.* Marseille, France: European Language Resources Association, May 2020, pp. 4218–4222. [Online]. Available: https://aclanthology.org/2020.lrec-1.520
- [44] J. Kahn, M. Rivière, W. Zheng, E. Kharitonov, Q. Xu, P. Mazaré, J. Karadayi, V. Liptchinsky, R. Collobert, C. Fuegen, T. Likhomanenko, G. Synnaeve, A. Joulin, A. Mohamed, and E. Dupoux, "Libri-light: A benchmark for asr with limited or no supervision," in ICASSP 2020 - 2020 IEEE International Conference on Acoustics, Speech and Signal Processing (ICASSP), 2020, pp. 7669–7673.
- [45] S. R. Vignesh, S. A. Shanmugam, and H. A. Murthy, "Significance of pseudo-syllables in building better acoustic models for indian english tts," in 2016 IEEE International Conference on Acoustics, Speech and Signal Processing (ICASSP), 2016, pp. 5620–5624.
- [46] G. Zhao, S. Sonsaat, A. Silpachai, I. Lucic, E. Chukharev-Hudilainen, J. Levis, and R. Gutierrez-Osuna, "L2-arctic: A non-native english speech corpus," in *Proc. Interspeech*, 2018, p. 2783–2787. [Online]. Available: http://dx.doi.org/10.21437/ Interspeech.2018-1110
- [47] R. Pan, M. Bagherzadeh, T. A. Ghaleb, and L. Briand, "Test case selection and prioritization using machine learning: A systematic literature review," *Empirical Softw. Engg.*, vol. 27, no. 2, mar 2022. [Online]. Available: https://doi.org/10.1007/s10664-021-10066-6
- [48] G. Mendonça, S. Candeias, F. Perdigão, C. Shulby, R. Toniazzo, A. Klautau, and S. Aluísio, "A method for the extraction of phonetically-rich triphone sentences," in 2014 International Telecommunications Symposium (ITS), 2014, pp. 1–5.
- [49] S. Kotz, N. Balakrishnan, C. B. Read, and B. Vidakovic, Encyclopedia of Statistical Sciences, Volume 1. John Wiley & Sons, 2005.
- [50] J. P. Guilford, "Fundamental statistics in psychology and education," 1950.
- [51] H. Lin and J. Bilmes, "How to select a good training-data subset for transcription: Submodular active selection for sequences," 09 2009, pp. 2859–2862.
- [52] K. Wei, Y. Liu, K. Kirchhoff, C. Bartels, and J. Bilmes, "Submodular subset selection for large-scale speech training data," in 2014 IEEE International Conference on Acoustics, Speech and Signal Processing (ICASSP), 2014, pp. 3311–3315.

- [53] J. M. Zhang, M. Harman, L. Ma, and Y. Liu, "Machine learning testing: Survey, landscapes and horizons," *IEEE Transactions on Software Engineering*, vol. 48, no. 1, pp. 1–36, 2022.
- [54] X. Du, X. Xie, Y. Li, L. Ma, J. Zhao, and Y. Liu, "Deepcruiser: Automated guided testing for stateful deep learning systems," *CoRR*, vol. abs/1812.05339, 2018. [Online]. Available: http://arxiv.org/abs/1812.05339
- [55] M. H. Asyrofi, Z. Yang, J. Shi, C. W. Quan, and D. Lo, "Can differential testing improve automatic speech recognition systems?" in 2021 IEEE International Conference on Software Maintenance and Evolution (ICSME), 2021, pp. 674–678.
- [56] X. Wu and A. Rajan, "Catch me if you can: Blackbox adversarial attacks on automatic speech recognition using frequency masking," 2021. [Online]. Available: https://arxiv.org/abs/2112. 01821
- [57] B. Varadarajan, D. Yu, L. Deng, and A. Acero, "Maximizing global entropy reduction for active learning in speech recognition," in 2009 IEEE International Conference on Acoustics, Speech and Signal Processing, 2009, pp. 4721–4724.
- [58] D. Hakkani-Tür, G. Riccardi, and G. Tur, "An active approach to spoken language processing," ACM Trans. Speech Lang. Process., vol. 3, no. 3, p. 1–31, oct 2006. [Online]. Available: https://doi.org/10.1145/1177055.1177056
- [59] K. Malhotra, S. Bansal, and S. Ganapathy, "Active learning methods for low resource end-to-end speech recognition." in *INTER-SPEECH*, 2019, pp. 2215–2219.
- [60] H. Lin and J. Bilmes, "How to select a good trainingdata subset for transcription: submodular active selection for sequences," in INTERSPEECH 2009, 10th Annual Conference of the International Speech Communication Association, Brighton, United Kingdom, September 6-10, 2009. ISCA, 2009, pp. 2859– 2862. [Online]. Available: http://www.isca-speech.org/archive/ interspeech_2009/i09_2859.html
- [61] M. H. Asyrofi, Z. Yang, I. N. B. Yusuf, H. J. Kang, F. Thung, and D. Lo, "Biasfinder: Metamorphic test generation to uncover bias for sentiment analysis systems," *IEEE Transactions on Software Engineering*, pp. 1–1, 2021.
- [62] Z. Yang, J. Shi, J. He, and D. Lo, "Natural attack for pre-trained models of code," in *Proceedings of the 44th International Conference* on Software Engineering, ser. ICSE '22. New York, NY, USA: Association for Computing Machinery, 2022, p. 1482–1493. [Online]. Available: https://doi.org/10.1145/3510003.3510146
- [63] C. Gong, Z. Yang, Y. Bai, J. Shi, A. Šinha, B. Xu, D. Lo, X. Hou, and G. Fan, "Curiosity-driven and victim-aware adversarial policies,"

in Proceedings of the 38th Annual Computer Security Applications Conference, ser. ACSAC '22. New York, NY, USA: Association for Computing Machinery, 2022, p. 186–200. [Online]. Available: https://doi.org/10.1145/3564625.3564636

- [64] Y. Tian, K. Pei, S. Jana, and B. Ray, "Deeptest: Automated testing of deep-neural-network-driven autonomous cars," in *Proceedings of the 40th International Conference on Software Engineering*, ser. ICSE '18. New York, NY, USA: Association for Computing Machinery, 2018, p. 303–314. [Online]. Available: https://doi.org/10.1145/3180155.3180220
- [65] L. Ma, F. Juefei-Xu, F. Zhang, J. Sun, M. Xue, B. Li, C. Chen, T. Su, L. Li, Y. Liu, J. Zhao, and Y. Wang, "Deepgauge: Multi-granularity testing criteria for deep learning systems," in *Proceedings of the* 33rd ACM/IEEE International Conference on Automated Software Engineering, ser. ASE 2018. New York, NY, USA: Association for Computing Machinery, 2018, p. 120–131. [Online]. Available: https://doi.org/10.1145/3238147.3238202
- [66] L. Ma, F. Juefei-Xu, M. Xue, B. Li, L. Li, Y. Liu, and J. Zhao, "Deepct: Tomographic combinatorial testing for deep learning systems," in 2019 IEEE 26th International Conference on Software Analysis, Evolution and Reengineering (SANER), Feb 2019, pp. 614–618. [Online]. Available: https: //doi.org/10.1109/SANER.2019.8668044
- [67] Z. Yang, J. Shi, M. H. Asyrofi, and D. Lo, "Revisiting neuron coverage metrics and quality of deep neural networks," in 2022 IEEE International Conference on Software Analysis, Evolution and Reengineering (SANER), 2022.
- [68] S. Yan, G. Tao, X. Liu, J. Zhai, S. Ma, L. Xu, and X. Zhang, "Correlations between deep neural network model coverage criteria and model quality," in *Proceedings of the 28th* ACM Joint Meeting on European Software Engineering Conference and Symposium on the Foundations of Software Engineering, ser. ESEC/FSE 2020. New York, NY, USA: Association for Computing Machinery, 2020, p. 775–787. [Online]. Available: https://doi.org/10.1145/3368089.3409671
- [69] Y. Dong, P. Zhang, J. Wang, S. Liu, J. Sun, J. Hao, X. Wang, L. Wang, J. Dong, and T. Dai, "An empirical study on correlation between coverage and robustness for deep neural networks," in 2020 25th International Conference on Engineering of Complex Computer Systems (ICECCS), 2020, pp. 73–82.
- [70] Q. Hu, Y. Guo, M. Cordy, X. Xie, L. Ma, M. Papadakis, and Y. Le Traon, "An empirical study on data distribution-aware test selection for deep learning enhancement," ACM Transactions on Software Engineering and Methodology (TOSEM), 2022.