XCRYPT: Accelerating Lattice Based Cryptography with Memristor Crossbar Arrays

Sarabjeet Singh University of Utah sarab@cs.utah.edu Xiong Fan Rutgers University leofanxiong@gmail.com

Ananth Krishna Prasad University of Utah ananth@cs.utah.edu Lin Jia University of Utah lin.jia@utah.edu

Anirban Nag Uppsala University anirban.nag@it.uu.se

Rajeev Balasubramonian University of Utah rajeev@cs.utah.edu Mahdi Nazm Bojnordi University of Utah mnbojnordi@gmail.com Elaine Shi Carnegie Mellon University runting@gmail.com

Abstract—This paper makes a case for accelerating latticebased post quantum cryptography (PQC) with memristor based crossbars, and shows that these inherently error-tolerant algorithms are a good fit for noisy analog MAC operations in crossbars. We compare different NIST round-3 lattice-based candidates for PQC, and identify that SABER is not only a front-runner when executing on traditional systems, but it is also amenable to acceleration with crossbars. SABER is a module-LWR based approach, which performs modular polynomial multiplications with rounding. We map the polynomial multiplications in SABER on crossbars and show that analog dot-products can yield a $1.7 - 32.5 \times$ performance and energy efficiency improvement, compared to recent hardware proposals. This initial design combines the innovations in multiple state-ofthe-art works - the algorithm in SABER and the memristive acceleration principles proposed in ISAAC (for deep neural network acceleration). We then identify the bottlenecks in this initial design and introduce several additional techniques to improve its efficiency. These techniques are synergistic and especially benefit from SABER's power-of-two modulo operation. First, we show that some of the software techniques used in SABER, that are effective on CPU platforms, are unhelpful in crossbar-based accelerators. Relying on simpler algorithms further improves our efficiencies by $1.3 - 3.6 \times$. Second, we exploit the nature of SABER's computations to stagger the operations in crossbars and share a few variable precision ADCs, resulting in up to $1.8 \times$ higher efficiency. Third, to further reduce ADC pressure, we propose a simple analog Shift-and-Add technique, which results in a $1.3 - 6.3 \times$ increase in the efficiency. Overall, our designs achieve $3-15\times$ higher efficiency over initial design. and $3-51\times$ higher than prior work. Finally, analog operations are more error-prone; we show that the approximate nature of module LWR calculations can mask most of these errors. We also show that such hardware-induced errors do not violate the security guarantees of the algorithm.

I. INTRODUCTION

The recent emergence of several quantum computing systems – IBM's Q system [1], Intel's Tangle Lake [2], Google's Bristlecone [3], and IonQ [4] – has increased the likelihood that integer factorization and discrete logarithm will be tractable in the near future, thus rendering several modernday cryptographic primitives obsolete [5], [6]. This has spurred interest in alternative cryptographic assumptions that cannot be easily solved by known algorithms (Shor [7] and Grover [8]) on quantum systems. In the past several years, NIST has solicited and short-listed a number of quantum-resistant algorithms [9]. A number of mathematical approaches are being considered for such post-quantum cryptography (PQC), including lattice-based, multivariate, hash-based, isogeny-based, and code-based cryptography [5], [9], [10]. Of these, latticebased cryptography (LBC) is a front-runner because of its high efficiency and security on several metrics [5], [10]. Research on hardware acceleration of these PQC algorithms is therefore time-critical as it can steer the field towards algorithms that are more amenable to hardware acceleration. This research is also timely because, even though the algorithms continue to evolve, there is convergence on the basic primitives and computations that will be included in most algorithm variants. Several companies, including Google, Microsoft, Digicert, and Thales, are already testing the impact of deploying POC [11].

Modern infrastructures are built on cloud-based deployments that secure their data in transport using a mix of symmetric and asymmetric key encryption. Typically, a private key is established using a handshake protocol based on asymmetric key encryption. Following this, data in transit is secured using this private key. However, asymmetric key encryption schemes like RSA/ECC are vulnerable to quantum attacks; these may be replaced by their PQC counterparts that have been proposed recently. As we will describe shortly, popular LBC schemes based on Learning With Errors (LWE) [12] (and its variants) rely on large matrix and vector operations that place a significant burden on the hardware. Recent efforts [13]-[20] implement LBC algorithms on FPGAs/GPUs/ASICs and report latencies of tens to hundreds of micro-seconds. Classic cryptographic functions can be typically executed in micro-seconds on modern hardware [21], [22]; for instance Intel QuickAssist technology executes RSA decrypt operation in 5 us using a specialized crypto-accelerator [23]. The metrics for LBC therefore fall well short of the demands of modern deployments. Several contemporary HTTPS applications require keyestablishment between a web-server and client (usually million requests every second), using asymmetric key cryptographic primitives. POC algorithms, with software implementations in hundreds of micro-seconds [24], would increase service time by at least an order of magnitude. In order to replace the

pre-quantum cryptographic algorithms used in this scenario, such as RSA [25] and Diffie–Hellman [26], PQC algorithms will have to consume significantly lower latency and energy. While higher parallelism can reduce latency, it can incur a significant cost in terms of area, data movement, and energy. It is therefore vital to explore transformational new hardware technologies that can improve all relevant efficiency metrics by orders of magnitude. Without these advancements, the next generation of privacy-preserving deployments – homomorphic encryption that further scales up the computation or medical IoT devices that further scale down the resource constraints – will be out of reach.

This paper explores a promising technology - analog computing in resistive memories - as the foundation for new architectures that efficiently execute a range of algorithms relevant to LBC. While such technologies have been used before [27], [28] to implement computations in deep neural networks, we show that LBC offers new opportunities to further improve the efficiency of this compute-in-memory approach. Although in-memory analog operations are efficient at performing dot-products, the conversion of a high-resolution current into a digital value is expensive. This analog to digital conversion (ADC) is the primary overhead that must be kept in check. A second challenge with analog circuits is that they can be noise-prone. We overcome these challenges by exploiting the following opportunities in PQC algorithm variants: (i) the computations can tolerate some noise, (ii) they perform powerof-2 modulo operations.

We focus on SABER, one of the NIST finalists that relies on a Module-LWR algorithm. Adopting the best practices from prior work in DNN acceleration, we create an initial design that out-performs prior FPGA-based PQC acceleration efforts. We then analyze this initial design and with hardware-software co-design, further improve decryption compute density by $9.5 \times (11.8 \times \text{ for encryption})$ and energy efficiency by $15.7 \times$ $(3.7 \times \text{ for encryption})$. These improvements are achieved by incorporating accelerator-amenable software techniques for polynomial multiplication, staggered computation to reduce ADC pressure, and a novel analog shift-and-add technique. The summary/impact of each novel technique is illustrated in Figure 1. The techniques introduced in this work can be extended to all PQC algorithms that base operations on polynomial math, like Digital Signatures and Homomorphic Encryption.

We make the following key contributions:

- We construct a basic in-memory architecture for PQC encryption and decryption algorithms, leveraging prior best practices [27], [28]. This design serves as the baseline for this study and achieves higher efficiency than recent PQC accelerators.
- We demonstrate software techniques like decomposing polynomial degree and smart scheduling to increase ADC sharing, that improves energy efficiency by $2.4-2.7 \times$ and computational efficiency by $4.7 \times$, relative to our baseline.
- We propose a novel technique to perform write-free inanalog shift-and-add operations using crossbars, allowing

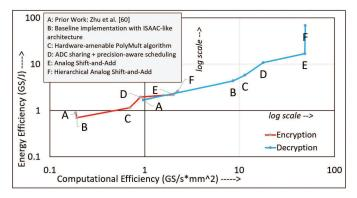


Fig. 1: Summary of techniques introduced in this paper and their impact.

us to trade-off cell programming with ADC complexity. A design space exploration yields an up to $2.7 \times$ and $6.3 \times$ increase in computational and energy efficiency, respectively.

- We show that lattice-based schemes can tolerate small amounts of error in computations, introduced by analog device/circuit variations.
- Overall, XCRYPT (Xbar based accelerator for postquantum CRYPTography) achieves server deployment with decryption latency of 0.08 us and client deployment with encryption latency of 4 us, with an overall chip area of just 0.04 and 0.3 mm² respectively.

II. LBC BACKGROUND

A. Learning With Errors and Its Variants

Given the popularity of lattice-based approaches, this paper focuses on LBC. A lattice is a set of points in *n*-dimensional space. Each point is a linear integer combination of a set of basis vectors that define the lattice. Assuming that the basis vectors are large, given a point, it is computationally expensive (non-polynomial time) to determine the nearest lattice point. Intuitively, the high dimension and the many possible linear combinations of large vectors contribute to making this a difficult problem. The difficulty of the Closest Vector Problem [29] and other related problems (Shortest Vector Problem, Shortest Independent Vector Problem) lay the foundation of many cryptographic primitives, such as public key encryption, digital signature and homomorphic encryption [30].

The hardness of some LBC schemes are based on the hardness of Learning with Errors (LWE [12]) problem. The Standard LWE problem states that, given a randomly chosen *n*-dimensional vector \vec{s} of integers modulo q, it is hard to recover \vec{s} from $m \ge n$ approximate random linear equations on \vec{s} . In other words, we start with a secret value \vec{s} ; we multiply \vec{s} with *m* random vectors, and add a small error e_i , to generate \vec{b} (public key). Instantiations of LWE schemes differ in the parameter space (n, q, m), and distributions used to sample \vec{s} , e.

In Ring-LWE [31], integer samples are replaced with polynomial samples. The main computation here is polynomial

multiplication (*PolyMult*), which can be implemented efficiently using Number Theoretic Transform (NTT), which is a variant of FFT. However, Ring-LWE may compromise security, compared to Standard LWE [32], [33]. In order to retain the increased efficiency from Ring-LWE while providing higher security guarantees, Module-LWE [34] was proposed. It uses an *l*-dimensional vector of polynomials. Its efficiency can be further improved by using a rounding operation instead of padding with randomly drawn errors. This variant is called Learning With Rounding (Module-LWR) [35]. *Two of the NIST round 3 candidates use module structures: Kyber [34] uses Module-LWE, and SABER [36] uses Module-LWR*.

B. SABER

NIST has solicited algorithms for Key Encapsulation Mechanisms (KEMs) and Digital Signatures. SABER [36] is a finalist among the KEMs. The SABER KEM is composed of three algorithms - key generation, encryption, and decryption.

Key generation determines a matrix **A** of polynomials using a pseudo-random number generator based on SHAKE-128 [37]. A secret vector \vec{s} of polynomials is generated by sampling from a centered binomial distribution. The public key consists of the matrix seed and the rounded product $\vec{b} = \mathbf{A}^T \vec{s}$.

Encryption generates a new secret $\vec{s'}$, and adds the message m (a polynomial with coefficients $\in \{0, 1\}$) to the inner product of public key \vec{b} and $\vec{s'}$, forming the first part of ciphertext. The second part hides the encrypting secret by rounding the product $\vec{A\vec{s'}}$.

The third algorithm is Decryption, which uses the secret key \vec{s} to extract the message encoded in the two parts of ciphertext.

Overall, SABER performs 24 PolyMults, 14 Poly Modulo, and 8 Poly Rounding operations – each PolyMult does 256² integer products and Modulo/Rounding are applied per coefficient. SABER adds a few constants in its calculations so that rounding can be replaced with simple bit shifts.

In module-lattice based cryptography, the performance of PolyMult plays a key role in the overall performance [38]. In our experiments, we observed that PolyMult kernels consume > 90% of the execution time. When implementing Poly-Mult, NTT has the asymptotically fastest time complexity of $O(n\log n)$, but it requires q to be a prime, which in turn leads to non-trivial complexity for modulo operations. On the other hand, SABER chooses a power-of-two q, which speeds up the modulo (by simply dropping the MSBs). Since NTT is not an option, SABER uses the Toom-Cook-4 algorithm [39] to reduce each degree-256 PolyMult to 7 degree-64 PolyMults, and then further reduces them to degree-32 using the Karatsuba algorithm once. This choice (along with AVX2 support) brings the contribution of PolyMult to 57%, and SABER outperforms implementations (like Kyber) that employ a faster NTT-based polynomial multiplier. SABER demonstrates computations in tens of micro-seconds using AVX2 support [36]. Various HW/SW co-designs of SABER have reported lower latencies while utilizing fewer resources [40]-[42], compared to FPGA/ASIC implementations of other lattice-based schemes [43], [44]. Additionally,

TABLE I: Comparison of NIST Round 3 LBC schemes

POC scheme	Ciphertext/	Haswell Cycles		
i QC scheme	Plaintext ratio	KeyGen	Encaps	Decaps
Kyber-768 [34]	37.00	85K	112K	108K
SABER [36]	34.00	101K	125K	129K
NTRU [46]	40.03	307K	48K	67K

SABER has among the lowest ciphertext overhead among the candidates. We compare the 3 lattice-based PQC candidates and their NIST security level 1 KEM implementations in Table I. Given its favorable properties in terms of speed and lower hardware/ciphertext complexity, we choose SABER as the target for our hardware acceleration.

In addition to polynomial multiplication, generating pseudorandom numbers using SHAKE-128 is also a costly operation. It is well known that Keccak-core, which is at the heart of SHAKE-128, is very efficient on hardware platforms [41]. We observed Keccak functions to contribute < 30% of the execution time, also validated by [41]. Further, the Keccakcore can be accelerated [45] and pipelined with other arithmetic operations. In this work, we therefore focus on the main bottleneck of LBC, the polynomial multiplication.

C. Existing PQC implementations

Efforts are already underway to implement PQC algorithms in hardware [10]. Most of the early efforts have focused on FPGA implementations [13]–[16]. We discuss some of the salient efforts here as motivation.

A comprehensive discussion of POC hardware/software efforts [17]–[20], [43], [47]–[63] can be found in the survey paper by Nejatollahi et al. [10]. They note that most of the hardware overhead can be attributed to multiplication units; the Gaussian Sampler unit also incurs non-trivial hardware cost. Basu et al. [13] use high-level synthesis to generate FPGA circuits for PQC algorithms. Reported latencies are in the micro-seconds range, with a significant fraction of the hardware overhead in the polynomial multiplier (even after using the $O(n \log n)$ NTT algorithm). [13], [61] evaluate various NIST candidates on their software/hardware codesign implementations. [63] focus on algorithmic optimizations for polynomial multiplication. Note that efficient FPGA implementations require a specific set of techniques that focus on reducing the bottleneck component - look-up tables (LUTs). Recent works have highlighted using GPUs [17] or their ASIC designs [18]-[20]. We compare our basic design against many of these solutions in Section IV-C.

D. Impact of KEM Deployments

In modern cloud services, millions of new clients request services every minute, each requiring a symmetric key establishment using KEM. Quantum-safe KEM routines like SABER have significantly higher complexity than traditional routines, thus lowering quality-of-service. While this paper focuses on KEMs, the benefits seen in KEM acceleration will also apply to other applications based on PolyMult.

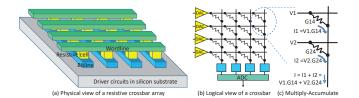


Fig. 2: Resistive crossbar (Xbar) circuit and how it performs an analog dot-product operation [27], [77]

Quantum-secure digital signature schemes like CRYSTALS-DILITHIUM [64] (NIST Finalist) are based on PolyMult. LBC also forms the basis for Homomorphic Encryption (HE). Popular HE schemes like FV/BFV [65], [66] (implemented in several libraries like FV-NFLlib from CryptoExperts [67] and SEAL from Microsoft [68]), GSW [69], CKKS [70], and TFHE [71] encode information in polynomials. Our work can be extended to HE-applications, where polynomial math is also the key bottleneck. Moreover, contemporary HE schemes work with a noise budget; when the budget is consumed, decryption and encryption of ciphertext is required using SABER or SABER-like schemes (the target application in this paper). Cheetah [72] demonstrated Secure Machine Learning as a service using HE, and required decryption/encryption for each output neuron after every layer, thus increasing the contribution of the KEM scheme. A deeper analysis of HE and digital signature deployments is left as future work.

III. ACCELERATOR BACKGROUND

In the past decade, industry and academia have made significant investments in resistive memory technologies [73]–[76]. A resistive memory cell uses its resistance value to store information. Resistive memory arrays have several advantages – very high density, non-volatility, and competitive read latency/energy. They also have a primary challenge – writes are expensive because they consume more energy/time and cause device wearout. After years of research, the first generations of commercial resistive memory products have emerged in the last few years [76]. More recently, multiple groups [27], [28], [77]–[79] have identified that a resistive memory array can be configured to perform analog operations. Such *processing-in-memory* technologies have the potential for high parallelism and low data movement.

A resistive memory array is implemented as a *crossbar* – a grid of cells, as shown in Figure 2a. Sandwiched between the X-dimension wires (wordlines) and the Y-dimension wires (bitlines) are the resistive cells (a material with programmable resistance). Figure 2a shows the physical layout of a small crossbar. Figure 2b shows the logical representation of the crossbar, while Figure 2c zooms into the operation in one bitline. If voltages V_1 and V_2 are applied to the first two wordlines, current is injected into each bitline, proportional to the conductance of each cell in those rows. The current in the last bitline is $V_1 \times G_{14} + V_2 \times G_{24}$, where G_{ij} represents the conductance of cell $\{i, j\}$. Thus, the current in each bitline is an analog representation of the dot-product of two

vectors – the voltage vector applied to the wordlines and the conductance vector pre-programmed into a column of cells.

Further, the wordline voltage is broadcast to all the columns; each column performs an independent and parallel dot-product on the same voltage vector, but using a different conductance vector. The basic Kirchoff's Law equation is being exploited to design an analog vector-matrix multiplication circuit that yields a vector of output bitline currents in a single step when a vector of input voltages is applied to the wordlines. Programming the cells is a time-consuming process. Performing the vector-matrix multiplication is equivalent to a crossbar read operation followed by analog sensing, an operation that is much faster (order of 10^{-7} seconds). Prior works [27], [28], [77] have shown that this analog matrixvector multiplication unit can achieve orders of magnitude reduction in energy per operation (depending on the type of analog sensing), compared to an equivalent digital circuit. This is partly because the computation is "in-situ", i.e., the matrix is an operand that doesn't have to move and partly because complex multiplications and additions are being performed by exploiting natural phenomena (Kirchoff's Law).

The analog signal emerging from each bitline has to be converted into a digital value. Analog to digital conversion (ADC) circuits consume significant power that grows exponentially with ADC resolution. Managing ADC resolution and power is a key challenge in exploiting the capabilities of this emerging technology. [28], [78], [80] have explored other circuits as well.

Recent works [27], [28], [79], [81]–[83] have employed these analog resistive circuits as the central component in accelerators for DNNs, which can tolerate small noise in computations. This has inspired several projects, including commercial startup efforts [84]–[87]. This paper builds on the insight from these prior architectures and explores if cryptographic applications can exploit this emerging new technology. In particular, the approximate nature of LBC makes it a potential "killer application" for analog resistive circuits.

Recent in-situ DNN accelerators have highlighted the significant overhead of converting analog signals to digital. ISAAC [27] spreads the computation over time and area to reduce ADC precision to 8-bits, hence reducing ADC overhead to 58% of the power and 31% of the silicon area. PRIME [28] uses sense amplifiers (SAs) instead of conventional ADCs to reduce area. However, since a SA is only capable of resolving one bit at a time, it takes 2^8 cycles to convert an 8-bit signal. CASCADE [82] writes the output signal to another memristor crossbar in order to perform shift and adds before converting the signal to digital. This reduces the number of ADC calls by almost $25 \times$. However, CASCADE is only effective with low cell programming overhead, which is unlikely [88], [89] given their need for 6-bit resolution and low write voltage.

IV. LBC ON MEMRISTOR XBAR ARRAYS

Most prior work on LBC acceleration has focused on FPGA implementations [13], [40]–[42], [61], [62] and achieved latencies and energy in the 5us-1ms and 10uJ-10mJ range,

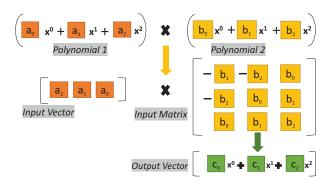


Fig. 3: Representing modular polynomial multiplication as vector-matrix multiplication (shown for degree=3).

respectively. Recent literature has shown that in-RRAM computation can improve the efficiency of dot-product heavy DNN applications [27], [28], [79], [82], [90]. We now describe how memristive crossbars can be an ideal substrate for dense and energy-efficient calculations for LBC.

We first create a strong baseline by adapting the ISAAC architecture [27], which was designed for DNNs. Next, we make the case that SABER's PolyMult algorithm (Toom Cook-4 + Karatsuba) is not always well suited for memristor crossbars, and explore different multiplication algorithms. Then, we show techniques, enabled by SABER's power-of-2 modulo, that reduce the overheads of ADCs. In the next section, we extend this design to allow shift and adds in analog, further lowering ADC requirements.

Similar to AES encryption engines in today's processors, the XCRYPT accelerator will also be transparent to programmers and will be invoked by hardware when the software needs to send secure messages. Note that the proposed accelerator is based on memristors (RRAM), which are CMOS compatible and can be integrated on the same die as the processor.

A. Modular PolyMult as Vector-Matrix Multiplication

At its core, almost all lattice-based candidate schemes in NIST PQC do modular polynomial multiplication. *Modular* here means that the resultant polynomial of multiplication of two *n* degree polynomials $p_1, p_2 \in R_q = \mathbb{Z}_q[x]/(x^n + 1)$ would have its $x^i (i \ge n)$ terms divided by $-x^n$ to keep the degree *n*. This is what dividing polynomial $\mathbb{Z}_q[x]$ by $(x^n + 1)$ represents. Polynomial multiplication requires each coefficient of p_1 to be multiplied with each coefficient of p_2 . Consider degree-3 polynomials, $p_1 = a_0x^0 + a_1x^1 + a_2x^2$ and $p_2 = b_0x^0 + b_1x^1 + b_2x^2$; $p_1 \times p_2 = (a_0b_0 - a_1b_2 - a_2b_1)x^0 + (a_0b_1 + a_1b_0 - a_2b_2)x^1 + (a_0b_2 + a_1b_1 + a_2b_0)x^2$. As seen in Fig 3, this can be viewed as vector (a_2, a_1, a_0) being multiplied by a matrix with columns $(-b_1, -b_2, b_0), (-b_2, b_0, b_1), (b_0, b_1, b_2)$. The column for last term x^2 is (b_0, b_1, b_2) , while the rest are downward single shifted versions of it with a negative value at the column head.

B. Methodology

Before we describe our proposed accelerator XCRYPT, we first state our methodology. This makes it convenient to

TABLE II: XCRYPT-Schoolbook (X-SB) parameters, at 32nm.

Component	Count	Power (uW)	Area (um ²)
XBar (128x128)	1	300	25
DAC 1bit	128	3.9	0.16
S+H 6bit	128	0.007	0.029
ADC 6bit	16	945	435
ADC 7bit	1	1365	628.33
Total (1 array)		123.13	7737.557
X-SB = 1 Encryption +			
1 Decryption Tile = $2 x$		11.92 mW	0.743 mm ²
(48 arrays)+(IR+OR+SA)			

discuss XCRYPT design choices with supporting results. We leverage many of the primitives introduced in the ISAAC architecture [27] and adopt an evaluation methodology very similar to that work. The energy and area model for memristor crossbar arrays, including Shift-and-Add Crossbars, is based on that of Hu et al. [77]. The RRAM cell model is derived from [88], with 25 ns write latency and 0.1 pJ/cell/bit write energy, and NVSim [91] is used to extract array level numbers. Read latency is determined by the ADC readout as RC delay of the crossbar is typically sub-ns [77], [92], [93]. Since RRAM is an emerging technology, there are numerous RRAM device parameters accepted within the research community targeting different implementations. We have confirmed that our proposed techniques are independent of these parameter values and yield significant improvements for a wide range of parameters. The read energy of an RRAM cell is four orders of magnitude lower than write energy. Area and energy for shift-and-add, sample-and-hold, and 1-bit DAC circuits are adapted from ISAAC [27]. We have considered an energy and area efficient adaptive ADC that can handle one giga-samples per second [94]. The adaptive ADC has three major components - Charge-based DAC, Comparator, and Controller. To arrive at power/area for different ADC bit precision, we scaled power/area of charge-based DAC exponentially, and the rest linearly. Detailed parameters of our initial design (X-SB, described in next subsection) are listed in Table II. Note that we propose various versions of XCRYPT with varying XBar/ADC sizes, leading to various parameters. We also model CASCADE components based on parameters mentioned by Chou et al. [82]. We modify the code for NIST contestant SABER [36] to execute various XCRYPT design features. We further extend the code to model RRAM cell variance in order to calculate the noise tolerance of the implementation, more of which is described in Section VI. Simulations are done for a million randomly generated key pairs which are used to encrypt and decrypt 32B plaintext, and report the failure rate of decryption. We consider 2 key metrics to evaluate XCRYPT efficiency:

- 1) Computational Efficiency (CE): Number of 1-bit plaintext/ciphertext operations per second per mm² of area (*Gbits/s × mm*²).
- 2) Energy Efficiency (EE): Number of 1-bit plaintext/ciphertext operations per 1J of energy (Gbits/J).

We consider the SABER variant that has post-quantum security level similar to AES-192. In SABER, decryption

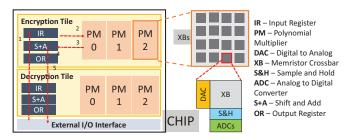


Fig. 4: XCRYPT-SchoolBook or X-SB architecture. Arrows denote the path for Encryption.

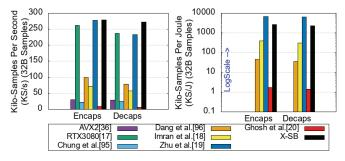


Fig. 5: SABER on memristor crossbars v/s published implementations of SABER. [18]–[20] are ASICs.

requires vector-vector multiplication while encryption requires both vector-vector and matrix-vector multiplications. A vector contains l = 3 polynomials of degree n = 256, while a matrix consists of $l^2 = 9$ polynomials. Therefore, a vector-vector multiplication does 3 PolyMults, followed by their addition, while matrix-vector multiplication does 9 PolyMults to obtain a vector of 3 polynomials. SABER's parameters define the coefficients of polynomials in matrix-vector multiplication to be $\log q = 13$ bits. For the multiplication calls, the input polynomials are rounded to have $\log p = 10$ bits. In all PolyMults, one of the polynomials is either \vec{s} or $\vec{s'}$, which are both secrets sampled from a centered binomial distribution such that each coefficient requires 4 bits.

C. Mapping SABER to Memristor Crossbars

In this sub-section, we first create a strong crossbar-based baseline to execute SABER, following the principles of the ISAAC design for DNNs [27]. Because RRAM writes are a bottleneck in this design, we introduce a couple techniques to alleviate this overhead. This baseline is then compared against prior work in PQC acceleration before we further address the bottlenecks in the baseline.

In a cloud service platform, several client requests are serviced every second. To guarantee secure communication, the client and server establish a symmetric key, through SABER's PKE (RSA in the non-quantum realm). A server, therefore, generates its key once per client. Using the key pair, it establishes connections with clients by repeatedly invoking the encryption and decryption algorithms that are the focus of this paper.

We use a methodology very similar to that for ISAAC [27] to map the required computations to crossbars. Since secret key \vec{s} remains constant for much of the server's runtime, we designate \vec{s} as the operand to be encoded in crossbar cells. We need 72 128×128 1-bit crossbars to store key \vec{s} and its shifted versions (as needed by PolyMult). A tile in our design (shown in Figure 4) has multiple crossbars and can perform 3 PolyMults, as required by a vector-vector multiplication. Using ISAAC's flip-encoding scheme, each column produces a 6-bit current. For our work, we use an area-efficient ADC [94] that can convert samples at a frequency of 1 GSps. To further reduce area overhead, we share 1 ADC across 8 columns of a crossbar, which results in crossbar read cycle time of 8 ns. Handling RRAM Writes. As illustrated in Figure 4, we design 2 different tiles - encryption and decryption. This is because we target two different deployments - a cloud server and a client device. In a typical handshake protocol, the server and client establish a private key using asymmetric key encryption (like SABER in the post-quantum world). During the protocol, client encrypts using the server's public key while the server decrypts using its secret key. Hence, we design XCRYPT encryption/decryption tiles for client/server respectively.

Programming the memristor cells is expensive, in terms of energy, performance, and endurance. Typically, memristorsbased cells have a budget of 10^{12} writes before the cells malfunction. Since the server only periodically changes its private key (for freshness), the number of writes to the memristor is low enough to sustain a reasonable lifetime. For instance, considering a conservative assumption of a private key update every second, the accelerator lifetime exceeds 30K years. On the client side, every new connection demands a new memristor write. However, the typical number of connections established by a client is small. Even with 10^5 connection setups per day, the client accelerator lifetime will exceed 27K years.

Comparison to Baselines. We have thus defined an initial XCRYPT design modeled after ISAAC principles and an efficient write policy. We designate this architecture as *XCRYPT-SchoolBook* or *X-SB* because it uses the schoolbook algorithm for polynomial multiplication. We compare this initial design with existing implementations of SABER in Figure 5 to show that this basic design out-performs prior work on LBC acceleration. Most prior work report Encapsulation/Decapsulation numbers. These functions have encryption/decryption as their underlying kernels – Encaps calls encryption once, while Decaps calls encryption and decryption once. For a fair comparison, we compare Encaps/Decaps in Figure 5. However, throughout the paper, we report results for the *underlying independent* kernels, encryption and decryption.

The CPU implementation results are reported from the SABER paper [36], running on an Intel Haswell machine at 3.1 GHz, with AVX2 support. Lee et al. [17] evaluates capabilities of GPUs for running PQC (results shown for RTX3080 in figure). Chung et al. [95] changes SABER's parameters to enable the NTT transformation and benefit from a fast 16bit

NTT multiplier in hardware. Dang et al. [96] also proposed a new design of Saber based on NTT, demonstrated on FPGA. Imran et al. [18] performs a design space exploration of ASIC with smart pipelining and logic sharing between SABER kernels. Their baseline architecture is ported from an FPGA proposal for SABER hardware [41]. Zhu et al. [19] use an 8-level hierarchical Karatsuba framework for PolyMult and a task scheduler that reduces resource utilization by up to 90%. Their post-layout chip is approximately the same size as our X-SB processor, which gives a fair comparison. Ghosh et al. [20] showcase the first Silicon verified ASIC implementation for Saber. Compared to existing works, RRAM can achieve 1.17× higher throughput budget, as seen in Figure 5. While state-ofthe-art ASIC [19] achieves $2.4 \times$ better energy efficiency than X-SB, we demonstrate techniques in this paper that enable XCRYPT to outperform [19] by 2 orders of magnitude. Memristor crossbars are efficient at performing multiply-accumulate using Kirchhoff's law. Analog dot products are performed at sub-ns RC delay, and are readout at the peripheral's digital conversion frequency. As observed in previous works [27], [77], [82], this ADC circuit is the bottleneck, contributing 70-90% of total energy.

CryptoPIM [80] is the first paper to propose PIM acceleration for lattice-based schemes, demonstrating throughput improvement over existing FPGA work, but significantly higher latency. That work underestimates the programming overhead of RRAM cells. Each operation in their proposal requires writing to RRAM cells, with an assumed latency of 1.1ns. However, realistically each RRAM cell takes 25ns to program [82]. Even if we assume parallel write drivers to simultaneously write cells in an entire row/column, we estimate that CryptoPIM's polynomial multiplication takes 5 orders of magnitude higher latency than our baseline X-SB design, at the cost of $13 \times$ higher energy. Furthermore, RRAM-based devices are vulnerable to non-idealities, which is overlooked in CryptoPIM. CiM [97] also proposes PIM solutions for PolyMult, targeted at Homomorphic Evaluation (HE), which typically has a much larger parameter set than public-key cryptography. They therefore focus on an SRAM substrate with a ComputeCache implementation [98]. On the other hand, XCRYPT implements a smaller parameter SABER on areaefficient RRAM devices, and targets the ADC bottleneck.

D. Impact of Polynomial Multiplication Algorithms

In this sub-section, we explore different multiplication algorithms to identify the implementation that is most amenable to crossbar acceleration. Similar to matrix multiplication, polynomial multiplication also benefits from various lower complexity algorithms [10]. Figure 6 quantifies CE and EE for these algorithms. We start with the standard $O(n^2)$ -complexity Schoolbook algorithm, designated *X-SB*, for multiplying 256-degree polynomials. Karatsuba's algorithm $(O(n^{1.58})$ -complexity) breaks down a 256-degree multiplication to 3 128-degree PolyMults, reducing the number of required 128×128 crossbars from 32 to 24. This proportionally decreases ADC and crossbar write energy, as depicted by *X*-

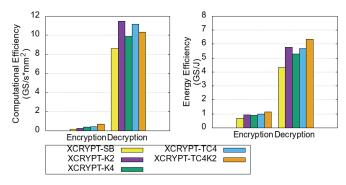


Fig. 6: CE and EE for SABER on memristor crossbars, evaluating various polynomial multiplication algorithms.

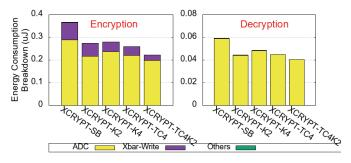


Fig. 7: Energy breakdown of XCRYPT, for various multiplication algorithms, for encryption and decryption.

K2 in Figure 7. Note that decryption doesn't require crossbar writes because of a constant secret \vec{s} , which is why almost all of the decryption energy in Figure 7 is contributed by the ADC. Encryption also has a lower CE than decryption as it requires more crossbars, has more input cycles, and requires a long initial crossbar programming step (90% of end-to-end encryption latency).

X-K4 further reduces the 3 128-degree multiplications to 9 64-degree PolyMults, which requires a smaller 64×64 crossbar. While X-K4 reduces the degree and the ADC samples per crossbar, it also increases the total number of PolyMults. Due to this, the total number of ADC samples, and the crossbar writes increase, which is why X-K4 results in lower improvements than X-K2 for decryption. Note that X-K4 maps to a smaller 64×64 crossbar, enabling a lower write energy contribution than X-K2, despite more crossbar writes.

ToomCook-4 ($O(n^{1.4})$ -complexity) reduces a 256-degree multiplication to 7 64-degree PolyMults. While ToomCook-4 is asymptotically faster than K2, it creates more polynomials that require increased ADC samples and crossbar requirements, which explains the worse behavior for *X*-*TC4*, relative to *X*-*K*2, for decryption. However, TC4 performs well during encryption as the benefits from a smaller crossbar (lower write latency and energy) outweigh the higher crossbar count requirements. Software implementations of SABER [36] use ToomCook-4 + Karatsuba-2 (labeled as *X*-*TC4K2* in the figures) to do 21 32-degree PolyMults, which performs best for encryption due to its small crossbar write latency/energy.

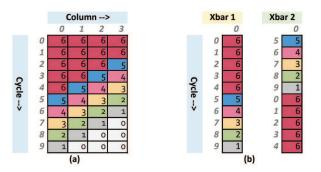


Fig. 8: (a) Number of bits that contribute to the final coefficient. (b) Reordering computations in crossbars to enable sharing of maximum precision ADCs.

For encryption, X-TC4K2 improves CE and EE over X-SB by $3.6 \times$ and $1.6 \times$, respectively. Lowering the degree beyond 128 does not result in higher efficiency for decryption where no writes happen. *Thus, the ideal SABER algorithm on a crossbar accelerator varies, and we choose X-K2 for decryption and X-TC4K2 for encryption, for the rest of the paper.*

E. Using Modulo to Reduce ADC Overheads

The X-K2 implementation of SABER on memristor crossbars is primarily constrained by ADC overhead. The ADC consumes 90% of the area, and 78% of the energy during encryption. Rest of the energy is attributed to crossbar writes. Similar ADC overheads are reported by previous studies for DNN applications as well [27], [77], [82]. In the 128×128 crossbar, with ISAAC's flip encoding scheme, a 6-bit precision ADC is required to convert the analog value to digital [27]. Since the computations are spread across cells in a row and across cycles, the 6-bit ADC results have to be aggregated after appropriate shifts. SABER's parameters define that the coefficients of the output polynomial must go through modulo 2^{10} or 2^{13} , which keeps the coefficients at 10 or 13 bits. Thus, given the modulo operation, not all bits from all 6bit ADC samples contribute to the final output. Unlike DNN computations, where most significant bits carry the most information, some most significant bits in our computations are ineffectual. For instance, all 6 bits from cycle 0's LSB column are needed as they add to the LSB 6 bits of the output coefficient. However, the output of cycle 9's LSB column are added to the same coefficient after shifting left 9 times, i.e., only the LSB of the sampled ADC value will contribute to the final 10-bit result. In Figure 8(a), we illustrate the number of relevant bits while doing decryption. Each coefficient of secret \vec{s} is 4 bits, which is stored across 4 cells in a row, with LSB stored in column 0. Therefore, the outputs of 4 columns have to be added after appropriate shifts. Furthermore, values across cycles are also shifted-and-added. This is shown in Algorithm 1. As seen from the figure, the number of bits and hence, the ADC precision varies depending upon the value of (cycle+column). For vector-vector multiplications, we require full precision (6 bits) only for (cycle+column) ≤ 4 .

Algorithm 1: Pseudo-code for polynomial multiplica	ı-
tion, per coefficient, using crossbar	

1	coeff =	Ô٠
1	coen =	0;

2 for(cycle=0; cycle<10; ++cycle)

3 for(column=0; column<4; ++column)

- 4 coeff += bitline_value[cycle][column] <</pre>(cycle+column);
- 5 coeff = (coeff) mod 2^{10}

We take advantage of this flexibility by reordering another crossbar's computations in such a manner that at any given cycle, at most 1 crossbar is producing an output with maximum precision of 6. This is illustrated in Figure 8(b), which depicts the column 0 output precision requirements for 2 crossbars. The computations for the second crossbar are reordered such that the 5th gets executed in the 0^{th} cycle. This staggering ensures that only one crossbar produces a 6-bit output in a given cycle. By sharing 2 ADCs, one 6-bit and the other 5-bit among the crossbars, we lower the ADC overheads relative to the baseline with two 6-bit ADCs. Each of the ADCs handles half the workload. This concept can be further applied to lower energy while slightly increasing area. The 5-bit ADC workload can be split across a 5-bit ADC and a 4-bit ADC. The 4-bit ADC handles nearly 90% of this split workload, thus saving energy. The area overhead of an extra ADC can be reduced by sharing the 5-bit ADC across 10 crossbars (since the 5-bit ADC is assigned a small fraction of the conversions). Since ADC overheads grow exponentially with its precision, this technique of leveraging shared, lower precision ADCs allows us to improve EE by $1.8 \times$ and CE by $1.5 \times$ over X-K2 in decryption, as seen in Figure 9. Since this technique doesn't reduce the number of crossbar writes, benefits in encryption are lower - $1.7 \times$ in EE and $1.08 \times$ in CE.

This highlights the importance of choosing modulo as power of 2, which leads to the above *ADCShare* technique and significant benefits for SABER. *Other FFT-based PQC* schemes, which have modulo over large primes, require computations of all the intermediate values before modulo is applied. [36], [97] have demonstrated benefits in modifying schemes to have power-of-2 modulo without affecting security; so the *ADCShare* technique will apply to a broad range of lattice-based PQC algorithms. The *ADCShare* technique does not apply to DNNs because dropping intermediate bits can impact the final result. SABER, on the other hand, reduces the output by performing modulo with 2^t, which means that any intermediate result that contributes to the $(t + 1)^{th}$ bit is unnecessary.

V. SHIFT-AND-ADD CROSSBARS (SACS)

PolyMult with crossbars generates many intermediate ADC readout values, that are later shifted-and-added to obtain the final output polynomial. For instance, each PolyMult in decryption generates 4 values per cycle, for 10 cycles, which are appropriately shifted-and-added to obtain one output coefficient value (Algorithm 1). Intermediate analog value readouts are expensive since they are done using ADCs. In

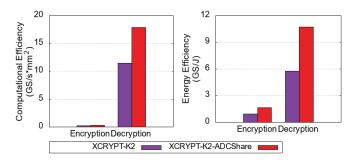


Fig. 9: Improvement by exploiting low precision computations and ADC sharing by reordering computations.

this section, we explore the possibility of performing the shiftand-add operation in analog to delay the ADC readout.

A. Existing In-analog Shift-and-Add Implementation

CASCADE [82] proposed in-analog shift-and-add of intermediate values by writing the output of a crossbar's columns to another crossbar called Buffer RRAM crossbar. In a given cycle, the column outputs are written in adjacent cells of a row of the Buffer crossbar, while values across cycles are written to different rows with appropriate shifts. With this mapping, a simple readout of the Buffer crossbar performs shift-andadd of all intermediate values. By performing shift-and-add in analog, CASCADE delays the ADC readout to a single final value. However, CASCADE assumes a lower RRAM cell write energy overhead than that reported in recent literature. While multiple write drivers allow parallel cell programming, the write latency is expected to be about 25 ns. RRAM cells also have 4 orders of magnitude higher write energy (0.1 pJ/cell/bit [88]) than read energy [88], [89], [99], [100]. We next discuss an alternative analog shift-and-add technique that is more efficient than CASCADE.

B. Write-Free In-Analog Shift-and-Add using SACs

We propose a novel technique to perform shift-and-add in analog. We introduce Shift-and-Add Crossbars (SACs) tiny single column crossbars whose cells are pre-programmed to hold successive powers of 2. The intuition behind SAC is that given an input vector, when passed through SAC, individual values are multiplied by cell values and aggregated. In practice, up to 6-bit precision RRAM cells have been demonstrated. Therefore, SACs, with highest multiplier factor of $1\ll 5$, can only add inputs with a maximum of 5 shifts. However, this can be overcome with hierarchical deployment of SACs.

We first start by using SACs within a cycle. Since the secret \vec{s} is written to 4 1-bit cells in a row, the output of 4 columns must be added with appropriate shifts, every cycle. In the baseline implementation, this addition happens in digital, after ADC readout. In our work, we propose using a single SAC to perform these shift-and-adds, as demonstrated in Figure 10. In order to feed a crossbar's output current to SAC's DAC, it must be first converted to a proportional voltage signal, which is usually done using TransImpedance Amplifiers (TIAs). We

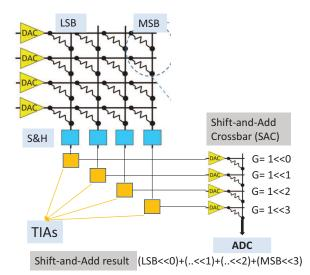


Fig. 10: Performing Shift-and-Add on outputs of 4 columns using Shift-and-Add Crossbars (SACs).

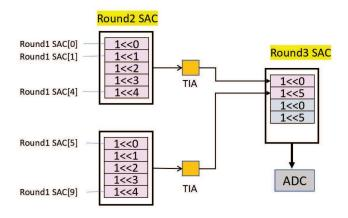


Fig. 11: Hierarchical-SAC: In-analog accumulation across all cycles for each output polynomial coefficient, for SAC-All.

use a fast (11 ns sense+transfer time) TIA circuit proposed by CASCADE [82]. Note that SAC's output is the shift-and-add result of 4 6-bit values, resulting in a 10-bit value. Therefore, a more expensive 10-bit precision ADC is required. However, by delaying ADC readout, it converts $4 \times$ fewer samples and allows more sharing within the crossbar. Moreover, as the cycles proceed, fewer bits from the accumulated value contribute to the final output coefficient, as described in Section IV-E. This enables flexibility to increase ADC sharing, as only a single 10-bit sample is generated across the whole dot product. On the other hand, in a non-SAC implementation, $4 \times$ 6-bit samples are generated during many cycles, as seen from Figure 8. The SAC significantly lowers the number of samples, increasing the effectiveness of the ADC sharing and smart scheduling described in Section IV-E. We refer to this design as SAC-Basic. SAC-Basic is a synergistic technique that exploits known analog circuits (like TIA), the flexibility offered by SABER's modulo operation, and resource sharing

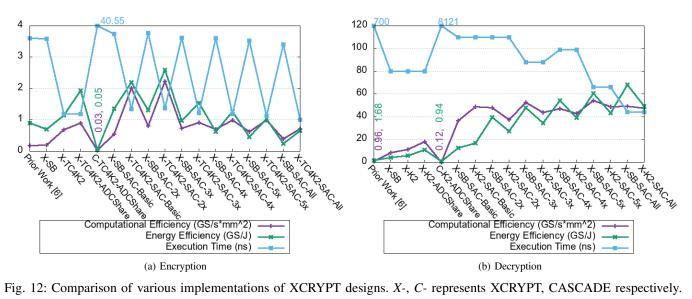


Fig. 12: Comparison of various implementations of XCRYPT designs. X-, C- represents XCRYPT, CASCADE respectively.

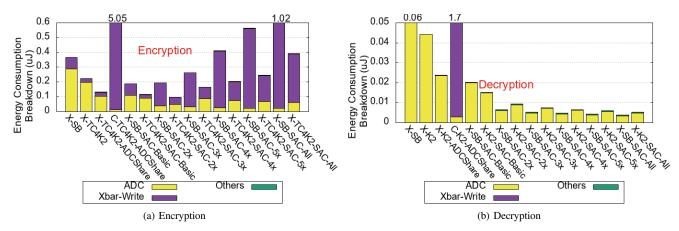


Fig. 13: Energy Breakdown of various XCRYPT designs. X-, C- represents XCRYPT, CASCADE respectively.

through smart scheduling on crossbars.

C. In-analog Accumulation Across Cycles

In the previous subsection, we showed how to accumulate column outputs within a cycle in analog, delaying the ADC readout. Since input values are also streamed 1-bit per cycle, ADC outputs across different cycles must also be shiftedand-added once in digital. Since our design does not write the cycle output to a crossbar (like CASCADE), it cannot readily accumulate across cycles. However, we can overcome this roadblock by doing multiple cycles in parallel.

Accumulate across cycles: SAC requires inputs to be fed simultaneously across different rows in order to shift-andadd them. Therefore, to add outputs from 2 cycles, their computations need to be done in parallel. This requires $2 \times$ compute/storage resources but reduces ADC samples by $2 \times$ a reasonable trade-off as ADC accounts for a majority of the energy/area.

We label the per-crossbar single-cycle SAC as *Round1-SAC*. Unlike SAC-Basic, Round1-SAC's outputs are redirected to another SAC using TIA. This SAC is shared across multiple crossbars that contribute to the same output coefficient, and is termed as Round2-SAC. This 2-cycle accumulated column value is finally read out with an ADC at the end of Round2-SAC. We term this design as SAC-2x - accumulating 2 cycles before readout. While SAC-2x reduces ADC overheads, it increases the number of crossbars that run in parallel, in turn increasing the overall crossbar write costs. Therefore, we perform a design space exploration evaluating this trade-off while increasing the number of cycles that are accumulated in-analog. At the extreme end, SAC-All performs in-analog accumulation of all columns over all cycles per output polynomial coefficient, similar to CASCADE, and hence generates only 1 ADC sample per output coefficient.

Hierarchical SACs: Since the RRAM cell has a max resolution of 6 bits, larger computations are performed hierarchically, thus extending to Round3 and Round4 SACs, as shown in Figure 11. Note that SAC techniques are applicable to other lattice-based PQC schemes and algorithms like HE as well.

D. Results

SAC-Basic Results: We compare our basic XCRYPT design with ADC Sharing techniques, CASCADE with similar techniques, and our novel design with SAC adding column values (SAC-Basic) within a cycle in Figure 12. Cycle time for the SAC design is determined by the TIA's sense+transfer time (=11ns). In a cycle, inputs are streamed to the first crossbar, sensed by TIA, and then sent as inputs to SAC. In the second cycle, TIA's outputs are streamed through SAC, producing the final value, which is sampled using ADC. Due to increase in the number of cycles and cycle time, end to end latency increases, relative to basic XCRYPT. However, by delaying ADC readout, SAC-Basic achieves $2.7 \times (2.4 \times$ for encryption) higher CE and $1.5 \times (1.1 \times)$ higher EE, over X-K2-ADCShare (X-TC4K2-ADCShare). On the other hand, CASCADE (C-K2-ADCShare) performs worse than the basic design, highlighting the overheads of performing crossbar writes every cycle. Other applications like DNNs can also benefit from the SAC design.

Parallel SAC results: We also compare various SAC-* designs in Figure 12. As we increase the parallelism to reduce ADC samples, the bottleneck shifts from ADCs to crossbar writes. We plot energy breakdown results in Figure 13. SAC designs offer a trade-off between ADC and crossbar write energy. From SAC-Basic to SAC-All, the bottleneck shifts from ADC (77% of total energy) to crossbar writes (83% of total energy). The benefits from fewer ADC samples cannot outweigh the energy overheads of more crossbar writes, which is why SAC-All's EE decreased by 66% from X-TC4K2-ADCShare, for encryption. Meanwhile, since decryption doesn't need to write to the crossbar (after being written once on boot), increasing the level of parallelism increases CE and EE.

We also observe that the use of these circuit techniques changes the software algorithm that is most amenable to acceleration, e.g., Schoolbook out-performs Karatsuba in some cases. Overall, the best decryption design (X-SB-SAC-All) yields $2.7 \times$ and $6.3 \times$ increase in CE and EE, respectively, over X-K2-ADCShare. For encryption, these improvements for X-*TC4K2-SAC-2x* are $2.5 \times$ and $1.3 \times$ over X-TC4K2-ADCShare. Results Summary: Overall, the best decryption design (X-SB-SAC-All) yields $4.5 \times$ and $6.3 \times$ increase in CE and EE, respectively, over X-K2-ADCShare. For encryption, these improvements for X-TC4K2-SAC-2x are $2.5 \times$ and $1.3 \times$ over X-TC4K2-ADCShare. Compared to state-of-the-art ASIC [19], XCRYPT shows $3-51 \times$ higher efficiencies with $2.6-16 \times$ speedup. A single tile can perform 0.7M/22.7M encryptions/decryptions per second with a $0.09/0.07 mm^2$ area budget. Looking at the broader KEM operations, Encaps can be performed in 1.3 us with an area budget of $0.08 mm^2$ and 0.16 uJ, while Decaps can be done within 1.3 us with 0.16 mm^2 area and 0.17 uJ energy.

VI. NOISE ANALYSIS

Due to non-ideal device behaviors and circuit issues, in-RRAM computations are vulnerable to errors [77], [92],

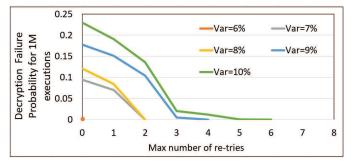


Fig. 14: Number of re-tries needed to achieve failure-free decryption for 1M SABER calls, varying Cell Variance.

[101]–[106]. However, we argue first that although the noise generated during PolyMults can affect the correctness of decryption, it **does not leak information** about the secret key. In the first step of SABER's decryption algorithm, instead of computing v as $\langle \vec{b}', \vec{s} \rangle$ (ignoring the rounding operation), v is actually set as $\langle \vec{b}', \vec{s} \rangle + e$, where e is the noise caused by the cell variation. Since the decryption fails, the sum of errors in the computation plus *e* exceeds the rounding parameter, where e accounts for the majority of the sum and is much larger than the norm of the secret key. Then, the noisy value $\langle \vec{b}', \vec{s} \rangle + e$ is "essentially independent" of the secret key \vec{s} . This is sometimes referred to as "noise flooding" [107] since the noise e "floods" the value related to the secret key and minimizes its effect. Under CPA-secure SABER, decryption based attacks are not applicable, as mentioned in SABER specs [108].

Many approaches use calibration signals [77], [92], [103], [104] or fault-aware mapping/encoding [101], [102], or a combination of the two [105], [106], mostly for machine learning applications. Hu et al. [92] have demonstrated the use of TIA for simple linear calibration in order to achieve low noise in practical deployment. We simulate our SAC-All design, with cell variance ranging up to 10%, and plot the failure probability for 1 million executions of SABER's publickey algorithms in Figure 14. Cell variance is the variance of the distribution function that introduces non-ideality to the output. Specifically, a 5% cell variance means that its output would be within 5% range of the ideal cell output current. Our crossbar error is modeled at the level of every single multiplyaccumulate operation (individual RRAM cell) as we sample from a probability distribution function for variation. The noise in the TIA circuit is conservatively assumed to be 2%. We have modeled non-idealities occurring from cell programming and variation for the SAC circuitry, with a constant cell variation, which might not hold true when a large current passes through the device [103]. However, unlike the conventional Shift-and-Add where the errors can be amplified due to bit-shifts in digital, the errors accumulated in SAC are over current and would only reflect during ADC readout. Which is why readout, by converting a range of currents to digital values, results in lower error than conventional shift-and-add. Single cell failures can affect the scheme's failure probability. However,

such issues can be easily identified and remapped [101], [102].

To detect failed decryption, data is accompanied by its CRC [109]. Upon failure, we re-try that computation. In Figure 14, we show the decryption failure probability as a function of the cell variance and the maximum number of allowed re-tries. As observed from the graph, our accelerator achieves failure-free decryption with cell variance of 5-6%. Beyond that, variation in cells triggers the bitline current to jump over an interval, resulting in incorrect coefficients and hence, failed decryption with up to 0.23 probability. With a few re-tries, these errors can also be corrected. In practice, 5% cell variance is reasonable [77], [104], [110], [111], and can be further lowered with recent calibration techniques. Furthermore, with state-of-the-art fabrication that has higher device yield, lower wire resistance, and that operates at lower conductances, the noise impact can further reduce.

VII. CONCLUSION

This work evaluates the use of memristor crossbars for accelerating lattice-based post quantum cryptography (PQC). We show that even a simple implementation of SABER, a front-runner PQC candidate for NIST Round-3, performs faster than existing hardware proposals for SABER. By exploiting SABER's algorithmic properties, e.g., its power-of-2 modulo operations, we can further boost the accelerator's efficiency. We identify polynomial multiplication as the key operation in lattice-based schemes, and show that crossbarbased designs might not benefit from some of the existing software techniques for multiplication. We propose SABERspecific variable precision ADCs, which, along with computation reordering, allows high levels of ADC sharing. To further reduce ADC overheads, we propose simple analog Shift-and-Add techniques. Overall, our proposed accelerator achieves $12-51 \times / 3-40 \times$ higher computational/energy efficiency than state-of-the-art ASIC. Finally, we modify SABER's NIST submission code to simulate noisy crossbars, and present a noise analysis for XCRYPT design points.

REFERENCES

- [1] IBM. Quantum Computing at IBM, 2020 (accessed). https://www.ibm. com/quantum-computing/learn/what-is-ibm-q.
- [2] Jeremy Hsu. CES 2018: Intel's 49-Qubit Chip Shoots for Quantum Supremacy. IEEE Spectrum Tech Talk, pages 1-6, 2018.
- [3] Julian Kelly. A Preview of Bristlecone, Google's New Ouantum Processor. Google Research Blog, 5, 2018.
- [4] B Wang. IonQ Has the Most Powerful Quantum Computers Trapped Ion Qubits and 160 Stored with 79 https://www.nextbigfuture.com/2018/12/ Oubits. 2018. ionq-has-the-most-powerful-quantum-computers-with-79-trapped-ion-qubit@ahdWhftfeted affected html.
- [5] Daniel J Bernstein and Tanja Lange. Post-Quantum Cryptography. Nature, 549(7671):188-194, 2017.
- Wolchover. [6] N. А Tricky Path to Quantum-Safe Encryption, 2015. https://www.quantamagazine.org/ quantum-secure-cryptography-crosses-red-line-20150908/.
- [7] Peter W Shor. Polynomial-Time Algorithms for Prime Factorization and Discrete Logarithms on a Quantum Computer. SIAM review, 41(2):303-332, 1999.
- [8] Lov K Grover. Quantum Mechanics Helps in Searching for a Needle in a Haystack. Physical review letters, 79(2), 1997.

- [9] Gorjan Alagic, Jacob Alperin-Sheriff, Daniel Apon, David Cooper, Quynh Dang, Yi-Kai Liu, Carl Miller, Dustin Moody, Rene Peralta, et al. Status Report on the First Round of the NIST Post-Quantum Cryptography Standardization Process. US Department of Commerce, National Institute of Standards and Technology, 2019.
- [10] H. Nejatollahi, N. Dutt, S. Ray, F. Regazzoni, I. Banerjee, and R. Cammarota. Post-Quantum Lattice-Based Cryptography Implementations: A Survey. ACM Computing Surveys, Vol. 51, No. 6, 2019.
- [11] Towards Post-Quantum Cryptography in TLS. https://blog.cloudflare. com/towards-post-quantum-cryptography-in-tls/. Accessed: 2021-08-13.
- [12] Oded Regev. On Lattices, Learning with Errors, Random Linear Codes, and Cryptography. Journal of the ACM (JACM), 2009.
- [13] Kanad Basu, Deepraj Soni, Mohammed Nabeel, and Ramesh Karri. NIST Post-Quantum Cryptography - A Hardware Evaluation Study. IACR Cryptol. ePrint Arch., 2019, 2019.
- [14] J. Howe, C. Moore, M. O'Neill, F. Regazzoni, T. Guneysu, and K. Beeden. Lattice-based Encryption Over Standard Lattices in Hardware. In Proceedings of DAC, 2016.
- [15] R. Agrawal, L. Bu, A. Ehret, and M. Kinsy. Open-Source FPGA Implementation of Post-Quantum Cryptographic Hardware Primitives. In Proceedings of FPL, 2019.
- [16] Hamid Nejatollahi, Nikil D Dutt, Indranil Banerjee, and Rosario Cammarota. Domain-Specific Accelerators for Ideal Lattice-based Public Key Protocols. IACR Cryptol. ePrint Arch., 2018.
- [17] Wai-Kong Lee, Hwajeong Seo, Seong Oun Hwang, Angshuman Karmakar, Jose Maria Bermudo Mera, and Ramachandra Achar. DPCrypto: Acceleration of Post-quantum Cryptographic Algorithms using Dot-Product Instruction on GPUs. Cryptology ePrint Archive, 2021.
- [18] Malik Imran, Felipe Almeida, Jaan Raik, Andrea Basso, Sujoy Sinha Roy, and Samuel Pagliarini. Design Space Exploration of SABER in 65nm ASIC. In Proceedings of the 5th Workshop on Attacks and Solutions in Hardware Security, 2021.
- [19] Yihong Zhu, Min Zhu, Bohan Yang, Wenping Zhu, Chenchen Deng, Chen Chen, Shaojun Wei, and Leibo Liu. Lwrpro: An energy-efficient configurable crypto-processor for module-lwr. IEEE Transactions on Circuits and Systems I: Regular Papers, 2021.
- [20] Archisman Ghosh, JMB Mera, Angshuman Karmakar, Debayan Das, Santosh Ghosh, Ingrid Verbauwhede, and Shreyas Sen. A 334uW 0.158 mm² Saber Learning with Rounding based Post-Quantum Crypto Accelerator. arXiv preprint arXiv:2201.07375, 2022.
- [21] Ciaran Mclvor, Maire McLoone, and John V McCanny. Fast Montgomery modular multiplication and RSA cryptographic processor architectures. In The Thrity-Seventh Asilomar Conference on Signals, Systems & Computers, 2003.
- [22] Soram Ranbir Singh, Ajoy Kumar Khan, and Soram Rakesh Singh. Performance evaluation of RSA and elliptic curve cryptography. In International Conference on Contemporary Computing and Informatics (IC3I), 2016.
- [23] Integrated Cryptographic and Compression Accelerators Platforms. on Intel Architecture https://www.intel.com/ content/dam/www/public/us/en/documents/solution-briefs/ integrated-cryptographic-compression-accelerators-brief.pdf. Accessed: 2021-08-13.
- [24] Leonardo ADS Ribeiro, José Paulo da Silva Lima, Ruy JGB de Queiroz, Amirton Bezerra, Jonysberg P Chagas, Fabio QB da Silva, Andre LM Santos, José Roberto, and Ribeiro Junior. Saber Post-Quantum Key Encapsulation Mechanism (KEM): Evaluating Performance in Mobile Devices and Suggesting Some Improvements.
- [25] Ronald L Rivest, Adi Shamir, and Leonard Adleman. A Method for Obtaining Digital Signatures and Public-Key Cryptosystems. Communications of the ACM, 21(2):120-126, 1978.

IEEE transactions on Information Theory, 22(6):644-654, 1976.

- [27] A. Shafiee, A. Nag, N. Muralimanohar, R. Balasubramonian, J. Strachan, M. Hu, R.S. Williams, and V. Srikumar. ISAAC: A Convolutional Neural Network Accelerator with In-Situ Analog Arithmetic in Crossbars. In Proceedings of ISCA, 2016.
- [28] Ping Chi, Shuangchen Li, Ziyang Qi, Peng Gu, Cong Xu, Tao Zhang, Jishen Zhao, Yongpan Liu, Yu Wang, and Yuan Xie. PRIME: A Novel Processing-In-Memory Architecture for Neural Network Computation in ReRAM-based Main Memory. In Proceedings of ISCA-43, 2016.
- [29] Oded Goldreich, Daniele Micciancio, Shmuel Safra, and J-P Seifert. Approximating Shortest Lattice Vectors is not Harder than Approximat-

ing Closest Lattice Vectors. *Information Processing Letters*, 71(2):55–61, 1999.

- [30] C. Gentry. A Fully Homomorphic Encryption Scheme. PhD thesis, Stanford University, 2009.
- [31] Vadim Lyubashevsky, Chris Peikert, and Oded Regev. On Ideal Lattices and Learning with Errors Over Rings. In Annual International Conference on the Theory and Applications of Cryptographic Techniques, pages 1–23, 2010.
- [32] Yara Elias, Kristin E Lauter, Ekin Ozman, and Katherine E Stange. Provably weak instances of Ring-LWE. In Annual Cryptology Conference, 2015.
- [33] Wouter Castryck, Ilia Iliashenko, and Frederik Vercauteren. Provably weak instances of Ring-LWE revisited. In Annual International Conference on the Theory and Applications of Cryptographic Techniques, 2016.
- [34] Joppe Bos, Léo Ducas, Eike Kiltz, Tancrède Lepoint, Vadim Lyubashevsky, John M Schanck, Peter Schwabe, Gregor Seiler, and Damien Stehlé. CRYSTALS-Kyber: a CCA-secure module-lattice-based KEM. In *IEEE EuroS&P*, 2018.
- [35] Joël Alwen, Stephan Krenn, Krzysztof Pietrzak, and Daniel Wichs. Learning with rounding, revisited. In *Annual Cryptology Conference*, 2013.
- [36] Jan-Pieter D'Anvers, Angshuman Karmakar, Sujoy Sinha Roy, and Frederik Vercauteren. Saber: Module-LWR Based Key Exchange, CPA-Secure Encryption and CCA-Secure KEM. In *International Conference* on Cryptology in Africa, 2018.
- [37] Morris J Dworkin. SHA-3 standard: Permutation-based hash and extendable-output functions. 2015.
- [38] Matthias J Kannwischer, Joost Rijneveld, Peter Schwabe, and Ko Stoffelen. pqm4: Testing and Benchmarking NIST PQC on ARM Cortex-M4. 2019.
- [39] Stephen A Cook and Stål O Aanderaa. On the minimum computation time of functions. *Transactions of the American Mathematical Society*, 1969.
- [40] Viet B Dang, Farnoud Farahmand, Michal Andrzejczak, and Kris Gaj. Implementing and benchmarking three lattice-based post-quantum cryptography algorithms using software/hardware codesign. In 2019 International Conference on Field-Programmable Technology (ICFPT), 2019.
- [41] Sujoy Sinha Roy and Andrea Basso. High-speed Instruction-set Coprocessor for Lattice-based Key Encapsulation Mechanism: Saber in Hardware. *IACR Transactions on Cryptographic Hardware and Embedded Systems*, 2020.
- [42] Jose Maria Bermudo Mera, Furkan Turan, Angshuman Karmakar, Sujoy Sinha Roy, and Ingrid Verbauwhede. Compact domain-specific co-processor for accelerating module lattice-based key encapsulation mechanism. *IACR Cryptol. ePrint Arch.*, 2020.
- [43] Utsav Banerjee, Tenzin S Ukyab, and Anantha P Chandrakasan. Sapphire: A configurable crypto-processor for post-quantum lattice-based protocols. arXiv preprint arXiv:1910.07557, 2019.
- [44] James Howe, Tobias Oder, Markus Krausz, and Tim Güneysu. Standard lattice-based key encapsulation on embedded devices. *IACR Transactions on Cryptographic Hardware and Embedded Systems*, 2018.
- [45] Keccak Team. Keccak in VHDL: High-speed core, 2019.
- [46] Jeffrey Hoffstein, Jill Pipher, and Joseph H Silverman. NTRU: A ringbased public key cryptosystem. In *International Algorithmic Number Theory Symposium*, 1998.
- [47] Norman Göttert, Thomas Feller, Michael Schneider, Johannes Buchmann, and Sorin Huss. On the design of hardware building blocks for modern lattice-based encryption schemes. In *International Workshop* on Cryptographic Hardware and Embedded Systems, 2012.
- [48] Thomas Pöppelmann and Tim Güneysu. Towards efficient arithmetic for lattice-based cryptography on reconfigurable hardware. In *International Conference on Cryptology and Information Security in Latin America*, 2012.
- [49] Thomas Pöppelmann and Tim Güneysu. Towards practical lattice-based public-key encryption on reconfigurable hardware. In *International Conference on Selected Areas in Cryptography*, 2013.
- [50] Aydin Aysu, Cameron Patterson, and Patrick Schaumont. Low-cost and area-efficient fpga implementations of lattice-based cryptography. In 2013 IEEE international symposium on hardware-oriented security and trust (HOST), 2013.
- [51] Sujoy Sinha Roy, Frederik Vercauteren, Nele Mentens, Donald Donglong Chen, and Ingrid Verbauwhede. Compact ring-lwe cryptopro-

cessor. In International Workshop on Cryptographic Hardware and Embedded Systems, 2014.

- [52] David Bruce Cousins, John Golusky, Kurt Rohloff, and Daniel Sumorok. An fpga co-processor implementation of homomorphic encryption. In 2014 IEEE High Performance Extreme Computing Conference (HPEC), 2014.
- [53] Wei Wang, Zhilu Chen, and Xinming Huang. Accelerating leveled fully homomorphic encryption using gpu. In 2014 IEEE International Symposium on Circuits and Systems (ISCAS), 2014.
- [54] Wei Wang, Yin Hu, Lianmu Chen, Xinming Huang, and Berk Sunar. Exploring the feasibility of fully homomorphic encryption. *IEEE Transactions on Computers*, 2013.
- [55] Chaohui Du and Guoqiang Bai. A family of scalable polynomial multiplier architectures for lattice-based cryptography. In 2015 IEEE Trustcom/BigDataSE/ISPA, 2015.
- [56] Tamas Györfi, Octavian Cret, and Zalan Borsos. Implementing modular ffts in fpgas–a basic block for lattice-based cryptography. In 2013 Euromicro Conference on Digital System Design, 2013.
- [57] Chaohui Du and Guoqiang Bai. Towards efficient polynomial multiplication for lattice-based cryptography. In 2016 IEEE International Symposium on Circuits and Systems (ISCAS), 2016.
- [58] Chaohui Du and Guoqiang Bai. Efficient polynomial multiplier architecture for ring-lwe based public key cryptosystems. In 2016 IEEE International Symposium on Circuits and Systems (ISCAS), 2016.
- [59] Hamid Nejatollahi, Rosario Cammarota, and Nikil Dutt. Flexible ntt accelerators for rlwe lattice-based cryptography. In 2019 IEEE 37th International Conference on Computer Design (ICCD), 2019.
- [60] Hamid Nejatollahi, Sina Shahhosseini, Rosario Cammarota, and Nikil Dutt. Exploring energy efficient quantum-resistant signal processing using array processors. In ICASSP 2020-2020 IEEE International Conference on Acoustics, Speech and Signal Processing (ICASSP), 2020.
- [61] Farnoud Farahmand, Viet Ba Dang, Michal Andrzejczak, and Kris Gaj. Implementing and benchmarking seven round 2 lattice-based key encapsulation mechanisms using a software/hardware codesign approach. In Proceedings of the Second PQC Standardization Conference, 2019.
- [62] Andrea Basso and Sujoy Sinha Roy. Optimized Polynomial Multiplier Architectures for Post-Quantum KEM Saber.
- [63] Jose Maria Bermudo Mera, Angshuman Karmakar, and Ingrid Verbauwhede. Time-memory trade-off in Toom-Cook multiplication: an application to module-lattice based cryptography. *IACR Transactions* on Cryptographic Hardware and Embedded Systems, 2020.
- [64] Léo Ducas, Tancrede Lepoint, Vadim Lyubashevsky, Peter Schwabe, Gregor Seiler, and Damien Stehlé. CRYSTALS-dilithium: Digital signatures from module lattices. 2018.
- [65] J. Fan and F. Vercauteren. Somewhat Practical Fully Homomorphic Encryption. In Cryptology ePrint Archive Report 2012/144, 2012.
- [66] Zvika Brakerski. Fully homomorphic encryption without modulus switching from classical GapSVP. In Annual Cryptology Conference, 2012.
- [67] CryptoExperts. FV-NFLlib, 2016. https://github.com/CryptoExperts/ FV-NFLlib/.
- [68] Microsoft Research. Simple Encrypted Arithmetic Library (SEAL), 2016. https://github.com/microsoft/SEAL/.
- [69] Craig Gentry, Amit Sahai, and Brent Waters. Homomorphic encryption from learning with errors: Conceptually-simpler, asymptotically-faster, attribute-based. In Annual Cryptology Conference, 2013.
- [70] Jung Hee Cheon, Andrey Kim, Miran Kim, and Yongsoo Song. Homomorphic encryption for arithmetic of approximate numbers. In International Conference on the Theory and Application of Cryptology and Information Security, 2017.
- [71] Ilaria Chillotti, Nicolas Gama, Mariya Georgieva, and Malika Izabachène. TFHE: fast fully homomorphic encryption over the torus. *Journal of Cryptology*, 2020.
- [72] B. Reagen, W.-S. Choi, Y. Ko, V.T. Lee, H.-H.S. Lee, G.-Y. Wei, and D. Brooks. Cheetah: Optimizing and Accelerating Homomorphic Encryption for Private Inference. In 27th International Conference on High Performance Computer Architecture (HPCA), 2021.
- [73] G. W. Burr, M. J. Breitwisch, M. Franceschini, D. Garetto, K. Gopalakrishnan, B. Jackson, B. Kurdi, C. Lam, L. A. Lastras, A. Padilla, B. Rajendran, S. Raoux, and R. S. Shenoy. Phase Change Memory Technology, 2010. http://arxiv.org/abs/1001.1164v1.
- [74] Pascal O Vontobel, Warren Robinett, Philip J Kuekes, Duncan R Stewart, Joseph Straznicky, and R Stanley Williams. Writing to and

Reading from a Nano-Scale Crossbar Memory based on Memristors. *Nanotechnology*, 20, 2009.

- [75] B. Lee, E. Ipek, O. Mutlu, and D. Burger. Architecting Phase Change Memory as a Scalable DRAM Alternative. In *Proceedings of ISCA*, 2009.
- [76] Joseph Izraelevitz, Jian Yang, Lu Zhang, Juno Kim, Xiao Liu, Amirsaman Memaripour, Yun Joon Soh, Zixuan Wang, Yi Xu, Subramanya R Dulloor, et al. Basic Performance Measurements of the Intel Optane DC Persistent Memory Module. arXiv preprint arXiv:1903.05714, 2019.
- [77] Miao Hu, John Paul Strachan, Zhiyong Li, Emmanuelle Merced Grafals, Noraica Davila, Catherine Graves, Sity Lam, Ning Ge, R. Stanley Williams, and Jianhua Yang. Dot-Product Engine for Neuromorphic Computing: Programming 1T1M Crossbar to Accelerate Matrix-Vector Multiplication. In *Proceedings of DAC-53*, 2016.
- [78] S. Kvatinsky, D. Belousov, S. Liman, G. Satat, N. Wald, E.G. Friedman, A. Kolodny, and U.C. Weiser. MAGIC - Memristor-Aided Logic. *IEEE Transactions on Circuits and Systems II: Express Briefs*, 61(11), 2014.
- [79] Linghao Song, Xuehai Qian, Hai Li, and Chen Yiran. PipeLayer: A Pipelined ReRAM-Based Accelerator for Deep Learning. In *Proceed*ings of HPCA, 2017.
- [80] H. Nejatollahi, S. Gupta, M. Imani, T.S. Rosing, R. Cammarota, and N. Dutt. CryptoPIM: In-Memory Acceleration for Lattice-based Cryptographic Hardware. In *Proceedings of DAC*, 2020.
- [81] B. Feinberg, S. Wang, and E. Ipek. Making Memristive Neural Network Accelerators Reliable. In *Proceedings of HPCA*, 2018.
- [82] Teyuh Chou, Wei Tang, Jacob Botimer, and Zhengya Zhang. Cascade: Connecting RRAMs to Extend Analog Dataflow in an End-to-End In-Memory Processing Paradigm. In *Proceedings of the 52nd Annual IEEE/ACM International Symposium on Microarchitecture*, pages 114– 125, 2019.
- [83] S. Narayanan, A. Shafiee, and R. Balasubramonian. INXS: Bridging the Throughput and Energy Gap for Spiking Neural Networks. In *Proceedings of IJCNN*, 2017.
- [84] D. Fick. Analog Computation in Flash Memory for Datacenter-Scale AI Inference in a Small Chip, 2018. Presentation at Hot Chips, https:// www.mythic-ai.com/mythic-hot-chips-2018/.
- [85] Crossbar Inc. Crossbar ReRAM: Rethinking Simplicity, 2020 (accessed). https://www.crossbar-inc.com/technology/reram-overview/.
- [86] Memryx. Memryx Argo, 2020 (accessed). https://www.memryx.com/ home.
- [87] Syntiant. Always-On Voice Powered by Custom AI Silicon, 2020 (accessed). https://www.syntiant.com/.
- [88] Furqan Zahoor, Tun Zainal Azni Zulkifli, and Farooq Ahmad Khanday. Resistive random access memory (RRAM): an overview of materials, switching mechanism, performance, multilevel cell (MLC) storage, modeling, and applications. *Nanoscale research letters*, 2020.
- [89] Zongjie Shen, Chun Zhao, Yanfei Qi, Wangying Xu, Yina Liu, Ivona Z Mitrovic, Li Yang, and Cezhou Zhao. Advances of RRAM Devices: Resistive Switching Mechanisms, Materials and Bionic Synaptic Application. *Nanomaterials*, 2020.
- [90] A. Nag, R. Balasubramonian, V. Srikumar, R. Walker, A. Shafiee, J. Strachan, and N. Muralimanohar. Newton: Gravitating Towards the Physical Limits of Crossbar Acceleration. *IEEE Micro Special Issue* on Memristor-Based Computing, 2018.
- [91] X. Dong et al. NVSim: A Circuit-Level Performance, Energy, and Area Model for Emerging Nonvolatile Memory. Technical report, 2012.
- [92] Miao Hu, Catherine E Graves, Can Li, Yunning Li, Ning Ge, Eric Montgomery, Noraica Davila, Hao Jiang, R Stanley Williams, J Joshua Yang, et al. Memristor-based analog computation and neural network classification with a dot product engine. *Advanced Materials*, 2018.
- [93] Yu Ji, Youyang Zhang, Xinfeng Xie, Shuangchen Li, Peiqi Wang, Xing Hu, Youhui Zhang, and Yuan Xie. FPSA: A full system stack solution for reconfigurable reram-based nn accelerator architecture. In Proceedings of the Twenty-Fourth International Conference on Architectural Support for Programming Languages and Operating Systems, 2019.
- [94] K.D. Choo, J. Bell, and M.P. Flynn. Area-Efficient 1GS/s 6b SAR ADC with Charge-Injection-Cell-Based DAC. In *Proceedings of ISSCC*, 2016.
- [95] Chi-Ming Marvin Chung, Vincent Hwang, Matthias J Kannwischer, Gregor Seiler, Cheng-Jhih Shih, and Bo-Yin Yang. NTT Multiplication for NTT-unfriendly Rings. *IACR Transactions on Cryptographic Hardware and Embedded Systems*, 2021.

- [96] Viet Ba Dang, Kamyar Mohajerani, and Kris Gaj. High-Speed Hardware Architectures and Fair FPGA Benchmarking of CRYSTALS-Kyber, NTRU, and Saber.
- [97] Dayane Reis, Jonathan Takeshita, Taeho Jung, Michael Niemier, and Xiaobo Sharon Hu. Computing-in-Memory for Performance and Energy-Efficient Homomorphic Encryption. *IEEE Transactions on Very Large Scale Integration (VLSI) Systems*, 2020.
- [98] S. Aga, S. Jeloka, A. Subramaniyan, S. Narayanasamy, D. Blaauw, and R. Das. Compute Caches. In *Proceedings of HPCA*, 2017.
- [99] Wei-Hao Chen, Kai-Xiang Li, Wei-Yu Lin, Kuo-Hsiang Hsu, Pin-Yi Li, Cheng-Han Yang, Cheng-Xin Xue, En-Yu Yang, Yen-Kai Chen, Yun-Sheng Chang, et al. A 65nm 1Mb nonvolatile computing-inmemory ReRAM macro with sub-16ns multiply-and-accumulate for binary DNN AI edge processors. In 2018 IEEE International Solid-State Circuits Conference-(ISSCC), 2018.
- [100] Basma Hajri, Hassen Aziza, Mohammad M Mansour, and Ali Chehab. RRAM device models: A comparative analysis with experimental validation. *IEEE Access*, 2019.
- [101] Injune Yeo, Myonglae Chu, Sang-Gyun Gi, Hyunsang Hwang, and Byung-Geun Lee. Stuck-at-fault tolerant schemes for memristor crossbar array-based neural networks. *IEEE Transactions on Electron Devices*, 2019.
- [102] Ching-Yi Chen, Hsiu-Chuan Shih, Cheng-Wen Wu, Chih-He Lin, Pi-Feng Chiu, Shyh-Shyuan Sheu, and Frederick T Chen. RRAM defect modeling and failure analysis based on march test and a novel squeezesearch scheme. *IEEE Transactions on Computers*, 2014.
- [103] Indranil Chakraborty, Mustafa Fayez Ali, Dong Eun Kim, Aayush Ankit, and Kaushik Roy. GENIEx: A generalized approach to emulating non-ideality in memristive xbars using neural networks. In 2020 57th ACM/IEEE Design Automation Conference (DAC), 2020.
- [104] Beiye Liu, Miao Hu, Hai Li, Zhi-Hong Mao, Yiran Chen, Tingwen Huang, and Wei Zhang. Digital-assisted noise-eliminating training for memristor crossbar-based analog neuromorphic computing engine. In 2013 50th ACM/EDAC/IEEE Design Automation Conference (DAC), 2013.
- [105] Gouranga Charan, Jubin Hazra, Karsten Beckmann, Xiaocong Du, Gokul Krishnan, Rajiv V Joshi, Nathaniel C Cady, and Yu Cao. Accurate inference with inaccurate RRAM devices: statistical data, model transfer, and on-line adaptation. In 2020 57th ACM/IEEE Design Automation Conference (DAC), 2020.
- [106] Shubham Jain and Anand Raghunathan. CxDNN: Hardware-software compensation methods for deep neural networks on resistive crossbar systems. ACM Transactions on Embedded Computing Systems (TECS), 2019.
- [107] Shafi Goldwasser, Yael Tauman Kalai, Chris Peikert, and Vinod Vaikuntanathan. Robustness of the learning with errors assumption. 2010.
- [108] SABER: Mod-LWR based KEM (Round 3 Submission). https://www. esat.kuleuven.be/cosic/pqcrypto/saber/files/saberspecround3.pdf/.
- [109] William Wesley Peterson and Daniel T Brown. Cyclic codes for error detection. *Proceedings of the IRE*, 1961.
- [110] Lixue Xia, Boxun Li, Tianqi Tang, Peng Gu, Pai-Yu Chen, Shimeng Yu, Yu Cao, Yu Wang, Yuan Xie, and Huazhong Yang. MNSIM: Simulation platform for memristor-based neuromorphic computing system. *IEEE Transactions on Computer-Aided Design of Integrated Circuits and Systems*, 2017.
- [111] Shinhyun Choi, Yuchao Yang, and Wei Lu. Random telegraph noise and resistance switching analysis of oxide based resistive memory. *Nanoscale*, 2014.