# A Human Word Association based model for topic detection in social networks

Mehrdad Ranjbar-Khadivi<sup>1</sup>, Shahin Akbarpour<sup>1\*</sup>, Mohammad-Reza Feizi-Derakhshi<sup>2\*</sup> and Babak Anari<sup>1</sup>

<sup>1</sup>Department of Computer Engineering, Shabestar Branch, Islamic Azad University, Shabestar, East Azerbaijan, Iran. <sup>2</sup>Computerized Intelligence Systems Laboratory, Department of Computer Engineering, University of Tabriz, 29 Bahman Blvd., Tabriz, East Azerbaijan, Iran.

\*Corresponding author(s). E-mail(s): akbarpour@iaushab.ac.ir; mfeizi@tabrizu.ac.ir;

Contributing authors: mehrdad.khadivi@iaushab.ac.ir; anari@iaushab.ac.ir;

#### Abstract

With the widespread use of social networks, detecting the topics discussed in these networks has become a significant challenge. The current works are mainly based on frequent pattern mining or semantic relations, and the language structure is not considered. The meaning of language structural methods is to discover the relationship between words and how humans understand them. Therefore, this paper uses the Concept of the Imitation of the Mental Ability of Word Association to propose a topic detection framework in social networks. This framework is based on the Human Word Association method. A special extraction algorithm has also been designed for this purpose. The performance of this method is evaluated on the FA-CUP dataset. It is a benchmark dataset in the field of topic detection. The results show that the proposed method is a good improvement compared to other methods, based on the Topic-recall and the keyword F1 measure. Also, most of the previous works in the field of topic detection are limited to the English language, and the Persian language, especially microblogs written in this language, is considered a low-resource language. Therefore, a data set of Telegram posts in the Farsi language has been collected. Applying the proposed method to this dataset also shows that this method works better than other topic detection methods.

# 1 Introduction

Social networks can be considered as a kind of complex network [1]. Social media content analysis can help understand public events and people's opinions, concerns, and expectations[2]. Identifying and investigating trending topics is an effective way to understand the nature of emerging topics genuinely. Valuable information can be obtained by examining and analyzing the rich and continuous flow of content within these media. Social media differ from other forms of media; for instance, their content is usually short and unstructured.

Among the various methods proposed for identifying topics in social networks, feature-based topic detection methods consider a topic as a group of words that occur simultaneously and consecutively. These methods employ different approaches to identifying these keywords. For example, frequent pattern mining (FPM) has been utilized to identify topics on Twitter. The aim of FPM in topic detection is to find patterns of words that repeatedly occur in a set of documents[3]. The existing methods are limited in some aspects. FPM methods cannot track the order of items as they are applied to transactions and itemsets. Newer methods consider semantic relations. The problem seems to be not paying attention to the structure of language and linguistics.

Topic detection is one of the natural language processing(NLP) methods. So it is better to pay more attention to the structure of the language. The meaning of language structure is how humans understand them. In this paper, linguistic methods have been employed to extract these frequent patterns. A promising way to enhance these methods is to discover the association between keywords. To understand the human ability to identify word associations, preliminary work in the field of human word association has been conducted by Klahold et al. in [4, 5]. Based on the results of case studies, this paper utilizes the concept of "imitating the mental ability of word association". Klahold et al. have performed topic extraction on long and structured texts, while this article uses this method on microblogs. For this purpose, a model based on human understanding of word association, named Human Word Association (HWA), has been proposed.

Another basic problem is the generation of repetitive topics with the same meaning. This problem can also be solved by using the language structure. For this purpose, in this article, a special extraction algorithm is designed, which is solved with the help of embedding and clustering methods. The main contributions of this work include:

• Using the HWA method for topic detection in social networks

- proposing a new pattern extraction algorithm using AGF to improve the problem of producing repetitive synonym patterns
- proposing a new keyword rating formula based on word score and utility
- Use this framework for the Persian language

The structure of this paper is as follows: Section 2 reviews related works in this field. Section 3 presents the concept of human understanding of word association. The details of the proposed model are presented in Section 4. Section 5 provides an overview of the dataset, evaluation criteria, and experimental results. Finally, the paper is concluded in Section 6.

## 2 Related Works

The original idea of topic detection and tracking was initiated in 1996 by the Defense Advanced Research Projects Agency (DARPA) for the Broadcast News Understanding program [6]. This idea has been developed over the years using different techniques. Different approaches for Topic detection in text data streams, such as online social networks, differ in how they group and analyze the data based on the semantics or the distributions of the text. This practice is divided into two categories: document pivot and feature pivot [7, 8]. With the advent of social networks, monitoring and analyzing this rich and continuous flow of user-generated content can yield valuable and unprecedented information unavailable in traditional media. This field is well-studied, and good review articles have been written [9–12].

The document-pivot approach is a topic detection technique that uses clustering documents based on similarity. For this purpose, a semantic distance between documents is needed [13]. For example, a document-pivot method might group tweets with similar meanings and assign them a topic. Document-pivot methods usually recognize bursty <sup>1</sup> states based on clustered topics [14]. This technique was developed based on First Story Detection (FSD) research. Document-pivot methods can better capture the semantics of the documents, but they may suffer from high computational complexity and noise.

The feature-pivot approach performs document clustering based on features. study the distributions of words and discover events by grouping words [13]. For example, a feature-pivot method might identify keywords with a sudden increase in frequency or co-occurrence and use them to represent a topic. Feature-pivot methods usually recognize bursty states based on feature discovery [14]. This approach is divided into feature-based and probabilistic topic models [2, 8, 15]. TF-IDF is one of the features that is based on the threshold values approach. In contrast, the probabilistic topic model uses a feature called Document Burst.

Most scientific achievements in topic modeling are based on Dirichlet's Latent Allocation (LDA) [16]. LDA is a probabilistic model built on BoW (Bag of Words) and widely used for topic modeling. The amount of word repetition

<sup>&</sup>lt;sup>1</sup>has a higher occurrence frequency than others

is extracted from the documents to calculate the probability distribution of the words likely found in the topics [17].

A problem with feature-pivot methods is that to group a set of terms, they only consider feature pairwise similarities. If closely interconnected topics share a relatively large number of terms, this procedure will most likely produce generic or merged topics [3]. An option to deal with this issue is to find patterns or associations that occur frequently. The most widely used technique is to use frequent pattern mining. The problem of frequent pattern mining has been well studied due to its various applications in many fields, such as clustering and categorization. Frequent pattern mining is a common method for topic detection problems on the Twitter data stream, and various methods have been proposed [3]. In [18], the paper's authors designed a soft recurrent pattern mining (SFPM) approach to overcome the problem of topic detection. This research aims to find the co-occurrence of words with a value greater than two, so the probability of each word is calculated separately. After finding the most frequent K (top-K), a co-occurrence vector is formed to add the co-occurring words to the top-K word vectors [18]. As an improvement for this method, in [9], a system is designed to overcome the limitation of SFPM in dealing with dynamic and real-time scenarios [10].

The event detection system "Twevent" [19] first extracts contiguous and non-overlapping word segments (single words or phrases) from each tweet. The obtained statistical information is used to detect unnecessary parts of the word. Then the top-k segments of the burst event are calculated in a fixed time window from the frequency of the burst segments with the user frequency of the burst segments. Finally, a variant of the Jarvis-Patrick clustering algorithm is used for grouping. Events are then filtered based on their newsworthiness score. The events this algorithm detects heavily depend on the Microsoft Web service N-gram and Wikipedia. This dependency can result in a series of events affected by the service. Additionally, events that have yet to be reported on Wikipedia may not be identified.

[11] introduces pattern mining with High Utility. This approach has been used in topic detection approaches like [8, 15]. In [15], a method called HUPC, after determining the usage rate of each pattern and extracting patterns with high utility, top-K very similar patterns are selected using the modularity-based clustering method and the KNN classification method. Also, in [8], HUPM was used to find a group of frequently used words, and then a data structure called TP-tree was used to extract the pattern of the main topic.

Saeed et al. in [6, 12, 16, 20] proposed a dynamic heartbeat graph (DHG) technique to detect topics. This algorithm creates a subgraph for each sentence. These subgraphs are then added to the main graph, and an operation is applied to the entire graph based on the co-occurrence of words (edges between nodes) [10].

Most of the mentioned methods are based on the frequency of patterns or pay attention to the co-occurrence of words. however, The semantic relationship between words must be addressed. Asgari et al. in [21] use the

combination of transformers with the incremental community detection algorithm to detect topics. On the one hand, transformers provide the semantic relationship between words in different contexts. On the other hand, the graph mining technique improves the accuracy of the resulting topics with the help of simple structural rules.

It should be noted that the topic detection problem is an NLP problem, but the linguistic methods have yet to be investigated in the previous methods. Therefore, language structure and text processing methods will improve the results. One of these methods is imitating the human ability of word understanding, called the Human Word Association (HWA). Preliminary studies in this field have been carried out by Klahold et al. [3, 5].

# 3 Human Word Association

Traditional methods are limited to calculating the frequency of patterns and co-occurrence extraction. Although newer methods pay attention to semantic relations, they need to consider the structure of the language. A study in psychology and linguistics shows that a significant part of human understanding of the relationship between words is asymmetric, meaning that the strength of the relationship between two words is different based on their order.

Nelson et al. [22–24] analyzed the human understanding of word relations. They conducted a test with six thousand participants. In this test, called the Free Association Test (FAT), designed by Russell [25], and the Free Association Norm (FAN) presented by Nelson et al. [23], stimulus words are presented to the participants. They are asked to write the word that comes to their mind related to the given stimulus word. Nelson claimed that the pair (good, bad) is symmetrical because about 75% of the participants answered "good" as a response to the word "bad," and about 76% of them answered the word "bad" in response to the word "good". While 69% of people provided the word "bird" as an answer to the word "canary," only 6% of the participants gave the word "canary" as an answer to the word "bird". So, the pair (canary, bird) is asymmetric [5]. Therefore, for successful simulation, the proposed method should cover the asymmetric character of HWA. In this regard, Uher et al. [4, 5] presented a concept to imitate the ability of the human mind to understand the relationship between words, called CIMAWA. This concept, on the one hand, and the power of the word itself, on the other hand, has led to the development of a formulation called the Association Gravity Force (AGF). This concept shows the power of a word concerning another word [4, 5]. This paper uses this concept, called HWA, to extract topics that better describe data flow in social networks. In the following, the mechanism of the proposed method is given.

# 4 HWA based Proposed Method

The proposed algorithm uses all three natural language processing methods, including the co-occurrence of keywords, the semantic relationship between

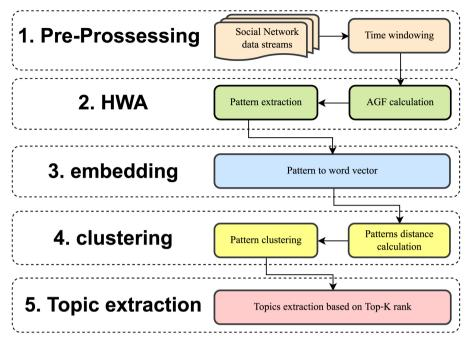


Fig. 1 The flowchart of the proposed framework. This framework has 5 steps. In the first step, after receiving the data stream, pre-processing operations such as windowing and tokenizer are performed. HWA values are calculated in the second step, and patterns are extracted using the presented algorithm. In the next step, the word vector of each pattern is extracted so that in step 4, each pattern's similarity(distance) is calculated and the patterns can be clustered. Finally, in the last step, the topics are selected and extracted based on the top-k ranking

words, and the human understanding of word association, emphasizing linguistic structures. Figure 1 represents The flowchart of the proposed algorithm. The data from social networks to topic extraction goes through five steps:

- Receiving the social network data stream, windowing, and preprocessing
- Keyword ranking, co-occurrence calculation, AGF finding, and pattern extraction
- words Embedding calculation and pattern vector extraction
- pattern distance calculation and pattern clustering
- cluster ranking and topic extraction

Social network data flow can be considered as a sequence of posts that are received in chronological order. All posts received recently and within a fixed time window (12 hours) can be represented by a batch of posts  $Batch^L = \{Post_p^L\}$ , where  $Post_p^L$  represents the post p in the Lth window. It should be noted that in this paper, each post means the text of that post after preprocessing and removing stop words. If  $Word^L = \{word_1^L, word_2^L, ..., word_w^L\}$  is the set of words of the window L, so  $Post_p^L \subset Word^L$  will be. In other words,  $Post_p^L$  is a set of words; each word is a member of the set of words of

the same window. The final goal of this paper is to extract Topics from the window L displayed as  $Topic^{L}$ .

Social networks' posts are highly likely to contain noise, such as misspelled words, emojis, mentions, hashtags, or URLs. This noise can cause many problems. Therefore, it is necessary to pre-process these posts and reduce the volume of these noises. The first step is to transform documents into a string of characters with various formats [26]. For this purpose, a tokenizer written exclusively for processing social network posts has been used. This tokenizer separates tokens based on types of separators. It also recognizes the type of token. Many, but not all, types of tokens are emojis, URLs, hashtags, mentions, numbers, and simple or compound words. After tokenization, all tokens except numbers and words are removed from the posts. stop words are also left out.

After the pre-processing operation, keyword ranking calculation initiates the proposed method's steps. All words in the window will be ranked using the following steps.

## 4.1 keyword rating

A method for recognizing and ranking keywords is needed to identify frequent patterns to find the most important words in the time window. There are two approaches for this task, the first method is based on tf-idf of each word, and the second method is based on increasing or decreasing the occurrence of that word in two consecutive windows. The first method underscores frequent words that occur in most posts, while some of them are very important for detecting topics. The second method is proposed to solve this problem. By calculating the occurrence trend of words (increase or decrease in occurrence) between two consecutive windows, this method selects the words whose trend is increasing as keywords. However, the trend of a word may be decreasing or constant while still being recognized as a keyword. As a result, this article proposes a combined method based on both of these methods.

The rank of each word like w in window L is displayed by  $Kr^{L}(w)$  and is calculated as equation 1.

$$Kr^{L}(w) = \frac{score^{L}(w) + utility^{L}(w)}{2}$$
 (1)

where  $score^{L}(w)$  is the score of word w in the  $L^{t}h$  window, which is calculated as equation 2.

$$score^{L}(w) = TF^{L}(w) \times \log \frac{\|Batch^{L}\|}{DF^{L}(w)}$$
 (2)

where  $DF^L(w)$  is the number of posts in the window L that the word w is appeared. Also,  $TF^L(w)$  is the frequency of the word w in window L. This is calculated using equation 3.

$$TF^{L}(w) = \sum_{p=1}^{\parallel Batch^{L} \parallel} TF_{p}^{L}(w)$$
(3)

where  $TF_p^L(w)$  is the frequency of the word w in post p from window L. Since there is a limited number of characters for any post, the number of

Since there is a limited number of characters for any post, the number of specific words associated with a topic can quickly increase. To highlight this feature,  $utility_L(w)$  is defined by equation 4. It is the utility of the word w in the current window compared to the previous window.

$$utility^{L}(w) = \begin{cases} diff^{L}(w) \times \log \frac{TF^{L}(w)+1}{TF^{L-1}(w)+1}, & diff^{L}(w) > 0\\ 0, & diff^{L}(w) \le 0 \end{cases}$$
(4)

where

$$diff^{L}(w) = TF^{L}(w) - TF^{L-1}(w)$$
 (5)

 $TF^L(w)$  is calculated by equation 3 and in the same way  $TF^{L-1}(w)$  is the frequency of word w in window L-1. If  $diff^L(w) > 0$ , word repetition is increasing. If  $diff^L(w) < 0$ , word repetition is decreasing.

In this paper, among the words in  $Word^L$ , the words that receive a higher Kr value are considered keywords. Deciding how many of these words to select requires a threshold. Choosing a fixed threshold does not seem correct, considering that the number of words in each window is variable. Therefore, this paper will select h% of words with high Kr as keywords. Various experiments have been conducted to achieve an optimal threshold. Based on the results of the experiments, the value of h=30 is used. Therefore, the words among the top 30% are selected to continue and go to the next stage.

### 4.2 Co-occurrence

Co-occurrence is a standard method to estimate the correlation of words in a corpus. Co-occurrence refers to the probability that two words have appeared together multiple times in the same post. This paper calculates the co-occurrence of two keywords x and y if  $x \neq y$  as equation 6.

$$CooC_p^L(x,y) = \begin{cases} 1 & \text{if } x \in Post_p^L \& y \in Post_p^L \\ 0 & \text{otherwise} \end{cases} x \neq y \bigwedge x, y \in Word^L$$
 (6)

Consider x and y are two different words from the set of words of the window L. If both words appear in a post from the same window, the co-occurrence value of these two words in that post is assumed to be one; otherwise, its value will be zero. The total co-occurrence of two words in the entire window L is calculated as equation 7.

$$CooC^{L}(x,y) = \sum_{x=1}^{\|Batch^{L}\|} CooC_{p}^{L}(x,y)$$
 (7)

#### 4.3 CIMAWA

to achieve the power of HWA in the way humans perceive it and the symmetric and asymmetric combination of word association, a concept called CIMAWA [5] has been used. It is as equation 8.

$$CIMAWA^{L}(x,y) = \frac{CooC^{L}(x,y)}{TF^{L}(y)} + \delta \times \frac{CooC^{L}(x,y)}{TF^{L}(x)}$$
(8)

 $\delta$  is a damping factor; its value is assumed to be 0.5. CIMAWA is used to calculate AGF in the next step.

# 4.4 Associative Gravity Force(AGF)

Keyword extraction methods identify the keywords of the texts and rank them according to their importance, but they are limited in terms of the thematic structure of the text. To obtain a function that provides not only the keywords but also a topic about the corpus using those keywords, a definition called Association Gravity Force (AGF) [5] is used. This concept is defined as equation 9.

$$AGF^{L}(x,y) = CIMAWA^{L}(x,y) \times \frac{Kr^{L}(x)}{Kr^{L}(y)}$$
(9)

# 4.5 Pattern extraction using AGF

Now, using AGF, the set of words that have the highest association with the word w in window L is defined as follows:

$$M^{L}(w) = \{a | | a \in Word^{L} \bigwedge a = \arg \max_{x \in Word^{L}} (AGF^{L}(w, x))\}$$
 (10)

'a's are the words in  $Word^L$  whose AGF with word w is maximum compared to other words. An example of how to obtain these words is given in the table 1. Since several words in  $Word^L$  may have the highest AGF value with word w, The  $M^L(w)$  is defined as a set.

**Table 1** An example of obtaining  $M^L(w)$ :

Assume that  $Word^{\bar{L}} = \{w, w_0, w_1, w_2, w_3, w_4, w_5, w_6, w_7, w_8, w_9\}$  and the value of AGF of word w with each word is calculated like the table. Considering that the maximum value of AGF equals 8,  $M^L(w) = \{w_1, w_9\}$ . A word may have the maximum value of AGF with more than one word. Therefore,  $M^L(w)$  is considered a set.

Word	AGF
$w_0$	2
$w_1$	8
$w_2$	1
$w_3$	5
$w_4$	4
$w_5$	7
$w_6$	5
$w_7$	6
$w_8$	3
$w_9$	8

المادئه)). The two patterns are merged because the first pattern is a subset of the second pattern. In general, the extracted patterns show the span of the topics and may also suffer from the correlation problem. This problem may lead to a decrease in the accuracy of topic extraction. For a better understanding, From window 16, all three patterns  $Patterns_1^{16} = \{\}$  { آست الله مرگ , هاشمی , است الله مرگ , And  $Patterns_3^{16} = \{\}$  هاشمی ,آست الله ,فوت , رفسنجانی  $\{\}$  are showing the event "Ayatollah Hashemi's death due to a heart problem". All of the words فوت ,مرگ has the same meaning "death". So, they have to be grouped. The best solution to solve the problem is to cluster the patterns. A semantic relationship is used to achieve a criterion for clustering, explained in the next section.

# 4.6 Using Embedding to cluster patterns

This section aims to find patterns with high semantic relationships, cluster them and return the final topics as output. This will prevent the creation of repetitive patterns and the scattering of topics. Clustering is the best-unsupervised method for community detection based on the semantic relationship of a pattern. The first step in pattern clustering is extracting their equivalent vector. One of these methods is the embedding extraction of each pattern. For this purpose, the pre-trained fasttext<sup>2</sup> model [27] is used in this paper. fastText is an efficient model for representing word vectors using NGrams. In this paper, the model trained for the Persian language using CBOW, in dimensions of 300, with NGram of length 5, has been used. For this purpose, their equivalent vector is extracted for the words in each pattern, then the vector representing the pattern is calculated in the form of equation 11.

<sup>&</sup>lt;sup>2</sup>https://fasttext.cc/

#### Algorithm 1 Pattern extraction using AGF

```
1: Input: Word^L, M^L
2: Output: patterns
3: patterns^L \Leftarrow NULL
4: for each w in Word^L do
       Candidates \Leftarrow NULL
       Pattern \Leftarrow NULL
 6:
       Add w to Candidates
 7:
       while Candidatesisnotempty do
8:
           c = Candidate[0]
9.
           delete c from Candidate
10:
           if c not in pattern then
11:
              Add c to pattern
12:
              get M^L(c) based on eq. 7
13:
              Add M^L(c) to Candidate
14:
           end if
           append Pattern to Patterns^{L}
16:
       end while
17:
   end for
   for each P_i, P_i in Patterns^L do
       if P_i \subset P_j then
20:
           delete P_i from Patterns^L
21:
       end if
22:
23: end for
```

$$Emb(Pattern_j^L) = \frac{1}{\|Pattern_j^L\|} \sum_{z=1}^{\|Pattern_j^L\|} Emb(w_z)$$
 (11)

where  $Emb(w_z)$  is the equivalent vector of the word  $w_z$ . The distance between them will be calculated for all patterns by calculating the vector of each pattern. This distance will be used to cluster these patterns. The distance between two patterns is calculated as equation 12.

$$D_c(Pattern_i^L, Pattern_k^L) = 1 - S_c(Pattern_i^L, Pattern_k^L)$$
 (12)

 $S_c$  shows the cosine similarity of two patterns and is calculated as equation 13.

$$S_c(Pattern_j^L, Pattern_k^L) = \frac{Emb(Pattern_j^L) \cdot Emb(Pattern_k^L)}{\|Emb(Pattern_j^L)\| \|Emb(Pattern_k^L)\|}$$
(13)

### 4.7 patterns clustering and Topic extraction

When the patterns are extracted and their embedding is calculated, a clustering algorithm is used to cluster the obtained patterns based on the embedding obtained from the previous step and the cosine distance between them. Various algorithms can be used. The algorithm used in this paper is the HDBSCAN algorithm. HDBSCAN is a clustering algorithm developed by Campello et al. [28]. Due to the nature of social network data, it is impossible to use classical clustering algorithms. A classical algorithm such as K-means fails to group the data into useful clusters, even knowing the correct and expected number of clusters. On the other hand, HDBSCAN ensures optimal clustering. We have studied several clustering algorithms in our previous works [29], and the results show that the HDBSCAN algorithm performs better than other methods.

# 5 Experiments and Results

This section presents the experimental results obtained by the proposed framework. All the implementations were done in anaconda python 3.8 and ran on a PC with a 3.60GHz Core i7-7700 processor with 32 GB RAM and a Linux Mint operating system. The performance of the proposed work is compared with the results of the other models. The results announced by previous articles have been used to evaluate on the FA-Cup dataset. While there are no previous results for the Telegram dataset, the methods have been implemented by authors and evaluated on this dataset using the approach described by these papers. The two datasets are described in section 5.1 and the evaluation method is explained in section 5.2.

#### 5.1 Dataset

Two datasets have been used to evaluate the proposed algorithm's performance. The first dataset, FA-Cup, is a benchmark dataset introduced by [3] in 2013 and collected from Twitter. The second data set is the Telegram dataset, which is used in this research to evaluate the effectiveness of the proposed method on the Persian language.

### 5.1.1 FA-Cup dataset

FA Cup (Football Challenge Cup) is one of English football's oldest and most famous knockout competitions. The Fa Cup dataset, collected and published by Aiello et al. [3] in 2013, contains data about the 2012 final match between Chelsea and Liverpool. This dataset consists of 360 one-minute time windows, 13 of which are ground-truth, including 13 topics, including the start, halftime, end of the match, and important game events. This dataset is one of the Benchmark datasets in the field of topic detection <sup>3</sup>. Many recent studies have used this dataset to evaluate their methods. The paper's authors did

<sup>&</sup>lt;sup>3</sup>http://www.socialsensor.eu/results/datasets/72-twitter-tdt-dataset

the windowing of this dataset (Aiello et al.). According to Twitter's policies, publishing the content of tweets is not allowed, and the producers have only published the ID of the tweets. For this reason, the tweets have been restored by this paper's author. However, some tweets may not be available during collection for various reasons, such as deletion by the user. For this, the Twitter data stream API is used. Thus, the statistical information about the data set up to the moment of conducting the research is given in Table 2.

### 5.1.2 Telegram dataset

The Telegram dataset named Sep\_General\_Tel01 [30], provided by the Computerized Intelligence Systems Laboratory<sup>4</sup> (ComInSyS). This dataset has been collected due to the lack of datasets in the Persian language and the high popularity of the Telegram social network in Iran. Telegram network is considered a microblog. Microblogs are short blog posts that are usually less than 300 words long and can contain images, GIFs, links, infographics, videos, and audio clips. Figure 2 shows the character length histogram of Telegram and Twitter posts. This histogram shows that although the maximum character length in Telegram is 4096 characters, most posts shared on Telegram are between 60 and 300 characters long. This feature is also available on other microblogging platforms such as Twitter. Thus, Telegram, like other social networks, will be a very good source for data analysis, especially in topic detection. The statistical information about this dataset is given in Table 2.

In this work, the official API published by Telegram has been used. The implemented framework can retrieve text and media (images, documents, videos, etc.). To comply with the principle of privacy, only data related to public channels and groups have been used for collection. According to the studies, unlike existing datasets often collected from the Twitter social network and requiring keywords to retrieve information, the Telegram network does not require any keywords. This dataset was also collected without using any keywords. This data set contains more than ten thousand records of messages sent in public channels and groups in one month between 1395/10/12 (January 1, 2017) and 1395/11/12 (January 31, 2017). This dataset includes two super hot topics in the above time frame: "Death of Ayatollah Hashemi Rafsanjani" and "Plasco Building Fire". According to the nature of this research, only the text of the messages has been used. To process posts, this dataset is divided into 60 12-hour windows. To evaluate and compare the results of this paper, it is necessary to compare the extracted issues with Ground Truth (GT). For this purpose, among the existing sixty windows, nine windows that have the most news value and best match with two super topics have been selected for labeling. These windows are 14, 15, 16, 17, 18, 37, 38, 39, 40. To perform this action, four experts were used for labeling, and the final label was the result of these people's opinions.

<sup>4</sup>cominsvs.ir

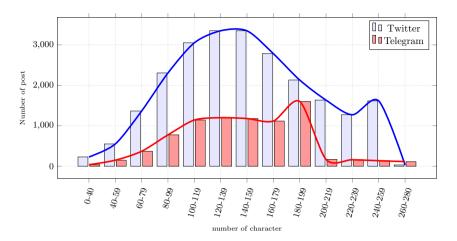


Fig. 2 The number of characters of posts in Telegram and Twitter. Each microblog post usually contains less than 300 characters. This chart illustrates that both Twitter and Telegram can be considered a microblog.

In this work, the official API published by Telegram has been used. The implemented framework can retrieve text and media. To comply with the principle of privacy, only data related to public channels and groups have been used for collection. According to the studies, unlike existing datasets often collected from the Twitter social network and requiring keywords to retrieve information, the Telegram network does not require any keywords. This dataset was also collected without using any keywords. This data set contains more than ten thousand records of messages sent in public channels and groups in one month between 1395/10/12 (January 1, 2017) and 1395/11/12 (January 31, 2017). This dataset includes two super hot topics in the above time frame: "Death of Ayatollah Hashemi Rafsanjani" and "Plasco Building Fire". According to the nature of this research, only the text of the messages has been used. To process posts, this dataset is divided into 60 12-hour windows.

To evaluate and compare the results of this paper, it is necessary to compare the extracted issues with Ground Truth (GT). For this purpose, among the existing sixty windows, nine windows that have the most news value and best match with two super topics have been selected for labeling. These windows are {14, 15, 16, 17, 18, 37, 38, 39, 40}. To perform this action, four experts were used for labeling, and the final label was the result of these people's opinions.

#### 5.2 Evaluation Metrics

To evaluate the correctness of the extracted topics, a metric is needed that can compare the topics in the grand truth (GT) and the system. This paper uses Topic Precision and Topic Recall as performance evaluation scales. F-measure is a combination of Topic Precision and Topic Recall. All three of these criteria have been used to evaluate all windows.

Table 2 Statistical information about the datasets

name	FA CUP	Telegram
Number of posts	189034	10209
Time interval	360	32
The size of each window(in minutes)	1	720
Number of super topics	1	2
Number of topics	13	25
Begin	14:00:00 05/05/2012	00:00:00 07/05/2017
end	20:00:00 05/05/2012	24:00:00 21/01/2017
the whole interval(in hours)	6	384

### • Topic Precision

The number of extracted Topics that match the Topics in GT.

$$Topic \ Precision = \frac{\mid topics \ matches \ to \ GT \mid}{\mid extracted \ topics \mid}$$
 (14)

#### • Topic Recall

The number of correctly extracted Topics from GT Topics.

$$Topic \ Recall = \frac{\mid successfully \ detected \ GT \ topics \mid}{\mid GT \ topics \mid}$$
 (15)

## • Topic F1-Measure

Using the above concepts, F-measure is defined as follows

$$F_1 measure = 2 \times \frac{Topic\ Precision \times Topic\ Recall}{Topic\ Precision + Topic\ Recall} \tag{16}$$

For example, it is assumed that four GT topics are presented if 6 out of 10 extracted topics are matched with 3 GT topics, then TopicPrecision = 3/4 and TopicRecall = 6/10.

In the FaCup dataset, the works done so far were limited to reporting the Top-k Topic recall rate. So in this paper, only the same criterion is reported for the FACup dataset. On the other hand, all three metrics have been reported for the Telegram dataset. Another metric, reported by previous studies for the FACup dataset, is based on keywords (Top-2 keyword precision, Top-2 keyword recall, and Top-2 keyword-F1 measure), also applied to the proposed method. The results obtained for the proposed method using the introduced evaluation criteria are given below.

#### 5.3 Results

The efficiency of the proposed solution has been evaluated on both FA-Cup and Telegram datasets. The results obtained from other methods have been used to evaluate and compare the proposed method with others. The results of various top-K tests on the proposed method also have been added. The results of this evaluation are described below.

### 5.3.1 FA-Cup dataset

In this section, the proposed topic detection algorithm has been implemented on each time window for at least one topic in the ground truth. The performance results of the proposed solution with the compared methods are given on the FA-Cup dataset. The announced results are based on the values announced in the compared papers. Table 3 shows the results based on top-k topic-recall. As seen in the table, in topic-recall, the best-reported method found all topics in the Top 8, while in the proposed method, this value is Top 6. Also, this value has increased by 0.015 and 0.036. In the discussion of keyword F-1 measure, as the comparative results in Table 4 show, few papers have reported this measure in their works; however, compared to the reported works, the proposed method has a significant improvement, which is since in keyword-recall, the proposed method was able to recover all the keywords. It should be noted that because some methods did not report their keyword-recall rate, these studies are not included in the comparison table.

### 5.3.2 Telegram dataset

The methods' results for comparing the topic detection performance based on F-measure are given in Table 5 to evaluate the proposed model's performance. To enable an equal comparison, the authors have implemented all the methods given in the table. These algorithms are applied to the dataset introduced in section 5.1.2, and their results are compared with GT using the evaluation criteria introduced. This table shows that the proposed HWA-based method performs best in the F-measure's mean value. Also, considering that two windows 16 and 37 are the windows where the two super hot topics, "the death of Ayatollah Hashemi Rafsanjani" and "the fire of the Plasco building", occurred for the first time, they are more critical as a result. These types of windows, called interference windows, have many topics that have already occurred and are being published, as well as those that have just occurred. For this, most algorithms may get confused in these types of windows. For example, as can be seen in the table, the HUPM algorithm is confused. However, the proposed algorithm received the highest score in these windows compared to other algorithms, which shows the high accuracy of this algorithm. Figure 3 shows the super words of each of these windows based on the extracted topics. Window 16 includes the super topic "Death of Ayatollah Hashemi", and window 37 includes the "Plasko building fire incident". In window 37, the keywords {fire, building, Plasco ( { آتش ,ساختمان ,پلاسکو ) indicate their topics, which are displayed more prominently in the cloud due to the frequency of their occurrence. Also, this window includes two topics, "Inauguration of Donald Trump" and "Kharwana governor's election" which are respectively shown with the keywords {Trump, inauguration, rival, Clinton} ( { قبب , تحلف وقب , in (كلينتون and {mayor, Kharwana, governor} ( { كلينتون } ) and {mayor, Kharwana, governor} the super words.

Table 3 Top-K topics-recall comparison in FA-CUP dataset

Method	TOP-K topic recall									
Method	2	4	6	8	10	12	14	16	18	20
LDA	0.692	0.692	0.84	0.84	0.92	0.92	0.84	0.84	0.84	0.75
Doc-P	0.769	0.85	0.92	0.92	1	1	1	1	1	1
Gfeat-P	0	0.308	0.308	0.375	0.375	0.375	0.375	0.375	0.375	0.375
SFPM	0.615	0.84	0.84	1	1	1	1	1	1	1
BNGram	0.769	0.92	0.92	0.92	0.92	0.92	0.92	0.92	0.92	0.92
SVD+Kmean	0.482	0.596	0.71	0.824	0.938	0.951	0.951	0.951	0.951	0.951
SNMF-Orig	0.1	0.177	0.254	0.331	0.389	0.389	0.389	0.389	0.389	0.389
SNMF-KL	0.167	0.334	0.502	0.67	0.837	0.837	0.84	0.85	0.85	0.924
Exemplar	0.81	0.838	0.886	0.908	0.916	0.916	0.916	0.916	0.916	0.916
EHG	0.379	0.591	0.727	0.727	0.864	0.864	1	1	1	1
TopicBERT	0.81	0.951	0.951	1	1	1	1	1	1	1
HWA based	0.846	0.966	1	1	1	1	1	1	1	1
(proposed)										

 ${\bf Table~4~~Top-2~keyword-precision,~Top-2~keyword-recall~and~Top-2~keyword-F1~measure~comparison~in~FACUP~dataset}$ 

Method	keyword-precision	keyword-recall	F-1 measure
LDA	0.164	0.683	0.264
Doc-P	0.337	0.583	0.427
Gfeat-P	0.000	0.000	0.000
SFPM	0.234	0.658	0.345
BNGram	0.299	0.578	0.394
HUPM	0.370	0.606	0.459
HWA based (proposed)	0.375	1	0.545

 ${\bf Table~5}~{\bf Top-2~keyword-precision,~Top-2~keyword-recall~and~Top-2~keyword-F1~measure~comparison~in~Telegram~dataset}$ 

Method	Topic Precision	Topic Recall	F-1 measure
Twevent [19]	0.527273	0.413793	0.463691
HUPC [15]	0.908046	0.293103	0.443161
HUPM [8]	0.941176	0.172414	0.291439
AGF(base) [31]	0.516484	0.827586	0.63603
HWA based(proposed)	0.838889	0.561965	0.673055

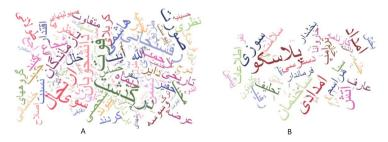


Fig. 3 The word tag of topics in two windows 16 and 37 (A and B). Window 16 includes the super topic "Death of Ayatollah Hashemi" and window 37 includes the super topic "Plasko building fire incident". In addition, each window contains other topics. For example, in window 37, the topic "Inauguration of the President of the United States" can also be seen

### 6 Conclusion

This paper proposes a topic detection framework using HWA with a combination of word embedding model and clustering method. HWA is a method to imitate human performance and the ability to understand the relation of words. This framework applies to social media posts. For evaluation, two data sets have been used. The first dataset is the FA-Cup dataset, a benchmark dataset in English for topic detection. The second dataset is collected from Telegram in the Persian language. After the pre-processing, keywords and their co-occurrences are extracted from the posts. Then, HWA is calculated, and AGF values are extracted. By using AGF, initial patterns are created. In order to avoid creating similar patterns using word embedding, each pattern's vector is created, and the obtained vectors are clustered together to extract topics. The results in the FaCup data were evaluated based on the Topicrecall criterion, and the proposed method could extract all the topics at the Top-6. However, the previous best method in Top-8 has done this. Also, its value has increased in lower GAs compared to the previous method. In another measure (keyword F1 measure), the proposed method has improved by 0.089. For evaluating the method on the Telegram dataset, because the dataset and its language are changed, previous methods have been implemented by this paper's author. The results are also evaluated based on the Topic F1 measure. The proposed framework has performed better in this approach than other methods. As a suggestion for future works, HWA can be used to form a graph, and the resulting results can be analyzed by processing the graph.

# **Declarations**

# **Funding**

No funds, grants, or other support were received.

#### Conflict of interest

The authors have no conflicts of interest to declare that are relevant to the content of this article.

# Availability of data and materials

The dataset generated during the current study, Sep\_TD\_Tel01, is available in the Mendeley repository, https://doi.org/10.17632/372rnwf9pc.

# Ethics approval

Not applicable.

### Authors' contributions

Mehrdad Ranjbar-Khadivi: Conceptualization, Methodology, Investigation, Data curation, Validation, Writing - original draft. Mohammad-Reza Feizi-Derakhshi: Project administration, Formal analysis, Supervision. Shahin Akbarpour: Supervision. Babak Anari: Supervision.

# References

- [1] Reihanian, A., Feizi-Derakhshi, M.-R., Aghdasi, H.S.: Overlapping community detection in rating-based social networks through analyzing topics, ratings and links. Pattern Recognition 81, 370–387 (2018). https://doi.org/10.1016/j.patcog.2018.04.013
- [2] Asgari-Chenaghlu, M., Nikzad-Khasmakhi, N., Minaee, S.: Covid-transformer: Detecting covid-19 trending topics on twitter using universal sentence encoder (2020)
- [3] Aiello, L.M., Petkos, G., Martin, C., Corney, D., Papadopoulos, S., Skraba, R., Goker, A., Kompatsiaris, I., Jaimes, A.: Sensing trending topics in twitter. IEEE Transactions on Multimedia (2013). https://doi.org/ 10.1109/TMM.2013.2265080
- [4] Uhr, P., Klahold, A., Fathi, M.: Imitation of the human ability of word association. The International Journal of Soft Computing and Software Engineering [JSCSE] **3**, 248–254 (2013). https://doi.org/10.7321/jscse.v3.n3.37.3
- [5] Klahold, A., Uhr, P., Ansari, F., Fathi, M.: Using word association to detect multitopic structures in text documents. IEEE Intelligent Systems 29, 40–46 (2014). https://doi.org/10.1109/MIS.2013.120.
- [6] Saeed, Z., Abbasi, R.A., Razzak, I., Maqbool, O., Sadaf, A., Xu, G.: Enhanced heartbeat graph for emerging event detection on twitter using time series networks. Expert Systems with Applications 136, 115–132 (2019). https://doi.org/10.1016/j.eswa.2019.06.005
- Indra, Winarko, E., Pulungan, R.: Trending topics detection of indonesian tweets using bn-grams and doc-p. Journal of King Saud University Computer and Information Sciences (2018). https://doi.org/10.1016/j.jksuci.2018.01.005
- [8] Choi, H.-J., Park, C.H.: Emerging topic detection in twitter stream based on high utility pattern mining. Expert Systems with Applications 115, 27–36 (2019). https://doi.org/10.1016/j.eswa.2018.07.051

- [9] Gaglio, S., Re, G.L., Morana, M.: Real-time detection of twitter social events from the user's perspective, pp. 1207–1212. IEEE, ??? (2015). https://doi.org/10.1109/ICC.2015.7248487. http://ieeexplore.ieee.org/document/7248487/
- [10] Asgari-Chenaghlu, M., Feizi-Derakhshi, M.-R., Farzinvash, L., Balafar, M.-A., Motamed, C.: Topic Detection and Tracking Techniques on Twitter: A Systematic Review. Complexity 2021, 1–15 (2021). https://doi.org/10.1155/2021/8833084
- [11] Liu, M., Qu, J.: Mining high utility itemsets without candidate generation. In: Proceedings of the 21st ACM International Conference on Information and Knowledge Management - CIKM '12, p. 55. ACM Press, New York, New York, USA (2012). https://doi.org/10.1145/2396761.2396773
- [12] Saeed, Z., Abbasi, R.A., Razzak, M.I., Xu, G.: Event detection in twitter stream using weighted dynamic heartbeat graph approach [application notes]. IEEE Computational Intelligence Magazine 14, 29–38 (2019). https://doi.org/10.1109/MCI.2019.2919395
- [13] Cordeiro, M., Gama, J.: In: Michaelis, S., Piatkowski, N., Stolpe, M. (eds.) Online Social Networks Event Detection: A Survey, pp. 1–41. Springer, Cham (2016). https://doi.org/10.1007/978-3-319-41706-6\_1. https://doi.org/10.1007/978-3-319-41706-6\_1
- Zong, C., Xia, R., Zhang, J.: Topic Detection and Tracking, pp. 201–225.
   Springer, Singapore (2021). https://doi.org/10.1007/978-981-16-0100-2\_9.
   https://doi.org/10.1007/978-981-16-0100-2\_9
- [15] Huang, J., Peng, M., Wang, H.: Topic detection from large scale of microblog stream with high utility pattern clustering. In: Proceedings of the 8th Workshop on Ph.D. Workshop in Information and Knowledge Management, pp. 3–10. ACM, ??? (2015). https://doi.org/10.1145/ 2809890.2809894. https://dl.acm.org/doi/10.1145/2809890.2809894
- [16] Saeed, Z., Abbasi, R.A., Razzak, I.: EveSense: What Can You Sense from Twitter?, pp. 491–495 (2020). https://doi.org/10.1007/978-3-030-45442-5\_64. http://link.springer.com/10.1007/978-3-030-45442-5\_64
- [17] Blei, D., Ng, A., Jordan, M.: Latent dirichlet allocation. Journal of Machine Learning Research 3, 993–1022 (2003)
- [18] Petkos, G., Papadopoulos, S., Aiello, L., Skraba, R., Kompatsiaris, Y.: A soft frequent pattern mining approach for textual topic detection. In: Proceedings of the 4th International Conference on Web Intelligence, Mining and Semantics (WIMS14) WIMS '14, pp. 1–10. ACM Press, New York,

- New York, USA (2014). https://doi.org/10.1145/2611040.2611068
- [19] Li, C., Sun, A., Datta, A.: Twevent: segment-based event detection from tweets. In: Proceedings of the 21st ACM International Conference on Information and Knowledge Management - CIKM '12, p. 155. ACM Press, ??? (2012). https://doi.org/10.1145/2396761.2396785
- [20] Saeed, Z., Abbasi, R.A., Sadaf, A., Razzak, M.I., Xu, G.: Text Stream to Temporal Network - A Dynamic Heartbeat Graph to Detect Emerging Events on Twitter, pp. 534–545 (2018). https://doi.org/10.1007/ 978-3-319-93037-4\_42
- [21] Asgari-Chenaghlu, M., Feizi-Derakhshi, M.-R., Farzinvash, L., Balafar, M.-A., Motamed, C.: Topicbert: A cognitive approach for topic detection from multimodal post stream using bert and memory-graph. Chaos, Solitons & Fractals 151, 111274 (2021). https://doi.org/10.1016/j.chaos. 2021.111274
- [22] Steyvers, M., Shiffrin, R.M., Nelson, D.L.: Word association spaces for predicting semantic similarity effects in episodic memory. In: A. Healy (Ed.), Experimental, pp. 237–249. American Psychological Association, ??? (2004)
- [23] Nelson, D.L., McEvoy, C.L., Dennis, S.: What is free association and what does it measure? Memory and Cognition (2000). https://doi.org/10.3758/ BF03209337
- [24] Nelson, D.L., McEvoy, C.L., Schreiber, T.A.: The University of South Florida Free Association, Rhyme, and Word Fragment Norms. https:// doi.org/10.3758/BF03195588
- [25] Russell, W.A.: THE COMPLETE GERMAN LANGUAGE NORMS FOR RESPONSES TO 100 WORDS FROM THE KENT-ROSANOFF WORD ASSOCIATION TEST, pp. 53–94. Elsevier, ??? (1970). https://doi.org/10.1016/B978-0-12-563050-4.50006-6
- [26] VasfiSisi, N., Feizi Derakhshi, M.R.: Text classification with machine learning algorithms. Journal of Basic and Applied Scientific Research 3(1), 31–35 (2013)
- [27] Bojanowski, P., Grave, E., Joulin, A., Mikolov, T.: Enriching word vectors with subword information. arXiv preprint arXiv:1607.04606 (2016)
- [28] Campello, R.J.G.B., Moulavi, D., Sander, J.: Density-based clustering based on hierarchical density estimates, vol. 7819 LNAI, pp. 160– 172. Springer, ??? (2013). https://doi.org/10.1007/978-3-642-37456-2\_14. http://link.springer.com/10.1007/978-3-642-37456-2\_14

- [29] Ranjbar-Khadivi, M., Akbarpour, S., Feizi-Derakhshi, M.-R., Anari, B.: Persian topic detection based on Human Word association and graph embedding (2023)
- [30] Ranjbar-Khadivi, M., Feizi-Derakhshi, M.-R., Forouzandeh, A., Gholami, P., Feizi-Derakhshi, A.-R., Zafarani-Moattar, E.: Sep\_TD\_Tel01 (2022). https://doi.org/10.17632/372rnwf9pc
- [31] Benny, A., Philip, M.: Keyword based tweet extraction and detection of related topics. Procedia Computer Science 46, 364–371 (2015). https://doi.org/10.1016/j.procs.2015.02.032. 1