N-Gram Nearest Neighbor Machine Translation

Rui Lv^{1*}, Junliang Guo^{2*}, Rui Wang², Xu Tan², Qi Liu¹, Tao Qin²

¹University of Science and Technology of China ²Microsoft Research Asia

¹lvrui2018@mail.ustc.edu.cn, qiliuql@ustc.edu.cn

²{junliangguo, ruiwa, xuta, taoqin}@microsoft.com

Abstract

Nearest neighbor machine translation augments the Autoregressive Translation (AT) with k-nearest-neighbor retrieval, by comparing the similarity between the token-level context representations of the target tokens in the query and the datastore. However, the tokenlevel representation may introduce noise when translating ambiguous words, or fail to provide accurate retrieval results when the representation generated by the model contains indistinguishable context information, e.g., Non-Autoregressive Translation (NAT) models. In this paper, we propose a novel n-gram nearest neighbor retrieval method that is model agnostic and applicable to both AT and NAT models. Specifically, we concatenate the adjacent n-gram hidden representations as the key, while the tuple of corresponding target tokens is the value. In inference, we propose tailored decoding algorithms for AT and NAT models respectively. We demonstrate that the proposed method consistently outperforms the token-level method on both AT and NAT models as well on general as on domain adaptation translation tasks. On domain adaptation, the proposed method brings 1.03 and 2.76 improvements regarding the average BLEU score on AT and NAT models respectively.

1 Introduction

Retrieval-based methods augment neural machine translation models (Bahdanau et al., 2014; Vaswani et al., 2017) with external memory to provide more scalable and adaptable translation ability, such as dealing with out-of-domain or rare word translations (Gu et al., 2018b; Zhang et al., 2018; Cao and Xiong, 2018; Bapna and Firat, 2019; Khandelwal et al., 2020). Among them, the recently proposed *k*-Nearest-Neighbor Machine Translation (*k*NN-MT) model (Khandelwal et al., 2020) achieves promising results on domain adaptation without

tuning model parameters. Specifically, *k*NN-MT utilizes a pre-trained NMT model to construct a datastore that contains context representations as well as corresponding target tokens in the training set, and in inference, relevant tokens that may help the translation of the current token are retrieved by taking the current context representation as the query. This non-parametric way equips the model with fast adaptation and generalization abilities and has been widely adopted in text, speech and image generations (Khandelwal et al., 2019; Du et al., 2022; Ashual et al., 2022).

However, as the token-level representation sometimes fails to deal with ambiguous context information, the retrieved neighbors may contain noise that affects the accuracy and robustness of translation results (Zheng et al., 2021). In addition, as an important alternative to traditional Autoregressive Translation (AT) models, Non-Autoregressive Translation (NAT) models (Gu et al., 2018a) achieve significant acceleration regarding the decoding speed by removing the conditional dependency and generating all target tokens in parallel, which also leads to inferior translation accuracy due to the lack of context information. Previous works have shown that the hidden representations encoded by NAT models are of low quality, for example, sometimes the representations of adjacent positions are indistinguishable (Wang et al., 2019; Guo et al., 2019). In this scenario, directly utilizing token-level retrieval can only achieve sub-optimal results as low quality context representations cannot retrieve accurate values.

To deal with the above problems, in this paper, we propose a novel n-gram (Joachims, 1998) based nearest neighbor (n-kNN) retrieval method. Specifically, instead of taking a single hidden representation and its target token as the key and value, we incorporate the hidden representations of adjacent n tokens as the key and the tuple of their corresponding target tokens as the value. By taking

^{*}Equal contribution. Work done when Rui Lv is interning at Microsoft Research Asia.

consecutive tokens into consideration, the datastore provides additional phrase-level information which is more accurate and informative.

During inference, through nearest neighbor retrieval, each position in the n-gram group will obtain a kNN prediction distribution, which is then augmented with the model prediction to determine the final result. However, it is non-trivial to make the retrieved n-gram information fully utilized. For AT models, due to the token by token prediction manner, *n*-gram will degenerate to unigram as only the prediction of the current step can be directly modified. For NAT models, we empirically find that the *n*-gram retrieval brings marginal improvements with the default decoding algorithm. To deal with the challenges, we design different decoding algorithms for AT and NAT models. We integrate the retrieved *n*-gram values into the beam search decoding of the AT model to provide it an opportunity to re-weighting previous translations. For NAT models, we propose a two-pass decoding algorithm where the model is forwarded twice to generate context representations with better quality. We verify that the proposed *n*-gram retrieval and corresponding decoding algorithms are both essential for the success of the whole process.

We evaluate the proposed method on AT and NAT models on both general and multi-domain machine translation tasks. The proposed n-kNN method consistently outperforms the vanilla kNN method, specifically, on domain adaptation tasks, n-kNN achieves 1.03 and 2.76 BLEU scores improvements on average with AT and NAT models respectively. On general translation tasks, n-kNN with the NAT model also brings 0.48 and 1.10 BLEU scores improvements on WMT14 German-English and WMT16 English-Romanian translation tasks.

2 Related Work

2.1 Nearest Neighbor Machine Translation

The k-Nearest-Neighbor Machine Translation (kNN-MT) (Khandelwal et al., 2020) generally contains two steps: datastore creation and kNN prediction. Specifically, given a pre-trained autoregressive machine translation model $f(\cdot)$, the training set that contains bilingual pairs $(x, y) \in (\mathcal{X}, \mathcal{Y})$, we denote the hidden representation when predicting the t-th target token y_t as $h_t = f(x, y_{< t})^1$. Then the datastore is constructed by a single forward pass over each target token in the training set:

$$(\mathcal{K}, \mathcal{V}) = \bigcup_{(x,y) \in (\mathcal{X}, \mathcal{Y})} \{ (h_t, y_t), \forall t \in [1, T_y] \},\$$

where T_y indicates the length of target sentence y, the context representation h_t and the target token y_t are taken as the key and value respectively.

During inference, at each time-step t, the AT model generates the current context representation $\hat{h}_t = f(x, \hat{y}_{< t})$ conditioned on the source sentence x and target tokens generated in previous steps $\hat{y}_{< t}$, which is utilized to query the datastore and retrieve k nearest neighbors $N = \{(h_i, v_i), \forall i \in [1, k]\}$. The kNN prediction probability is then calculated by the distance between the query and retrieved keys,

$$p_t^{\text{kNN}}(y_t|x, \hat{y}_{< t}) \propto \sum_{(h_i, v_i) \in N} \mathbb{1}_{y_t = v_i} \exp(\frac{-d(h_i, h_t)}{\tau}),$$
(1)

where $d(\cdot)$ indicates the l_2 distance and τ the temperature. Finally, the prediction probability of y_t is calculated by interpolating the kNN prediction and AT model prediction with a hyper-parameter λ :

$$p(y_t|x, \hat{y}_{< t}) = \lambda \ p_t^{\text{kNN}}(y_t|x, \hat{y}_{< t})$$
(2)
+ (1 - \lambda) \ p_t^{\text{AT}}(y_t|x, \hat{y}_{< t}).

Recently, some followup works that improve the accuracy (Jiang et al., 2021), the generality (Zheng et al., 2021), the robustness (Jiang et al., 2022), and the efficiency (Wang et al., 2022; Alon et al., 2022; Meng et al., 2021; Martins et al., 2022; Yang et al., 2022) of vanilla kNN-MT are proposed.

2.2 Autoregressive and Non-Autoregressive Machine Translation

Traditional Autoregressive Translation (AT) models generate the target translation word-byword, i.e., given the source sentence x = $(x_1, x_2, ..., x_{T_x})$, the target $y = (y_1, y_2, ..., y_{T_y})$ is modeled as $p(y|x) = \prod_{t=1}^{T_y} p(y_t|y_{<t}, x)$, where $y_{<t}$ indicates the target tokens generated in previous timesteps, T_x and T_y indicate the length of source and target respectively. Non-Autoregressive Translation (NAT) models break the conditional dependency and generate all tokens in parallel, $p(y|x) = p(T_y|x) \cdot \prod_{t=1}^{T_y} p(y_t|x)$, where $p(T_y|x)$ models the target length prediction. To achieve that,

¹We use the hidden representation before the final softmax layer as h, mainly follow the setting in previous works (Khan-

delwal et al., 2020)

the decoder input of NAT models is usually a copy of source representations or an empty sequence constructed with [UNK] or [MASK] tokens (Qian et al., 2020; Ghazvininejad et al., 2019), which leads to the low quality of hidden representations and performance degradation. The vanilla kNN method only considers the autoregressive model, and does not work for the non-autoregressive model according to our experiments. We propose the n-kNN method which performs well on both AT and NAT models.

2.3 N-Gram Methods in Machine Translation

N-gram based methods have been widely utilized in natural language processing tasks, including language modeling (Brown et al., 1992), text classification (Cavnar et al., 1994) and scoring (Kondrak, 2005), statistical machine translation (Marino et al., 2006) and neural machine translation (Shao et al., 2018), etc. In NAT, some works (Shao et al., 2020; Guo et al., 2020) have utilized *n*-gram based loss functions to achieve better results. Different from them, our method is non-parametric and does not change the model parameters.

It is worth noting that (Bapna and Firat, 2019) also introduces n-gram based retrieval to help the adaptation of NMT. Our work differs in two points: 1) their adaption is achieved by retrieving and attending similar source sentences in the sentence level, which requires additional training and may add noise; 2) we concentrate on the non-parametric adaptation of both AT and NAT models through n-gram level retrieval, which has not been studied in the literature to the best of our knowledge.

3 Methodology

We will introduce the proposed n-gram k Nearest Neighbor (n-kNN) method in this section, including the n-gram datastore creation and retrieval augmented decoding for AT and NAT models.

3.1 N-Gram Datastore Creation

Given a translation pair $(x, y) \in (\mathcal{X}, \mathcal{Y})$ in the training set, for target tokens $y = (y_1, y_2, ..., y_{T_y})$, the corresponding context representations are denoted as $h = (h_1, h_2, ..., h_{T_y})$. We denote the *n*-gram representations as $g(h_t) = (h_{t-n+1}, ..., h_t)$, then we can collect all possible *n*-gram representations in *y* as:

$$\mathcal{K} = \{ f(g(h_t)), n \le t \le T_y \},\$$

where $f(\cdot)$ indicates the integration function of *n*-gram representations, with several common choices including concatenation, mean pooling, etc. We utilize mean pooling in our paper, i.e.,

$$f(g(h_t)) = \frac{1}{n} \sum_{i=1}^{n} h_{t-i+1},$$

The corresponding *n*-gram target tokens can be denoted as:

$$\mathcal{V} = \{g(y_t), n \le t \le T_y\}\},\$$

where $g(y_t) = (y_{t-n+1}, ..., y_t)$, i.e., each key is a tuple with *n* tokens. Then $(\mathcal{K}, \mathcal{V})$ is utilized to create the *n*-gram datastore. It is worth noting that the scale of *n*-gram datastore is similar to the original unigram counterpart, which contains $(T_y - n + 1)$ and T_y key-value pairs for each sentence respectively, and the dimension of key vectors is also the same with mean pooling integration. The proposed *n*-gram level datastore contains phraselevel information, which helps the model better distinguish ambiguous token representations.

After the datastore is created, another important procedure is retrieving it while inference. Given an *n*-gram query $q_t = f(g(\hat{h}_t))$ generated by the model, we retrieve its k nearest neighbors from the datastore, denoted as

$$N_t = \{ (f(g(h_t^i)), g(v_t^i)), \forall i \in [1, k] \}, \quad (3)$$

which contains k key representations and value tokens². As each position will be covered by multiple n-gram objects, e.g., h_2 exists in consecutive 2-grams (h_1, h_2) and (h_2, h_3) , how to fully utilize the information contained in retrieved n-grams is a non-trivial problem. We propose tailored retrieval algorithms for AT and NAT models respectively considering their different nature in inference, and describe them in Section 3.2 and Section 3.3.

3.2 N-Gram Augmented Beam Search for AT

Beam search (Graves, 2012) has become the de facto approach for searching optimal decoding results in autoregressive models. In each translation step t, it maintains b topmost translations \hat{y}_t^3 with corresponding hidden representations \hat{h}_t .

²Target tokens in the datastore are represented as v, while y in other cases.

 $^{^{3}}$ We omit the beam index in the following as the computation for each beam is the same.

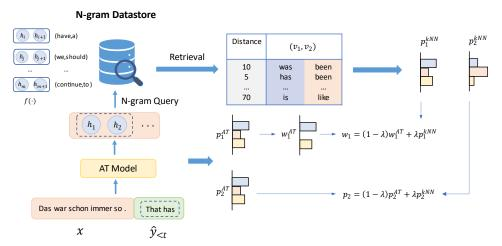


Figure 1: An illustration of *n*-*k*NN on AT with n = 2 as an example. h_1 and h_2 indicate the hidden representation of "That" and "has" respectively and we incorporate them with mean pooling $f(\cdot)$, while p_1^{AT} and p_2^{AT} indicate the prediction distributions of the two steps, w_1 is the beam weight of the first token. The *n*-gram retrieved values are utilized to update the beam weight as well as help the current prediction.

For the current step t where the prediction has not been made yet, we use the query h_t , the retrieved key and value in the current step h_t and v_t to calculate the kNN prediction, and integrate it with the original model prediction following Eqn (2). As for the previous steps in the n-gram, due to the left-to-right generation manner of AT models, their predictions have been determined and thus the retrieved *n*-gram results for the previous steps cannot directly change their predictions. Instead, we use them to modify the beam weights of previous steps, which are calculated by accumulating the translation probability of each predicted token so far. Specifically, we cache the prediction probability of the previous step $p_{t-1}^{\text{AT}}(y_{t-1}|x, \hat{y}_{< t-1})$ in each decoding step. Given the retrieved n-gram neighbors N_t , the kNN distribution for values retrieved at different steps can be denoted as:

$$p_{t-i}^{\text{n-kNN}} \propto \sum_{(f(g(h_t)), g(v_t)) \in N_t} \mathbb{1}_{\hat{y}_{t-i} = v_{t-i}} \exp(\frac{-a_t}{\tau}),$$
(4)

where $i \in [0, n - 1]$ denotes position offsets in the *n*-gram. \hat{y}_{t-i} and v_{t-i} indicate the current prediction and its value in the retrieved *n*-grams respectively, and we use the same weight for values in the same *n*-gram since $d_t = d(f(g(h_t)), q_t)$ is equivalent for all positions on q_t . Therefore, Eqn (4) measures the *k*NN distribution of retrieved tokens that are at both the previous and current prediction steps. For the *k*NN prediction of the previous step, we use it to update the beam score to re-weight the predictions, denoted as:

$$w(y_{t-i}|y_{< t-i}) = (1-\lambda)w(y_{t-i}|y_{< t-i}) + \lambda p_{t-i}^{n-kNN},$$

where $w(y_{t-i}|y_{< t-i})$ denotes the beam weight of the (t - i)-th position. And for the current step, the *k*NN prediction is augmented with the model prediction in a similar way as Eqn (2) for the final probability:

$$p(y_t|x, y_{< t}) = (1 - \lambda)p_t^{\mathrm{AT}}(y_t|x, y_{< t}) + \lambda p_t^{\mathrm{n-kNN}}.$$

As a result, on one hand, the proposed n-gram kNN method helps the model prediction of the current step considering phrase-level information through traditional prediction interpolating; on the other hand, it also enables the AT model to refine previous decisions by changing their weights according to the retrieved results. We provide an illustration of the proposed n-gram augmented beam search process in Figure 1.

3.3 Two-Pass Decoding Algorithm for NAT

As introduced in Section 2.2, the decoder input of NAT model contains little target information, which makes the generated hidden representation of poor quality and indistinguishable. To alleviate the problem, we design a two-pass decoding algorithm equipped with n-gram retrieval for NAT, which only happens in inference and does not change the training of the model. Specifically, given the source sentence x, the NAT model generates a candidate translation in the first pass:

$$p(\hat{y}|x) = p(T_y|x) \cdot \prod_{t=1}^{T_y} p(\hat{y}_t|x),$$
 (5)

where $\hat{y} = (\hat{y}_1, \hat{y}_2, ..., \hat{y}_{T_y})$ indicates the translation results in the first pass, which is fed into the model

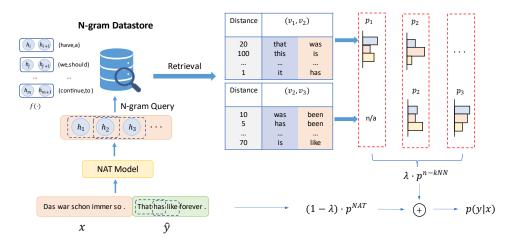


Figure 2: An illustration of n-kNN on NAT with n = 2 as an example. h_1, h_2, h_3 represent the hidden representations for "That", "has" and "like" respectively. And $f(g(h_1, h_2))$ and $f(g(h_2, h_3))$ are taken as two queries on step 1 and 2 respectively. The kNN distributions regrading the same position in different retrieved values (p_2 in this example) are augmented to perform joint prediction.

as the decoder input of the second pass:

$$p(y|x,\hat{y}) = \prod_{t=1}^{T_y} p(y|\hat{y}_t, x).$$
 (6)

The length prediction is omitted in the second pass as it has been determined in the first pass. We take the hidden representation in the second pass as the key when creating the datastore, as well as the query utilized in retrieval.

Different from AT, the NAT model generates all tokens in parallel. Then given the query at the *t*-th position $q_t = f(g(\hat{h}_t))$, the retrieved neighbors N_t defined in Eqn (3), the *k*NN prediction for each element is calculated as:

$$p_{t}^{n\text{-kNN}}(y_{t-i}|x,\hat{y},N_{t}) \propto (7)$$

$$\sum_{(f(g(h_{t})),g(v_{t}))\in N_{t}} \mathbb{1}_{y_{t-i}=v_{t-i}} \exp(\frac{-d_{t}}{\tau}),$$

where $i \in [0, n - 1]$ denotes position offsets in the *n*-gram, v_{t-i} denotes the corresponding retrieved value, and $d_t = d(f(h_t), q_t)$ denotes the same weight for all values in the retrieved *n*-gram. The *k*NN predictions regarding the *t*-th step in different *n*-grams are augmented to construct the overall *k*NN prediction:

$$p^{\text{n-kNN}}(y_t|x,\hat{y}) = \sum_{j=0}^{n-1} p_t^{\text{n-kNN}}(y_t|x,\hat{y}, N_{t+j}).$$
(8)

Then the final prediction probability of the NAT model is calculated as the interpolation of the n-gram kNN prediction as well as the original prediction:

$$p(y_t|x) = \lambda p^{\text{n-kNN}}(y_t|x, \hat{y}) + (1-\lambda)p^{\text{NAT}}(y_t|x, \hat{y}).$$

The illustration of utilizing n-kNN in NAT is shown in Figure 2.

3.4 Discussion

The proposed method differs from the vanilla tokenlevel kNN in the following aspects. 1) By storing and retrieving via *n*-gram representation, the model is able to utilize the phrase-level information in the dataset, which is richer than the token information, to alleviate the inaccurate translation of ambiguous tokens. 2) The *n*-gram retrieval makes the AT model able to re-weight the previous translations in each step, e.g., emphasizing the token that appears many times in retrieved *n*-grams, or reducing the importance of tokens that are rarely retrieved and probably incorrect. And on the NAT model, the proposed n-gram kNN can reduce the error rate of repetitive translations, a well-known problem of NAT models, with the help of n-gram representation (Shao et al., 2020; Guo et al., 2020). 4) As we introduced in Section 3.1, the datastore constructed by the n-kNN method contains similar number of key-value pairs as the vanilla unigram kNN. And the dimension of query/key is also the same. Therefore, *n*-*k*NN has similar time and space computational as vanilla kNN. 5) The proposed method is orthogonal to recent works that improve the performance or efficiency of the vanilla kNN (Zheng et al., 2021; Jiang et al., 2021; He et al., 2021; Wang et al., 2022).

4 **Experiments**

We evaluate the proposed method on both domain adaptation and general machine translation tasks,

Table 1: The SacreBLEU scores of the proposed n-kNN method and the baseline methods with AT and NAT models on the De-En multi-domain tasks. " \uparrow " indicate the improvement of the n-kNN over kNN is significant at the level of 0.01. The Base AT model is the WMT19 de-en winner, while the Base NAT model is trained on WMT14 De-En by ourselves. The baseline scores are reported by our own implementation of kNN.

| Models | IT | Koran | Law | Medical | Aver |
|-------------|---------------------------|---------------------------|---------------------------|---------|---------------------------|
| Base AT | 37.97 | 16.90 | 45.85 | 40.49 | 35.30 |
| + kNN | 44.54 | 20.38 | 60.98 | 54.22 | 45.03 |
| + n- k NN | 46.42 [↑] | 21.39 [↑] | 61.98 | 55.271 | 46.26 [↑] |
| Base NAT | 30.60 | 10.42 | 33.89 | 30.15 | 26.26 |
| + kNN | 30.59 | 10.46 | 33.85 | 30.06 | 26.24 |
| + n- k NN | 31.43 [↑] | 10.93 [↑] | 37.77 [↑] | 35.951 | 29.02 [↑] |

Table 2: The tokenized BLEU scores of NAT model with the proposed n-kNN method and the baseline methods on IWSLT14 De-En, WMT14 De-En and WMT16 En-Ro general machine translation datasets. " \uparrow " indicates the improvement of the n-kNN over the kNN is significant at the level of 0.01.

| Models | IWSLT14 De-En | WMT14 De-En | WMT16 En-Ro |
|------------|---------------------------|---------------------------|---------------------------|
| Base NAT | 29.65 | 30.09 | 29.02 |
| + kNN | 29.03 | 30.04 | 28.92 |
| +n- k NN | 30.72 [↑] | 30.57 [↑] | 30.12 [↑] |

as well as AT and NAT models respectively. We start with the experimental setup, and please refer to Appendix A.1 for more details.

4.1 Experimental Setup

Datasets For domain adaptation, we follow the previous works (Khandelwal et al., 2020; Zheng et al., 2021; Jiang et al., 2021) and utilize the multi-domain dataset released by Aharoni and Goldberg (2020). We consider four domains named Koran, IT, Medical and Law. And we use the widely adopted benchmark datasets for the general translation (Gu et al., 2018a; Guo et al., 2019; Wang et al., 2019), including IWSLT14 German-English (IWSLT De-En)⁴, WMT14 German-English (WMT De-En)⁵, and WMT16 English-Romanian (WMT En-Ro)⁶. To the best of our knowledge, we are the first to use the k-Nearest-Neighbor method on NAT, so we adopt sequence-level knowledge distillation (Kim and Rush, 2016) on WMT14 De-EN dataset to train the NAT model following the common practice (Gu et al., 2018a), and raw datasets for other tasks. We

⁵https://www.statmt.org/wmt14/

tokenize the sentences by Moses⁷ (Koehn et al., 2007) and segment each word into subwords using Byte-Pair Encoding (BPE) (Sennrich et al., 2015). We use the bpecodes provided by Ng et al. (2019) for domain adaptation datasets, and generate from scratch for general datasets.

Model Configurations We utilize the Transformer model (Vaswani et al., 2017) as the autoregressive backbone model, while GLAT (Qian et al., 2020) for the non-autoregressive model. For domain adaptation tasks, we use the winner model (Ng et al., 2019) of the WMT19 German-English translation task as the pre-trained AT model, following previous works (Khandelwal et al., 2020). And we use the NAT model trained on the WMT14 De-En dataset as the pre-trained NAT model.

In the implementation, we adopt fairseq⁸ for NMT models and faiss⁹ for kNN to reproduce the baselines as well as build our method. For all datasets, we use faiss to learn 4k cluster centroids, and search 32 clusters in inference. We tune all hyper-parameters on the valid set of each task and set n = 2, k = 8, $\tau = 10$ for all experiments. The hyper-parameter λ is tuned for each task independently. We analyze the memory usage of the proposed n-kNN as well as the vanilla kNN in Appendix A.1.

Baseline and Evaluation We denote the model trained on general tasks as Base AT/NAT model. We consider the vanilla kNN method as the baseline, and we denote our method as n-kNN. We use SacreBLEU¹⁰ (Post, 2018) to measure the case-sensitive detokenized BLEU (Papineni et al.,

⁴https://wit3.fbk.eu/

translation-task

⁶https://www.statmt.org/wmt16/ translation-task

⁷https://github.com/moses-smt/mosesdecoder

⁸https://github.com/pytorch/fairseq

⁹https://github.com/facebookresearch/faiss

¹⁰https://github.com/mjpost/sacrebleu

| coding algorithm. | |
|---|-------|
| Models | IT |
| (1): Base AT | 37.97 |
| (2): (1) + kNN | 44.54 |
| (3): (2) + Update Beam | 45.63 |
| (4): (1) + n - k NN w/o Update Beam | 44.27 |
| (5): n - k NN + Update Beam | 46.42 |
| (1): Base NAT | 30.60 |
| (2): (1) + kNN | 30.59 |
| (3): (1) + n - k NN | 31.21 |
| (4): (1) + Two-Pass | 31.19 |
| (5): (2) + Two-Pass | 31.39 |
| (6): n - k NN + Two-Pass | 31.43 |

Table 3: The ablation study on AT and NAT models

regarding the proposed n-kNN and corresponding de-

 $\begin{array}{c}
(4): (1) + 1W0 - Pass \\
(5): (2) + Two - Pass \\
(6): n-kNN + Two - Pass \\
\end{array} \qquad 31.39 \\
(31.43 \\
2002) \text{ scores on domain adaptation tasks, and case-} \\
\end{array}$

sensitive tokenized BLEU scores on general translation tasks, to keep consistent with settings in previous works.

4.2 Main Results

The results of our method on domain adaptation and general translation are listed in Table 1 and Table 2 respectively. From Table 1, the proposed nkNN method consistently outperforms the vanilla kNN method on different domains and models. For AT models, n-kNN brings 1.03 BLEU score improvements on average. And for NAT models, the vanilla kNN fails to provide better results on all domains, indicating that the values cannot be accurately retrieved by the unigram hidden representations. On the contrary, the proposed n-kNN method brings significant improvements on all domains with 2.76 BLEU scores on average, showing that the *n*-gram representation as well as the equipped two-pass decoding algorithm can successfully store and retrieval informative context representations.

As for the results on general translation tasks, the proposed n-kNN method also brings consistent improvements over the vanilla kNN method. Specifically, on the NAT model, n-kNN brings 0.48 and 1.10 improvements of BLEU scores on WMT14 De-En and WMT16 En-Ro tasks respectively. Note that the proposed method is model agnostic, and expected to bring improvements when applied on other NAT models.

4.3 Ablation Study

We conduct various ablation studies in this subsection to verify the proposed components including n-gram datastore creation and corresponding decoding algorithms for AT and NAT.

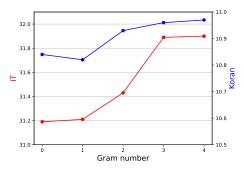


Figure 3: The performance of n-kNN NAT with different n-gram numbers on IT and Koran domain.

Table 4: The top-5 accuracy of the datastore and the ratio of repetitive translation error of different models. Evaluation is conducted on the NAT model and IWSLT14 De-En dataset.

| Models | Top-5 Acc | Rep. Ratio |
|------------|-----------|------------|
| Base NAT | 23.24% | 4.37% |
| + kNN | 23.17% | 4.39% |
| +n- k NN | 31.20% | 3.46% |

The ablation study results are listed in Table 3. For AT model, we can find that if only using the keys related to the current timestep, the *n*-gram performance is actually inferior to the unigram counterpart (setting (4) verse (2)). But when updating beam scores using the keys before the current timestep, the information contained in retrieved *n*-grams can be fully utilized, and achieve better performance (setting (5) verse (4)).

As for the ablation study of NAT model, according to Table 3, with the vanilla one-pass decoding algorithm, the unigram method fails to provide useful information with ambiguous representations, and thus performs even worse than the raw model. The proposed n-kNN method performs better than the baseline as n-gram representations can help alleviate the errors that unigram makes. When equipped with the proposed two-pass decoding, both vanilla kNN and n-kNN bring improvements over the baseline, showing the importance of good representations. And the proposed n-gram retrieval and two-pass decoding are complementary to each other for achieving good results.

Ablation on Gram Number n We set n = 2for the main results to show the generality of our method, which can be easily scaled to larger numbers. We study the performance of n-kNN on the NAT model with different n-gram numbers in Figure 3. Setting n = 1, i.e., vanilla kNN, does not provide consistent improvements. With $n \ge 2$, nkNN significantly outperforms kNN, and the per-

| De-En Medical | task for NAL the bold flancs represent the repetitive words in translation results. |
|--------------------|---|
| Source: | als kind zeichnete ich ständig comicbücher und so. |
| Target: | and i was, as a kid, constantly drawing comic books, and so on. |
| Basic AT: | as a kid, i was constantly drawing comic books <i>and things</i> . |
| kNN-AT: | as a kid, i was cartooning comic books all the time, <i>so on</i> . |
| n- k NN-AT: | as a kid, i was constantly drawing comic books, and so on. |
| Source: | Vorne sind die vielfach gerüschten und mit Stickereien versehenen Kleider geschlossen, oroft mit einem Schleier, hinten hingegen gehen sie den Rücken hinab und enden oft in einer Schleppe. |
| Target: | At the front , dresses with numerous ruffles and embroidery are in , often with a veil , while to the rear they run down the back and often end in a train . |
| Basic NAT: | In the front are closed clothes, which are often <i>and and</i> fitted with embroidery, often with a veil, but at the back they go down their back and often end in a tol. |
| kNN-NAT: | In the front are closed <i>of of often of and of</i> with embroidery, often with a veil, but at the back they go down their back and often end in a to. |
| <i>n-k</i> NN-NAT: | In the front are closed clothes ,which are often <i>armed and</i> fitted with embroidery , often with a veil , but at the back they go down their backs and often end in a tol . |

Table 5: Some cases of the translation results of different models on the IWSLT14 De-En for AT and the WMT14 De-En Medical task for NAT. The bold italics represent the repetitive words in translation results.

formance is better with larger ns. The improvements over n > 3 become marginal, and we conjecture the reason is that the extra co-occurrence information and the noise provided by large n-grams cancel out each other.

4.4 Analyses

We provide fine-grained analyses of the proposed method in this subsection. NAT models can achieve high decoding speed but with the problem of repetitive translations, as stated in Section 1. In Table 4, we calculate the ratio of repetitive translation errors and the top-5 prediction accuracy to measure the quality of the datastore built by different methods. For the repetitive translation error, n-kNN is able to reduce the repetition rate by $\sim 1\%$ in a nonparametric way. In addition, we calculate the top-5 prediction accuracy to measure the quality of the datastore built by different methods. Specifically, given 5 retrieved neighbors from the datastore, it is considered accurate if the golden target token appears in it. As a result, the proposed n-kNN method achieves higher accuracy than baselines, indicating the better quality of the datastore. In addition, on the AT model, we verify the better disambiguation ability carried by n-kNN over the vanilla kNN through the Word Sense Disambiguation (WSD) test (Rios Gonzales et al., 2017), as shown in Appendix A.2.

4.5 Case Study

We provide case studies in this subsection to intuitively show the improvements brought by the proposed n-kNN method. Table 5 shows cases from the general IWSLT14 De-En domain and the Medical domain, on AT and NAT models respectively. We can find that in both cases, the proposed method corrects the ambiguous translation error for AT and the repetitive translation error of NAT, i.e., from "and things" to "and so on", and from "and and " to "armed and", showing the benefits brought by utilizing more distinguishable context representation of *n*-grams.

5 Conclusion

In this paper, we propose a novel n-gram k nearest neighbor method which can be utilized on both autoregressive and non-autoregressive models. Instead of taking the unigram context representation as the key and query of the datastore, we use the consecutive n-gram representations as well as their corresponding target tokens as the key and value to construct the datastore. In inference, to fully utilize the information in the retrieved *n*-gram values, we design tailored decoding algorithms for AT and NAT models considering their different decoding manner, i.e., the *n*-gram augmented beam search decoding for AT, and the two-pass decoding for NAT. In experiments, the proposed n-kNN method consistently outperforms the vanilla kNN on both general and domain adaptation translation tasks, with 1.03 and 2.67 BLEU score improvements on average on AT and NAT models respectively. In the future, we plan to extend our method to other scenarios where source information is crucial such as document translation, text summarization, etc. Limitations are discussed in Appendix A.4.

References

- Roee Aharoni and Yoav Goldberg. 2020. Unsupervised domain clusters in pretrained language models. *arXiv preprint arXiv:2004.02105*.
- Uri Alon, Frank F Xu, Junxian He, Sudipta Sengupta, Dan Roth, and Graham Neubig. 2022. Neuro-symbolic language modeling with automaton-augmented retrieval. *arXiv preprint arXiv:2201.12431*.
- Oron Ashual, Shelly Sheynin, Adam Polyak, Uriel Singer, Oran Gafni, Eliya Nachmani, and Yaniv Taigman. 2022. Knn-diffusion: Image generation via large-scale retrieval. *arXiv preprint arXiv:2204.02849*.
- Dzmitry Bahdanau, Kyunghyun Cho, and Yoshua Bengio. 2014. Neural machine translation by jointly learning to align and translate. *arXiv preprint arXiv:1409.0473*.
- Ankur Bapna and Orhan Firat. 2019. Non-parametric adaptation for neural machine translation. *arXiv* preprint arXiv:1903.00058.
- Peter F Brown, Vincent J Della Pietra, Peter V Desouza, Jennifer C Lai, and Robert L Mercer. 1992. Classbased n-gram models of natural language. *Computational linguistics*, 18(4):467–480.
- Qian Cao and Deyi Xiong. 2018. Encoding gated translation memory into neural machine translation. In *Proceedings of the 2018 Conference on Empirical Methods in Natural Language Processing*, pages 3042–3047.
- William B Cavnar, John M Trenkle, et al. 1994. Ngram-based text categorization. In *Proceedings* of SDAIR-94, 3rd annual symposium on document analysis and information retrieval, volume 161175. Citeseer.
- Yichao Du, Weizhi Wang, Zhirui Zhang, Boxing Chen, Tong Xu, Jun Xie, and Enhong Chen. 2022. Nonparametric domain adaptation for end-to-end speech translation. *arXiv preprint arXiv:2205.11211*.
- Marjan Ghazvininejad, Omer Levy, Yinhan Liu, and Luke Zettlemoyer. 2019. Mask-predict: Parallel decoding of conditional masked language models. *arXiv preprint arXiv:1904.09324*.
- Alex Graves. 2012. Sequence transduction with recurrent neural networks. *arXiv preprint arXiv:1211.3711*.
- Jiatao Gu, James Bradbury, Caiming Xiong, Victor OK Li, and Richard Socher. 2018a. Non-autoregressive neural machine translation. In *International Conference on Learning Representations*.
- Jiatao Gu, Yong Wang, Kyunghyun Cho, and Victor OK Li. 2018b. Search engine guided neural machine translation. In *Proceedings of the AAAI Conference on Artificial Intelligence*, volume 32.

- Junliang Guo, Xu Tan, Di He, Tao Qin, Linli Xu, and Tie-Yan Liu. 2019. Non-autoregressive neural machine translation with enhanced decoder input. In *Proceedings of the AAAI conference on artificial intelligence*, volume 33, pages 3723–3730.
- Junliang Guo, Linli Xu, and Enhong Chen. 2020. Jointly masked sequence-to-sequence model for nonautoregressive neural machine translation. In *Proceedings of the 58th Annual Meeting of the Association for Computational Linguistics*, pages 376–385.
- Junxian He, Graham Neubig, and Taylor Berg-Kirkpatrick. 2021. Efficient nearest neighbor language models. arXiv preprint arXiv:2109.04212.
- Hui Jiang, Ziyao Lu, Fandong Meng, Chulun Zhou, Jie Zhou, Degen Huang, and Jinsong Su. 2022. Towards robust k-nearest-neighbor machine translation. arXiv preprint arXiv:2210.08808.
- Qingnan Jiang, Mingxuan Wang, Jun Cao, Shanbo Cheng, Shujian Huang, and Lei Li. 2021. Learning kernel-smoothed machine translation with retrieved examples. *arXiv preprint arXiv:2109.09991*.
- Thorsten Joachims. 1998. Text categorization with support vector machines: Learning with many relevant features. In *European conference on machine learning*, pages 137–142. Springer.
- Urvashi Khandelwal, Angela Fan, Dan Jurafsky, Luke Zettlemoyer, and Mike Lewis. 2020. Nearest neighbor machine translation. *arXiv preprint arXiv:2010.00710*.
- Urvashi Khandelwal, Omer Levy, Dan Jurafsky, Luke Zettlemoyer, and Mike Lewis. 2019. Generalization through memorization: Nearest neighbor language models. *arXiv preprint arXiv:1911.00172*.
- Yoon Kim and Alexander M Rush. 2016. Sequencelevel knowledge distillation. *arXiv preprint arXiv:1606.07947*.
- Philipp Koehn, Hieu Hoang, Alexandra Birch, Chris Callison-Burch, Marcello Federico, Nicola Bertoldi, Brooke Cowan, Wade Shen, Christine Moran, Richard Zens, et al. 2007. Moses: Open source toolkit for statistical machine translation. In *Proceedings of the 45th annual meeting of the ACL on interactive poster and demonstration sessions*, pages 177–180.
- Grzegorz Kondrak. 2005. N-gram similarity and distance. In International symposium on string processing and information retrieval, pages 115–126. Springer.
- José B Marino, Rafael E Banchs, Josep M Crego, Adrià de Gispert, Patrik Lambert, José AR Fonollosa, and Marta R Costa-jussà. 2006. N-gram-based machine translation. *Computational linguistics*, 32(4):527– 549.

- Pedro Henrique Martins, Zita Marinho, and André FT Martins. 2022. Chunk-based nearest neighbor machine translation. *arXiv preprint arXiv:2205.12230*.
- Yuxian Meng, Xiaoya Li, Xiayu Zheng, Fei Wu, Xiaofei Sun, Tianwei Zhang, and Jiwei Li. 2021. Fast nearest neighbor machine translation. arXiv preprint arXiv:2105.14528.
- Nathan Ng, Kyra Yee, Alexei Baevski, Myle Ott, Michael Auli, and Sergey Edunov. 2019. Facebook fair's wmt19 news translation task submission. *arXiv preprint arXiv:1907.06616*.
- Kishore Papineni, Salim Roukos, Todd Ward, and Wei-Jing Zhu. 2002. Bleu: a method for automatic evaluation of machine translation. In *Proceedings of the* 40th annual meeting of the Association for Computational Linguistics, pages 311–318.
- Matt Post. 2018. A call for clarity in reporting bleu scores. *arXiv preprint arXiv:1804.08771*.
- Lihua Qian, Hao Zhou, Yu Bao, Mingxuan Wang, Lin Qiu, Weinan Zhang, Yong Yu, and Lei Li. 2020. Glancing transformer for non-autoregressive neural machine translation. *arXiv preprint arXiv:2008.07905*.
- Annette Rios Gonzales, Laura Mascarell, and Rico Sennrich. 2017. Improving word sense disambiguation in neural machine translation with sense embeddings. In *Proceedings of the Second Conference on Machine Translation*, pages 11–19, Copenhagen, Denmark. Association for Computational Linguistics.
- Rico Sennrich, Barry Haddow, and Alexandra Birch. 2015. Neural machine translation of rare words with subword units. *arXiv preprint arXiv:1508.07909*.
- Chenze Shao, Yang Feng, and Xilin Chen. 2018. Greedy search with probabilistic n-gram matching for neural machine translation. *arXiv preprint arXiv:1809.03132*.
- Chenze Shao, Jinchao Zhang, Yang Feng, Fandong Meng, and Jie Zhou. 2020. Minimizing the bag-ofngrams difference for non-autoregressive neural machine translation. In *Proceedings of the AAAI conference on artificial intelligence*, volume 34, pages 198–205.
- Ashish Vaswani, Noam Shazeer, Niki Parmar, Jakob Uszkoreit, Llion Jones, Aidan N Gomez, Łukasz Kaiser, and Illia Polosukhin. 2017. Attention is all you need. In *Advances in neural information processing systems*, pages 5998–6008.
- Dexin Wang, Kai Fan, Boxing Chen, and Deyi Xiong. 2022. Efficient cluster-based k-nearest-neighbor machine translation. *arXiv preprint arXiv:2204.06175*.
- Yiren Wang, Fei Tian, Di He, Tao Qin, ChengXiang Zhai, and Tie-Yan Liu. 2019. Non-autoregressive machine translation with auxiliary regularization. In

Proceedings of the AAAI conference on artificial intelligence, volume 33, pages 5377–5384.

- Zhixian Yang, Renliang Sun, and Xiaojun Wan. 2022. Nearest neighbor knowledge distillation for neural machine translation. In Proceedings of the 2022 Conference of the North American Chapter of the Association for Computational Linguistics: Human Language Technologies, pages 5546–5556, Seattle, United States. Association for Computational Linguistics.
- Jingyi Zhang, Masao Utiyama, Eiichro Sumita, Graham Neubig, and Satoshi Nakamura. 2018. Guiding neural machine translation with retrieved translation pieces. *arXiv preprint arXiv:1804.02559*.
- Xin Zheng, Zhirui Zhang, Junliang Guo, Shujian Huang, Boxing Chen, Weihua Luo, and Jiajun Chen. 2021. Adaptive nearest neighbor machine translation. arXiv preprint arXiv:2105.13022.

Table 6: Statistics of the multi-domain dataset.

| Dataset | IT | Medical | Koran | Laws |
|---------|------|---------|-------|------|
| Train | 223k | 248k | 18k | 467k |
| Dev | 2k | 2k | 2k | 2k |
| Test | 2k | 2k | 2k | 2k |

Table 7: Statistics of the general dataset.

| Dataset | IWSLT14 | WMT14 | WMT16 |
|---------|---------|-------|-------|
| | De-En | De-En | En-Ro |
| Train | 157k | 4.5M | 610k |
| Dev | 7k | 3k | 2k |
| Test | 7k | 3k | 2k |

A Appendix

A.1 Experiment Setup

For the considered four domains include Koran, IT, Medical and Law, their statistics are listed in Table 6. For the general dataset including IWSLT14 De-En, WMT14 De-En and WMT16 En-Ro, their statistics are listed in Table 7. We strictly follow the split of training/valid/test sets utilized in previous works. The memory usage is listed in Table 8, where we report the size of the faiss index, and we can find that n-kNN has similar memory usage as the vanilla kNN after the approximation of faiss.

For the model architecture, on general translation tasks, we use the base Transformer setting ($d_{\text{hidden}} = 512$, $d_{\text{ffn}} = 2048$, $n_{\text{layer}} = 6$, $n_{\text{head}} = 8$) for WMT tasks, and a smaller setting ($d_{\text{ffn}} = 1024$, $n_{\text{head}} = 4$) for the IWSLT task.

In addition, we list the per-sentence decoding latency of different models on the test set of IWSLT14 De-En in Table 9, tested on an NVIDIA P100 GPU. The results demonstrate that the *n*gram retrieval has a similar decoding speed with the unigram baseline as we have discussed in Section 3.4. It is worth noting that while both kNN and n-kNN models are slower than the base model, recent works (He et al., 2021; Wang et al., 2022; Alon et al., 2022) that improve the efficiency of kNN based models can also be utilized in the proposed n-kNN model smoothly. We take the application for future work.

Table 8: Memory usage of kNN and n-kNN.

| Memory Size | IT | Medical | Koran | Laws |
|--------------|------|--------------|-------|------|
| kNN $n-k$ NN | 266M | 492 M | 54M | 1.3G |
| | 266M | 492 M | 54M | 1.3G |

Table 9: The inference latency of different models on the IWSLT14 De-En test set.

| Models | Latency | Models | Latency |
|----------------|---------|----------------|---------|
| Base AT | 245ms | Two-Pass NAT | 45ms |
| + k NN | 552ms | + k NN | 66ms |
| + n - k NN | 574ms | + n - k NN | 75ms |

| Table 10: | The accuracy | rate o | f ambiguous | words | test |
|-----------|--------------|--------|-------------|-------|------|
| on the AT | model. | | | | |

| Models | Base AT | + kNN | +n- k NN |
|--------|---------|--------|------------|
| Acc | 91.34% | 91.49% | 95.88% |

A.2 Word Sense Disambiguation Test

As we introduced in Section 1, the same word often has different senses given different context, and the token-level representations sometimes fail to deal with ambiguous context information. To demonstrate that n-kNN can alleviate this problem, we conduct the word sense disambiguation test on the ContraWSD (Rios Gonzales et al., 2017) dataset, which consists of sentence pairs with ambiguous German words extracted from the WMT German-English dataset. Specifically, each sentence pair has a reference translation and a set of contrastive translations, which are composed by replacing the ambiguous words of the reference translation with one of its other meanings. As an example, we consider one German word Schlange, which will be translated to snake with the current context. And the word also has three ambiguous translations: serpent, line, queue. In the contrastive translated sentences, the word *snake* in the reference translation will be replaced by one of these ambiguous words, and then the source sentence will have four references, one is the golden reference and the other three are contrastive references. If the model assigns a higher BLEU Score to the golden reference than to all contrastive translations, it is counted as a correct decision. We use the AT models trained on the WMT14 DE-EN dataset to do the ambiguous test and list the accuracy rates in Table 10. The results indicate that the unigram kNN method performs similarly to the base model, i.e., does not promote the disambiguation ability of the model. And our method achieves better accuracy when distinguishing ambiguous words by using phrase-level information.

A.3 Case Study

we provide extra case studies of the proposed n-kNN method on both AT and NAT models in Table 11. On the contrary, due to the low quality of keys and queries as well as the inaccurately retrieved values for NAT models, the vanilla kNN method fails to provide better results on neither general nor domain adaptation translations.

A.4 Limitations

The main limitation of our work is akin to that of the vanilla kNN work, i.e., we need to load a datastore in inference which will slower the decoding speed since an additional retrieval procedure is introduced. We plan to accelerate the retrieval process by reducing the dimension of representation, using clustering methods to reduce the number of keys contained in the datastore, etc.

| Source: | wenn bei Ihnen eine Erkrankung Ihres Immunsystems diagnostiziert ist . |
|----------------|--|
| Target: | If you have been diagnosed as having a disorder of your immune system . |
| Basic AT: | if you are diagnosed with a disease of your immune system. |
| kNN-AT: | if you have Wegener ; s granulomatosis . |
| n- k NN-AT: | if you have been diagnosed with a disease of your immune system. |
| Source: | NovoNorm ist ein orales Antidiabetikum, das Repaglinid enthält und das Ihrer Bauchspeicheldrüse hilft, mehr Insulin zu produzieren und damit Ihren Blutzucker (Glucose) zu senken. |
| Target: | NovoNorm is an oral antidiabetic agent containing repaglinide which helps your pancreas produce more insulin and thereby lower your blood sugar (glucose). |
| Basic NAT: | NovoNorm is an oral antidiabetic that contains repaglinide and <i>helps helps</i> your pancreas to produce more insulin and thus reduce blood <i>glucose (glucose)</i> . |
| kNN-NAT: | NovoNorm is an oral antidiabetic that contains repaglinide and <i>helps helps</i> your pancreas to produce more insulin and thus reduce blood <i>glucose (glucose)</i> . |
| n- k NN-NAT: | NovoNorm is an oral antidiabetic containing repaglinide which <i>helps</i> your pancreas produce more insulin and thereby and reduce your <i>glucose</i> . |

Table 11: Some cases of the translation results of different models on the IWSLT14 De-En for AT and the WMT14 De-En Medical task for NAT. The bold italics represent the repetitive words in translation results.