Chuang Zhao College of Management and Economics, Tianjin University Tianjin, China zhaochuang@tju.edu.cn Hongke Zhao College of Management and Economics, Tianjin University Tianjin, China hongke@tju.edu.cn Ming HE AI Lab at Lenovo Research Beijin, China heming01@foxmail.com

Jian Zhang School of Cyberspace Security, Hangzhou Dianzi University Hangzhou, China zhang.jian-94@outlook.com

# ABSTRACT

Cross-domain recommendation aims to leverage knowledge from multiple domains to alleviate the data sparsity and cold-start problems in traditional recommender systems. One popular paradigm is to employ overlapping user representations to establish domain connections, thereby improving recommendation performance in all scenarios. Nevertheless, the general practice of this approach is to train user embeddings in each domain separately and then aggregate them in a plain manner, often ignoring potential cross-domain similarities between users and items. Furthermore, considering that their training objective is recommendation task-oriented without specific regularizations, the optimized embeddings disregard the interest alignment among user's views, and even violate the user's original interest distribution. To address these challenges, we propose a novel cross-domain recommendation framework, namely COAST, to improve recommendation performance on dual domains by perceiving the cross-domain similarity between entities and aligning user interests. Specifically, we first construct a unified cross-domain heterogeneous graph and redefine the message passing mechanism of graph convolutional networks to capture high-order similarity of users and items across domains. Targeted at user interest alignment, we develop deep insights from two more fine-grained perspectives of user-user and user-item interest invariance across domains by virtue of affluent unsupervised and semantic signals. We conduct intensive experiments on multiple tasks, constructed from two large recommendation data sets. Extensive results show COAST consistently and significantly outperforms state-of-the-art cross-domain recommendation algorithms as well as classic single-domain recommendation methods.

### **KEYWORDS**

Cross-domain similarity, Interest alignment, Recommender system

Conference'17, July 2017, Washington, DC, USA

© 2018 Association for Computing Machinery.

ACM ISBN 978-1-4503-XXXX-X/18/06...\$15.00

https://doi.org/XXXXXXXXXXXXXX

Jianping Fan AI Lab at Lenovo Research Beijin, China jfan1@lenovo.com

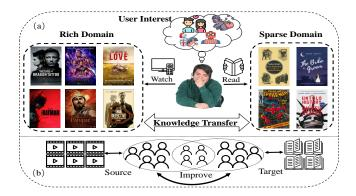


Figure 1: (a) illustrates that the behavior of an overlapping user in different domains is driven by the same distribution of interests. (b) illustrates that we improve the recommendation performance of the two domains through knowledge transfer of overlapping users.

### **1 INTRODUCTION**

In an effort to alleviate information overload [6, 27], various wellknown platforms such as Netflix [11] and Amazon [23] deploy recommender systems to capture users' personalized preferences. Despite their excellent performance, data sparsity and cold-start problems, as two serious challenges, pose obstacles to model user interests accurately and efficiently [36].

To address these headaches, researchers put their insights into cross-domain recommender systems (CDR), i.e., transfer knowledge from informative recommendation scenarios (source domain) to scenarios with sparse interactions (target domain) via transfer learning techniques [34]. This directed transfer essentially enhances the knowledge of the target domain and achieves promising results on multiple recommendation data sets [46]. Further, several researchers engage in bidirectional cross-domain recommendation, arguing that reasonable model structures can facilitate the mutual transfer of source and target domain knowledge [22]. For instance, user *Jack* searches and browses a large number of computer costeffective related posts in the online community (source domain), and we can simultaneously recommend various types of computers to him in the online mall (target domain), and vice versa. This dual recommendation paradigm can not only alleviate the negative

Permission to make digital or hard copies of all or part of this work for personal or classroom use is granted without fee provided that copies are not made or distributed for profit or commercial advantage and that copies bear this notice and the full citation on the first page. Copyrights for components of this work owned by others than ACM must be honored. Abstracting with credit is permitted. To copy otherwise, or republish, to post on servers or to redistribute to lists, requires prior specific permission and/or a fee. Request permissions from permissions@acm.org.

transfer phenomenon, but also promote the upper bound on the target domain by improving the recommendation ability of the model in the source domain [43].

To our best knowledge, the mainstream taxonomy of dual crossdomain recommendation can be separated into collective matrix factorization, mapping-based methods, graph neural network-based approaches, and representation combination of overlapping entities [34]. This paper strives to kick the last paradigm upstairs, the general practice of which is to train user and item representations separately in the two domains, and then perform specific aggregations (concat, dot, pooling) on them for knowledge transfer [41]. Even with the remarkable results [37], they still encounter three serious challenges. Firstly, vast majority of these studies conduct experiments on explicit data sets with fully overlapping users, which significantly pole apart from rich implicit content and partial user overlap in real-world scenarios [26]. Secondly, the general practice of independently training entity representations in each domain structurally isolates the interactions among users-items, thereby failing to perceive higher-order similarities between entities. Thirdly, considering the recommendation task-oriented optimization objective, these work cannot guarantee the alignment of overlapping users' interests across domains [1]. In other words, we argue that the plain aggregations of entity representations across domains without any regularizations are incapable of distinguishing users' personal preferences at the instance level, nor can it ensure that users' interests in items are consistent, or even cause conflicting interests among users' views.

With the aim of addressing these challenges, we propose a Crossdomain recOmmendation viA uSer inTerest alignment, i.e. COAST, which endeavors to improve cross-domain recommendation with partial user overlap, as shown in Figure 1(b). Unlike previous studies, we extract enough features from the affluent content data (comments, tags, user/item profiles) to form an implicit data set to capture more feedback. Meanwhile, we modernize the previous approach of separately training representations into a unified cross-domain heterogeneous graph to assimilate the cross-domain similarity of users and items. Targeted at overlapping users' interest alignment across multiple domains, we gain in-depth insights from both user-user and user-item perspectives. Specifically, for user-user interest alignment, we believe that users' behaviors in different domains are driven by the same interest distribution, thus encouraging all views of the user to possess similar interest distributions over K interest representations, as shown in Figure 1(a). This not only allows the model to distinguish users at the instance level, but also mitigates conflicting interests in views of the same user. For user-item interests alignment, we contend that interacted items are a observation of user interests, and all user views should exhibit consistent preferences for them. Particularly, benefiting from the rich semantics of gradients [10], we employ gradient alignment to encourage higher-order projections across views to follow the same optimization path.

In this paper, we make the following contributions:

• To the best of our knowledge, we make significant efforts in cross-domain recommendation by considering cross-domain similarity and user interest alignment. Our framework performs

dual knowledge transfer on basis of partial user overlap to improve recommendation performance.

- Instead of training entity representations separately, we construct a unified cross-domain heterogeneous graph, and correspondingly develop a novel message passing mechanism to capture the cross-domain similarity between entities.
- We resort to contrastive learning and gradient alignment to constrain user-user and user-item interest alignment, respectively, thereby enhancing the interest consistency across views.
- We compare COAST to state-of-the-art algorithms for real-world recommendations, achieving significant improvements on all tasks. We promise the code and data sets will be released for further comparison after acceptance <sup>1</sup>.

The rest of this paper is organized as follows. Section 2 briefly introduces related work, and then introduces the details of our proposed model. The experimental results and analysis are given in Section 4. Finally, we summarize the paper in the fifth section.

### 2 RELATED WORK

Our proposed framework stems from two research areas: crossdomain recommendation [34] and contrastive learning [17]. We respectively summarize their main research paradigms, pros and cons, and close links with our research.

### 2.1 Cross-domain Recommendation

Cross-domain recommendation strives to explore data from multiple domains to simultaneously improve the recommendation performance of the model in all scenarios [18].

A rudimentary idea is to incorporate several constraints of crossdomain knowledge to decompose the user-item interaction matrices in both domains simultaneously [14, 28, 39]. This genre can be extended on a large number of matrix factorization-based singledomain recommendations [31], whereas its performance is inferior to deep learning approaches. Another paradigm is to customize a mapping function whose optimization objective is that the transformed cold-start user representation generalizes well in the target domain [29, 45]. The effiency of this paradigm depends on the reasonableness and representational power of the mapping function and whether enough overlapping entities are available for training, which limits the generalizability of the model. The third paradigm resorts to the popular knowledge graph technology [35], which builds shared graphs to represent the relationships among users, items, and attributes, and learns entity representations through graph embeddings [4, 20]. Despite the excellent extraction capability of graph structure, the high demands of computational resources make the scalability of these methods potentially limited. Recently, algorithms utilizing overlapping user representations and combinations is trendy, and their standard practice is to learn entity representations from various domains, and then combine overlapping entity representations to enrich the knowledge of each domain [9, 44]. Apparently, the lack of cross-domain similarity and the rough combination way limit their recommendation performance.

Our approach falls within the last paradigm, but strives to conquer the proposed drawbacks. The closest algorithm to ours in this paradigm is GADTCDR [42], but they are fundamentally different.

<sup>&</sup>lt;sup>1</sup>https://github/anonymous/COAST

First, at the data level, apart from explicit interactions, we attach exploration of content information. Second, at the algorithm level, we construct a unified cross-domain heterogeneous graph and user interest alignment for training, which enhances the generalization of the model. Finally, at the optimization level, we optimize in an end-to-end manner, avoiding the potential target inconsistency brought by two-stage training.

### 2.2 Contrastive Learning

Contrastive learning emphasizes learning common features between different views of an instance, with the intention of instancelevel discrimination [24]. In contrast to supervised learning, it learns in a self-supervised manner.

Early contrastive learning architectures favored large batch sizes to aggregate enough negative examples, but the scalability of such methods was limited by GPU memory [3]. Aiming to improve on this, Wu et al. [33] applied a memory bank to store a large number of sample representations as negative examples, thus avoiding the common out-of-memory. Despite the approximate performance, a potential pitfall of this approach is that representation updates in the memory bank can be computationally expensive as it becomes outdated quickly within a few iterations. Consequently, He et al. [12] further improved the form of the static repository, using a momentum encoder to generate a dictionary as a queue for encoding keys, the current mini-batch is enqueued, and the oldest mini-batch is dequeued. This approach eliminates the need to use two separate models for feature extraction, and dynamic queues avoid excessive memory consumption. All of the above architectures place insight into using specific metrics to measure sample similarity, i.e., encouraging different views of the same entity to be closer in the projected space and vice versa [32]. Recently, Caron et al. [2] abandoned the traditional comparison of positive and negative examples, and launched a new exploration of contrastive learning from the perspective of clustering.

Inspired by contrastive learning, we intend to discriminate user representations at the instance level. Particularly, following the idea of clustering, we encourage different views of the same user to aggregate into the same interest center, thereby generating better user interest representations.

### **3 PROPOSED METHOD**

In this section, we introduce the proposed *COAST* framework. Specifically, we first elaborate the definition of the general CDR problem, then outline our framework, and finally detail the submodules and optimization methods.

#### 3.1 **Problem Formulation**

This work considers a general CDR scenario with two domains S(source) and T (target), where the former contains rich and informative interactions and the latter is relatively sparse. Suppose source domain  $\mathcal{D}_S = (\mathcal{U}_S, \mathcal{V}_S, \mathcal{E}_S, \mathcal{X}_S)$ , target domain  $\mathcal{D}_T = (\mathcal{U}_T, \mathcal{V}_T, \mathcal{E}_T, \mathcal{X}_T)$ , where  $\mathcal{U}, \mathcal{V}, \mathcal{E}, \mathcal{X}$  are user set, item set and edge set, attribute set in each domain, respectively. In particular, the user sets  $\mathcal{U}_S$  and  $\mathcal{U}_T$  contain an overlapping user subset  $\mathcal{U}_0$ . Then, the user set can be redefined as  $\mathcal{U}_S = \{\mathcal{U}_S, \mathcal{U}_0\}, \mathcal{U}_T = \{\mathcal{U}_t, \mathcal{U}_0\}$ , where  $\mathcal{U}_s$  and  $\mathcal{U}_t$  are non-overlapping/distinct user sets in the two domains. For simplicity of exposition, we further introduce two binary matrices to store user-item interactions, namely  $\mathcal{A}_{S} = \{0,1\}^{|\mathcal{U}_{S}| \times |\mathcal{V}_{S}|}, \mathcal{A}_{\mathcal{T}} = \{0,1\}^{|\mathcal{U}_{\mathcal{T}}| \times |\mathcal{V}_{\mathcal{T}}|}$ , where element  $A_{ij}$  in each domain denotes whether the user  $u_i \in \mathcal{U}$  and item  $v_j \in \mathcal{V}$  have an interaction in the edge set  $\mathcal{E}$ . The definition of dual cross-domain recommendation is as follows,

Given the observed interaction and content of S and T, dual CDR aims to leverage knowledge transfer from overlapping users to improve recommendation performance in both domains. Formally, given  $\mathcal{A}_S$ ,  $\mathcal{A}_T$ ,  $\mathcal{X}_S$ ,  $\mathcal{X}_T$ , we expect to recommend  $v_i \in V_S$ ,  $v_j \in V_T$ respectively in domains S and T.

Important mathematical notes can be found in Appendix A.

### 3.2 Overview of COAST Framework

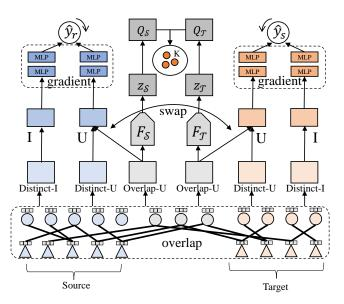


Figure 2: Overall framework of COAST.

In this section, we outline the proposed cross-domain recommendation framework *COAST*, whose architecture is shown in Figure 2. First, we construct a unified cross-domain heterogeneous graph, and improve the message passing mechanism of graph convolutional network to capture the cross-domain similarity of users and items. Then, for each overlap user, we utilize contrastive learning and gradient alignment from both user-user and user-item perspectives to ensure the alignment of user interests. Finally, following previous studies, we adopt a negative sampling mechanism to calculate the supervision loss of the two domains, which is jointly optimized with the above two losses for alignment.

#### 3.3 Cross-domain Graph Convolution

We argue that previous separately trained representations can only capture single-domain information; therefore we construct a unified cross-domain heterogeneous graph and a novel message passing mechanism to capture cross-domain similarity.

3.3.1 Construction. We determine nodes and edges in the heterogeneous graph  $\mathcal{G}$  on basis of  $\mathcal{A}_{\mathcal{S}}$  and  $\mathcal{A}_{\mathcal{T}}$ . Note that for items from both domains, we treat them as nodes of the same type, the difference being the type of edges users interact with them. For the initial embeddings of nodes, we generate them in the following data preprocessing manner. Specifically, for common numerical attributes and category attributes, we perform normalization and one-hot encoding respectively. For text attributes (tags, comments, profiles, etc.), we first aggregate the text associated with the entity into a large document, which is then converted into semantic vectors using doc2vec technique [5]. Note that we perform joint encoding on users of both domains. Finally, we get the initial embedding for each user and item, i.e.,  $e^{u} \in \mathcal{H}_{\mathcal{U}}$ ,  $e^{v}_{\mathcal{S}} \in \mathcal{H}_{\mathcal{S}}$ ,  $e^{v}_{\mathcal{T}} \in \mathcal{H}_{\mathcal{T}}$ . Formally,

$$e^{u} = \begin{cases} e^{u}_{\mathcal{S}}, & \text{if } u \in \mathcal{U}_{\mathcal{S}} \\ e^{u}_{\mathcal{T}}, & \text{if } u \in \mathcal{U}_{\mathcal{I}} \\ e^{u}_{\mathcal{S}} \otimes e^{u}_{\mathcal{T}}, & \text{if } u \in \mathcal{U}_{o} \end{cases}$$
(1)

where  $\otimes$  is max pooling operation. Overlapping users have behaviors in both domains, so we aggregate their representations in both domains. Without loss of generality, we adopt max pooling here. We experimented with operations such as sum and averaging, and found no significant improvement.

*3.3.2 Propagation.* To capture the high-order cross-domain similarity of users and items, we improve upon the message passing mechanism of graph convolution networks [30]. Formally,

$$m_{u \leftarrow v} = \frac{1}{\sqrt{|N_u||N_v^{\mathcal{S}}||N_v^{\mathcal{T}}|}} (W_1 e^u + W_2 (e_{\mathcal{S}}^v \odot e^u) + W_3 (e_{\mathcal{T}}^v \odot e^u)),$$
(2)

where N represents set of 1-hop neighbors, W is a trainable parameter, and  $\odot$  denotes the element-wise product. We add cross-domain user-item interactions to the message passing mechanism of graph convolution operation, expecting to capture historical interaction information. This approach not only enriches the embedding representation, but also enhances the capture of cross-domain collaborative signals. Formally, the user embedding propagation is,

$$e^{u^{(l+1)}} = \text{LeakyReLU}(m_{u \leftarrow u}^{(l)} + \sum_{v \in \mathcal{N}_u} m_{u \leftarrow v}^{(l)}), \tag{3}$$

where *l* represents the *l*-th GNN layer. We also support stacking of GNN layers to perceive higher-order similarities. Formally,

$$E^{(l)} = \sigma((L+I)E^{(l-1)}W_1^{(l)} + LE^{(l-1)} \odot E^{(l-1)}W_2^{(l)} + LE^{(l-1)} \odot E^{(l-1)}W_2^{(l)}),$$
(4)

where  $\sigma$  is activation function *Relu*, *E* is the representations for users and items, *I* denotes an identity matrix. *L* represents the Laplacian matrix for the graph. Formally,

$$L = \mathbf{D}^{-\frac{1}{2}} A \mathbf{D}^{-\frac{1}{2}} \text{ and } A = \begin{bmatrix} \mathbf{0} & R \\ R^{\mathsf{T}} & \mathbf{0} \end{bmatrix},$$
(5)

where D is the diagonal degree matrix, A is the adjacency matrix, R is the user-item interaction matrix and **0** is all zero matrix. We concat the user and item representations of each layer, i.e.,  $e^{u} = e^{u^{(0)}} \oplus \cdots \oplus e^{u^{(l)}}_{\mathcal{S}}$ ,  $e^{v}_{\mathcal{S}} = e^{v^{(0)}}_{\mathcal{S}} \oplus \cdots \oplus e^{v^{(l)}}_{\mathcal{S}}$ ,  $e^{v}_{\mathcal{T}} = e^{v^{(0)}}_{\mathcal{T}} \oplus \cdots \oplus e^{v^{(l)}}_{\mathcal{T}}$ . Our approach has several advantages. On the one hand, we

Our approach has several advantages. On the one hand, we form a unified graph structure for user-item interactions in different domains, which is intuitive and easy to capture cross-domain similarity. On the other hand, we generalize the message passing mechanism to cross-domain scenarios, enhancing the practicality of traditional graph convolution operators.

### 3.4 User Interest Alignment

Previous studies applied plain representation aggregation to transfer knowledge of both domains; however we argue that this approach ignores the alignment of user interests. Consequently, we align user interests from user-user and user-item perspectives to constrain user representation.

3.4.1 User-User Alignment. To discriminate users at the instance

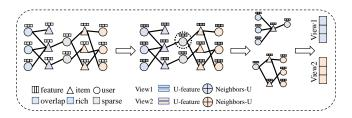


Figure 3: User-User interest alignment.

level, we separately aggregate users' second-order neighbors' representation in different domains to obtain corresponding contrastive views, as shown in Figure 3. The motivation behind it is that the user's context can enhance the user's interest representation in this domain, which is widely used in single-domain graph recommendation [25]. Formally, for  $u \in \mathcal{U}_o$ 

$$e_{\mathcal{S}}^{u} = \sum_{i \in \mathbb{N}_{u,2}^{\mathcal{S}}} \alpha_{i} e^{u_{i}}, \qquad e_{\mathcal{T}}^{u} = \sum_{i \in \mathbb{N}_{u,2}^{\mathcal{T}}} \alpha_{i} e^{u_{i}}, \tag{6}$$

where  $N_{u,2}$  is the 2-hop neighbors of u and  $\alpha_i = \frac{\exp(s(u_i, u))}{\sum_{j \in N_{u,2}} \exp(s(u_j, u))}$ .  $s(\cdot)$  represents the scoring function, and without loss of generality, we use the dot product.

Then we feed  $e_{S}^{u}$  and  $e_{T}^{u}$  into the feature extractors  $F_{S}$  and  $F_{T}$  respectively, and get their representations  $z_{S}$ ,  $z_{T}$ . We assume that overlapping users have a total of K interests, i.e.,  $\{c_{1}, \dots, c_{K}\}$ . According to our assumption, the distribution of interests among different views of the same user should be consistent. Formally,

$$\ell(z_{\mathcal{T}}, q_{\mathcal{S}}) = -\sum_{k} q_{\mathcal{S}}^{(k)} \log p_{\mathcal{T}}^{(k)}$$

$$p_{\mathcal{T}}^{(k)} = \frac{\exp(\frac{1}{\tau} z_{\mathcal{T}}^{\top} c_{k})}{\sum_{k'} \exp(\frac{1}{\tau} z_{\mathcal{T}}^{\top} c_{k'})},$$
(7)

where *q* is the higher-order projection through the Q extractor and  $\tau$  is a temperature parameter. In other words, we encourage the contrastive views of *u* to posses the same clustering results over interest distribution. The user-user alignment loss is as follows,

$$\mathcal{L}_{\mathcal{U},\mathcal{U}} = \ell(z_{\mathcal{T}}, q_{\mathcal{S}}) + \ell(z_{\mathcal{S}}, q_{\mathcal{T}}), \tag{8}$$

Moreover, we follow the same solution in swav [2], which restricts the transportation of tensors in the mini-batch to ensure that the model is memory efficient.

3.4.2 User-Item Alignment. To ensure consistent user interest in items, we encourage different views of u to be closer to the interacted item representation, as shown in Figure 4. A straightforward motivation of this insight is that both user views and interacted items can represent the user's real interests; therefore they should be close in the projected space, even if the views and items are in different domains. Consequently, benefit from the rich semantics of gradients [10], we introduce gradient alignment to induce different views to follow the same optimization path for interacted items. Formally, we define  $g_S$  and  $g_T$  to represent the expected gradients on the user's source and target views.

$$g_{\mathcal{S}} = \underbrace{\mathrm{E}}_{(u,v)\sim(\mathcal{U}_o,\mathcal{V}_{\mathcal{S}})} [\nabla_{\theta_{f_{\mathcal{S}}^u}} \ell_{ce} (F_{\mathcal{S}}^u(e^u) \cdot (F_{\mathcal{S}}^v(e^v))^\top, y_{u,v})], \quad (9)$$

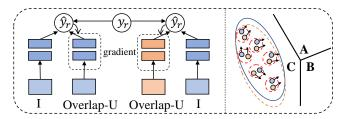
where  $F_s^u$ ,  $F_s^v$  are tower structures for extracting the representations of users and items in the source domain, both composed of Multi-Layer Perceptrons (MLPs).

$$g_{\mathcal{T}} = \underset{(u,v)\sim(\mathcal{U}_o,\mathcal{V}_{\mathcal{T}})}{\operatorname{E}} \left[ \nabla_{\theta_{f_t^u}} \ell_{ce}(F_t^u(e^u) \cdot (F_t^v(e^v))^\top, y_{u,v}) \right], \quad (10)$$

We aim to minimize discrepancy between  $g_S$  and  $g_T$ . Without loss of generality, we use cosine similarity as the discrepancy measure.

$$\mathcal{L}_{U,I} = 1 - \frac{g_{\mathcal{S}}^{\top} \cdot g_{\mathcal{T}}}{\|g_{\mathcal{S}}\|_2 \|g_{\mathcal{T}}\|_2},\tag{11}$$

where  $|| \cdot ||_2$  represents the 2-Norm.



#### Figure 4: User-Item interest alignment.

Overall, we constrain user representations from a more finegrained perspective, i.e., user interest alignment. On the one hand, this approach acts as a regularizer to prevent overfitting of user representations. On the other hand, contrastive learning utilizes unsupervised information and gradient alignment utilizes semantic information, both of which further enrich the transfer of crossdomain knowledge.

#### 3.5 Model Optimization

In this section, we first elaborate the supervised prediction of *COAST*, and then illustrate the joint optimization process.

*3.5.1* Supervised Estimation. Similar to the previous work [21], we adopt a dual-tower structure to capture high-order representations of users and items, where the tower structure is composed of MLPs. The structure of MLPs uses [*D*, 2*D*, 4*D*, 8*D*, 4*D*, 2*D*, *D*], which has been shown to be effective in feature extraction [42].

$$\hat{y}_{s} = \frac{F_{s}^{u}(e_{\mathcal{S}}^{v}) \cdot (F_{s}^{v}(e_{\mathcal{S}}^{v}))^{\top}}{||F_{s}^{u}||||F_{s}^{v}||} + \lambda_{1}(||e^{u}|| + ||e_{\mathcal{S}}^{v}||) \\ \hat{y}_{t} = \frac{F_{t}^{u}(e_{\mathcal{T}}^{u}) \cdot (F_{t}^{v}(e_{\mathcal{T}}^{v}))^{\top}}{||F_{t}^{u}||||F_{t}^{v}||} + \lambda_{1}(||e^{u}|| + ||e_{\mathcal{T}}^{v}||)$$
(12)

where  $||e^u||$  is the embedding regularizer. To avoid our model overfitting  $Y^+$  (ground truth), we randomly select a certain number of unobserved user-item interactions as negative instances, denoted  $Y^-$ ,  $y = \{Y^+, Y^-\}$ . This negative sampling-based training strategy has been widely used in existing algorithms [40]. Formally, we optimize using binary cross-entropy,

$$\ell(y, \hat{y}) = y \log \hat{y} + (1 - y) \log(1 - \hat{y}), \tag{13}$$

The supervised loss is optimized in both domains simultaneously,

$$\mathcal{L}_s = \ell(y_s, \hat{y_s}) + \ell(y_t, \hat{y_t}) \tag{14}$$

*3.5.2 Total Loss.* Loss functions for each part are added together for joint optimization. The overall loss function is

$$\mathcal{L} = \mathcal{L}_s + \lambda_2 (\mathcal{L}_{U,U} + \mathcal{L}_{U,I}), \tag{15}$$

where  $\lambda_2$  is the weight of the two interest alignment constraints.

Overall, we propose an end-to-end solution for dual cross-domain recommendation, which can improve the recommendation performance of both domains while ensuring the alignment of overlapping user interests. The overall optimization process of the algorithm is shown in Algorithm 1 in Appendix B.

### **4 EXPERIMENTS**

To demonstrate the state-of-the-art and robustness of our model, we conduct extensive experiments to answer the following questions:

- RQ1: How does *COAST* perform on common metrics compared to state-of-the-art algorithms?
- RQ2: How do overlapping user ratios and sub-modules affect model performance?
- RQ3: What impact do several key parameters have on model performance?

### 4.1 Experimental Settings

In this section, we present the statistics of the data sets, necessary parameter settings for the model, and state-of-the-art algorithms for comparison.

4.1.1 Data Sets. We conduct extensive experiments using largescale anonymized data sets obtained from Douban and a wellknown industrial platform. They both allow users to rate and review a range of items from different domains, each of which represents the user's interests. On that account, the combination of explicit user feedback and implicit domain knowledge is unique and valuable for cross-domain recommendation.

- **Douban data set.** We choose a subset containing the three largest domains, including books, movies, and music. They are linked together by a shared user ID that identifies the same user. Correspondingly, we construct three cross-domain recommendation tasks: *movie-book, movie-music,* and *book-music.*
- **Industrial data set.** This platform has two scenarios, mall and community, which are connected by a shared user id. Consequently, we constructed a task *mall-community*, expecting to improve the recommendation performance in both domains.

Statistics on the two data sets can be found in Table 1. For both data sets, the user's content features are aggregated by user comments, user tags, and user profiles, and the item's content features are composed of its profile and the comments below it. Note that

Conference'17, July 2017, Washington, DC, USA

Table 1: Statistics of data sets.

data sets		ouban				Industrial Platform				
Domains	Movie		Music		Book		Mall		Community	
Users	2,712		1,672		2,110		35,233		29,355	
Items	34,893		5,567		6,777		1,749		2,452	
Interactions	1,278,401		69,709		96,041		319,795		175,802	
Density	1.35%	35% 0		%	0.67%		0.52%		0.24%	
Tasks				R	icher		Sparser	•	Overlap	
			Task1		Movie		Book		2,106	
Douban		Task2		N	Movie		Music		1,666	
		Task3		E	Book		Music		1,566	
Industrial Platform		Ta	sk4	1	Mall	C	ommunity		3,146	

each user may interact with items from different domains, but each item belongs to only one domain. To improve data quality, we filter all data sets to keep users and items with at least 5 interactions [42]. We normalize the scoring range from 0 to 1.

4.1.2 Parameter Settings. Our framework is implemented using Pytorch. Except for the necessary concat operation, the embedding size is 64. We adopt Kaiming method [13] for parameter initialization. For gradient descent, we take Adam [19] with the initial learning rate 5e-4 for model optimization. In our proposed model, we set batch size to 4096 and the training maximum epoch to 100. We initialize the user's interest *K* to 256, set the regularization weight  $\lambda_1$  and alignment weight  $\lambda_2$  to 1e-2 and 1e-3, respectively.

Similar to previous work [7], we adopt a *leave-one-out* approach to evaluate model performance. Specifically, for each user in the test set, we randomly sample 99 items that the user has not interacted with as negative examples, and calculate the ground truth hit rate and ranking position. The results of model and baselines are evaluated by Hit Ratio (Hit) and Normalized Discounted Cumulative Gain (NDCG) values, where HR measures whether the test item is ranked on the Top-N list while NDCG measures the specific ranking quality that assigns high scores to hits at top position ranks [16]. Note that this paper is evaluated with @10 unless otherwise specified.

*4.1.3 Baselines.* To verify the effectiveness of cross-domain recommendation and the superiority of our model, we choose the classic single-domain recommendation algorithms and cross-domain recommendation approaches for comparison.

- NMF [16]: NMF aims to find a reasonable user-item interaction function for recommendation by combining the linearity of MF and the nonlinearity of MLP.
- LightGCN [15]: LightGCN only obtains node embeddings by neighborhood aggregation because it believes that feature transformation and nonlinear activation have little effect on collaborative filtering, and even damage recommendation performance.
- MVDNN [8]: MVDNN maps users and items from multiple domains into a common latent space, and optimizes by maximizing the similarity between users and their preferred items.
- DTCDR [41]: DTCDR extends NMF to cross-domain recommendation, leveraging the textual and rating representations of overlapping users from both domains for knowledge transfer.

- DDTCDR [21]: DDTCDR seeks to learn a latent orthogonal mapping function between domains to obtain cold-start user representations in other domains.
- DML [22]: DML further extends DDTCTR based on dual metric learning, which exploits multiple orthogonal mapping functions to explore the transfer of cold-start user representations.
- GADTCDR [42]: GADTCDR adds user-user and item-item edges to heterogeneous graphs based on content similarity to improve representation capabilities.
- **CDRIB** [1]: CDRIB uses the information bottleneck principle to debias recommendations in two domains.

Please note that NMF and LightGCN are single-domain recommendation algorithms, and experiments are performed on the two domains separately. The others are cross-domain recommendation algorithms, where DDTCDR and DML are mapping-based methods, while MVDNN, DTCDR, GADTCDR, and CDRIB are representation-combination-based approaches. To be fair, we tune the hyper-parameters of each model to achieve the best results.

#### 4.2 Comparison with Baselines (RQ1)

The results of all algorithms on the four tasks are shown in Table 2, with the last row representing the improvement of our model over the best baseline for that task. To summarize, benefiting from perception of cross-domain similarity and user interest alignment, *COAST* achieved 0.32%-10.22% improvement compared to the best performance on different tasks.

These experiments reflect some interesting findings: (1) Crossdomain algorithms outperform single-domain algorithms in most tasks, demonstrating the importance of knowledge transfer in crossdomain recommendation. Underperforming cross-domain baselines, especially those based on mapping genres, over-rely on overlapping user ratios such as DDTCDR, DML. (2) Algorithms incorporating implicit features outperform models using only explicit interactions, indicating the importance of capturing content similarity. (3) The representation-combination-based models outperform the mapping-based approaches, proving that a custom simple mapping function cannot reflect the complex transformation of user representations across domains. (3) The improvement of the target domain is greater than that of the source domain. On the one hand, the source domain can provide more information, and on the other hand, the improvement of the recommendation capability of the source domain leads to a further promotion in the upper bound of the recommendation performance of the target domain. (4) Furthermore, we observe that the proposed model improves the movie-book task larger than the movie-music task. The possible reasons are differences in data set size and the number of overlapping users, which determine the richness of knowledge and the caliber of transfer. We plan to leave this as a topic for future research.

#### 4.3 Robust Testing (RQ2, RQ3)

We perform overlap ratio tests, ablation experiments, and hyperparameter tests to verify the robustness of our model.

*4.3.1* Length *N*. We also examine the performance of *COAST* as well as the most competitive algorithms in single-domain, cross-domain baselines, i.e., LightGCN, GADTCDR, on different recommendation list lengths, as shown in Figure 5.

Table 2: Performance comparison for cross-domain recommendation.

	Task1			Task2				Task3				Task4				
Algorithm	Mo	vie	e Book		Movie Music			ısic	Book Music			Mall		Community		
	Hit	NDCG	Hit	NDCG	Hit	NDCG	Hit	NDCG	Hit	NDCG	Hit	NDCG	Hit	NDCG	Hit	NDCG
NMF	0.5445	0.3154	0.3916	0.2224	0.5445	0.3154	0.3959	0.2206	0.3916	0.2224	0.3959	0.2206	0.5850	0.3265	0.3793	0.2048
LightGCN	0.6174	0.3492	0.3805	0.2226	0.6174	0.3492	0.3528	0.2023	0.3805	0.2226	0.3528	0.2023	0.5848	0.2933	0.5119	0.2490
MVDNN	0.6382	0.3689	0.4654	0.2575	0.6414	0.3641	0.3965	0.2238	0.5104	0.2947	0.3923	0.2390	0.5963	0.3002	0.5211	0.2507
DTCDR	0.6420	0.3794	0.4302	0.2394	0.6197	0.4278†	0.3593	0.2211	0.5108†	0.3263†	0.2848	0.2017	0.5580	0.3109	0.3632	0.2643
DDTCDR	0.5937	0.3558	0.4436	0.2511	0.5921	0.3722	0.3467	0.2189	0.4540	0.2666	0.3086	0.2042	0.5135	0.2884	0.3729	0.1886
DML	0.6060	0.3638	0.4662	0.2662	0.6093	0.4059	0.3821	0.2287	0.4521	0.2616	0.4253†	0.2548†	0.5491	0.3181	0.4283	0.2124
GADTCDR	0.6817†	0.4205†	$0.4882^{+}$	0.3026†	0.6818†	0.4276	0.4383†	0.2498†	0.4492	0.2761	0.3571	0.1933	0.6654†	0.4055†	0.5173†	0.2907†
CDRIB	0.6114	0.3301	0.4630	0.2772	0.6411	0.3578	0.4103	0.2272	0.5021	0.2654	0.2866	0.2038	0.5744	0.3007	0.4802	0.2814
COAST	0.6905	0.4271	0.5052	0.3174	0.6938	0.4292	0.4497	0.2515	0.5138	0.3293	0.4688	0.2712	0.6769	0.4073	0.5503	0.3195
Improvement	1.2909%	1.5696%	3.4821%	4.8909%	1.7600%	0.3273%	2.6001%	0.6805%	0.5873%	0.9194%	10.2280%	6.4364%	1.7283%	0.4439%	6.3793%	9.9071%

† means the strongest baseline's performance.

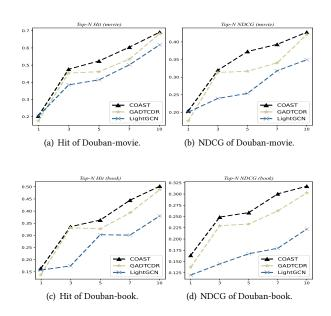


Figure 5: Top-N performance.

Obviously, the performance of all algorithms increases as the recommendation list grows, because the longer the list, the higher the fault tolerance. Meanwhile, compared with the LightGCN and GADTCDR algorithms, our algorithm achieves the best performance in all scenarios, especially in the difficult N = 3 scenario with the greatest improvement, which shows our superiority.

*4.3.2 Overlap Ratio M.* To investigate the robustness of our model, we experiment with scaling the number of overlapping users.

Table 3 reports the recommendation performance of *COAST*, GADTCDR trained on corresponding cross-domain scenarios with overlapping users of 25%, 50%, 75%, and 100%, respectively. From Table 3, we have the following observations. (1) With the increase of the overlapping user training ratio, the recommendation performance of all algorithms steadily improves, which demonstrates that overlapping ratio is effective to enhance the correlation across domains. (2) Our model shows robust performance to make recommendations for both domains than the strongest baseline GADTCDR, even with only 25% user overlap. This is attributed to the unified

#### Table 3: Overlap ratio test.

			CO.	AST		GADTCDR					
Task Ratio	source		tar	get	sou	ırce	target				
		Hit	NDCG	Hit	NDCG	Hit	NDCG	Hit	NDCG		
	25%	0.6606	0.4013	0.4531	0.2735	0.6067	0.3447	0.3933	0.2412		
Task1	50%	0.6824	0.4242	0.4801	0.2976	0.6193	0.3711	0.4402	0.2709		
Taski	75%	0.6831	0.4132	0.5019	0.3078	0.6263	0.3766	0.4474	0.2889		
	100%	0.6905	0.4271	0.5052	0.3174	0.6817	0.4205	0.4882	0.3026		
	25%	0.6875	0.4188	0.4055	0.2238	0.5997	0.3527	0.2805	0.1512		
Task2	50%	0.6881	0.4161	0.4372	0.2445	0.6186	0.3601	0.3301	0.1297		
	75%	0.6872	0.4143	0.4382	0.2469	0.6101	0.3712	0.3445	0.1808		
	100%	0.6938	0.4292	0.4497	0.2515	0.6818	0.4276	0.4383	0.2498		
	25%	0.4763	0.2958	0.3929	0.2148	0.4080	0.2484	0.2805	0.1512		
Taks3 5	50%	0.4845	0.3081	0.3954	0.2181	0.4338	0.2698	0.3367	0.1812		
18855	75%	0.5014	0.3115	0.4192	0.2293	0.4350	0.2619	0.3375	0.1891		
	100%	0.5138	0.3293	0.4688	0.2712	0.4492	0.2761	0.3571	0.1933		
	25%	0.6453	0.3883	0.5240	0.3454	0.6380	0.3713	0.5037	0.3000		
Task4	50%	0.6550	0.3912	0.5236	0.2998	0.6470	0.3863	0.5069	0.2916		
	75%	0.6590	0.3945	0.5439	0.3242	0.6493	0.3874	0.5010	0.2922		
	100%	0.6769	0.4073	0.5503	0.3195	0.6654	0.4055	0.5173	0.2907		

graph message passing mechanism and user interest alignment, which enable the model to perceive the cross-domain similarity between entities and ensure consistent interests across views. (3) Further, we observe that the overlap ratio has little improvement on  $75\% \rightarrow 100\%$  than  $25\% \rightarrow 50\%$ , as the absolute number of overlapping users is large enough to ensure basic knowledge transfer.

4.3.3 Ablation Studies. We further compare COAST with several ablation variants to demonstrate the effectiveness and advancement of different sub-modules. For fairness, other settings are kept unchanged except for the specified ablation module.

- COAST-NF: This variant uses only explicit interactions.
- COAST-NS: Instead of constructing cross-domain heterogeneous graphs, each domain trains representations separately.
- COAST-NM: No user-item interaction in section 3.3.2.
- COAST-NU: This variant is not subject to user-user consistency.
- **COAST-NI:** This variant is not subject to user-item consistency.

As reported in Figure 6, COAST-NF has the worst performance but is still stronger than the vast majority of baselines (except for GADTCDR), illustrating that our model structure is able to mine structural similarities from explicit data. Regarding COAST-NS and COAST-NM, as ablations of the cross-domain graph module, both decrease compared with *COAST*. The former cannot capture crossdomain similarity due to the isolation of user-item cross-domain

#### Conference'17, July 2017, Washington, DC, USA

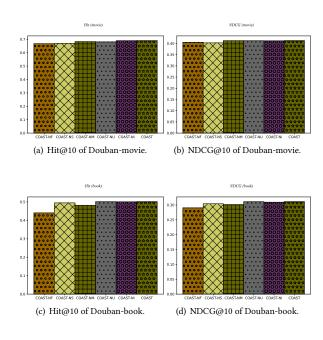


Figure 6: Ablation studies.

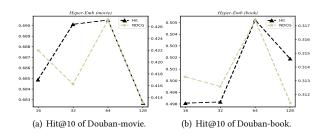


Figure 7: The impact of D.

interactions at the graph structure level, while the latter is insufficient to characterize the collaborative filtering relationship due to ignoring the collaborative signal of user-item. Meanwhile, with the same structure, *COAST* improve over COAST-NU, COAST-NI. This demonstrates that using user interest alignment as a constraint can not only effectively prevent overfitting, but also, as a fine-grained knowledge utilization, significantly enhance the generalization of user representations across domains. From a deeper perspective, contrastive learning and gradient alignment leverage the potential unsupervised signals and semantic features in the data, which greatly facilitates the extraction of domain-invariant features. In general, each submodule of *COAST* plays an indispensable role and contributes significantly to the model performance.

*4.3.4 Hyper-testing.* In this subsection, we present the tuning of several key hyper-parameters in our framework.

**Embedding size** *D*. Embedding size is one of the most important hyper- parameters in deep learning and is closely related to model capacity [38]. To improve the performance of the proposed *COAST*, we perform a hyper-parameter search on the embedding size.




Figure 8: The impact of K.




Figure 9: The impact of  $\lambda_2$ .

As shown in Figure 7, our algorithm performs best when D = 64 on any metrics. The larger the embedding size, the more expressive the model is, but too high embedding size will slow down the convergence speed and lead to overfitting. In consequence, we choose D = 64 as the embedding size in *COAST*.

**Number of Interests** *K***.** In section 3.4.1, we constrain users' contrasting views to belong to the same cluster center. In view of this, we perform a test on the number of interest cluster centers *K*.

As shown in Figure 8, our model is sensitive to *K*. We argue that this phenomenon arises because *K* represents an abstract interest center rather than a concrete interest. Meanwhile, we propose that higher *K* can be chosen to characterize the distribution of user interests when the number of items and users increases. This is intuitive, as the number of users increases, the interests will obviously become more diverse. Consequently, we choose K = 256. **Consistency weight**  $\lambda_2$ . The consistency weight  $\lambda_2$  is a trade-off between task interest and user interest alignment. To improve the recommendation effect, we have tuned it.

The larger  $\lambda_2$  is, the stronger the constraint on user interest consistency is, but hinders domain-specific user representation, thereby impairing recommendation performance on that domain. Conversely, the smaller  $\lambda_2$  is, our model will degenerate into a general representation combination model, which cannot solve user interest alignment. Experimentally, we set  $\lambda_2 = 0.01$ .

### 5 CONCLUSION

In this work, we propose the *COAST* framework, which aims to improve model performance in dual cross-domain recommendation scenarios. This work represents an attempt to leverage rich content information and user interest alignment for bidirectional knowledge transfer. Specifically, we model the interaction of users and items in two domains as a unified cross-domain heterogeneous

graph, and improve the message passing mechanism of graph convolution to capture the cross-domain similarity of users and items. Further, we utilize contrastive learning and gradient alignment to constrain overlapping user interest alignment from both user-user and user-item perspectives. Overall, our solution has several advantages. First, at the data level, our task is constructed on data sets with partial user overlap and exploits both explicit and implicit information, which has a wider range of application scenarios. Second, at the algorithm level, we learn better representations from high-order cross-domain similarity and user interest alignment compared to previous plain combinations. Finally, at the experimental level, we conduct extensive experiments, all of which demonstrate the state-of-the-art and superiority of our model.

There are still several limitations of our study for future work. First, how to extend our work to more complex scenarios, such as the case of overlapping items or multi-domain recommendation. Second, how to integrate data from other modalities or integrate more complex interactions, such as images, attribute nodes, in feature extraction module. Finally, we should validate the robustness of *COAST* on more large cross-domain recommendation data sets.

#### REFERENCES

- Jiangxia Cao, Jiawei Sheng, Xin Cong, Tingwen Liu, and Bin Wang. 2022. Cross-Domain Recommendation to Cold-Start Users via Variational Information Bottleneck. arXiv preprint arXiv:2203.16863 (2022).
- [2] Mathilde Caron, Ishan Misra, Julien Mairal, Priya Goyal, Piotr Bojanowski, and Armand Joulin. 2020. Unsupervised learning of visual features by contrasting cluster assignments. Advances in Neural Information Processing Systems 33 (2020), 9912–9924.
- [3] Ting Chen, Simon Kornblith, Mohammad Norouzi, and Geoffrey Hinton. 2020. A simple framework for contrastive learning of visual representations. In *International conference on machine learning*. PMLR, 1597–1607.
- [4] Qiang Cui, Tao Wei, Yafeng Zhang, and Qing Zhang. 2020. HeroGRAPH: A Heterogeneous Graph Framework for Multi-Target Cross-Domain Recommendation.. In ORSUM@ RecSys.
- [5] Andrew M Dai, Christopher Olah, and Quoc V Le. 2015. Document embedding with paragraph vectors. arXiv preprint arXiv:1507.07998 (2015).
- [6] Aminu Da'u and Naomie Salim. 2020. Recommendation system based on deep learning methods: a systematic review and new directions. *Artificial Intelligence Review* 53, 4 (2020), 2709–2748.
- [7] Qilin Deng, Kai Wang, Minghao Zhao, Zhane Zou, Runze Wu, Jianrong Tao, Changjie Fan, and Liang Chen. 2020. Personalized bundle recommendation in online games. In Proceedings of the 29th ACM International Conference on Information & Knowledge Management. 2381–2388.
- [8] Ali Mamdouh Elkahky, Yang Song, and Xiaodong He. 2015. A multi-view deep learning approach for cross domain user modeling in recommendation systems. In Proceedings of the 24th international conference on world wide web. 278–288.
- [9] Chen Gao, Xiangning Chen, Fuli Feng, Kai Zhao, Xiangnan He, Yong Li, and Depeng Jin. 2019. Cross-domain recommendation without sharing user-relevant data. In *The world wide web conference*. 491–502.
- [10] Zhiqiang Gao, Shufei Zhang, Kaizhu Huang, Qiufeng Wang, and Chaoliang Zhong. 2021. Gradient distribution alignment certificates better adversarial domain adaptation. In Proceedings of the IEEE/CVF International Conference on Computer Vision. 8937–8946.
- [11] Carlos A Gomez-Uribe and Neil Hunt. 2015. The netflix recommender system: Algorithms, business value, and innovation. ACM Transactions on Management Information Systems (TMIS) 6, 4 (2015), 1–19.
- [12] Kaiming He, Haoqi Fan, Yuxin Wu, Saining Xie, and Ross Girshick. 2020. Momentum contrast for unsupervised visual representation learning. In Proceedings of the IEEE/CVF conference on computer vision and pattern recognition. 9729–9738.
- [13] Kaiming He, Xiangyu Zhang, Shaoqing Ren, and Jian Sun. 2015. Delving deep into rectifiers: Surpassing human-level performance on imagenet classification. In Proceedings of the IEEE international conference on computer vision. 1026–1034.
- [14] Ming He, Jiuling Zhang, Peng Yang, and Kaisheng Yao. 2018. Robust transfer learning for cross-domain collaborative filtering using multiple rating patterns approximation. In Proceedings of the Eleventh ACM International Conference on Web Search and Data Mining. 225–233.
- [15] Xiangnan He, Kuan Deng, Xiang Wang, Yan Li, Yongdong Zhang, and Meng Wang. 2020. Lightgcn: Simplifying and powering graph convolution network for

recommendation. In Proceedings of the 43rd International ACM SIGIR conference on research and development in Information Retrieval. 639–648.

- [16] Xiangnan He, Lizi Liao, Hanwang Zhang, Liqiang Nie, Xia Hu, and Tat-Seng Chua. 2017. Neural collaborative filtering. In Proceedings of the 26th international conference on world wide web. 173–182.
- [17] Ashish Jaiswal, Ashwin Ramesh Babu, Mohammad Zaki Zadeh, Debapriya Banerjee, and Fillia Makedon. 2020. A survey on contrastive self-supervised learning. *Technologies* 9, 1 (2020), 2.
- [18] Muhammad Murad Khan, Roliana Ibrahim, and Imran Ghani. 2017. Cross domain recommender systems: a systematic literature review. ACM Computing Surveys (CSUR) 50, 3 (2017), 1–34.
- [19] Diederik P Kingma and Jimmy Ba. 2014. Adam: A method for stochastic optimization. arXiv preprint arXiv:1412.6980 (2014).
- [20] Jin Li, Zhaohui Peng, Senzhang Wang, Xiaokang Xu, Philip S Yu, and Zhenyun Hao. 2020. Heterogeneous Graph Embedding for Cross-Domain Recommendation Through Adversarial Learning. In International Conference on Database Systems for Advanced Applications. Springer, 507–522.
- [21] Pan Li and Alexander Tuzhilin. 2020. Ddtcdr: Deep dual transfer cross domain recommendation. In Proceedings of the 13th International Conference on Web Search and Data Mining. 331–339.
- [22] Pan Li and Alexander Tuzhilin. 2021. Dual metric learning for effective and efficient cross-domain recommendations. *IEEE Transactions on Knowledge and Data Engineering* (2021).
- [23] Greg Linden, Brent Smith, and Jeremy York. 2003. Amazon. com recommendations: Item-to-item collaborative filtering. *IEEE Internet computing* 7, 1 (2003), 76-80.
- [24] Xiao Liu, Fanjin Zhang, Zhenyu Hou, Li Mian, Zhaoyu Wang, Jing Zhang, and Jie Tang. 2021. Self-supervised learning: Generative or contrastive. *IEEE Transactions* on Knowledge and Data Engineering (2021).
- [25] Yong Liu, Susen Yang, Yonghui Xu, Chunyan Miao, Min Wu, and Juyong Zhang. 2021. Contextualized graph attention network for recommendation with item knowledge graph. *IEEE Transactions on Knowledge and Data Engineering* (2021).
- [26] Tong Man, Huawei Shen, Xiaolong Jin, and Xueqi Cheng. 2017. Cross-domain recommendation: An embedding and mapping approach.. In IJCAI, Vol. 17. 2464– 2470.
- [27] Maxim Naumov, Dheevatsa Mudigere, Hao-Jun Michael Shi, Jianyu Huang, Narayanan Sundaraman, Jongsoo Park, Xiaodong Wang, Udit Gupta, Carole-Jean Wu, Alisson G Azzolini, et al. 2019. Deep learning recommendation model for personalization and recommendation systems. arXiv preprint arXiv:1906.00091 (2019).
- [28] Chang-Dong Wang, Yan-Hui Chen, Wu-Dong Xi, Ling Huang, and Guangqiang Xie. 2021. Cross-Domain Explicit-Implicit-Mixed Collaborative Filtering Neural Network. IEEE Transactions on Systems, Man, and Cybernetics: Systems (2021).
- [29] Tianxin Wang, Fuzhen Zhuang, Zhiqiang Zhang, Daixin Wang, Jun Zhou, and Qing He. 2021. Low-dimensional Alignment for Cross-Domain Recommendation. In Proceedings of the 30th ACM International Conference on Information & Knowledge Management. 3508–3512.
- [30] Xiang Wang, Xiangnan He, Meng Wang, Fuli Feng, and Tat-Seng Chua. 2019. Neural graph collaborative filtering. In Proceedings of the 42nd international ACM SIGIR conference on Research and development in Information Retrieval. 165–174.
- [31] Le Wu, Xiangnan He, Xiang Wang, Kun Zhang, and Meng Wang. 2022. A survey on accuracy-oriented neural recommendation: From collaborative filtering to information-rich recommendation. *IEEE Transactions on Knowledge and Data Engineering* (2022).
- [32] Lirong Wu, Haitao Lin, Cheng Tan, Zhangyang Gao, and Stan Z Li. 2021. Selfsupervised learning on graphs: Contrastive, generative, or predictive. *IEEE Transactions on Knowledge and Data Engineering* (2021).
- [33] Zhirong Wu, Yuanjun Xiong, Stella X Yu, and Dahua Lin. 2018. Unsupervised feature learning via non-parametric instance discrimination. In Proceedings of the IEEE conference on computer vision and pattern recognition. 3733–3742.
- [34] Tianzi Zang, Yanmin Zhu, Haobing Liu, Ruohan Zhang, and Jiadi Yu. 2021. A survey on cross-domain recommendation: taxonomies, methods, and future directions. arXiv preprint arXiv:2108.03357 (2021).
- [35] Chuxu Zhang, Dongjin Song, Chao Huang, Ananthram Swami, and Nitesh V Chawla. 2019. Heterogeneous graph neural network. In Proceedings of the 25th ACM SIGKDD international conference on knowledge discovery & data mining. 793–803.
- [36] Shuai Zhang, Lina Yao, Aixin Sun, and Yi Tay. 2019. Deep learning based recommender system: A survey and new perspectives. ACM Computing Surveys (CSUR) 52, 1 (2019), 1–38.
- [37] Cheng Zhao, Chenliang Li, Rong Xiao, Hongbo Deng, and Aixin Sun. 2020. CATN: Cross-domain recommendation for cold-start users via aspect transfer network. In Proceedings of the 43rd International ACM SIGIR Conference on Research and Development in Information Retrieval. 229–238.
- [38] Chuang Zhao, Hongke Zhao, Runze Wu, Qilin Deng, Yu Ding, Jianrong Tao, and Changjie Fan. 2022. Multi-dimensional Prediction of Guild Health in Online Games: A Stability-Aware Multi-task Learning Approach. (2022).

Conference'17, July 2017, Washington, DC, USA

- [39] Zhi-Lin Zhao, Ling Huang, Chang-Dong Wang, and Dong Huang. 2018. Low-rank and sparse cross-domain recommendation algorithm. In *International Conference* on Database Systems for Advanced Applications. Springer, 150–157.
- [40] Guorui Zhou, Na Mou, Ying Fan, Qi Pi, Weijie Bian, Chang Zhou, Xiaoqiang Zhu, and Kun Gai. 2019. Deep interest evolution network for click-through rate prediction. In Proceedings of the AAAI conference on artificial intelligence, Vol. 33. 5941–5948.
- [41] Feng Zhu, Chaochao Chen, Yan Wang, Guanfeng Liu, and Xiaolin Zheng. 2019. Dtcdr: A framework for dual-target cross-domain recommendation. In Proceedings of the 28th ACM International Conference on Information and Knowledge Management. 1533–1542.
- [42] Feng Zhu, Yan Wang, Chaochao Chen, Guanfeng Liu, and Xiaolin Zheng. 2020. A Graphical and Attentional Framework for Dual-Target Cross-Domain Recommendation.. In IJCAI. 3001–3008.
- [43] Feng Zhu, Yan Wang, Chaochao Chen, Jun Zhou, Longfei Li, and Guanfeng Liu. 2021. Cross-domain recommendation: challenges, progress, and prospects. arXiv preprint arXiv:2103.01696 (2021).
- [44] Feng Zhu, Yan Wang, Jun Zhou, Chaochao Chen, Longfei Li, and Guanfeng Liu. 2021. A unified framework for cross-domain and cross-system recommendations. *IEEE Transactions on Knowledge and Data Engineering* (2021).
- [45] Yongchun Zhu, Kaikai Ge, Fuzhen Zhuang, Ruobing Xie, Dongbo Xi, Xu Zhang, Leyu Lin, and Qing He. 2021. Transfer-meta framework for cross-domain recommendation to cold-start users. In Proceedings of the 44th International ACM SIGIR Conference on Research and Development in Information Retrieval. 1813–1817.
- [46] Yongchun Zhu, Zhenwei Tang, Yudan Liu, Fuzhen Zhuang, Ruobing Xie, Xu Zhang, Leyu Lin, and Qing He. 2022. Personalized transfer of user preferences for cross-domain recommendation. In Proceedings of the Fifteenth ACM International Conference on Web Search and Data Mining. 1507–1515.

#### Conference'17, July 2017, Washington, DC, USA

## A IMPORTANT NOTATIONS

### **Table 4: Mathematical Notation**

Symbol	Notation						
$\mathcal{S},\mathcal{T}$	source/target domain						
${\mathcal U}$	user set						
$\mathcal{V}$	item set						
${\mathcal A}$	user-item interaction matrix						
$X, \mathcal{H}$	features before/after preprocessing						
$\mathcal{G} = (\mathcal{U}, \mathcal{V}, \mathcal{E}, \mathcal{H})$	heterogeneous graph of user-item interactions						
N	neighbors set						
m	message passing function						
Κ	the total number of interests in the user set						
9	gradient calculation						
$\overline{y}$	whether the user clicked on the item						

### **B** ALGORITHM

Algorithm 1 The Algorithm of COAST **Input:** Interaction matrix  $\mathcal{A}_{\mathcal{S}}, \mathcal{A}_{\mathcal{T}}, \mathcal{X}_{\mathcal{S}}, \mathcal{X}_{\mathcal{T}};$ **Output:** Parameters  $\Theta$ ; 1: Random initialize model parameters  $\Theta$ , 2: Data preprocessing  $e^{u} \in \mathcal{H}_{\mathcal{U}}, e^{v}_{S} \in \mathcal{H}_{S}, e^{v}_{\mathcal{T}} \in \mathcal{H}_{\mathcal{T}}$ 3: Graph construction  $\mathcal{G} = (\mathcal{U}, \mathcal{V}, \mathcal{E}, \mathcal{H})$ 4: while not converged do Sample a batch of training data 5: Graph propagation, getting  $e^u$ ,  $e^v$ 6: 7: for  $u \in \mathcal{U}_o$  do User-User interest alignment  $\mathcal{L}_{U,U}$ 8: User-Item interest alignment  $\mathcal{L}_{U,I}$ 9: end for 10: 11: Supervise loss  $\mathcal{L}_s$ Joint optimization  $\mathcal L$ 12: Update the parameters 13: 14: end while 15: return Parameters  $\Theta$