Mathias Jackermeier University of Oxford Oxford, UK mathias.jackermeier@cs.ox.ac.uk Jiaoyan Chen The University of Manchester Manchester, UK jiaoyan.chen@manchester.ac.uk Ian Horrocks University of Oxford Oxford, UK ian.horrocks@cs.ox.ac.uk

ABSTRACT

OWL ontologies, whose formal semantics are rooted in Description Logic (DL), have been widely used for knowledge representation. Similar to Knowledge Graphs (KGs), ontologies are often incomplete, and maintaining and constructing them has proved challenging. While classical deductive reasoning algorithms use the precise formal semantics of an ontology to predict missing facts, recent years have witnessed growing interest in *inductive* reasoning techniques that can derive probable facts from an ontology. Similar to KGs, a promising approach is to learn ontology embeddings in a latent vector space, while additionally ensuring they adhere to the semantics of the underlying DL. While a variety of approaches have been proposed, current ontology embedding methods suffer from several shortcomings, especially that they all fail to faithfully model one-to-many, many-to-one, and many-to-many relations and role inclusion axioms. To address this problem and improve ontology completion performance, we propose a novel ontology embedding method named Box²EL for the DL \mathcal{EL}^{++} , which represents both concepts and roles as boxes (i.e., axis-aligned hyperrectangles), and models inter-concept relationships using a bumping mechanism. We theoretically prove the soundness of Box²EL and conduct an extensive experimental evaluation, achieving state-of-the-art results across a variety of datasets on the tasks of subsumption prediction, role assertion prediction, and approximating deductive reasoning.¹

CCS CONCEPTS

• Information systems → Web Ontology Language (OWL); • Computing methodologies → Description logics; Ontology engineering; Learning latent representations; Statistical relational learning.

KEYWORDS

Ontology Embedding, Ontology Completion, Description Logic, Web Ontology Language, Link Prediction

ACM Reference Format:

Mathias Jackermeier, Jiaoyan Chen, and Ian Horrocks. 2024. Dual Box Embeddings for the Description Logic \mathcal{EL}^{++} . In *Proceedings of the ACM Web* Conference 2024 (WWW '24), May 13–17, 2024, Singapore, Singapore. ACM, New York, NY, USA, 13 pages. https://doi.org/10.1145/3589334.3645648

 $^1 \rm Code$ and data are available at https://github.com/KRR-Oxford/BoxSquaredEL.



This work is licensed under a Creative Commons Attribution International 4.0 License.

WWW '24, May 13–17, 2024, Singapore, Singapore © 2024 Copyright held by the owner/author(s). ACM ISBN 979-8-4007-0171-9/24/05 https://doi.org/10.1145/3589334.3645648

1 INTRODUCTION

Ontologies are a widely used formalism to represent general knowledge about a domain [37]. They are usually specified in the Web Ontology Language (OWL) [13] standard developed by W3C², and have been widely adopted in many domains such as the Semantic Web [16], healthcare [34], bioinformatics [17], and geoinformatics [46]. OWL allows for the expression of a variety of statements, ranging from simple relational facts to specifying concept hierarchies and complex logical relationships, and is underpinned by Description Logic (DL) [5] to define its formal semantics.

Although many real-world OWL ontologies have been developed and used with great success, such as the Gene Ontology GO [2] and the food ontology FoodOn [10], both maintaining these existing OWL ontologies and creating new ontologies has proved challenging and relies mostly on manual labor carried out by experts. Common ontology curation tasks include completing missing subsumptions between concepts (or membership relations between individuals and concepts) and identifying missing logical restrictions between concepts. Symbolic logical reasoning algorithms such as HermiT [12] and ELK [19] help address this problem by deductively inferring implicit knowledge from the precise semantics of an ontology, but this classical reasoning is often too rigid for realworld OWL ontologies — especially in the presence of incomplete or noisy data — and cannot derive knowledge that is only *probable* from the given ontology.

At the same time, there has been growing interest in representation learning-based methods for completing Knowledge Graphs (KGs) [18], i.e. relational facts in the form of RDF³ triples <Subject, Predicate, Object>. Most of these approaches first learn structurepreserving *embeddings* of the entities and relations (predicates) of a KG in a latent vector space and then use them to score the likelihood of novel facts [40]. For example, the classic method TransE [7] maps entities and relations to vectors such that translating the subject embedding by the relation embedding approximately yields the object embedding.

Similar embedding-based techniques as for KGs have been developed for inductive reasoning in ontologies, which promises to complement classical deductive reasoning for ontology curation tasks. Some approaches such as OPA2Vec [35] and OWL2Vec^{*} [9] rely on exploiting textual meta information (e.g., concept labels and comments) to model similarities between entities, but do not retain the semantics defined by the underlying DL. Other approaches aim to directly embed the logical information of an OWL ontology in the latent space [22, 25, 31, 44], mostly targeting the OWL 2 EL profile [21], whose semantics are defined according to the DL \mathcal{EL}^{++} [3]. Prominent examples include ELEm [22] and its extension EmEL⁺⁺[25], which model concepts as high-dimensional balls, but

³Resource Description Framework. https://www.w3.org/RDF/.

²https://www.w3.org/OWL/

fail to faithfully capture concept conjunction, since the intersection of two balls is no longer a ball. This led to the development of the state-of-the-art methods BoxEL [44] and ELBE [31], which instead represent concepts as boxes (i.e., axis-aligned hyperrectangles). However, all of these approaches still rely on TransE [7] to model roles (i.e., binary relations) as simple translations, which is unable to capture one-to-many, many-to-one, or many-to-many relationships [23, 42], and is limited in its ability to faithfully represent inclusion relationships between roles. Furthermore, these current works focus on the basic task of predicting subsumptions between named concepts, without considering complex concepts defined with logical operators or complex logical relationships in evaluation.

In this paper, we propose Box²EL, a novel OWL ontology embedding method targeting the semantics of \mathcal{EL}^{++} , which has been widely adopted in many real-life large-scale ontologies [17, 36].4 To address the aforementioned limitations of existing approaches, we instead draw inspiration from BoxE [1] and represent both relations and concepts as boxes, while modeling interactions between concepts via a bumping mechanism. We not only demonstrate how Box²EL overcomes the shortcomings of previous methods, but also prove that it is sound, i.e., faithfully captures the semantics of the underlying DL, which shows its theoretical correctness and supports interpretable inference for ontology completion. We evaluate our method in the two different inductive reasoning settings of concept subsumption prediction - involving both named and complex concepts - and role assertion (link) prediction, and on approximatingdeductive reasoning. Our results demonstrate that the theoretical advantages of our approach manifest themselves in practice and lead to state-of-the-art performance across a variety of datasets.

2 BACKGROUND AND RELATED WORK

2.1 Description Logic Ontologies

A DL ontology O describes some domain of interest in terms of individuals, concepts and roles, where individuals correspond to objects in the domain, concepts represent sets of objects, and roles are binary relations between objects. We limit our discussion to the DL \mathcal{EL}^{++} [3], which underpins the OWL 2 EL profile [21]. It is widely adopted since it contains many useful and important knowledge representation features, while allowing for reasoning in polynomial time. Given sets N_I , N_C and N_R of, respectively, individual, concept, and role names, \mathcal{EL}^{++} concepts are recursively defined as

$\top \mid \bot \mid A \mid C \sqcap D \mid \exists r.C \mid \{a\}$

where \top is the top concept, \perp is the bottom concept, $A \in N_C$ is an atomic (or *named*) concept, $r \in N_R$ is an atomic role, $a \in N_I$ is an individual, and *C* and *D* are themselves (possibly complex) \mathcal{EL}^{++} concepts. We say a concept is *complex* when it is constructed with a logical operator such as \sqcap or \exists . An \mathcal{EL}^{++} ontology *O* consists of a TBox \mathcal{T} and an ABox \mathcal{A} . The TBox consists of logical background knowledge in the form of concept subsumption axioms $C \sqsubseteq D$ and role inclusion axioms $r_1 \circ \cdots \circ r_k \sqsubseteq r$, while the ABox contains concrete data in the form of concept and role assertion axioms C(a)

and r(a, b). Note that a relational fact from a KG in the form of an RDF triple (a, r, b) is equivalent to a role assertion axiom in the form of r(a, b), and thus ontologies can be seen as extending KGs with more complex conceptual and logical information.

Example 1. The following ontology models a simple family domain:

 $\mathcal{T} = \{ Father \sqsubseteq Parent \sqcap Male, Mother \sqsubseteq Parent \sqcap Female, \}$

Child $\sqsubseteq \exists$ hasParent.Father, Child $\sqsubseteq \exists$ hasParent.Mother, hasParent \sqsubseteq relatedTo}

 $\mathcal{A} = \{Father(Alex), Child(Bob), hasParent(Bob, Alex)\}$

The TBox specifies that a father is a male parent, a mother is a female parent, every child has a father and a mother, and having a parent implies being related to that parent; the ABox states that Alex is a father, Bob is a child, and Alex is a parent of Bob.

Similarly to first order logic, the semantics of \mathcal{EL}^{++} are defined in terms of *interpretations* that map individuals to elements, concept names to subsets, and role names to binary relations over some set called the *interpretation domain*. An interpretation I that satisfies the semantics of every axiom in O is called a *model* of O, denoted as $I \models O$. See Appendix A for a formal discussion of the semantics.

Remark. \mathcal{EL}^{++} also allows for so-called *concrete domains* (a.k.a. datatypes and values), which we do not consider in this paper. Technically, we work on the $\mathcal{ELHO}(\circ)^{\perp}$ subset of \mathcal{EL}^{++} .

2.2 Subsumption Inference

A central problem in DLs is to infer concept subsumptions from an ontology O. In general, these subsumptions can involve both named and complex concepts. Classical reasoning algorithms leverage the logical information in O to derive subsumptions that logically follow from the semantics; for example, we can infer from the ontology in Example 1 that Child $\sqsubseteq \exists$ related To.Father. In contrast, *inductive* reasoning (also called *prediction*) aims to infer *probable* subsumptions from O. Note that when we limit ourselves to predicting subsumptions of the form $\{a\} \sqsubseteq \exists r.\{b\}$, which are equivalent to role assertion axioms r(a, b), this is identical to the problem of *link prediction* in KGs (i.e., KG completion).

The majority of the existing prediction methods focus only on subsumptions between named concepts. Some approaches embed the formal semantics defined by the DL, while others focus on utilizing textual information such as concept labels and comments. For the former, please see Section 2.4. For the latter, OPA2Vec [35] and OWL2Vec* [9] use a Word2Vec model trained with local graph structure augmented corpora to embed the text for predicting subsumptions, while the recent method BERTSubs [8] fine-tunes a BERT model together with an attached classifier for predicting subsumptions involving both named concepts and complex concepts. Although these works consider a small part of the formal semantics such as the concept hierarchy as the context of a concept for augmenting prediction, they do not model the (complete) logical relationships of the ontology in the vector space. They are complementary to semantic ontology embedding methods including Box²EL, but jointly embedding DL semantics and textual information is out of the scope of this paper.

⁴The logical constructors provided by \mathcal{EL}^{++} are very common. While some OWL ontologies use more complicated features not supported by \mathcal{EL}^{++} , Box²EL can still be used in that case to model the subset of axioms that fall into \mathcal{EL}^{++} .

2.3 Knowledge Graph Embeddings

KG embedding models such as TransE [7], DistMult [45], ComplEx [39] and BoxE [1] aim to solve the problem of completing KGs composed of purely relational facts, and can be thought of as modeling only the role assertion part of the ABox of an OWL ontology [40]. In particular, BoxE [1] also represents relations as boxes and adopts bump vectors, but it models relational facts alone, whereas we aim at much more complex DL ontologies with logical relationships involving concepts and roles.

Some KG embedding methods take background knowledge into account and are therefore related to ontology embedding techniques. However, these methods still focus only on modeling relational facts in a KG, using the background knowledge as constraints, and most of them only support logical rules concerning relations [14, 27, 28, 33, 41] or schemas in simple languages like RDF Schema [15, 43]. In contrast, ontology embedding methods including Box²EL focus on OWL ontologies, which contain a large quantity of conceptual knowledge in the form of subsumptions and logical relationships. Furthermore, these methods can only be applied in the setting of link prediction, whereas ontology embeddings also allow predicting novel conceptual information or logical background knowledge itself.

2.4 Semantic Ontology Embeddings

Several ontology embedding methods for DL semantics have been proposed by learning geometric models. ELEm [22] is among the first to embed \mathcal{EL}^{++} , and EmEL⁺⁺[25] extends ELEm by considering role inclusion axioms. However, both methods represent concepts as high-dimensional balls, which have the disadvantage of not being closed under intersection. Our concept representation based on boxes has previously been used in the two recent methods BoxEL [44] and ELBE [31]. Mondal et al. [25] is the only other technique we are aware of that also models role inclusion axioms; the other methods consider only a smaller subset of \mathcal{EL}^{++} . All previous methods simply model roles (binary relations) by a single vector-based translation as in TransE [7], which fails to faithfully capture one-to-many, many-to-one, and many-to-many relations [23, 42]. We use box-based modeling in combination with bump vectors to address the above problem, achieving better performance in ontology completion.

Going beyond \mathcal{EL}^{++} , Özçep et al. [29] introduce a cone-based model for the more expressive DL \mathcal{ALC} ; however, their contribution is mainly theoretical since they provide neither an implementation nor an evaluation. Embed2Reason [11] is another embedding approach for \mathcal{ALC} ontologies based on quantum logic [6]. In contrast to our work, its focus is on ABox instead of subsumption reasoning. Finally, it is worth mentioning that in comparison with all these DL embedding works, we conduct a more thorough evaluation by considering predicting subsumptions between not only named concepts, but also named concepts and complex concepts involving logical operators.

3 METHOD

In order to perform inductive reasoning over an \mathcal{EL}^{++} ontology O with signature $\Sigma = (\mathcal{N}_C, \mathcal{N}_R, \mathcal{N}_I)$, we follow the general framework of Kulmanov et al. [22] and learn embeddings that correspond to

geometric models of O; that is, (logical) models with interpretation domain $\Delta = \mathbb{R}^n$. We now specify how Box²EL maps concepts, individuals, and roles to the embedding space \mathbb{R}^n and describe the loss functions that encode the axioms of O.

3.1 Geometric Representation

Concepts and individuals. We follow recent work [31, 44] and represent concepts as *n*-dimensional *boxes*, i.e., *axis-aligned hyperrectangles*. This representation has several advantages over the alternative based on *n*-dimensional *balls*, such as closure under concept intersection, and has been shown to work well in practice. Formally, we associate with every concept $C \in N_C$ two vectors $l_C \in \mathbb{R}^n$ and $u_C \in \mathbb{R}^n$ such that $l_C \leq u_C$, where \leq is applied element-wise. These vectors form the *lower* and *upper* corner of the box of *C*, i.e., Box(*C*) = { $x \in \mathbb{R}^n | l_C \leq x \leq u_C$ }. The *center* of Box(*C*) is given by $(l_C + u_C)/2$, and its *offset* is $(u_C - l_C)/2$.

We represent individuals $a \in N_I$ as points $e_a \in \mathbb{R}^n$ in the embedding space. For notational convenience, nominals (e.g., $\{a\}$) are then formally mapped to boxes with volume 0, i.e., $l_{\{a\}} = u_{\{a\}} = e_a$.

Roles. While most existing \mathcal{EL}^{++} embedding models represent roles (binary relations) via simple translations in the form of TransE [7], we instead follow the idea of the BoxE KG embedding model [1]. That is, we associate every role $r \in \mathcal{N}_R$ with a *head box* Head(r) and a *tail box* Tail(r). Intuitively, every point in the head box is related via r to every point in the tail box. This representation is made more expressive by introducing translational bump vectors $\operatorname{Bump}(C) \in \mathbb{R}^n$ for every atomic concept C, which model interactions between related concepts by dynamically translating their embeddings. An axiom of the form $C \sqsubseteq \exists r.D$ is then considered to hold if

$$Box(C) \oplus Bump(D) \subseteq Head(r) \quad and Box(D) \oplus Bump(C) \subseteq Tail(r),$$
(1)

where \oplus denotes the operation of translating a box along a bump vector, i.e., $Box(C) \oplus Bump(D) = \{ \mathbf{x} + Bump(D) \mid \mathbf{x} \in Box(C) \}.$

Example 2. Figure 1 illustrates 2-dimensional Box²EL embeddings that form a logical model of the TBox in Example 1, since, e.g., Box(Father) \subseteq Box(Parent) \cap Box(Male) and Equation (1) holds for all relevant axioms. We will formalise the logical geometric model associated with a set of Box²EL embeddings in Theorem 1. Note also that the embeddings furthermore imply the subsumption Child \sqsubseteq \exists relatedTo.Father (again by Equation (1)), illustrating their utility for approximate reasoning.

Expressiveness. The previous example illustrates the expressive power of Box^2EL . Representing roles as head and tail boxes allows modeling one-to-many relationships such as hasParent faithfully, in contrast to previous approaches that employ a TransE-based role representation. Moreover, role inclusion axioms such as hasParent \sqsubseteq relatedTo can be represented naturally via inclusion constraints on the relevant head and tail boxes. In contrast, previous methods either do not consider role inclusion axioms at all or only rudimentarily approximate them by forcing the embeddings of the involved roles to be similar [25].

Model complexity. Box²EL requires $2n|N_C| + n|N_I|$ parameters to store the lower and upper corners of the box embeddings of concepts and points associated with individuals. In order to represent

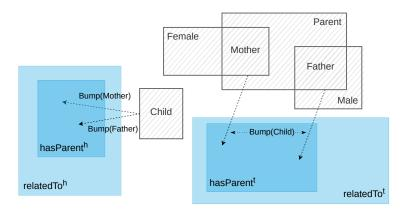


Figure 1: An illustration of Box²EL embeddings. Striped boxes represent concept embeddings, whereas role embeddings are shaded blue and labelled as r^h or r^t for the head or tail box of r, respectively. Bump vectors are drawn as arrows and labelled with the corresponding concept. The illustrated embeddings form a logical model of the TBox in Example 1.

the head and tail boxes for every relation and a bump vector per concept and individual, the model needs $4n|\mathcal{N}_R| + n(|\mathcal{N}_C| + |\mathcal{N}_I|)$ additional parameters. Therefore, the total space complexity of Box²EL is in $O(n(3|\mathcal{N}_C| + 2|\mathcal{N}_I| + 4|\mathcal{N}_R|))$.

3.2 Training Procedure

In order to learn embeddings for *O*, we first convert its ABox axioms into equivalent TBox axioms using the transformation rules

$$C(a) \iff \{a\} \sqsubseteq C$$
$$r(a,b) \iff \{a\} \sqsubseteq \exists r.\{b\}$$

and then normalize the axioms using the standard procedure in [3, 4]. This results in a normalized ontology in which all axioms are in one of the normal forms described below. Crucially, this procedure is semantics-preserving: every model of the normalized ontology is also a model of the original ontology [3]. For more details on normalization, see Appendix B. We introduce separate loss functions for axioms in each normal form, which intuitively ensure that the learned embeddings adhere to the semantics of O. Finally, we minimize the sum of all loss terms $\mathcal{L}(O)$ via mini-batch gradient descent.

Our loss functions are based on the distance-based loss formulation in [22, 31] and aim to minimize the element-wise distance between the embeddings of related concepts. Given two arbitrary boxes *A* and *B*, this element-wise distance is computed as

$$\boldsymbol{d}(A,B) = |\boldsymbol{c}(A) - \boldsymbol{c}(B)| - \boldsymbol{o}(A) - \boldsymbol{o}(B)$$

where $c(\cdot)$ and $o(\cdot)$ denote the center and offset of a box, respectively. Note that for nominals $\{a\}$ we have that $c(Box(\{a\})) = e_a$ and $o(Box(\{a\})) = 0$.

Generic inclusion loss. Before defining loss functions for the different \mathcal{EL}^{++} normal forms, we first introduce a generic inclusion loss $\mathcal{L}_{\subseteq}(A, B)$. It encourages box A to be contained in box B and is defined as

$$\mathcal{L}_{\subseteq}(A,B) = \begin{cases} \|\max\{\mathbf{0}, d(A,B) + 2o(A) - \gamma\}\| & \text{if } B \neq \emptyset\\ \max\{\mathbf{0}, o(A)_1 + 1\} & \text{otherwise,} \end{cases}$$

where $\gamma \in \mathbb{R}$ is a margin hyperparameter. If $\mathcal{L}_{\subseteq}(A, B) = 0$, either *A* lies within γ -distance of *B* in each dimension, or both *A* and *B* are empty.

We next introduce each normal form and the corresponding loss function. Note that all concepts in the normal forms below are atomic concepts or nominals (and not complex).

First normal form (NF1). For an NF1 axiom of the form $C \subseteq D$, the learned embeddings need to satisfy $Box(C) \subseteq Box(D)$, corresponding to the semantics of concept inclusion. Therefore, we define the loss for NF1 as simply the inclusion loss:

$$\mathcal{L}_1(C,D) = \mathcal{L}_{\subseteq}(\operatorname{Box}(C),\operatorname{Box}(D)).$$

Second normal form (NF2). For an NF2 axiom of the form $C \sqcap D \sqsubseteq E$, we similarly require that the intersection of the boxes of *C* and *D* is within the box of *E*. The intersection of Box(*C*) and Box(*D*) is itself a box with lower corner max{ l_C, l_D } and upper corner min{ u_C, u_D }, where max and min are applied element-wise. We thus have

$$\mathcal{L}_2(C, D, E) = \mathcal{L}_{\subseteq} \big(\operatorname{Box}(C) \cap \operatorname{Box}(D), \operatorname{Box}(E) \big)$$

However, this formulation is problematic since it can be easily minimized to 0 by setting Box(C) and Box(D) to be disjoint. While disjoint embeddings for *C* and *D* would technically not violate the semantics, usually an axiom of the form $C \sqcap D \sqsubseteq \bot$ would have been used directly if it had been the intention that *C* and *D* should be disjoint. Therefore, we add the additional term

$$\|\max{\{\mathbf{0}, \max{\{\mathbf{l}_{C}, \mathbf{l}_{D}\}} - \min{\{\mathbf{u}_{C}, \mathbf{u}_{D}\}}}\|$$

to the loss, which intuitively encourages $Box(C) \cap Box(D)$ to be non-empty by making all elements of its offset vector positive.

Third normal form (NF3). For an NF3 axiom of the form $C \sqsubseteq \exists r.D$, the embeddings should satisfy $Box(C) + Bump(D) \subseteq Head(r)$ and $Box(D) + Bump(C) \subseteq Tail(r)$. This is captured by the following loss function:

$$\mathcal{L}_{3}(C, r, D) = \frac{1}{2} \Big(\mathcal{L}_{\subseteq}(\operatorname{Box}(C) + \operatorname{Bump}(D), \operatorname{Head}(r)) \\ + \mathcal{L}_{\subseteq}(\operatorname{Box}(D) + \operatorname{Bump}(C), \operatorname{Tail}(r)) \Big).$$

Father \sqsubseteq Male \sqcap ParentMother \sqsubseteq Female \sqcap ParentMale \sqcap Parent \sqsubseteq FatherFemale \sqcap Parent \sqsubseteq MotherMale \sqcap Female $\sqsubseteq \bot$ Parent \sqcap Child $\sqsubseteq \bot$ Child \sqsubseteq \exists hasParent.MotherChild \sqsubseteq \exists hasParent.FatherParent \sqsubseteq \exists hasChild.Child



If Box(D) is empty, we furthermore add the term $\mathcal{L}_{\subseteq}(Box(C), \emptyset)$ to also make Box(C) empty.

Fourth normal form (NF4). For an NF4 axiom of the form $\exists r.C \sqsubseteq D$, we need to ensure that all points in the embedding space that are connected to *C* via role *r* are contained in Box(*D*). It can be seen from our geometric representation that the set of these points is contained in the set Head(*r*) – Bump(*C*). We therefore define the loss for the fourth normal form as

$$\mathcal{L}_4(r, C, D) = \mathcal{L}_{\subset}(\operatorname{Head}(r) - \operatorname{Bump}(C), \operatorname{Box}(D)).$$

Fifth normal form (NF5). Axioms of the fifth normal form $C \sqcap D \sqsubseteq \bot$ state that concepts *C* and *D* are disjoint. Our corresponding loss function penalizes embeddings for which the element-wise distance is not greater than 0 (within a margin of γ) and is defined as

$$\mathcal{L}_{5}(C, D) = \|\max\{\mathbf{0}, -(\boldsymbol{d}(\operatorname{Box}(C), \operatorname{Box}(D)) + \gamma)\}\|.$$

Role inclusion axioms. After normalization, role inclusion axioms are either of the form $r \sqsubseteq s$ or $r_1 \circ r_2 \sqsubseteq s$. For the first case, we define the loss function

$$\mathcal{L}_{6}(r,s) = \frac{1}{2} \Big(\mathcal{L}_{\subseteq}(\operatorname{Head}(r),\operatorname{Head}(s)) + \mathcal{L}_{\subseteq}(\operatorname{Tail}(r),\operatorname{Tail}(s)) \Big),$$

which intuitively makes any embeddings related via role r also related via s. Similarly, in the second case we have the loss

$$\mathcal{L}_7(r_1, r_2, s) = \frac{1}{2} \Big(\mathcal{L}_{\subseteq}(\operatorname{Head}(r_1), \operatorname{Head}(s)) + \mathcal{L}_{\subseteq}(\operatorname{Tail}(r_2), \operatorname{Tail}(s)) \Big).$$

Regularization. In order to prevent our expressive role representation from overfitting, we furthermore L^2 -regularize the bump vectors by adding the regularization term

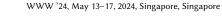
$$\lambda \sum_{C \in \mathcal{N}_C \cup \mathcal{N}_I} \|\text{Bump}(C)\|,$$

where λ is a hyperparameter.

Negative sampling. In addition to the above loss functions, we also employ negative sampling to further improve the quality of the learned embeddings. We follow previous work [22, 31] and generate negative samples for axioms of the form $C \sqsubseteq \exists r.D$ by replacing either *C* or *D* with a randomly selected different concept, similar to negative sampling in KGs [7]. For every NF3 axiom we generate a new set of $\omega \ge 1$ negative samples $C \not\sqsubseteq \exists r.D$ in every epoch, for which we optimize the loss

$$\mathcal{L}_{\not\subseteq}(C, r, D) = (\delta - \mu(\operatorname{Box}(C) + \operatorname{Bump}(D), \operatorname{Head}(r)))^2 + (\delta - \mu(\operatorname{Box}(D) + \operatorname{Bump}(C), \operatorname{Tail}(r)))^2,$$

where $\mu(A, B) = ||\max\{0, d(A, B) + \gamma\}||$ is the minimal distance between any two points in *A* and *B* and $\delta > 0$ is a hyperparameter that controls how unlikely the negative samples are made by the model.



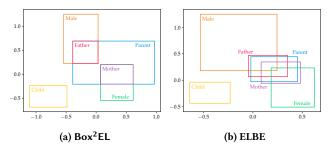


Figure 3: Visualization of the embeddings learned by Box²EL (left) and ELBE (right) for the proof-of-concept ontology. While Box²EL can accurately represent the axioms in the ontology, the limitations of TransE as a model for roles prevent ELBE from learning correct embeddings.

As in the case of KGs, the above procedure may occasionally generate false negative samples, i.e., negative axioms that actually do follow from O. However, on average it will predominantly produce true negatives, which we find to empirically improve the learned embeddings.

3.3 Soundness

We now show that the embeddings learned by Box^2EL indeed correspond to a logical geometric model of the given ontology O.

THEOREM 1 (SOUNDNESS). Let $O = (\mathcal{T}, \mathcal{A})$ be an \mathcal{EL}^{++} ontology. If $\gamma \leq 0$ and there exist Box²EL embeddings in \mathbb{R}^n such that $\mathcal{L}(O) = 0$, then these embeddings are a model of O.

PROOF SKETCH. The proof relies on the correctness of our loss functions, i.e., if $\mathcal{L}_{\subseteq}(A, B) = 0$ then $A \subseteq B$. We first construct a geometric interpretation I of O from the embeddings by interpreting every individual as its associated point, every concept as the set of points in its associated box, and every role as the Cartesian product of its head box and its tail box. Since the loss for every axiom is 0, the embeddings satisfy the corresponding semantics. We thus have that I is a model of O.

A formal proof of Theorem 1 is given in Appendix C. While our optimization procedure might not achieve a loss of 0 in practice, the importance of Theorem 1 is that it demonstrates that the learned embeddings converge to a semantically meaningful representation of the ontology in which all of its axioms are satisfied, i.e., a model of O. The embeddings therefore indeed encode the axioms in O and are thus useful to perform inductive or approximate reasoning.

4 EVALUATION

We first validate our model and demonstrate its expressiveness on a proof of concept ontology. We then evaluate Box²EL on three tasks: general subsumption prediction, link (role assertion) prediction, and approximating deductive reasoning. Furthermore, we conduct a variety of ablation studies whose results are shown in Appendix E. Our implementation is based on PyTorch [30], and we use the jcel reasoner [24] to transform ontologies into normal form axioms.

 Table 1: Overall subsumption prediction results combined across normal forms.

	Model	H@1	H@10	H@100	Med	MRR	MR	AUC
	ELEm	0.01	0.12	0.29	1662	0.05	5153	0.78
Z	EmEL ⁺⁺	0.01	0.11	0.24	2295	0.05	5486	0.76
GALEN	BoxEL	0.00	0.03	0.16	4785	0.01	7163	0.69
GA	ELBE	0.02	0.14	0.27	1865	0.06	5303	0.77
	Box ² EL	0.05	0.20	0.35	669	0.10	4375	0.81
	ELEm	0.03	0.24	0.43	272	0.09	6204	0.86
	EmEL ⁺⁺	0.03	0.23	0.38	597	0.09	6710	0.85
9	BoxEL	0.01	0.06	0.08	8443	0.03	14905	0.68
0	ELBE	0.01	0.10	0.22	1838	0.04	6986	0.85
	Box ² EL	0.04	0.23	0.59	48	0.10	3248	0.93
	ELEm	0.10	0.40	0.64	22	0.19	6464	0.94
my	EmEL ⁺⁺	0.11	0.36	0.57	36	0.19	8472	0.92
itoi	BoxEL	0.03	0.12	0.28	1151	0.06	10916	0.90
Anatomy	ELBE	0.04	0.36	0.63	29	0.15	5400	0.95
4	Box^2EL	0.16	0.47	0.70	13	0.26	2675	0.97

4.1 **Proof of Concept: Family Ontology**

We visualize the embeddings learned by Box²EL for a proof of concept family ontology given in Figure 2. To this end, we train Box²EL with an embedding dimensionality of n = 2, a margin of $\gamma = 0$, regularization strength $\lambda = 1$, and no negative sampling. We also train embeddings for ELBE [31], a comparable \mathcal{EL}^{++} ontology embedding model that similarly uses boxes to represent concepts, but interprets roles as translations. In order to ensure the volume of the learned embeddings is large enough for plotting, we add the following visualization loss term to the objective function of both models:

$$\mathcal{L}_{V} = \frac{1}{n|\mathcal{N}_{C}|} \sum_{C \in \mathcal{N}_{C}} \sum_{i=1}^{n} \max\{0, 0.2 - \boldsymbol{o}(\operatorname{Box}(C))_{i}\}$$

The learned concept embeddings of both models are depicted in Figure 3. We see that Box²EL is able to successfully learn embeddings that align with the axioms in the ontology. In particular, the embeddings fulfill all disjointness axioms and correctly represent the relationships between the concepts Father, Male, Mother, Female, and Parent.

In contrast, we find that the embeddings learned by ELBE violate several of the axioms in the ontology. This is due to the inability of the underlying TransE model to correctly represent one-to-many relationships: because the ontology contains the axioms Child \sqsubseteq \exists hasParent.Mother as well as Child \sqsubseteq \exists hasParent.Father, the model is forced to let the embeddings of Mother and Father overlap.

4.2 General Subsumption Prediction

We next evaluate Box²EL on general subsumption prediction for inductive reasoning. In contrast to previous work [25, 44], we not only consider subsumptions between atomic (named) concepts, but also the more challenging task of predicting subsumptions between atomic concepts and complex concepts.

Benchmark. We introduce a modification of the benchmark based on three biomedical ontologies GALEN [32], Gene Ontology (GO) [2]

 Table 2: Detailed subsumption prediction results on the GALEN ontology.

	Model	H@1	H@10	H@100	Med	MRR	MR	AUC
	ELEm	0.01	0.16	0.40	430	0.06	3568	0.85
_	EmEL ⁺⁺	0.02	0.16	0.37	632	0.06	3765	0.84
Ë	BoxEL	0.00	0.00	0.05	3715	0.00	5727	0.75
4	ELBE	0.03	0.24	0.47	138	0.10	2444	0.89
	Box ² EL	0.03	0.30	0.51	91	0.12	2632	0.89
	ELEm	0.01	0.07	0.17	5106	0.03	7432	0.68
\sim	EmEL ⁺⁺	0.01	0.07	0.15	5750	0.03	7767	0.66
NF2	BoxEL	0.00	0.00	0.00	11358	0.00	11605	0.50
~	ELBE	0.03	0.06	0.11	6476	0.04	8068	0.65
	Box ² EL	0.06	0.15	0.28	2149	0.09	6265	0.73
	ELEm	0.02	0.14	0.28	1479	0.05	4831	0.79
~	EmEL ⁺⁺	0.02	0.11	0.22	2240	0.05	5348	0.77
NF3	BoxEL	0.00	0.02	0.08	7239	0.01	8615	0.63
~	ELBE	0.03	0.14	0.25	2154	0.07	5072	0.78
	Box ² EL	0.08	0.19	0.32	635	0.12	3798	0.84
	ELEm	0.00	0.05	0.18	3855	0.02	6793	0.71
	EmEL ⁺⁺	0.00	0.04	0.12	4458	0.01	7020	0.70
NF4	BoxEL	0.00	0.15	0.69	47	0.04	2667	0.89
4	ELBE	0.00	0.03	0.07	7563	0.01	8884	0.62
	Box ² EL	0.00	0.06	0.15	4364	0.02	7266	0.69

and Anatomy (a.k.a. Uberon) [26], that has been considered in previous DL embedding works [25, 44]. For each ontology, our benchmark consists of axioms split into training (80%), validation (10%), and testing (10%) sets for each normal form. This enables us to evaluate ontology embedding models on subsumption prediction between atomic concepts (NF1), atomic concepts and conjunctions (NF2), and atomic concepts and existential restrictions (NF3 and NF4). We report statistics on the sizes of these ontologies, including the numbers of axioms of different forms, in Table 7 in the appendix.

Baselines. We compare Box²EL with the state-of-the-art ontology embedding methods ELEm [22], EmEL⁺⁺ [25], BoxEL [44], and ELBE [31]. We do not consider any traditional KG embedding methods in our experiments, since they have been shown to be considerably outperformed by ontology embedding methods [25, 44] and are not applicable in the setting of complex concepts.

Evaluation protocol. To evaluate the subsumption prediction performance, we follow the literature [25, 44] and report a variety of ranking-based metrics on the testing set. Given a test axiom in some normal form, we generate a set of candidate predictions by replacing the atomic side of the subsumption with all the atomic concepts in N_C . We then rank all candidate predictions by a score based on the distance between the embeddings of the concepts of the subsumption (for details see Appendix F) and record the rank of the true axiom. We report the standard metrics Hits@k (H@k), where $k \in \{1, 10, 100\}$, the median rank (Med), the mean reciprocal rank (MRR), the mean rank (MR), and the area under the ROC curve (AUC). These metrics are computed for the axioms in each normal form individually, as well as combined across normal forms. See Appendix G for definitions of the metrics.

Experimental protocol. The embeddings are optimized with Adam [20] for a maximum of 10,000 epochs. All hyperparameters are

Table 3: Detailed subsumption prediction results on the GOontology.

	Model	H@1	H@10	H@100	Med	MRR	MR	AUC
	ELEm	0.01	0.13	0.35	590	0.05	6433	0.86
н	EmEL ⁺⁺	0.01	0.12	0.30	1023	0.05	6709	0.85
Ł	BoxEL	0.00	0.01	0.05	5374	0.00	13413	0.71
-	ELBE	0.01	0.10	0.24	1156	0.04	5657	0.88
	Box ² EL	0.03	0.17	0.58	58	0.08	2686	0.94
	ELEm	0.12	0.49	0.63	11	0.24	4508	0.90
5	EmEL ⁺⁺	0.11	0.44	0.55	23	0.21	5169	0.89
Ë	BoxEL	0.00	0.00	0.00	22882	0.00	23007	0.50
-	ELBE	0.01	0.05	0.09	6456	0.02	9421	0.80
	Box ² EL	0.18	0.58	0.75	6	0.31	2104	0.95
	ELEm	0.06	0.40	0.52	54	0.15	6292	0.86
~	EmEL ⁺⁺	0.05	0.39	0.48	210	0.15	7788	0.83
Ë	BoxEL	0.00	0.00	0.00	17027	0.00	18947	0.59
-	ELBE	0.02	0.15	0.30	959	0.07	7131	0.84
	Box ² EL	0.00	0.18	0.53	79	0.05	5042	0.89
	ELEm	0.01	0.49	0.60	12	0.12	6272	0.86
	EmEL ⁺⁺	0.01	0.49	0.58	12	0.13	6442	0.86
NF4	BoxEL	0.09	0.54	0.54	2215	0.28	9673	0.79
-	ELBE	0.00	0.07	0.12	9049	0.02	12868	0.72
	Box ² EL	0.00	0.37	0.64	20	0.08	4989	0.89

WWW '24, May 13-17, 2024, Singapore, Singapore

Model	H@1	H@10	H@100	Med	MRR	MR	AUC
ELEm	0.07	0.30	0.57	43	0.14	9059	0.91
EmEL ⁺⁺	0.08	0.29	0.53	60	0.14	10414	0.90
BoxEL	0.01	0.05	0.16	1828	0.03	9597	0.91
ELBE	0.05	0.24	0.55	68	0.11	5177	0.95
Box ² EL	0.07	0.34	0.65	27	0.15	2894	0.97
ELEm	0.03	0.18	0.42	394	0.08	11592	0.89
EmEL ⁺⁺	0.03	0.18	0.35	1291	0.08	15759	0.85
BoxEL	0.00	0.00	0.00	17607	0.00	26872	0.75
ELBE	0.02	0.11	0.26	1394	0.05	4885	0.96
Box ² EL	0.16	0.41	0.64	26	0.24	1928	0.98
ELEm	0.12	0.47	0.69	13	0.23	4686	0.96
EmEL ⁺⁺	0.13	0.42	0.60	23	0.23	7097	0.93
BoxEL	0.04	0.17	0.36	567	0.08	11095	0.90
ELBE	0.04	0.44	0.70	16	0.18	5408	0.95
Box ² EL	0.21	0.56	0.75	7	0.33	2466	0.98
ELEm	0.00	0.03	0.23	813	0.01	10230	0.91
EmEL ⁺⁺	0.00	0.02	0.17	1470	0.01	10951	0.90
BoxEL	0.00	0.00	0.00	38942	0.00	41283	0.61
ELBE	0.00	0.02	0.06	6261	0.01	15187	0.86
Box ² EL	0.00	0.05	0.14	3065	0.01	8366	0.92
	ELEM EmEL ⁺⁺ Box ² EL ELEE EmEL ⁺⁺ Box ² EL ELEM EmEL ⁺⁺ Box ² EL ELEM EMEL ⁺⁺ Box ² EL ELEM EMEL ⁺⁺⁺ BoxEL ELEM EMEL ⁺⁺⁺	ELEm 0.07 EmEL ⁺⁺ 0.08 BoxEL 0.01 ELBE 0.05 Box ² EL 0.07 ELEm 0.03 EmEL ⁺⁺ 0.03 BoxEL 0.00 BoxEL 0.00 BoxEL 0.02 Box ² EL 0.16 ELEm 0.12 EmEL ⁺⁺ 0.13 Box ² EL 0.04 Box ² EL 0.21 ELEm 0.00 EMEL ⁺⁺ 0.00 BoxEL 0.00 ELBE 0.00 ELBE 0.00	ELEm 0.07 0.30 EmEL ⁺⁺ 0.08 0.29 BoxEL 0.01 0.05 ELBE 0.05 0.24 Box ² EL 0.07 0.34 ELEm 0.03 0.18 EmEL ⁺⁺ 0.03 0.18 BoxEL 0.00 0.00 ELBE 0.02 0.11 Box ² EL 0.16 0.41 ELEm 0.12 0.47 EmEL ⁺⁺ 0.13 0.42 Box ² EL 0.04 0.17 ELBE 0.04 0.41 ELEE 0.02 0.56 ELEBE 0.00 0.03 EnerL ⁺⁺ 0.00 0.02 Box ² EL 0.21 0.56 ELEm 0.00 0.02 BoxEL 0.00 0.00 ELEM 0.00 0.00	ELEm 0.07 0.30 0.57 EmEL ⁺⁺ 0.08 0.29 0.53 BoxEL 0.01 0.05 0.16 ELBE 0.05 0.24 0.55 Box ² EL 0.07 0.34 0.65 ELEm 0.03 0.18 0.42 EmEL ⁺⁺ 0.03 0.18 0.42 EmEL ⁺⁺ 0.03 0.18 0.42 Box ² EL 0.00 0.00 0.00 Box ² EL 0.16 0.41 0.64 ELEm 0.12 0.47 0.69 Box ² EL 0.04 0.17 0.36 Box ² EL 0.04 0.17 0.36 ELBE 0.04 0.44 0.70 Box ² EL 0.21 0.56 0.75 ELEm 0.00 0.03 0.23 EmEL ⁺⁺ 0.00 0.02 0.17 Box ² L 0.00 0.00 0.00 ELEm 0.00 0.00	ELEm 0.07 0.30 0.57 43 EmEL ⁺⁺ 0.08 0.29 0.53 60 BoxEL 0.01 0.05 0.16 1828 ELBE 0.05 0.24 0.55 68 Box ² EL 0.07 0.34 0.65 27 ELEm 0.03 0.18 0.42 394 EmEL ⁺⁺ 0.03 0.18 0.42 394 Box ² EL 0.00 0.00 0.00 17607 Box ² EL 0.02 0.11 0.26 1394 Box ² EL 0.16 0.41 0.64 26 ELEm 0.12 0.47 0.69 13 EmEL ⁺⁺ 0.13 0.42 0.60 23 Box ² EL 0.04 0.17 0.36 567 ELBE 0.04 0.44 0.70 16 Box ² EL 0.21 0.56 0.75 7 ELEm 0.00 0.03 0.23 </td <td>ELEm 0.07 0.30 0.57 43 0.14 EmEL⁺⁺ 0.08 0.29 0.53 60 0.14 BoxEL 0.01 0.05 0.16 1828 0.03 BoxEL 0.07 0.34 0.65 27 0.15 Box2EL 0.07 0.34 0.65 27 0.15 ELEm 0.03 0.18 0.42 394 0.08 Box2EL 0.07 0.34 0.65 27 0.15 ELEm 0.03 0.18 0.35 1291 0.08 BoxEL 0.00 0.00 17607 0.00 ELBE 0.02 0.11 0.26 1394 0.05 Box2L 0.16 0.41 0.64 26 0.24 ELEm 0.12 0.47 0.69 13 0.23 Box2L 0.04 0.17 0.36 567 0.08 ELBE 0.04 0.44 0.70</td> <td>ELEm 0.07 0.30 0.57 43 0.14 9059 EmEL⁺⁺ 0.08 0.29 0.53 60 0.14 10414 BoxEL 0.01 0.05 0.16 1828 0.03 9597 ELBE 0.05 0.24 0.55 68 0.11 5177 Box²EL 0.07 0.34 0.65 27 0.15 2894 ELEm 0.03 0.18 0.42 394 0.08 11592 EmEL⁺⁺ 0.03 0.18 0.42 134 0.08 15759 Box2L 0.00 0.00 0.00 17607 0.00 26872 ELBE 0.02 0.11 0.26 1394 0.05 4885 Box²EL 0.16 0.41 0.64 26 0.24 1928 ELEm 0.12 0.47 0.69 13 0.23 4686 EmEL⁺⁺ 0.13 0.42 0.60 23 <td< td=""></td<></td>	ELEm 0.07 0.30 0.57 43 0.14 EmEL ⁺⁺ 0.08 0.29 0.53 60 0.14 BoxEL 0.01 0.05 0.16 1828 0.03 BoxEL 0.07 0.34 0.65 27 0.15 Box2EL 0.07 0.34 0.65 27 0.15 ELEm 0.03 0.18 0.42 394 0.08 Box2EL 0.07 0.34 0.65 27 0.15 ELEm 0.03 0.18 0.35 1291 0.08 BoxEL 0.00 0.00 17607 0.00 ELBE 0.02 0.11 0.26 1394 0.05 Box2L 0.16 0.41 0.64 26 0.24 ELEm 0.12 0.47 0.69 13 0.23 Box2L 0.04 0.17 0.36 567 0.08 ELBE 0.04 0.44 0.70	ELEm 0.07 0.30 0.57 43 0.14 9059 EmEL ⁺⁺ 0.08 0.29 0.53 60 0.14 10414 BoxEL 0.01 0.05 0.16 1828 0.03 9597 ELBE 0.05 0.24 0.55 68 0.11 5177 Box ² EL 0.07 0.34 0.65 27 0.15 2894 ELEm 0.03 0.18 0.42 394 0.08 11592 EmEL ⁺⁺ 0.03 0.18 0.42 134 0.08 15759 Box2L 0.00 0.00 0.00 17607 0.00 26872 ELBE 0.02 0.11 0.26 1394 0.05 4885 Box ² EL 0.16 0.41 0.64 26 0.24 1928 ELEm 0.12 0.47 0.69 13 0.23 4686 EmEL ⁺⁺ 0.13 0.42 0.60 23 <td< td=""></td<>

Anatomy ontology.

described in detail in Appendix H. We evaluate the models on a fraction of the validation set every 100 epochs and choose the embeddings that achieve the best performance for final evaluation on the testing set. The results we report are averages across 5 different random seeds.

Results. The results on all the testing axioms (combined across all normal forms) are reported in Table 1. For detailed results on testing axioms of each normal form, see Tables 2 to 4. We first observe that our model Box²EL consistently outperforms all the baselines on all datasets, often with significant performance gains. For example, the median rank (MR) of Box²EL is around 60% lower than the second best-performing method on GALEN, more than 80% lower on GO, and more than 40% lower on Anatomy. Among the baseline methods, results are similar; interestingly, ELEm generally performs best, in contrast to previous benchmarks.

From the detailed results, we observe that the novel role representation of Box²EL not only generally improves prediction performance for NF3 axioms, which contain roles, but also for NF1 and NF2 axioms. This can be explained by the fact that the different normal forms are used to optimize the *same* embeddings; i.e., if Box²EL can better represent an axiom of the form $C \sqsubseteq \exists r.D$, it will learn better embeddings for *C* and *D*, therefore also improving prediction quality for NF1 and NF2 axioms involving *C* and/or *D*. There is no clear trend which axioms are the easiest to predict; on GALEN, the models generally perform better on NF1 axioms involving only atomic concepts, whereas on GO and Anatomy they perform similarly well on axioms involving complex concepts.

4.3 Link Prediction

We next evaluate our model on the task of link prediction, i.e., predicting role assertions of the form r(a, b), which is implemented by predicting subsumptions of the form $\{a\} \sqsubseteq \exists r.\{b\}$.

Datasets. We consider a real-world protein-protein interaction (PPI) prediction task introduced in [22]. They provide two ontologies for human and yeast organisms, constructed by combining the STRING database of PPIs [38] with the Gene Ontology [2]. The proteins and their interactions recorded in STRING constitute the ABox, while GO acts as the TBox, and additional axioms modeling the association of proteins with their biological functions are added to the ontology. The task is to predict missing subsumptions of the form $\{P_1\} \subseteq \exists interacts. \{P_2\}$, where P_1 and P_2 represent two proteins.

Baselines. We also consider ELEm [22], EmEL⁺⁺ [25], BoxEL [44], and ELBE [31] for the baselines as in general subsumption prediction, and report the relevant best results from their original papers.

Evaluation and experimental protocol. In order to evaluate our method, we use the 80%/10%/10% training, validation, and testing split of the PPI data provided by [22]. We compute the same ranking-based metrics as in subsumption prediction, both in the standard and filtered fashion, in which any true candidate predictions except for the target axiom to predict are first removed from the set of all candidate predictions before computing the ranks. The experimental protocol is the same as in subsumption prediction.

Results. Table 5 lists the results of Box²EL and the baseline methods on the yeast and human PPI prediction datasets. Box²EL outperforms all the baselines, with significant performance gains for both datasets on most of the metrics including filtered hits and mean rank. The AUC and AUC (F) values are all very close to the maximum value 1.0, but Box²EL still improves the state-of-the-art on Yeast, and ties ELBE on Human. All these results demonstrate the effectiveness of Box²EL in role assertion prediction for ontologies with an ABox. The comparatively stronger results than ELBE and BoxEL, which share the same concept representation as our model,

	Model	H@10	H@10 (F)	H@100	H@100 (F)	MR	MR (F)	AUC	AUC (F)
	ELEm	0.10	0.23	0.50	0.75	247	187	0.96	0.97
št	EmEL++	0.08	0.17	0.48	0.65	336	291	0.94	0.95
Yeast	BoxEL	0.09	0.20	0.52	0.73	423	379	0.93	0.94
X	ELBE	0.11	0.26	0.57	0.77	201	154	0.96	0.97
	Box ² EL	0.11	0.33	0.64	0.87	168	118	0.97	0.98
	ELEm	0.09	0.22	0.43	0.70	658	572	0.96	0.96
an	EmEL ⁺⁺	0.04	0.13	0.38	0.56	772	700	0.95	0.95
Human	BoxEL	0.07	0.10	0.42	0.63	1574	1530	0.93	0.93
Η̈́	ELBE	0.09	0.22	0.49	0.72	434	362	0.97	0.98
	Box ² EL	0.09	0.28	0.55	0.83	343	269	0.98	0.98

Table 5: PPI prediction results on the yeast and human datasets. Columns annotated with (F) contain filtered metrics, other columns contain raw metrics. The results for BoxEL are from [44]; all other baseline results are from [31].

Table 6: Deductive reasoning results on GALEN, GO, and Anatomy.

	Model	H@1	H@10	H@100	Med	MRR	MR	AUC
	ELEm	0.00	0.04	0.20	1807	0.01	4405	0.81
Z	EmEL ⁺⁺	0.00	0.04	0.18	2049	0.01	4634	0.81
ΤE	BoxEL	0.00	0.00	0.01	6906	0.00	7925	0.67
GALEN	ELBE	0.00	0.06	0.16	1785	0.02	3974	0.84
	Box ² EL	0.01	0.09	0.24	1003	0.03	2833	0.88
	ELEm	0.00	0.04	0.22	1629	0.02	7377	0.84
	EmEL ⁺⁺	0.00	0.04	0.19	1346	0.01	6557	0.86
9	BoxEL	0.00	0.00	0.13	1085	0.00	5359	0.88
0	ELBE	0.00	0.06	0.21	935	0.02	3846	0.92
	Box ² EL	0.00	0.08	0.49	107	0.04	1689	0.96
	ELEm	0.00	0.07	0.28	901	0.02	7958	0.93
my	EmEL ⁺⁺	0.00	0.07	0.26	1576	0.02	10976	0.90
Anatomy	BoxEL	0.01	0.10	0.24	838	0.04	9156	0.92
λnε	ELBE	0.00	0.08	0.32	336	0.03	2312	0.98
4	Box ² EL	0.01	0.09	0.44	152	0.04	1599	0.99

once again highlight the positive impact of our novel approach of representing the semantics of roles with boxes and bump vectors.

4.4 Approximating Deductive Reasoning

We finally investigate how well our model can approximate *deductive reasoning*, i.e., infer subsumptions that are logical consequences of the axioms in the ontology.

Experimental setup. We again consider the GALEN, GO, and Anatomy ontologies. Instead of splitting the axioms into separate training, validation, and testing sets, we now train the models on the entire ontology using all of its asserted axioms. For evaluation, we use an \mathcal{EL}^{++} reasoner to compute the complete set of NF1 axioms (i.e., atomic subsumptions) that are logically implied by, but not explicitly asserted in the given ontology. We split off 10% of these implied NF1 axioms for the validation set and keep the remainder as the testing set. We report the results of Box²EL and the same baseline methods considered in subsumption prediction. The evaluation and experimental protocol is also the same as in subsumption prediction.⁵

Results. Table 6 lists the results of approximating deductive reasoning. The baselines perform similarly, with ELBE achieving slightly stronger results than the others on GO and Anatomy. Box^2EL outperforms the baselines on almost all metrics across the three ontologies, with significant performance gains especially for Hits@100, median rank, and mean rank. This indicates that Box^2EL is able to preserve more of the logical structure than the other embedding methods.

Deductive vs inductive reasoning. Comparing the results in Tables 1 and 6, we observe that the embedding models generally perform better in subsumption prediction than in approximating deductive reasoning. To see why, note that the learned embeddings are used to make purely statistical predictions about missing axioms. The soundness of our method guarantees that these predictions align with the semantics of the ontology. However, we do not explicitly perform logical inference steps in the embedding space, as would be required to derive logical inferences similar to a deductive reasoning algorithm. We illustrate this difference with a concrete example in Appendix I. While embedding methods can thus be useful to approximate deductive reasoning, the two approaches are best used in conjunction in order to combine formal derivations with inductive and probable knowledge.

5 CONCLUSION

We developed Box²EL, a novel OWL ontology embedding method that adopts box-based representations for both concepts and roles. This representation is able to model complex logical constructs from \mathcal{EL}^{++} and overcomes the limitations of previous approaches in representing roles and role inclusion axioms. We formally proved that our method is sound, i.e., correctly represents the semantics of \mathcal{EL}^{++} , and performed an extensive empirical evaluation, achieving state-of-the-art results in concept subsumption prediction, role assertion prediction, and approximating deductive reasoning.

ACKNOWLEDGMENTS

This work was supported by Samsung Research UK (SRUK) and the EPSRC projects ConCur (EP/V050869/1), OASIS (EP/S032347/1), and UK FIRES (EP/S019111/1).

 $^{^5}$ Deductive reasoning with \mathcal{EL}^{++} embeddings has been previously considered in [25]. However, we find that there is significant leakage (overlap) between their testing and

training sets. We therefore do not adopt their reported results, but instead reproduce the results of the baseline models.

WWW '24, May 13-17, 2024, Singapore, Singapore

REFERENCES

- Ralph Abboud, İsmail İlkan Ceylan, Thomas Lukasiewicz, and Tommaso Salvatori. 2020. BoxE: A Box Embedding Model for Knowledge Base Completion. In Advances in Neural Information Processing Systems, Vol. 33. 9649–9661.
- [2] Michael Ashburner, Catherine A Ball, Judith A Blake, David Botstein, Heather Butler, J Michael Cherry, Allan P Davis, Kara Dolinski, Selina S Dwight, Janan T Eppig, et al. 2000. Gene ontology: tool for the unification of biology. *Nature* genetics 25, 1 (2000), 25–29.
- [3] Franz Baader, Sebastian Brandt, and Carsten Lutz. 2005. Pushing the EL envelope. In Proceedings of the Nineteenth International Joint Conference on Artificial Intelligence, Vol. 5. 364–369.
- [4] Franz Baader, Sebastian Brandt, and Carsten Lutz. 2005. Pushing the EL Envelope. LTCS-Report LTCS-05-01. Institute for Theoretical Computer Science, TU Dresden. http://lat.inf.tu-dresden.de/research/reports.html
- [5] Franz Baader, Ian Horrocks, and Ulrike Sattler. 2005. Description logics as ontology languages for the semantic web. In *Mechanizing mathematical reasoning*. Springer, 228–248.
- [6] Garrett Birkhoff and John Von Neumann. 1936. The Logic of Quantum Mechanics. Annals of Mathematics 37, 4 (1936), 823–843. jstor:1968621
- [7] Antoine Bordes, Nicolas Usunier, Alberto Garcia-Duran, Jason Weston, and Oksana Yakhnenko. 2013. Translating Embeddings for Modeling Multi-relational Data. In Advances in Neural Information Processing Systems, Vol. 26.
- [8] Jiaoyan Chen, Yuan He, Yuxia Geng, Ernesto Jiménez-Ruiz, Hang Dong, and Ian Horrocks. 2023. Contextual semantic embeddings for ontology subsumption prediction. World Wide Web (2023), 1–23.
- [9] Jiaoyan Chen, Pan Hu, Ernesto Jimenez-Ruiz, Ole Magnus Holter, Denvar Antonyrajah, and Ian Horrocks. 2021. OWL2Vec*: Embedding of OWL ontologies. *Machine Learning* 110, 7 (2021), 1813–1845.
- [10] Damion M. Dooley, Emma J. Griffiths, Gurinder S. Gosal, Pier L. Buttigieg, Robert Hoehndorf, Matthew C. Lange, Lynn M. Schriml, Fiona S. L. Brinkman, and William W. L. Hsiao. 2018. FoodOn: A Harmonized Food Ontology to Increase Global Food Traceability, Quality Control and Data Integration. *npj Science of Food* 2, 1 (Dec. 2018), 23.
- [11] Dinesh Garg, Shajith Ikbal, Santosh K Srivastava, Harit Vishwakarma, Hima Karanam, and L Venkata Subramaniam. 2019. Quantum embedding of knowledge for reasoning. Advances in Neural Information Processing Systems 32 (2019).
- [12] Birte Glimm, Ian Horrocks, Boris Motik, Giorgos Stoilos, and Zhe Wang. 2014. HermiT: An OWL 2 Reasoner. *Journal of Automated Reasoning* 53, 3 (2014), 245-269.
- [13] Bernardo Cuenca Grau, Ian Horrocks, Boris Motik, Bijan Parsia, Peter Patel-Schneider, and Ulrike Sattler. 2008. OWL 2: The next Step for OWL. *Journal of Web Semantics* 6, 4 (2008), 309–322.
- [14] Shu Guo, Quan Wang, Lihong Wang, Bin Wang, and Li Guo. 2016. Jointly Embedding Knowledge Graphs and Logical Rules. In Proceedings of the 2016 Conference on Empirical Methods in Natural Language Processing. 192–202.
- [15] Junheng Hao, Muhao Chen, Wenchao Yu, Yizhou Sun, and Wei Wang. 2019. Universal representation learning of knowledge bases by jointly embedding instances and ontological concepts. In Proceedings of the 25th ACM SIGKDD International Conference on Knowledge Discovery & Data Mining. 1709–1719.
- [16] Mihály Héder. 2014. Semantic Web for the Working Ontologist, Second edition: Effective modeling in RDFS and OWL. Knowl. Eng. Rev. 29, 3 (2014), 404–405.
- [17] Robert Hoehndorf, Michel Dumontier, Anika Oellrich, Sarala Wimalaratne, Dietrich Rebholz-Schuhmann, Paul Schofield, and Georgios V. Gkoutos. 2011. A Common Layer of Interoperability for Biomedical Ontologies Based on OWL EL. *Bioinformatics* 27, 7 (April 2011), 1001–1008.
- [18] Aidan Hogan, Eva Blomqvist, Michael Cochez, Claudia d'Amato, Gerard de Melo, Claudio Gutierrez, Sabrina Kirrane, José Emilio Labra Gayo, Roberto Navigli, Sebastian Neumaier, et al. 2021. Knowledge graphs. ACM Computing Surveys (CSUR) 54, 4 (2021), 1–37.
- [19] Yevgeny Kazakov, Markus Krötzsch, and František Simančík. 2014. The Incredible ELK. Journal of Automated Reasoning 53, 1 (2014), 1–61.
- [20] Diederik P. Kingma and Jimmy Ba. 2015. Adam: A Method for Stochastic Optimization. In 3rd International Conference on Learning Representations.
- [21] Markus Krötzsch. 2012. OWL 2 Profiles: An Introduction to Lightweight Ontology Languages. In Reasoning Web. Semantic Technologies for Advanced Query Answering. Reasoning Web 2012. Vol. 7487. 112–183.
- [22] Maxat Kulmanov, Wang Liu-Wei, Yuan Yan, and Robert Hoehndorf. 2019. EL Embeddings: Geometric Construction of Models for the Description Logic EL++. In Proceedings of the Twenty-Eighth International Joint Conference on Artificial Intelligence. 6103–6109.
- [23] Yankai Lin, Zhiyuan Liu, Maosong Sun, Yang Liu, and Xuan Zhu. 2015. Learning Entity and Relation Embeddings for Knowledge Graph Completion. In Proceedings of the Twenty-Ninth AAAI Conference on Artificial Intelligence. 2181–2187.
- [24] Julian Mendez. 2012. Jcel: A Modular Rule-Based Reasoner. In Proceedings of the 1st International Workshop on OWL Reasoner Evaluation, Vol. 858.

- [25] Sutapa Mondal, Sumit Bhatia, and Raghava Mutharaju. 2021. EmEL++: Embeddings for & L⁺⁺ Description Logic. In Proceedings of the AAAI 2021 Spring Symposium on Combining Machine Learning and Knowledge Engineering (CEUR Workshop Proceedings, Vol. 2846).
- [26] Christopher J. Mungall, Carlo Torniai, Georgios V. Gkoutos, Suzanna E. Lewis, and Melissa A. Haendel. 2012. Uberon, an Integrative Multi-Species Anatomy Ontology. *Genome Biology* 13, 1 (2012), R5.
- [27] Mojtaba Nayyeri, Chengjin Xu, Mirza Mohtashim Alam, Jens Lehmann, and Hamed Shariat Yazdi. 2021. LogicENN: A Neural Based Knowledge Graphs Embedding Model with Logical Rules. *IEEE Transactions on Pattern Analysis and Machine Intelligence* (2021).
- [28] Mojtaba Nayyeri, Chengjin Xu, Sahar Vahdati, Nadezhda Vassilyeva, Emanuel Sallinger, Hamed Shariat Yazdi, and Jens Lehmann. 2020. Fantastic Knowledge Graph Embeddings and How to Find the Right Space for Them. In *The Semantic Web*. 438–455.
- [29] Özgür Lütfü Özçep, Mena Leemhuis, and Diedrich Wolter. 2020. Cone Semantics for Logics with Negation. In Proceedings of the Twenty-Ninth International Joint Conference on Artificial Intelligence, Vol. 2. 1820–1826.
- [30] Adam Paszke, Sam Gross, Francisco Massa, Adam Lerer, James Bradbury, Gregory Chanan, Trevor Killeen, Zeming Lin, Natalia Gimelshein, Luca Antiga, Alban Desmaison, Andreas Kopf, Edward Yang, Zachary DeVito, Martin Raison, Alykhan Tejani, Sasank Chilamkurthy, Benoit Steiner, Lu Fang, Junjie Bai, and Soumith Chintala. 2019. PyTorch: An Imperative Style, High-Performance Deep Learning Library. In Advances in Neural Information Processing Systems, Vol. 32. 8024–8035.
- [31] Xi Peng, Zhenwei Tang, Maxat Kulmanov, Kexin Niu, and Robert Hoehndorf. 2022. Description Logic EL++ Embeddings with Intersectional Closure. arXiv:2202.14018
- [32] Alan L Rector, Jeremy E Rogers, and Pam Pole. 1996. The GALEN high level ontology. In Medical Informatics Europe '96. IOS Press, 174–178.
- [33] Tim Rocktäschel, Sameer Singh, and Sebastian Riedel. 2015. Injecting Logical Background Knowledge into Embeddings for Relation Extraction. In Proceedings of the 2015 Conference of the North American Chapter of the Association for Computational Linguistics: Human Language Technologies. 1119–1129.
- [34] Stefan Schulz, Boontawee Suntisrivaraporn, Franz Baader, and Martin Boeker. 2009. SNOMED Reaching Its Adolescence: Ontologists' and Logicians' Health Check. International Journal of Medical Informatics 78 (April 2009), S86–S94.
- [35] Fatima Zohra Smaili, Xin Gao, and Robert Hoehndorf. 2019. OPA2Vec: Combining formal and informal content of biomedical ontologies to improve similarity-based prediction. *Bioinformatics* 35, 12 (2019), 2133–2140.
- [36] Barry Smith, Michael Ashburner, Cornelius Rosse, Jonathan Bard, William Bug, Werner Ceusters, Louis J Goldberg, Karen Eilbeck, Amelia Ireland, Christopher J Mungall, et al. 2007. The OBO Foundry: coordinated evolution of ontologies to support biomedical data integration. *Nature biotechnology* 25, 11 (2007), 1251– 1255.
- [37] Steffen Staab and Rudi Studer. 2010. Handbook on ontologies. Springer Science & Business Media.
- [38] Damian Szklarczyk, Annika L Gable, Katerina C Nastou, David Lyon, Rebecca Kirsch, Sampo Pyysalo, Nadezhda T Doncheva, Marc Legeay, Tao Fang, Peer Bork, Lars J Jensen, and Christian von Mering. 2021. The STRING Database in 2021: Customizable Protein–Protein Networks, and Functional Characterization of User-Uploaded Gene/Measurement Sets. *Nucleic Acids Research* 49, D1 (2021), D605–D612.
- [39] Théo Trouillon, Johannes Welbl, Sebastian Riedel, Eric Gaussier, and Guillaume Bouchard. 2016. Complex Embeddings for Simple Link Prediction. In Proceedings of The 33rd International Conference on Machine Learning. PMLR, 2071–2080.
- [40] Quan Wang, Zhendong Mao, Bin Wang, and Li Guo. 2017. Knowledge graph embedding: A survey of approaches and applications. *IEEE Transactions on Knowledge and Data Engineering* 29, 12 (2017), 2724–2743.
- [41] Quan Wang, Bin Wang, and Li Guo. 2015. Knowledge Base Completion Using Embeddings and Rules. In Proceedings of the Twenty-Fourth International Joint Conference on Artificial Intelligence.
- [42] Zhen Wang, Jianwen Zhang, Jianlin Feng, and Zheng Chen. 2014. Knowledge graph embedding by translating on hyperplanes. In Proceedings of the AAAI conference on artificial intelligence, Vol. 28.
- [43] Yuejia Xiang, Ziheng Zhang, Jiaoyan Chen, Xi Chen, Zhenxi Lin, and Yefeng Zheng. 2021. OntoEA: Ontology-guided Entity Alignment via Joint Knowledge Graph Embedding. In Findings of the Association for Computational Linguistics: ACL-IfCNLP 2021. 1117–1128.
- [44] Bo Xiong, Nico Potyka, Trung-Kien Tran, Mojtaba Nayyeri, and Steffen Staab. 2022. Faithful Embeddings for & L⁺⁺ Knowledge Bases. In Proceedings of the 21st International Semantic Web Conference, Vol. 13489. 22–38.
- [45] Bishan Yang, Scott Wen-tau Yih, Xiaodong He, Jianfeng Gao, and Li Deng. 2015. Embedding Entities and Relations for Learning and Inference in Knowledge Bases. In Proceedings of the International Conference on Learning Representations.
- [46] Xiaofang Zhai, Lei Huang, and Zhifeng Xiao. 2010. Geo-spatial query based on extended SPARQL. In 2010 18th International Conference on Geoinformatics. 1–4.

WWW '24, May 13-17, 2024, Singapore, Singapore

A SEMANTICS OF \mathcal{EL}^{++}

The semantics of \mathcal{EL}^{++} are defined in terms of interpretations. An *interpretation* is a tuple $\mathcal{I} = (\Delta^{\mathcal{I}}, \cdot^{\mathcal{I}})$ of a non-empty set $\Delta^{\mathcal{I}}$, the *interpretation domain*, and a mapping function $\cdot^{\mathcal{I}} : N_C \cup N_I \cup N_R \to \Delta^{\mathcal{I}}$, that maps

- individuals $a \in \mathcal{N}_I$ to objects $a^I \in \Delta^I$;
- concept names $C \in \mathcal{N}_C$ to subsets $C^I \subseteq \Delta^I$; and
- role names $r \in \mathcal{N}_R$ to binary relations $r^I \subseteq \Delta^I \times \Delta^I$.

The mapping \cdot^I is extended to arbitrary concepts as follows:

$$\begin{split} \boldsymbol{\nabla}^{I} &= \boldsymbol{\Delta}^{I}, \\ \boldsymbol{\perp}^{I} &= \boldsymbol{\emptyset}, \\ \{a\}^{I} &= \{a^{I}\}, \\ (C \sqcap D)^{I} &= C^{I} \cap D^{I}, \\ (\exists r. C)^{I} &= \{x \in \boldsymbol{\Delta}^{I} \mid \exists y \in \boldsymbol{\Delta}^{I}. (x, y) \in r^{I} \land y \in C^{I}\}. \end{split}$$

An interpretation thus establishes a precise correspondence between syntactical \mathcal{EL}^{++} concepts and sets of objects in the interpretation domain. An interpretation I satisfies a concept subsumption axiom $C \sqsubseteq D$ if $C^I \subseteq D^I$ and a role inclusion axiom $r_1 \circ \cdots \circ r_k \sqsubseteq r$ if $r_1^I; \ldots; r_k^I \sqsubseteq r^I$, where ; denotes relation composition. Furthermore, I satisfies a concept assertion C(a) if $a^I \in C^I$ and a role assertion r(a, b) if $(a^I, b^I) \in r^I$. An interpretation that satisfies each axiom and assertion in an ontology O is called a *model* of O, denoted as $I \models O$.

B NORMALIZATION PROCEDURE

We give a brief overview of the normalization procedure for \mathcal{EL}^{++} ontologies introduced in [3]. Given an \mathcal{EL}^{++} TBox \mathcal{T} , let BC $_{\mathcal{T}} = \mathcal{N}_C \cup \{\top\} \cup \{\{a\} \mid a \in \mathcal{N}_I\}$ be the set of *basic concept descriptions*. \mathcal{T} is in *normal form* if (1) all concept subsumption axioms are of one of the forms

$$C_1 \sqsubseteq D \qquad C_1 \sqcap C_2 \sqsubseteq D$$
$$C_1 \sqsubseteq \exists r.C_2 \qquad \exists r.C_1 \sqsubseteq D,$$

where $C_1, C_2 \in BC_{\mathcal{T}}$ and $D \in BC_{\mathcal{T}} \cup \{\bot\}$, and (2) all role inclusion axioms are of the form $r \sqsubseteq s$ or $r_1 \circ r_2 \sqsubseteq s$. Any \mathcal{EL}^{++} TBox \mathcal{T} can be converted into a normalized TBox \mathcal{T}' whose size is linear in the size of \mathcal{T} by exhaustively applying a number of translation rules that introduce new concept and role names. The details of these translation rules are given in [4]. The resulting ontology is a *conservative extension* of \mathcal{T} ; that is, every model of \mathcal{T}' is also a model of \mathcal{T} . Since the ABox of an ontology can be readily converted into equivalent TBox axioms (see Section 3.2), this procedure equally applies to normalizing entire ontologies.

C PROOF OF THEOREM 1 (SOUNDNESS)

In order to prove Theorem 1, we first show the correctness of our loss functions. Recall that the inclusion loss $\mathcal{L}_{\subseteq}(A, B)$ of two boxes A and B is defined as

$$\mathcal{L}_{\subseteq}(A,B) = \begin{cases} \|\max\{\mathbf{0}, \mathbf{d}(A,B) + 2\mathbf{o}(A) - \gamma\}\| & \text{if } B \neq \emptyset \\ \max\{\mathbf{0}, \mathbf{o}(A)_1 + 1\} & \text{otherwise.} \end{cases}$$

Mathias Jackermeier, Jiaoyan Chen, and Ian Horrocks

LEMMA 1. Let A and B be boxes in \mathbb{R}^n . If $\gamma \leq 0$ and $\mathcal{L}_{\subseteq}(A, B) = 0$, then $A \subseteq B$.

PROOF. First, assume that $B = \emptyset$. Since $\mathcal{L}_{\subseteq}(A, B) = 0$, we have $o(A)_1 = u_{A,1} - l_{A,1} \le -1$ and thus $l_{A,1} > u_{A,1}$. Therefore $A = \emptyset$.

If $B \neq \emptyset$, we show that $l_B \leq l_A$ and $u_A \leq u_B$. Assume $\mathcal{L}_{\subseteq}(A, B) = 0$. We have that

$$d(A, B) + 2o(A) - \gamma \le 0$$

(A) - c(B) + o(A) - o(B) - $\gamma \le 0$

|c|

and thus

$$|\boldsymbol{c}(A) - \boldsymbol{c}(B)| + \boldsymbol{o}(A) - \boldsymbol{o}(B) \le \gamma \le 0.$$

Now fix an arbitrary dimension k such that $1 \le k \le n$. We distinguish two cases:

Case 1: $c(A)_k \ge c(B)_k$. We eliminate the absolute value function and use $u_\beta = c(\beta) + o(\beta)$ for an arbitrary box β to obtain

$$u_{A,k} - u_{B,k} \le 0$$
$$u_{A,k} \le u_{B,k}$$

Since $c(A)_k \ge c(B)_k$, we furthermore have by the definition of $c(\cdot)$ that

$$\frac{l_{A,k} + u_{A,k}}{2} \ge \frac{l_{B,k} + u_{B,k}}{2}$$
$$l_{A,k} \ge l_{B,k} + \frac{u_{B,k} - u_{A,k}}{2}$$
$$l_{A,k} \ge l_{B,k}.$$

Case 2: $c(A)_k \le c(B)_k$. Similarly to the first case, we eliminate the absolute value function and use $l_\beta = c(\beta) - o(\beta)$ to obtain

$$-\boldsymbol{l}_{A,k} + \boldsymbol{l}_{B,k} \le 0$$
$$\boldsymbol{l}_{B,k} \le \boldsymbol{l}_{A,k}.$$

Because $c(A)_k \leq c(B)_k$, we furthermore have

$$\underbrace{\frac{l_{A,k}+u_{A,k}}{2} \leq \frac{l_{B,k}+u_{B,k}}{2}}_{\geq 0} u_{A,k} \leq u_{B,k}} \leq u_{B,k}.$$

Now, consider an arbitrary point $a \in A$, i.e., $l_A \le a \le u_A$. But then $l_B \le l_A \le a \le u_A \le u_B$

and thus $a \in B$.

LEMMA 2. Let A and B be boxes in \mathbb{R}^n . If $\gamma \leq 0$ and

$$\|\max\{\mathbf{0}, -(d(A, B) + \gamma)\}\| =$$

then $A \cap B = \emptyset$.

PROOF. The proof is similar to that of Lemma 1. We have that

0.

$$-(\boldsymbol{d}(A,B)+\boldsymbol{\gamma}) \leq 0$$
$$-(|\boldsymbol{c}(A)-\boldsymbol{c}(B)|-\boldsymbol{o}(A)-\boldsymbol{o}(B)+\boldsymbol{\gamma}) \leq 0$$

and therefore

$$|\boldsymbol{c}(A) - \boldsymbol{c}(B)| - \boldsymbol{o}(A) - \boldsymbol{o}(B) \ge -\gamma \ge 0$$

We again fix a dimension k such that $1 \le k \le n$ and distinguish two cases:

Table 7: Sizes of the different ontologies we consider. The number of classes, roles, and axioms in each normal form is reported.

Ontology	Classes	Roles	$C \sqsubseteq D$	$C\sqcap D\sqsubseteq E$	$C \sqsubseteq \exists r.D$	$\exists r. C \sqsubseteq D$	$C\sqcap D\sqsubseteq\bot$	$r \sqsubseteq s$	$r_1 \circ r_2 \sqsubseteq s$
GALEN	24,353	951	28,890	13,595	28,118	13,597	0	958	58
GO	45,907	9	85,480	12,131	20,324	12,129	30	3	6
Anatomy	106,495	188	122,142	2,121	152,289	2,143	184	89	31

Table 8: Impact of the role representation on the performance of Box²EL. We compare our model with a version in which roles are represented as translations (Box²EL-Tr).

Model	H@1	H@10	H@100	Med	MRR	MR	AUC
Box ² EL-Tr	0.03	0.15	0.30	1141	0.07	4793	0.79
Box ² EL	0.05	0.20	0.35	669	0.10	4375	0.81

Case 1: $c(A)_k \ge c(B)_k$. Eliminating the absolute value function yields

$$l_{A,k} - u_{B,k} \ge 0$$
$$l_{A,k} \ge u_{B,k}.$$

Case 2: $c(A)_k \leq c(B)_k$. Analogously to Case 1, we have

$$l_{B,k} - \boldsymbol{u}_{A,k} \ge 0$$
$$\boldsymbol{l}_{B,k} \ge \boldsymbol{u}_{A,k}.$$

Now consider an arbitrary point $a \in A$. From the case analysis above, we know that either $a_k \ge u_{B,k}$ or $a_k \le l_{B,k}$. However, in both cases *a* cannot be in *B*.

We are now ready to prove Theorem 1, restated below.

THEOREM 1 (SOUNDNESS). Let $O = (\mathcal{T}, \mathcal{A})$ be an \mathcal{EL}^{++} ontology. If $\gamma \leq 0$ and there exist Box²EL embeddings in \mathbb{R}^n such that $\mathcal{L}(O) = 0$, then these embeddings are a model of O.

PROOF. We first perform the standard steps of transforming the ABox and normalizing the axioms in *O*. Let *O'* denote the resulting ontology. The Box²EL embeddings induce the geometric interpretation $I = (\Delta^I, \cdot^I)$ defined as follows:

- (1) $\Delta^I = \mathbb{R}^n$,
- (2) for every concept $C \in \mathcal{N}_C$, let $C^I = \text{Box}(C)$,
- (3) for every individual $a \in \mathcal{N}_I$, let $a^I = e_a$,
- (4) for every role $r \in \mathcal{N}_R$, let $r^I = \text{Head}(r) \times \text{Tail}(r)$.

We show that I is a model of O'. First, note that $\mathcal{L}(O) = 0$ implies that the regularization loss is 0, and thus $\text{Bump}(C) = \mathbf{0}$ for any $C \in \mathcal{N}_C \cup \mathcal{N}_I$. We now show that I satisfies every axiom $\alpha \in O'$, distinguishing between the different normal forms. Implicitly, we make frequent use of Lemma 1, which we do not state explicitly for the sake of brevity.

Case 1: $\alpha = C \subseteq D$. Since $\mathcal{L}_1(C, D) = 0$ and therefore $\mathcal{L}_{\subseteq}(\text{Box}(C), \text{Box}(D)) = 0$, we have that $\text{Box}(C) \subseteq \text{Box}(D)$. But then it immediately follows from the definition of I that $C^I \subseteq D^I$.

Case 2: $\alpha = C \sqcap D \sqsubseteq E$. We have that $\mathcal{L}_2(C, D, E) = 0$ and therefore it follows that $Box(C) \cap Box(D) \subseteq Box(E)$. Hence, we have $(C \sqcap D)^I = C^I \cap D^I = Box(C) \cap Box(D) \subseteq Box(E) = E^I$.

Case 3: $\alpha = C \sqsubseteq \exists r.D.$ Assume $D^{I} \neq \emptyset$. Let $x \in C^{I} = Box(C)$. Since $\mathcal{L}_{3}(C, r, D) = 0$ and all bump vectors are **0**, we have $Box(C) \subseteq$ Head(*r*) and therefore $x \in$ Head(*r*). Similarly, for any $y \in D^{I}$ we have $y \in$ Tail(*r*). But then $(x, y) \in r^{I}$ and therefore $x \in (\exists r.D)^{I}$.

If on the other hand $D^{\vec{I}} = \emptyset$, we also have $(\exists r.D)^{\vec{I}} = \emptyset$. Since Box(D) is empty, we furthermore have $\mathcal{L}_{\subseteq}(Box(C), \emptyset) = 0$ and therefore $Box(C) = \emptyset$, i.e., $C^{\vec{I}} \subseteq (\exists r.D)^{\vec{I}}$.

Case 4: $\alpha = \exists r.C \sqsubseteq D$. Assume $D^{I} \neq \emptyset$. Let $x \in (\exists r.C)^{I}$. Hence, there exist a $y \in C^{I}$ such that $(x, y) \in r^{I}$. By the definition of r^{I} , we must therefore have $x \in \text{Head}(r)$. Since $\mathcal{L}_{4}(r, C, D) = 0$, furthermore $\text{Head}(r) \subseteq \text{Box}(D)$ and therefore $x \in D^{I}$.

If on the other hand $D^{\mathcal{I}} = \emptyset$, we have $\text{Head}(r) \subseteq \emptyset$ and thus $r = \emptyset$, so $(\exists r.C)^{\mathcal{I}} = \emptyset$.

Case 5: $\alpha = C \sqcap D \sqsubseteq \bot$. We have $\mathcal{L}_5(C, D) = 0$, so by Lemma 2 we have that $(C \sqcap D)^I = Box(C) \cap Box(D) = \emptyset \subseteq \bot^I$.

Case 6: $\alpha = r \sqsubseteq s$. Let $(a, b) \in r^{I}$. By the definition of r^{I} , $a \in$ Head(r) and $b \in$ Tail(r). Since $\mathcal{L}_{6}(r, s) = 0$, we furthermore have Head $(r) \subseteq$ Head(s) and Tail $(r) \subseteq$ Tail(s) and hence $(a, b) \in s^{I}$.

Case 7: $\alpha = r_1 \circ r_2 \sqsubseteq s$. Let $(a, b) \in r_1^I \circ r_2^I$. By definition, we have $a \in \text{Head}(r_1)$ and $b \in \text{Tail}(r_2)$. Because $\mathcal{L}_7(r_1, r_2, s) = 0$, $\text{Head}(r_1) \subseteq \text{Head}(s)$ and $\text{Tail}(r_2) \subseteq \text{Tail}(s)$, so $(a, b) \in s^I$.

We have shown that I satisfies every axiom in O', and is therefore a model of O'. But since O' is a conservative extension of O [3], it follows that I is also a model of O.

D STATISTICAL INFORMATION ABOUT BENCHMARK ONTOLOGIES

The sizes of the ontologies we consider in terms of number of classes, roles, and axioms are reported in Table 7.

E ABLATION STUDIES

We conduct two ablation studies to investigate the performance impact of different parts of our model. All studies are conducted on the GALEN ontology for the subsumption prediction task and we report results combined across all normal forms.

E.1 Impact of Role Representation

We consider an alternative model that uses the exact same optimization procedure as Box²EL, but represents roles as translations, similar to previous methods. The results are listed in Table 8.

We observe that the model that represents roles as translations performs worse on all metrics, in most cases by a large margin. The results highlight the importance of the novel role representation for the performance of our model.

E.2 Number of Negative Samples

Our second ablation study concerns the performance impact of the number of negative samples. We report results for Box²EL models trained with 0-5 negative samples per NF3 axiom in Table 9.

WWW '24, May 13-17, 2024, Singapore, Singapore

Table 9: Impact of the number of negative samples on the performance of Box²EL. The model Box²EL- ω denotes Box²EL trained with ω negative samples per NF3 axiom.

Model	H@1	H@10	H@100	Med	MRR	MR	AUC
Box ² EL-0	0.00	0.01	0.06	7351	0.01	8727	0.62
Box ² EL-1	0.05	0.20	0.35	676	0.10	4397	0.81
Box ² EL-2	0.05	0.20	0.35	638	0.10	4255	0.82
Box ² EL-3	0.05	0.19	0.35	625	0.09	4187	0.82
Box ² EL-4	0.05	0.19	0.35	628	0.10	4177	0.82
Box ² EL-5	0.05	0.19	0.35	627	0.10	4174	0.82

We observe that the model that uses no negative samples performs significantly worse than the other models, demonstrating that negative sampling is essential to learn strong embeddings. Using more than one negative sample per NF3 axiom further improves the results, but only marginally.

F SCORING FUNCTIONS

Scoring functions are used to compute the likelihood of candidate axioms based on the learned embeddings of their concepts. We define a scoring function $s(\cdot)$ for candidate axioms in all four normal forms NF1–4.

First and second normal form. For an NF1 axiom $C \sqsubseteq D$, the score is based simply on the distance between the embeddings of *C* and *D*, i.e., for Box²EL we have

$$\mathbf{s}(C \sqsubseteq D) = -\|\mathbf{c}(\operatorname{Box}(C)) - \mathbf{c}(\operatorname{Box}(D))\|.$$

The same formulation can be used for the baseline methods. Similarly, for NF2 axioms $C \sqcap D \sqsubseteq E$, the score is defined as the negative distance of the embedding of *E* to the intersection of *C* and *D* in the embedding space.

Third normal form. For axioms in the third and fourth normal form the scoring function differs between Box^2EL and the baseline methods, because of the different role representation. For Box^2EL , the score for a subsumption $C \sqsubseteq \exists r.D$ is naturally defined as

$$s(C \sqsubseteq \exists r.D) = - \|\boldsymbol{c}(\operatorname{Box}(C)) + \operatorname{Bump}(D) - \boldsymbol{c}(\operatorname{Head}(r))\| \\ - \|\boldsymbol{c}(\operatorname{Box}(D)) + \operatorname{Bump}(C) - \boldsymbol{c}(\operatorname{Tail}(r))\|.$$

In the baseline methods, the score is computed similarly to TransE:

$$s(C \sqsubseteq \exists r.D) = -\|\boldsymbol{c}(\operatorname{Box}(C)) + \boldsymbol{v}(r) - \boldsymbol{c}(\operatorname{Box}(D))\|,$$

where v(r) is the embedding of role r.

Fourth normal form. Finally, for an NF4 axiom $\exists r.C \sqsubseteq D$, the score assigned by Box²EL is given by

$$s(\exists r.C \sqsubseteq D) = -\|\boldsymbol{c}(\operatorname{Head}(r)) - \operatorname{Bump}(C) - \boldsymbol{c}(\operatorname{Box}(D))\|,$$

and for the baseline methods we have

 $s(\exists r.C \sqsubseteq D) = -\|c(\operatorname{Box}(C)) - v(r) - c(\operatorname{Box}(D))\|.$

Volume-based scoring functions. An alternative, which is employed by BoxEL [44], is to define scoring functions based on volumes instead of distances. We empirically find distance-based scoring functions to perform much better, which is why we adopt this approach in Box²EL.

G EVALUATION METRICS

Let $\mathcal{D}_{\text{test}}$ denote the testing set and $\operatorname{rk}(\alpha)$ be the rank of the true test axiom α with respect to all candidate predictions. Hits@k measures the fraction of test axioms with rank $\leq k$, i.e.,

$$\frac{1}{|\mathcal{D}_{\text{test}}|} \sum_{\alpha \in \mathcal{D}_{\text{test}}} \mathbb{W}[\text{rk}(\alpha) \le k].$$

The mean rank is simply the average of the ranks of all axioms in the testing set. Often the median rank is used instead, since this metric is more robust to outliers. An alternative is the mean reciprocal rank, defined as

$$\frac{1}{|\mathcal{D}_{\text{test}}|} \sum_{\alpha \in \mathcal{D}_{\text{test}}} \frac{1}{\text{rk}(\alpha)},$$

which takes on values between 0 and 1 only. Finally, to compute the area under the ROC curve we regard the model as a binary classifier parameterized by a threshold k, that assigns *true* to a candidate prediction if its rank is less than or equal to k and *false* otherwise. The ROC curve is then obtained by plotting the true positive rate against the false positive rate for varying thresholds k.

H HYPERPARAMETERS

For all experiments, embeddings are learned with the Adam optimizer [20] for a maximum of 10,000 epochs. All hyperparameters are selected based on validation set performance. The values considered are: dimensionality $n \in \{25, 50, 100, 200\}$, margin $\gamma \in \{0, 0.005, 0.02, 0.05, 0.1, 0.15\}$, learning rate $\ln \in \{5 \times 10^{-2}, 1 \times 10^{-2}, 5 \times 10^{-3}, 1 \times 10^{-3}, 5 \times 10^{-4}\}$, negative sampling distance δ in steps of size 0.5 from 0 to 5.5, number of negative samples $\omega \in \{1, 2, 3, 4, 5\}$, and regularization $\lambda \in \{0, 0.05, 0.1, 0.2, 0.3, 0.4, 0.5\}$.

We report the hyperparameters used in the experiments in Table 10. Note that for ELBE on GALEN in subsumption prediction, and for Box²EL on GALEN in deductive reasoning and Yeast in PPI prediction, we furthermore decay the learning rate with a factor of 0.1 after 2000 training epochs. For PPI prediction, we only report the hyperparameters for Box²EL, since the baseline results are taken from the literature.

I COMPARISON OF DEDUCTIVE AND INDUCTIVE REASONING

We investigate the comparatively lower performance of the embedding models on deductive reasoning compared to the inductive subsumption prediction task with a concrete example. In the GALEN ontology, we find the following subsumption axiom to predict in the testing set:

SodiumLactate \sqsubseteq NAMEDComplexChemical.

This axiom cannot be logically inferred from the training data. However, the following similar subsumptions are part of the training data:

SodiumLactate ⊑ ∃isMadeOf.Sodium SodiumBicarbonate ⊑ ∃isMadeOf.Sodium SodiumCitrate ⊑ ∃isMadeOf.Sodium SodiumBicarbonate ⊑ NAMEDComplexChemical

SodiumCitrate \sqsubseteq NAMEDComplexChemical.

			(a))			
	Model	n	Y	lr	δ	ω	λ
	ELEm	200	0.05	5×10^{-4}	-	-	-
EN	EmEL++	200	0.05	5×10^{-4}	_	-	-
GALEN	BoxEL	50	-	1×10^{-3}	-	-	-
G	ELBE	200	0.05	5×10^{-3}	-	-	-
	Box ² EL	200	0.15	1×10^{-2}	5	1	0.4
	ELEm	200	0.1	5×10^{-4}	_	_	_
	EmEL++	200	0.1	5×10^{-4}	-	-	-
ß	BoxEL	25	-	1×10^{-2}	-	-	-
	ELBE	200	0.1	5×10^{-3}	-	-	-
	Box ² EL	200	0.15	1×10^{-2}	5.5	5	0.5
v	ELEm	200	0.05	5×10^{-4}	-	-	_
Щ.	EmEL++	200	0.05	5×10^{-4}	-	-	-
Anatomy	BoxEL	25	-	1×10^{-3}	_	-	-
An	ELBE	200	0.05	5×10^{-3}	-	-	-
	Box ² EL	200	0.05	1×10^{-2}	5.5	3	0.3

Table 10: Hyperparameters for subsumption prediction (a), deductive reasoning (b), and PPI prediction (c).

(c)

	n	γ	lr	δ	ω	λ
Yeast	200	0.02	1×10^{-2}	2.5	4	0.2
Human	200	0.005	5×10^{-2}	3.5	5	0.3

SodiumLactate	⊑ NAM	1EDComplexChemical	$NAMEDComplexChemical \sqsubseteq ChemicalSubstance$	(2)
		SodiumLactate 🛛	ChemicalSubstance	(2)
		SodiumLactate 🛛	⊒ ∃isMadeOf.Sodium	(3)
(2)	(3)		∃isMadeOf.Sodium ⊑ SodiumCompound	(4)
		SodiumLactate		

Figure 4: Inference steps required to derive SodiumLactate 🗆 SodiumCompound. The derivations are from top to bottom, similar to natural deduction.

It seems quite likely that our model will be able to exploit the statistical information contained in these subsumptions to learn embeddings where SodiumLactate is close to NAMEDComplex-Chemical, and thus achieve a high score for the desired true axiom.

In contrast, in the deductive reasoning setting, all testing axioms are logical inferences of the training data. One such testing axiom is

SodiumLactate \sqsubseteq SodiumCompound.

This logical inference has been reached by a reasoning algorithm such as ELK [19] by performing the sequence of derivations listed in Figure 4. Embedding methods, on the other hand, do not explicitly perform these derivations. Instead, they learn embeddings that align with the semantics of the ontology, i.e., in convergence we will have that $Box(SodiumLactate) \subseteq Box(SodiumCompound)$. However, our model has to learn highly accurate embeddings for a number of different concepts and roles involved in the derivation sequence for this to actually hold in practice. Furthermore, the model then makes statistical predictions based on the scoring functions instead of only predicting axioms that completely align with the semantics. Hence there may be many other plausible axioms that are ranked higher by the model, decreasing the score of the desired logical inference.