BallGAN: 3D-aware Image Synthesis with a Spherical Background

Minjung Shin^{1*} Yunji Seo¹ Jeongmin Bae¹ Young Sun Choi¹ Hyunsu Kim² Hyeran Byun¹ Youngjung Uh^{1†} Yonsei University¹ NAVER AI Lab²



(a) Motivation (b) Results on FFHQ/ AFHQv2-Cats (c) Application Figure 1: (a) 3D space (top) and an image rendered from the white camera (bottom). We are inspired by a 3D graphics technique in which the foreground is represented as a 3D model and the background is approximated as a 2D surface, yet resulting in a realistic appearance on the rendered image. (b) Our method produces high-quality 3D shapes, images, and foreground alpha masks without extra supervision. (c) Realistic novel view rendering on arbitrary backgrounds, even on real image inversion.

Abstract

3D-aware GANs aim to synthesize realistic 3D scenes that can be rendered in arbitrary camera viewpoints, generating high-quality images with well-defined geometry. As 3D content creation becomes more popular, the ability to generate foreground objects separately from the background has become a crucial property. Existing methods have been developed regarding overall image quality, but they can not generate foreground objects only and often show degraded 3D geometry. In this work, we propose to represent the background as a spherical surface for multiple reasons inspired by computer graphics. Our method naturally provides foreground-only 3D synthesis facilitating easier 3D content creation. Furthermore, it improves the foreground geometry of 3D-aware GANs and the training stability on datasets with complex backgrounds. Project page: https://minjung-s.github.io/ballgan/

1. Introduction

Traditional generative adversarial networks (GANs) synthesize realistic images. Although they provide some control over the camera poses [36, 37, 15, 38], they lack explicit 3D understanding of the scenes. Recently, 3D-aware GANs [27, 6, 35, 53] reformulate the generative procedure as modeling the potential 3D scenes and rendering them to images. The state-of-the-art 3D-aware GANs [5, 14, 47] rely on neural radiance fields or their variants to represent 3D scenes. Note that they can generate 3D scenes even without 3D supervision or multi-view supervision, rendering realistic images across different viewpoints. Although the quality of images generated by 3D-aware GANs continues to improve, their practical usage has been less explored.

Solely generating foreground objects is an important element for the practical use of generative models, especially for content creation. In this context, the diffusion-based methods have grown popular for 3D object synthesis despite their lack of realism [18, 32, 24, 39, 44]. Some 2D

^{*}Part of the work was done during an internship at NAVER AI Lab. †Corresponding author

GANs model their output images as a combination of foreground and background, replacing the need for laborious post-processing [1, 4, 54]. On the other hand, few 3D-aware GANs inadequately separate the background and suffer from broken 3D shapes [47] or training instability [14]. Objects generated by EG3D [5] are connected to unrealistic walls as shown in Figure 2.

Learning to synthesize 3D foreground objects using a single-view dataset is challenging because it lacks both depth and separation supervision.

To solve this problem, we are inspired by a popular approach for video games or movies in the graphics community: representing salient objects with detailed 3D models and approximating peripheral scenery with simple surfaces (Figure 1a) to reduce the overall complexity. Despite approximating the 3D space to 2D, the rendered image achieves a realistic appearance. We expect the 3D-aware generators with a similar approach to achieve both separation and physically reasonable foreground geometry.

Accordingly, we propose our novel 3D-aware GAN framework, named BallGAN. It approximates the background as a 2D *opaque surface of a sphere* and employs conventional 3D features as the foreground. It accompanies a modified volume rendering equation for the opaque background. In addition, we introduce regularizers for clear foreground geometry and separation.

We demonstrate the strength of our work as follows. By design, BallGAN provides clear foreground-background separation without extra supervision (Figure 1b). For content creation, it enables inserting generated 3D foregrounds in arbitrary viewpoints without post-processing (Figure 1c). Our background representation as a spherical surface is generally applicable to any generator architectures or foreground representations. BallGAN allows StyleNeRF [14] to be trained on a higher resolution of CompCars[48] and achieve a large FID boost, which is notable as the dataset is challenging due to its complex backgrounds. More importantly, BallGAN not only enhances multi-view consistency, pose accuracy, and depth reconstruction compared to EG3D, but it also faithfully captures fine details in 3D space that are easy to represent in 2D images but challenging to model in 3D.

2. Related work

Representations for 3D-aware GANs Generators in 3D-aware GANs involve representing 3D scenes somehow and rendering them to 2D images so that the generator is aware of the 3D scene given only a collection of unstructured 2D images. HoloGAN [27] represents a scene with a 3D grid of voxels containing feature vectors, *i.e.*, 4D tensor. However, as the 3D grid of voxels is limited by computational




Figure 2: Comparison of the 3D geometry extracted by marching cubes. (a) GIRAFFE-HD exhibits broken 3D shapes, (b) StyleNeRF has jaggy surfaces, and (c) EG3D has hair sticking to the wall. Unlike other models, (d) our model produces high-quality foreground geometry that is separated from the background.

complexity, its maximum resolution is 1282.

Recent 3D-aware GANs integrate neural radiance fields NeRF represents a 3D scene using a coordinate-based function that produces RGB color and density at that coordinates. This 3D scene can be projected onto a 2D image from arbitrary camera poses via volume rendering integral. GRAF [35] introduces a patch-based discriminator, which dramatically reduces memory usage in high-resolution 3D-aware image synthesis. Its successors improve image quality and 3D awareness by 1) enhancing the function for NeRF [6, 14], 2) volume rendering feature field followed by neural rendering with upsampling blocks [14, 29, 45, 5, 47], or 3) designing voxelbased [43, 12, 16, 28, 45] or hybrid [5] representations. Going further, our method introduces a separate NeRF for modeling spherical background, which encloses the foreground of EG3D [5] or StyleNeRF [14].

Scene decomposition Some methods decompose the 3D scenes into multiple components. GIRAFFE and its variant [29, 47] separate scenes into objects and the background, enabling them to control objects independently with the background fixed. However, their background representation lives in the same ray points with the foregrounds, and the 3D geometry does not benefit from the separation. StyleNeRF [14] and EpiGRAF [40] separate the background outside a sphere following NeRF++ [50] where the background region goes through the same volume rendering with multiple ray points at variable depth. On the contrary, we remove the depth ambiguity of the background by modeling it with an opaque representation on a 2D spherical surface enclosing the foreground.

Reducing dimensions has been a viable option for reducing space and time complexity. TensoRF [7] uses a sum of vector-matrix outer products to represent a 3D feature field.

¹StyleNeRF diverges on CompCars while growing from 128² to 256².

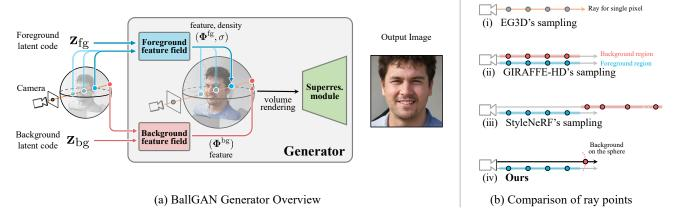


Figure 3: **Overview of the BallGAN generator and definition of ray points.** We bound the 3D space with an opaque background on a spherical surface. (i) EG3D does not separate the background. (ii) GIRAFFE-HD samples the background points within the same range of the foreground. (iii) StyleNeRF samples multiple background points outside the boundary. (iv) We sample a single background point on the sphere. It drastically reduces the depth ambiguity in the background.

EG3D [5] represents a 3D feature field with three 2D planes to adopt StyleGAN architecture. K-Planes [11] represents a d-dimensional scene using $\binom{b}{2}$ planes. While these methods decompose 3D feature fields into low-dimensional feature representations to reduce the memory usage of NeRFs, BallGAN squeezes the background space into a surface to provide an easier task for 3D-aware GANs.

3. BallGAN

In this section, we provide an overview of our framework and describe its key components and intuitions.

Overview We suppose that generating unbounded 3D scenes is too complex to learn relying on a limited guide for producing realistic 2D images. To resolve this challenge, BallGAN bounds the scene in a ball and approximates the background as an opaque spherical surface. We expect it to alleviate the burden of producing correct shapes of the backgrounds because the shape is fixed on a ball.

As shown in Figure 3, our generator consists of two backbone networks for foreground and background ($\S 3.1$). Representations from these networks are rendered by our modified volume rendering equation to synthesize images ($\S 3.2$) and trained with GAN objectives and auxiliary regularizations ($\S 3.3$).

3.1. Bounding the 3D space

While traditional 2D GANs learn to produce arrays of RGB pixels in fixed dimensions, 3D-aware GANs aim to produce realistic images by synthesizing 3D scenes and rendering them into 2D images. In contrast to training NeRFs with multi-view observations of a single scene, the only objective for the 3D-aware GANs is producing realistic 2D

images. In other words, the datasets and the objective functions do not provide any clues for the 3D geometry. To reformulate 3D-aware generation as an easier constrained problem, we approximate the backgrounds on an opaque spherical surface.

Background model We model the background as a neural feature field defined on a sphere with a fixed radius. Given a ray $\mathbf{r} = \mathbf{o} + t\mathbf{d}$ (t is the distance from the camera center \mathbf{o}), we find the 3D background point on the sphere with radius $R_{\rm bg}$ by simply computing the ray's intersection on the sphere surface:

$$\mathbf{x}^{\text{bg}} = \mathbf{o} + \frac{-2[\mathbf{d} \cdot \mathbf{o}] + \sqrt{(2[\mathbf{d} \cdot \mathbf{o}])^2 - 4\|\mathbf{d}\|^2(\|\mathbf{o}\|^2 - R_{\text{bg}}^2)}}{2\|\mathbf{d}\|^2} \mathbf{d}$$
(1)

Since the background points are on a sphere surface of fixed radius $R_{\rm bg}$, we further reparameterize the 3D coordinates ${\bf x}$ as 2D spherical coordinates ${\bf s}=(\theta,\phi)$ to further reduce the complexity.

Then we represent the feature field $F_{\rm bg}$ using a StyleGAN2-like architecture :

$$F_{bg}(\mathbf{s}, \mathbf{z}_{bg}) = \mathbf{g}_{\mathbf{w}}^{n} \circ ... \mathbf{g}_{\mathbf{w}}^{1} \circ \zeta(\mathbf{s}), \tag{2}$$

where $\mathbf{w} = \mathbf{f}(\mathbf{z}_{bg})$ is the style vector produced by a mapping network \mathbf{f} given a noise vector \mathbf{z}_{bg} , and ζ is the positional encoding [42] of \mathbf{s} , and $\mathbf{g}_{\mathbf{w}}$ denotes 1×1 convolutions whose weights are modulated by \mathbf{w} . Note that there is no mapping for density from the background feature field because our background is an opaque surface.

Our background representation drastically reduces the number of points to be fed to the model, *i.e.*, only one intersection of our sphere background and the ray **r**. Therefore, we do not use hierarchical sampling for the background.

Figure 3b visualizes the difference in space for each method with ray points. GIRAFFE-HD does not separate the background coordinate space from the foreground, StyleNeRF keeps multiple point candidates for the unbounded continuous depth. On the other hand, our method separates the foreground and background and bounds the background to lie on the surface. This effectively constrains the solution space and improves training stability and output quality.

Design choice for background One may wonder why we chose the sphere among many alternatives. First, the background should enclose the scene entirely to cover all viewing directions. Thus, an open plane is not available in wide-angle scenes. Second, the background should be identical when observed from all directions to make it easier for the generator to perform consistently well. Therefore, the spherical surface is the only reasonable choice. Appendix A provides empirical comparison.

Foreground model We adopt StyleNeRF [14] or EG3D [5] for foreground modeling, where a random foreground code \mathbf{z}_{fg} is fed to StyleGAN2 [22] network to produce implicit or hybrid representation, respectively. Formally:

$$(\mathbf{\Phi}^{\mathrm{fg}}, \sigma) = F_{\mathrm{fg}}(\mathbf{x}, \mathbf{z}_{\mathrm{fg}}). \tag{3}$$

Note that our simple and effective background modeling is applicable to arbitrary 3D scene representations other than StyleNeRF and EG3D.

3.2. Volume rendering

Volume rendering aggregates the neural feature field along the rays through individual pixels to produce feature maps for a given camera pose. The conventional volume rendering computes the contribution of all points $\{\mathbf{x}_i\}$ sampled on a ray using the same equation $T(\mathbf{x}_i)(1-\exp(-\sigma(\mathbf{x}_i)\delta(\mathbf{x}_i)))$, where T denotes transmittance, σ denotes density.

We modify the volume rendering equation to reflect our background design, a single point with full density:

$$\phi(\mathbf{r}) = \sum_{i=1}^{\mathbf{N}_{fg}} T_i (1 - \exp(-\sigma_i \delta_i)) \mathbf{\Phi}_i^{fg} + T^{bg} \mathbf{\Phi}^{bg}, \quad (4)$$

where $\phi(\mathbf{r})$ is an aggregated pixel feature along the ray \mathbf{r} , $T_i = \exp(\sum_{j=1}^{i-1} -\sigma_j \delta_j))$ denotes accumulated transmittance at i-th point \mathbf{x}_i , Φ_i and σ_i are the feature and the density at \mathbf{x}_i , and $\delta_i = t_{i+1} - t_i$ denotes the distance between adjacent points. Since the background point is considered opaque and proceeded by all foreground points, we define its contribution using only the transmittance $T^{\text{bg}} = \exp(\sum_{j=1}^{\mathbf{N}_{\text{fg}}} -\sigma_j \delta_j)$). It is equivalent to placing an opaque background behind the scene in computer graphics techniques.

To synthesize high-resolution images, we employ a 2D-CNN-based super-resolution module to upsample and refine the feature maps to an RGB image as commonly done in recent methods [29, 47, 14, 5].

3.3. Training objectives

We use the non-saturating GAN loss \mathcal{L}_{adv} [13] and R1 regularization \mathcal{L}_{R_1} [25]. Additionally, we use two regularizations.

Background transmittance loss To ensure clear separation between foreground and background, we introduce new regularization on T^{bg} . The ray through the foreground region in the image should have a high foreground density that makes T^{bg} close to 0, and thus the background feature should not affect the aggregated pixel. In contrast, foreground density should be small enough to make T^{bg} close to 1 when the ray corresponds to the background, so the aggregated pixel feature should be the same as the background feature. Therefore, we induce the transmittance of the background to be binarized:

$$\mathcal{L}_{\text{bg}} = \sum \min(T^{\text{bg}}, 1 - T^{\text{bg}}). \tag{5}$$

Foreground density loss To encourage clear shape, we use foreground regularization to prevent foreground density from diffusing. Similar to Mip-NeRF 360[3], our foreground loss penalizes the entropy of the aggregation weights on the ray to locate foreground points in the area where the actual geometry is located:

$$\mathcal{L}_{fg} = \sum_{r} \left(\sum_{i,j} \mathbf{w}_i^r \mathbf{w}_j^r | t_i^r - t_j^r | + \frac{1}{3} \sum_{i} \mathbf{w}_i^{r2} \delta_i^r \right), \quad (6)$$

where i and j are the indices of the weight, r is the index of the ray, $\delta_i = t_{i+1} - t_i$ is the distance between adjacent points and w is the aggregation weights after sigmoid function. This regularization is the integral of the weighted distance between all pairs of points on each ray.

The total loss function is then

$$\mathcal{L}_{\text{total}} = \mathcal{L}_{\text{adv}} + \lambda_{R_1} \mathcal{L}_{R_1} + \lambda_{fg} \mathcal{L}_{fg} + \lambda_{bg} \mathcal{L}_{bg}, \tag{7}$$

where $\lambda_{R_1}, \lambda_{fg}$ and λ_{bg} are hyperparameters.

4. Experiments

In this section, we evaluate the effectiveness of Ball-GAN compared to the baselines regarding the faithfulness of foreground-background separation in §4.1, effectiveness on complex backgrounds in §4.2, the faithfulness of underlying 3D geometry in §4.3, and image quality in §4.4. Implementation details are in Appendix D.





Figure 4: **Separate renderings of the foreground and background.** For easy comparison, we also show cropped foreground images.

Datasets We validate our method on two front-facing datasets, FFHQ [21] and AFHQv2-Cats [8, 20], and one 360° dataset, CompCars [48]. FFHQ has 70K images of real human faces, and AFHQv2-Cats contains 5,558 images of cat faces. We resize the resolutions of these datasets to 512². CompCars contains 136K images of cars with various resolutions and aspect ratios. In CompCars, we use a center cropping for each image and resize it to 256².

Competitors For our main comparisons we use EG3D [5], StyleNeRF [14] and GIRAFFE-HD [47]. We include Epi-GRAFF [40]¹, MVCGAN [52], VolumeGAN [46] and StyleSDF [30] for quantitative comparisons.



(a) Real Image (b) Foreground reconstruction

(c) Novel view synthesis with different background

Figure 5: Compositing foreground in different viewpoints on arbitrary backgrounds. (a) is a target image, and (b) is a reconstructed foreground of ours using PTI) [33]. (c) is a result of novel views on arbitrary backgrounds. By changing the camera pose and FOV, we show that our model can generate attributes of unobserved regions well.

4.1. Foreground separation

To achieve reasonable 3D perception and applicability, accurately separating foreground and background is an important evaluation factor. As the background on a spherical surface is one of the key components of our method, we evaluate the separability and geometry of foregrounds against GIRAFFE-HD and StyleNeRF. EG3D is excluded because it does not provide separation.

Comparison Figure 4 shows rendered images of foreground and background, respectively. GIRAFFE-HD uses an alpha mask for detailed foreground separation, but it relies on 2D feature maps instead of understanding the 3D scene. Therefore, the foreground partly includes the background. StyleNeRF shows some ability to separate the foreground on FFHQ, but fails to do so for all cases of AFHQ-cats, which contain a significant amount of fine-grained details. By contrast, our results demonstrate fine-grained foreground separation, including intricate details like cat whiskers. Please refer to Appendix E for quantitative evaluation (User study).

Content creation Figure 5 demonstrates the content creation capabilities achievable with BallGAN. Given a real image, its inversion on BallGAN provides 3D foreground that can be rendered in novel views and combined with different backgrounds. The alpha channel for the background is computed from the background transmittance in the volume rendering step, i.e., the last term in (4). Even the facial

¹By incorporating NeRF++'s inverse sphere parameterization, Epi-GRAF can separate foreground and background, same as StyleNeRF. However, the reported performance in the paper is based on a setting without the utilization of background representation. The official repository indicates a performance drop of approximately 10% to 15% when background representation is employed. Therefore, we employ the official version of EpiGRAF that doesn't use the background representation as a competitor. Refer to the Appendix G for a detailed ablation study using EpiGRAF, which adopts NeRF++ as the background representation.




Figure 6: **CLIP guided editing results.** Given text prompt is blue.

regions that are not seen in the original images are realistic in the rendered images, such as parts of hair or chin. Note that Figure 5 has a wider field-of-view than the standard to produce more diverse results.

Figure 6 demonstrates the potential of BallGAN to 3D content creation. We can synthesize novel views of the edited foregrounds by inverting images to the latent space and using text-guided latent editing [31]. Note that the 3D shapes are properly changed by the editing, e.g., hair. Therefore, BallGAN is useful for 3D content creation thanks to its foreground-background separation.

4.2. Effectiveness on complex backgrounds

Here, we demonstrate the effectiveness of our idea on complex backgrounds and wide camera angles, *i.e.* CompCars dataset. To use CompCars dataset where EG3D is not applicable due to the absence of a camera pose estimator, we apply a sphere background to StyleNeRF, namely *BallGAN-S*.

Training stability Figure 7 compares image quality of BallGAN-S and StyleNeRF using Fréchet Inception Distance (FID) [17] over iterations. While StyleNeRF diverges as the image resolution grows from 128^2 to 256^{22} , BallGAN-S smoothly converges below the reported FID of StyleNeRF. It implies that our method is generally beneficial to different foreground backbones and greatly improves training stability.

Comparisons In Figure 8, we present qualitative results of BallGAN-S, which showcase the robustness of our design on CompCars. Figure 8a shows that both GIRAFFE-HD and StyleNeRF exhibit a deficiency in fidelity in their modeled 3D compared to the quality of the generated images. On the other hand, ours maintains a high level of fidelity for both images and 3D models. In Figure 8b, we demonstrate

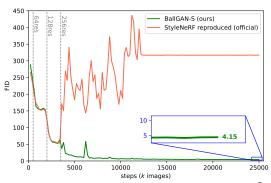


Figure 7: **FID over iterations on CompCars 256².** The FID score of StyleNeRF increases at 256² and becomes constant around 12K steps. In contrast, BallGAN-S exhibits stable training and achieves notably low FID score.



(a) Qualitative comparison of generated images and their corresponding 3D geometry.



Figure 8: Results of BallGAN-S on CompCars 256².

that our simple yet effective idea ensures successful separation of foreground and background, even for datasets with complex backgrounds and wide camera angles. Quantitative comparisons will be addressed in §4.4

4.3. Faithfulness of the underlying 3D geometry

It is essential for 3D-aware GANs to model the correct 3D geometry of the scenes so that their rendered images on arbitrary camera poses are convincing views of the real 3D scenes. Quantitative comparisons are followed by qualitative comparisons.

Quantitative results We quantitatively compare the underlying 3D model following the protocols in EG3D [5]. In Table 1, ID measures multi-view facial identity consistency³, Depth indicates MSE of the expected depth maps from density against estimated depth-maps⁴ in frontal view, and Pose implies controllability by MSE between the estimated pose of synthesized image and the input (target) pose. Appendix F describes further details of the protocol. Ball-GAN outperforms the baselines in all metrics evaluating 3D geometry.

²This phenomenon is also reported in the official repository.

³The mean Arcface [9] cosine similarity

⁴Estimations for Depth and Pose are from [10]

	ID ↑	FFHQ 512 ² Pose ↓	Depth ↓
MVCGAN	0.58	0.014	0.123
VolumeGAN	0.63	0.025	0.020
StyleSDF	0.50	0.010	0.016
EpiGRAF	0.71	0.013	0.143
EG3D	0.71	0.007	0.011
GIRAFFE-HD	0.69	0.064	0.058
StyleNeRF	0.64	0.018	0.013
Ours	0.75	0.005	0.008

Table 1: Quantitative evaluation on 3D geometry. We report identity consistency (ID), pose accuracy, and depth errors for FFHQ. Our method outperforms baselines in all metrics of 3D-awareness.




Table 2: **COLMAP point cloud reconstruction** is performed using 128 views in $[-\pi/2, \pi/2]$ from the generated scene for each model. A higher number of reconstructed points indicates better multi-view consistency.

We further push the evaluation: the number of reconstructed points from 128 views by COLMAP [34] in five inverted samples of FFHQ training set. Table 2 provides the numbers and example point clouds of the methods. Since COLMAP reconstructs the points with high photometric consistency, the larger number of points indicates higher multi-view consistency. BallGAN demonstrates superior performance in terms of multi-view consistency, especially in the face and hair region where the number of reconstructed points is substantially higher than other methods. While EG3D also achieves a similar number of reconstructed points as BallGAN, a large portion of these points lies on the background walls rather than the face. As the comparison results show, our sphere background induces the synthesis of accurate foreground geometry, thereby improving multi-view consistency.

Qualitative comparison: generated scenes Figure 9 compares how each method renders generated scenes on different perspectives, expecting the images to have multiview consistency and realism. The leftmost column provides meshes of the scene for reference. We notice severe distortions in GIRAFFE-HD and StyleNeRF when the camera rotates more than $\pm 60^{\circ}$ implying their spurious 3D ge-




Figure 9: **Images rendered on various camera poses**. GIRAFFE-HD and StyleNeRF show distortions, especially on extreme camera poses (red boxes). The rendered images of EG3D are distorted by concave walls on extreme camera poses (blue boxes). In contrast, BallGAN synthesizes realistic and multi-view consistent images.

ometry (red box in Figure 9). This problem is evident in the marching cube results of GIRAFFE-HD, which separately models foreground and background but without their separate ranges. StyleNeRF produces rough geometry and camouflages detailed shapes with color. Discussion on the missing backgrounds is deferred to Appendix G.

Similarly, the rendered images of EG3D show distortions from $\pm 60^{\circ}$ angles, e.g., the ears are truncated first and then the cheeks at $\pm 90^{\circ}$ angles (blue box in Figure 9). The mesh explains that the faces are engraved to a concave wall expanding from the ridge of the faces. Furthermore, although the meshes show greater detail compared to StyleNeRF, there are areas of disagreement between the underlying geometry and its rendered images, e.g., the boundary between hair and forehead is fuzzy in the geometry, whereas it becomes clear after color rendering.

On the other hand, BallGAN synthesizes realistic images that maintain consistency across multiple views, even when rendered in extreme side views. It implies that the separate background on a sphere removes the depth ambiguity and does not interfere with the foreground object. Notably, we observe a significant enhancement in fine details, such as hair and whiskers. For a more detailed multi-view comparison with all baseline models, please refer to Appendix I.

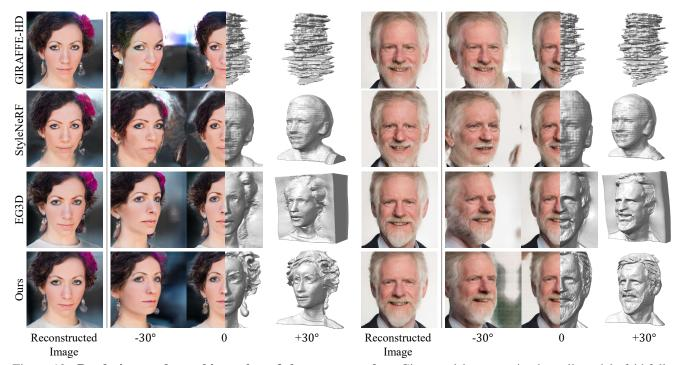


Figure 10: **Renderings and marching cubes of the same samples.** Given real image omitted as all models faithfully reconstruct it. Although all methods render the target image close by inversion, the underlying 3D geometries of previous methods are all different. We adjusted the threshold for each mesh at the line where the pupils do not break.

Qualitative comparison: inversion of real images Figure 10 compares renderings and meshes of the same scenes through pivotal tuning inversion (PTI) [33] of real images from the training set. Although the image reconstructions of all methods are similar in target pose, the differences become more visible in different viewpoints and in their underlying 3D geometries. GIRAFFE-HD apparently produces geometry that least fits the rendered image and thus renders inconsistent images in different views. StyleNeRF captures only rough outlines and placements in the geometry so that color makes the rendered scene realistic. Especially, the mesh does not reveal the beard and the boundary between hair and forehead. While EG3D can recover realistic geometry that mostly fits the given image, it has limitations such as faces being stuck to a wall. Moreover, it fails to accurately represent details such as eyebrows or accessories, which are evident in the input image. In contrast, BallGAN excels at accurately modeling the foreground in 3D space, and even faithfully represents the details shown in the images, such as wavy hair, earrings, and eyebrows.

4.4. Image quality

We evaluate generated image quality on the FFHQ 512², AFHQv2-Cats 512², CompCars 256² datasets. Images for FFHQ 512², AFHQv2-Cats 512² are generated by Ball-GAN and images for CompCars 256² are generated by BallGAN-S.

Sep. FG/BG		FFHQ 512 ²	AFHQv2-Cats 512^2	CompCars 256^2
	MVCGAN	13.4^{\dagger}	26.57 [‡]	-
×	VolumeGAN	15.74	44.55	12.9^{\dagger}
^	StyleSDF	19.56	19.44	-
	EpiGRAF	9.92^{\dagger}	6.46	-
	EG3D	4.7^{\dagger}	2.77^{\dagger}	N/A
	GIRAFFE-HD	6.47	7.33	7.1 [‡]
✓	StyleNeRF	10.51^{\ddagger}	21.56	$8^{\dagger} (284 \pm 96)$
	Ours	5.67	4.72	4.26

Table 3: Quantatitive comparison using FID [17] on three datasets. † denotes the reported FID, and ‡ denotes the FID calculated by the official checkpoint. In other cases, we train each baseline using their official codes. In the case of StyleNeRF on CompCars, we report FID of diverged models over 3 experiments in the parenthesis. N/A denotes the model can not be trained. Bold and underline indicate the best and second-best performance. Our method shows the best score in CompCars and comparable scores with EG3D.

Quantitative results Table 3 compares image quality in FID. For FFHQ, AFHQv2-Cats, BallGAN outperforms all the baselines except EG3D. Although EG3D achieves the best FID, it does not support foreground-background separation and suffers in generating 3D geometry (§4.3). Furthermore, EG3D requires camera poses of real images, which are not always available, e.g., CompCars. On the





Figure 11: Set of images generated by BallGAN. We sample images of 512^2 resolution from BallGAN on FFHQ 512^2 and AFHQv2-Cats 512^2 , as well as 256^2 resolution images from BallGAN-S on CompCars 256^2 . Each image is rendered with randomly sampled camera pose.

other hand, we achieve the state-of-the-art FID on Comp-Cars with BallGAN-S and the second-best FID on FFHQ and AFHQv2-Cats closely following EG3D. We note that CompCars has more complex backgrounds and 360° camera poses.


Qualitative results Figure 11 provides example images generated by BallGAN and BallGAN-S. Our models faithfully generate diverse samples in multiple views. More examples can be found in Appendix J.

4.5. Ablation of the losses

We conduct ablation studies to evaluate the effect of the regularizers. Figure 12 shows the effects of our foreground and background regularization. Without \mathcal{L}_{fg} , BallGAN on FFHQ occasionally generates small floating objects behind faces. \mathcal{L}_{fg} mitigates scene diffusion, thus inhibiting the formation of subtle shape artifacts such as floating objects behind the object. Additionally, using the background regularization \mathcal{L}_{bg} , we get clearer foreground-background separation. Figure 12b shows that removing \mathcal{L}_{bg} allows the background to participate in synthesizing the foreground. For the result without \mathcal{L}_{bg} , the beard is not entirely black, indicating partial influence from the background (red box in Figure 12b). In other words, the foreground is not fully



(a) Visual comparison on the effect of foreground density regularization. Removing \mathcal{L}_{fg} introduces occasional floating objects behind the neck (red box).



(b) Visual comparison on the effect of background transmittance regularization. The use of \mathcal{L}_{fg} results in a completely opaque foreground, rendering the background occluded by the foreground as entirely black.

Figure 12: Ablations for two regularizations.

opaque. This is because the background transmittance loss \mathcal{L}_{bg} encourages the foreground density to either completely block or leave the space empty before the rays hit the background.

5. Conclusion

We propose a 3D-aware GAN framework named Ball-GAN, which represents a scene as a 3D volume within a spherical surface, enabling the background representation to lie on a 2D coordinate system. This approach resolves the challenges of training a generator to learn a 3D scene from only 2D images. Our proposed framework successfully separates the foreground in a 3D-aware manner, which enables useful applications such as rendering foregrounds from arbitrary viewpoints on top of given backgrounds. BallGAN also achieves superior performance in 3D awareness, including multi-view consistency, pose accuracy, and depth reconstruction. Additionally, our approach shows significant improvement in capturing fine image details in 3D space, compared to existing methods.

Acknowledgements This work was supported by the National Research Foundation of Korea(NRF) grant funded by the Korea government(MSIT) (No. 2022R1F1A1076241). The part of experiments was conducted on NAVER Smart Machine Learning (NSML) platform [23, 41].

References

- [1] Jeongmin Bae, Mingi Kwon, and Youngjung Uh. Furrygan: High quality foreground-aware image synthesis. In *Computer Vision–ECCV 2022: 17th European Conference, Tel Aviv, Israel, October 23–27, 2022, Proceedings, Part XIV*, pages 696–712. Springer, 2022.
- [2] Jonathan T Barron, Ben Mildenhall, Matthew Tancik, Peter Hedman, Ricardo Martin-Brualla, and Pratul P Srinivasan. Mip-nerf: A multiscale representation for anti-aliasing neural radiance fields. In *Proceedings of the IEEE/CVF International Conference on Computer Vision*, pages 5855–5864, 2021.
- [3] Jonathan T Barron, Ben Mildenhall, Dor Verbin, Pratul P Srinivasan, and Peter Hedman. Mip-nerf 360: Unbounded anti-aliased neural radiance fields. In *Proceedings of the IEEE/CVF Conference on Computer Vision and Pattern Recognition*, pages 5470–5479, 2022.
- [4] Adam Bielski and Paolo Favaro. Emergence of object segmentation in perturbed generative models. *Advances in Neural Information Processing Systems*, 32, 2019.
- [5] Eric R Chan, Connor Z Lin, Matthew A Chan, Koki Nagano, Boxiao Pan, Shalini De Mello, Orazio Gallo, Leonidas J Guibas, Jonathan Tremblay, Sameh Khamis, et al. Efficient geometry-aware 3d generative adversarial networks. In Proceedings of the IEEE/CVF Conference on Computer Vision and Pattern Recognition, pages 16123–16133, 2022.
- [6] Eric R Chan, Marco Monteiro, Petr Kellnhofer, Jiajun Wu, and Gordon Wetzstein. pi-gan: Periodic implicit generative adversarial networks for 3d-aware image synthesis. In Proceedings of the IEEE/CVF conference on computer vision and pattern recognition, pages 5799–5809, 2021.
- [7] Anpei Chen, Zexiang Xu, Andreas Geiger, Jingyi Yu, and Hao Su. Tensorf: Tensorial radiance fields. In *Computer Vision–ECCV 2022: 17th European Conference, Tel Aviv, Israel, October 23–27, 2022, Proceedings, Part XXXII*, pages 333–350. Springer, 2022.
- [8] Yunjey Choi, Youngjung Uh, Jaejun Yoo, and Jung-Woo Ha. Stargan v2: Diverse image synthesis for multiple domains. In Proceedings of the IEEE/CVF Conference on Computer Vision and Pattern Recognition (CVPR), June 2020.
- [9] Jiankang Deng, Jia Guo, Niannan Xue, and Stefanos Zafeiriou. Arcface: Additive angular margin loss for deep face recognition. In *Proceedings of the IEEE/CVF con*ference on computer vision and pattern recognition, pages 4690–4699, 2019.
- [10] Yu Deng, Jiaolong Yang, Sicheng Xu, Dong Chen, Yunde Jia, and Xin Tong. Accurate 3d face reconstruction with weakly-supervised learning: From single image to image set. In Proceedings of the IEEE/CVF Conference on Computer Vision and Pattern Recognition Workshops, pages 0–0, 2019.
- [11] Sara Fridovich-Keil, Giacomo Meanti, Frederik Warburg, Benjamin Recht, and Angjoo Kanazawa. K-planes: Explicit radiance fields in space, time, and appearance. arXiv preprint arXiv:2301.10241, 2023.
- [12] Matheus Gadelha, Subhransu Maji, and Rui Wang. 3d shape induction from 2d views of multiple objects. In 2017 In-

- ternational Conference on 3D Vision (3DV), pages 402–411. IEEE, 2017.
- [13] Ian Goodfellow, Jean Pouget-Abadie, Mehdi Mirza, Bing Xu, David Warde-Farley, Sherjil Ozair, Aaron Courville, and Yoshua Bengio. Generative adversarial nets. Advances in neural information processing systems, 27, 2014.
- [14] Jiatao Gu, Lingjie Liu, Peng Wang, and Christian Theobalt. Stylenerf: A style-based 3d-aware generator for high-resolution image synthesis. arXiv preprint arXiv:2110.08985, 2021.
- [15] Erik Härkönen, Aaron Hertzmann, Jaakko Lehtinen, and Sylvain Paris. Ganspace: Discovering interpretable gan controls. Advances in Neural Information Processing Systems, 33:9841–9850, 2020.
- [16] Philipp Henzler, Niloy J Mitra, and Tobias Ritschel. Escaping plato's cave: 3d shape from adversarial rendering. In Proceedings of the IEEE/CVF International Conference on Computer Vision, pages 9984–9993, 2019.
- [17] Martin Heusel, Hubert Ramsauer, Thomas Unterthiner, Bernhard Nessler, and Sepp Hochreiter. Gans trained by a two time-scale update rule converge to a local nash equilibrium. *Advances in neural information processing systems*, 30, 2017.
- [18] Ajay Jain, Ben Mildenhall, Jonathan T Barron, Pieter Abbeel, and Ben Poole. Zero-shot text-guided object generation with dream fields. In *Proceedings of the IEEE/CVF Con*ference on Computer Vision and Pattern Recognition, pages 867–876, 2022.
- [19] Tero Karras, Timo Aila, Samuli Laine, and Jaakko Lehtinen. Progressive growing of gans for improved quality, stability, and variation. In *International Conference on Learning Rep*resentations, 2018.
- [20] Tero Karras, Miika Aittala, Samuli Laine, Erik Härkönen, Janne Hellsten, Jaakko Lehtinen, and Timo Aila. Alias-free generative adversarial networks. Advances in Neural Information Processing Systems, 34:852–863, 2021.
- [21] Tero Karras, Samuli Laine, and Timo Aila. A style-based generator architecture for generative adversarial networks. In *Proceedings of the IEEE/CVF conference on computer vision and pattern recognition*, pages 4401–4410, 2019.
- [22] Tero Karras, Samuli Laine, Miika Aittala, Janne Hellsten, Jaakko Lehtinen, and Timo Aila. Analyzing and improving the image quality of StyleGAN. In *Proc. CVPR*, 2020.
- [23] Hanjoo Kim, Minkyu Kim, Dongjoo Seo, Jinwoong Kim, Heungseok Park, Soeun Park, Hyunwoo Jo, KyungHyun Kim, Youngil Yang, Youngkwan Kim, et al. Nsml: Meet the mlaas platform with a real-world case study. arXiv preprint arXiv:1810.09957, 2018.
- [24] Chen-Hsuan Lin, Jun Gao, Luming Tang, Towaki Takikawa, Xiaohui Zeng, Xun Huang, Karsten Kreis, Sanja Fidler, Ming-Yu Liu, and Tsung-Yi Lin. Magic3d: Highresolution text-to-3d content creation. arXiv preprint arXiv:2211.10440, 2022.
- [25] Lars Mescheder, Andreas Geiger, and Sebastian Nowozin. Which training methods for gans do actually converge? In International conference on machine learning, pages 3481– 3490. PMLR, 2018.

- [26] Ben Mildenhall, Pratul P Srinivasan, Matthew Tancik, Jonathan T Barron, Ravi Ramamoorthi, and Ren Ng. Nerf: Representing scenes as neural radiance fields for view synthesis. In *European conference on computer vision*, pages 405–421. Springer, 2020.
- [27] Thu Nguyen-Phuoc, Chuan Li, Lucas Theis, Christian Richardt, and Yong-Liang Yang. Hologan: Unsupervised learning of 3d representations from natural images. In *Proceedings of the IEEE/CVF International Conference on Computer Vision*, pages 7588–7597, 2019.
- [28] Thu H Nguyen-Phuoc, Christian Richardt, Long Mai, Yongliang Yang, and Niloy Mitra. Blockgan: Learning 3d object-aware scene representations from unlabelled images. *Advances in Neural Information Processing Systems*, 33:6767–6778, 2020.
- [29] Michael Niemeyer and Andreas Geiger. Giraffe: Representing scenes as compositional generative neural feature fields. In *Proceedings of the IEEE/CVF Conference on Computer Vision and Pattern Recognition*, pages 11453–11464, 2021.
- [30] Roy Or-El, Xuan Luo, Mengyi Shan, Eli Shechtman, Jeong Joon Park, and Ira Kemelmacher-Shlizerman. StyleSDF: High-Resolution 3D-Consistent Image and Geometry Generation. In Proceedings of the IEEE/CVF Conference on Computer Vision and Pattern Recognition (CVPR), pages 13503–13513, June 2022.
- [31] Or Patashnik, Zongze Wu, Eli Shechtman, Daniel Cohen-Or, and Dani Lischinski. Styleclip: Text-driven manipulation of stylegan imagery. In *Proceedings of the IEEE/CVF International Conference on Computer Vision*, pages 2085–2094, 2021.
- [32] Ben Poole, Ajay Jain, Jonathan T. Barron, and Ben Mildenhall. Dreamfusion: Text-to-3d using 2d diffusion. In *International Conference on Learning Representations*, 2023.
- [33] Daniel Roich, Ron Mokady, Amit H Bermano, and Daniel Cohen-Or. Pivotal tuning for latent-based editing of real images. *ACM Transactions on Graphics (TOG)*, 42(1):1–13, 2022.
- [34] Johannes L Schonberger and Jan-Michael Frahm. Structurefrom-motion revisited. In *Proceedings of the IEEE con*ference on computer vision and pattern recognition, pages 4104–4113, 2016.
- [35] Katja Schwarz, Yiyi Liao, Michael Niemeyer, and Andreas Geiger. Graf: Generative radiance fields for 3d-aware image synthesis. Advances in Neural Information Processing Systems, 33:20154–20166, 2020.
- [36] Yujun Shen, Jinjin Gu, Xiaoou Tang, and Bolei Zhou. Interpreting the latent space of gans for semantic face editing. In *Proceedings of the IEEE/CVF conference on computer vision and pattern recognition*, pages 9243–9252, 2020.
- [37] Yujun Shen and Bolei Zhou. Closed-form factorization of latent semantics in gans. In *Proceedings of the IEEE/CVF Conference on Computer Vision and Pattern Recognition*, pages 1532–1540, 2021.
- [38] Alon Shoshan, Nadav Bhonker, Igor Kviatkovsky, and Gerard Medioni. Gan-control: Explicitly controllable gans. In *Proceedings of the IEEE/CVF International Conference on Computer Vision*, pages 14083–14093, 2021.

- [39] Uriel Singer, Shelly Sheynin, Adam Polyak, Oron Ashual, Iurii Makarov, Filippos Kokkinos, Naman Goyal, Andrea Vedaldi, Devi Parikh, Justin Johnson, and Yaniv Taigman. Text-to-4d dynamic scene generation. arXiv:2301.11280, 2023.
- [40] Ivan Skorokhodov, Sergey Tulyakov, Yiqun Wang, and Peter Wonka. Epigraf: Rethinking training of 3d gans. arXiv preprint arXiv:2206.10535, 2022.
- [41] Nako Sung, Minkyu Kim, Hyunwoo Jo, Youngil Yang, Jingwoong Kim, Leonard Lausen, Youngkwan Kim, Gayoung Lee, Donghyun Kwak, Jung-Woo Ha, et al. Nsml: A machine learning platform that enables you to focus on your models. arXiv preprint arXiv:1712.05902, 2017.
- [42] Matthew Tancik, Pratul Srinivasan, Ben Mildenhall, Sara Fridovich-Keil, Nithin Raghavan, Utkarsh Singhal, Ravi Ramamoorthi, Jonathan Barron, and Ren Ng. Fourier features let networks learn high frequency functions in low dimensional domains. Advances in Neural Information Processing Systems, 33:7537–7547, 2020.
- [43] Jiajun Wu, Chengkai Zhang, Tianfan Xue, Bill Freeman, and Josh Tenenbaum. Learning a probabilistic latent space of object shapes via 3d generative-adversarial modeling. Advances in neural information processing systems, 29, 2016.
- [44] Jiale Xu, Xintao Wang, Weihao Cheng, Yan-Pei Cao, Ying Shan, Xiaohu Qie, and Shenghua Gao. Dream3d: Zero-shot text-to-3d synthesis using 3d shape prior and text-to-image diffusion models. *arXiv* preprint arXiv:2212.14704, 2022.
- [45] Yinghao Xu, Sida Peng, Ceyuan Yang, Yujun Shen, and Bolei Zhou. 3d-aware image synthesis via learning structural and textural representations. In *Proceedings of the IEEE/CVF Conference on Computer Vision and Pattern Recognition*, pages 18430–18439, 2022.
- [46] Yinghao Xu, Sida Peng, Ceyuan Yang, Yujun Shen, and Bolei Zhou. 3d-aware image synthesis via learning structural and textural representations. In CVPR, 2022.
- [47] Yang Xue, Yuheng Li, Krishna Kumar Singh, and Yong Jae Lee. Giraffe hd: A high-resolution 3d-aware generative model. In Proceedings of the IEEE/CVF Conference on Computer Vision and Pattern Recognition, pages 18440– 18449, 2022.
- [48] Linjie Yang, Ping Luo, Chen Change Loy, and Xiaoou Tang. A large-scale car dataset for fine-grained categorization and verification. In *Proceedings of the IEEE conference on computer vision and pattern recognition*, pages 3973–3981, 2015
- [49] Kaan Yücer, Alexander Sorkine-Hornung, Oliver Wang, and Olga Sorkine-Hornung. Efficient 3d object segmentation from densely sampled light fields with applications to 3d reconstruction. *ACM Transactions on Graphics (TOG)*, 35(3):1–15, 2016.
- [50] Kai Zhang, Gernot Riegler, Noah Snavely, and Vladlen Koltun. Nerf++: Analyzing and improving neural radiance fields. arXiv preprint arXiv:2010.07492, 2020.
- [51] Weiwei Zhang, Jian Sun, and Xiaoou Tang. Cat head detection how to effectively exploit shape and texture features. In European Conference on Computer Vision, 2008.

- [52] Xuanmeng Zhang, Zhedong Zheng, Daiheng Gao, Bang Zhang, Pan Pan, and Yi Yang. Multi-view consistent generative adversarial networks for 3d-aware image synthesis. In *Proceedings of the IEEE/CVF Conference on Computer Vision and Pattern Recognition*, pages 18450–18459, 2022.
- [53] Peng Zhou, Lingxi Xie, Bingbing Ni, and Qi Tian. Cips-3d: A 3d-aware generator of gans based on conditionally-independent pixel synthesis. *arXiv preprint arXiv:2110.09788*, 2021.
- [54] Qiran Zou, Yu Yang, Wing Yin Cheung, Chang Liu, and Xiangyang Ji. Ilsgan: Independent layer synthesis for unsupervised foreground-background segmentation. *arXiv preprint arXiv:2211.13974*, 2022.

Supplemental Material for BallGAN

Minjung Shin^{1*} Yunji Seo¹ Jeongmin Bae¹ Young Sun Choi¹ Hyunsu Kim² Hyeran Byun¹ Youngjung Uh^{1†} Yonsei University¹ NAVER AI Lab²

We provide the following supplementary materials:

- A Background design choice
- B Effectiveness of background representation
- C Ablation of the losses
- D Implementation details
- E User study
- F Evaluation protocols
- G Detailed qualitative comparison
- H More comparison with EG3D
- I Detailed multi-view comparison
- J Uncurated samples

A. Background design choice

This section explains the rationale why our background has a spherical shape rather than anything else. Notably, our goal is not to accurately model the geometry of the background, but rather to ensure that the integrity of the foreground of interest is not compromised. To ensure that the background is taken into consideration from all possible angles, it is imperative that the background encompasses the camera sphere. For instance, a planar background fails to cover the background when the camera rotates beyond 90° from its normal vector.

Even if the view frustum can account for the entire background, any abrupt changes in gradient or inconsistencies in distances from the camera can engender unstable learning.

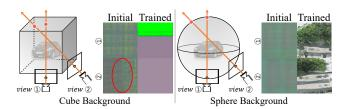


Figure S1: **Background should be modeled spherical rather than cubic.** While the edges of the cube are reflected in the rendered images (*Initial*), the sphere has no such artifacts in the rendered images. While the cubic background fails to produce plausible images, our spherical background produces sensible backgrounds (*Trained*).

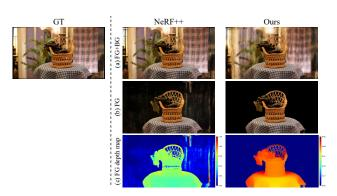


Figure S2: **Effectiveness of our spherical background on single scene overfitting scenario.** The sole foreground rendering and depth map demonstrates our spherical background is beneficial for capturing foreground geometry

To analyze the background effect, we trained BallGAN-S on the CompCars dataset with various complex background representations that occupy a significant portion of the image, using only different representations of the background such as sphere and cube, in Figure S1. The cube background does not converge. Therefore, the sphere background is the only reasonable choice for background representation.

B. Effectiveness of background representation

In this section, we demonstrate the effect of our spherical background representation, which enhances the focus on the foreground. We verify the efficacy of our background representation through a single-scene overfitting (SSO) experiment, in which we overfit a 3D model to a single scene captured by multi-view images, namely lf-basket [49]. We use the vanilla NeRF [26] for the foreground, and keep the spherical background representation. In other words, NeRF++ and Ours differ only in the background representation.

As shown in Figure S2, NeRF++ does not clearly distinguish between foreground and background, and the estimated depth is erroneous, e.g., the table has a lower depth

	configuration		
	$\mathcal{L}_{ ext{fg}}$	$\mathcal{L}_{ ext{bg}}$	FID
stage 1	-	-	7.87
	1	-	6.82
	-	✓	7.88
	✓	✓	6.13

Table S1: **Ablation study on regularization.** This ablation study is conducted with batch size 16 due to the resource shortage. FIDs do not match the main results.

at the deepest end. In contrast, our approach clearly separates foreground and background and better estimates foreground depth. Thus, our design demonstrates effectiveness in focusing resources on learning foreground 3D geometry.

C. Ablation of the losses

We conduct ablation studies to evaluate the impact of each regularization on image quality. Table S1 shows the effects of our foreground and background regularization. Applying the foreground density loss \mathcal{L}_{fg} improves FID. The background transmittance regularization \mathcal{L}_{bg} not only facilitates a clearer separation between foreground and background but also enhances FID score.

D. Implementation details

BallGAN Our implementation mostly follows the official implementation of EG3D¹ including training hyperparameters, dual discrimination, pose-conditioning on discriminator, two-stage training, equalized learning rates [19], a mini-batch standard deviation layer at the end of the discriminator [19], exponential moving average of the generator weights, a non-saturating logistic loss [13], and R1 regularization [25] with $\gamma=1$. We also use the same camera intrinsic parameters and FFHQ preprocessing from EG3D.

The weights of the foreground density output layer are initialized to zero to guarantee the contribution of the background at the beginning of the training. Figure S3 illustrates the architecture for the background representation. A fivelayer 1×1 convolutional network maps the positional encoding ζ of a background point to a feature vector. The style code from an eight-layer MLP, *i.e.*, the mapping network, modulates the weights of the convolutions $\mathbf{g}_{\mathbf{w}_{bg}}$. The background representation mapping network shares the same design as the mapping network in StyleGAN2 [22]. The number of channels of the intermediate features are in Table S2. The last layer has a sigmoid clamping from MipNeRF [2] as in the foreground neural render of EG3D. We use the positional encoding of L=10 on the background's 2D spherical coordinates. View direction is not considered for our

background representation.

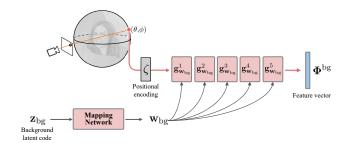


Figure S3: Background architecture

	input channel	output channel
PE	2	40
$\mathbf{g}_{\mathbf{w}_{\mathrm{bg}}}^{1}$	40	64
$egin{array}{c} \mathbf{g}^1_{\mathbf{w}_{\mathrm{bg}}} \\ \mathbf{g}^2_{\mathbf{w}_{\mathrm{bg}}} \\ \mathbf{g}^3_{\mathbf{w}_{\mathrm{bg}}} \\ \mathbf{g}^4_{\mathbf{w}_{\mathrm{bg}}} \\ \mathbf{g}^5 \\ \end{array}$	64	64
$\mathbf{g}_{\mathbf{w}_{b\sigma}}^3$	64	64
$\mathbf{g}_{\mathbf{w}_{h\sigma}}^{4}$	64	64
$\mathbf{g}_{\mathbf{w}_{\mathrm{bg}}}^{5}$	64	32

Table S2: **Detail of background network.** *PE* means positional encoding ζ , not a layer.

On FFHQ, we schedule the coefficient of the foreground density loss λ_{fg} to exponentially grow from 0 to 0.25 and the coefficient of the background transmittance regularization λ_{bg} to exponentially grow from 0 to 1 in the first stage. We set the coefficients $\lambda_{fg}=1$ and $\lambda_{bg}=0.5$ in the second stage.

For AFHQv2-Cats, we start from the weights pretrained on FFHQ for the first step and fine-tune them on AFHQv2-Cats as done in EG3D. We set $\lambda_{fg}=\lambda_{bg}=0$ to let the foreground better capture the fine details such as whiskers.

BallGAN-S BallGAN-S is a variant using StyleNeRF as a baseline instead of EG3D. We add the same background network on top of the official StyleNeRF implementation². We set $\lambda_{\rm fg}=0.25$ and $\lambda_{\rm bg}=0$.

Competitors In the comparison experiments, we reported the best FIDs among the available sources: reported, official checkpoints, and official training code. We used the official training codes as-is to reproduce FIDs if the official repository does not provide the checkpoints³⁴⁵⁶.

StyleNeRF, StyleSDF, EpiGRAF, and VolumeGAN do not provide training guidelines for AFHQv2-cats [8]. For

¹https://github.com/NVlabs/eg3d

²https://github.com/facebookresearch/StyleNeRF

³https://github.com/genforce/volumegan

⁴https://github.com/universome/epigraf

⁵https://github.com/royorel/StyleSDF

⁶https://github.com/AustinXY/GIRAFFEHD

	FFHQ 512 ²			FFHQ other res.
	reported	reproduced	official ckpt.	reported
GRAM	-	-	-	$(256^2) 29.8$
MVCGAN	13.4	-	21.3	
VolumeGAN	-	15.7	-	(256^2) 9.1
StyleSDF	-	19.5	-	(256^2) 11.5
EpiGRAF	9.9	-	-	$(256^2) 9.7$
EG3D	4.7	4.7	-	
GIRAFFE-HD	-	6.4	-	$(1024^2)\ 10.13$
StyleNeRF	13.2	-	10.5	
Ours	5.64			

Table S3: **FIDs of competitors from various sources.** We report the best FID among the reported, reproduced and official checkpoint for each model with 512^2 resolutions in Table 3.



Figure S4: User study.

StyleNeRF and StyleSDF, we adopted the same training settings as used for AFHQv2 training, given that AFHQv2-cats constitutes a subset of AFHQv2. For VolumeGAN, we followed the same settings as Cats [51] in pi-gan, including FOV, ray's near/far distances, and camera pose sampling distribution. For EpiGRAF, we employed the landmark detector⁷ used in EG3D to label camera poses, while following the guidelines from the EpiGRAF's official repository for other training settings. The FOV and ray's near/far distances used in EpiGRAF are almost identical to those in pi-gan.

For GIRAFFE-HD on CompCars, we applied transfer-learning from the official checkpoint for 256^2 resolution to 512^2 resolution following the authors' guidelines. We trained the model until it achieved the FID reported in the original paper. Table S3 provides the FIDs we obtained from various sources.

E. User study

We asked 57 participants to choose the best model in terms of foreground separation and consistency. We pre-

pared the following questionnaire for our user study in Figure S4. We randomly sampled ten scenes from each method and rendered foregrounds in seven different viewing directions; the entire samples are shown in §F. Then we asked 57 participants to answer two questions: (1:Foreground Separation) Which set of foreground fully includes the whole person (or cat) and excludes the background? (2: Foreground Consistency) Which set of foregrounds is consistent across different views?

Figure S4 shows that ours outperforms competitors by a large margin with respect to both criteria. See §F for how we prepared images for the user study.

F. Evaluation protocols

We mostly follow the evaluation protocols of EG3D[5]. Below enumerates the protocols.

Real image inversion We use the same configuration of EG3D for pivotal tuning inversion [33].

ID ID measures the cosine similarity of the ArcFace embedding [9] between different views of the same scene. For each method, we generate 1000 random scenes in pairs of random poses from the training dataset pose distribution. Then we compute the average.

Pose Pose computes the difference between the intended (input) pose and the synthesized pose, implying how accurately the input poses are reflected in the rendered poses. We sample 1000 latent codes and render them in varying yaws and estimate the resulting yaws with a pre-trained face reconstruction model [10]. Instead of random yaws, we remove the stochasticity of the evaluation by specifying nine yaw angles evenly separated in [-0.9rad, 0.9rad]. ± 0.9 rad covers the [0.3, 99.7] percentile of the training dataset's yaw distribution. We report a mean absolute error (L1) instead of L2 distance to equally capture the error near zero.

Depth Depth measures the difference between the underlying 3D geometry (volume-rendered depth) and the rendered image. We consider depth maps of rendered images in frontal views of 1000 samples estimated by a pre-trained 3D face reconstruction model [10] as pseudo ground truth. The depth maps are normalized to compute their mean squared error.

Foreground separation We describe the procedure to obtain the foreground image used in §4.1. Although our goal is to compare the separation of foreground and background in the 3D space, it is prohibitive to visualize the separation in 3D space on paper or screen. Therefore, we visualize by separately synthesizing the foreground scene for each method. Note that GIRAFFE-HD produces extra alpha masks in 2D space. We visualize their foreground part with their alpha masks to demonstrate their best performance. Their foreground densities are only in the central region of the image canvas, and their aggregated densities

⁷https://github.com/kairess/cat_hipsterizer




Figure S5: **Foreground separation examples.** The densities along a ray do not sum to one in GIRAFFE-HD and StyleNeRF. Hence, we apply postprocessing to compare their full potential for separation. Ours does not require such postprocessing. The rightmost column shows zoomedin images of red box regions for detailed comparison.

do not match the shape of the salient object. For StyleN-eRF, the foreground densities along the ray do not sum to one, *i.e.*, the foreground is semi-transparent. Therefore, we manually searched for a density threshold that best divides the foreground region for each image. Ours do not require such workarounds as the foreground densities aggregate to one along the rays well on the foreground regions. Figure S5 provides examples.

G. Detailed qualitative comparison

We only visualize the foreground meshes in Figure 8, Figure 10, Figure S7, and Figure 6 for methods that separately model on foreground and background. Figure 1, Figure 2 and Figure 9 show the full 3D scene, including both foreground and background. As EG3D does not separate foreground and background, the full 3D geometry is visualized on all mesh figures.

However, we only visualize the foreground mesh of StyleNeRF in Figure 9 as we discover that the background densities of StyleNeRF are close to zero, thus negligible. Yet, the background appears on rendered images of StyleNeRF as the last sample on the background ray is set to have an alpha value of 1 before volume rendering, i.e., the alpha value for the last sample is tweaked to 1 regardless of the actual density produced by the background NeRF.

Despite the sole visualization of foreground mesh for StyleNeRF in Figure 9, densities accountable for background is noticeable on StyleNeRF's mesh for AFHQv2-




Figure S6: Comparison of foreground and background separation with EpiGRAF backbone NeRF++ BG struggles on hair, shoulder, and cat. Our BG excels in all cases.

Cats. This shows the case of the background being erroneously modeled through the foreground.

EpiGRAF employs NeRF++'s inverse sphere parameterization for the background, the same as StyleNeRF. Figure S6 shows a comparison between our background representation and NeRF++ when using EpiGRAF as the backbone. The term "with NeRF++" refers to the original EpiGRAF, while "with Ours" indicates the model where our sphere background representation is applied to EpiGRAF's foreground representation. Except for the background representation, all settings remain the same and adhere to the guidelines provided in the official repository.

In FFHQ, EpiGRAF with Ours separates the FG cleaner. On the Cats [51] dataset, which contains a significant amount of fine-grained details, EpiGRAF with NeRF++ fails to separate the FG and BG, whereas EpiGRAF with Ours shows clear separation.

H. More comparison with EG3D

EG3D does not separately model foreground and background. Figure S7 highlights the drawback of this representation for learning 3D scenes. The ears and hair in 3D space are attached to the background. Some parts of the hair are flat and lack curls. In contrast, ours separates the hair from the background and correctly models the 3D geometry of the hair that matches the 2D observation.

Figure \$8 shows that foreground separation is not straightforward in EG3D's 3D space. Thresholding the density or carving the mesh from the back does not correctly separate the foreground, and damages the facial/hair regions first. This demonstrates that the foreground and background must be perfectly separated at the representation level.





Figure S7: 3D geometry comparison between EG3D and BallGAN $\,$



(b) 3D comparison of cutting mesh for EG3D

Figure S8: **Difficulty of separating foreground in EG3D** (a) The background cannot be removed by thresholding density, i.e., the foreground is cut off before the background is fully removed. (b) As the background wall has a concave shape and is not always behind the foreground, clipping with depth tends to carve out the foreground before full background removal.

I. Detailed multi-view comparison

Figure S9a and Figure S9b provide qualitative comparisons with varying camera poses. As FFHQ dataset mainly consists of frontal views, the competitors produce artifacts or show multi-view inconsistency. On the other hand, Ball-GAN produces images that are multi-view consistent and free from artifacts even in extreme camera poses.

J. Uncurated samples

Figure \$10 provides uncurated samples of our method.



Figure S9: **Multi-view comparison in various poses on FFHQ.** Percentile for camera pitch and yaw in training distribution are shown on the left side of a and below for b.



(a) Uncurated samples of FFHQ.



(b) Uncurated samples of AFHQv2-Cats.



(c) Uncurated samples of CompCars.

Figure S10: **Uncurated samples on the FFHQ, AFHQv2-Cats, and CompCars.** Camera poses are randomly chosen from each training distribution. **a** and **b** show outputs of BallGAN. **c** is outputs from BallGAN-S.