Robust, Private and Secure Cache-Aided Scalar Linear Function Retrieval from Blind Servers

Qifa Yan Member, IEEE, Xiaohu Tang, Senior Member, IEEE, and Zhengchun Zhou, Member, IEEE

Abstract

This work investigates a system composed of multiple distributed servers and users, where each user is equiped with a local cache, and aims to retrieve a scalar linear function of the files of a library from the servers. The files are stored at the servers such that any I colluding servers can not obtain any information about the files, while any I + L servers can together recover all files. In addition, the system are designed to satisfy: (a) Each user's demand must be satisfied upon receiving the signals from any I + L servers; (b) The content of the library must be kept secure from a wiretapper who obtains all the signals from the servers; (c) Any subset of users together with all the servers can not obtain any information about the demands of the remaining users. A coded scheme is derived to satisfy the above constraints by incoporating the idea of secret sharing and key superposition into the framework of Placement Delivery Array (PDA), originally proposed to characterize the single-server coded caching system without any security or privacy constraints, where the memory size at each user, the storage size at each server and the total communication load over all servers are characterized by the PDA parameters. It is shown that the PDAs describing the original Maddah-Ali and Niesen's coded caching scheme result in an achievable memory-storage-communication region, such that the storage size and the communication load are optimal to within a constant multiplicative gap, except for the small memory regime when the number of files is smaller than the number of users.

Index Terms

Cache, Secret Sharing, Placement delivery array, Robust decoding, Scalar linear function retrieval, Security, Private

I. INTRODUCTION

Coded caching is a technique to reduce the peak-time communication load by jointly designing the pre-stored cache contents and delivered communication signals, which was introduced by Maddah-Ali and Niesen (MAN) [1]. The model consists of a single server holding a set of files that connects to multiple cache-aided users through a shared-link. Normally, the system operates at two phases: In the *placement phase*, the users' caches are filled without the knowledge of their future demands; In the *delivery phase*, knowing the users' demands, the server satisfies them by transmitting coded signals to them. For a system with N files and K users, the MAN scheme achieves the optimal load-memory tradeoff among all uncoded placement schemes when N > K [4], and for N < K after removing some redundant transmissions [2]. One important problem in MAN scheme is that, the number of packets each file needs to be partitioned into (called subpacketization) grows exponentially with the number of users K [5]. In [6], Yan et al. proposed an combination object called *Placement Delivery Array (PDA)* to characterize a subclass of coded caching schemes with uncoded placement, which was utilized to design coded caching schemes with low subpacketization schemes. Two constructions of PDA are proposed in [6], which have similar communication load but with significantly smaller subpacketization compared to MAN scheme. Recently, it was shown that allowing the users to demand arbitrary linear combinations of the files does not increase the communication load compared to the case single file retrieval, at least under uncoded placement [3].

During the delivery phase, signals are usually transmitted on public channel, and users need to share their demands, which raises the critical problems of content security and demand privacy in practical systems.

The authors are with the Information Coding & Transmission Key Lab of Sichuan Province, CSNMT Int. Coop. Res. Centre (MoST), Southwest Jiaotong University, Chengdu 611756, China. (email: qifayan@swjtu.edu.cn, xhutang@swjtu.edu.cn, zzc@swjtu.edu.cn)

In [7], the content of the library must be protected against an external wiretapper who obtains the signals transmitted during the delivery phase. Specially, the security keys are stored in a structured way such that each user can decode all the multicast signals it needs to decode. In [8], [9], users' demand privacy are guaranteed by adding virtual users, so that the real users can not distinguish if the demands are from real or virtual users. Another technique to guarantee privacy is privacy key proposed in [10], which allows the users to retrieval arbitrary scalar linear combination of the files with significantly lower subpacketization. The key idea in [10] is that, each user also privately caches some random linear combination of the parts of the files, which was called *privacy keys*. In [11], a *key superposition* scheme was proposed to guarantee both content security against a wiretapper and demand privacy against colluding users simultaneously. The idea is superposing (i.e., sum together) the security keys and privacy keys such that the load-memory tradeoff in this case is the same as in the setup with only content security guarantees. The idea of key superposition was incorporated into the framework of Placement Delivery Array (PDA) [6], with the advantage that low subpacketization schemes can be obtained directly from existing PDA constructions, such as the ones in [6], [12]–[15].

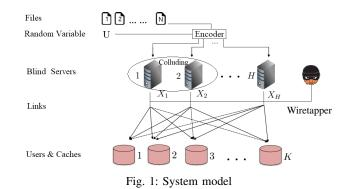
The above progresses are obtained under a basic setup with *a single server and multiple users*. A dual setup that involves *multiple servers and a single user*, where the demand privacy for such networks are known as Private Information Retrieval (PIR) [16], [17]. Coding across the distributed servers with Maximum Distance Separable (MDS) codes are useful, since it saves storage while allowing node failures or erasures, which commonly happen in practical systems [18]. The schemes achieving the optimall communication load with almost optimal sub-packetization are proposed in [19], [20]. For *multiple-server-multiple-user* systems, the techniques from coded caching and PIR were combined in [21], [22] to guarantee server-side privacy. In [23], [24], the technique of key superposition is incoprated into the MDS-coded server system under PDA framework, which guarantees *demand privacy* against both servers and colluding users, *signal security* against an wiretapper, and *robust decoding* against server failures.

In distributed systems, another type of security is *blind server*, where the servers are untrusted and required to be blind to the data. This is important for many scenarios, since the data at servers are typically public accessible. In this paper, in addition to demand privacy, signal security and robust decoding, we impose that the design of the distributed storage at the servers need to guarrantee that the content of the files are blind to any subset of I servers, and the whole files can be recovered from the contents at any I + L servers. We refer the model as *Robust, Secure and Private Scalar Linear Function Retrieval from Blind Servers* (*RSP-LFRB*). Unlike the assumption that the files are stored in the MDS coded form across the servers, the model here allows to flexibly design the contents stored at the servers, and the storage size at each server is identified as a permance measure. Our main contributions for the proposed RSP-LFRB model are:

- 1) We propose a procedure to obtain a RSP-LFRB scheme from a given PDA. The advantage of establishing a PDA framework is that RSP-LFRB schemes with low subpacketizations can be easily obtained from various existing PDA constructions [6], [12]–[15]. The key idea is to incoporate the secret sharing scheme into the PDA framework, and using the key superpositions in a similar way as in the single server system [11]. The memory size at each user, the storage size at the servers, and the communication load is characterized with the PDA parameters.
- 2) Following the proposed procedure, an achievable region of memory-storage-communication¹ triples based on the PDAs that describe the original MAN scheme in [1] (MAN-PDAs) are derived. Moreover, the achievable storage size is optimal within a constant multiplicative gap 2, and the achievable communication load is optimal within a constant multiplicative gap 12, except for the small memory regime when the number of files is smaller than the number of users.

The rest of this paper is organized as follows. Section II gives the formal system model description. Section III reviews the PDA framework and gives an illustrative example. Section IV summarizes our main

¹To distinguish the storage capacity between users and servers, in this paper, we will refer "memory" and "storage" for the user side and server side respectively.



results, where the proof details are deferred to Sections V and VI. Section VII presents some numerical results, and Section VIII concludes the paper.

Notations: In this paper, we use the following conventions:

- Let \mathbb{N}^+ be the set of positive integers. Let \mathbb{F}_q and \mathbb{F}_q^n be the finite field of cardinality q, for some prime power q, and the *n*-dimensional vector space over \mathbb{F}_q , respectively.
- For two integers m, n such that $m \le n$, we use [m:n] to denote the set of the first positive integers $\{m, \ldots, n\}$; [1:n] is also denoted by [n] for short.
- We use X_A to denote the tuple composed of {X_i : i ∈ A} for some integer set A, where the elements are ordered increasingly, e.g., X_[3] = (X₁, X₂, X₃). For variables with two or more indices, e.g., X_{i,j}, we use X_{A,B} to denote the tuple {X_{i,j} : i ∈ A, j ∈ B}, where the elements are listed in lexicographical order, e.g. X_{[3],[2]} = (X_{1,1}, X_{1,2}, X_{2,1}, X_{2,2}, X_{3,1}, X_{3,2}).
- Let $N, I, J \in \mathbb{N}^+$. For a set of N vectors over the finite field \mathbb{F}_q of the same dimension, say, X_1, \ldots, X_N , and a given vector $\mathbf{b} = (b_1, \ldots, b_N)$, we use $X_{\mathbf{b}}$ to denote the linear combination of X_1, \ldots, X_N with coefficient vector \mathbf{b} , i.e., $X_{\mathbf{b}} := \sum_{n=1}^N b_n \cdot X_n$.

If each vector X_n is composed of I sub-vectors of the same dimension, say $X_n = (X_{n,1}, \ldots, X_{n,I})$, we use $X_{\mathbf{b},i}$ to denote linear combination of the vectors $X_{1,i}, \ldots, X_{n,i}$ with coefficient vector \mathbf{b} , i.e., $X_{\mathbf{b},i} := \sum_{n=1}^{N} b_n \cdot X_{n,i}$. Similarly, if each sub-vector $X_{n,i}$ is composed of J sub-sub-vectors of the same dimension, say $X_{n,i} = (X_{n,i,1}, \ldots, X_{n,i,J})$, we use $X_{\mathbf{b},i,j}$ to denote the linear combination of the sub-sub-vectors $X_{1,i,j}, \ldots, X_{N,i,j}$ with coefficient vector \mathbf{b} , i.e., $X_{\mathbf{b},i,j} := \sum_{n=1}^{N} b_n \cdot X_{n,i,j}$.

For any $\mathcal{A} \subseteq [I]$, the notation $X_{\mathbf{b},\mathcal{A}}$ denotes the tuple composed of $\{X_{\mathbf{b},i} : i \in \mathcal{A}\}$, where the elements are ordered increasingly, e.g., $X_{\mathbf{b},[3]} = (X_{\mathbf{b},1}, X_{\mathbf{b},2}, X_{\mathbf{b},3})$. Similarly, for any $\mathcal{A} \subseteq [I], \mathcal{B} \subseteq [J], X_{\mathbf{b},\mathcal{A},\mathcal{B}}$ denotes the tuple composed of $\{X_{\mathbf{b},i,j} : i \in \mathcal{A}, j \in \mathcal{B}\}$, where the elements are listed in lexicographical order, e.g., $X_{\mathbf{b},[3],[2]} = (X_{\mathbf{b},1,1}, X_{\mathbf{b},1,2}, X_{\mathbf{b},2,1}, X_{\mathbf{b},2,2}, X_{\mathbf{b},3,1}, X_{\mathbf{b},3,2})$. If \mathcal{A} or \mathcal{B} is of cardinality one, we will abbreviate $X_{\mathbf{b},[i],\mathcal{B}}$ and $X_{\mathbf{b},\mathcal{A},[j]}$ as $X_{\mathbf{b},i,\mathcal{B}}$ and $X_{\mathbf{b},\mathcal{A},j}$, respectively.

II. SYSTEM MODEL

Let N, K, H, I, L be positive integers satisfying $I + L \leq H$. A (N, K, H, I, L) system, illustrated in Fig. 1, consists of a file library of N files, H servers (denoted by $1, \ldots, H$), and K users (denoted by $1, \ldots, K$), where each server is connected to the K users via a dedicated shared-link. The N files are mutually independent and uniformly distributed over \mathbb{F}_q^B for some prime power q, where B denotes the file length, that is,

$$H(W_1) = \ldots = H(W_N) = B,$$

 $H(W_1, \ldots, W_N) = H(W_1) + \ldots + H(W_N),$

where the entropy function $H(\cdot)$ is calculated with logorithm q.

The system generates the stored content of server h, denoted by Z_h , from the N files and a random variable U from some alphabet \mathcal{U} with an encoding function $\chi_h : \mathbb{F}_q^{NB} \times \mathcal{U} \mapsto \mathbb{F}_q^{\lfloor TB \rfloor}$, i.e.,

$$Z_h = \chi_h(W_{[N]}, U) \in \mathbb{F}_q^{\lfloor TB \rfloor}, \quad \forall h \in [H],$$
(1)

where T is the *storage size* at each server. The storage contents at the servers need to satisfy the following properties:

1) *I-Security:* Any *I* servers should be oblivious to the files $W_{[N]}$:

$$I(W_{[N]}; Z_{\mathcal{I}}) = 0, \quad \forall \mathcal{I} \subseteq [H], |\mathcal{I}| = I.$$
(2a)

2) (I + L)-Robust Recovery: The whole files $W_{[N]}$ can be recovered from any I + L servers:

$$H(W_{[N]}|Z_{\mathcal{J}}) = 0, \quad \forall \mathcal{J} \subseteq [H], |\mathcal{J}| = I + L.$$
(2b)

The system operates in two phases as follows.

Placement Phase: Each user $k \in [K]$ generates some random variable P_k from some finite alphabet \mathcal{P} and cache some content C_k as a function of P_k , U and the file library $W_{[N]}$ using some function $\varphi_k : \mathcal{P} \times \mathcal{U} \times \mathbb{F}_q^{NB} \mapsto \mathbb{F}_q^{\lfloor MB \rfloor}$, i.e.,

$$C_k := \varphi_k(P_k, U, W_{[N]}) \in \mathbb{F}_q^{\lfloor MB \rfloor}, \forall k \in [K],$$

where M is the *memory size* of each user. The encoding functions $\varphi_1, \ldots, \varphi_K$ are known by the servers, but the randomness P_1, \ldots, P_K are kept private by the corresponding users.

Delivery Phase: Each user $k \in [K]$ generates a demand $\mathbf{d}_k = (d_{k,1}, \ldots, d_{k,N})^\top \in \mathbb{F}_q^N$, meaning that it is interested in retrieving the linear combination of the files $W_{\mathbf{d}_k}$. The random variables $\mathbf{d}_1, \ldots, \mathbf{d}_K$, $P_1, \ldots, P_K, W_1, \ldots, W_N, U$ are independent, i.e.,

$$H(\mathbf{d}_{[K]}, W_{[N]}, P_{[K]}, U) = \sum_{k \in [K]} H(\mathbf{d}_k) + \sum_{n \in [N]} H(W_n) + \sum_{k \in [K]} H(P_k) + H(U)$$

User $k \in [K]$ sends a query $Q_{k,h}$ of length $\ell_{k,h}$ to server h for each $h \in [H]$, where the queries $Q_{k,[H]} := (Q_{k,1}, \ldots, Q_{k,H})$ are generated from some query function $\kappa_{k,h} : \mathbb{F}_q^N \times \mathcal{P} \mapsto \mathbb{F}_q^{\ell_{k,h}}$, i.e.,

$$Q_{k,h} := \kappa_{k,h}(\mathbf{d}_k, P_k) \in \mathbb{F}_q^{\ell_{k,h}}, \forall h \in [H],$$
(3)

Upon receiving the queries from all the users, server $h \in [H]$ creates a signal X_h as

$$X_h := \phi_h(Z_h, Q_{[K],h}) \in \mathbb{F}_q^{\lfloor R_h B \rfloor}, \forall h \in [H],$$
(4)

for some encoding function $\phi_h : \mathbb{F}_q^{\lfloor TB \rfloor} \times \mathbb{F}_q^{\sum_{k \in [K]} \ell_{k,h}} \mapsto \mathbb{F}_q^{\lfloor R_h B \rfloor}$. The quantity $R_h, h \in [H]$, is referred to as the *communication load of server h*. The *(total) communication load* of the system is defined as

$$R := \sum_{h \in [H]} R_h.$$

The following conditions must hold for all demands $\mathbf{d}_1, \ldots, \mathbf{d}_K \in \mathbb{F}_q^N$:

1) Robust Decoding: Each user k can retrieval its demanded linear combination of the files $W_{\mathbf{d}_k}$ from any (I + L)-subset of signals and the content in its memory, i.e., for each $k \in [K]$:

$$H(W_{\mathbf{d}_k} \mid X_{\mathcal{A}_k}, \mathbf{d}_k, C_k) = 0, \quad \forall \, \mathcal{A}_k \subseteq [H] : |\mathcal{A}_k| = I + L.$$
(5a)

2) *Signal Security:* A wiretapper, who is not a user and observes all the delivery signals, can not obtain any information about the contents of the library files:

$$I(W_{[N]}; X_{[H]}) = 0. (5b)$$

3) *Demand Privacy:* Any subset of users together with the servers can not jointly learn any information on the demands of the other users, regardless of the file realizations:

$$I(\mathbf{d}_{[K]\setminus\mathcal{S}}; C_{\mathcal{S}}, \mathbf{d}_{\mathcal{S}}, Q_{[K], [H]}, Z_{[H]} \mid W_{[N]}) = 0, \quad \forall \, \mathcal{S} \subseteq [K].$$
(5c)

Definition 1. A Memory-Storage-Communication (MSC) triple $(M, T, R) \in [1, N] \times \mathbb{R}^+ \times \mathbb{R}^+$ is said to be *B*-achievable if, for any $\epsilon > 0$, there exists a scheme satisfying all the conditions in (2) and (5) with memory size less than $M + \epsilon$, storage size less than $T + \epsilon$, and load less than $R + \epsilon$ with file-length *B*. The MSC region of the system is defined as

$$\mathcal{G} = \{ (M, T, R) : (M, T, R) \text{ is achievable.} \}.$$

The main objective of this paper is to characterize the MSC region \mathcal{G} . For simplicity, we call a valid scheme satsify the constraints (2) and (5) a Robust, Secure, Private Scalar Linear Function Retrieval from Blind Servers (RSP-LFRB) scheme. For a given scheme, we are also interested in its subpacketization level, which is defined as the number of packets each file has to be partitioned into in order to implement the scheme. Throughout this paper, we consider the case $N \ge 2$, since demand privacy is impossible for N = 1 (i.e., there is only one possible file to be demanded).

Remark 1 (Privacy & Security Against the Wiretapper). Notice that, by (5c),

$$I(\mathbf{d}_{[K]}; X_{[H]} | W_{[N]}) \le I(\mathbf{d}_{[K]}; X_{[H]}, Q_{[K], [H]}, Z_{[H]} | W_{[N]}) = I(\mathbf{d}_{[K]}; Q_{[K], [H]}, Z_{[H]} | W_{[N]})$$

$$= 0,$$
(6)

where (6) follows from (4). Together with (5b), it holds that

$$I(W_{[N]}, \mathbf{d}_{[K]}; X_{[H]}) = 0$$

that is, the wiretapper having access to $X_{[H]}$ in fact can not obtain any information on both the files and the demands of the users.

Remark 2 (Minimum Memory Size). It was proved in [7] that, in order to guarantee the conditions in (5a) and (5b) simultaneously, the memory size M has to be no less than one. Thus the MSC region is defined for $M \in [1, N]$.

III. PDAS AND A TOY EXAMPLE

We will construct our RSP-LFRB scheme for any given PDA [6], which was introduced to reduce the subpacketization in coded caching in the single server system without any security or privacy constraints. In this section, we first review the definition of PDA, and then give an example to highlight the key ideas in the design of our RSP-LFRB scheme. The general construction will be given in Section V.

A. Placement Delivery Array

Definition 2 (PDA [6]). For given $K, F \in \mathbb{N}^+$ and $Z, S \in \mathbb{N}$, an $F \times K$ array $\mathbf{A} = [a_{j,k}], j \in [F], k \in [K]$, composed of Z specific symbols "*" in each column and some ordinary symbols $1, \ldots, S$, each occurring at least once, is called a (K, F, Z, S) PDA, if, for any two distinct entries $a_{j,k}$ and $a_{j',k'}$, we have $a_{j,k} = a_{j',k'} = s$, for some ordinary symbol $s \in [S]$ only if

- a) $j \neq j', k \neq k'$, i.e., they lie in distinct rows and distinct columns; and
- b) $a_{j,k'} = a_{j',k} = *$, *i.e.*, the corresponding 2×2 sub-array formed by rows j, j' and columns k, k' must be of the following form

$$\left[\begin{array}{cc} s & * \\ * & s \end{array}\right] or \left[\begin{array}{cc} * & s \\ s & * \end{array}\right].$$

It was shown in [6] that, with a given (K, F, Z, S) PDA, there exists an associated coded caching scheme in the single server system without any security or privacy constraint. The parameter K is the number of users, F is the number of packets each file is split into (i.e., subpacketization), Z is the number

of uncoded packets from each file stored at each user, and S is the number of coded multicast signals. In our model, each file will first split into L equal-size subfiles, and those implications will be used on the subfiles.

B. A Toy RSP-LFRB Example from PDAs

We derive here a RSP-LFRB scheme associated to the (K, F, Z, S) = (3, 3, 1, 3) PDA

$$\mathbf{A} = \begin{bmatrix} * & 1 & 2 \\ 1 & * & 3 \\ 2 & 3 & * \end{bmatrix}$$
(7)

for an (N, K, H, I, L) = (4, 3, 4, 1, 2) distributed system.

Let the four files be $W_1, W_2, W_3, W_4 \in \mathbb{F}_q^B$. Firstly, each file $W_n, n \in [4]$ is split into L = 2 equal-size subfiles,

$$W_n = (W_{n,1}, W_{n,2}), (8)$$

and each subfile $W_{n,l}, l \in [2]$ is further split into F = 3 equal-size packets:

$$W_{n,l} = (W_{n,l,1}, W_{n,l,2}, W_{n,l,3}).$$
(9)

Generate NI = 4 uniform and independent random variables $\{J_n : n \in [4]\}$ of the same size with a subfile, and SL = 6 uniform and independent random variables $\{V_{l,s} : l \in [2], s \in [3]\}$ of the same size with a packet. Then construct two groups of polynomials:

$$W_n(x) = W_{n,1} + W_{n,2}x + J_n x^2, \quad \forall n \in [4],$$
(10a)

$$V_s(x) = V_{1,s} + V_{2,s}x, \quad \forall s \in [3].$$
 (10b)

Notice that, in accordance with (9), for each $n \in [3]$, $\widetilde{W}_n(x)$ and J_n can be decomposed into 3 equal-size components, i.e., $\widetilde{W}_n(x) = (\widetilde{W}_{n,1}(x), \widetilde{W}_{n,2}(x), \widetilde{W}_{n,3}(x))$ and $J_n = (J_{n,1}, J_{n,2}, J_{n,3})$, where

$$\widetilde{W}_{n,j}(x) = W_{n,1,j} + W_{n,2,j}x + J_{n,j}x^2, \quad j \in [3].$$
(11)

Let $\alpha_1, \alpha_2, \alpha_3, \alpha_4$ be H = 4 distinct non-zero elements in \mathbb{F}_q . The system operates as follows:

Server Storage Design: Each server $h \in [4]$ stores the evaluations of the polynomials in (10):

$$Z_h = \{\widetilde{W}_n(\alpha_h) : n \in [4]\} \cup \{\widetilde{V}_s(\alpha_h) : s \in [3]\}.$$
(12)

Placement Phase: Each user $k \in [3]$ generates a random vector $\mathbf{p}_k = (p_{k,1}, p_{k,2}, p_{k,3}, p_{k,4})^\top \in \mathbb{F}_q^4$. The cache content of the user k is composed of \mathbf{p}_k and the (un)coded packets in the corresponding column in Table I. The packets $W_{[4],[2],j}$ are associated to the *j*-th row of A in (7) and user k is associated to the

TABLE I: The cached contents of users † according to ${\bf A}$ in (7).

Row	User 1	User 2	User 3
1	$W_{[4],[2],1}$	$W_{\mathbf{p}_{2},[2],1} \oplus V_{[2],1}$	$W_{\mathbf{p}_3,[2],1} \oplus V_{[2],2}$
2	$W_{\mathbf{p}_1,[2],2} \oplus V_{[2],1}$	$W_{[4],[2],2}$	$W_{\mathbf{p}_3,[2],2} \oplus V_{[2],3}$
3	$W_{\mathbf{p}_1,[2],3} \oplus V_{[2],2}$	$W_{\mathbf{p}_2,[2],3} \oplus V_{[2],3}$	$W_{[4],[2],3}$

[†] In addition, each user $k \in [3]$ caches \mathbf{p}_k .

k-th column of **A**. The packets in the *j*-th row of Table I of user *k* are created according to the entry $a_{j,k}$ of **A** in (7): if $a_{j,k} = *$, user *k* caches NL = 8 uncoded packets $W_{[4],[2],j}$, otherwise it caches L = 2 coded packets $W_{\mathbf{p}_k,[2],j} \oplus V_{[2],a_{j,k}}$.

Delivery Phase: Assume that user 1, 2, 3 demands the linear combinations $W_{\mathbf{d}_1}, W_{\mathbf{d}_2}$ and $W_{\mathbf{d}_3}$, respectively, where $\mathbf{d}_1, \mathbf{d}_2, \mathbf{d}_3 \in \mathbb{F}_q^4$. Each user $k \in [3]$ sends $\mathbf{q}_k = \mathbf{p}_k \oplus \mathbf{d}_k$ to all the servers as queries. Upon receiving the query vectors $\mathbf{q}_{[3]}$, each server $h \in [4]$ sends a signal X_h to the users, where X_h is composed of the query vectors $\mathbf{q}_{[3]}$ and S = 3 coded packets associated to the ordinary symbols s = 1, 2, 3 respectively:

$$s = a_{1,2} = a_{2,1} = 1: \quad \widetilde{Y}_1(\alpha_h) = \widetilde{V}_1(\alpha_h) + \widetilde{W}_{\mathbf{q}_1,2}(\alpha_h) + \widetilde{W}_{\mathbf{q}_2,1}(\alpha_h),$$

$$s = a_{1,3} = a_{3,1} = 2: \quad \widetilde{Y}_2(\alpha_h) = \widetilde{V}_2(\alpha_h) + \widetilde{W}_{\mathbf{q}_1,3}(\alpha_h) + \widetilde{W}_{\mathbf{q}_3,1}(\alpha_h),$$

$$s = a_{2,3} = a_{3,2} = 3: \quad \widetilde{Y}_3(\alpha_h) = \widetilde{V}_3(\alpha_h) + \widetilde{W}_{\mathbf{q}_2,3}(\alpha_h) + \widetilde{W}_{\mathbf{q}_3,2}(\alpha_h),$$

where a polynomial $\widetilde{W}_{\mathbf{b},j}(x)$ is defined for each $\mathbf{b} = (b_1, b_2, b_3, b_4) \in \mathbb{F}_q^4$ and $j \in [3]$ as:

$$\widetilde{W}_{\mathbf{b},j}(x) \triangleq b_1 \widetilde{W}_{1,j}(x) + b_2 \widetilde{W}_{2,j}(x) + b_3 \widetilde{W}_{3,j}(x) + b_4 \widetilde{W}_{4,j}(x).$$

Robust Decoding: Let's take s = 1 to show how the users utilize the signals to decode. Consider the polynomial

$$\begin{split} \widetilde{Y}_{1}(x) &= \widetilde{V}_{1}(x) + \widetilde{W}_{\mathbf{q}_{1},2}(x) + \widetilde{W}_{\mathbf{q}_{2},1}(x) \\ &= \widetilde{V}_{1}(x) + \sum_{n=1}^{4} q_{1,n} \widetilde{W}_{n,2}(x) + \sum_{n=1}^{4} q_{2,n} \widetilde{W}_{n,1}(x) \\ &= (V_{1,1} + W_{\mathbf{q}_{1},1,2} + W_{\mathbf{q}_{2},1,1}) + (V_{2,1} + W_{\mathbf{q}_{1},2,2} + W_{\mathbf{q}_{2},2,1})x + (J_{\mathbf{q}_{1},2} + J_{\mathbf{q}_{2},1})x^{2}. \end{split}$$

Notice that, the signal $\widetilde{Y}_1(\alpha_h)$ sent by server *h* is the evaluation of $\widetilde{Y}_1(x)$, which is a polynomial of degree 2, thus each user can obtain $\widetilde{Y}_1(x)$ by interpolation with any 3 signals, and thus decode the coefficients. Table II lists all the coefficients that a user can decode from the signals of any 3 servers.

TABLE II: The signals a user can decode from the signals of any 3 servers[†] according to A.

s	Subfiles 1	Subfiles 2	Noises
1	$V_{1,1} + W_{\mathbf{q}_1,1,2} + W_{\mathbf{q}_2,1,1}$	$V_{2,1} + W_{\mathbf{q}_1,2,2} + W_{\mathbf{q}_2,2,1}$	$J_{\mathbf{q}_{1},2} + J_{\mathbf{q}_{2},1}$
2	$V_{1,2} + W_{\mathbf{q}_1,1,3} + W_{\mathbf{q}_3,1,1}$	$V_{2,2} + W_{\mathbf{q}_1,2,3} + W_{\mathbf{q}_3,2,1}$	$J_{\mathbf{q}_1,3} + J_{\mathbf{q}_3,1}$
		$V_{2,3} + W_{\mathbf{q}_2,2,3} + W_{\mathbf{q}_3,2,2}$	

[†] In addition, each server $h \in [4]$ transmits the query vectors $\mathbf{q}_{[3]}$.

Upon obtaining the signals in Table II, each user $k \in [3]$ can proceed with the decoding process for each subfile $l \in [2]$ as in [10]. For example, for subfile 1, as $a_{1,2} = a_{2,1} = 1$, user 1 can decode $W_{d_1,1,2}$ and user 2 can decode $W_{d_2,1,1}$ from the signal $V_{1,1} + W_{q_1,1,2} + W_{q_2,1,1}$, since

• user 1 has cached the superposition key $W_{\mathbf{p}_1,1,2} + V_{1,1}$ and can compute $W_{\mathbf{q}_2,1,1}$ from its cached subfiles $W_{[4],1,1}$ and the query vector \mathbf{q}_2 , and thus

$$(V_{1,1} + W_{\mathbf{q}_1,1,2} + W_{\mathbf{q}_2,1,1}) - (W_{\mathbf{p}_1,1,2} + V_{1,1}) - W_{\mathbf{q}_2,1,1}$$

= $W_{\mathbf{q}_1,1,2} - W_{\mathbf{p}_1,1,2}$
= $W_{\mathbf{d}_1,1,2}$,

where the last step follows from $q_1 = p_1 + d_1$;

• user 2 has cached the superposition key $W_{\mathbf{p}_2,1,1} + V_{1,1}$ and can compute $W_{\mathbf{q}_1,1,2}$ from its cached subfiles $W_{[4],1,2}$ and the query vector \mathbf{q}_1 , and thus

$$(V_{1,1} + W_{\mathbf{q}_1,1,2} + W_{\mathbf{q}_2,1,1}) - (W_{\mathbf{p}_2,1,1} + V_{1,1})W_{\mathbf{q}_1,1,2}$$

= $W_{\mathbf{q}_2,1,1} - W_{\mathbf{p}_2,1,1}$
= $W_{\mathbf{d}_2,1,1},$ (13)

where the last step follows from $\mathbf{q}_2 = \mathbf{p}_2 + \mathbf{d}_2$.

One can verify that each user $k \in [3]$ can decode all the remaining packets $W_{\mathbf{d}_k,[2],[3]\setminus\{k\}}$ from its stored contents, the signals in Table II and the query vectors $\mathbf{q}_{[3]}$.

Security and Privacy Conditions: In addition to the robust decoding, the other conditions in (2) and (5) are also guaranteed: In fact, the secret sharing techique [25] to encode files with polynomials in (10a) guarantees the *I*-Security, and (I + L)-Robust Recovery; Signal Security and Demand Privacy are guaranteed since each signal or demand is accompanied by a key of random and uniformly distributed vector.

Performance: Recall that each packet is of length $\frac{B}{6}$. Each user caches 12 packets and 1 vector in \mathbb{F}_q^4 , whose length does not scale with B. Thus the needed memory is $M = 12 \times \frac{1}{6} = 2$ files. Each server stores N = 4 subfiles, each of length $\frac{B}{2}$, and 3 coded packets, each of length $\frac{B}{6}$, thus the storage size is $T = 4 \times \frac{1}{2} + 3 \times \frac{1}{6} = \frac{5}{2}$. Each of the 4 servers transmits 3 packets and 3 vectors in \mathbb{F}_q^4 , thus the achieved load is $R = 4 \times 3 \times \frac{1}{6} = 2$ files. Hence, the scheme achieves the memory-storage-load triple $(M, R) = (2, \frac{5}{2}, 2)$. Since each file is split into 6 equal-size packets, the subpacketization level is LF = 6.

IV. MAIN RESULTS

A. PDA based RSP-LFRB Schemes

With any given PDA, we will construct an associated RSP-LFRB scheme. We will prove the following theorem by presenting and analyzing the construction in Section V.

Theorem 1. For any (N, K, H, I, L) system and a given (K, F, Z, S) PDA A, there exists an associated RSP-LFRB scheme that achieves the MSC triple

$$\left(M_{\mathbf{A}}, T_{\mathbf{A}}, R_{\mathbf{A}}\right) = \left(1 + \frac{Z}{F}(N-1), \frac{1}{L}\left(N + \frac{S}{F}\right), \frac{HS}{LF}\right).$$
(14)

with subpacketization LF.

Remark 3 (Comparison with MDS Coded Server Systems). A previous work in [24] has extended the key superposition scheme in [11] to MDS coded servers. Unlike the previous work, which assumes that the files are stored at the servers in the form of MDS code, the design of the storage at the servers is a part of the RSP-LFRB scheme, and we also take the storage size at each server into account as a cost measure. Moreover, this work further inserts an additional constraint that any I servers are blind to the file library. This is achieved by inserting random variables in the coded subfiles with secret sharing technique [25]. It can be observed that, when I = 0, the strategy degrades to the setup in [24], where the MDS generator matrix is given by

$$G = \begin{bmatrix} 1 & 1 & \dots & 1 \\ \alpha_1 & \alpha_2 & \dots & \alpha_H \\ \vdots & \vdots & \ddots & \vdots \\ \alpha_1^{L-1} & \alpha_2^{L-1} & \dots & \alpha_H^{L-1} \end{bmatrix}.$$
 (15)

The proposed scheme indicates that the techniques of coded caching, key superpositions can be integrated with the secret sharing to provide robustness and protections for data security and demand privacy.

The advantage of establishing a PDA framework is that, all the existing PDAs can be used to derive the RSP-LFRB scheme. As the subpacketization of the PDA based RSP-LFRB scheme is LF, which is proportional to F, PDAs with small number of rows result low subpacketization schemes. Among all PDA constructions, the MAN-PDAs that describe the Maddah-Ali and Niesen's coded caching scheme [1] is of very important, which we will mainly discuss in the following.

B. Optimality of MAN-PDA based RSP-LFRB Schemes

For any integer $t \in [0:K]$, define the set

$$\Omega_t \triangleq \{ \mathcal{T} \subseteq [K] : |\mathcal{T}| = t \}.$$
(16)

It was proved in [6] that the following construction is a $(K, \binom{K}{t}, \binom{K-1}{t-1}, \binom{K}{t+1})$ PDA, which describes the MAN scheme in [1] and will be referred to as MAN-PDA in the following.

Definition 3 (MAN-PDA). Fix any integer $t \in [0:K]$, denote the set $\Omega_t = \{\mathcal{T}_j : j \in [\binom{K}{t}]\}$. Also, choose an arbitrary bijective function κ_{t+1} from Ω_{t+1} to the set $[\binom{K}{t+1}]$. Then, define the array $\mathbf{A}_t = [a_{j,k}]$ as

$$a_{j,k} \triangleq \begin{cases} *, & \text{if } k \in \mathcal{T}_j \\ \kappa_{t+1}(\{k\} \cup \mathcal{T}_j), & \text{if } k \notin \mathcal{T}_j \end{cases}$$
(17)

Example 1 (A MAN-PDA). Consider K = 4, t = 2, let $\mathcal{T}_1 = \{1, 2\}, \mathcal{T}_2 = \{1, 3\}, \mathcal{T}_3 = \{1, 4\}, \mathcal{T}_4 = \{2, 3\}, \mathcal{T}_5 = \{2, 4\}$ and $\mathcal{T}_6 = \{3, 4\}$. Let κ_3 be the lexicographic order of a subset of size 3 in Ω_3 , e.g., $\kappa_3(\{1, 2, 3\}) = 1, \kappa_3(\{1, 2, 4\}) = 2$ and $\kappa_3(\{1, 3, 4\}) = 3$ and $\kappa_3(\{2, 3, 4\}) = 4$. The corresponding (4, 6, 3, 4) PDA is given by

$$\mathbf{A}_2 = \begin{bmatrix} * & * & 1 & 2 \\ * & 1 & * & 3 \\ * & 2 & 3 & * \\ 1 & * & * & 4 \\ 2 & * & 4 & * \\ 3 & 4 & * & * \end{bmatrix}.$$

The following theorem summarizes the performance of MAN-PDA and its optimality.

Theorem 2. Let (M, T(M), R(M)) be the curve formed by connecting the points

$$(M_t, T_t, R_t) = \left(1 + \frac{t(N-1)}{K}, \frac{1}{L}\left(N + \frac{K-t}{t+1}\right), \frac{H(K-t)}{L(t+1)}\right), \quad t \in [0:K]$$
(18)

sequentially, then the region

$$\{(M, T, R) : T \ge T(M), R \ge R(M)\}$$
(19)

is achievable in an (N, K, H, I, L) RSPB-LFR system, where the point (M_t, T_t, R_t) can be achieved with subpacketization $L\binom{K}{t}$. Moreover, the optimal storage size $T^*(M)$ and load $R^*(M)$ satisfies

$$\frac{T(M)}{T^*(M)} \le 2, \quad \frac{R(M)}{R^*(M)} \le 12,$$
(20)

if $K \leq N$ or $K > N, M \geq 2$.

As illustrated in Fig. 2, the curve (M, T(M), R(M)) is composed of K line segments. Then the boundary is formed by the above surfaces starting from the curve and parallel to the T- and R-axes. Obviously, the curve $(M, T(M), R(M)), M \in [1, N]$ forms the all Pareto-optimal points of the set, thus, we only need to verify the achievability of the curve. We only need to prove the achievability of the curve (M, T(M), R(M)). In fact, the achievability of the point (M_t, T_t, R_t) directly follows from Theorem 1 and the fact that \mathbf{A}_t in Definition 3 is a $(K, {K \choose t}, {K-1 \choose t-1}, {K \choose t+1})$ MAN-PDA [6]. Moreover, for general $M \in [1, N]$, M lies in $[M_{t-1}, M_t]$ for some $t \in [K]$, the point (M, T(M), R(M)) can be achievability of the region (19) follows directly Theorem 1 and the construction of MAN-PDA. The optimality in proved by deriving a lower bound for the T(M) and R(M) respectively, where the details are presented in Section VI.

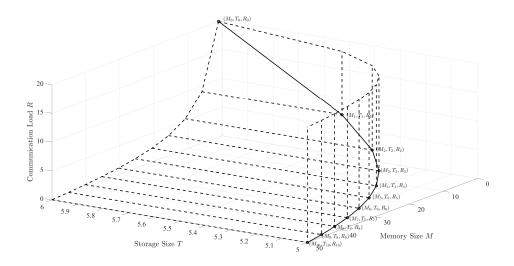


Fig. 2: Achievable MSC Region, $N = 50, K = 10, H = 20, L = 10, I \le 10$

Notice that, the storage size

$$T(M) = \frac{N}{L} + \frac{1}{H}R(M).$$
(21)

In fact, from scheme description in Section V, $\frac{N}{L}$ is the storage size used to store the encoded version of the files, while $\frac{1}{H}R(M)$ is the size of the encoded version of security keys used to protect the signal from the wiretapper, which is the same with the signal size transmitted by each server.

Notice that the achievable region does not depend on the parameter I. This is because that the communication load is reflects the load over all servers. From the user's view, the load to each user needs to be larger than $(1 + \frac{I}{L})(1 - \frac{t}{K})$ (Remark 5 in Section V-B). Thus, although the parameter I does not influence the total communication load transmitted by the servers (as long as $I + L \le H$), it increases the amount of signals that each user need to decode. We will present some numerical results to illustrate the influence of the parameters I and L in Section VII-B.

Remark 4 (On Unbounded Regime). In the regime $K > N, 1 \le M < 2$, the gap is unbounded. The main problem in small memory regime for the single server model when K > N is that, if security keys are used [7], [11], for the point M = 1 the best know achievable communication load is K, while the best known converse is N. Thus, it seems that the larger communication load when K > N is mainly caused by the security condition; closing the gap in small memory regime when K > N is an open problem in the single server system with signal security constraint constraint setup [7], [11], and scalar linear function retrieval from MDS coded servers with signal security constraint setups [24].

V. PDA BASED RSPB-LFR SCHEME

In this section, we prove Theorem 1 by deriving a RSP-LFRB scheme for an (N, K, H, I, L) system from any given (K, F, Z, S) PDA $\mathbf{A} = [a_{j,k}]_{F \times K}$.

A. PDA Based Scheme

Based on A, each file W_n is partitioned into LF equal-size packets as follows:

• Each file W_n is first patitioned into L subfiles

$$W_n = (W_{n,1}, \dots, W_{n,L}), \quad \forall n \in [N],$$

$$(22)$$

where $W_{n,l} \in \mathbb{F}_q^{\frac{B}{L}}$ is the *l*-th subfile of W_n for all $l \in [L]$.

• Each subfile $W_{n,l}$ is further partitioned into F packets

$$W_{n,l} = (W_{n,l,1}, \dots, W_{n,l,F}), \quad \forall n \in [N], l \in [L],$$
(23)

where $W_{n,l,j} \in \mathbb{F}_q^{\frac{B}{LF}}$ is the *j*-th packet of the subfile $W_{n,l}$ for all $j \in [F]$.

The system generates NI random subfiles, denoted by $J_{1,1}, J_{1,2}, \ldots, J_{N,I}$, and LS random packets, denoted by $V_{1,1}, V_{1,2}, \ldots, V_{L,S}$, where the random subfiles $J_{n,i}$ are uniformally distributed over $\mathbb{F}_q^{\frac{B}{L}}$, and the random packets $V_{l,s}$ are uniformally distributed over $\mathbb{F}_q^{\frac{B}{LF}}$. That is, the random variable U is generated as

$$U = (J_{1,1}, \dots, J_{N,I}, V_{1,1}, \dots, V_{L,S}) \sim \text{Unif}\left\{\mathbb{F}_q^{\frac{B(NIF+S)}{LF}}\right\}.$$
(24)

Similar to (23), $J_{n,i}$ is partitioned into F equal-size random packets:

$$J_{n,i} = (J_{n,i,1}, \dots, J_{n,i,F}), \quad \forall n \in [N], i \in [I],$$
(25)

where $J_{n,i,j} \in \mathbb{F}_q^{\frac{B}{L}}$ is the *j*-th packet of the random subfile $J_{n,i}$. Define two set of polynomials

$$\widetilde{W}_{n}(x) = \sum_{l=1}^{L} W_{n,l} x^{l-1} + \sum_{i=1}^{I} J_{n,i} x^{L+i-1}, \quad \forall n \in [N],$$
(26)

$$\widetilde{V}_s(x) = \sum_{l=1}^L V_{l,s} x^{l-1}, \quad \forall s \in [S].$$
(27)

In accordance to the partitions in (23) and (25), each of the polynomials in (26) can be decomposed into F components, i.e.,

$$\widetilde{W}_n(x) = \left(\widetilde{W}_{n,1}(x), \dots, \widetilde{W}_{n,F}(x)\right), \ \forall n \in [N]$$
(28)

where

$$\widetilde{W}_{n,j}(x) = \sum_{l=1}^{L} W_{n,l,j} x^{l-1} + \sum_{i=1}^{I} J_{n,i,j} x^{L+i-1}, \quad \forall j \in [F].$$
(29)

In the following, for a given $\mathbf{b} = (b_1, \ldots, b_N) \in \mathbb{F}_q^N$, we denote the linear combinations of $\{\widetilde{W}_n(x) : n \in \mathbb{F}_q^N\}$ [N] and $\{\widetilde{W}_{n,j}(x) : n \in [N]\}$ with coefficient vector **b** by

$$\widetilde{W}_{\mathbf{b}}(x) := \sum_{n \in [N]} b_n \cdot \widetilde{W}_n(x), \tag{30}$$

$$\widetilde{W}_{\mathbf{b},j}(x) := \sum_{n \in [N]} b_n \cdot \widetilde{W}_{n,j}(x), \quad \forall j \in [F],$$
(31)

Notice that, by (28), $\widetilde{W}_{\mathbf{b}}(x)$ is composed of F components, i.e., $\widetilde{W}_{\mathbf{b}}(x) = (\widetilde{W}_{\mathbf{b},1}(x), \widetilde{W}_{\mathbf{b},2}, \dots, \widetilde{W}_{\mathbf{b},F})$. Server Storage Design: Let $\alpha_1, \dots, \alpha_H$ be H distinct nonzero elements in \mathbb{F}_q . For each $h \in [H]$, the

system evaluates the values of the polynomials $\widetilde{W}_n(x)$ and $\widetilde{V}_s(x)$ at α_h , and stores them at server h, that is,

$$Z_h = \left\{ \widetilde{W}_n(\alpha_h) : n \in [N] \right\} \cup \left\{ \widetilde{V}_s(\alpha_h) : s \in [S] \right\}.$$
(32)

Notice that, by (28), each coded subfile $\widetilde{W}_n(\alpha_h)$ is composed of F equal-size packets, which are the evaluations of the polynomials in (29) at α_h :

$$\widetilde{W}_{n}(\alpha_{h}) = \left\{ \widetilde{W}_{n,1}(\alpha_{h}), ..., \widetilde{W}_{n,F}(\alpha_{h}) \right\}, \quad \forall n \in [N].$$
(33)

Placement Phase: Each user $k \in [K]$ locally generates a random vector \mathbf{p}_k uniformaly over \mathbb{F}_q^N , and constructs its local cache C_k as

$$C_k = \{\mathbf{p}_k\} \tag{34a}$$

$$\cup \{ W_{n,l,j} : n \in [N], l \in [L], j \in [F], a_{j,k} = * \}$$
(34b)

$$\cup \{ W_{\mathbf{p}_{k},l,j} + V_{l,a_{j,k}} : l \in [L], j \in [F], a_{j,k} \neq * \}.$$
(34c)

Delivery Phase: Assume that user $k \in [K]$ demands $W_{\mathbf{d}_k}$, for some $\mathbf{d}_k \in \mathbb{F}_q^N$. Then user $k \in [K]$ sends query $\mathbf{q}_k = \mathbf{d}_k + \mathbf{p}_k$ to all the servers, i.e., the queries $Q_{k,[H]}$ are constructed as

$$Q_{k,h} = \mathbf{q}_k = \mathbf{d}_k + \mathbf{p}_k, \quad \forall h \in [H].$$
(35)

Upon receiving the queries $Q_{[K],h} = \mathbf{q}_{[K]}$, each server $h \in [H]$ constructs S coded signals, one for each $s \in [S]$:

$$\widetilde{Y}_{s}(\alpha_{h}) := \widetilde{V}_{s}(\alpha_{h}) + \sum_{\substack{(u,v) \in [F] \times [K] \\ a_{u,v} = s}} \widetilde{W}_{\mathbf{q}_{v},u}(\alpha_{h}).$$
(36)

Then each server $h \in [H]$ sends the signal

$$X_h = \left(\mathbf{q}_{[K]}, \widetilde{Y}_{h,[S]}(\alpha_h)\right) \tag{37}$$

to the users.

B. Constraint Condition Verifications

In this subsection, we prove that, the constraints in (2) and (5) are satisfied in the PDA based RSPB-LFR scheme.

I-Security: Notice that, by the secret-sharing arguments [25], for any $\mathcal{I} \subseteq [H]$ such that $|\mathcal{I}| \leq I$,

$$I(W_{[N]}; \{\widetilde{W}_{[N]}(\alpha_h) : h \in \mathcal{I}\}) = 0.$$
(38)

Therefore,

$$I(W_{[N]}; Z_{\mathcal{I}})$$

$$= I(W_{[N]}; \{\widetilde{W}_{[N]}(\alpha_h)\}_{h \in \mathcal{I}}, \{V_{[S]}(\alpha_h)\}_{h \in \mathcal{I}})$$

$$= I(W_{[N]}; \{\widetilde{W}_{[N]}(\alpha_h)\}_{h \in \mathcal{I}}) + I(W_{[N]}; \{V_{[S]}(\alpha_h)\}_{h \in \mathcal{I}}|\{\widetilde{W}_{[N]}(\alpha_h)\}_{h \in \mathcal{I}})$$

$$= 0,$$

where the last equality follows from (38) and the fact that the random variables $V_{[L],[S]}$ are generated independently and uniformly over $\mathbb{F}_q^{\frac{B}{LF}}$, and independent of $W_{[N]}$ and $\{\widetilde{W}_{[N]}(\alpha_h)\}_{h\in\mathcal{I}}$, so that the random variables $\{V_{[S]}(\alpha_h)\}_{h\in\mathcal{I}}$ are distributed independently and uniformly over $\mathbb{F}_q^{\frac{B}{LF}}$ and independent of $\{W_{[N]}, \{\widetilde{W}_{[N]}(\alpha_h)\}_{h\in\mathcal{I}}\}$.

(I + L)-Recovery: Notice that, each polynomial $\widetilde{W}_n(x)$ is of degree I + L - 1. As a result, with values at any I + L distinct points, the polynomial can be recovered by interpolation. Then by (32), the (I + L)-Recovery condition is straightforward.

Robust Decoding: We need to show that for each user $k \in [K]$, with any $\mathcal{J} \subseteq [H]$ such that $|\mathcal{J}| = I + L$, with the signals $\{X_h\}_{h \in \mathcal{J}}$ and the cache content C_k , user k can decode its demanded scalar linear function $W_{\mathbf{d}_k}$, i.e., all the packets $W_{\mathbf{d}_k,[L],[F]}$.

For each $i \in [F]$ such that $a_{i,k} = *$, by (34b), user $k \in [K]$ has stored all the packets $W_{[N],[L],i}$, thus it can directly compute the packets $W_{\mathbf{d}_k,l,i}$ for each $l \in [L]$.

Now, consider any $i \in [F]$ such that $a_{i,k} \neq *$. Fixed a subset $\mathcal{J} \subseteq [H]$ such that $|\mathcal{J}| = I + L$. Let $s \triangleq a_{i,k}$, consider the polynomial

$$\begin{split} \widetilde{Y}_{s}(x) &= \widetilde{V}_{s}(x) + \sum_{\substack{(u,v) \in [F] \times [K] \\ a_{u,v} = s}} \widetilde{W}_{\mathbf{q}_{v,u}}(x) \\ &= \sum_{l=1}^{L} V_{l,s} x^{l-1} + \sum_{\substack{(u,v) \in [F] \times [K] \\ a_{u,v} = s}} \sum_{n=1}^{N} q_{v,n} \cdot \widetilde{W}_{n,u}(x) \\ &= \sum_{l=1}^{L} V_{l,s} x^{l-1} + \sum_{\substack{(u,v) \in [F] \times [K] \\ a_{u,v} = s}} \sum_{n=1}^{N} q_{v,n} \cdot \left[\sum_{l=1}^{L} W_{n,l,u} x^{l-1} + \sum_{i=1}^{I} J_{n,i,u} x^{L+i-1} \right] \\ &= \sum_{l=1}^{L} \left(V_{l,s} + \sum_{\substack{(u,v) \in [F] \times [K] \\ a_{u,v} = s}} W_{\mathbf{q}_{v},l,u} \right) x^{l-1} + \sum_{i=1}^{I} \left(\sum_{\substack{(u,v) \in [F] \times [K] \\ a_{u,v} = s}} J_{\mathbf{q}_{v,i,u}} \right) x^{L+i-1} \\ &= \sum_{l=1}^{L} Y_{l,s} x^{l-1} + \sum_{i=1}^{I} \widetilde{J}_{i,s} x^{L+i-1}, \end{split}$$
(39)

where $Y_{l,s}$ and $\widetilde{J}_{i,s}$ are defined as

$$Y_{l,s} \triangleq V_{l,s} + \sum_{\substack{(u,v) \in [F] \times [K] \\ a_{u,v} = s}} W_{\mathbf{q}_v,l,u}, \quad \forall \, l \in [L]$$
(41a)

$$\widetilde{J}_{i,s} \triangleq \sum_{\substack{(u,v) \in [F] \times [K] \\ a_{u,v} = s}} J_{\mathbf{q}_{v},i,u}, \quad \forall i \in [I].$$
(41b)

Notice that, the signal $\widetilde{Y}_s(\alpha_h)$ sent by server h is the value of $\widetilde{Y}_s(x)$ evaluated at the point α_h . As $\widetilde{Y}_s(x)$ is a polynomial of degree I + L - 1, user k can decode the coefficients in (41) by interpolation with signals from any I + L servers. Moreover, since $a_{i,k} = s$, for each $l \in [L]$, the signal $Y_{l,s}$ in (41a) can be written as

$$Y_{l,s} = V_{l,s} + W_{\mathbf{q}_{k},l,i} + \sum_{\substack{(u,v) \in [F] \times [K] \\ a_{u,v} = s, (u,v) \neq (i,k)}} W_{\mathbf{q}_{v},l,u}$$
(42a)
$$= W_{\mathbf{d}_{k},l,i} + (V_{l,a_{i,k}} + W_{\mathbf{p}_{k},l,i}) + \sum_{\substack{(u,v) \in [F] \times [K] \\ a_{u,v} = s = a_{i,k}, (u,v) \neq (i,k)}} W_{\mathbf{q}_{v},l,u},$$
(42b)

where (42b) follows from $\mathbf{q}_k = \mathbf{p}_k + \mathbf{d}_k$. Therefore, user $k \in [K]$ can decode $W_{\mathbf{d}_k,l,i}$ from the the signal $Y_{l,s}$ by canceling the remaining terms since

- 1) the coded packet $V_{l,a_{i,k}} + W_{\mathbf{p}_k,l,i}$ is cached by user k by (34c);
- 2) for each $(u, v) \in [F] \times [K]$ such that $a_{u,v} = s$ and $(u, v) \neq (i, k)$, since $a_{i,k} = a_{u,v} = s$, by the definition of PDA, $i \neq u, v \neq k$ and $a_{i,v} = a_{u,k} = *$. Thus, user $k \in [K]$ stores all the packets

 $W_{[N],[L],u}$. Hence, user k can compute $W_{\mathbf{q}_v,l,u}$ for each $l \in [L]$.

Remark 5 (Communication Load to Each User). From the decoding process, each user can decode L packets from I + L coded packets. Since each user need to decode L(F - Z) packets in total, each user need to collect (I + L)(F - Z) coded packets in total. Thus, the communication load to each user is $\frac{(I+L)(F-Z)}{LF} = (1 + \frac{I}{L})(1 - \frac{Z}{F}).$

Signal Security: We have

$$I(W_{[N]}; X_{[H]}) = I(W_{[N]}; \mathbf{q}_{[K]}, \{\widetilde{Y}_{h,[S]}(\alpha_h)\}_{h\in[H]}) \leq I(W_{[N]}; \mathbf{q}_{[K]}, Y_{[L],[S]}, J_{[N],[I]}, \{\widetilde{Y}_{h,[S]}(\alpha_h)\}_{h\in[H]}) = I(W_{[N]}; \mathbf{q}_{[K]}, Y_{[L],[S]}, J_{[N],[I]})$$

$$= I(W_{[N]}; \mathbf{q}_{[K]}, J_{[N],[I]}) + I(W_{[N]}; Y_{[L],[S]}|\mathbf{q}_{[K]}, J_{[N],[I]})$$

$$= 0,$$
(43b)

where (43a) holds because $\{\widetilde{Y}_{h,[S]}(\alpha_h)\}_{h\in[H]}$ can be evaluated from $\mathbf{q}_{[K]}, Y_{[L],[S]}, J_{[N],[I]}$; and (43b) follows since the variables $Y_{[L],[S]}$ are of form (42a), where the variables $V_{[L],[S]}$ are independently and uniformly distributed over $\mathbb{F}_q^{\frac{B}{LF}}$.

Demand Privacy: Notice that, for any $S \subseteq [K]$,

$$I(\mathbf{d}_{[K]\setminus\mathcal{S}}; C_{\mathcal{S}}, \mathbf{d}_{\mathcal{S}}, Q_{[K], [H]}, Z_{[H]} \mid W_{[N]})$$

$$= I(\mathbf{d}_{[K]\setminus\mathcal{S}}; C_{\mathcal{S}}, \mathbf{d}_{\mathcal{S}}, \mathbf{q}_{[K]}, Z_{[H]} \mid W_{[N]})$$
(44a)

$$= I(\mathbf{d}_{[K]\backslash\mathcal{S}}; C_{\mathcal{S}}, \mathbf{d}_{\mathcal{S}}, \mathbf{q}_{\mathcal{S}}, Z_{[H]} | W_{[N]}) + I(\mathbf{d}_{[K]\backslash\mathcal{S}}; \mathbf{q}_{[K]\backslash\mathcal{S}} | C_{\mathcal{S}}, \mathbf{d}_{\mathcal{S}}, \mathbf{q}_{\mathcal{S}}, Z_{[H]}, W_{[N]})$$
(44b)
= 0, (44c)

where (44a) follows from (35); and (44c) follows since the demands
$$\mathbf{d}_{[K]\setminus S}$$
 are independent of the random variables $C_{\mathcal{S}}, \mathbf{d}_{\mathcal{S}}, \mathbf{q}_{[K]}, Z_{[H]}, W_{[N]}$, and $\mathbf{q}_k = \mathbf{p}_k + \mathbf{d}_k$ for each $k \in [K]\setminus \mathcal{S}$ where the random variables $\mathbf{p}_{[K]\setminus S}$ are independently and uniformly distributed over \mathbb{F}_q^N .

C. Performance

By (22) and (23), each file is split into LF equal-size packets, each of length $\frac{B}{LF}$ symbols, thus the subpacketization is LF. Denote the achieved memory-storage-load triple by (M_A, T_A, R_A) ., then

Memory Size: For each user $k \in [K]$, by the cached content in (34), for each $i \in [F]$ such that $a_{i,k} = *$, there are LN associated packets cached by the user, one from each file (see (34b)). For each $i \in [F]$ such that $a_{i,k} \neq *$, there are L associated coded packet cached at the user (see (34c)). In addition, the \mathbf{p}_k in (34a) can be stored with N symbols. Recall that, each column of a (K, F, Z, S) PDA has Z "*"s and F - Z ordinary symbols, thus, the achieved memory size is

$$M_{\mathbf{A}} = \inf_{B \in \mathbb{N}^+} \frac{1}{B} \Big((Z \cdot LN + (F - Z) \cdot L) \frac{B}{LF} + N \Big)$$
$$= \frac{F + Z \ (N - 1)}{F}.$$

Storage Size: By (32), since each coded subfile $\widetilde{W}_n(\alpha_h)$ is of $\frac{B}{L}$ symbols, and each $\widetilde{V}_s(\alpha_h)$ is of $\frac{B}{LF}$ symbols, the storage size is

$$T_{\mathbf{A}} = \frac{1}{B} \left(\frac{B}{L} \cdot N + \frac{B}{LF} \cdot S \right) = \frac{N}{L} + \frac{S}{LF}.$$
(45)

Communication Load: By (37), each server $h \in [H]$ sends S coded packets $Y_{h,[S]}$, each of $\frac{B}{LF}$ symbols, and the coefficient vectors $\mathbf{q}_{[K]}$ can be sent in KN symbols, thus the achieved load is

$$R_{\mathbf{A}} = \inf_{B \in \mathbb{N}^+} \frac{1}{B} \left(H \cdot S \cdot \frac{B}{LF} + H \cdot KN \right) = \frac{HS}{LF}.$$

VI. OPTIMALITY OF MAN-PDA BASED RSP-LFRB SCHEME

In the following subsections, we separately derive the lower bounds in (20). Let r(M) be the lower convex envelope of the following points:

$$\left\{ \left(1 + \frac{t(N-1)}{K}, \frac{K-t}{t+1}\right) : t = 0, 1, \dots, K \right\}.$$
(46)

Notice that, r(M) is the achievable communication load with memory size M for the key superposition scheme under signal security and demand privacy in the single server setup in [11]. Moreover, r(M) has the following relationship with T(M) and R(M):

$$T(M) = \frac{1}{L} \left(N + r(M) \right), \quad R(M) = \frac{H}{L} \cdot r(M).$$
(47)

We will use the following upper bound for r(M), which was proved in [11, Lemma 4]:

$$r(M) \le \frac{N-M}{M-1}, \quad \forall M \in (1,N].$$

$$\tag{48}$$

In the following, we prove the bounds in (20) by deriving a lower bound for $T^*(M)$ and $R^*(M)$ respectively.

A. Upper bound for $\frac{T(M)}{T^*(M)}$

For any $M \in [1, N]$, the optimal storage size

$$T^*(M) \ge \frac{N}{L}.\tag{49}$$

In fact,

$$NB = H(W_{[N]})$$

= $I(W_{[N]}; Z_{[I+L]}) + H(W_{[N]}|Z_{[I+L]})$
= $I(W_{[N]}; Z_{[I+L]})$ (50a)

$$= I(W_{[N]}; Z_{[I]}) + I(W_{[N]}; Z_{[I+1:I+L]} | Z_{[I]})$$

= $I(W_{I}, Y, Z_{I}, Y, Z_{I}, Y, Z_{I})$ (50b)

$$= I(W_{[N]}; Z_{[I+1:I+L]}|Z_{[I]})$$
(50b)

$$\leq H(Z_{[I+1:I+L]}|Z_{[I]})$$

$$\leq LT^*(M)B,$$
(50c)

where (50a) and (50b) follows from the constraints (2a) and (2b), respectively. Therefore,

1) for any K and $M \ge 2$,

$$\frac{T(M)}{T^{*}(M)} \leq \frac{\frac{1}{L}(N+r(M))}{\frac{N}{L}}$$
(51a)
$$= 1 + \frac{1}{N} \cdot r(M)$$

$$= 1 + \frac{1}{N} \cdot \frac{N-M}{M-1}$$
(51b)

$$\leq 1 + \frac{N-2}{N}$$
(51c)
$$\leq 2,$$

where (51a) and (51b) follows from(49) and (48), respectively, and (51c) follows from the fact $M \ge 2$.

2) for $K \leq N$, since r(M) is upper bounded by K,

$$\frac{T(M)}{T^*(M)} \le \frac{(N+K)/L}{N/L}$$

$$= 1 + \frac{K}{N}$$

$$\le 2.$$
(52)

B. Upper bound for $\frac{R(M)}{R^*(M)}$

We first derive a lower bound for $R^*(M)$ in Lemma 1.

Lemma 1. For any $M \in [1, N]$, the optimal load $R^*(M)$ has the following lower bound:

$$R^*(M) \ge \max_{u \in [\min\{\lfloor \frac{N}{2} \rfloor, K\}]} \frac{H}{L} \cdot \frac{u(N-u+1-uM)}{N}.$$
(54)

Proof: Consider the case where each user demands a file, and denote D_k the index of the file demanded by user k for all $k \in [K]$. Denote the signal of server $h \in [H]$ under the demands $(D_1, \ldots, D_K) = (d_1, \ldots, d_K)$ by $X_{(d_1, \ldots, d_K), h}$. For each $u \in [\min\{\lfloor \frac{N}{2} \rfloor, K\}]$, consider the first u caches C_1, \cdots, C_u . For each $r \in [\lfloor \frac{N}{u} \rfloor]$ and $h \in [H]$, denote

$$X_{r,h} \triangleq X_{((r-1)u+1,(r-1)u+2,\dots,ru,1,1,\dots,1),h}.$$
(55)

Let \mathcal{L} and \mathcal{I} be disjoint subsets of [H] with cardinality L and I, respectively. Denote $\widetilde{N}_u = u \lfloor \frac{N}{u} \rfloor$, then the files $\{W_n : n = 1, 2, \dots, \widetilde{N}_u\}$ can be decoded with the signals $\{X_{r,h} : r \in [\lfloor \frac{N}{u} \rfloor], h \in \mathcal{L} \cup \mathcal{I}\}$ and the caches $\{C_1, \dots, C_u\}$. Notice that $\widetilde{N}_u \ge u(\frac{N}{u} - \frac{u-1}{u}) = N - u + 1$, therefore

$$(N - u + 1)B$$

$$\leq \widetilde{N}_{u}B$$

$$= I(W_{[\widetilde{N}_{u}]}; X_{[\lfloor\frac{N}{u}\rfloor], \mathcal{L} \cup \mathcal{I}}, C_{[u]})$$

$$= I(W_{[\widetilde{N}_{u}]}; X_{[\lfloor\frac{N}{u}\rfloor], \mathcal{I}}) + I(W_{[\widetilde{N}_{u}]}; X_{[\lfloor\frac{N}{u}\rfloor], \mathcal{L}}, C_{[u]} | X_{[\lfloor\frac{N}{u}\rfloor], \mathcal{I}})$$

$$\leq I(W_{[N]}; X_{[\lfloor\frac{N}{u}\rfloor], \mathcal{I}}, Q_{[K], \mathcal{I}}, Z_{\mathcal{I}}) + \sum_{h \in \mathcal{L}} \sum_{r=1}^{\lfloor\frac{N}{u}\rfloor} H(X_{r,h}) + \sum_{k=1}^{u} H(C_{u})$$

$$\leq I(W_{[N]}; Q_{[K], \mathcal{I}}, Z_{\mathcal{I}}) + \sum_{h \in \mathcal{L}} \sum_{r=1}^{\lfloor\frac{N}{u}\rfloor} H(X_{r,h}) + uMB$$
(56a)

$$= I(W_{[N]}; Z_{\mathcal{I}}) + \sum_{h \in \mathcal{L}} \sum_{r=1}^{u^{-1}} H(X_{r,h}) + uMB$$
(56b)

$$\leq \sum_{h \in \mathcal{L}} \sum_{r=1}^{\lfloor \frac{N}{u} \rfloor} H(X_{r,h}) + uMB,$$
(56c)

where (56a) follows since the signals $X_{[\lfloor \frac{N}{u} \rfloor],\mathcal{I}}$ are determined by $Z_{\mathcal{I}}$ and $Q_{[K],\mathcal{I}}$ by (4); (56b) follows since the queries $Q_{[K],\mathcal{I}}$ are independent of $(W_{[N]}, Z_{\mathcal{I}})$ by (3), and (56c) follows from the *I*-Security constraint (2a).

Sum the inequalities in (56c) over all subsets $\mathcal{L} \subset [H]$ of cardinality L,

$$\binom{H}{L}(N-u+1)B$$

$$\leq \sum_{\mathcal{L}\subset[H],|\mathcal{L}|=L}\sum_{h\in\mathcal{L}}\sum_{r=1}^{\lfloor\frac{N}{u}\rfloor}H(X_{r,h}) + \binom{H}{L}uMB$$

$$\leq \sum_{r=1}^{\lfloor\frac{N}{u}\rfloor}\sum_{h=1}^{H}\sum_{\mathcal{L}\subset[H],|\mathcal{L}|=L}H(X_{r,h})\cdot\mathbf{1}(h\in\mathcal{L}) + \binom{H}{L}uMB$$

$$= \binom{H-1}{L-1}\sum_{r=1}^{\lfloor\frac{N}{u}\rfloor}\sum_{h=1}^{H}H(X_{r,h}) + \binom{H}{L}uMB$$

$$\leq \binom{H-1}{L-1}\lfloor\frac{N}{u}\rfloorR^{*}(M)B + \binom{H}{L}uMB$$

$$\leq \binom{H-1}{L-1}\frac{N}{u}R^{*}(M)B + \binom{H}{L}uMB.$$

Therefore,

$$R^*(M) \ge \frac{H}{L} \cdot \frac{u(N-u+1-uM)}{N}, \quad \forall u \in \left[\min\left\{\left\lfloor\frac{N}{2}\right\rfloor, K\right\}\right].$$
(57)

Then the proof is completed.

Now for each $u \in \left[\min\{\lfloor \frac{N}{2} \rfloor, K\}\right]$, define

$$L_u(M) \triangleq \frac{H}{L} \cdot \frac{u(N-u+1-uM)}{N}, \quad \forall M \in [0,N].$$
(58)

Then Lemma 1 indicates that for each $u \in \left[\min\{\lfloor \frac{N}{2} \rfloor, K\}\right]$,

$$R^*(M) \ge L_u(M), \quad \forall M \in [1, N].$$
(59)

For any $M \in [0, N]$, define

$$f(M) \triangleq \frac{H}{4LN} \cdot \frac{(N-M)(N+M+2)}{M+1}.$$
(60)

Notice that f(M) is convex in M. The following lemma shows that f(M) is a lower bound of $R^*(M)$ on $\left[\max\{2, \frac{N-2K}{2K+1}\}, N\right]$.

Lemma 2. For any $M \in [\max\{2, \frac{N-2K}{2K+1}\}, N]$,

$$R^*(M) \ge f(M). \tag{61}$$

Proof: Consider the interval $\left[\max\left\{\frac{N-2\lfloor N/2 \rfloor}{2\lfloor N/2 \rfloor+1}, \frac{N-2K}{2K+1}\right\}, N\right]$, which can be split into $\min\left\{\lfloor \frac{N}{2} \rfloor, K\right\}$ intervals:

$$\left[\max\left\{\frac{N-2\lfloor N/2\rfloor}{2\lfloor N/2\rfloor+1},\frac{N-2K}{2K+1}\right\},N\right] = \bigcup_{u=1}^{\min\{\lfloor\frac{N}{2}\rfloor,K\}} \left[\frac{N-2u}{2u+1},\frac{N-2u+2}{2u-1}\right].$$
(62)

Notice that, by the fact $\lfloor \frac{N}{2} \rfloor \geq \frac{N-1}{2}$, $\frac{N-2\lfloor N/2 \rfloor}{2\lfloor N/2 \rfloor+1} \leq \frac{1}{N} \leq 2$, the interval $\left[\max\left\{ \frac{N-2\lfloor N/2 \rfloor}{2\lfloor N/2 \rfloor+1}, \frac{N-2K}{2K+1} \right\}, N \right]$ encloses $\left[\max\left\{ 2, \frac{N-2K}{2K+1} \right\}, N \right]$ as its sub-interval. Therefore, for any $M \in \left[\max\left\{ 2, \frac{N-2K}{2K+1} \right\}, N \right]$, there exists $u \in \left[\min\left\{ \lfloor \frac{N}{2} \rfloor, K \right\} \right]$ such that $M \in \left[\frac{N-2u}{2u+1}, \frac{N-2u+2}{2u-1} \right]$. It is easy to verify:

$$L_u\left(\frac{N-2u}{2u+1}\right) = f\left(\frac{N-2u}{2u+1}\right) = \frac{H(N+1)}{LN} \cdot \frac{u(u+1)}{2u+1},\tag{63}$$

$$L_u\left(\frac{N-2u+2}{2u-1}\right) = f\left(\frac{N-2u+2}{2u-1}\right) = \frac{H(N+1)}{LN} \cdot \frac{u(u-1)}{2u-1}.$$
(64)

That is $L_u(M)$ and f(M) concides on the end points of the interval $\left[\frac{N-2u}{2u+1}, \frac{N-2u+2}{2u-1}\right]$. Since f(M) is convex on M, we concludes that

$$L_u(x) \ge f(x), \quad \forall x \in \left[\frac{N-2u}{2u+1}, \frac{N-2u+2}{2u-1}\right].$$
 (65)

Therefore, with (59) and (65), we concludes (61), which holds for all $M \in \left[\max\left\{2, \frac{N-2K}{2K+1}\right\}, N\right]$. Therefore,

1) for any $K, M \ge \max\left\{2, \frac{N-2K}{2K+1}\right\}$, by (47), (48) and Lemma 2,

$$\frac{R^{(M)}}{R^{*}(M)} \leq \frac{\frac{H}{L} \cdot r(M)}{f(M)} \leq \frac{\frac{H}{L} \cdot \frac{N-M}{M-1}}{\frac{H}{4NL} \cdot \frac{(N-M)(N+M+2)}{M+1}} = 4N \cdot \frac{M+1}{(M-1)(N+M+2)} = 4N \cdot \left(\frac{1}{N+M+2} + \frac{2}{(M-1)(N+M+2)}\right) \leq 12 \cdot \frac{N}{N+4} \qquad (66) < 12,$$

where in (66), we used the fact $M \ge 2$. This completes the proof of second inequalily in (20). 2) for $K \le N$ and $M \le \max\left\{2, \frac{N-2K}{2K+1}\right\}$,

$$R(M) \le \frac{HK}{L},\tag{67}$$

and since $R^*(M)$ must be non-increasing with M,

$$R^*(M) \ge R^*\left(\max\left\{2, \frac{N-2K}{2K+1}\right\}\right)$$
 (68)

a) if
$$N \ge 6K + 2$$
, $\max\left\{2, \frac{N-2K}{2K+1}\right\} = \frac{N-2K}{2K+1}$, by (61),
 $R^*\left(\max\left\{2, \frac{N-2K}{2K+1}\right\}\right) \ge f\left(\frac{N-2K}{2K+1}\right) = \frac{H}{4LN} \cdot \frac{\left(N - \frac{N-2K}{2K+1}\right)\left(N + \frac{N-2K}{2K+1} + 2\right)}{\frac{N-2K}{2K+1} + 1}$
(69)

(69)

$$=\frac{H}{4LN}\cdot\frac{\left(N+1-\frac{N+1}{2K+1}\right)\left(N+1+\frac{N+1}{2K+1}\right)}{\frac{N+1}{2K+1}}$$
(71)

$$=\frac{H}{4L}\cdot\frac{N+1}{N}\cdot 2K\cdot\left(1+\frac{1}{2K+1}\right)$$
(72)

$$\geq \frac{\pi \kappa}{2L},\tag{73}$$

thus by (67), (68) and (73),

$$\frac{R(M)}{R^*(M)} \le 2 \le 12.$$
 (74)

b) if N < 6K + 2 and $N \ge 4$, $\max\left\{2, \frac{N-2K}{2K+1}\right\} = 2$, by (61),

$$R^* \left(\max\left\{2, \frac{N-2K}{2K+1}\right\} \right) \ge f(2) \tag{75}$$

$$= \frac{H}{4LN} \cdot \frac{(N-2)(N+4)}{3}.$$
 (76)

thus by (67), (68) and (76),

$$\frac{R(M)}{R^*(M)} \le \frac{12KN}{N^2 + 2N - 8}$$
(77)

$$\leq \frac{12N^2}{N^2 + 2N - 8} \tag{78}$$

$$\leq 12, \tag{79}$$

where the last step follows from $N \ge 4$.

c) if N < 6K + 2 and $N \le 3$, it is easy to obtain

$$R(M) \le \frac{H}{L} \cdot K\left(1 - \frac{M-1}{N-1}\right),\tag{80}$$

and by Lemma 1,

$$R^*(M) \ge \frac{H}{L} \left(1 - \frac{M}{N}\right). \tag{81}$$

thus,

$$\frac{R(M)}{R^*(M)} \le \frac{KN}{N-1} \le \frac{N^2}{N-1} \le 4.5 \le 12.$$
(82)

From the above arguments, we conclude that, for all K, N except for K > N and $1 \le M \le \max\left\{2, \frac{N-2K}{2K+1}\right\}$,

$$\frac{R(M)}{R^*(M)} \le 12. \tag{83}$$

Notice that, when K > N, $\max\left\{2, \frac{N-2K}{2K+1}\right\} = 2$. Hence, we proved (83) for $K \le N$ or $K > N, M \ge 2$.

VII. NUMERICAL RESULTS

In this section, we present some numerical results to illustrate the comparison of the achievable MSC region and its lower bounds, and the influences of parameters I and L.

A. Achievable MSC Region & Lower Bounds

By (19), as the boundaries of the region are parallel to T- and R- axes, as illustrated in Fig. 2, it is sufficient to plot the projections to the M-T plane and M-R plane, i.e., the functions T(M) and R(M).

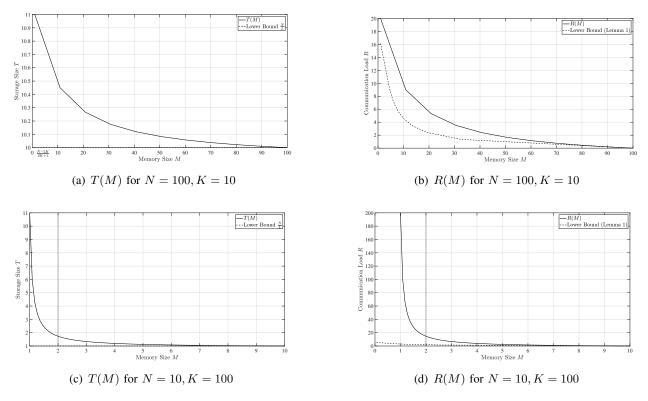


Fig. 3: Storage size T(M) and communication load R(M) for H = 20 servers with L = 10.

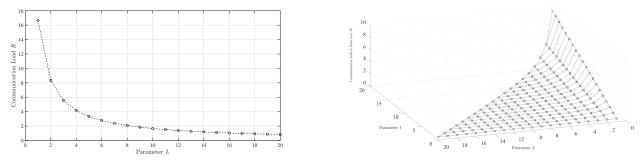
In Fig. 3, we plot T(M) and R(M) for a system with H = 20, L = 10 to illustrate the following two regimes:

- a) $K \leq N$: See Fig. 3(a) and 3(b);
- b) K > N: See Fig. 3(c) and 3(d).

For comparison, the corresponding bound (see (49) or (54)) is also plotted. We choose (N, K) = (100, 10) and (10, 100) for the above two regimes, respectively. From the figures, we have the following observations:

- 1) For the regime $K \leq N$, the storage size T(M) is close to the constant lower bound $\frac{N}{L}$ over all $M \in [1, N]$. This is because T(M) achieves its maximum at $T(1) = \frac{K+N}{L}$, which is dominated by $\frac{N}{L}$. In fact, the bound in (52) indicates that the bound can be tighted to 1.1 for the chosen parameters. The communication R(M) is close to its lower bound over all $M \in [1, N]$. For the chosen parameters, (74) indicates that the bound can be tighted to 2 for $1 \leq M \leq \frac{N-2K}{2K+1}$.
- chosen parameters, (74) indicates that the bound can be tighted to 2 for $1 \le M \le \frac{N-2K}{2K+1}$. 2) For the regime K > N, the storage size T(M) departs far from the constant bound $\frac{N}{L}$ for M close to 1, because $T(1) = \frac{K+N}{L}$ is dominated by $\frac{K}{L}$. But it dramatically decreases with M, since the coded version of the superposition key sizes are the same with the communication load of each server, which dramatically decreases with M due to the coded multi-cast opportunities provided by coded caching. Similarly, the communication load R(M) scales with K at M = 1, and decreases dramatically around M = 1. In particular, as stated in Theorem 2, when $M \ge 2$, both T(M) and R(M) are close to their own lower bounds.
- 3) In both regimes, T(M) and R(M) have similar trends in M, since they are linear to each other, see (21).

In summary, the numerical results are consistent with Remark 4: the only un-bounded regime is K > Nand $1 \le M < 2$.



(a) Total communication load $R, I \leq H - L$

(b) Communication load to each user $R^{\rm u}$

Fig. 4: Influence of parameters L and I to total communication load R and the communication load to each user R^{u} for a system with N = 50, K = 10, M = 25.5.

B. Influence of Parameters I and L

As mentioned in Section IV-B, the number of colluding servers that the system can resist does not affect the total communication load, but I has to satisfy $I + L \le H$. The cost of resisting the colluding servers is that each user has to gather more signals to decode if I is larger. The analysis in Remark 5 indicates that the communication load to each user has to reached $(1 + \frac{I}{L})(1 - \frac{t}{K})$ for the point (M_t, T_t, R_t) .

To see how the parameter L influences the total communication load, we plot the total communication load as a function of L for a system with H = 20, L = 10, N = 50, K = 10 and M = 25.5 (or equivalently t = 5) in Fig. 4(a). It is clear that, the larger L, the total communication load is smaller. The L is inversely proportional to the total communication load by (18). In fact, the parameter L determines the size of each subfile by (22), and each server is responsible for transmiting one encoded subfile over all files. With larger L, the size of each encoded subfile is smaller, and thus results in smaller communication load.

To see how I and L jointly influence the communication load to each user, we plot $R^{u} = (1 + \frac{I}{L})(1 - \frac{t}{K})$ for the above system. It can be seen that, with given I, R^{u} decreases with L, but with given L, R^{u} increases linearly with I. Notice that, with the parameters I and L, the system can resist I colluding servers and H - I - L non-responding (or un-connected) servers. Notice that, each user need signals from at least I + L servers, thus, with larger I + L, the connectivity requirement for the topology to implement the scheme is higher.

In summary, larger L decreases both total communication load and the load to each user, but larger I only increases the communication load to users, and I + L determines the threshold of the number of servers that a user need to access.

VIII. CONCLUSION

A RSP-LFRB scheme is proposed within PDA framework, where the techniques of coded caching, secret sharing, key superpositons are integrated such that the signal security, users' demand privacy, and the blindness to colluding servers are simultaneously guaranteed. The storage size and the communication load of MAN-PDA based RSP-LFRB scheme are shown to be to within a multiplicative gap of at most 2 and 12 from optimal in all regimes, except for small memory regime with less files than users.

REFERENCES

- [1] M. A. Maddah-Ali, and U. Niesen, "Fundamental limits of caching," IEEE Trans. Inf. Theory, vol. 60, no. 5, pp. 2856–2867, May, 2014.
- [2] Q. Yu, M. A. Maddah-Ali, and A. S. Avestimehr, "The exact rate-memory tradeoff for caching with uncoded prefetching," *IEEE Trans. Inf. Theory*, vol. 64, pp. 1281–1296, Feb. 2018.
- [3] K. Wan, H. Sun, M. Ji, D. Tuninetti, and G. Gaire, "On the optimal load-memory tradoeff of cache-aided scaler linear function retrieval," *IEEE Trans. Inf. Theory*, vol. 67, no. 6, pp. 4001-4018, Jun. 2021.

- [4] K. Wan, D. Tuninetti and P. Piantanida, "An index coding approach to caching with uncoded cache placement," *IEEE Trans. Inf. Theory*, vol. 66, no. 3, pp. 1318–1332, Mar. 2020.
- [5] K. Shanmugam, M. Ji, A. M. Tulino, J. Llorca, and A. G. Dimakis, "Finite-length analysis of caching-aided coded multicasting," *IEEE Trans. Inf. Theory*, vol. 62, no. 10, pp. 5524–5537, Oct. 2016.
- [6] Q. Yan, M. Cheng, X. Tang, and Q. Chen, "On the placement delivery array design for centralized coded caching scheme," *IEEE Trans. Inf. Theory*, vol. 63, no. 9, pp. 5821–5833, Sep. 2017.
- [7] A. Sengupta, R. Tandon, and T. C. Clancy, "Fundamental limits of caching with secure delivery," *IEEE Trans. Inf. Forensics Security*, vol. 10,no. 2, pp. 355–370, Feb. 2015.
- [8] K. Wan, and G. Caire, "On the coded caching with private demands," IEEE Trans. Inf. Theory, vol. 67, no. 1, pp. 358–372, Jan. 2021.
- [9] S. Kamath, "Demand private coded caching," arXiv:1909.03324, 2019.
- [10] Q. Yan, and D. Tuninetti, "Fundamental limits of caching for demand privacy against colluding users," IEEE J. Selt. Area. Inf. Theory, vol. 2, no. 1, pp. 192–207, Mar. 2021.
- [11] Q. Yan, and D. Tuninetti, "Key superposition simultaneously achieves security and privacy in cache-aided linear function retrieval," *IEEE Trans. Inf. Forensics Secur.*, vol. 16, pp. 5250-5263, 2021.
- [12] Q. Yan, X. Tang, Q. Chen, and M. Cheng, "Placement delivery array design through strong edge coloring of bipartite graphs," *IEEE Commun. Lett.*, vol. 22, no. 2, pp. 236–239, Feb. 2018
- [13] C. Shangguan, Y. Zhang, and G. Ge, "Centralized coded caching schemes: A hypergraph theoretical approach," IEEE Trans. Inf. Theory, vol. 64, no. 8, pp. 5755–5766, Aug. 2018.
- [14] M. Cheng, J. Jiang, Q. Yan, and X. Tang, "Constructions of coded caching schemes with flexible memory size," *IEEE Trans. Commun.*, vol. 67, no. 6, pp. 4166–4176, Jun. 2019.
- [15] M. Cheng, J. Jiang, X. Tang, and Q. Yan, "Some variant of known coded caching schemes with good performance," *IEEE Trans. Commun.*, vol. 68, no. 3, pp. 1370–1377, Mar. 2020.
- [16] B. Chor, O. Goldreich, E. Kushilevitz, and M. Sudan, "Private information retrieval," in Proc. 36th Annu. Symp. Found. Comput. Sci., 1995, pp. 41–50.
- [17] H. Sun and S. A. Jafar, "The capacity of private information retrieval," *IEEE Trans. Inf. Theory*, vol. 63, no. 7, pp. 4075–4088, Jul. 2017.
- [18] A. G. Dimakis, K. Ramchandran, Y. Wu, and C. Suh, "A survey on network codes for distributed storage," *Proc. IEEE*, vol. 99, no. 3, pp. 476–489, Mar. 2011.
- [19] J. Zhu, Q. Yan, C. Qi, and X. Tang, "A new capacity-achieving private information retrieval scheme with (almost) optimal file length for coded servers," *IEEE Trans. Inf. Forensics Secur.* vol. 15, pp. 1248-1260, 2020.
- [20] R. Zhou, C. Tian, T. Liu, and H. Sun, "Capacity-achieving private information retrieval codes from mds-coded databases with minimum message size," *IEEE Trans. Inf. Theory*, vol. 66, no. 8, pp. 4904–4916, Aug. 2020.
- [21] X. Zhang, K. Wan, H. Sun, and M. Ji, and G. Caire, "On the fundamental limits of cache-aided multiuser private information retrieval," *IEEE Trans. Commun.*, vol. 60, no. 9, pp. 5828-5842, Sep. 2021.
- [22] X. Zhang , K. Wan, H. Sun, M. Ji, and G. Caire,"A new design of cache-aided multiuser private information retrieval with uncoded prefetching," in *Proc. IEEE Int. Symp. Inf. Theory (ISIT)*, Melbourne, Australia, Jul. 2021.
- [23] Q. Yan, and D. Tuninetti, "Robust and secure cache-aided private linear function retrieval from coded servers," in *Proc. IEEE Int. Symp. Inf. Theory (ISIT)*, Melbourne, Australia, Jul. 2021.
- [24] Q. Yan, and D. Tuninetti, "Robust, private and secure cache-aided scalar linear function retrieval from coded servers," *IEEE J. Sel. Areas Commun.*, vol. 40, no. 3, pp. 968-981, Mar. 2022.
- [25] A. Shamir,"How to share a secret," Commun. ACM, vol. 22, no. 11, pp. 612–613, 1979.