Continuously Reliable Detection of New-Normal Misinformation: Semantic Masking and Contrastive Smoothing in High-Density Latent Regions

Abhijit Suprem¹, Joao Eduardo Ferreira² and Calton Pu¹

¹Georgia Institute of Technology, Atlanta, USA ²University of Sao Paulo, Sao Paulo, Brazil

{asuprem}@gatech.edu

Abstract

Toxic misinformation campaigns have caused significant societal harm, e.g., affecting elections and COVID-19 information awareness. Unfortunately, despite successes of (gold standard) retrospective studies of misinformation that confirmed their harmful effects after the fact, they arrive too late for timely intervention and reduction of such harm. By design, misinformation evades retrospective classifiers by exploiting two properties we call newnormal: (1) never-seen-before novelty that cause inescapable generalization challenges for previous classifiers, and (2) massive but short campaigns that end before they can be manually annotated for new classifier training. To tackle these challenges, we propose UFIT, which combines two techniques: semantic masking of strong signal keywords to reduce overfitting, and intra-proxy smoothness regularization of high-density regions in the latent space to improve reliability and maintain accuracy. Evaluation of UFIT on public new-normal misinformation data shows over 30% improvement over existing approaches on future (and unseen) campaigns. To the best of our knowledge, UFIT is the first successful effort to achieve such high level of generalization on new-normal misinformation data with minimal concession (1 to 5%) of accuracy compared to oracles trained with full knowledge of all campaigns.

1 Introduction

Misinformation about the COVID-19 pandemic, dubbed infodemic [Enders *et al.*, 2020] by WHO, has been recognized as causing harm to individuals and public health, as well as an erosion of confidence in institutions and technology. Concretely, fake news in social media has been found to influence elections [Allcott and Gentzkow, 2017] and destruction of 5G cell phone towers [Meese *et al.*, 2020]. To detect misinformation, stateof-the-art ML techniques such as fine-tuned LLMs [Hussna *et al.*, 2021], weak-supervision [Li *et al.*, 2021], mixture-ofexperts [Nan *et al.*, 2021] and others shown excellent accuracy, typically in retrospective studies using (gold standard) k-fold cross-validation on fixed annotated data sets.

Unfortunately, misinformation is designed to evade retrospective classifiers by exploiting two properties that we call

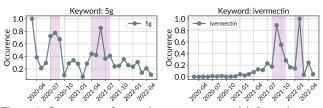


Figure 1: Occurrence of 5g and ivermectin misinformation over time from [Suprem *et al.*, 2022a], a long-term dataset of COVID-19 misinformation on Twitter

new-normal: (1) never-seen-before novelty, and (2) massive but short campaigns. On the first property, previously trained classifiers (without knowledge of never-seen-before novelty) have inevitable generalizability difficulties, shown in extensive evaluation of fixed dataset misinformation classifiers [Suprem and Pu, 2022a]. On the second property, fake news producers aim for social influence through massive injections; however, the lifespan of misinformation campaigns is limited in the real world by the good work of fact checkers and authoritative sources (e.g., WHO, CDC on pandemics). Fig. 1 illustrates the lifecycle of fake news campaigns (characterized by their theme), in short, massive waves that last a few weeks (using annotated data from [Suprem et al., 2022a]). Given the inherent delay in (gold standard) manual annotations, we will need alternative approaches that can reliably detect new-normal misinformation early in their campaigns.

The above new-normal properties of misinformation introduce two significant and new research challenges previously missing in retrospective studies on fixed data sets. First, the continuous arrival of new-normal misinformation require capture of generalizable features to achieve sustained, reliable, and accurate detection of new-normal fake news across campaigns and novelty. This paper focuses on the feasibility of capturing generalizable latent features that are useful across multiple instances of never-seen-before novelty and massive short campaigns of misinformation through UFIT (§4). The second challenge, to automate the incorporation of new knowledge in a timely manner to catch up with the new waves of new-normal misinformation in the real world, is the subject of ongoing research and future work. Since many readers are familiar with successful retrospective classification of fake news in fixed data sets, we start from an illustrative demonstration of the brittleness of typical fixed models when tested with new-normal fake news data (§2). More extensive studies have

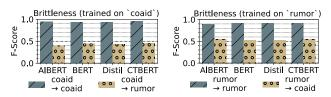


Figure 2: Brittleness experiment: We train on rumor and test on rumor (ID) and on coaid (NNAD), and vice versa. Classifiers perform much worse on NNAD even though the datasets are similar.

confirmed the brittleness of fixed classifiers [Suprem and Pu, 2022a; Wahle *et al.*, 2022] of COVID-19 fake news datasets; [La Malfa and Kwiatkowska, 2022] explores brittleness as a function of extensive fine-tuning on sentiment analysis.

Contribution 1: UFIT. We propose UFIT to exploit highdensity regions in the latent space, which occur naturally in clustered data such as new-normal fake news campaigns. Due to their high signal-to-noise ratio, overfitting often arises in these high-density clusters. UFIT integrates 2 techniques to balance overfitting with underfitting through judicious control of model components in these high-density regions: (a) **semantic masking** of strong-signal keywords that correspond to the high-density clusters in training data latent space, and (b) **intra-proxy embedding regularization** within the highdensity regions of the latent space to improve local smoothness and reduce overfitting. We cover related works for improving generalizability, which we call controlled underfitting, in §3.3.

Contribution 2: Experiments. We evaluate UFIT's reliability and accuracy with extensive experiments on several groups of semantically similar new-normal datasets that exhibit both never-seen-before novelty and massive short campaigns. A key innovation is the experimental setup, since we ensure existence of new-normal properties by integrating ordered datasets that contain natural and realistic distribution shifts for misinformation. We show that UFIT significantly improves reliability on such new-normal distributions. On the curated EFND collection of 11 COVID-19 misinformation datasets from [Suprem and Pu, 2022a], we can improve the new-normal distribution accuracy by almost 25-30% relative to classifiers without controlled underfitting. On the yearly dataset releases of NELA [Gruppi et al., 2022], a general misinformation collection from 2018-2022, UFIT classifiers improve on non-UFIT classifiers by $\sim 30\%$ across multiple years.

2 Fixed Model Brittleness to Novel Data

When tested with in-distribution (ID) data within fixed data sets, fixed models achieve excellent performance [Li *et al.*, 2021; Hussna *et al.*, 2021; Suprem and Pu, 2022b; Koh *et al.*, 2021]. However, they exhibit brittleness when faced with out-of-distribution data (OOD) [Koh *et al.*, 2021; Suprem and Pu, 2022a; Dhingra *et al.*, 2022]. To remedy this problem, some fixed models incorporate stationary sub-models (*e.g.* well-defined statistical distributions) of originally OOD data, effectively augmenting the fixed model when the statistical assumptions of OOD hold true. Unfortunately, the never-seenbefore novelty of the new-normal is generated by fake news producers to avoid such predictable patterns [Enders *et al.*, 2020] in the mentioned massive short campaigns (Fig. 1). We

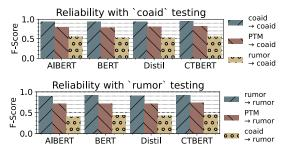


Figure 3: **Robustness experiment**: The pre-trained model (PTM) without any fine-tuning perform reasonably well. Once classifiers are fine-tuned, their performance on NNAD data is worse than the PTM.

refer to this distribution shift with new-normal data as newnormal arbitrary distribution (NNAD). We note that 'arbitrary' includes both random and non-random distributions, since NNAD is under adversarial control of fake news producers.

Consider 2 COVID-19 misinformation datasets from EFND [Suprem and Pu, 2022a]: rumor and coaid, containing headlines (through twitter) and tweets with COVID-19 misinformation and factual information collected in 2020. This is an example of NNAD, since rumor and coaid are neverseen-before novelty w.r.t. each other.

Brittleness. Fig. 2 shows NNAD evaluation: fixed classifiers trained on rumor and tested on coaid, plus vice versa, show accuracy decline of \sim 20-30% across all tested backbones.

Loss of Reliability. Fig. 3 includes some well-known pretrained models (PTM) without fine-tuning. Compared with the previous fixed classifiers, the PTMs performed somewhat better, at about 20% accuracy loss. The brittleness of fixed classifiers illustrate the widespread generalizability difficulties of fixed models from [Suprem and Pu, 2022a; Dhingra *et al.*, 2022]. A more detailed discussion with further evidence is included in supplementary work.

3 Related Work

3.1 New-Normal Datasets

Several datasets have recently been proposed to study the new-normal nature of real-world distributions and knowledge. NELA[Gruppi *et al.*, 2022] releases yearly snapshots of misinformation on news and twitter collected from multiple whitelisted and blacklisted accounts. TempLama [Dhingra *et al.*, 2022] is a recent temporal fact database to study LLMs' ability to distinguish 'permanent' (number of continents) and 'temporally-sensitive' (President of US) facts. FNC[Suprem *et al.*, 2022a] provides a 24-month annotated multilingual dataset of COVID-19 misinformation on twitter through multiple misinformation campaigns. WILDS[Koh *et al.*, 2021] is a benchmark for distribution shift testing with 10 real-world dataset collections.

A fundamental difference arises between fixed, synthetic data sets and NNAD: fixed data can be captured by stationary models due to their finite size, but NNAD contain new-normal that evade stationary models. Therefore, evaluation experiments on synthetic novelty, *e.g.*, as provided by some subsets of WILDS, would have generalizability difficulties [Agarwal and Nenkova, 2022]. From this perspective, NNAD can be

considered a general case of novel class detection (*e.g.*, in data streams with concept drift) [Masud *et al.*, 2010].

3.2 Distribution Shift and Concept Drift

Distribution shift (and the distinctions between ID, OOD, and NNAD) has roots in concept drift[Gama et al., 2014], which identifies 2 variants: real concept drift (never-seenbefore and thus unpredictable novelty, or changes in posterior probabilities) and virtual concept drift (changes in distribution priors without affecting posterior). Taking cues from recent works [Koh et al., 2021], we use distribution shifts, real concept drift, and NNAD interchangeably. Distribution shifts are a significant problem for sustainable and reliable machine learning [Dhingra et al., 2022; Koh et al., 2021; Agarwal and Nenkova, 2022]. However, as noted in [Koh et al., 2021], most existing work on distribution shift focuses on well-defined isolated test-beds for domain generalization and do not represent realistic distribution shifts where subpopulations can shift causing significant classifier degradation with semantically similar distributions (this is the NNAD case in §2). The same is true for misinformation, where there is recent emerging work on the NNAD case of multiple novel and ephemeral variants of misinformation campaigns: [Suprem and Pu, 2022a] surveys 11 COVID-19 datasets to measure classifier brittleness, [Wahle et al., 2022] evaluates transformer backbones on misinformation datasets, and [Li et al., 2021] proposes a embedding invariance method for identify common contextual signals across fake news domains.

3.3 Controlled Underfitting

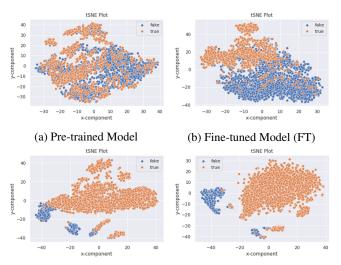
We refer to controlled underfitting as any technique employed to mitigate overfitting in neural networks; as such, controlled underfitting has a rich history. The transformer architecture[Vaswani et al., 2017] and several variants of pretrained bases are ubiquitous in modern NLP, and have continuously employed randomized masking to reduce overfitting[Cui et al., 2021; Hendrycks et al., 2020; La Malfa and Kwiatkowska, 2022]. The goal for masking, to learn contextual embeddings and associations instead of memorizing the input, clearly fits the controlled underfitting paradigm; the 'control' comes from the masking probability. Similarly, token replacement/deletion and next sentence prediction [Devlin et al., 2018] also reduce overfitting in pretrained LLMs. To our knowledge, Masker[Moon et al., 2021] is the only data augmentation underfitting technique that proposes masking strong signals during the fine-tuning process as well as the pre-training process to reduce brittleness.

In addition to data augmentation, several training methods and regularization are also effective at controlled underfitting: training tricks and heuristics such as warmup learning rate [Luo *et al.*, 2019; Liu *et al.*, 2020], Mixout regularization as a replacement for dropout [Lee *et al.*, 2020], FreeLB as an adversarial training technique [Zhu *et al.*, 2020], and SMART as a parameter update optimizer [Jiang *et al.*, 2019] are all techniques to improve stability of training and ID test accuracy.

4 UFIT

4.1 Design Rationale

When applying controlled underfitting to the new-normal data sets, the two properties of never-seen-before novelty and



(c) Semantic Masking (d) Masking+Smoothness (UFIT) Figure 4: The latent space (tSNE of EFND embeddings) in an NNAD setting shows impact of masking and regularization: Masking identifies important proxy regions and smoothness regularization generates more separable clusters.

massive, short campaigns suggest differentiated consideration of carefully separated dense regions of the latent space (discussed with respect to our dataset choices in §5.1). UFIT exploits existence of high-density disjoint clusters in the latent space [Suprem *et al.*, 2020; Jiang *et al.*, 2018] to learn more separable projections of the input that are reliable for classification across new-normal properties. This separation of clusters is illustrated in Fig. 4, where UFIT (Fig. 4d) achieves the best separation of embeddings for coaid in the NNAD setting of the Motivating Experiments in §2.

We illustrated UFIT's goal of improved reliability from controlled underfitting in an NNAD setting (Fig. 3), UFIT achieved higher accuracy than PTMs and fine-tuned classifiers. In ID experiments (Fig. 2), fine-tuned classifiers achieve high accuracy by overfitting on strong signals in ID training data. In the NNAD setting, previous (ID) strong signals are replaced (often adversarially) by never-seen-before (novel) strong signals. This replacement causes the 40% degradation in accuracy of overfit fine-tuned classifiers in Fig. 2.

To achieve UFIT's goal, the first technical component: semantic masking (§4.3), attempts to capture the replacement of previous strong signals in NNAD by masking the strong signals themselves from the previous campaign. As shown by the PTM in Fig. 3 (which are trained with masked language modeling), masking in general can improve reliability; we augment this with targeted masking of strong signals. The second technical component of UFIT, intra-proxy embedding regularization (§4.4), smooths the regions around the masked signals to improve the latent space projection. By integrating the two components, UFIT smooths out the impact from the loss of previous strong signals to achieve reliable detection of future new-normal campaigns.

4.2 High-density Sets

To identify high-density clusters, we look to topological level set estimation as applied to latent space clustering in [Jiang *et al.*, 2018] and [Suprem *et al.*, 2020]. They introduce

the notion of a α -density set of a class as the training set of the class after filtering out an α fraction of low-density points. To find the high-density set for each class, we let $\alpha = 0.5$ and use KMeans to filter the $1 - \alpha$ samples closest to the cluster centroid. However, this belies a more complex situation: the number of classes in training data are not representative of the number of disjoint clusters, also known as **proxies** in the latent space [Wern Teh *et al.*, 2020]; in fact, the latent space contains multiple disjoint proxies that are projected to a single class through non-linear dense layers [Luo *et al.*, 2019].

This leads to our key insight: by estimating *class agnostic* high-density sets in the latent space, we can apply proxyspecific underfitting to improve reliability and reduce overfitting directly on the strong signals in high-density proxies, while ensuring capture of weak yet important signals in the low-density regions between proxies.

We identify proxies by first fine-tuning a PTM (we use AlBERT for most experiments) with the standard classification head and obtain embeddings for the training data. Then, we perform KMeans clustering on each known class, sweeping through different values of K with p multiples of C classes (e.g. for 2 classes, we can cluster with $K = 2, 4, 6, \dots, 2p$) to find the optimal number of clusters (visually with ELBOW metric or automated with gap statistic method). This yields us $p \cdot C$ proxies, each with a subset of the training data.

Then, we apply proxy-specific controlled underfitting. First, we perform **Semantic Masking**, where for each proxy, we mask popular keywords on the corresponding samples to reduce over-reliance on them. This is an intuitive choice since we can augment the agnostic keyword choices with domain expertise, *e.g.* the topic keywords of 5G and Ivermectin in Fig. 1. Masking, however, can leave 'holes' in the latent space within proxies where classifiers have not captured enough data to perform good projections. The second component then is **Intra-proxy Regularization** to complement masking by increasing smoothness to improve the clustering quality in the latent space and increase separability.

Our evaluation experiments in §5 show the contributions of each component, and their combination that outperforms considerably either component, suggesting the potential value of cluster-specific controlled underfitting as a general approach.

4.3 Semantic Masking

Intuitively, the keywords we mask should correspond to strong signals in the identified latent space proxies.

Extract Strong-Signal Keywords. We use the fine-tuned classifier to generate the final attention layer for each training sample $x_i \in \mathcal{D}_k$, where k is a single proxy cluster. Then, given vocabulary size l in proxy k, for each word $w_l^k \in x_i_{i=1}^{|\mathcal{D}_k|}$, we compute the word attention score a_{kl}^w given sample x_i with length $|x_i|$ and containing tokens t_j with token attention a_j^t :

$$a_{kl}^{w} = \sum_{x_i \in \mathcal{D}_k} \left(\tau \sum_{j=1}^{|x_i|} \mathbb{I}(t_j \in w_k) a_j^t \right) \tag{1}$$

Each sample's token attention scores $a_{jj=1}^{t|x_i|}$ are softmax normalized for that sample. τ_{ki} is a sigmoid temperature scaling parameter that adjusts the normalized attention scores by taking into account sample length $|x_i|$ as well as the median of all sample length $\hat{\tau}_k$ in \mathcal{D}_k :

$$\tau_{ki} = \left(1 + \exp\frac{-|x_i| - \hat{\tau}_k}{\sqrt{\hat{\tau}_k}}\right)^{-1} \tag{2}$$

This dampens keyword attention scores in short sentences and emphasizes them in long sentences with heavy-tailed attention distribution after softmax normalization.

Aggregate and Group Keywords. The prior step computes top-ranked words in each proxy cluster. We group all top-kattentions of proxies in the same class to obtain aggregate class-specific keywords, and use the top-1 keyword from each proxy. By masking these keywords, we force the classifier to focus on surrounding text to learn contextual signals. Different from Masker[Moon *et al.*, 2021], we have added the τ to deal with variable sequence lengths, and we have used proxies to obtain a more local estimate of strong signal keywords.

Semantic Masked Language Modeling. Next we re-train the PTM with semantic masked language modeling (mlm) loss to adjust the latent embeddings so they reflect the distribution of the training data without overfitting on strong signal keywords (analogous to random erase augmentation [Luo *et al.*, 2019]). For each sample, we mask keywords for that sample's class label, plus additional random words to hit the usual mlm probability of 0.15. The mlm loss is the standard cross-entropy loss \mathcal{H} on the masked token prediction given sample x_i , the *j*-th token prediction f_j , and ground truth token t_j :

$$\mathcal{L}_{MLM} = \mathcal{H}(f_j(x_i), t_j) \tag{3}$$

Fine-tune classifier. Next we fine-tune with a classification head, halving the learning rate for the embedding layers relative to the classification head to improve convergence and avoid aggressive updates [Jiang *et al.*, 2019]. We combine masked reconstruction loss L_{MLM} on the decoder, task specific loss L_{Task} on classification head (covered in §4.4), and mask regularization on the classification head L_{KL} . For the mask reconstruction loss, we use Eq. (3); for mask regularization, we apply context masking to mask of all words *except* keywords for some samples in a batch [Moon *et al.*, 2021]. We minimize KL divergence loss between predictions and a uniform distribution, so that the classification head):

$$\mathcal{L}_{KL} = D_{KL}(\mathcal{U}(C)||f(x_i)) \tag{4}$$

Then, our loss for fine-tuning is (with weight λ):

$$\mathcal{L}_{FT} = \mathcal{L}_{Task} + \lambda_{MLM} \mathcal{L}_{MLM} + \lambda_{KL} \mathcal{L}_{KL}$$
(5)

Different from Masker, we use proxies in the latent space to extract local keywords corresponding to high-density sets. The benefit is that we extract strong-signal keywords only from regions of the training data the classifier is likely to overfit on (*i.e.* the high-density regions), while ignoring the low-density regions with limited chance of overfitting.

4.4 Intra-Proxy Regularization

After semantic masking, the quality of projections in the latent space is reduced, since we have masked important keywords. To address this, we combine Eq. (5) with a smoothing regularization loss, where our final fine-tuning loss takes the form: $L_{FT} = L_{Task} + L_{Smooth}$; L_{Task} is the softtriple loss [Qian *et al.*, 2019; Huang *et al.*, 2021].

Dataset	AIBERT				p-value (vs UFIT)	
	PTM	Masker	SMART	UFIT	Masker	SMART
rumor	0.55±0.04	0.63±0.05	0.65 ± 0.08	0.76±0.05	0.003	0.031
miscov	-	0.49 ± 0.01	0.48 ± 0.02	0.56±0.04	0.005	0.004
covid_fn	-	0.61±0.08	0.65±0.06	0.86±0.03	0.000	0.000
coaid	-	0.61±0.03	0.61±0.04	0.74±0.04	0.000	0.001
covid_cq	-	0.53 ± 0.02	0.52 ± 0.06	0.63±0.05	0.003	0.014

Table 1: Never-seen-before Novelty. PTM \rightarrow efnd: an AlBERT model without finetuning is tested on all efnd datasets for baseline OOD accuracy. Each ID column indicates a fine-tuned classifier trained and tested on the Dataset. Each ND column is a classifier fine-tuned on Dataset and tested on {efnd}\Dataset. Red values are either worse than PTM \rightarrow efnd or do not pass t-test.

We use softtriple, common in re-id, because of an intuitive insight that misinformation detection is similar to re-id. That is, both re-id task and misinformation campaigns contain high-velocity short-lived events (previous unseen vehicles/campaigns passing through a camera/stream). What we want is to cluster misinformation on features that are common across campaigns, while avoiding the strong-signal features on individual, short-lived misinformation. The latter is accomplished with Semantic Masking. We accomplish the former with softtriple, which combines triplet and smoothed softmax loss to project embeddings into k clusters (*e.g.* proxies) per class C:

$$\mathcal{L}_{Task} = -\log \frac{\exp(\lambda(\mathcal{S}_{i,y_i} - \delta))}{\exp\left(\lambda(\mathcal{S}_{i,y_i} - \delta)\right) \sum_{j}^{kC} \exp(\lambda\mathcal{S}_{i,j})} \quad (6)$$

Here, λ is a smoothing parameter, typically $\lambda = 20$ in [Qian *et al.*, 2019]; δ is a margin constraint for tie-breaking in proxy assignment, typically $\delta = 0.01$, and $S_{i,j}$ is the proxy assignment for sample *i* to proxy *j* of class *C* (y_i is the predicted class). S computes similarity between k-th proxy and sample x_i ; we defer a thorough explanation to [Qian *et al.*, 2019]:

$$\mathcal{S}_{i,j\in kC} = \sum_{k'} x_i^{\top} w_j^{k'} \frac{exp(x_i^{\top} w_j^{k'})}{\sum_{k'} exp(x_i^{\top} w_j^{k'})}$$
(7)

Softtriple only generates disjoint separable clusters in the latent space, and does not smooth the latent space (λ performs label smoothing). We add a regularizer L_{smooth} to smooth the intra-proxy space of the embeddings to achieve a more convex hull while maintaining accuracy at the cluster boundaries. Existing regularizers such as 1-Lipschitzness or KL-divergence enforce smoothness on the entire latent space without considering high-density disjoint clusters. We propose a contrastive smoothing regularizer that explicitly works with the softtriple clusters to improve smoothing in the high-density regions while ignoring low-density regions. We do this by minimizing the entropy between intra-proxy samples only, with:

$$\mathcal{L}_{smooth} = \frac{1}{n} \sum_{x, y \sim \mathcal{D}} \max_{x_i, x_j \mid y_i^{k'} = y_j^{k'}} D_{SKL}(f(x_i), f(x_j))$$
(8)

Here $f(x_i)$ yields a probability simplex for the embeddings, and D_{SKL} is the symmetrized KL divergence between x_i and x_j if both belong to the same proxy cluster. Compared to SMART [Jiang *et al.*, 2019], which minimizes a Lipschitz smoothness across the entire latent space, our approach focuses specifically on high-density regions. Our complete loss, with tuning parameters and combining with Eq. (5) is:

$$\mathcal{L} = \mathcal{L}_{FT} + \lambda_{smooth} \mathcal{L}_{smooth} \tag{9}$$

Training Details. We implemented our code on PyTorch with

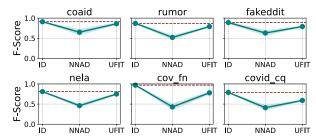


Figure 5: Impact of UFIT across multiple datasets of efnd in recovering ID accuracy in an NNAD setting

the EdnaML framework [Suprem *et al.*, 2022b]; our code is available at [anonymized-link]. During training, we used batch sizes of 64; learning rate of 1e-4 with a warmup for the first half-epoch from 1e-5 and decay of 0.6 every 2 epochs; most classifiers trained for at most 10 epochs with early stopping. For losses, we used $\lambda_{smooth} = 1$, and $\lambda_{MLM} = \lambda_{KL} = 0.5$.

5 Experimental Evaluation

5.1 Limited Incremental Evaluation Approach

Misinformation detection research uses primarily fixed datasets[Zhou and Zafarani, 2020; D'Ulizia *et al.*, 2021], *e.g.* using the gold standard k-fold cross-validation in carrying out ID or OOD tests for generalizability[Suprem and Pu, 2022a]. In contrast, the continuously arriving new-normal data sets separates the training data (from previous campaigns) from test data (never-seen-before novelty), similar to domain generalization[Zhou *et al.*, 2022]. Our base experiments (see §2, Fig. 2) start from two domains that have never-seen-before novelty w.r.t. each other: coaid and rumor from EFND [Suprem and Pu, 2022a]. These are consistent with typical domain generalization papers with leave-one-domain-out experiments on two domains.

For subsequent experiments, we deviate from the leaveone-out approach, which assumes all domains are fixed and available. Following the real-world (real-time arrival) scenario, we evaluate classifier k (trained on first k domains) using the k + 1 test data, which classifier k has not seen. We call this evaluation method limited incremental evaluation. A skeptical reviewer might observe that the base case (k = 1) is consistent with the leave-one-out approach with two domains.

The difference between incremental evaluation and leaveone-out arises and becomes amplified as the number of domains k (new fake news campaigns) grows larger. In limited incremental evaluation, classifier k does not know about the k+1 campaign, which is the real world situation. In leave-onedomain-out evaluation, the evaluation results are improved by a combination of k experiments, with only the classifier kunaware of the k+1 data, since the other k-1 classifiers all include the k+1 knowledge. While a common practice, we believe that the import of future knowledge (k+1 data) reduces the 'bigger domain shift' [Li *et al.*, 2017] and causes an artificial inflation of combined classifier performance in such generalizability experiments.

In the limited incremental evaluation of new-normal arbitrary distribution (NNAD) data sets such as NELA [Gruppi *et al.*, 2022], the generalization experiments are conducted on classifiers that only have k data set knowledge, but tested on




Figure 6: UFIT's approach of combining masking (Masker) and smoothing (SMART), with emphasis on high-density sets, outperforms either individual approach and PTMs in the NNAD setting

Training subsets		NELA-18	NELA-18, NELA-19	NELA-18, NELA-19, NELA-20
Testing subset		NELA-19	NELA-20	NELA-21
Base	Approach	-	-	-
	PTM	$0.57 {\pm} 0.01$	$0.55 {\pm} 0.04$	$0.54{\pm}0.04$
	MDAWS	$0.70 {\pm} 0.01$	$0.68 {\pm} 0.04$	$0.63 {\pm} 0.03$
AIBERT	FreeLB	$0.83 {\pm} 0.02$	$0.71 {\pm} 0.02$	$0.72 {\pm} 0.02$
AIBERI	Masker	$0.85 {\pm} 0.03$	$0.78 {\pm} 0.04$	$0.79 {\pm} 0.03$
	SMART	0.84 ± 0.01	0.76 ± 0.04	0.76 ± 0.01
	UFIT	$0.87{\pm}0.03$	$0.85{\pm}0.01$	$0.88{\pm}0.01$
BERT	PTM	$0.59{\pm}0.02$	$0.56{\pm}0.03$	$0.56 {\pm} 0.03$
	MDAWS	$0.70 {\pm} 0.03$	$0.68 {\pm} 0.04$	$0.65 {\pm} 0.03$
	FreeLB	$0.85 {\pm} 0.02$	$0.73 {\pm} 0.03$	$0.72 {\pm} 0.01$
	Masker	$0.86{\pm}0.01$	0.80 ± 0.02	0.81 ± 0.03
	SMART	0.86 ± 0.01	0.76 ± 0.02	0.76 ± 0.02
	UFIT	$\overline{0.89 \pm 0.02}$	$0.86{\pm}0.02$	$0.90{\pm}0.04$

Table 2: Here, we test yearly subsets of NELA across multiple approaches, described in §5.3. UFIT tracks the oracle accuracy with the least decline in performance.

k + 1 data sets. As comparison, we use an oracle classifier trained with full (k + 1) data knowledge that achieves very high accuracy; see §5.3.

We perform experiments on the following datasets, grouped into their evaluation area:

- 1. Never-seen-before novelty. To evaluate UFIT with respect to this property of new-normal, we use the EFND COVID-19 Fake News dataset from [Suprem and Pu, 2022a]. EFND contains 11 public fake news datasets that are semantically similar yet exhibit NNAD by capturing different types of misinformation on twitter and news articles in 2020.
- 2. Massive short campaigns. Here, we use the 4 yearly releases of the NELA dataset spanning 2018 through 2021 as a temporally scoped dataset with changing misinformation topics year-to-year. Each yearly release contains misinformation posts collected in that year, and exhibit NNAD relative to each other due to changes in misinformation campaigns.

5.2 Never-seen-before Novelty: efnd

Our key motivation for using EFND to evaluate never-seenbefore novelty, versus using traditional single-dataset evaluations, is the presence of NNAD between the EFND datasets. A thorough exploration of the pairwise novelty conducted in [Suprem and Pu, 2022a] shows fine-tuned classifiers trained on any single EFND dataset significantly underperform on the remaining datasets. With UFIT, we show in Table 1 and Fig. 5

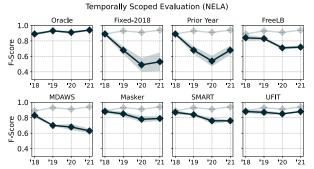


Figure 7: We compare UFIT to several approaches described in §5.3 to an oracle with complete knowledge of all k + 1 datasets

that when we train on one of the EFND datasets, the classifier's accuracy on remaining datasets is significantly higher than PTM. We compare to Masker [Moon *et al.*, 2021], which implements only masking, and SMART [Jiang *et al.*, 2019], which implements only smoothing. UFIT, which implements both semantic masking and smoothing, with the added constraint of high-density sets, outperforms Masker and SMART across multiple EFND datasets as training data, shown in Fig. 6.

There are several observations from Table 1, Fig. 5, and Fig. 6: (1) Supporting the conclusions of [Hendrycks *et al.*, 2020], the PTM classifier is more reliable than either Masker or SMART due to robustness of pre-trained LLMs. (2) UFIT's ID accuracy is overall lower than SMART's ID accuracy, primarily due to underfitting and reducing overall test accuracy slightly on in-distribution samples. This is also reflected in Masker's lower accuracy on ID vs SMART. (3) However, the slightly lower accuracy on ID is counteracted by significantly better performance in NNAD setting for UFIT, where we evaluate the classifier on the remaining EFND datasets. Masker sees on average a 20% drop in accuracy ($\pm 7\%$). SMART sees 25% drop in accuracy ($\pm 2\%$). UFIT, on the other hand, sees only 8% drop in accuracy ($\pm 3\%$).

5.3 Massive Short Campaigns: nela

Different from EFND, NELA contains yearly dataset releases; the timestamp is an important consideration for massive short campaigns, since we wish to explore impact of temporally scoped knowledge on classifier overfitting. That is, each year new misinformation topics emerge: NELA-20 contains novel COVID-19 misinformation, and NELA-19 contains novel election misinformation in the run-up to the 2020 primary elections in the US [Gruppi *et al.*, 2022]. Different from EFND, where we have explicitly ensured new-normal properties by including multiple datasets, NELA's long-term collection approach is sufficient for new-normal properties; we can see fixed classifier deterioration (Fixed-2018) in Fig. 7.

To fit the limited incremental evaluation approach, we take each yearly subset of NELA starting from 2019 as testing data and use the prior yearly subsets as training data across different backbones (*e.g.* $\{0, \dots, k-1, k\} \rightarrow k+1$). In addition to Masker and SMART, we also tested MDAWS [Li *et al.*, 2021] which trains a domain-invariant regularizer and FreeLB [Zhu *et al.*, 2020] which trains a adversarial perturbationbased smoothness regularizer (similar in spirit to SMART and MiDAS [Suprem and Pu, 2022b]).

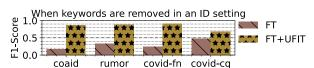


Figure 8: UFIT avoids overfitting on keywords. Conversely, when we mask keywords in an ID setting, FT classifier is worse than random guessing due to adversarial overlap in misinformation.

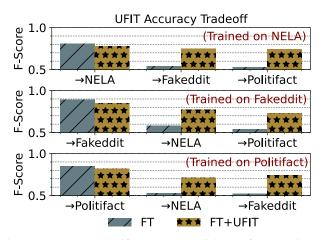


Figure 9: UFIT has significantly more reliable performance in the NNAD setting, with negligibly lower accuracy in ID setting (due to underfitting)

We show our results in Table 2 and Fig. 7; the latter contains 2 additional evaluations: Fixed-2018, where we take an AlBERT trained on NELA-2018 and use it for all years $(k \rightarrow \{k+1, k+2, \dots\})$, and Prior-Year $(k \rightarrow k+1)$, which uses an AlBERT trained on each prior year. Both experience degraded performance compared to using all available prior data (as we do in Table 2). MDAWS, which trains a domaininvariant representation, performs relatively poorly on the yearly subsets; we attribute this to the domain invariance representation that loses significant domain-specific information. Similarly, we attribute FreeLB's underperformance to the fact that it enforces smoothness on the latent space everywhere.

With UFIT, as before, we have combined masking and smoothness regularizing with the added constraint of focusing on the high-density proxies in the latent spaces. This combines the best impacts of masking (preventing keyword overfitting) and smoothness regularization (improving edge cases accuracy) within the latent space the classifier has already modeled.

5.4 Analysis of Controlled Underfitting

Reducing Overfitting. We show that UFIT explicitly reduces overfitting with a straightforward experiment. We take a fine-tuned model without UFIT (FT) and with UFIT (FT+UFIT) and test them in an ID setting; from the testing data, we mask the keywords identified by UFIT. Fig. 8 shows this experiment with EFND, where the x-axis is the training dataset. FT has significant deterioration when keywords are masked, compared to UFIT, which maintains high reliability. **Accuracy Tradeoff.** UFIT has negligibly lower accuracy (~ 1-5%) in an ID setting compared to a fine-tuned classifier that has overfit on the training data. In the NNAD setting, UFIT significantly outperforms the overfit variants by ~25%,

Testing Dataset	PTM L-Score PTM Acc.	FT-ID L-Score FT-ID Acc.	FT-NNAD L-Score FT-NNAD Acc.	UFIT L-Score UFIT Acc.
coaid	21.4 ± 1.4 0.63 ± 0.01	$6.5 {\pm} 0.8$ $0.91 {\pm} 0.01$	35.4 ± 5.3 0.65 ± 0.08	$\frac{10.3\pm2.8}{0.86\pm0.03}$
cov_rumor	$26.4{\pm}2.9$ $0.67{\pm}0.02$	8.3±0.7 0.87±0.02	$41.5 \pm 4.6 \\ 0.52 \pm 0.06$	$\underbrace{\frac{12.6 \pm 3.1}{0.79 \pm 0.02}}$
covid_cq	27.9 ± 1.6 0.56 ± 0.02	7.1±0.6 0.85±0.02	86.5±9.1 0.48±0.09	$\frac{16.1\pm3.5}{0.76\pm0.03}$
Summary	Baseline L Baseline Acc.	Very Low L High Acc.	Very High L Low Acc.	Low L Good Acc.

Table 3: Lipschitz scores (L-score) and Accuracy of PTM, FT, and FT+UFIT. L-score is computed by taking max of all proxy Lipschitz scores. Low L = More smooth.

due to combination of masking and regularization that improve generalized feature selection for misinformation detection in the latent space. We summarize these results in Fig. 9 with NNAD experiments using NELA, Fakeddit [Nakamura *et al.*, 2019], and Politifact [Shu *et al.*, 2020].

Intra-Proxy Regularization. We show the direct impact of smoothing by computing local Lipschitz scores [Urner and Ben-David, 2013] for PTM, fine-tuned classifier (FT) in an ID setting and NNAD setting, and FT+UFIT in an NNAD setting, plus corresponding accuracy in Table 3. FT-ID has the lowest L-score, indicating smoothest latent space around the testing data. FT in NNAD setting, due to overfitting on training data, has the highest L-score (relative to PTM as well), and lowest accuracy, indicating poor generalization on testing data. UFIT achieves higher smoothness (lower L score) than FT in NNAD due to regularization so that even with new-normal, it maintains high accuracy relative to FT in ID setting.

6 Conclusion

Misinformation exhibits two key properties we call newnormal: (i) never-seen-before novelty, which creates transient uncertainty in classifier predictions by introducing novel text vectors for fake news, and (ii) massive short campaigns, where new misinformation continuously replaces existing topics in the stream. Existing misinformation detection approaches that use a single gold dataset for training and testing are limited under these new-normal challenges, since they can overfit to non-generalizable strong signals in their training data. We proposed UFIT, a controlled underfitting method to carefully reduce the degree of overfitting in classifiers to adapt them for the new-normal setting of misinformation detection.

UFIT combines semantic masking and smoothness regularization in distinct high-density clusters in the latent space and improves reliability in the new-normal setting by creating classifiers that do not have explicit over-reliance on strong signals in training data. UFIT differs from most regularization methods by explicitly underfitting high-density regions of the latent space where classifiers tend to overfit.

UFIT is a promising solution for addressing overfitting in fine-tuned classifiers in the NNAD setting, particularly in adversarial domains such as misinformation detection where reliability is crucial. We hope UFIT will aid in further research on quantifying and detecting new-normal properties as and when they occur, as well as developing efficient techniques for such scenarios.

References

- [Agarwal and Nenkova, 2022] Oshin Agarwal and Ani Nenkova. Temporal effects on pre-trained models for language processing tasks. *ACL*, 10:904–921, 09 2022.
- [Allcott and Gentzkow, 2017] Hunt Allcott and Matthew Gentzkow. Social media and fake news in the 2016 election. *Journal of Economic Perspectives*, 31(2):211–36, May 2017.
- [Cui et al., 2021] Yiming Cui, Wanxiang Che, Ting Liu, Bing Qin, and Ziqing Yang. Pre-training with whole word masking for chinese bert. *IEEE/ACM Transactions on Audio*, *Speech, and Language Processing*, 29:3504–3514, 2021.
- [Devlin *et al.*, 2018] Jacob Devlin, Ming-Wei Chang, Kenton Lee, and Kristina Toutanova. Bert: Pre-training of deep bidirectional transformers for language understanding. *arXiv preprint arXiv:1810.04805*, 2018.
- [Dhingra *et al.*, 2022] Bhuwan Dhingra, Jeremy R Cole, Julian Martin Eisenschlos, Daniel Gillick, Jacob Eisenstein, and William W Cohen. Time-aware language models as temporal knowledge bases. *ACL*, 10:257–273, 2022.
- [D'Ulizia *et al.*, 2021] Arianna D'Ulizia, Maria Chiara Caschera, Fernando Ferri, and Patrizia Grifoni. Fake news detection: a survey of evaluation datasets. *PeerJ Computer Science*, 7:e518, 2021.
- [Enders *et al.*, 2020] Adam M Enders, Joseph E Uscinski, Casey Klofstad, and Justin Stoler. The different forms of covid-19 misinformation and their consequences. *The Harvard Kennedy School Misinformation Review*, 2020.
- [Gama *et al.*, 2014] João Gama, Indrė Žliobaitė, Albert Bifet, Mykola Pechenizkiy, and Abdelhamid Bouchachia. A survey on concept drift adaptation. *ACM computing surveys* (*CSUR*), 46(4):1–37, 2014.
- [Gruppi *et al.*, 2022] Maurício Gruppi, Benjamin D Horne, and Sibel Adalı. Nela-gt-2021: A large multi-labelled news dataset for the study of misinformation in news articles. *AAAI Web and Social Media*, 2022.
- [Hendrycks et al., 2020] Dan Hendrycks, Xiaoyuan Liu, Eric Wallace, Adam Dziedzic, Rishabh Krishnan, and Dawn Song. Pretrained transformers improve out-of-distribution robustness. In Proceedings of the 58th Annual Meeting of the Association for Computational Linguistics, pages 2744–2751, Online, July 2020. ACL.
- [Huang et al., 2021] Jinmiao Huang, Waseem Gharbieh, Han Suk Shim, and Eugene Kim. Query-by-example keyword spotting system using multi-head attention and softtriple loss. In *ICASSP*, pages 6858–6862. IEEE, 2021.
- [Hussna et al., 2021] Asma Ul Hussna, Iffat Immami Trisha, Md Sanaul Karim, and Md Golam Rabiul Alam. Covid-19 fake news prediction on social media data. In 2021 IEEE Region 10 Symposium (TENSYMP), pages 1–5. IEEE, 2021.
- [Jiang et al., 2018] Heinrich Jiang, Been Kim, Melody Guan, and Maya Gupta. To trust or not to trust a classifier. Advances in neural information processing systems, 31, 2018.

- [Jiang *et al.*, 2019] Haoming Jiang, Pengcheng He, Weizhu Chen, Xiaodong Liu, Jianfeng Gao, and Tuo Zhao. Smart: Robust and efficient fine-tuning for pre-trained natural language models through principled regularized optimization. *ACL*, 2019.
- [Koh *et al.*, 2021] Pang Wei Koh, Shiori Sagawa, Henrik Marklund, Sang Michael Xie, Marvin Zhang, Akshay Balsubramani, Weihua Hu, Michihiro Yasunaga, Richard Lanas Phillips, Irena Gao, et al. Wilds: A benchmark of in-the-wild distribution shifts. In *International Conference on Machine Learning*, pages 5637–5664. PMLR, 2021.
- [La Malfa and Kwiatkowska, 2022] Emanuele La Malfa and Marta Kwiatkowska. The king is naked: on the notion of robustness for natural language processing. In *AAAI*, volume 36, pages 11047–11057, 2022.
- [Lee *et al.*, 2020] Cheolhyoung Lee, Kyunghyun Cho, and Wanmo Kang. Mixout: Effective regularization to finetune large-scale pretrained language models. *ICLR*, 2020.
- [Li et al., 2017] Da Li, Yongxin Yang, Yi-Zhe Song, and Timothy M Hospedales. Deeper, broader and artier domain generalization. In Proceedings of the IEEE international conference on computer vision, pages 5542–5550, 2017.
- [Li et al., 2021] Yichuan Li, Kyumin Lee, Nima Kordzadeh, Brenton Faber, Cameron Fiddes, Elaine Chen, and Kai Shu. Multi-source domain adaptation with weak supervision for early fake news detection. In 2021 IEEE Big Data, pages 668–676. IEEE, 2021.
- [Liu *et al.*, 2020] Liyuan Liu, Xiaodong Liu, Jianfeng Gao, Weizhu Chen, and Jiawei Han. Understanding the difficulty of training transformers. *EMNLP*, 2020.
- [Luo *et al.*, 2019] Hao Luo, Youzhi Gu, Xingyu Liao, Shenqi Lai, and Wei Jiang. Bag of tricks and a strong baseline for deep person re-identification. In *Proceedings of the IEEE/CVF conference on computer vision and pattern recognition workshops*, pages 0–0, 2019.
- [Masud *et al.*, 2010] Mohammad Masud, Jing Gao, Latifur Khan, Jiawei Han, and Bhavani M Thuraisingham. Classification and novel class detection in concept-drifting data streams under time constraints. *IEEE Trans. on Knowledge and Data Eng.*, 23(6):859–874, 2010.
- [Meese et al., 2020] James Meese, Jordan Frith, and Rowan Wilken. Covid-19, 5g conspiracies and infrastructural futures. *Media International Australia*, 177(1):30–46, 2020.
- [Moon *et al.*, 2021] Seung Jun Moon, Sangwoo Mo, Kimin Lee, Jaeho Lee, and Jinwoo Shin. Masker: Masked keyword regularization for reliable text classification. In *AAAI*, volume 35, pages 13578–13586, 2021.
- [Nakamura *et al.*, 2019] Kai Nakamura, Sharon Levy, and William Yang Wang. r/fakeddit: A new multimodal benchmark dataset for fine-grained fake news detection. *LREC*, 2019.
- [Nan et al., 2021] Qiong Nan, Juan Cao, Yongchun Zhu, Yanyan Wang, and Jintao Li. Mdfend: Multi-domain fake news detection. In ACM CIKM, pages 3343–3347, 2021.

- [Qian *et al.*, 2019] Qi Qian, Lei Shang, Baigui Sun, Juhua Hu, Hao Li, and Rong Jin. Softtriple loss: Deep metric learning without triplet sampling. In *CVPR*, pages 6450–6458, 2019.
- [Shu et al., 2020] Kai Shu, Deepak Mahudeswaran, Suhang Wang, Dongwon Lee, and Huan Liu. Fakenewsnet: A data repository with news content, social context, and spatiotemporal information for studying fake news on social media. *Big Data*, 8(3):171–188, 2020. PMID: 32491943.
- [Suprem and Pu, 2022a] Abhijit Suprem and Calton Pu. Evaluating generalizability of fine-tuned models for fake news detection. *IEEE CIC*, 2022.
- [Suprem and Pu, 2022b] Abhijit Suprem and Calton Pu. Midas: Multi-integrated domain adaptive supervision for fake news detection. *CoRR*, 2022.
- [Suprem *et al.*, 2020] Abhijit Suprem, Joy Arulraj, Calton Pu, and Joao Ferreira. Odin: Automated drift detection and recovery in video analytics. *Proc. VLDB Endow.*, 13(12), 2020.
- [Suprem *et al.*, 2022a] Abhijit Suprem, Sanjyot Vaidya, Joao Eduardo Ferreira, and Calton Pu. Time-aware datasets are adaptive knowledgebases for the new normal. *CoRR*, 2022.
- [Suprem *et al.*, 2022b] Abhijit Suprem, Sanjyot Vaidya, Avinash Venugopal, Joao Eduardo Ferreira, and Calton Pu. Ednaml: A declarative api and framework for reproducible deep learning. *CoRR*, 2022.
- [Urner and Ben-David, 2013] Ruth Urner and Shai Ben-David. Probabilistic lipschitzness a niceness assumption for deterministic labels. In *Learning Faster from Easy Data-Workshop, NeurIPS*, volume 2, page 1, 2013.
- [Vaswani et al., 2017] Ashish Vaswani, Noam Shazeer, Niki Parmar, Jakob Uszkoreit, Llion Jones, Aidan N Gomez, Łukasz Kaiser, and Illia Polosukhin. Attention is all you need. *NeurIPS*, 30, 2017.
- [Wahle et al., 2022] Jan Philip Wahle, Nischal Ashok, Terry Ruas, Norman Meuschke, Tirthankar Ghosal, and Bela Gipp. Testing the generalization of neural language models for covid-19 misinformation detection. In *International Conference on Information*, pages 381–392. Springer, 2022.
- [Wern Teh *et al.*, 2020] Eu Wern Teh, Terrance DeVries, and Graham W Taylor. Proxynca++: Revisiting and revitalizing proxy neighborhood component analysis. *ECCV*, 2020.
- [Zhou and Zafarani, 2020] Xinyi Zhou and Reza Zafarani. A survey of fake news: Fundamental theories, detection methods, and opportunities. *ACM Computing Surveys (CSUR)*, 53(5):1–40, 2020.
- [Zhou et al., 2022] Kaiyang Zhou, Ziwei Liu, Yu Qiao, Tao Xiang, and Chen Change Loy. Domain generalization: A survey. IEEE Transactions on Pattern Analysis and Machine Intelligence, 2022.
- [Zhu *et al.*, 2020] Chen Zhu, Yu Cheng, Zhe Gan, Siqi Sun, Tom Goldstein, and Jingjing Liu. Freelb: Enhanced adversarial training for language understanding. *ICLR*, 2020.