Equivalence of Two Expressions of Principal Line

Cheng-Yen Hsu, Hsin-Yi Chen and Jen-Hui Chuang

Abstract—Geometry-based camera calibration using principal line is more precise and robust than calibration using optimization approaches; therefore, several researches try to re-derive the principal line from different views of 2D projective geometry to increase alternatives of the calibration process. In this report, algebraical equivalence of two expressions of principal line, one derived w.r.t homography and the other using for two sets of orthogonal vanishing points, is proved. Moreover, the extension of the second expression to incorporate infinite vanishing point is carried out with simple mathematics.

Index Terms—Camera calibration, homography, principal line, vanishing points

I. INTRODUCTION

Geometry-based camera calibration is more precise and robust than traditional calibration approaches based on algebraic optimization [1-3] due to the consideration of camera parameters individually. Chen [4] exploited geometric relationship between a vanishing line on image plane and a plane which contains optical center and principal point (PP), and is perpendicular to object plane, to sequentially derive three rotation angles, three translation distances and a focal length. However, the use of non-planar calibrated target, limit its usage. Chuang et al. [5-7] consider similar geometry but formally define principal line (PL) as the axis of symmetry of the 3D plane containing a checkerboard pattern (CB plane), i.e., a symmetric image pattern corresponds to a symmetric pattern on the CB plane.

Fig. 1 illustrates the geometry of a PL, wherein both *x*-axis and *X*-axis are parallel to the intersection of the two plane and *y*-axis correspond to the PL. As each PL thus defined for each camera-pattern pose will pass through the camera principal point (PP), the PP can then be estimated by finding the intersection of linearly independent PLs, possibly from a least square solution. Moreover, outliers in checkerboard patterns can also be identified easily in the early stage of calibration and removed from the subsequent estimation of other camera parameters.

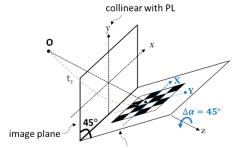




Figure 1. The geometry of a PL.

Wang et al. [8] rederive the same closed-from solution of PL for light field camera calibration. The same geometric relationship among image plane, a rectangle plane, and PL is considered with a different projection model, i.e., a new homography is derived according to projection model of the standard light field camera. Although the derivation of PL starts from line equations of four edges of a rectangular pattern, the final results are exactly the same as [7]. Higher accuracy is also demonstrated with the final results obtained from their PL-based calibration algorithm.

In [9], Yang and Zhao derive a different closed-from expression of PL for orthogonal vanishing points. Without knowing the homography between image plane and CB plane, as in [7], two sets of orthogonal vanishing points projected from the 3D space are used for PL derivation, with experimental results showing comparable accuracy in the calibration results. However, no proof of the equivalence of two closed-form expressions of PL are elaborated in [9]. Moreover, the expression in [9] is derived for *finite* orthogonal vanishing points (nonparallel image lines), while there is no such constraint in [7].

In this report, to address the above issues, the two PL expressions are first reviewed in Sec. II, followed by the proof of their equivalence in Sec. III. Then, simple extensions of the PL expression in [9] for *infinite* orthogonal vanishing points are provided in Sec. IV, before some concluding remarks are given in Sec. V.

II. RELATED WORK

The principal line introduced in [7] plays an important role in the camera calibration, as a PL can be obtained for each checkerboard pattern and will pass through the principal point of the camera. Therefore, the PP can be determined as the intersection of a set of linearly independent PLs. Based on mathematical derivations provided in [7], if the homographic relationship between a CB plane and the image plane is represented by the homography matrix,

$$H = \begin{bmatrix} h_1 & h_2 & h_3 \\ h_4 & h_5 & h_6 \\ h_7 & h_8 & h_9 \end{bmatrix}$$
(1)

the principal line can be expressed as

$$(-h_1h_8 + h_2h_7)u + (-h_4h_8 + h_5h_7)v + c = 0, \quad (2)$$

where c =

$$-\frac{(h_2^2+h_5^2-h_1^2-h_4^2)h_7h_8+(h_1h_2+h_4h_5)(h_7^2-h_8^2)}{h_7^2+h_8^2}$$

On the other hand, a different expression of PL is also derived in [9] based on orthogonal vanishing points (OVPs) of a planar scene. In particular, given the first set of two OVPs ($P_{v1} = (m_1, n_1, 1)$ and $P_{v2} = (m_2, n_2, 1)$), and the second set ($P_{v3} = (m_3, n_3, 1)$, and $P_{v4} = (m_4, n_4, 1)$), the PL can be expressed as

$$(m_2 - m_1)u + (n_2 - n_1)v + c = 0, (3)$$

where c =

$$-[(m_2-m_1)\frac{m_1m_2-m_3m_4}{m_1+m_2-m_3-m_4}+(n_2-n_1)\frac{n_1n_2-n_3n_4}{n_1+n_2-n_3-n_4}]$$

In this report, the equivalence of the two expressions of PL, i.e., Equations (2) and (3), will first be derived in the next section, for two sets of (finite) orthogonal vanishing points of two squares on the CB plane, as shown in Fig. 2, following procedure outlined in [9] for a homographic transformation between image plane and CB plane. Similar derivations for more general situations will be considered in Sec. IV.

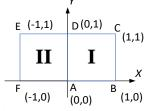


Figure 2. Two unit squares used in this report to prove the equivalence of (2) and (3).

III. SHOWING THE EQUIVALENCE OF (2) AND (3)

A. Obtaining P_{v1} and P_{v2}

Consider the homogeneous coordinates of the four vertices of Square I, i.e., A = (0,0,1), B = (1,0,1), C = (1,1,1), and D = (0,1,1). Based on the homography matrix given in (1), the homogeneous coordinates of images of these vertices can be expressed as

$$A' = \begin{bmatrix} \frac{h_3}{h_9} \\ \frac{h_6}{h_9} \\ 1 \end{bmatrix}, \quad B' = \begin{bmatrix} \frac{h_1 + h_3}{h_7 + h_9} \\ \frac{h_4 + h_6}{h_7 + h_9} \\ 1 \end{bmatrix},$$
$$C' = \begin{bmatrix} \frac{h_1 + h_2 + h_3}{h_7 + h_8 + h_9} \\ \frac{h_4 + h_5 + h_6}{h_7 + h_8 + h_9} \\ 1 \end{bmatrix}, \quad D' = \begin{bmatrix} \frac{h_2 + h_3}{h_8 + h_9} \\ \frac{h_5 + h_6}{h_8 + h_9} \\ 1 \end{bmatrix}.$$
(4)

In this subsection, it is assumed that P_{v_1} is the intersection of the $\overrightarrow{A'B'}$ and $\overrightarrow{C'D'}$ and P_{v_2} is the intersection of the $\overrightarrow{A'D'}$ and $\overrightarrow{B'C'}$. For P_{v_1} , we first calculate the directional vector

$$\overline{A'B'} = \begin{bmatrix} \frac{h_1h_9 - h_3h_7}{h_9(h_7 + h_9)} \\ \frac{h_4h_9 - h_6h_7}{h_9(h_7 + h_9)} \end{bmatrix}.$$
(5)

Assume $\overline{A'B'}$ exists, both h_9 and (h_7+h_9) will be nonzero, and we have

$$\overline{A'B'} = \begin{bmatrix} h_1 h_9 - h_3 h_7 \\ h_4 h_9 - h_6 h_7 \end{bmatrix},$$
(6)

and the line equation of $\overrightarrow{A'B'}$ can be expressed as

$$(h_4h_9 - h_6h_7)u + (-h_1h_9 + h_3h_7)v + Constant1 = 0$$
(7)

By substituting A' in equation (4) into (7), we will have

$$Constant1 = -h_3h_4 + h_1h_6.$$
(8)

Similarly, the line equation of $\overleftarrow{C'D'}$ can be expressed as

$$(h_5h_7 + h_6h_7 - h_4h_8 - h_4h_9)u + (-h_2h_7 - h_3h_7 + h_1h_8 + h_1h_9)v + Constant2 = 0. (9)$$

By substituting D' in equation (4) into (9), we will have

$$Constant2 = h_2 h_4 + h_3 h_4 - h_1 h_5 - h_1 h_6$$
(10)

Therefore, P_{v1} can be obtained as the intersection of the two lines represented by (7) and (9), e.g., by evaluating the outer product

$$P_{\nu 1} = \overleftarrow{A'B'} \times \overleftarrow{C'D'} = \begin{vmatrix} \vec{i} & \vec{j} & \vec{k} \\ a_1 & b_1 & c_1 \\ a_2 & b_2 & c_2 \end{vmatrix}, \quad (11)$$

where a_i , b_i , and c_i are the coefficients in (7) and (9). Then, the three components in (11) can be evaluated as

$$M_{1} = b_{1}c_{2} - b_{2}c_{1}$$

= $h_{1}(-h_{2}h_{4}h_{9} + h_{2}h_{6}h_{7} - h_{1}h_{6}h_{8}$
+ $h_{1}h_{5}h_{9} - h_{3}h_{5}h_{7} + h_{3}h_{4}h_{8})$
= $h_{1} \cdot \det(H),$ (12)

$$N_{1} = c_{1}a_{2} - c_{2}a_{1}$$

= $h_{4}(-h_{2}h_{4}h_{9} + h_{2}h_{6}h_{7} - h_{1}h_{6}h_{8}$
+ $h_{1}h_{5}h_{9} - h_{3}h_{5}h_{7} + h_{3}h_{4}h_{8})$
= $h_{4} \cdot \det(H),$ (13)

and

$$k_{1} = a_{1}b_{2} - a_{2}b_{1}$$

= $h_{7}(-h_{2}h_{4}h_{9} + h_{2}h_{6}h_{7} - h_{1}h_{6}h_{8} + h_{1}h_{5}h_{9} - h_{3}h_{5}h_{7} + h_{3}h_{4}h_{8})$
= $h_{7} \cdot \det(H),$ (14)

or, if $k_1 \neq 0$,

$$P_{\nu 1} = (m_1, n_1, 1) = \left(\frac{h_1}{h_7}, \frac{h_4}{h_7}, 1\right).$$
(15)

Note that if no three vertices of Square I are colinear, we will have det(H) $\neq 0$ as the homographic transformation is bijection. Besides, if P_{v1} does not locate at infinity we will have $h_7 \neq 0$.

As for obtaining the location of P_{v2} , the exact procedure used to derive (7) and (9) can be employed, and line equations of $\overrightarrow{A'D'}$ and $\overrightarrow{B'C'}$ can be found as

$$(h_4h_9 - h_6h_7)u + (-h_1h_9 + h_3h_7)v - h_3h_5 + h_2h_6 = 0$$
(16)

and

$$(h_5h_7 + h_5h_9 - h_4h_8 - h_6h_8)u +(-h_2h_7 - h_2h_9 + h_1h_8 + h_3h_8)v -h_1h_5 - h_3h_5 + h_2h_4 + h_2h_6 = 0,$$
(17)

respectively

Thus, the three components of the intersection of $\overline{A'D'}$ and $\overleftarrow{B'C'}$ can be obtained, similar to that formulated in (11), as

$$M_{2} = h_{2}(h_{1}h_{5}h_{9} - h_{2}h_{4}h_{9} + h_{3}h_{4}h_{8} - h_{3}h_{5}h_{7} + h_{2}h_{6}h_{7} + h_{1}h_{6}h_{8}) = h_{2} \cdot \det(H), \qquad (18)$$

$$N_{2} = h_{5}(-h_{3}h_{5}h_{7} + h_{3}h_{4}h_{8} + h_{2}h_{6}h_{7} + h_{1}h_{5}h_{9} - h_{2}h_{4}h_{9} - h_{1}h_{6}h_{8})$$

= $h_{5} \cdot \det(H)$, (19)

and

$$k_{2} = h_{8}(h_{1}h_{5}h_{9} + h_{2}h_{6}h_{7} - h_{1}h_{6}h_{8} - h_{2}h_{4}h_{9} - h_{3}h_{5}h_{7} + h_{3}h_{4}h_{8})$$

= $h_{8} \cdot \det(H)$, (20)

Or, if $k_2 \neq 0$,

$$P_{\nu 2} = (m_2, n_2, 1) = \left(\frac{h_2}{h_8}, \frac{h_5}{h_8}, 1\right).$$
(21)

B. Obtaining P_{ν_3} and P_{ν_4}

Consider Square II in Fig. 2, and homogeneous coordinates of its two vertices E = (-1,1,1) and F = (-1,0,1). Based on the homography matrix in (1), the homogeneous coordinates of images of these two vertices can be expressed as

$$E^{-} = \begin{bmatrix} \frac{-h_1 + h_2 + h_3}{-h_7 + h_8 + h_9} \\ \frac{-h_4 + h_5 + h_6}{-h_7 + h_8 + h_9} \end{bmatrix}, \quad F^{-} = \begin{bmatrix} \frac{-h_1 + h_3}{h_7 + h_9} \\ \frac{-h_4 + h_6}{h_7 + h_9} \\ 1 \end{bmatrix}.$$
(22)

Therefore, another pair of orthogonal vanishing points can be identified as the intersection of $\overrightarrow{A'C'}$ and $\overleftarrow{D'F'}$ (P_{v3}) and the intersection of $\overrightarrow{A'E'}$ and $\overrightarrow{B'D'}$ (P_{v4}).

By procedure adopted earlier to find other line equations, line equations of $\overrightarrow{D'F'}$ and $\overrightarrow{A'C'}$ can be found as

$$(-h_5h_7 + h_5h_9 - h_6h_7 + h_4h_8 + h_4h_9 - h_6h_8)u + (-h_1h_8 - h_1h_9 + h_3h_8 + h_2h_7 - h_2h_9 + h_3h_7)v + (-h_2h_4 + h_2h_6 - h_3h_4 + h_1h_5 + h_1h_6 - h_3h_5) = 0$$
(23)

and

$$(h_6h_7 + h_6h_8 - h_4h_9 - h_5h_9)u +(h_1h_9 + h_2h_9 - h_3h_7 - h_3h_8)v +(h_3h_4 + h_5h_5 - h_1h_6 - h_2h_6) = 0,$$
(24)

respectively, and the outer product in (11) can again be adopted to find the three components of $P_{\nu 3}$ as

$$M_{3} = -(h_{1} + h_{2})(h_{1}h_{5}h_{9} + h_{2}h_{6}h_{7} - h_{1}h_{6}h_{8} + h_{2}h_{4}h_{9} - h_{3}h_{5}h_{7} + h_{3}h_{4}h_{8})$$

= -(h_{1} + h_{2}) \cdot det(H), (25)

$$N_{3} = -(h_{4} + h_{5})(h_{1}h_{5}h_{9} + h_{2}h_{6}h_{7} - h_{1}h_{6}h_{8} -h_{2}h_{4}h_{9} - h_{3}h_{5}h_{7} + h_{3}h_{4}h_{8}) = -(h_{4} + h_{5}) \cdot \det(H),$$
(26)

and

$$k_{3} = -(h_{7} + h_{8})(h_{1}h_{5}h_{9} + h_{2}h_{6}h_{7} - h_{1}h_{6}h_{8} -h_{2}h_{4}h_{9} - h_{3}h_{5}h_{7} + h_{3}h_{4}h_{8}) = -(h_{7} + h_{8}) \cdot \det(H),$$
(27)

or

$$P_{\nu 3} = (m_3, n_3, 1) = \left(\frac{h_1 + h_2}{h_7 + h_8}, \frac{h_4 + h_5}{h_7 + h_8}, 1\right).$$
(28)

Similar to the derivation of (23) and (24), we can obtain line equations of $\overrightarrow{A'E'}$ and $\overrightarrow{B'D'}$ as

$$(h_4h_9 + h_6h_8 - h_6h_7 - h_5h_9)u +(h_3h_7 + h_2h_9 - h_1h_9 - h_3h_8)v +(h_1h_6 + h_3h_5 - h_3h_4 - h_2h_6) = 0$$
(29)

and

$$(h_4h_8 + h_4h_9 + h_6h_8 - h_5h_7 - h_5h_9 - h_6h_7)u +(h_2h_7 + h_2h_9 + h_3h_7 - h_1h_8 - h_1h_9 - h_3h_8)v +(h_1h_5 + h_1h_6 + h_3h_5 - h_2h_4 - h_2h_6 - h_3h_4) = 0,$$
(30)

respectively, and the three components of $P_{\nu 4}$ as

$$M_{4} = (h_{1} - h_{2})(h_{2}h_{6}h_{7} - h_{1}h_{6}h_{8} - h_{3}h_{5}h_{7} + h_{3}h_{4}h_{8} + h_{1}h_{5}h_{9} + h_{2}h_{4}h_{9})$$

= $(h_{1} - h_{2})(S) = (h_{1} - h_{2}) \cdot \det(H)$, (31)

$$N_{4} = (h_{4} - h_{5})(h_{1}h_{5}h_{9} - h_{2}h_{4}h_{9} - h_{1}h_{6}h_{8} +h_{2}h_{6}h_{7} - h_{3}h_{5}h_{7} + h_{3}h_{4}h_{8}) = (h_{4} - h_{4})(S) = (h_{4} - h_{5}) \cdot \det(H),$$
(32)

and

$$k_{4} = (h_{7} - h_{8})(h_{3}h_{4}h_{8} - h_{3}h_{5}h_{7} - h_{2}h_{4}h_{9} + h_{1}h_{5}h_{9} - h_{1}h_{6}h_{8} + h_{2}h_{6}h_{7}) = (h_{7} - h_{8})(S) = (h_{7} - h_{8}) \cdot \det(H),$$
(33)

or

$$P_{\nu 4} = (m_4, n_4, 1) = \left(\frac{h_1 - h_2}{h_7 - h_8}, \frac{h_4 - h_5}{h_7 - h_8}, 1\right).$$
(34)

C. The equivalence of (2) and (3)

To find the principal line according to the formulation elaborated in [9], equations of the four vanishing points, i.e., (15), (21), (28), and (34), can be substituted into (3) directly, or

$$\left(\frac{h_2h_7 - h_1h_8}{h_7h_8}\right)u + \left(\frac{h_5h_7 - h_4h_8}{h_7h_8}\right)v + c = 0, \quad (35)$$

with

$$c = -\left\{ \left(\frac{h_2}{h_8} - \frac{h_1}{h_7} \right) \left[\frac{\left(\frac{h_1}{h_7} \cdot \frac{h_2}{h_8} \right) - \left(\frac{h_1 + h_2}{h_7 + h_8} \right) \left(\frac{h_1 - h_2}{h_7 - h_8} \right)}{\left(\frac{h_1}{h_7} + \frac{h_2}{h_8} - \frac{h_1 + h_2}{h_7 + h_8} - \frac{h_1 - h_2}{h_7 - h_8} \right)}{\left(\frac{h_4}{h_7} \cdot \frac{h_5}{h_8} \right) - \left(\frac{h_4 + h_5}{h_7 + h_8} \right) \left(\frac{h_4 - h_5}{h_7 - h_8} \right)}{\left(\frac{h_1}{h_7} + \frac{h_2}{h_8} - \frac{h_1 + h_2}{h_7 + h_8} - \frac{h_1 - h_2}{h_7 - h_8} \right)} \right] \right\}.$$

$$= -\left\{ \left(\frac{h_2 h_7 - h_1 h_8}{h_7 h_8} \right) \left[\frac{\left(\frac{h_1 h_2 h_7^2 - h_1 h_2 h_8^2 - h_1^2 h_7 h_8 - h_2^2 h_7 h_8}{h_7 h_8} - \frac{h_1 h_2 h_7^2 - h_1 h_2 h_8^2 - h_1^2 h_7 h_8 - h_2^2 h_7 h_8}{(h_2 h_7 - h_1 h_8) (h_7^2 + h_8^2)} \right] \right\}.$$

$$- \frac{\left(\frac{h_2^2 + h_5^2 - h_1^2 - h_4^2 h_7 h_8 + (h_1 h_2 + h_4 h_5) (h_7^2 - h_8^2)}{h_7 h_8 (h_7^2 + h_8^2)} \right]}{(36)}$$

As $h_7h_8 \neq 0$ is the condition for the existence of both (15) and (21), (35) is essentially the same as (2). Therefore, we can conclude that (2) and (3) are mathematically equivalent.

IV. EXTENSION FOR MORE GENERAL SITUATIONS

In this section, the equivalence of Equations (2) and (3) will be derived for more general situations which include: (i) the existence of an arbitrary orientation of the two sets of OVPs and (ii) the existence of *infinite* vanishing point. To that end, a simple way of deriving the OVPs is first presented.

A. A simple and intuitive way of deriving OVPs

Assume the plane containing the two squares shown in Fig. 2 is the *X*-*Y* plane in the 3D space. As \overleftrightarrow{AB} and \overleftrightarrow{DC} are parallel, their intersection can be expressed in homogeneous coordinate as $(1,0,0,0)^T$. According to the projective geometry the projection of $(1,0,0,0)^T$ on the image plane, i.e., P_{v1} , can be expressed as $\lambda_1 P_{v1} = K[R T](1,0,0,0)^T$ based on a pinhole camera model with intrinsic matrix *K*, rotation matrix *R* and translation vector *T*, and for some constant λ_1 . Therefore, the corresponding vanishing point P_{v1} , and the OVP associated

with \overrightarrow{AD} and \overrightarrow{BC} , or P_{v2} , can be expressed as

$$\lambda_{1}P_{\nu 1} = K[R T] \begin{bmatrix} 1\\0\\0\\0 \end{bmatrix} = K[r_{1} r_{2} r_{3} T] \begin{bmatrix} 1\\0\\0\\0 \end{bmatrix} = K[r_{1} r_{2} T] \begin{bmatrix} 1\\0\\0\\0 \end{bmatrix}$$
$$= H \begin{bmatrix} 1\\0\\0\\0 \end{bmatrix} = \begin{bmatrix} h_{1} & h_{2} & h_{3}\\h_{4} & h_{5} & h_{6}\\h_{7} & h_{8} & h_{9} \end{bmatrix} \begin{bmatrix} 1\\0\\0\\0 \end{bmatrix} = \begin{bmatrix} h_{1}\\h_{4}\\h_{7} \end{bmatrix}, \quad (37)$$

and for some constant λ_2 ,

$$\lambda_2 P_{\nu_2} = K[R \ T] \begin{bmatrix} 0\\1\\0\\0 \end{bmatrix} = K[r_1 \ r_2 \ r_3 \ T] \begin{bmatrix} 0\\1\\0\\0 \end{bmatrix} = K[r_1 \ r_2 \ T] \begin{bmatrix} 0\\1\\0\\0 \end{bmatrix}$$
$$= H \begin{bmatrix} 0\\1\\0\\0 \end{bmatrix} = \begin{bmatrix} h_1 \ h_2 \ h_3\\h_4 \ h_5 \ h_6\\h_7 \ h_8 \ h_9 \end{bmatrix} \begin{bmatrix} 0\\1\\0\\0 \end{bmatrix} = \begin{bmatrix} h_2\\h_5\\h_8 \end{bmatrix}, (38)$$

respectively.

Similarly, the following expressions can be obtained for $P_{\nu 3}$ and $P_{\nu 4}$, respectively, as

$$\lambda_{3}P_{\nu3} = H \begin{bmatrix} 1\\1\\0 \end{bmatrix} = \begin{bmatrix} h_{1} & h_{2} & h_{3}\\h_{4} & h_{5} & h_{6}\\h_{7} & h_{8} & h_{9} \end{bmatrix} \begin{bmatrix} 1\\1\\0 \end{bmatrix} = \begin{bmatrix} h_{1} + h_{2}\\h_{4} + h_{5}\\h_{7} + h_{8} \end{bmatrix}$$
(39)

and

$$\lambda_4 P_{\nu 4} = H \begin{bmatrix} -1\\1\\0 \end{bmatrix} = \begin{bmatrix} h_1 & h_2 & h_3\\h_4 & h_5 & h_6\\h_7 & h_8 & h_9 \end{bmatrix} \begin{bmatrix} -1\\1\\0 \end{bmatrix} = \begin{bmatrix} -h_1 + h_2\\-h_4 + h_5\\-h_7 + h_8 \end{bmatrix}.$$
(40)

It is easy to see that for finite OVPs, (37) to (40) can be directly rewritten in form of their counterparts in Sec. III, i.e., (15), (21), (28), and (34).

B. PL for arbitrarily oriented two sets of OVPs

In Sec. III, OVPs P_{v1} , P_{v2} , P_{v3} and P_{v4} are considered for equally spaced directions of 0°, 90°, 45°, and 135° obtained the two unit squares shown in Fig. 2. Without loss of generality, assume one set of OVPs correspond directions of 0° and 90°, we can use the rectangle shown in Fig. 3, in place of Square I in Fig. 2, to extend our derivation to the more general case wherein directions of the second set of OVPs do not correspond to 45° or 135°. While there will be no change to P_{v1} and P_{v2} , new expressions of for P_{v3} and P_{v4} can be obtained, similar to that done in (39) and (40), as

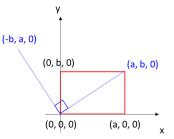


Figure 3. A rectangle pattern with a new set of OVPs.

$$\lambda_{3}P_{\nu3} = H \begin{bmatrix} a \\ b \\ 0 \end{bmatrix} = \begin{bmatrix} h_{1} & h_{2} & h_{3} \\ h_{4} & h_{5} & h_{6} \\ h_{7} & h_{8} & h_{9} \end{bmatrix} \begin{bmatrix} a \\ b \\ 0 \end{bmatrix} = \begin{bmatrix} ah_{1} + bh_{2} \\ ah_{4} + bh_{5} \\ ah_{7} + bh_{8} \end{bmatrix}$$
(41)

$$\lambda_{4}P_{\nu4} = H \begin{bmatrix} -b \\ a \\ 0 \end{bmatrix} = \begin{bmatrix} h_{1} & h_{2} & h_{3} \\ h_{4} & h_{5} & h_{6} \\ h_{7} & h_{8} & h_{9} \end{bmatrix} \begin{bmatrix} -b \\ a \\ 0 \end{bmatrix}$$
$$= \begin{bmatrix} -bh_{1} + ah_{2} \\ -bh_{4} + ah_{5} \\ -bh_{7} + ah_{8} \end{bmatrix}.$$
(42)

By substituting P_{v1} to P_{v4} into (3), with new expressions of

$$P_{\nu 3} = \left(\frac{ah_1 + bh_2}{ah_7 + bh_8}, \frac{ah_4 + bh_5}{ah_7 + bh_8}, 1\right)$$
$$P_{\nu 4} = \left(\frac{-bh_1 + ah_2}{-bh_7 + ah_8}, \frac{-bh_4 + ah_5}{-bh_7 + ah_8}, 1\right), \quad (43)$$

the line equation of PL will have no change in the first two coefficients, i.e.,

$$\left(\frac{h_2h_7 - h_1h_8}{h_7h_8}\right)u + \left(\frac{h_5h_7 - h_4h_8}{h_7h_8}\right)v + c = 0, \quad (44)$$
 with

$$\begin{split} c &= -\{ \left(\frac{h_2}{h_8} - \frac{h_1}{h_7}\right) \left[\frac{\left(\frac{h_1}{h_7} \cdot \frac{h_2}{h_8}\right) - \left(\frac{ah_1 + bh_2}{ah_7 + bh_8}\right) \left(\frac{-bh_1 + ah_2}{-bh_7 + ah_8}\right)}{\left(\frac{h_1}{h_7} + \frac{h_2}{h_8} - \left(\frac{ah_1 + bh_2}{ah_7 + bh_8}\right) - \left(\frac{-bh_1 + ah_2}{-bh_7 + ah_8}\right)} \right] \\ &+ \left(\frac{h_5}{h_8} - \frac{h_4}{h_7}\right) \left[\frac{\left(\frac{h_4}{h_7} \cdot \frac{h_5}{h_8}\right) - \left(\frac{ah_4 + bh_5}{ah_7 + bh_8}\right) \left(\frac{-bh_4 + ah_5}{-bh_7 + ah_8}\right)}{\left(\frac{h_4}{h_7} + \frac{h_5}{h_8} - \left(\frac{ah_4 + bh_5}{ah_7 + bh_8}\right) - \left(\frac{-bh_4 + ah_5}{-bh_7 + ah_8}\right)} \right] \right] \end{split}$$

$$= -\{\left(\frac{h_2h_7 - h_1h_8}{h_7h_8}\right) \\ \left[\frac{-ab(h_1h_2h_7^2 - h_1h_2h_8^2 - h_1^2h_7h_8 - h_2^2h_7h_8)}{-ab(h_2h_7 - h_1h_8)(h_7^2 + h_8^2)}\right] \\ + \left(\frac{h_5h_7 - h_4h_8}{h_7h_8}\right) \\ \left[\frac{-ab(h_4h_5h_7^2 - h_4h_5h_8^2 - h_4^2h_7h_8 - h_5^2h_7h_8)}{-ab(h_5h_7 - h_4h_8)(h_7^2 + h_8^2)}\right]\}.$$

$$= -\frac{(h_2^2 + h_5^2 - h_1^2 - h_4^2)h_7h_8 + (h_1h_2 + h_4h_5)(h_7^2 - h_8^2)}{h_7h_8(h_7^2 + h_8^2)},$$

which is exactly the same as the constant in (2).

C. PL for infinite vanishing point

=

While no constraint on location of any member of the two sets of OVPs is given in [7], location at infinity is implicitly excluded in the derivation of PL presented in [9]. In this subsection, a fairly simple extension of the derivation of PL for P_{v1} located at infinity is provided, while similar extensions for other OVPs are omitted for brevity.

For P_{v1} located at infinity, e.g., with $\overleftarrow{A'B'} \parallel \overleftarrow{C'D'}$ for the

image of Square I in Fig. 2, its homogeneous coordinate will become

$$P_{\nu 1} = [m_1 \, n_1 \, 0]^T. \quad (45)$$

By taking the limit of the PL expression (3) for arbitrarily large m_1 and n_1 , we will have

 $-m_1u + (-n_1)v + c = 0$, (46)

with

$$c = -[-m_1m_2 - n_1n_2] \quad (47)$$

As the PL expression in (46) is much simpler than that for (3), a formal proof of its equivalence with (2) is omitted for brevity.

V. CONCLUSION

In this report, an algebraic proof of the equivalence of two PL expressions, either derived in [7] in terms of elements of the homography matrix or established in [9] for two sets of orthogonal vanishing points, is provided. Accordingly, four orthogonal vanishing points are firstly derived for a given homography matrix, wherein two unit square are employed to simplify the derivation. Then, the PL for these vanishing points, which has exactly the same line equation as that derived in [7], is obtained with the procedure outlined in [9]. Moreover, with another simple and intuitive way of deriving orthogonal vanishing points, the foregoing equivalence of PL expression is considered for more general situations which include: (i) the existence of arbitrary orientations of the two sets of OVPs, i.e., other than orientations associated with squares and their diagonals, and (ii) the existence of *infinite* vanishing point.

REFERENCES

- Z. Zhang, "A flexible new technique for camera calibration," *Technical Report MSR-TR-98-71*, Microsoft Research, Dec 1998.
- [2] Z. Zhang, "Flexible camera calibration by viewing a plane from unknown orientations," in *Proc. of the Seventh IEEE International Conference on Computer Vision*, pp. 666-673, 1999.
- [3] Z. Zhang, "A flexible new technique for camera calibration," *IEEE Transactions on Pattern Analysis and Machine Intelligence*, vol. 22, pp. 1330–1334, Nov 2000.
- [4] Hua-Tsung Chen, "Geometry-Based Camera Calibration Using Five-Point Correspondences From a Single Image," *IEEE Transactions on Circuits* and Systems for Video Technology, vol. 27, pp. 2555-2566, 2017.
- [5] M.-T. Lu and J.-H. Chuang, "Fully automatic camera calibration for principal point using flat monitors," in *Proc. of 25th IEEE International Conference on Image Processing (ICIP)*, pp. 3154–3158, Oct 2018.
- [6] J.-H. Chuang, C.-H. Ho, A. Umam, H.-Y. Chen, M.-T. Lu, J.-N. Hwang, and T.-A. Chen, "A new technique of camera calibration: a geometric approach based on principal lines," arXiv:1908.06539v1, Aug 2019.
- [7] J.-H. Chuang, C.-H. Ho, A. Umam, H.-Y. Chen, J.-N. Hwang, and T.-A. Chen, "Geometry-based camera calibration using closed-form solution of principal line," *IEEE Transactions on Image Processing.*, vol. 30, pp. 2599-2610, 2021.
- [8] X. Wang, L. Wang, and F. Duan, "Calibration for light field cameras based on fixed point constraint of spatial plane homography," *Optics Express*, vol. 30, pp. 24968-24983, 2022.
- [9] F. Yang and L. Zhao, "Closed-foam solution of principal line for camera calibration based on orthogonal vanishing points," *IEEE Transactions on Circuits and Systems for Video Technology.*, Early Access, pp. 1-1, 2022.