Transferring Pre-trained Multimodal Representations with Cross-modal Similarity Matching

Byoungjip Kim¹, Sungik Choi¹, Dasol Hwang¹, Moontae Lee^{1,2}, Honglak Lee¹ LG AI Research¹, University of Illinois Chicago² {bjkim, sungik.choi, dasol.hwang, moontae.lee, honglak}@lgresearch.ai

Abstract

Despite surprising performance on zero-shot transfer, pre-training a large-scale multimodal model is often prohibitive as it requires a huge amount of data and computing resources. In this paper, we propose a method (**BeamCLIP**) that can effectively transfer the representations of a large pre-trained multimodal model (CLIP-ViT) into a small target model (e.g., ResNet-18). For unsupervised transfer, we introduce *cross-modal similarity matching* (CSM) that enables a student model to learn the representations of a teacher model by matching the relative similarity distribution across text prompt embeddings. To better encode the text prompts, we design *context-based prompt augmentation* (CPA) that can alleviate the lexical ambiguity of input text prompts. Our experiments show that unsupervised representation transfer of a pre-trained vision-language model enables a small ResNet-18 to achieve a better ImageNet-1K top-1 linear probe accuracy (66.2%) than vision-only self-supervised learning (SSL) methods (e.g., SimCLR: 51.8%, SwAV: 63.7%), while closing the gap with supervised learning (69.8%).

1 Introduction

Learning transferable representations is crucial for successful downstream tasks. Contrastive learning such as SimCLR [4] and MoCo-v2 [6] have shown notable success by forcing features of individual classes to be clustered and sufficiently scattered [41]. But their linear probe performances are still far behind the supervised learning as shown in Figure 1. Recently, largescale vision and language pre-trained (VLP) models provide highly transferable visual representations via language supervision. However, learning VLP models from scratch is prohibitive as it requires large amounts of training data and computing resources. For example, training CLIP [32] requires 400M paired image-text data and several hundreds of GPUs. ALIGN [22] further scales up to leverage alternative texts specified for descriptions of web images. While these models are often based on large Transformers [40], small ConvNets such as ResNet-50 [17]

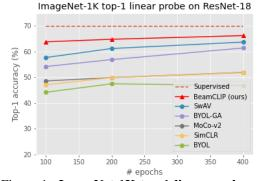


Figure 1: ImageNet-1K top-1 linear probe accuracy on ResNet-18 representations. By transferring CLIP-ViT [32] vision-language representations to ResNet-18, the BeamCLIP can learn better visual representations than vision-only selfsupervised learning (SSL) methods in terms of the linear probe accuracy.

and MobileNet [20] are still widely used in practice [1] and even more crucial for low-resource

environments. We reformulate representation learning in terms of knowledge transfer from a large pre-trained model to a small practical model.

Large-scale vision-language pre-trained models exhibit strong alignments between different modalities. CLIP [32] learns visual concepts from natural language supervision, mapping image and text into the same vector space. As their training data is not only huge but inaccessible, however, conventional knowledge distillation [19] based on the source training data is no longer a viable option. Instead, we propose *cross-modal similarity matching* (CSM). Imagine your goal is to learn a high quality representation for an input dog image in CIFAR-10 [23] as in Figure 2. Since CLIP was trained on numerous image-caption pairs, angular distances from the dog image embedding to the caption embeddings of other anchor prompt texts such as "A photo of cat" or "A photo of horse" must comprehensively preserve their visual differences. By training the student to preserve angular relations witnessed from the teacher, our model achieves near benchmark performance without accessing the original data for training CLIP.

To better encode the text prompts, we design *context-based prompt augmentation* (CPA) that can alleviate the lexical ambiguity of the input text prompts. We find that lexical ambiguity in prompt texts can lead to semantically incorrect text embeddings. This may result in unexpected discrepancies of image-text alignment in the teacher's embedding space. Also, it is known that the zero-shot performance of CLIP can be improved by designing task-specific prompt texts. Inspired by this, we design CPA that extends the basic prompt of CLIP to better encode prototypical anchor representations.

Our experimental results show that the **BeamCLIP** ("beam" means to transmit) achieves the strongest and near benchmark performance on ImageNet-1K [10] top-1 linear probe accuracy when using most popular ResNet-18 and ResNet-50 as the student network. We also compare the effectiveness of the BeamCLIP against zero-shot transfer learning. Further, we provide ablation study results to show how much each component contributes to the performance.

Contributions of this paper can be summarized as follows:

- We propose a method (**BeamCLIP**) that can effectively transfer the representations of a large pre-trained multimodal model (e.g., CLIP-ViT) into a small target model (e.g., ResNet-18 or ResNet-50). To achieve this, we introduce *cross-modal similarity matching* (CSM) and *context-based prompt augmentation* (CPA). (Figure 2).
- We empirically show that BeamCLIP enables a small target model (e.g., ResNet-18) to achieve a better ImageNet-1K linear probe accuracy than vision-only self-supervised learning (SSL) methods, by effectively transferring CLIP-ViT representations. (Figure 1, Table 2, and Table 3.
- We also explore the zero-shot capability of the BeamCLIP (Table 5) and analyze the effectiveness of the BeamCLIP on various target datasets (Table 6 and Table 7).

2 Related Work

Vision and language pre-trainig. Vision and language pre-training (VLP) aims to jointly learn vision and language representations that can be transferred to the downstream tasks such as visual question answering (VQA), image captioning, and vision and language navigation (VLN). There are BERT-based vision and language models such as VLBERT [35], ViLBERT [26], and UNITER [7]. Also, there are contrastive learning-based models such as CLIP [32] and ALIGN [22]. These models use contrastive loss [30] to learn aligned vision and language representations by performing a task of matching a large-scale image and text pairs. The BeamCLIP aims to transfer the rich representations of large-scale vision and language pre-trained models such as CLIP and ALIGN to a small target model.

Self-supervised learning. Self-supervised learning (SSL) aims to learn highly transferable representations by using unlabeled data. In computer vision, at the early stage, task-specific self-supervised methods were introduced. These include Context Prediction [11], Rotation Prediction [14], and Colorization [43]. More recently, contrastive learning-based methods were introduced as a task-agnostic approach. These include SimCLR [4] and MoCo-v2 [6]. However, since contrastive self-supervised methods require a large batch size, non-contrastive methods have been introduced. These include SwAV [3], BYOL [16], and SimSiam [5]. In this paper, we empirically show that the BeamCLIP can provide better visual representations than the state-of-the-art SSL methods by leveraging a large-scale pre-trained multimodal model.

Knowledge distillation. Knowledge distillation (KD) [19] aims to transfer rich knowledge from a strong teacher model to a target student model. In a conventional setting, it encourages the student model to mimic the task-specific prediction of the teacher model. As the student model is trained to predict the same probability distribution over pre-defined classes as the teacher model's, using Kullback-Leibler (KL) divergence is a natural metric to measure the error between the two models. For a classification task, the loss function can be formulated as follows:

$$\mathcal{L}_{\text{KD}} = \sum_{i} H(p_i, q_i^S) + \sum_{i} KL(p_i^T || p_i^S).$$
(1)

The first term indicates the supervised loss, where p_i denotes the one-hot labels and H(p,q) denotes cross-entropy. The second term is the distillation loss, where p_i^T and p_i^S are the softmax predictions of the teacher and student models, respectively.

Similarity-based knowledge distillation. Recently, similarity-based knowledge distillation such as SEED [13], OSS [8], and ISD [37] was introduced in the context of self-supervised learning (SSL). SEED [13] showed that the linear probe accuracy of a small student (ResNet-18) can be improved by transferring the representations of a larger teacher (ResNet-50) pre-trained by SSL methods such as MoCo-v2 [6]. Unlike this, OSS [8] aims to transfer representations of an evolving teacher (ResNet-50) into a smaller student (ResNet-18) on the fly. Unlike SEED and OSS, ISD [37] considered the same size student and teacher network (ResNet-18), and showed a student can learn visual representations by iterativly distilling the similarity of teacher's representations. These works are closely related to our work. Unlike these works, the BeamCLIP aims to transfer rich vision and language representations of large-scale pre-trained models such as CLIP-ViT/16 [32] into a smaller network such as ResNet-18.

Prompt engineering. Recently, researchers showed that prompt engineering [2] is surprisingly effective at improving the performance of large-scale language models (LLMs) on downstream tasks without fine-tuning. Prompts are input texts of language models that usually consist of a task description or several examples. To further simplify prompt engineering, prompt tuning [24] proposed to add k learnable tokens to the input texts, while having language models frozen. Similar to GPT-3, it is known that the zero-shot performance of CLIP [32] can be improved by designing the prompt texts to each task. For example, on satellite image classification datasets, "A satellite photo of a $\{label\}$ " provides better performance than the default "A photo of a $\{label\}$ ". Inspired by this, we propose context-based prompt augmentation that extends the basic prompt of CLIP to better encode prototypical text anchor representations by alleviating the lexical ambiguity of class label texts.

3 Method

Problem formulation. Formally, our problem is to transfer aligned cross-modal representations of a strong teacher model $f_{\phi}^{T}(\cdot)$ into a target student model $f_{\theta}^{S}(\cdot)$ with unlabeled data $\mathcal{D}_{u} = \{x_i\}_{i=1}^{N}$. Given each unlabeled image x_i , we formulate representation transfer as a regression task that matches teacher representations $f_{\phi}^{T}(x_i)$ to a student's $f_{\theta}^{S}(x_i)$. As the student network is parameterized by θ , the learning objective is

$$\arg\min_{\theta} \sum_{i}^{N} \|f_{\theta}^{S}(x_{i}) - f_{\phi}^{T}(x_{i})\|_{2}^{2}.$$
(2)

Normalizing the representations via l_2 -normalization (*i.e.*, $q_i = f_{\theta}^S(x_i)/||f_{\theta}^S(x_i)||_2$ and $k_i = f_{\phi}^T(x_i)/||f_{\phi}^T(x_i)||_2$) leads to the following simplification:

$$\arg\min_{\theta} \sum_{i}^{N} \|q_i - k_i\|_2^2 = \arg\min_{\theta} \sum_{i}^{N} (2 - 2q_i \cdot k_i).$$
(3)

The problem now involves maximizing the cosine similarity between l_2 -normalized representations from teacher and student models.

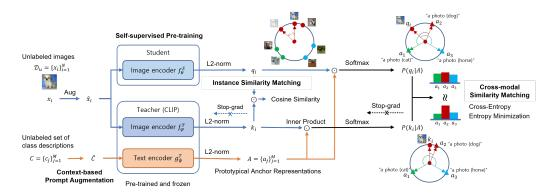


Figure 2: **Overview of the BeamCLIP.** Representation transfer can be viewed as a task in which, given a query input, a student model learns to regress a vector representation of a teacher model. The BeamCLIP first measures the normalized cross-modal similarity of the query image compared to anchor text representations in the teacher's embedding space. Then, it encourages the student to mimic the same cross-modal similarity in the student's embedding space. To better align image representations, our method uses self-supervised pre-training of the student model. Finally, to avoid text ambiguity, we uses context-based prompt augmentation.

Method overview. The overview of **BeamCLIP** is shown in Figure 2. The teacher model of the BeamCLIP consists of an image encoder $f_{\phi}^{T}(\cdot)$ and a text encoder $g_{\psi}^{T}(\cdot)$. These encoders are pre-trained under a simple task of matching images to texts with large-scale corpora. Image representations $f_{\phi}^{T}(x_{i})$ and text representations $g_{\psi}^{T}(t_{i})$ are thus well-aligned within a cross-modal embedding space. We provide the details of the BeamCLIP in the following sections. More specifically, we describe how to extend the basic problem setting by leveraging the unique features of CLIP where vision and language representations are precisely aligned. Throughout the paper, we use the notation CLIP-ViT/16 to denote the CLIP [32] model that uses Vision Transformer (ViT) [12] with the patch size of 16x16 as the image encoder. Similar to this, CLIP-RN50 denotes the CLIP model with ResNet-50 [17] as the image encoder.

3.1 Similarity-based cross-modal representation transfer

To effectively distill cross-modal representations, we use similarity-based matching as described above. Our similarity-based representation transfer utilizes two carefully designed loss functions: (1) instance similarity matching (ISM) loss and (2) cross-modal similarity matching (CSM) loss.

Instance similarity matching. This objective is directly derived from Eq. 3. Given a query image x_i , it encourages the student image encoder $f_{\theta}^S(\cdot)$ to regress the representation of the teacher image encoder $f_{\phi}^T(\cdot)$. We apply conventional image augmentations (see Appendix B.1) on a query image x_i , and the same augmented image \hat{x}_i is fed to both the teacher and student image encoders. Given unlabeled query images $\mathcal{D}_u = \{x_i\}_{i=1}^N$, it is formulated as follows:

$$\mathcal{L}_{\text{ISM}} = -\sum_{i=1}^{N} \left(\frac{f_{\theta}^{S}(\hat{x}_{i})}{\|f_{\theta}^{S}(\hat{x}_{i})\|_{2}} \cdot \frac{f_{\phi}^{T}(\hat{x}_{i})}{\|f_{\phi}^{T}(\hat{x}_{i})\|_{2}} \right) = -\sum_{i=1}^{N} (q_{i} \cdot k_{i}).$$
(4)

However, the similarity signal from a single instance is not enough to constraint the student representations. For example, the topological ambiguity may occur in image encoding, since two symmetric representations have the same cosine similarity compared to a single teacher representation (see Appendix B.2). We conjecture that this can be mitigated by incorporating multiple anchor points to the query points. Based on this idea, we introduce cross-modal similarity matching loss.

Cross-modal similarity matching. To better align a student representation q_i with the teacher representation k_i , we introduce cross-modal similarity matching (CSM) loss. We use multiple anchor points to cope with the ambiguity problem mentioned above. Further, we use text representations as anchor points, since we can easily generate prototypical anchor points by using text prompts and class

Label Index	Label Name	Text Prompt
7	bird of paradise	"A photo of {bird of paradise}. {Strelitzia is a genus of five species of perennial plants, native to South Africa. It belongs to the plant family Strelitziaceae}."
10	snapdragon	"A photo of {snapdragon}. {Antirrhinum is a genus of plants commonly known as dragon flowers or snapdragons because of the flowers' fancied resemblance to the face of a dragon that opens and closes its mouth when laterally squeezed}."

Table 1: Examples of context-based prompt augmentation for ambiguous class labels on Flowers102.

labels. Since image and text representations are precisely aligned in CLIP, we can effectively apply this approach. More specifically, the BeamCLIP first measures the normalized image-text similarity of the query image compared to prototypical text points in the teacher's embedding space. Then, it encourages the student to mimic the same image-text similarity in the student's embedding space.

More formally, we generate multiple anchor representations $A = \{a_j\}_{j=1}^M$ by encoding class texts $C = \{c_j\}_{j=1}^M$ with the teacher text encoder $g_{\psi}^T(\cdot)$ (in other words, $a_j = g_{\psi}^T(c_j)$). To measure the similarity regarding to multiple anchor representations A, we define the normalized cross-modal similarity as follows:

$$s_j(k_i, A) = \frac{\exp\left((k_i \cdot a_j)/\tau\right)}{\sum_{m=1}^M \exp\left((k_i \cdot a_m)/\tau\right)}$$
(5)

where τ is a temperature hyperparameter that is set to 0.01 in our experiments.

Then, we evaluate the cross-modal similarity distribution by using a set of normalized cross-modal similarities:

$$P(k_i|A) = [s_1(k_i, A), \dots, s_M(k_i, A)].$$
(6)

Then, the student model is optimized to mimic the normalized cross-modal similarity of the teacher's embedding space by minimizing the cross entropy, *i.e.*, $H(P(k_i|A), P(q_i|A))$.

We further minimize the entropy of normalized cross-modal similarities in the student embedding space *i.e.*, $H(P(q_i|A))$. This minimization helps the student provide query representations q_i that are more attracted to anchor representations $A = \{a_j\}_{j=1}^M$. This entropy minimization is also known to be effective in other domains such as semi-supervised learning [15, 29].

Altogether, the CSM loss is formulated as follows:

$$\mathcal{L}_{\text{CSM}} = \sum_{i=1}^{N} H(P(k_i|A), P(q_i|A)) + \sum_{i=1}^{N} H(P(q_i|A)).$$
(7)

Final Loss. The final loss of the BeamCLIP is formulated as follows:

$$\mathcal{L}_{\text{BeamCLIP}} = \mathcal{L}_{\text{CSM}} + \lambda_{\text{ISM}} \mathcal{L}_{\text{ISM}}$$
(8)

where λ_{ISM} is the scale hyperparameter that is set to 10 in our experiments.

3.2 Context-based prompt augmentation

We found that lexical ambiguity in prompt texts can lead to semantically incorrect text embeddings. This may result in an unexpected discrepancy of image-text alignment in the teacher's embedding space. For example, Flowers102 [28] dataset has some classes with unusual and ambiguous flower names, such as "snapdragon", "bird of paradise", and "colt's foot".¹ Therefore, incorrect prototypical anchor points might be compared with a query image. To address this issue of semantic ambiguities in the text, we introduce context-based prompt augmentation (CPA), a data-driven approach that augments basic prompts with contextual text such as Wikipedia descriptions or hierarchical labels.

¹Examples can be found at: 102 Category Flower Dataset.

For prompt tuning with Wikipedia descriptions, we use the template "A photo of a {label}. {Wikipedia description}". We use this template for Flowers102 and Pets37 in our experiments. We provide some examples from the Flowers102 dataset in Table 1. For prompt tuning with hierarchical labels, we use the template "A photo of a {fine label}, categorized as {coarse label}". We use this template for CIFAR100 and ImageNet in our experiments. Analogous examples from CIFAR100 can be found in Table 11 in Appendix B.3.

3.3 Other details

Self-supervised pre-training of student. To help the student mimic the teacher's cross-modal embedding space better, we pre-train the student image encoder with a self-supervised method. Since self-supervised pre-training such as SimCLR [4], MoCo-v2 [6], and SwAV [3] provides a weakly clustered embedding space based on similarities, it can be used as a better initial state for the student to mimic the teacher's embedding space. The details can be found in B.4. We show the effect of SSL pre-training of the student in the experiment section (see Table 4 and 7).

Optimization. For optimization we use SGD with cosine annealing schedule (SGDR) [25]. To stabilize training, we use a momentum encoder that updates its weights via exponential moving average (EMA) [18, 16]. The momentum encoder of a student $\theta_{\hat{S}}$ is updated using the following rule:

$$\theta_{\hat{S}} \leftarrow m\theta_{\hat{S}} + (1-m)\theta_S \tag{9}$$

where θ_S is the image encoder of a student model and *m* is a momentum hyperparameter that is set 0.99 in our experiments. The model hyperparameters are summarized in Table 12 in Appendix B.5.

4 Experiments

Downstream datasets. We evaluate the BeamCLIP on six standard benchmark datasets: CIFAR10 [23], CIFAR100 [23], STL10 [9], Flowers102 [28], Pets37 [31], and ImageNet-1K [10]. Following convention, we split the datasets into train, validation, and test sets. Then, we use train set for transfer, and test set for evaluation. For ImageNet, we use the validation set as a test set, since its test set does not provide labels. More details on the datasets are summarized in Table 8 in Appendix A.

4.1 Representation transfer with unlabeled target data

Setting. We compare the BeamCLIP with various self-supervised methods in terms of linear probe accuracy on ImageNet-1K. Following the conventional protocol, we use ResNet-18 and ResNet-50 [17] as the base encoder and evaluate the learned representations by using logistic regression. We use LBFGS algorithm [44] for logistic regression. Its hyperparameter C is determined through coarse-grained hyperparameter search on the validation split. And, the accuracy is evaluated in the test split. We found that it provides the best linear probe accuracy when C is set to 30. We perform our experiments on 8 NVIDA A100 GPUs and it takes about 30 hours for 200 epoch training.

Table 2: **ImageNet-1K top-1 linear probe accuracy on ResNet-50**. We compare the BeamCLIP with vision-only self-supervised methods in terms of linear probe accuracy on ImageNet-1K. The BeamCLIP representations provide higher linear probe accuracy than self-supervised methods. This means better transferability. The values are quoted from the original paper, and n/a means "not available" from the paper.

					Epochs	
Method	Teacher	Student	Batch	200	400	800
Supervised	×	RN50	256		76.2	
SimCLR [4]	X	RN50	512	65.6	66.7	67.4
MoCo-v2 [6]	×	RN50	256	67.5	70.1	71.1
BYOL-GA [16]	X	RN50	4096	70.6	n/a	n/a
SwAV [3]	×	RN50	256	72.0	74.3	n/a
BeamCLIP (ours)	CLIP ViT-B/16	RN50	512	74.8	75.1	75.0

					Epochs	
Method	Teacher	Student	Batch	100	200	400
Supervised	×	RN18	256		69.8	
SimCLR [4]	×	RN18	256	47.1	49.9	51.8
MoCo-V2 [6]	×	RN18	256	48.6	49.9	51.9
BYOL [16]	×	RN18	256	44.2	47.5	46.8
BYOL-GA [16]	×	RN18	256	54.2	56.9	61.4
SwAV [3]	×	RN18	256	57.7	61.2	63.7
OSS [8]	SSL RN50	RN18	256	60.0	64.1	65.8
BeamCLIP (ours)	CLIP ViT-B/16	RN18	256	63.8	64.8	66.2

Table 3: ImageNet-1K top-1 linear probe accuracy on ResNet-18.

Table 4: Effect of self-supervised pre-training of student.

Method	Teacher	Student	Pre-training of Student	Batch	Epoch	Linear Probe
Supervised	×	RN50	X	256	-	76.2
BeamCLIP (ours) BeamCLIP (ours)	CLIP ViT-B/16 CLIP ViT-B/16	RN50 RN50	SimCLR [4] SwAV [3]	512 512	200 200	74.8 75.8

Transfer to ResNet-50. Table 2 shows the comparison of the BeamCLIP with vision-only selfsupervised methods such as SimCLR [4], MoCo-v2 [6], SwAV [3], BYOL [16], and SimSiam [5]. The BeamCLIP provides better visual representation by achieving 74.8% top-1 linear probe accuracy on ImageNet-1K [10]. While self-supervised methods take long training epochs to achieve comparable accuracy, BeamCLIP-RN50 achieves better accuracy with less training epochs. Also, note that BeamCLIP-RN50's representations provide better accuracy than CLIP-RN50's representations.

Transfer to ResNet-18. To check if the BeamCLIP can transfer CLIP representations into smaller models than ResNet-50 (24M), we also measure ImageNet-1K top-1 linear probe accuracy on ResNet-18 (11M). ResNet-18 is trained from scratch (not self-supervised pre-trained with SimCLR), while transferring CLIP ViT-B/16 representations. As shown in Table 3, BeamCLIP learns better representations than SSL methods such as SimCLR [4], MoCo-v2 [6], BYOL [16], and SwAV [3]. More importantly, the BeamCLIP provides better performance than OSS [8] that simultaneously learns and transfers representations from ResNet-50. The learning curve is presented in Figure 8 in Appendix C.1.

Effect of self-supervised pre-training. Table 4 shows ImageNet-1K top-1 linear probe accuracy on BeamCLIP-RN50 representations by using different SSL pre-training. With the better SSL method (SwAV [3] > SimCLR [4]), the BeamCLIP can learn better representations with an increased linear probe accuracy.

4.2 Representation transfer with unlabeled non-target data

To check if the BeamCLIP also inherits the powerful zero-shot capability of CLIP, we compare zeroshot accuracy of CLIP variants on ImageNet-1K. For zero-shot measure, we use CC-3M [34] and ImageNet-21K (12M samples) [33] that do not have overlap with ImageNet-1K. Table 5 shows the comparison of zero-shot accuracy. The BeamCLIP-RN50 achieves about 57.5% zero-shot accuracy that is highly comparable with CLIP RN-50 (59.6%). The learning curve is presented in Figure 9 of Appendix C.1.

4.3 Transfer learning accuracy on various target datasets

Setting. We evaluate how effectively the BeamCLIP transfers CLIP-ViT representations into a student model by evaluating classification accuracy on various datasets (see Table 6). We choose ResNet-50 [17] as the student model to compare the distilled target model with CLIP-RN50. Also, ResNet-50 is conventionally used in evaluating linear probe accuracy on ImageNet-1K. However, the BeamCLIP can adopt any architecture, not just ResNet-50.

Table 5: **Comparison of zero-shot accuracy on ImageNet-1K.** On ImageNet-1K, the BeamCLIP RN50 achieves about 57.5% zero-shot accuracy that is higly comparable with CLIP RN-50 (59.6%). To achieve such a high zero-shot accuracy, CLIP uses very large image-text pair data (WIT-400M). Instead, the BeamCLIP can achieve the comparable zero-shot accuracy by effectively transferring the teacher's representations, while using only 3% data (ImageNet-21K (12M)). Note that OpenCLIP provides only about 36.5% zero-shot accuracy with the similar amount of data (CC-12M).

Method	Image Encoder	Training Data	Teacher Model	Text Prompts	Batch Size	Epochs	ImageNet Zero-shot
CLIP [32]	ViT-B/16	WIT-400M	×	×	32,768	32	68.6
CLIP [32]	RN50	WIT-400M	×	×	32,768	32	59.6
OpenCLIP [21]	RN50	YFCC-15M	X	x	256 * 8	32	32.7
OpenCLIP [21]	RN50	CC-12M	X	x	256 * 8	32	36.5
BeamCLIP (ours)	RN50	CC-3M	CLIP ViT-B/16	IN-1K	64 * 8	100	49.5
BeamCLIP (ours)	RN50	IN-21K (12M)	CLIP ViT-B/16	IN-1K	64 * 8	50	53.6
BeamCLIP (ours)	RN50	IN-21K (12M)	CLIP ViT-B/16	IN-1K	64 * 8	200	57.5

As baselines, we choose two representative distillation methods among many methods: (1) conventional knowledge distillation (KD) [19] and (2) contrastive representation distillation (CRD) [38]. Since conventional KD aims to mimic the task-specific predictions of the teacher model unlike the BeamCLIP, we apply the KL divergence on minimizing the cross-modal similarity distribution (*i.e.*, $P(q_i|A)$ and $P(k_i|A)$), instead of the Cross-entropy (CE). CRD proposes a variant of InfoNCE loss for representation distillation, which we apply on normalized representations (*i.e.*, q_i and k_i). The details of each method can be found in the related work section 2.

Results. Table 6 shows a comparison of teacher and student accuracy on various datasets. We empirically demonstrate that the BeamCLIP can effectively transfer vision and language representations of a large teacher model (CLIP ViT-B/16) into a small student model (ResNet-50). We find that the KL divergence used in conventional knowledge distillation (KD) is not effective in transferring CLIP-ViT representations. Also, the contrastive learning-based approach is not effective. Unlike this, the BeamCLIP can effectively transfer CLIP ViT-B/16 representations into ResNet-50, achieving very high accuracy that is comparable or better than the teacher accuracy. KD simply minimizes the error between single instances. We conjecture that the cross-modal similarity to multiple anchor points introduced in the BeamCLIP helps the student preserve the topology of the teacher's embedding space.

Also, note that context-based prompt augmentation helps achieve better accuracy after representation transfer. Since Flowers102 has many ambiguous labels, our experiment shows that text prompt augmentation significantly increases the student's accuracy compared to the teacher's accuracy.

Ablation study. Table 7 shows the ablation study results of the BeamCLIP. Our empirical findings are as follows: (1) Instance similarity matching (ISM) is not enough by itself to preserve the topology

Table 6: **Comparison of teacher and student accuracy on various datasets.** Conventional knowledge distillation with the KL divergence is not effective in transferring CLIP-ViT representations. In contrast, the BeamCLIP effectively transfers CLIP ViT-B/16 representations into ResNet-50 by using unlabeled query data. We denoted with * in cases our student model surpasses the accuracy of the teacher model.

Method	Model Type	Img. Enc.	Param. Size	CIFAR10	CIFAR100	STL10	Flowers102	Pets37	ImageNet-1K
CLIP [32] (zero-shot)	Т	ViT-B/16	76M	91.6	68.7	98.2	70.4	88.9	68.6
CRD [38] KD [19] BeamCLIP (ours)	S S S	RN50 RN50 RN50	24M 24M 24M	76.78 90.89 92.10 *	38.83 58.02 67.35	81.41 93.28 97.45	26.15 49.01 75.86 *	62.22 77.51 86.94	30.90 56.38 66.17

Table 7: **Ablation study results.** The acronym denotes the sub-methods introduces in the BeamCLIP : (1-1) ISM means instance similarity matching loss, (1-2) CSM means cross-modal similarity matching loss, (2) CPA means context-based prompt augmentation, and (3) SSL PT means self-supervised pre-training of student, . All the technical components contribute to the improvements of transfer learning accuracy at the student. Note that we only perform CPA on datasets with more than 100 of class labels.

Method	Type	Img. Enc.	(1-1) ISM	(1-2) CSM	(2) CPA	(3) SSL PT	CIFAR10	CIFAR100	Flowers102	ImageNet-1K
CLIP [32] (zero-shot)	T	ViT-B/16	-	-	-	-	91.6	68.7	70.4	68.6
	S S	RN50 RN50	Cosine Cosine	X X	X X	∦ SimCLR	39.07 87.00	6.04 48.26	1.43 3.59	21.83 51.83
Unsupervised	S	RN50	X	CE	X	X	91.28	58.90	12.94	63.30
Representation	S	RN50	X	CE	X	SimCLR	91.53	65.64	62.18	65.45
Transfer	S	RN50	X	CE+EntMin	X	SimCLR	91.71	66.14	63.96	66.23
(BeamCLIP)	S S	RN50 RN50	Cosine Cosine	CE+EntMin CE+EntMin	× ✓	SimCLR SimCLR	92.10* -	66.18 67.35	64.14 75.86 *	65.76 66.17




Figure 3: **Comparison of CLIP-RN50 and BeamCLIP-RN50.** This figure shows the top-5 textimage retrieval results. A red rectangle denotes an incorrect result. CLIP-RN50 provides many incorrect results, since its zero-shot accuracy is relatively low. In contrast, BeamCLIP-RN50 provides much improved results, since it is transferred from CLIP-ViT/16 with higher zero-shot accuracy.

of the teacher's embedding space. (2) Cross-modal similarity matching (SCM) compared to multiple anchor points helps the student mimic the teacher's embedding space. (3) Self-supervised pretraining of the student (SSL PT) helps the student mimic the teacher's embedding space. (4) Entropy minimization (EntMin) helps to improve the accuracy. (5) Context-based prompt augmentation (CPA) helps measure the similarity more precisely. As shown in the table, Flowers102 dataset is sensitive to self-supervised pre-training of student. We conjecture that since Flowers102 dataset has only 1020 training samples for the 102 classes, it is not enough to probe the teacher's representation space.

Qualitative result. To see the quality of the transferred representations, we analysed text-image retrieval results on the Flowers102 dataset. Figure 3 compares the top-5 text-image retrieval results between CLIP-RN50 and BeamCLIP-RN50. A red rectangle denotes an incorrect result. Compared to CLIP-RN50, BeamCLIP-RN50 provides much improved results, since its representations are transferred from CLIP-ViT/16 with higher zero-shot accuracy. More interestingly, BeamCLIP-RN50 provides surprisingly good text-image retrieval results, even though unseen text prompts such as "a photo of {pink rose}" or "a photo of {yellow rose}" are given.

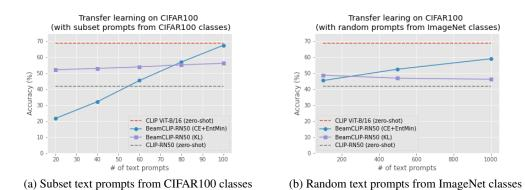


Figure 4: **The effect of random text prompts on CIFAR100.** (a) The text prompts are randomly sampled from the set of 100 class names of CIFAR100. The red dotted line denotes the teacher's accuracy as an upper bound. It is more efficient as it is closer to this line. As shown in the blue line, the BeamCLIP (CE+EntMin) can effectively transfer the CLIP representations, even when the class names of the target dataset are partially given. (b) The text prompts are randomly sampled from the 1000 class names of ImageNet. The BeamCLIP (CE+EntMin) is still effective, even though the class names are randomly sampled from a non-target dataset (ImageNet-1K).

4.4 Effect of random text prompts

We measured how effective the BeamCLIP is in cases where the class names of the target dataset are not perfectly given. Figure 4 shows the effect of the randomly sampled text prompts on CIFAR100. We can see that the BeamCLIP is still effective, even when (a) the subset of the 100 class names of CIFAR100 are given as the text prompts, or (b) the text prompts are randomly sampled from a non-target dataset (ImageNet-1K). The exact values in Figure 4 are presented in Table 15 and Table 16 in Appendix C.2. Also, the additional results on CIFAR10 are provided in Appendix C.2.

5 Limitations and Conclusion

Limitations. With the help of rich representations of pre-trained CLIP, the BeamCLIP can learn better representations than SSL methods. However, since SSL methods can increase the performance at longer training epochs, the performance margin may be decreased in such a setting. Another shortcoming is that context-based prompt augmentations may require additional engineering efforts.

Conclusion. In this paper, we provide the BeamCLIP that can effectively transfer large pre-trained vision-language model (e.g., CLIP-ViT) into a small target model (e.g., ResNet-18) with cross-modal similarity matching (CSM) and context-based prompt augmentation (CPA). We empirically show that the BeamCLIP can learn better visual representations than vision-only self-supervised learning (SSL) methods, by leveraging a pre-trained vision-language model (CLIP). The BeamCLIP is not intended to be another CLIP, but an effective CLIP student.

Broader impact

This research aims to provide a simple and effective way to leverage CLIP for representation learning. With the help of CLIP, the BeamCLIP can learn better representations than self-supervised learning (SSL) methods. Since training CLIP requires very large data and hundreds of GPUs, it is important to provide a way to effectively reuse the pre-trained CLIP rather than training from scratch on a target model. We believe that the BeamCLIP can help to save cost and time.

Acknowledgements

We thank anonymous reviewers for their valuable comments. This work was fully supported by LG AI Research.

References

- [1] L. Beyer, X. Zhai, A. Royer, L. Markeeva, R. Anil, and A. Kolesnikov. Knowledge distillation: A good teacher is patient and consistent. *arXiv preprint arXiv:2106.05237*, 2021.
- [2] T. Brown, B. Mann, N. Ryder, M. Subbiah, J. D. Kaplan, P. Dhariwal, A. Neelakantan, P. Shyam, G. Sastry, A. Askell, et al. Language models are few-shot learners. *Advances in Neural Information Processing Systems (NeurIPS)*, 2020.
- [3] M. Caron, I. Misra, J. Mairal, P. Goyal, P. Bojanowski, and A. Joulin. Unsupervised learning of visual features by contrasting cluster assignments. In *Neural Information Processing Systems* (*NeurIPS*), 2020.
- [4] T. Chen, S. Kornblith, M. Norouzi, and G. Hinton. A simple framework for contrastive learning of visual representations. In *International Conference on Machine Learning (ICML)*, 2020.
- [5] X. Chen and K. He. Exploring simple siamese representation learning. In *IEEE/CVF Conference* on Computer Vision and Pattern Recognition (CVPR), pages 15750–15758, 2021.
- [6] X. Chen, H. Fan, R. Girshick, and K. He. Improved baselines with momentum contrastive learning. *arXiv preprint arXiv:2003.04297*, 2020.
- [7] Y.-C. Chen, L. Li, L. Yu, A. El Kholy, F. Ahmed, Z. Gan, Y. Cheng, and J. Liu. Uniter: Universal image-text representation learning. In *European Conference on Computer Vision (ECCV)*, 2020.
- [8] H. M. Choi, H. Kang, and D. Oh. Unsupervised representation transfer for small networks: I believe i can distill on-the-fly. In Advances in Neural Information Processing Systems (NeurIPS), 2021.
- [9] A. Coates, A. Ng, and H. Lee. An analysis of single-layer networks in unsupervised feature learning. In *International Conference on Artificial Intelligence and Statistics*, 2011.
- [10] J. Deng, W. Dong, R. Socher, L.-J. Li, K. Li, and L. Fei-Fei. Imagenet: A large-scale hierarchical image database. In *IEEE/CVF Conference on Computer Vision and Pattern Recognition (CVPR)*, 2009.
- [11] C. Doersch, A. Gupta, and A. A. Efros. Unsupervised visual representation learning by context prediction. In *IEEE/CVF International Conference on Computer Vision (ICCV)*, 2015.
- [12] A. Dosovitskiy, L. Beyer, A. Kolesnikov, D. Weissenborn, X. Zhai, T. Unterthiner, M. Dehghani, M. Minderer, G. Heigold, S. Gelly, et al. An image is worth 16x16 words: Transformers for image recognition at scale. In *International Conference on Learning Representations (ICLR)*, 2021.
- [13] Z. Fang, J. Wang, L. Wang, L. Zhang, Y. Yang, and Z. Liu. Seed: Self-supervised distillation for visual representation. In *International Conference on Learning Representations (ICLR)*, 2021.
- [14] S. Gidaris, P. Singh, and N. Komodakis. Unsupervised representation learning by predicting image rotations. In *International Conference on Learning Representations (ICLR)*, 2018.
- [15] Y. Grandvalet and Y. Bengio. Semi-supervised learning by entropy minimization. In Advances in Neural Information Processing Systems (NeurIPS), 2005.
- [16] J.-B. Grill, F. Strub, F. Altché, C. Tallec, P. H. Richemond, E. Buchatskaya, C. Doersch, B. A. Pires, Z. D. Guo, M. G. Azar, et al. Bootstrap your own latent: A new approach to self-supervised learning. In *Advances in Neural Information Processing Systems (NeurIPS)*, 2020.
- [17] K. He, X. Zhang, S. Ren, and J. Sun. Deep residual learning for image recognition. In *IEEE/CVF conference on Computer Vision and Pattern Recognition (CVPR)*, 2016.
- [18] K. He, H. Fan, Y. Wu, S. Xie, and R. Girshick. Momentum contrast for unsupervised visual representation learning. In *IEEE/CVF Conference on Computer Vision and Pattern Recognition* (CVPR), 2020.

- [19] G. Hinton, O. Vinyals, and J. Dean. Distilling the knowledge in a neural network. *arXiv preprint arXiv:1503.02531*, 2015.
- [20] A. G. Howard, M. Zhu, B. Chen, D. Kalenichenko, W. Wang, T. Weyand, M. Andreetto, and H. Adam. Mobilenets: Efficient convolutional neural networks for mobile vision applications. *arXiv preprint arXiv:1704.04861*, 2017.
- [21] G. Ilharco, M. Wortsman, R. Wightman, C. Gordon, N. Carlini, R. Taori, A. Dave, V. Shankar, H. Namkoong, J. Miller, H. Hajishirzi, A. Farhadi, and L. Schmidt. Openclip, Jul 2021. URL https://github.com/mlfoundations/open_clip.
- [22] C. Jia, Y. Yang, Y. Xia, Y.-T. Chen, Z. Parekh, H. Pham, Q. V. Le, Y. Sung, Z. Li, and T. Duerig. Scaling up visual and vision-language representation learning with noisy text supervision. In *International Conference on Machine Learning (ICML)*, 2021.
- [23] A. Krizhevsky, G. Hinton, et al. Learning multiple layers of features from tiny images. 2009.
- [24] B. Lester, R. Al-Rfou, and N. Constant. The power of scale for parameter-efficient prompt tuning. In *Empirical Methods in Natural Language Processing (EMNLP)*, 2021.
- [25] I. Loshchilov and F. Hutter. Sgdr: Stochastic gradient descent with warm restarts. In International Conference on Learning Representations (ICLR), 2017.
- [26] J. Lu, D. Batra, D. Parikh, and S. Lee. Vilbert: Pretraining task-agnostic visiolinguistic representations for vision-and-language tasks. In Advances in Neural Information Processing Systems (NeurIPS), 2019.
- [27] R. Müller, S. Kornblith, and G. Hinton. When does label smoothing help? In Advances in Neural Information Processing Systems (NeurIPS), 2019.
- [28] M.-E. Nilsback and A. Zisserman. Automated flower classification over a large number of classes. In *Indian Conference on Computer Vision, Graphics & Image Processing*, 2008.
- [29] A. Oliver, A. Odena, C. A. Raffel, E. D. Cubuk, and I. Goodfellow. Realistic evaluation of deep semi-supervised learning algorithms. In Advances in Neural Information Processing Systems (NeurIPS), 2018.
- [30] A. v. d. Oord, Y. Li, and O. Vinyals. Representation learning with contrastive predictive coding. arXiv preprint arXiv:1807.03748, 2018.
- [31] O. M. Parkhi, A. Vedaldi, A. Zisserman, and C. Jawahar. Cats and dogs. In IEEE/CVF Conference on Computer Vision and Pattern Recognition (CVPR), 2012.
- [32] A. Radford, J. W. Kim, C. Hallacy, A. Ramesh, G. Goh, S. Agarwal, G. Sastry, A. Askell, P. Mishkin, J. Clark, et al. Learning transferable visual models from natural language supervision. arXiv preprint arXiv:2103.00020, 2021.
- [33] T. Ridnik, E. Ben-Baruch, A. Noy, and L. Zelnik-Manor. Imagenet-21k pretraining for the masses. 2021.
- [34] P. Sharma, N. Ding, S. Goodman, and R. Soricut. Conceptual captions: A cleaned, hypernymed, image alt-text dataset for automatic image captioning. In *the 56th Annual Meeting of the Association for Computational Linguistics (Volume 1: Long Papers)*, 2018.
- [35] W. Su, X. Zhu, Y. Cao, B. Li, L. Lu, F. Wei, and J. Dai. Vl-bert: Pre-training of generic visual-linguistic representations. In *International Conference on Learning Representations* (*ICLR*), 2019.
- [36] C. Szegedy, V. Vanhoucke, S. Ioffe, J. Shlens, and Z. Wojna. Rethinking the inception architecture for computer vision. In *IEEE/CVF Conference on Computer Vision and Pattern Recognition (CVPR)*, 2016.
- [37] A. Tejankar, S. A. Koohpayegani, V. Pillai, P. Favaro, and H. Pirsiavash. Isd: Self-supervised learning by iterative similarity distillation. In *IEEE/CVF International Conference on Computer Vision (ICCV)*, 2021.

- [38] Y. Tian, D. Krishnan, and P. Isola. Contrastive representation distillation. In *International Conference on Learning Representations (ICLR)*, 2020.
- [39] M. Tschannen, J. Djolonga, P. K. Rubenstein, S. Gelly, and M. Lucic. On mutual information maximization for representation learning. In *International Conference on Learning Representations (ICLR)*, 2020.
- [40] A. Vaswani, N. Shazeer, N. Parmar, J. Uszkoreit, L. Jones, A. N. Gomez, Ł. Kaiser, and I. Polosukhin. Attention is all you need. In *Advances in Neural Information Processing Systems* (*NeurIPS*, 2017.
- [41] T. Wang and P. Isola. Understanding contrastive representation learning through alignment and uniformity on the hypersphere. In *International Conference on Machine Learning*, pages 9929–9939. PMLR, 2020.
- [42] L. Yuan, F. E. Tay, G. Li, T. Wang, and J. Feng. Revisiting knowledge distillation via label smoothing regularization. In *IEEE/CVF Conference on Computer Vision and Pattern Recognition (CVPR)*, 2020.
- [43] R. Zhang, P. Isola, and A. A. Efros. Colorful image colorization. In European Conference on Computer Vision (ECCV), 2016.
- [44] C. Zhu, R. H. Byrd, P. Lu, and J. Nocedal. Algorithm 778: L-bfgs-b: Fortran subroutines for large-scale bound-constrained optimization. ACM Transactions on mathematical software (TOMS), 23(4):550–560, 1997.

Checklist

- 1. For all authors...
 - (a) Do the main claims made in the abstract and introduction accurately reflect the paper's contributions and scope? [Yes] See Section 1.
 - (b) Did you describe the limitations of your work? [Yes] See Section 4 and Section 5.
 - (c) Did you discuss any potential negative societal impacts of your work? [Yes] See Section 5.
 - (d) Have you read the ethics review guidelines and ensured that your paper conforms to them? [Yes]
- 2. If you are including theoretical results...
 - (a) Did you state the full set of assumptions of all theoretical results? [No] Our work does not include theoretical results.
 - (b) Did you include complete proofs of all theoretical results? [No] Our work does not include theoretical results.
- 3. If you ran experiments...
 - (a) Did you include the code, data, and instructions needed to reproduce the main experimental results (either in the supplemental material or as a URL)? [Yes] We provide the code, data, and instructions in the supplemental material.
 - (b) Did you specify all the training details (e.g., data splits, hyperparameters, how they were chosen)? [Yes] See Section 4, Appendix A, and Appendix B.
 - (c) Did you report error bars (e.g., with respect to the random seed after running experiments multiple times)? [Yes] See Section 4.
 - (d) Did you include the total amount of compute and the type of resources used (e.g., type of GPUs, internal cluster, or cloud provider)? [Yes] See Section 4.
- 4. If you are using existing assets (e.g., code, data, models) or curating/releasing new assets...
 - (a) If your work uses existing assets, did you cite the creators? [Yes] See Section 2, Section 3, and Section 4.
 - (b) Did you mention the license of the assets? [No] We only used public benchmark datasets and open-sourced software. See Section 4.

- (c) Did you include any new assets either in the supplemental material or as a URL? [No] We did not use new assets.
- (d) Did you discuss whether and how consent was obtained from people whose data you're using/curating? [Yes] We only used public benchmark datasets. See Section 4.
- (e) Did you discuss whether the data you are using/curating contains personally identifiable information or offensive content? [No] We did not use any data containing personally identifiable information or offensive content.
- 5. If you used crowdsourcing or conducted research with human subjects...
 - (a) Did you include the full text of instructions given to participants and screenshots, if applicable? [No] We did not use crowdsourcing or conduct research with human subjects.
 - (b) Did you describe any potential participant risks, with links to Institutional Review Board (IRB) approvals, if applicable? [No] We did not use crowdsourcing or conduct research with human subjects.
 - (c) Did you include the estimated hourly wage paid to participants and the total amount spent on participant compensation? [No] We did not use crowdsourcing or conduct research with human subjects.

A Datasets Details

We demonstrate the effectiveness of the BeamCLIP by using six downstream datasets. Table 8 shows the details of the downstream datasets.

Dataset	Image Size	Classes	Train Size	Val Size	Test Size
CIFAR10 [23]	32x32	10	40,000	10,000	10,000
CIFAR100 [23]	32x32	100	40,000	10,000	10,000
STL10 [9]	128x128	10	4,000	1,000	8,000
Flowers102 [28]	224x224	102	1,020	1,020	6,149
Pets37 [31]	224x224	37	2,944	736	3,669
ImageNet [10]	224x224	1,000	1,231,167	50,000	50,000

Table 8: Details of datasets used for the BeamCLIP evaluation.

B Method Details

In this section, we provide some details of the BeamCLIP. More specifically, we provide the details of two main contributions that are (1) cross-modal similarity matching (CSM) and (2) context-based prompt augmentation (CPA). Also, we provide the other implementation details such as image augmentation, similarity smoothing, model hyperparameters, etc.

B.1 Image augmentation details

We use conventional image augmentation when performing representation transfer by using unlabeled images in downstream datasets. Table 9 provides a list of image augmentation used for unsupervised representation transfer on downstream datasets.

Table 9: A list of image augmentations used in the BeamCLIP.

Mode	Augmentation	Parameters
Train	RandomResizedCrop RandomHorizontalFlip RandomColorJitter GaussianBlur Normalize	- p=0.5 p=0.8 p=0.5, min=0.1, miax=2.0
Val	Resize CenterCrop Normalize	input_size + 0.1 * input_size input_size -

B.2 Cross-modal similarity matching details

Cross-modal similarity matching (CSM) is the main method of the BeamCLIP. To make the concept of CSM clearer, we provide an illustration of CSM in Figure 5.

B.3 Context-based prompt augmentation details

To prepare for better text anchor embeddings for unsupervised representation transfer, we introduce context-based prompt augmentation (CPA). To make the concept of CPA clearer, we provide an illustration of CPA in Figure 6.

Also, we provide an example of the hierarchical class labels in Table 10 and an example context-based prompt augmentation for CIFAR100 in Table 11.

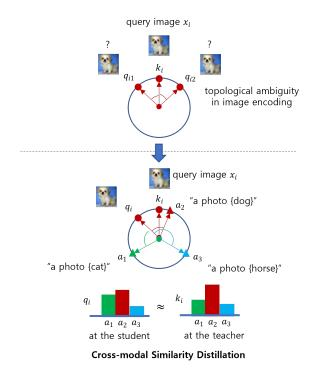
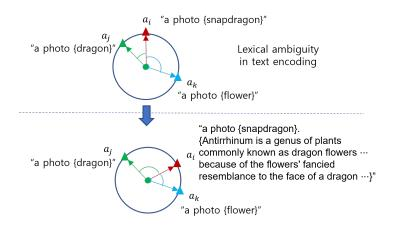


Figure 5: **Illustration of cross-modal similarity matching.** Topological ambiguity may occur in image encoding, since query image embedding q_{i1} and q_{i2} can have the same cosine similarity compared to a single teacher image embedding k, while heading towards different directions. To mitigate this problem, we introduce cross-modal similarity matching that encourage the student to mimic the same cross-modal similarity distribution (measured against multiple anchor text points) in teacher's embedding space.



Context-based Prompt Augmentation

Figure 6: **Illustration of context-based prompt augmentation.** The lexical ambiguity may occur in text encoding, since the same text may have multiple different meanings. To mitigate this problem, we introduce context-based prompt augmentation that helps resolve the ambiguity with contextual texts such as Wikipedia descriptions.

B.4 Other implementation details

Self-supervised pre-training of student. For self-supervised pre-training, we adopt SimCLR, since it is simple and effective. SimCLR learns transferable visual representations by using InfoNCE

Coarse Label	Fine Label
aquatic mammals	beaver, dolphin, otter, seal, whale
fish	aquarium fish, flatfish, ray, shark, trout
flowers	orchid, poppy, rose, sunflower, tulip
food containers	bottle, bowl, can, cup, plate
household electrical devices	clock, keyboard, lamp, telephone, television
household furniture	bed, chair, couch, table, wardrobe
insects	bee, beetle, butterfly, caterpillar, cockroach
large carnivores	bear, leopard, lion, tiger, wolf
large man-made outdoor things	bridge, castle, house, road, skyscraper
large natural outdoor scenes	cloud, forest, mountain, plain, sea
large omnivores and herbivores	camel, cattle, chimpanzee, elephant, kangaroo
medium mammals	fox, porcupine, possum, raccoon, skunk
non-insect invertebrates	crab, lobster, snail, spider, worm
people	baby, boy, girl, man, woman
reptiles	crocodile, dinosaur, lizard, snake, turtle
small mammals	hamster, mouse, rabbit, shrew, squirrel
trees	maple tree, oak tree, palm tree, pine tree, willow tree
vehicles 1	bicycle, bus, motocycle, pickup truck, train
vehicles 2	lawn mower, rocket, streetcar, tank, tractor

Table 10: Coarse and fine labels for CIFAR100.

Table 11: Examples of prompt augmentation with hierarchical labels for CIFAR100.

Label Name	Text Prompt
baby	"A photo of a {baby}, categorized as {people}."
beaver	"A photo of a {beaver}, categorized as {aquatic mammals}."
bee	"A photo of a {bee}, categorized as {insect}."

loss [30, 39] which encourages agreement between multiple views of the same image. More specifically, InfoNCE maximizes the similarity between multiple views of the same image (*i.e.*, positive samples) and minimizes the similarity to multiple views of all other images in a training batch (*i.e.*, negative samples). InfoNCE loss of SimCLR can be formulated as follows:

$$\mathcal{L}_{\text{InfoNCE}} = -\log \frac{\exp\left((h_i^S \cdot h_{i'}^S)/\tau\right)}{\sum_{k=1}^{2B} \mathbb{1}_{[k \neq i]} \exp\left((h_i^S \cdot h_k^S)/\tau\right)}$$
(10)

where $h_i^S \in \mathbb{R}^{128}$ is a projection of a student representation $q_i \in \mathbb{R}^{512}$, τ is a temperature hyperparameter that is set to 0.1, $\mathbb{1}_{[k \neq i]}$ is an indicator function whose value is 1 if $k \neq i$, and B is a batch size. Here, h_i and $h_{i'}$ are projections of multiple views of the same input images x_i .

Similarity Smoothing. To improve the effectiveness of distillation, we apply Label Smoothing (LS) [36] to the cross-modal similarity distillation loss. Recent works [27, 42] show that Label Smoothing helps knowledge distillation. To apply Label Smoothing, we determine the most similar anchor representation as follows:

$$j^* = \arg\max_j s_j(k_i, A).$$
(11)

Then, we generate a modified cross-modal similarity distribution:

$$s_j(k_i, A)^{LS} = \mathbb{1}_{[j=j^*]}(1-\alpha) + \alpha/M$$
 (12)

where $\mathbb{1}_{[j=j^*]}$ is the indicator function whose value is 1 if $j = j^*$, M is the number of anchors, and α is the smoothing hyperparameter that is set to 0.2 in our experiments.

B.5 Model hyperparameters

Table 12 provides the summary of model hyperparamters. We use the same hyperparameters on all downstream datasets if not explicitly declared.

Hyperparameter	Value
CSM loss temperature	0.01
ISM loss scale	$\{0.1, 1.0, 10.0\}$
similarity smoothing (LS) sacle	0.2
optimizer	SGDR [25]
initial learning rate	0.5
weight decay	1e-6
EMA momentum	0.99
batch size	{256, 512}
epochs	200

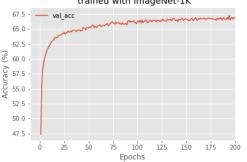
Table 12: BeamCLIP hyperparameters.

Additional Experiment Results С

In this section, we provide additional experiment results. First, we provide the learning curves that are generated while training the BeamCLIP. Second, we provide some experiment results on the effects of random text prompts. Third, we provide an example qualitative result that shows the advantage of the BeamCLIP.

C.1 Learning curves of the BeamCLIP

We provide the learning curve of the BeamCLIP for the experiment section. Figure 7 shows the learning curve for ImageNet-1K validation accuracy of BeamCLIP-RN50 representations trained with unlabeled ImageNet-1K. Figure 8 shows the learning curve for ImageNet-1K validation accuracy of BeamCLIP-RN18 representations trained with unlabeled ImageNet-1K. Figure 9 shows the learning curve for ImageNet-1K zero-shot accuracy of BeamCLIP-RN50 representations trained with unlabeled non-target data (ImageNet-21K).



ImageNet-1K validation accuracy of BeamCLIP-RN50 trained with ImageNet-1K

Figure 7: ImageNet-1K top-1 validation accuracy of BeamCLIP-RN50 representations learned with unlabeled target data (ImageNet-1K).

C.2 The effect of random text prompts

In this section, we further analyze the effect of text prompts from the perspective of unsupervised learning. Before that, we briefly review the proposed method. In this paper, we propose the BeamCLIP , an unsupervised representation transfer method of a large pre-trained multimodal model such as CLIP. The BeamCLIP can transfer the visual representations of CLIP by using unlabeled images on a downstream dataset. To achieve this, we propose cross-modal similarity matching (CSM). In CSM,

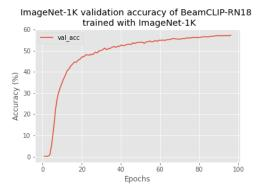


Figure 8: ImageNet-1K top-1 validation accuracy of BeamCLIP-RN18 representations learned with unlabeled target data (ImageNet-1K).

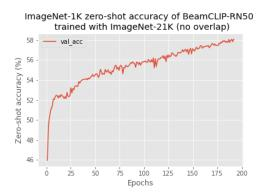


Figure 9: Zero-shot ImageNet-1K top-1 accuracy of BeamCLIP-RN50 representations learned with unlabeled non-target data (ImageNet-21K).

at first, given an unlabeled image, cross-modal similarity distribution is measured from multiple text prompt embeddings in the teacher's embedding space. Then, a student model is encouraged to mimic the cross-modal similarity distribution of the teacher model by matching these similarity distributions. To achieve effective transfer, we use anchor text embeddings by encoding text prompts. For example, on CIFAR10, we use ten text prompts in the form of "a photo of {class name}". Note that the text prompts are not paired with each image.

CIFAR10. We measured how effective the BeamCLIP is in cases where the class names of the target dataset are not perfectly given. Table 10 shows the effect of the randomly sampled text prompts on CIFAR10 [23]. The values in Figure 10 are also presented in Table 13 and Table 14.

CIFAR100. Table 4 shows the effect of the randomly sampled text prompts on CIFAR100 [23]. The values in Figure 4 are also presented in Table 15 and Table 16.

			Prompts						
Method	Туре	Img. Enc.	3	5	7	9	10	-	
CLIP [32] (zero-shot)	Т	ViT-B/16	-	-	-	-	-	91.6	
CLIP [32] (zero-shot)	-	RN50	-	-	-	-	-	75.6	
BeamCLIP (CE+EntMin)	S	RN50	83.47	83.25	88.26	91.84	92.10 *	-	
BeamCLIP (KL)	S	RN50	89.36	90.43	90.15	90.54	90.85	-	

Table 13: Effect of the partial text prompts on CIFAR10.

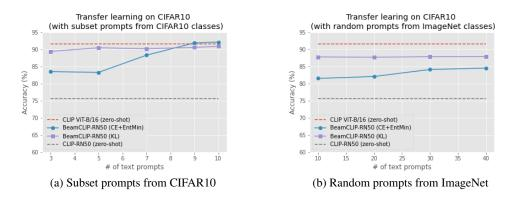


Figure 10: **Effect of the random text prompts on CIFAR10. (a)** The text prompts are randomly sampled from the 10 class names of CIFAR10. The red dotted line denotes the teacher's accuracy as an upper bound. It is more efficient as it is closer to this line. As shown in the blue line, the BeamCLIP is still effective, even when the class names of the target dataset are partially given. The BeamCLIP (KL) means to use the KL-divergence for matching cross-modal similarity distribution. The BeamCLIP (CE+EntMin) is more effective, as more text prompts are given. **(b)** The text prompts are randomly selected from the 1000 class names of ImageNet. The BeamCLIP (CE+EntMin) is still effective, even though the class names are randomly sampled from a non-target dataset (ImageNet-1K).

			Prompts				
Method	Туре	Img. Enc.	10	20	30	40	-
CLIP [32] (zero-shot)	Т	ViT-B/16	-	-	-	-	91.6
CLIP [32] (zero-shot)	-	RN50	-	-	-	-	75.6
BeamCLIP (CE+EntMin)	S	RN50	81.49	82.05	84.09	84.51	-
BeamCLIP (KL)	S	RN50	87.76	87.67	87.83	87.88	-

Table 14: Effect of the random text prompts on CIFAR10.

Table 15: Effect of the partial text prompts on CIFAR100.

			Prompts					
Method	Туре	Img. Enc.	20	40	60	80	100	-
CLIP [32] (zero-shot)	Т	ViT-B/16	-	-	-	-	-	68.7
CLIP [32] (zero-shot)	-	RN50	-	-	-	-	-	41.6
BeamCLIP (CE+EntMin)	S	RN50	21.72	32.19	45.38	56.93	67.35	-
BeamCLIP (KL)	S	RN50	52.10	52.93	53.88	55.15	56.12	-

Table 16: Effect of the random text prompts on CIFAR100.

				Prompts		
Method	Туре	Img. Enc.	100	500	1000	-
CLIP [32] (zero-shot)	Т	ViT-B/16	-	-	-	68.7
CLIP [32] (zero-shot) BeamCLIP (CE+EntMin) BeamCLIP (KL)	- S S	RN50 RN50 RN50	- 45.36 48.68	- 52.44 46.82	58.93 46.15	41.6 - -