Augmenting Ego-Vehicle for Traffic Near-Miss and Accident Classification Dataset using Manipulating **Conditional Style Translation**

Hilmil Pradana Big Data Integration Research Center NICT Tokyo, Japan hilmi@nict.go.jp

Minh-Son Dao Big Data Integration Research Center Big Data Integration Research Center NICT Tokyo, Japan dao@nict.go.jp

Koji Zettsu NICT Tokyo, Japan zettsu@nict.go.jp

Abstract—To develop the advanced self-driving systems, many researchers are focusing to alert all possible traffic risk cases from closed-circuit television (CCTV) and dashboard-mounted cameras. Most of these methods focused on identifying frame-byframe in which an anomaly has occurred, but they are unrealized, which road traffic participant can cause ego-vehicle leading into collision because of available annotation dataset only to detect anomaly on traffic video. Near-miss is one type of accident and can be defined as a narrowly avoided accident. However, there is no difference between accident and near-miss at the time before the accident happened, so our contribution is to redefine the accident definition and re-annotate the accident inconsistency on DADA-2000 dataset together with near-miss. By extending the start and end time of accident duration, our annotation can precisely cover all ego-motions during an incident and consistently classify all possible traffic risk accidents including near-miss to give more critical information for realworld driving assistance systems. The proposed method integrates two different components: conditional style translation (CST) and separable 3-dimensional convolutional neural network (S3D). CST architecture is derived by unsupervised image-toimage translation networks (UNIT) used for augmenting the re-annotation DADA-2000 dataset to increase the number of traffic risk accident videos and to generalize the performance of video classification model on different types of conditions while S3D is useful for video classification to prove dataset re-annotation consistency. In evaluation, the proposed method achieved a significant improvement result by 10.25 % positive margin from the baseline model for accuracy on cross-validation analysis. Quantitative evaluation based on our re-annotation shows that the proposed method is valuable for computer vision communities to train their models to produce better traffic risk classification.

Index Terms-self-driving system, transportation safety system, traffic risk accident, video style translation

I. INTRODUCTION

Recently, advanced self-driving car brings significantly improvement technology on various aspects such as efficiency, convenience, and transportation safety system to contribute the global society impacts around the world. The potential impact to address self-driving technology is to grow industrial application of automotive driving system [1]-[4]. In most technological breakthroughs, most of researchers play an important role to contribute creative, innovative, and novel ideas, proven concept systems, and continuously improving the advancing technologies to realize autonomous driving in reality. The goal of self-driving car is to guarantee a safe driving strategy using automatic intelligent systems [3]. Among intelligent system techniques, computer vision algorithms have highly contributed to detect all potential risks in real application.

On this decade, computer vision together with artificial intelligence has realized self-driving system on modern vehicles. It is started from smart driving assistance that can monitor the surrounding objects and support the driver to alert them in case of an emergency or accident risk. To develop smart driving assistance, many researchers are focusing to alert all possible traffic risk cases from closed-circuit television (CCTV) [5]-[7] and dashboard-mounted cameras [8]-[13]. Most of these methods focused on identifying frame-by-frame in which an anomaly is occurred, but they are unrealized which road traffic participants can cause ego-vehicle leading into collision because of available annotation dataset only to detect anomaly on traffic video.

DADA-2000 [14], large-scale benchmark with 2000 video sequences dataset having accident category of traffic accident video for both ego-vehicle involved and uninvolved, proposed annotation for risk accident for each frame. Its annotation was focused to detect anomaly on the time accident occurred. In our perspective, the time before and after accident occurrence has highly potential knowledge to learn the ego-motion during accident and damage probability occurring from ego-vehicle. Near-miss is one type of accident and can be defined as a narrowly avoided accident that can be determined during or after accident times because there are several ways to avoid the accident such as fast response of either ego-driver or road traffic participant to take a brake. However, there are no different between accident and near-miss on the time before accident happened, so that we re-define the definition of accident on DADA-2000 dataset together with near-miss and also extend start and end time of accident duration to precisely cover all ego-motions during incident.

Unlike previous works, our contribution is to classify all

Temporal direction (t)			
DADA 2000	Before Accident	Accident	After Accident
Ours	Miss Accident	Accident	Accident Effect
t	t_0 Frame interval t	Frame interval t	t_2 Frame interval t_3

Fig. 1: Illustration of clipped temporal window during accident. Our definition is that we have no way to recognize the accident during t_0 and t_1 . There are several probabilities to put the ego-car into accident such as no response neither ego-car nor the object which leads into accident.

possible traffic risk accidents including near-miss to give more critical information for real-world driving assistance systems. Due to limited annotating video availability, we augment reannotation DADA-2000 dataset using manipulating video style translation based on unsupervised image-to-image translation networks (UNIT) [15] to increase the number of traffic risk accident videos and to generalize performance of video classification model on different types of conditions.

The aim of this research is to propose re-annotation DADA-2000 dataset which only focused on ego-vehicle involved by surrounding objects for both traffic accident and nearmiss and to evaluate the performance of video classification model with and without conditional style translation. For next, it can be useful for computer vision community to train their models to produce better traffic risk classification. The proposed approach is derived from several existing works such as separable 3-dimensional convolutional neural network (S3D) [16] and UNIT [15]. Traffic risk accident category is classified by S3D model using pre-trained model from Kinetics-400 while UNIT model is used to translate day-to-night and vice versa to augment our model for robust solution.

To summarize, we make the following contributions:

- We propose new consistency dataset re-annotation from DADA-2000 dataset focused on ego-vehicle involved by surrounding objects and re-define start and end time of traffic risk accident with additional near-miss category.
- We propose the usage of UNIT model to translate day-tonight and otherwise to increase training, validating, and testing accident videos to generate robust classification model with small number of videos.
- We show significantly improvement results of incident classification on cross validation analysis.

II. RELATED WORK

This work is closely related to traffic accident dataset and classification in general and to translate day-to-night using image-to-image translation, which are discussed in the following subsections.

A. Anomaly Detection Dataset in Egocentric Traffic Video

Anomaly detection in egocentric traffic videos is attractive research because these events are very rare appearing on the nature. Chan et al. [17] proposed on-road accidents namely StreetAccident dataset with 620 dash-cam video clips. The temporal locations of accidents for each frame were manually annotated and 10 frames remaining for each clip are defined as anomalous. AnAn accident detection (A3D) dataset was proposed by Yao et al. [9] containing 1,500 anomaly videos annotated by start and end times of abnormal event. Similar with A3D, Fang et al. [14] introduced the DADA-2000 dataset for driver attention prediction and 54 kinds of accident categories based on road traffic participants. From those accident categories, it can be classified into two sets based on affected from ego-vehicle: ego-vehicle involved and uninvolved, while Herzig et al. [18] extracted 803 videos of accident and collision datasets from diverse driving dataset for heterogeneous multitask learning (BDD100K) [19]. On the other side, a car crash dataset (CCD) dataset contains 1,500 videos for traffic accident anticipation collected by Bao et al. [11]. This dataset has accident causes and environmental attributes annotations. Detection of traffic anomaly (DoTA) dataset [20] annotates 4,677 videos containing traffic risk accident of spatial (anomaly localization), temporal (anomaly duration), and categorical (anomaly types). Different from others, we are focusing ego-vehicle involved by surrounding objects and near-miss incident is also added as class label from our definition shown in Fig. 1.

B. Traffic Accident Detection and Anticipation

Future object localization (FOL) [9] predicted the future motion of surrounding objects and real ego-motion. Its method used driver anomaly detection (DAD) [21] and A3D [9] datasets of dashboard-mounted camera and could be easily to classify both ego-vehicle involved or uninvolved. On the other hand, Huang et al. [5] combined both spatial and temporal stream of convolutional neural network (CNN) models that can perform object detection and tracking with classification model. This method used CCTV video and reached over 86%for F1 score. Based on their results, research on accident detection using dashboard-mounted camera is more challenging problem due to relative motions between the ego-car and other vehicles. Unlike CCTV video which has absolute motion patterns, relative motion patterns have the relationship between a pattern in the camera view cause camera position and ego-car movement.

On the other hand, traffic accident anticipation is still far from solved since the driver can still react after the time of prediction model result making more challenging problems. Adaptive loss for early anticipation (AdaLEA) [8] proposed early anticipation using an adaptive penalty weighted value. Unlike AdaLEA model, spatio-temporal relational learning (UString) [11] learned spatial relations with graph convolutional networks (GCN) model by focusing recurrent neural network cell hidden states while deep reinforced accident anticipation with visual explanation (DRIVE) [12] focused to integrate visually explanation for both top-down and bottomup attention map by following human focusing before accident within a unified deep reinforcement learning framework.

C. Image-to-Image Translation

One of computer visions problems is image-to-image translation problem where an input image is transformed from source domain to target domain to be an output image. Superresolution, an example problem of image-to-image translation, is to map a low-resolution image to a high-resolution image. In the unsupervised learning, there are two independent sets of images where no paired image between two independent sets. The challenge for unsupervised learning is how an input image from source domain can be translated to an output image in target domain.

Recently, there has been increasing number of researchers focused on developing unpaired image-to-image translation to generate more realistic image result on target domain. UNIT [15] proposed the adversarial training objective interactions with a weight-sharing constraint to enforce a shared-latent space, and to generate corresponding images in two domains. While tested, the various auto-encoders relate translated images with input images to the respective domains. StarGAN [22] introduced many-to-many translation based on their attribute labels. The disadvantage using this architecture can be deterministic for a given input and domain. StarGAN v2 [23], improving version of StarGAN [22], enabled a noiseto-latent mapping network to synthesize diverse results for the same domain. Caused all of these methods depend on labels defined for classification, representations for image manipulation cannot be learned. Contrastive learning based unsupervised image-to-image translation framework (CLUIT) [24] recently proposed using contrastive learning through a discriminator. However, the use of contrastive learning is only to replace the multi-task discriminator.

III. DATASET RE-ANNOTATION

In our work, we use DADA-2000 dataset in which this dataset contains both ego-car involved (520 videos) and egocar as observer (493 videos) because the number of shared annotation videos from Fang et al. [14] is only 1013 videos which is different from their reported. Our work is to reannotate DADA-2000 which only focuses on video of egocar involved by surrounding objects with rich and precisely annotation including end-time of near-miss event. It also improves the definition of start and end time of accident events with following annotation style of clipping video. To know the potential risks of ego-vehicle, focusing the use of egocar involved dataset can be the indicator to understand all potential events on the driver itself. In Fig. 2, we show example of inconsistency video annotation from DADA-2000 dataset. Based on this figure, we can see that DADA-2000 annotated as normal on 122^{nd} to 282^{nd} frame. In our perspective, the incident still can occur on this clipped duration. So in our contribution, we re-annotate DADA-2000 dataset to improve

TABLE I: different number of classes of re-annotation DADA-2000 dataset.

4 classes	7 classes	# 16 classes		
 Hitting pedestrian Hitting vehicles Hitting obstacles Normal 	 Hitting pedestrian Hitting cyclist Hitting motorbike Hitting truck 	 Crossing pedestrian Hitting pedestrian Crossing cyclist Hitting cyclist 		
	 5. Hitting car 6. Self-accident 7. Normal 	 Crossing motorbike Hitting motorbike Crossing truck 		
		 8. Hitting truck 9. Overtaking truck 10. Crossing car 11. Hitting car 12. Overtaking car 13. Hitting roadblocks 14. Hitting road facilities 		
		15. Self-accident 16. Normal		

consistency of its annotation. Our annotation is available at https://github.com/jampang41/CST-S3D.

A. Inconsistency DADA-2000 Annotation

There are four different common inconsistent annotations of DADA-2000 dataset: uninvolved ego-car (Fig. 3a), wrong class annotation (Fig. 3b), video game dataset (Fig. 3c), and normal annotation on risk incident frame (Fig. 3d). Based on Fig. 3, the real event on dashboard-mounted video and its annotation are unmatched because inconsistency annotation can also cause inaccurate the classification model when it applies on real application. In our annotation perspective, we remove the annotation containing uninvolved ego-car and video game dataset because our contribution is only focused to ego-car involved in real application.

B. Dataset Annotation Technique

We carefully checked for each annotation and removed unusable video which is not belong to ego-car involved in real application. Starting and finishing times t_0 and t_3 for each incident are also fixed by following the rule shown in Fig. 1. After fixing the annotation, each video is clipped from t_0 and t_3 . On the other hand, normal video is produced by normal case after incident shown on Fig. 4. To clearly separating incident and normal case, we added 2 seconds after finishing time of incident t_3 to be starting time of normal case t_4 until the end of video t_5 . Given $\mathbf{A}(n,\xi) = \{A_1^{\xi}, A_2^{\xi}, A_3^{\xi}, \dots, A_n^{\xi}\}$ is our annotation or ground truth labels of n videos. For detail information of our annotation or ground truth labels $\mathbf{A}(n,\xi)$, we define as follow:

$$\mathbf{A}(n,\xi) = \{\mathbf{V}(n), \mathbf{P}(n,\xi), \boldsymbol{\mu}(n)\},
\mathbf{V}(n) = \{V_1, V_2, V_3, \dots, V_n\},
\mathbf{P}(n,\xi) = \{P_1^n, P_2^n, P_3^n, \dots, P_\xi^n\},
\boldsymbol{\mu}(n) = \{\mu_1, \mu_2, \mu_3, \dots, \mu_n\},$$
(1)

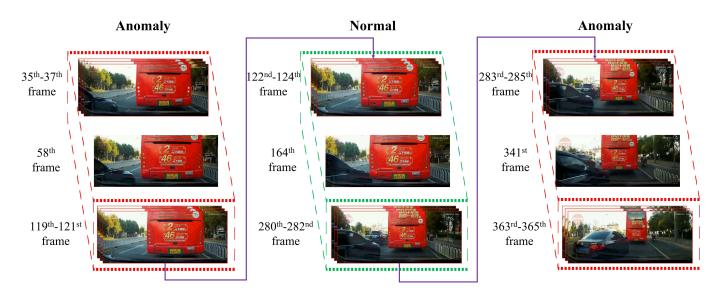


Fig. 2: The visualization of DADA-2000 annotation. We can see that, DADA-2000 classify as normal on 122^{nd} to 282^{nd} frame while potential risk still can happen (it can clearly see on 164^{th} frame).

where ξ is number of predicted classes and $\mathbf{V}(n)$, $\mathbf{P}(n, \xi)$, and $\boldsymbol{\mu}(n)$ are annotated video, prediction class on re-annotation DADA-2000 dataset, and end time of near-miss incident, respectively. As a result, we generate prediction class $\mathbf{P}^{\vartheta}(\xi)$ where ϑ is 3 shown on Table I where each $\vartheta \in [1, 2, 3]$ equals $\xi \in [4, 7, 16]$, respectively.

IV. METHODS

In this section, we describe the detail explanation of the proposed method. Our formulation is composed of two main components shown in Fig. 5. In the first component, we adopt conditional style translation (CST) differed from UNIT [15] to increase number of accident videos for training, validating, and testing. Another component uses S3D model [16] to classify accident, near-miss and normal classes. In order to provide some backgrounds and to formally introduce our approach, we start by providing our architecture of CST with S3D as video classification (CST-S3D) method. The proposed CST-S3D model contains augmenting dataset using conditional style translation and classification modeling. We then explain the implementation detail on our environment and performance of proposed system without videos produced by CST and cross validation dataset on real incident videos. The system architecture of the proposed method is shown in Fig. 5 where frame-series of videos is an input of proposed system while the output is series of traffic risk accident classes.

A. Conditional Style Translation (CST)

Derived from UNIT [15], we generate two fake videos based on the shared-latent space assumption as illustrated in Fig. 5. Basically, the idea of CST architecture is that latent representations of a pair of corresponding images in two different domains into same latent space. We are given $\mathbf{V}^{\delta}(n) = \{V_1^{\delta}, V_2^{\delta}, V_3^{\delta}, \dots, V_n^{\delta}\}$ as input original video δ of

CST model where n is the total number of input videos. As shown in Fig. 5, CST model architecture consists of four networks:

- $Z_n^{E_s} = E_s(V_n)$ is an encoder for source domain s which is useful for extracting a domain-shared latent space $Z_n^{E_s}$ for each video on the source domain.
- $Z_n^{E_t} = E_t(V_n)$ is an encoder for target domain t which is useful for extracting a domain-shared latent space $Z_n^{E_t}$ for each video on the target domain.
- $V_n^{D_s} = D_s(Z_n)$ is a decoder for source domain which is useful for generating a fake video $V_n^{D_s}$ from either source domain-shared latent space $Z_n^{E_s}$ or target domain-shared latent space $Z_n^{E_t}$.
- $V_n^{D_t} = D_t(Z_n)$ is a decoder for target domain which is useful for generating a fake video $V_n^{D_t}$ from either source domain-shared latent space $Z_n^{E_s}$ or target domain-shared latent space $Z_n^{E_t}$.

As the result, we produce two different fake videos by following:

$$V_n^{f1} = D_s(Z_n^{E_t}), V_n^{f2} = D_t(Z_n^{E_s}).$$
(2)

where f1 and f2 are fake video 1 and 2 produced by CST model.

B. S3D

There are many deep learning approaches using a largescale data collection such as images and videos that has capability to resolve the limitation of current or usable methods with increased precision and accurateness. In our application, we use S3D architecture which has a balance between speed and accuracy by building an effective and

Class on DADA-2000: ego-car hitting motorbike



(a) Uninvolved ego-car

Class on DADA-2000: ego-car hitting motorbike

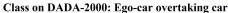


(b) Wrong class annotation

Class on DADA-2000: go-car hitting motorbike



(c) Video game dataset





(d) Normal annotation on risk incident frame

Fig. 3: Inconsistency DADA-2000 annotation. Red bounding box indicates road traffic participant that can lead ego-car into incident event.

efficient video classification system through systematic exploration of critical network design choices. We are given $\mathbf{X}(n) = {\mathbf{V}^{\delta}(n), \mathbf{V}^{f1}(n), \mathbf{V}^{f2}(n)}$ as input video for classification model where $\mathbf{V}^{f1}(n) = {V_1^{f1}, V_2^{f1}, V_3^{f1}, \dots, V_n^{f1}}$ and $\mathbf{V}^{f2}(n) = {V_1^{f2}, V_2^{f2}, V_3^{f2}, \dots, V_n^{f2}}$. Prediction class $\mathbf{P}(\xi)$ is shown by following:

Temporal direction (t)

Incident	2 seconds	Normal			
t_0 Frame interval t_3 Frame interval t_4 Frame interval t_5					

Fig. 4: Illustration of clipped temporal window to clip incident and normal. To clearly separating incident and normal, we add 2 seconds interval between t_3 and t_4 .

$$\mathbf{P}(\xi) = \varphi(\mathbf{X}(n)). \tag{3}$$

where φ is the model followed by S3D architecture [16].

V. EXPERIMENT

In this section, we first explain implementation details to build proposed system. We then describe evaluation approach to calculate accuracy to measure ability of proposed method and show quantitative evaluation on ablation study to discover the advantage of proposed method.

A. Implementation Details

In our implementation, we randomly separate the dataset into 70%, 20% and 10% of total images as training, testing and validating images without overlapping from each others and repeatedly apply random separating the dataset for each set $\mathbf{V}^{\delta}(n), \mathbf{V}^{f1}(n), \text{ and } \mathbf{V}^{f2}(n)$. In our experiments, we utilized training and testing sets for evaluation performance. During training process, we adopt the SGD optimizer with a minibatch size of 2. The learning rate starts from 0.1 and is divided by 10 when reaching stable error with 0.9 and 10^{-7} as momentum and weight decay, respectively. The whole models are trained for up to 60 epochs with MultiStepLR as scheduler. We use four different image augmentations: random horizontal flip, random auto contrast, random gray scale, and random perspective with 0.5 as probability. Distortion scale is used on random perspective with 0.1. The entire training procedure takes about 24 hours using NVIDIA RTX3090 GPU with 24 GB RAM.

B. Evaluation Approach

In our experiment, we use accuracy as measurement for evaluating performance of proposed method and state-of-theart benchmark method. Accuracy can be defined as the number of correctly predicted from the total number of entire data. Multiclass data will be treated as if binarized under a onevs-rest transformation. Returned confusion matrices will be in the order of sorted unique labels in the union of ground truth $\mathbf{A}(\xi) = \{0, 1\}$ and predicted class $\mathbf{P}(\xi) = \{0, 1\}$. In multilabel confusion matrix $\omega(\varphi)$, the count of true negatives (TN), false negatives (FN), true positives (TP) and false positives (FP) are $\omega_{:A=0,P=0}^{\varphi}$, $\omega_{:A=1,P=0}^{\varphi}$, $\omega_{:A=1,P=1}^{\varphi}$, and $\omega_{:A=0,P=1}^{\varphi}$, respectively. Given accuracy ϱ is defined as follow:

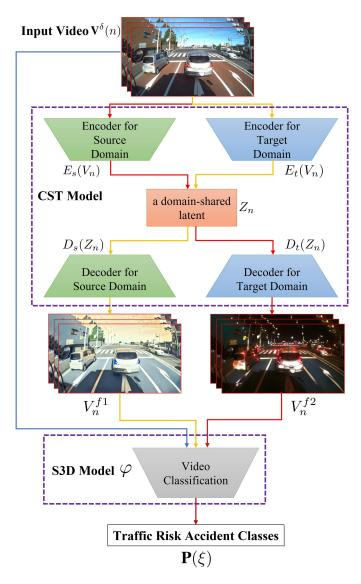


Fig. 5: Diagram of the proposed CST-S3D architecture. The input video $\mathbf{V}^{\delta}(n)$ is received and applied both encoder for source domain $E_s(V_n)$ and target domain $E_t(V_n)$ and reproduced $Z_n^{E_s}$ and $Z_n^{E_t}$, respectively. After that, $Z_n^{E_s}$ and $Z_n^{E_t}$ are inputted into decoder for target domain $D_t(Z^{E_s})$ and source domain $D_s(Z_n^{E_t})$. As a result, we obtain V_n^{f2} and V_n^{f1} as fake videos produced by CST architecture. Its process is repeatedly until n videos. Next, we train all videos using φ to obtain final traffic accident classes result $\mathbf{P}(\xi)$.

$$\varrho(\varphi) = \frac{\omega_{:A=0,P=0}^{\varphi} + \omega_{:A=1,P=1}^{\varphi}}{\omega(\varphi)}.$$
(4)

Best model φ^* with maximum accuracy ϱ is defined as:

$$\varrho_{\varphi} = \arg\max_{c}(\boldsymbol{\varrho}(\varphi_{c})) \tag{5}$$

where $c \in [1,9]$ is represented by the types of video classification method.

C. Ablation Study

TABLE II: Accuracy result of six different models $\varphi_{c\in[1,6]}$ where $\varphi_{c\in[1,3]}$ are S3D model trained on original DADA-2000 annotation [14] and $\varphi_{c\in[4,6]}$ models are S3D model trained on $\mathbf{V}^{\delta}(n)$ with different size of video clipped for each model. As a result, the best result is shown in bold-text.

Dataset	Clipped Video Size	φ_c	Accuracy ϱ (%)
DADA-2000	16	φ_1	31.08
	32	φ_2	32.98
(Baseline)	64	φ_3	31.04
Re-annotation	16	φ_4	37.22
ne annotation	32	φ_5	48.23
DADA-2000 (ours)	64	$arphi_6$	50.09

To prove that our annotation is corrected, we compare between original annotation of DADA-2000 dataset and our re-annotation. We define six different models $\varphi_{c \in [1,6]}$ where φ_1, φ_2 , and φ_3 are S3D model trained on original DADA-2000 annotation using 16, 32, and 64 frames as an input video clipped as baseline model while φ_4, φ_5 , and φ_6 are S3D model trained on our annotation $\mathbf{A}(\xi)$ using 16, 32, and 64 frames as an input video clipped, respectively. In this ablation study, we use ϑ and ξ as 3 and 16, respectively. The results of all testing videos are presented in Table II. Based on this table, it proves that our models trained on our annotation φ_4, φ_5 , and φ_6 have obvious result compared to the baseline by a large margin on accuracy measurement. The proposed model φ_6 reaches 50.09% with 17.11% as positive margin from the best result of baseline model φ_2 . In this ablation study, we have demonstrated the effectiveness our annotation in application to incident classification and it can be widely used to train into various models.

VI. RESULTS

In this section, we investigate the effectiveness of adding CST architecture. Firstly, we train S3D model on two different datasets: $\mathbf{X}(n)$ and $\mathbf{V}^{\delta}(n)$. After that, we train and test both models with the same data transformation. The database used in this experiment is re-annotation DADA-2000 dataset. To evaluate the generalization capability, we trained CST-S3D on re-annotated DADA-2000 and tested on real incident videos.

A. Adding CST architecture

In this experiment, we evaluate performance of CST architecture by adding two fake videos $\mathbf{V}^{f1}(n)$, and $\mathbf{V}^{f2}(n)$ for additional training dataset on S3D method namely $\varphi_{c\in[7,9]}$. ϑ and ξ as 2 and 7 are applied on this experiment to evaluate the effectiveness for different number of re-annotation classes. By adding two fake videos $\mathbf{V}^{f1}(n)$, and $\mathbf{V}^{f2}(n)$, the accuracy of φ_8 reaches 74.45% with 8.07% as positive margin from the best result of the model φ_5 trained on $\mathbf{V}^{\delta}(n)$. Based on this experiment, CST architecture is effective to use as additional training set for increasing accuracy of video classification model.

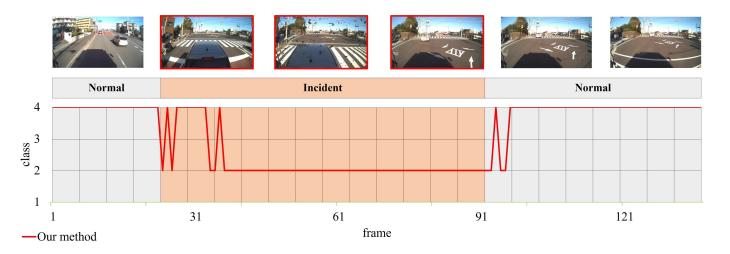


Fig. 6: The visualization of cross validation analysis. We manually collect 39 videos and test the model φ_8 on them. As the result, proposed system can consistently predict the incident class very well.

TABLE III: The performance effect of CST model to produce fake videos $\mathbf{V}^{f1}(n)$, and $\mathbf{V}^{f2}(n)$ for enrich data training. We compare the S3D model trained on $\mathbf{V}^{\delta}(n)$ namely $\varphi_{c\in[4,6]}$ and $\mathbf{X}(n)$ namely $\varphi_{c\in[7,9]}$ with different size of video clipped for each model. As a result, the best accuracy for are shown in bold-text.

Methods	Clipped Video Size	φ_c	Accuracy ϱ (%)
	16	φ_4	64.84
S3D	32	φ_5	66.38
	64	φ_6	61.61
	16	φ_7	73.79
CST+S3D	32	φ_8	74.45
	64	φ_9	67.06

TABLE IV: The performance effect on cross validation analysis. We compare S3D method trained on DADA-2000 dataset annotation φ_2 and our contribution architecture CST-S3D φ_8 with 32 frames as an input of video clipped. As a result, the best accuracy for are shown in bold-text.

	Number of videos	φ_c	Accuracy ρ (%)
DADA-2000	39	φ_2	48.72%
Re-annotation DADA-2000 (ours)	39	$arphi_8$	58.97%

B. Cross Validation Analysis

We manually collect 39 videos to evaluate the effectiveness of proposed system. In this experiment, we use ϑ and ξ as 1 and 4, respectively. In Table 5, the detail performance of proposed CST-S3D method φ_8 trained on $\mathbf{X}(n)$ and benchmark S3D method [16] φ_2 trained on original DADA-2000 dataset annotation. Based on this table, φ_8 model is significantly improvement result comparing φ_2 model by 10.25% positive margin on accuracy and the best result is shown boldfaced. For better visualization, we input previous 32 frames to φ_8 model for predicting current classification class. The example result of φ_8 model from 39 videos is shown on Fig. 6. Based on this figure, the proposed method is demonstrated to be able classify well on cross data evaluation. In our analysis, proposed method can classify the current classification class using previous information or frame and its method is valuable to apply in real environment. By our experiment, our reannotation on DADA-2000 dataset is enough to prove that our annotation is more consistency compared original annotation.

VII. CONCLUSION AND DISCUSSION

Consistency dataset annotation is the one of important role to improve the performance of classification model to generalize classification model on real application. Recent studies have shown that it is possible to build accident classification in entire of frames on video. However, there is no agreement to increase performance of classification model in real accident video without increasing number of dataset and improvement of consistent dataset annotation. In this paper, augmenting ego-vehicle for traffic near-miss and accident classification dataset using manipulating conditional style translation has been presented and demonstrated to be promising for improving the performance of classification model by generating fake video using CST model and improving DADA-2000 dataset annotation. We have demonstrated proposed CST-S3D consistently performing well on the re-annotation DADA-2000 dataset and real accident video with higher accuracy comparing baseline model. We expect our approach to open the door for future work and to go beyond to use our reannotation DADA-2000 dataset and focus on generating on fake video on different seasons to enrich number of videos for training classification model.

REFERENCES

 M. Daily, S. Medasani, R. Behringer, and M. Trivedi, "Self-driving cars," *Computer*, vol. 50, no. 12, pp. 18–23, 2017.

- [2] A. Swief and M. El-Habrouk, "A survey of automotive driving assistance systems technologies," in 2018 International Conference on Artificial Intelligence and Data Processing (IDAP), 2018, pp. 1–12.
- [3] A. Bocca and D. Baek, "Automated driving systems: Key advantages, limitations and risks," in 2019 AEIT International Conference of Electrical and Electronic Technologies for Automotive (AEIT AUTOMOTIVE), 2019, pp. 1–6.
- [4] K. P. M, S. V, and S. R. S, "Deep learning for autonomous driving system," in 2021 Second International Conference on Electronics and Sustainable Communication Systems (ICESC), 2021, pp. 1744–1749.
- [5] X. Huang, P. He, A. Rangarajan, and S. Ranka, "Intelligent intersection: Two-stream convolutional networks for real-time near-accident detection in traffic video," ACM Trans. Spatial Algorithms Syst., vol. 6, no. 2, jan 2020. [Online]. Available: https://doi.org/10.1145/3373647
- [6] S. Robles-Serrano, G. Sanchez-Torres, and J. Branch-Bedoya, "Automatic detection of traffic accidents from video using deep learning techniques," *Computers*, vol. 10, no. 11, 2021. [Online]. Available: https://www.mdpi.com/2073-431X/10/11/148
- K. Pawar and V. Attar, "Deep learning based detection and localization of road accidents from traffic surveillance videos," *ICT Express*, 2021.
 [Online]. Available: https://www.sciencedirect.com/science/article/pii/ S2405959521001478
- [8] T. Suzuki, H. Kataoka, Y. Aoki, and Y. Satoh, "Anticipating traffic accidents with adaptive loss and large-scale incident db," in *Proceedings* of the IEEE Conference on Computer Vision and Pattern Recognition (CVPR), June 2018.
- [9] Y. Yao, M. Xu, Y. Wang, D. J. Crandall, and E. M. Atkins, "Unsupervised traffic accident detection in first-person videos," 2019.
- [10] S. Haresh, S. Kumar, M. Z. Zia, and Q.-H. Tran, "Towards anomaly detection in dashcam videos," in 2020 IEEE Intelligent Vehicles Symposium (IV), 2020, pp. 1407–1414.
- [11] W. Bao, Q. Yu, and Y. Kong, "Uncertainty-based traffic accident anticipation with spatio-temporal relational learning," in *Proceedings of* the 28th ACM International Conference on Multimedia. ACM, oct 2020.
- [12] B. Wentao, Y. Qi, and K. Yu, "Deep reinforced accident anticipation with visual explanation," in *Proceedings of the IEEE/CVF International Conference on Computer Vision (ICCV)*, October 2021, pp. 7619–7628.
- [13] M. Fatima, M. U. Karim Khan, and C.-M. Kyung, "Global feature aggregation for accident anticipation," in 2020 25th International Conference on Pattern Recognition (ICPR), 2021, pp. 2809–2816.
- [14] J. Fang, D. Yan, J. Qiao, J. Xue, and H. Yu, "Dada: Driver attention prediction in driving accident scenarios," *IEEE Transactions on Intelligent Transportation Systems*, pp. 1–13, 2021.
- [15] M.-Y. Liu, T. Breuel, and J. Kautz, "Unsupervised image-to-image translation networks," 2017.
- [16] S. Xie, C. Sun, J. Huang, Z. Tu, and K. Murphy, "Rethinking spatiotemporal feature learning: Speed-accuracy trade-offs in video classification," 2017.
- [17] F.-H. Chan, Y.-T. Chen, Y. Xiang, and M. Sun, "Anticipating accidents in dashcam videos," in *Computer Vision – ACCV 2016*. Springer International Publishing, 2017, pp. 136–153.
- [18] R. Herzig, E. Levi, H. Xu, H. Gao, E. Brosh, X. Wang, A. Globerson, and T. Darrell, "Spatio-temporal action graph networks," in 2019 IEEE/CVF International Conference on Computer Vision Workshop (ICCVW), 2019, pp. 2347–2356.
- [19] F. Yu, H. Chen, X. Wang, W. Xian, Y. Chen, F. Liu, V. Madhavan, and T. Darrell, "Bdd100k: A diverse driving dataset for heterogeneous multitask learning," 2018.
- [20] Y. Yao, X. Wang, M. Xu, Z. Pu, Y. Wang, E. Atkins, and D. Crandall, "Dota: Unsupervised detection of traffic anomaly in driving videos," *IEEE Transactions on Pattern Analysis and Machine Intelligence*, pp. 1–1, 2022.
- [21] F.-H. Chan, Y.-T. Chen, Y. Xiang, and M. Sun, "Anticipating accidents in dashcam videos," in *Asian Conference on Computer Vision*. Springer, 2016, pp. 136–153.
- [22] Y. Choi, M. Choi, M. Kim, J.-W. Ha, S. Kim, and J. Choo, "Stargan: Unified generative adversarial networks for multi-domain image-toimage translation," 2017.
- [23] Y. Choi, Y. Uh, J. Yoo, and J.-W. Ha, "Stargan v2: Diverse image synthesis for multiple domains," 2019.
- [24] H. Lee, J. Seol, and S.-g. Lee, "Contrastive learning for unsupervised image-to-image translation," 2021.