Graphical quantum Clifford-encoder compilers from the ZX calculus

Andrey Boris Khesin,^{1, *} Jonathan Z. Lu,^{1, †} and Peter W. Shor^{1, ‡}

¹Department of Mathematics, Massachusetts Institute of Technology, Cambridge, MA

(Dated: January 04, 2024)

We present a quantum compilation algorithm that maps Clifford encoders, encoding maps for stabilizer quantum codes, to a unique graphical representation in the ZX calculus. Specifically, we develop a canonical form in the ZX calculus and prove canonicity as well as efficient reducibility of any Clifford encoder into the canonical form. The diagrams produced by our compiler visualize information propagation and entanglement structure of the encoder, revealing properties that may be obscured in the circuit or stabilizer-tableau representation. Consequently, our canonical representation may be an informative technique for the design of new stabilizer quantum codes via graph theory analysis.

I. INTRODUCTION

Quantum algorithms have been shown to solve a broad range of computational problems ranging from search to physical simulation [1-8]. Recent progress in the experimental realization of scalable quantum computers have further generated excitement about the potential of quantum algorithms in practice [9– 13]. Often, however, a quantum algorithm may not be in a representation that is most conducive to how one wants to study it. For example, an algorithm may be expressed in terms of higher-level unitary operations (e.g. a quantum Fourier transform operator, continuous rotation gates, etc.), while an actual quantum computer can only implement a finite (albeit hopefully universal) set of gates. This is akin to the classical motivation for compilers, which map high-level programming languages in which algorithms are expressed into a universal set of booleancircuit gates. A similar compiler can be devised for the quantum realm, using the famous Solovay-Kitaev theorem which has been recently been improved to rely on fewer assumptions about the finite gate set itself [14]. Beyond this fundamental result, there has been a recent flurry of results related to quantum compilation from high-level operations to a finite gate set [15-21]. The choice of finite gate set is typically chosen to be Clifford (Hadamard, phase, and controlled-NOT gates) set plus the Tgate, where $T = |0\rangle \langle 0| + e^{i\pi/4} |1\rangle \langle 1|$, which is universal [8, 19].

Yet the idea of compilation can extend far beyond the realm of high-to-low-level transformations of quantum gates; any undesirable property of an algorithm's representation can motivate the construction of a compiler that maps the algorithm into a more useful representation for the task at hand. We are specifically motivated by the fact that the circuit representation of quantum operations can often blur the output's entanglement structure (in the intuitive sense of understanding how the circuit entangles the input qubits just by looking at it). The circuit diagram may also obscure the structure of information propagation, i.e. which qubits affect the values of which other qubits.

In this paper, we work towards a compiler that resolves such issues by producing a representation that explicitly illustrates information propagation and entanglement structure. Our representation technique is designed not for a universal gate set. but rather the restricted set of Clifford operations. Each Clifford circuit is mapped into a visual graph diagram that we design to have the above properties. Although Clifford operations are not universal, they are used widely in studies of fault-tolerant quantum computation [8, 22] and quantum coding theory [8, 23–27]. The central importance of Clifford operations in quantum error correction motivates us to specifically compile Clifford circuits that act as encoders for quantum codes. As such, we specifically design a *canonical*, *diagrammatic* form for Clifford circuits such that the canonical form is the same for all circuits that produce the same encoding map. This notion is defined formally in the next section.

A. Related Work

Our paper generalizes the previous work of Hu and Khesin [28], which produces canonical forms for stabilizer states. Stabilizer states may be thought of as a complete stabilizer tableau, i.e. an *n*-qubit state which is fully specified by *n* Pauli stabilizers, whereas Clifford circuits may be thought of as *incomplete* stabilizer tableaus. We show this correspondence more explicitly in a later section. Building upon Hu and Khesin [28], McElvanney and Back-

^{*} khesin@mit.edu

[†] lujz@mit.edu

[‡] shor@math.mit.edu

 $\mathbf{2}$

ens [29] derived a different unique canonical form for stabilizer states that are particularly convenient for measurement-based quantum computation.

A recent work of Kissinger [30] developed independently of this work also constructs diagrammatic forms, but restricted further to CSS codes. In this manner our work can be viewed as a canonicalization and generalization of Kissinger [30] to all stabilizer codes. Indeed, the CSS construction of [30] produces diagrammatic representations that are bipartite graphs, while our diagrams are generalizations of bipartite graphs called semi-bipartite graphs, which are defined later.

More generally, graphical approaches to quantum error correction have been considered in two ways. The first is the analysis of code constructions by way of corresponding diagrammatic forms, such as the study of graph codes in Wu *et al.* [31]. The second is the use of certain diagrammatic correspondences to *design* quantum codes by quantization of classical analogs, e.g. the construction of Chancellor *et al.* [32]. Our approach to a new canonical form takes a step towards the analysis of quantum codes by the properties of their canonical diagrammatic form, as well as the construction of new and more general (not necessarily CSS) stabilizer codes based on desirable graph-theoretic conditions of their corresponding diagram.

II. THEORY & CONSTRUCTION

Our main tool is the ZX-calculus, a graphical language for vectors that has become of great interest in quantum information research [30, 33-37]. The ZX-calculus produces visual diagrams that represent quantum states, circuits, and more. As with any formal logical system, the ZX calculus has a set of rules which may be iteratively applied to transform diagrams into equivalent diagrams. These rules are representations of identities in quantum circuits. The ZX-calculus has become of more interest than ever in fault-tolerant quantum computation and quantum compiler theory because it can explicitly visualize quantum properties such as entanglement in an intuitive manner. It has recently been applied to a host of quantum computation problems, including lattice surgery [38] and quantum optimization [39]. Importantly, the ZX-calculus is, for stabilizer tableaus, complete (equalities of tableaus can be derived from corresponding ZX diagrams), sound (vice versa), and universal (every quantum operation can be expressed in the ZX-calculus) [33, 40].

We are consequently motivated to leverage the ZX calculus as a graphical presentation to which quantum circuits can be compiled. We are specifically in-

terested in circuits that produce stabilizer quantum codes, a new representation of which may open new pathways to study quantum error correction. Aside from efficient computability, one desirable property of a ZX-calculus diagram compiler is uniquenessany two equivalent input representations map to the same ZX-calculus diagram. For most compilation problems (e.g. programming language compilers) such a property is far too strong. Many heuristic compilers that work well in practice do not satisfy uniqueness. However, for the case of stabilizer compilation into ZX diagrams we will show that uniqueness is indeed achievable. We thus denote these diagrams ZX canonical forms (ZXCFs). An immediate consequence for a ZXCF compiler is a diagrammatic method of testing equality between stabilizer codes. Much room for exploration remains for the construction of such forms in the most general case. As a first step, Hu and Khesin [28] recently investigated the idea of ZXCFs on stabilizer states, and showed the following.

Theorem II.1 (Hu and Khesin [28]). There exists a ZXCF for stabilizer quantum states, which we call the HK form.

Although Hu and Khesin did not use ZX calculus in their work, their construction uses graph states decorated with single-qubit operators, which can be mapped directly to ZX calculus by a manner we will briefly describe. A HK diagram is constructed by starting with a graph state—a state corresponding to an undirected graph wherein the nodes become $|+\rangle$ qubits and the edges become controlled-Z gates. Each node is then endowed with a single *free edge*, which does not connect to any other node. Local Clifford operations in $\langle H, S, Z \rangle$ are then applied to the qubits. Such a construction has the capacity to express any stabilizer state. A direct mapping enables the presentation of a HK diagram into the ZX calculus.

- HK vertices become Z nodes, as a vertex in a graph state begins in the state |+⟩, which is a Z node with a single output.
- HK (non-free) edges become (non-free) edges with Hadamard gates, as both of these correspond to *CZ* gates.
- HK local operations of S, Z, or SZ become phases on the corresponding node of $\frac{\pi}{2}$, π , and $\frac{3\pi}{2}$, respectively. The local operation H becomes a Hadamard gate on the node's free edge.

Thus, we will without loss consider HK forms to be in the ZX calculus representation and denote them ZX-HK forms. We remark that transformations of similar decorated graph state families into ZX calculus presentations have been considered in other contexts, such as in Backens [40].

The work of Hu and Khesin [28] analysis motivates our construction of a ZXCF for *quantum circuits*, though we restrict ourselves to Clifford circuits. More precisely, we compile *Clifford encoders*, in which we quotient Clifford circuits in a manner most natural for error correction.

Definition II.2. Two circuits are equivalent Clifford encoders if they have the same image over all possible input states. Equivalently, C_1 and C_2 are equivalent encoders if there exists a unitary U such that $C_1 = C_2 U$ or $C_2 = C_1 U$.

We will first construct a ZXCF that illustrates information propagation and entanglement. We will then describe the full compilation algorithm and show that it is efficient. Lastly, we prove that every Clifford encoder maps to a unique ZXCF, establishing its canonicity.

We note that encoders have the same expressive power as incomplete stabilizer tableaus—stabilizer matrices of size $k \times n$ that do not fully specify a state. Complete stabilizer tableaus are the crux of the Gottesman-Knill theorem, which proves the efficient classical simulatability of Clifford circuits [41] by using a complete stabilizer tableau to represent a stabilizer state. On the other hand, because incomplete tableaus do not uniquely pin down a state, they indirectly encode the logical qubits in stabilizer quantum codes. In fact, incomplete stabilizer tableaus are exactly equivalent to Clifford encoders, and are used widely in error-correcting protocols [26, 27, 42]. Consequently, after we construct a graphical compilation procedure for Clifford encoders, we will do the same for incomplete stabilizer tableaus.

A. Canonical Form Construction

We follow the standard notation of ZX-calculus graph diagrammatics, specified in Backens [40]; we refer the reader there for the basics of the ZX calculus and transformation rules. Green nodes are associated with Z operators, and red with X. Each node may be associated with a local Clifford operator (which may be expressed as a phase which is a multiple of $\pi/2$), and each edge may have a Hadamard gate on it. We color an edge blue if it has a Hadamard gate on it [43] (some papers use instead a line with a box, e.g. [40]). The circuit takes n - kinput qubits to n output qubits, for $k \ge 0$. We define our ZXCF in this paper to be in *encoder-respecting* form if the diagram is structured as follows. **Definition II.3.** An encoder-respecting form \mathcal{D} has only green nodes, and is structured as a *semibipartite graph.* A semi-bipartite graph is a graph with left and right clusters, such that left-cluster nodes may have edges only to right-cluster nodes, but right-cluster nodes have no such restrictions. In our case, the left and right cluster are denoted as the input and output clusters, respectively. The input cluster \mathcal{I} has n-k nodes associated with the n-kinput qubits of the corresponding encoder, and the output cluster \mathcal{O} has n nodes. Each input node has a free (not connected to any other nodes) edge—the input edge. Similarly, each output node has a free output edge. The output edges are numbered from 1 to n—in order from left to right on an incomplete stabilizer tableau or top to bottom on Clifford circuit output wires. For convenience, we refer to the node v connected to an output edge numbered i as the output node numbered i.

The design of the encoder-respecting form graphically illustrates how information propagates from input to output (which edges connect \mathcal{I} to \mathcal{O}) as well as the entanglement structure (which edges connect \mathcal{O} to \mathcal{O}) of the underlying encoder. Note that the structure of \mathcal{D} gives rise to a natural binary "partial adjacency matrix" $M_{\mathcal{D}}$ of size $(n - k) \times n$, which describes the edges between \mathcal{I} and \mathcal{O} akin to the standard graph adjacency matrix.

Given a good structure, all that remains in a compiler is to ensure a canonical form, so that the map from encoder to ZX diagrams is well-defined. We constrain an encoder-respecting form into a ZXCF via four additional rules.

- 1. Edge Rule: The ZXCF must have exactly one Z node per free edge and every internal edge in our ZXCF must have a Hadamard gate on it.
- 2. Hadamard Rule: No output node v may both have a Hadamard gate on its output edge and have edges connecting v to lower-numbered nodes or input nodes.
- 3. *RREF Rule:* $M_{\mathcal{D}}$ must be in reduced rowechelon form (RREF).
- 4. Clifford Rule: Let $\mathcal{P} \subseteq \mathcal{O}$ be the nodes associated with the pivot columns of the RREF matrix $M_{\mathcal{D}}$, so that $|\mathcal{P}| = n k$. There can be no local Clifford operations $\{I, S, Z, SZ, H, HZ\}$ on input or pivot nodes, or their free edges. There can be no input-input edges or pivot-pivot edges.

Intuitively, the first two rules prevent diagrammatic simplifications via the ZX transformation

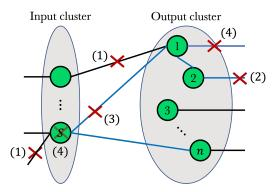


FIG. 1. Example of an encoder-respecting form and some ways it might violate the 4 rules.

identities. The RREF rule allows for the usage of linear algebra to uniquely reduce the connectivity between the input and output. In the graphical representation of the ZXCF, pivot nodes correspond to a subset of nodes in \mathcal{O} that connect to exactly one input; the subset is such that \mathcal{P} is in one-to-one correspondence with \mathcal{I} . The Clifford rule extends the semi-bipartite constraint on edges by disallowing connections between pivots.

These four rules are sufficient to produce a ZXCF; we will show the following.

Theorem II.4. Any Clifford encoder has a unique equivalent ZXCF satisfying the Edge, Hadamard, RREF, and Clifford rules. There is an efficient algorithm to canonicalize the ZX encoder.

To provide some visual intuition on these 4 rules, Fig. 1 depicts a generic example of some possible violations to the rules.

The sequence of maps that we develop to reach the ZXCF are shown in Fig. 2.

We focus first on mapping Clifford encoders to ZXCF, then return to incomplete tableaus below. To begin, we apply the following lemma, which enables us to build upon the machinery developed in Hu and Khesin [28].

Lemma II.5. There exists an efficient transformation of a ZX encoder diagram with n-k input edges and n output edges into a corresponding ZX presentation of a stabilizer state in ZX-HK form, with n + (n - k) = 2n - k free edges.

The proof of this lemma is relegated to the Appendix.

Application of Lemma II.5 results in a ZX-HK form. That is, there is one Z node per vertex of the graph in HK form, with any internal edge having a Hadamard gate on it. Free edges can only have Hadamard gates on them if their phase is a multiple of π , corresponding to the local Clifford gates H We are now equipped with a ZX-HK diagram that represents a state. This diagram has only output edges. To return it into an encoder diagram, we partition the 2n-k free edges into n-k input edges and n output edges. In the circuit representation, this is equivalent to turning bra's into ket's and vice versa to map between an operator and a state. For example, $|00\rangle \langle 1| - |11\rangle \langle 0| \leftrightarrow |001\rangle - |110\rangle$. Now, if there are any edges between input nodes (those in \mathcal{I}), we can simply remove them. They correspond to controlled-Z operations, and we can take off any unitary operation on the input by the encoder definition. The same goes for local Cliffords on \mathcal{I} .

At this stage, the obtained ZX-HK form is in encoder-respecting form. It also satisfies the Edge and Hadamard rules—there are no input edges in ZX-HK form so the analogous rule is enforced only on lowered-numbered nodes, but if we number the nodes from the beginning such that the input nodes are lowered-numbered than all output nodes, then the transformed ZX-HK form will satisfy our ZXCF Hadamard rule. So, all that remains is to simplify the diagram to obey the RREF and Clifford rules. The former is given by the following theorem, which is proven in the Appendix.

Lemma II.6. An encoder diagram in ZX-HK form can be efficiently transformed to satisfy the RREF rule, while continuing to satisfy the Edge and Hadamard rules.

The only remaining task is to enforce the Clifford rule. For any pivot node $p \in \mathcal{P}$ with a non-zero phase, denote v_{in} its associated input node. We apply a local complementation about v_{in} , which notably does not change the entries of $M_{\mathcal{D}}$. However, this operation also increases the phase of each neighbors of v_{in} by $\frac{\pi}{2}$ (due to multiplication by S) so we repeat this process until the phase of that pivot vanishes. The local complementation transformation is a ZX equivalence identity, and therefore is a valid operation on our diagram [40].

Lastly, if there are any edges between pivots p_1 and p_2 , we can remove them by applying a different transformation ϕ to their pair of associated input nodes v_1 and v_2 . Let N_1 be the set of the neighbours of v_1 as well as v_1 itself and let N_2 be defined respectively. The effect of ϕ is to toggle all edges in the set $N_1 \times N_2$, including multiplicity. This means that edges that get toggled twice are not affected. Any self-edge of the form (v, v) is treated as a Z operation on vertex v. In addition, ϕ also applies an

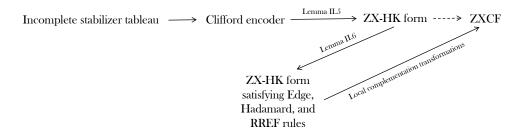


FIG. 2. Schematic map diagram of the sequence of operations into the compilation of a ZXCF.

additional local operation of HZ to each of v_1 and v_2 , but this can be removed as v_1 and v_2 are input vertices. As a result of this, we have swapped the neighbours of v_1 and v_2 as well as toggled the one pivot-pivot edge we wish to flip, (p_1, p_2) . Note that ϕ does not violate the RREF rule because once this process is complete we can simply swap the neighbors back (without any toggling) via a row operation. This also does not add any local operations to the nodes p_1 and p_2 , as each is only in one of N_1 and N_2 , and thus does not receive a Z operation. We repeat until no pivot-pivot edges remain. ϕ can be shown to be a valid ZX equivalence identity van de Wetering [44].

With that step, the transformation from Clifford encoder to ZXCF is complete. Although this process may seem lengthy, all of these steps can be done systematically in an efficient manner, without having to go back to fix earlier rules. Specifically, this algorithm takes $O(n^3)$ time. Creating the HK diagram for the encoder requires us to apply O(n)Pauli projections, each of which can be applied in $O(n^2)$ time. After the HK form is created, operations such as row-reducing a matrix also take $O(n^3)$ time. We suspect that the time complexity cannot be improved in the worst case, but that there is a lot of room for heuristic runtime improvements and optimizations.

B. Starting from tableaus

As shown in Fig. 2, we compile an incomplete stabilizer tableau by transforming it into a Clifford encoder, and then applying the above. We will construct our circuit in reverse, going from outputs to inputs. For a $k \times n$ tableau, begin by drawing n output wires. At each step, we first simplify the tableau by applying a Clifford operation, and then "measure out" one of the qubits to remove one row and column from the tableau. Repeating inductively yields a Clifford circuit that takes n - k qubits to n qubits.

The procedure at each step begins by finding a Clifford operation U that turns the first stabilizer

into $Z_1 = Z \otimes I \otimes \cdots \otimes I$, in the manner dictated by the Gottesman-Knill theorem. U is prepended to the circuit under construction. We then multiply the remaining rows by the first until the entire first column of the tableau has only I, with the exception of the first row. This can always be done, since the n-qubit Pauli operators in each row of the matrix must commute. We then post-select on the +1 result of a computational basis measurement by applying $\langle 0 |$ in the reverse direction. When reading the circuit in the forward direction, this is equivalent to initializing an ancillary qubit in the $|0\rangle$ state. The effect of U and the measurement is equivalent to applying $\frac{I+P}{2}$, where P is the first row of the stabilizer tableau. This is equivalent to post-selecting on the +1 measurement result of that stabilizer. Having measured the qubit, we remove its corresponding row and column from the tableau, and repeat on a tableau of n-1 qubits and k-1 rows, until there are no rows left, at which point the remaining n-kwires that have not been measured out become the input qubits in the circuit. We conclude by drawing n-k input wires for those qubits.

III. CANONICITY PROOF & APPLICATIONS

A. Proof of Canonicity

We next prove that our proposed ZXCF is indeed canonical. In other words, two equivalent stabilizer tableaus—generators of the same subspace of the nqubit Hilbert space—will map to the same ZXCF. Ideally, we could construct a clear correspondence between a stabilizer tableau and its resulting ZXCF. This correspondence is achieved for CSS codes in Kissinger [30], wherein each Pauli operator in the stabilizers of one type, either X or Z, has corresponding edges in the ZX diagram. However, such a technique comes at the cost of introducing additional vertices with no free edges, that correspond to stabilizers of the code. We found that for the ZXCF of generic stabilizer codes and even for some CSS codes, the resulting graphs depend sensitively on the codes' stabilizers, in that small changes in the stabilizer tableau can cause large changes in the ZXCF.

As a consequence, we believe it will be quite complicated to prove uniqueness by finding an explicit correspondence or inverse between ZXCF diagrams and tableaus. Instead, we proceed by a counting argument, showing that since the total number of ZXCF diagrams and stabilizer tableaus are equal, the ZXCF is unique for a given tableau. This argument does not elucidate the connection between the two presentations, but does have the advantage of simplicity.

Lemma III.1. The number of stabilizer tableaus on n qubits with k rows is equal to the number of ZXCF diagrams with n outputs and n - k inputs.

First, the number of incomplete stabilizer tableaus with k stabilizers on n qubits is

$$\frac{\prod_{i=1}^{k} 2 \cdot 4^{n} / 2^{i-1} - 2 \cdot 2^{i-1}}{\prod_{i=1}^{k} 2^{k} - 2^{i-1}} = \prod_{i=1}^{k} \frac{2^{2n-i+2} - 2^{i}}{2^{k} - 2^{i-1}}.$$
 (1)

For each row *i*, there are $2 \cdot 4^n$ possible Pauli strings (including the sign), but the requirement that they commute with previous rows divides the count by 2^{i-1} . Of these $2 \cdot 4^n/2^{i-1}$ valid strings, 2^{i-1} strings are linear combinations of previous strings, with a factor of 2 for strings that differ by a sign from previous strings.

We have overcounted, however, since there are many ways to find a set of stabilizer generators for a particular tableau. In particular, when choosing a set of generators for a Clifford encoder, we have $2^k - 1$ choices for the first generator (subtracting the identity). There are then $2^k - 2$ ways of choosing the next element, as we cannot pick anything in the span of the elements chosen so far. Repeating inductively gives the denominator above.

Next, the number of ZXCF diagrams for the same n and k can be expressed by the following fourfold recursive function f evaluated at p = o = 0.

$$f(n,k,p,o) = \begin{cases} 1 & \text{if } n = k = 0\\ A_{n,k,p,o} + B_{n,k,p,o} & \text{else} \end{cases}$$
(2)

where

L

$$A_{n,k,p,o} = 2^{o} f(n-1,k,p+1,o)$$
(3)

if $n \neq k$ and $A_{n,k,p,o} = 0$ if n = k, and where

$$B_{n,k,p,o} = (2^{2p+o+2}+2)f(n-1,k-1,p,o+1)$$
(4)

if $k \neq 0$ and $B_{n,k,p,o} = 0$ if k = 0.

This function is computed with a base case of an empty tableau when n = k = 0. Derivation of this function is left to the Appendix. We solve for an explicit form to obtain

$$f(n,k,p,o) = 2^{o(n-k)} \prod_{i=1}^{k} \frac{(2^{n+1} - 2^i)(2^{n-i+1+2p+o} + 1)}{2^k - 2^{i-1}}.$$
 (5)

One can verify by standard induction that f(n, k, 0, 0) gives the same expression as Eq. (1), proving that ZXCF is indeed canonical.

B. Application to Quantum Codes

To more concretely demonstrate the structure of the ZXCF, we provide three examples on well-known quantum codes. Consider first the nine-qubit code, due to Shor [26], which uses 9 physical qubits to encode 1 logical qubit. The Shor code may be represented by the stabilizer tableau

Application of our compilation method yields the ZXCF given in Fig. 3(a). There are three identical sectors of the outputs, two with Hadamarded outputs and one without. This resembles our expectations from examination of the un-normalized qubit representation of the Shor code, $(|000\rangle \pm$ $|111\rangle$)^{$\otimes 3$}. We may compare this to a comparably simple but non-canonical form in Fig. 3(b) which one might heuristically construct. We created Fig. 3(b) by using a ZX rule wherein a Z node with two Hadamarded edges can be replaced with a single non-Hadamarded edge. This diagram has some similar visualization-and is in some senses simpler-but has no obvious association of nodes with the qubits, which blurs interpretations about information propagation or entanglement structure.

There is an additional simplification we can make to our ZXCF when the encoder in question is for error correction. In particular, when one transmits encoded qubits, the set of errors that can be corrected does not change if we apply local Clifford operations to the encoding, since the space of p-qubit

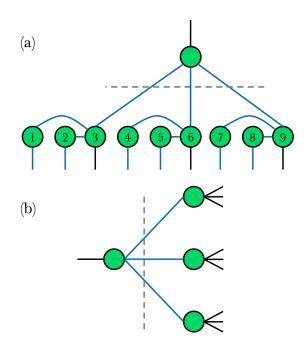


FIG. 3. (a) a ZXCF of the nine-qubit code versus a (b) non-canonical variant.

Pauli errors is preserved. As a result, we can disregard the Hadamarded output edges and the phases on the output nodes off error-correcting encoders. Any code thus has an equivalent representation up to local Cliffords whose ZXCF consists of nothing more than a semi-bipartite graph. We have therefore proven:

Theorem III.2. For any stabilizer code, there exists at least one equivalent code that has a presentation as a semi-bipartite graph with no local Clifford operations.

A similar example is Steane's seven-qubit code, a central construction in many fault-tolerant quantum computation schemes [42]. The code is represented by an incomplete stabilizer matrix

$$\begin{bmatrix} I & I & I & X & X & X & X \\ I & X & X & I & I & X & X \\ X & I & X & I & X & I & X \\ I & I & I & Z & Z & Z & Z \\ I & Z & Z & I & I & Z & Z \\ Z & I & Z & I & Z & I & Z \end{bmatrix}.$$
(7)

In our ZXCF, this code takes the form given in Fig. 4. In particular, the nodes of the diagram are simply the corners of a cube. A similar picture has been given in a different context in Duncan and Lucas [45].

We observe that the stabilizers of the 7-qubit code are positioned at exactly the 1-indices in the binary representation of a node label. We can see elegant

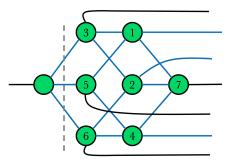


FIG. 4. ZXCF of the seven-qubit code. The 8 nodes in the diagram form the vertices of a boolean cube.

symmetries in Fig. 4 with the positions of the nodes and their expressions in binary. The reason why the nodes adjacent to 0 are not 1, 2, and 4, (respectively 001, 010, and 100 in binary) is because the rules of the ZXCF require that the Hadamarded output edges not be connected to lower-numbered nodes.

As a final example we consider the five-qubit code, which is the smallest code one can achieve for correction of an arbitrary single-qubit error and has been studied experimentally [27, 46]. Its incomplete stabilizer representation is given by

$$\begin{bmatrix} X & Z & Z & X & I \\ I & X & Z & Z & X \\ X & I & X & Z & Z \\ Z & X & I & X & Z \end{bmatrix}.$$
(8)

Our procedure produces the ZXCF shown in Fig. 5.

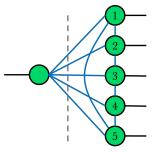


FIG. 5. ZXCF of the five-qubit code.

Note that the stabilizer tableau is just 4 cyclic permutations of the first row. the ZXCF reflects this cyclic structure in the output explicitly.

IV. CONCLUSION & OUTLOOK

We introduced a quantum compiler mapping Clifford encoders and incomplete stabilizer tableaus into a unique graphical form in the ZX calculus. The representation of our canonical form as a semi-bipartite graph between input and output qubits explicitly visualizes information propagation from input to output, as well as entanglement structure of the output. We then proved algorithmic efficiency and correctness of the compiler.

Our compilation technique takes a step towards the use of ZX-calculi as a useful presentation of a general quantum error-correction encoding operation. Whether the ZXCF technique can be generalized beyond Clifford gates—as our construction relies crucially on them—is a next step in the exploration of ZX-based quantum compilers. Most likely, if a generalization of this compiler were to be designed for a universal gate set, the resulting ZX form would not be canonical. Otherwise, the compiler could be used to test for equality of arbitrary quantum circuits, a computationally difficult task. However, considering other restricted families of circuits or relaxing the requirement of uniqueness leaves open the door for practical constructions of other graphical compilers.

An interesting direction of further research is the possibility of applying our ZXCF to the decomposition of magic states into linear combinations of sta-

- L. K. Grover, A fast quantum mechanical algorithm for database search, in *Proceedings of the twentyeighth annual ACM symposium on Theory of computing* (1996) pp. 212–219.
- [2] P. W. Shor, Polynomial-time algorithms for prime factorization and discrete logarithms on a quantum computer, SIAM review 41, 303 (1999).
- [3] Z. Brakerski, P. Christiano, U. Mahadev, U. Vazirani, and T. Vidick, A cryptographic test of quantumness and certifiable randomness from a single quantum device, Journal of the ACM (JACM) 68, 1 (2021).
- [4] E. Farhi, D. Gosset, A. Hassidim, A. Lutomirski, and P. Shor, Quantum money from knots, in *Pro*ceedings of the 3rd Innovations in Theoretical Computer Science Conference (2012) pp. 276–289.
- [5] I. M. Georgescu, S. Ashhab, and F. Nori, Quantum simulation, Reviews of Modern Physics 86, 153 (2014).
- [6] H.-Y. Huang, R. Kueng, and J. Preskill, Predicting many properties of a quantum system from very few measurements, Nature Physics 16, 1050 (2020).
- [7] A. Harrow, P. Hayden, and D. Leung, Superdense coding of quantum states, Physical review letters 92, 187901 (2004).
- [8] M. A. Nielsen and I. Chuang, Quantum computation and quantum information (2002).
- [9] A. Kandala, K. Temme, A. D. Córcoles, A. Mezzacapo, J. M. Chow, and J. M. Gambetta, Error mitigation extends the computational reach of a noisy quantum processor, Nature 567, 491 (2019).

bilizer states. Another important direction is the analysis of the correspondence between the quality of a code and its properties in the ZXCF representation, using the machinery of graph theory. For example, perhaps a particular connectivity structure lends to codes with desirable rates or threshold. A better understanding of such a correspondence may inform better ways to design new quantum codes.

ACKNOWLEDGEMENTS

ABK was supported by the National Science Foundation (NSF) under Grant No. CCF-1729369. PWS was supported by the NSF under Grant No. CCF-1729369, by the NSF Science and Technology Center for Science of Information under Grant No. CCF-0939370, by the U.S. Department of Energy, Office of Science, National Quantum Information Science Research Centers, Co-design Center for Quantum Advantage (C2QA) under contract number DE-SC0012704., and by NTT Research Award AGMT DTD 9.24.20.

- [10] M. V. Larsen, X. Guo, C. R. Breum, J. S. Neergaard-Nielsen, and U. L. Andersen, Deterministic generation of a two-dimensional cluster state, Science **366**, 369 (2019).
- [11] F. Arute, K. Arya, R. Babbush, D. Bacon, J. C. Bardin, R. Barends, R. Biswas, S. Boixo, F. G. Brandao, D. A. Buell, *et al.*, Quantum supremacy using a programmable superconducting processor, Nature **574**, 505 (2019).
- [12] H. Wang, J. Qin, X. Ding, M.-C. Chen, S. Chen, X. You, Y.-M. He, X. Jiang, L. You, Z. Wang, et al., Boson sampling with 20 input photons and a 60mode interferometer in a 1 0 14-dimensional hilbert space, Physical review letters 123, 250503 (2019).
- [13] C. K. Andersen, A. Remm, S. Lazar, S. Krinner, N. Lacroix, G. J. Norris, M. Gabureac, C. Eichler, and A. Wallraff, Repeated quantum error detection in a surface code, Nature Physics 16, 875 (2020).
- [14] A. Bouland and T. Giurgica-Tiron, Efficient universal quantum compilation: An inverse-free solovaykitaev algorithm, arXiv preprint arXiv:2112.02040 10.48550/arXiv.2112.02040 (2021).
- [15] V. Kliuchnikov, D. Maslov, and M. Mosca, Asymptotically optimal approximation of single qubit unitaries by clifford and t circuits using a constant number of ancillary qubits, Physical review letters 110, 190502 (2013).
- [16] V. Kliuchnikov, D. Maslov, and M. Mosca, Fast and efficient exact synthesis of single qubit unitaries generated by clifford and t gates, arXiv preprint arXiv:1206.5236 10.48550/arXiv.1206.5236 (2012).

- [17] N. J. Ross and P. Selinger, Optimal ancilla-free clifford+ t approximation of z-rotations, Quantum Inf. Comput. 16, 901 (2016).
- [18] V. Kliuchnikov, D. Maslov, and M. Mosca, Practical approximation of single-qubit unitaries by singlequbit quantum clifford and t circuits, IEEE Transactions on Computers 65, 161 (2015).
- [19] P. Selinger, Efficient clifford+t approximation of single-qubit operators, arXiv preprint arXiv:1212.6253 10.48550/arXiv.1212.6253 (2012).
- [20] M. Maronese, L. Moro, L. Rocutto, and E. Prati, Quantum compiling, in *Quantum Computing Envi*ronments (Springer, 2022) pp. 39–74.
- [21] L. Moro, M. G. Paris, M. Restelli, and E. Prati, Quantum compiling by deep reinforcement learning, Communications Physics 4, 178 (2021).
- [22] D. Gottesman, Stabilizer codes and quantum error correction (California Institute of Technology, 1997).
- [23] A. Y. Kitaev, Quantum error correction with imperfect gates, in *Quantum communication, computing*, and measurement (Springer, 1997) pp. 181–188.
- S. B. Bravyi and A. Y. Kitaev, Quantum codes on a lattice with boundary, arXiv preprint quantph/9811052 10.48550/arXiv.quant-ph/9811052 (1998).
- [25] A. G. Fowler, M. Mariantoni, J. M. Martinis, and A. N. Cleland, Surface codes: Towards practical large-scale quantum computation, Physical Review A 86, 032324 (2012).
- [26] P. W. Shor, Scheme for reducing decoherence in quantum computer memory, Physical review A 52, R2493 (1995).
- [27] D. Gottesman, An introduction to quantum error correction and fault-tolerant quantum computation, arXiv preprint arXiv:0904.2557 10.48550/arXiv.0904.2557 (2009).
- [28] A. T. Hu and A. B. Khesin, Improved graph formalism for quantum circuit simulation, Physical Review A 105, 022432 (2022).
- [29] T. McElvanney and M. Backens, Complete flow-preserving rewrite rules for mbqc patterns with pauli measurements, arXiv preprint arXiv:2205.02009 10.4204/EPTCS.394.5 (2022).
- [30] A. Kissinger, Phase-free zx diagrams are css codes (... or how to graphically grok the surface code), arXiv preprint arXiv:2204.14038 10.48550/arXiv.2204.14038 (2022).
- [31] Z. Wu, S. Cheng, and B. Zeng, A zx-calculus approach to concatenated graph codes, arXiv preprint arXiv:2304.08363 10.48550/arXiv.2304.08363 (2023).
- [32] N. Chancellor, A. Kissinger, S. Zohren, J. Roffe, and D. Horsman, Graphical structures for design and verification of quantum error correction, Quantum Science and Technology 10.1088/2058-9565/acf157 (2016).
- [33] B. Coecke and R. Duncan, Interacting quantum observables, in *International Colloquium on Automata, Languages, and Programming* (Springer, 2008) pp. 298–310.

- [34] T. Peham, L. Burgholzer, and R. Wille, Equivalence checking of quantum circuits with the zx-calculus, IEEE Journal on Emerging and Selected Topics in Circuits and Systems 12, 662 (2022).
- [35] A. Cowtan and S. Majid, Quantum double aspects of surface code models, Journal of Mathematical Physics 63, 042202 (2022).
- [36] J. van de Wetering, Constructing quantum circuits with global gates, New Journal of Physics 23, 043015 (2021).
- [37] R. D. East, J. van de Wetering, N. Chancellor, and A. G. Grushin, Aklt-states as zx-diagrams: diagrammatic reasoning for quantum states, PRX Quantum 3, 010302 (2022).
- [38] N. de Beaudrap and D. Horsman, The zx calculus is a language for surface code lattice surgery, Quantum 4, 218 (2020).
- [39] A. Kissinger and J. van de Wetering, Reducing the number of non-clifford gates in quantum circuits, Physical Review A 102, 022406 (2020).
- [40] M. Backens, The zx-calculus is complete for stabilizer quantum mechanics, New Journal of Physics 16, 093021 (2014).
- [41] S. Aaronson and D. Gottesman, Improved simulation of stabilizer circuits, Physical Review A 70, 052328 (2004).
- [42] A. Steane, Multiple-particle interference and quantum error correction, Proceedings of the Royal Society of London. Series A: Mathematical, Physical and Engineering Sciences 452, 2551 (1996).
- [43] R. Duncan, A. Kissinger, S. Perdrix, and J. Van De Wetering, Graph-theoretic simplification of quantum circuits with the zx-calculus, Quantum 4, 279 (2020).
- [44] J. van de Wetering, Zx-calculus for the working quantum computer scientist, arXiv preprint arXiv:2012.13966 10.48550/arXiv.2012.13966 (2020).
- [45] R. Duncan and M. Lucas, Verifying the steane code with quantomatic, arXiv preprint arXiv:1306.4532 10.48550/arXiv.1306.4532 (2013).
- [46] E. Knill, R. Laflamme, R. Martinez, and C. Negrevergne, Benchmarking quantum computers: The five-qubit error correcting code, Physical Review Letters 86, 5811 (2001).

Appendix A: Additional Proofs

We begin with the proof of Lemma II.5. Generally, an operator can be transformed into a state by writing the operator as a linear combination of projectors $|\phi\rangle \langle \psi|$, and then flipping the bra's into ket's. This process is known as the Choi-Jamiołkowski isomorphism. We describe how to perform an analogous transformation in the ZX calculus, along with the canonicalization into HK form.

Proof. We will turn the encoder diagram into a Clifford circuit, and then map the output of that circuit (with input the all- $|+\rangle$ state) to HK form. Any X (red) nodes in the ZX encoder diagram can be transformed into Z (green) nodes with the same phase surrounded by Hadamard gates. Now, we can interpret the ZX encoder diagram as a state by treating the input edges as output edges (the ZX version of the Choi-Jamiołkowski isomorphism).

Our ZX diagram now computes a state, so we can express it entirely in terms of the following elementary operations and their circuit analogs. First, we could have a Z node with only one output or only one output. In a circuit, this is a $|+\rangle$ qubit or a postselected $\langle +|$ measurement, respectively. We can also have a Hadamarded edge or a node with $\frac{\pi}{2}$ phase, which are represented as H or S gates in circuits, respectively. Lastly, we can have a Z node of degree 3, with either 2 inputs and 1 output or 1 input and 2 outputs that acts as a merge or a split. This is equivalent to applying a CX operation between two qubits where the second qubit is either initialized to $|0\rangle$ before the CX gate or post-selected by the measurement $\langle 0|$ after the CX gate, respectively.

Any ZX diagram can be expressed in terms of these operations [40]. Furthermore, as we apply each of these operations we can keep track of the current HK form for our state. (The Hu and Khesin [28] method shows us how to keep a diagram in HK form as each operation is applied.) All of these steps can be done efficiently [28], so this gives us an efficient procedure for turning a ZX diagram into a corresponding stabilizer state in HK form.

We next give the proof of Theorem II.6.

Proof. The key step is to show that the operations corresponding to row operations on the partial adjacency matrix $M_{\mathcal{D}}$ can be done without changing the corresponding stabilizer tableau representation. To do so, let us examine the action of a stabilizer on the encoder diagram.

The stabilizer is a Pauli matrix. Suppose we apply any row—a Pauli string that stabilizes the output of the encoder. (The row can be a string of X's and Z's with a global phase.) That is, this string is

sent through the output edges of the diagram. As the operators pass through the local Clifford operations on the output vertices, they turn into different operators. For example, consider a X operator (represented by a X node with a π phase) that passes through a free output edge of an output node v. (It may be useful to draw an example to follow along.) By the π rule of ZX calculus, this results in a global phase, negation of the local phase on v, as well as a X node on each internal neighboring edge connected to v. As each X node moves along the internal edge, it will be conjugated past the internal Hadamard gate, arriving as a Z on the other side of the edge.

In sum, the total action of the entire stabilizer will visually look a choreographed dance where the nodes act out the following steps.

- 1. Pauli matrices commute past the H gates on the output edges, with some of them changing colour $(X \leftrightarrow Z)$.
- 2. Z nodes from the stabilizer simply add their phase to the nodes in the diagram, while the X nodes split into one X node for every internal edge connected to the output node v, and result in a phase flip on every neighbour of v.

Once this dance is complete, all the added phases necessarily cancel and the added global phase returns to 1, since the string is a stabilizer.

But note that any single X (or Y represented as iXZ) sent through an output node v (after it has already passed through a Hadamard on the output edge if one exists) may result in some operators (represented as X or Z nodes) that hit an input node via an internal edge connected to the input node. But at the end of the day, all of the operators on the input edges must cancel out due to stabilization. This implies that each input node must be connected to an even number of nodes on which the stabilizers apply X or Y gates after passing through the Hadamard gates on the free output edges.

Consequently, for any pair of input nodes, we are free to connect all of the neighbors of one to the other via (Hadamarded) internal edges without changing the parity effect of the stabilizers described above. This corresponds to adding two rows in $M_{\mathcal{D}}$.

Finally, we note that since any pair of internal edges have Hadamard gates on them, if we have two edges between the same pair of Z nodes, we can remove them both by the rules of ZX calculus. In other words, we are effectively free to perform arbitrary row operations on $M_{\mathcal{D}}$ mod 2. It is easy to see that these operations do not violate the Edge and Hadamard rules.

This allows us to row-reduce $M_{\mathcal{D}}$ to satisfy the RREF rule. \Box

We conclude this section with the derivation of the recursive counting formula of ZXCF diagrams, given in Eq. (2). To derive f, imagine that, starting with two empty bins, we must assign the n - k output nodes to be pivots (case A) or non-pivots (case B), where pivots need to be matched with input nodes. The current number of pivots is tracked by p and the number of non-pivot outputs is tracked by o.

Suppose we want the next output node to be a pivot (in \mathcal{P}). Since there is a one-to-one correspondence between pivots and inputs, we can add pivots only if n > k. The matching between pivots and input nodes is fully constrained by the RREF rule, which sorts the inputs and pivots together. The Clifford rule says that no pivot nodes may have local Clifford operations, so we just need to choose the edges connecting them to nodes we have already assigned. Since there are no pivot-pivot edges and the pivot connects to only one input, we have exactly

 2^{o} possibilities. Having made an assignment, p increases by 1, and n decreases by 1 (both input and output are decremented since the pivot matches with an input).

Suppose instead we want the next output node to be a non-pivot (in \mathcal{O}). Then we have to choose the local Clifford operation as well as its edges to previously assigned vertices. If we choose to connect the node to none of the p assigned inputs, p assigned pivots, or o assigned vertices, then we are allowed to place any of the 6 local Cliffords on the node. If any of those edges are present, however, we cannot apply a Hadamard to the output edge due to the Hadamard rule. Hence, 4 choices remain for the local Clifford operation. This works out to a total of $4(2^{2p+o}-1)+6=2^{2p+o+2}+2$ possibilities. To finish, we decrement the number of output qubits without changing the number of inputs.