# FATE in AI: Towards Algorithmic Inclusivity and Accessibility

Isa Inuwa-Dutse

University of Huddersfield, UK i.inuwa-dutse@hud.ac.uk

## Abstract

One of the defining phenomena in this age is the widespread deployment of systems powered by artificial intelligence (AI) technology. With AI taking the center stage, many sections of society are being affected directly or indirectly by algorithmic decisions. Algorithmic decisions carry both economical and personal implications which have brought about the issues of fairness, accountability, transparency and ethics (FATE) in AI geared towards addressing algorithmic disparities. Ethical AI deals with incorporating moral behaviour to avoid encoding bias in AI's decisions. However, the present discourse on such critical issues is being shaped by the more economically developed countries (MEDC), which raises concerns regarding neglecting local knowledge, cultural pluralism and global fairness. This study builds upon existing research on responsible AI, with a focus on areas in the Global South considered to be under-served vis-a-vis AI. Our goal is two-fold (1) to assess FATE-related issues and the effectiveness of transparency methods and (2) to proffer useful insights and stimulate action towards bridging the accessibility and inclusivity gap in AI. Using ads data from online social networks, we designed a user study (n = 43) to achieve the above goals. Among the findings from the study include: explanations about decisions reached by the AI systems tend to be vague and less informative. To bridge the accessibility and inclusivity gap, there is a need to engage with the community for the best way to integrate fairness, accountability, transparency and ethics in AI. This will help in empowering the affected community or individual to effectively probe and police the growing application of AI-powered systems.

Keywords: AI fairness, explainable AI, FATE in AI, AI and Society, under-served communities

#### 1. Introduction

Technological developments could inadvertently lead to individual and societal harm. With the growing applications of systems powered by artificial intelligence (AI) technology, reliance on the algorithmic decision could amplify discrimination and stereotype [1, 2]. For instance, some of the past instances of bias and discrimination regarding the use of AI include applications in domains such as in court decision [1], job hiring<sup>1</sup>, online ads<sup>2</sup>, and credit worthiness rating. Algorithmic decisions carry both economical and personal implications for the individual, which have brought about the issues of fairness, accountability, transparency and ethics (FATE) in AI [3, 4], especially in high-stake domains [1, 5, 6, 7, 8, 9, 10]. Ethics is about making

<sup>&</sup>lt;sup>1</sup>https://reut.rs/2UghQQS

<sup>&</sup>lt;sup>2</sup>https://wapo.st/3FkU3IN

choices based on concepts of right and wrong, duty and obligation, and FATE in AI is geared towards addressing societal challenges brought about by digital systems. However, the present discourse on FATE-related issues is being shaped by the more economically developed countries (MEDC), which raises concerns regarding neglecting local knowledge, cultural pluralism and global fairness [11]. As AI systems continue to be weaved into multiple types of products [7, 8, 12, 10, 13, 14], AI technology is a major driver for the Fourth Industrial Revolution and transformation. With AI taking the center stage, it is crucial to have an understanding of the FATE-related concerns and needs of various types of communities. Because of the diverse audience affected by AI technology, ensuring effective transparency cannot be monolithic [15] or dominated by certain viewpoints [11]; such viewpoint can disproportionately affect different communities [16]. Therefore, there is a need for more contextualised and interdisciplinary research to underscore best practices that can inform algorithmic fairness and transparency [17, 18, 19]. Thus high regard for diversity and sociodemographics should be taken into account in the design and governance of algorithms that affect the public [20]. One of the most effective approaches is to involve the affected public, and the AI developers to incorporate communityspecific FATE needs. Relevant stakeholders within the community will ensure better policing of AI's operations. Adhering to social values is a core requirement for AI practitioners to ensure algorithmic fairness for public good [21]. Through cooperative, inclusive, and community-led design of AI applications, algorithmic disparities could be addressed effectively.

As the most populous country in Africa, we take a community of online users in Nigeria from the Global South as a case study to examine aspects of FATE in AI as viewed by the public. Nigeria is chosen due to its population and the deployment of AI-powered products and services is on the rise. Moreover, the country is ranked 8<sup>th</sup> for the global Internet users [22], thus, setting the pace for a vibrant AI workforce in Africa. Focusing on areas considered to be under-served vis-a-vis AI, this study builds upon existing research on responsible AI (1) to assess FATE-related issues and the effectiveness of transparency methods and (2) to offer some insights that will stimulate action towards bridging the accessibility and inclusivity gap in AI. Using ads data from online social networks, we designed a user study (n = 43) to achieve the above goals. To bridge the accessibility and inclusivity gap, the study<sup>3</sup> contributes the following:

- the study examines the prevailing issues in AI applications and how FATE in AI might better serve in places not traditionally served by AI systems.
- we offer some recommendations on how to promote inclusivity and wider public access towards addressing FATE-related challenges.

Leveraging the aforementioned contributions will bring within the purview of mainstream AI discourse and research (in both academia and industry) to ensure an accessible and inclusive AI ecosystem that is fairer to all and sundry. The endeavour will help in improving awareness, privacy, democtratisation of AI systems and better distribution of the economic benefits from the AI technology leading to positive pro-societal changes [24].

<sup>&</sup>lt;sup>3</sup>part of the result in this study was presented as a poster [23]

#### 2. Background

Our approach in this study borrows from socio-technical disciplines to help in examining FATE in AI issues. Thus, we review relevant literature in responsible AI, FATE in AI, and human-computer interaction (HCI) disciplines. The novelty of our approach is involving the affected communities towards the development of responsible and inclusive AI systems.

# 2.1. Algorithmic Fairness

Algorithms could also promote a form of discrimination and stereotype as seen in the past, such as the compas system<sup>4</sup> for assessing the likelihood of becoming a recidivist, Amazon's hiring process favouring male applicants over female<sup>5</sup>, and the Google's jobs ad algorithm showing high-paying jobs to men compared to women<sup>6</sup>. Algorithmic decisions are capable of reproducing or amplifying disparities for many reasons. For instance, discrimination is often inherent because the data used to train the AI model relied on past decisions which may have themselves been biased and discriminatory [2]. As such, fairness, accountability, transparency and ethics in AI are geared towards developing and ensuring responsible AI that will incorporate moral behaviour and avoid encoding bias to AI's decisions [25]. Ethics is about making choices based on concepts of right and wrong, duty and obligation. Thus, it is possible to formulate a hierarchy of goals that embody ethical concepts in digital systems [26]. Among the measures to tackle algorithmic disparities include legislation, relevant policies and positive action play a crucial role in improving access to opportunity [27]. In the Equality Act 2010 UK<sup>7</sup>, positive action is rooted in the anti-discrimination legislative process to curtail the imbalance of opportunity affecting individuals from under-represented communities. In the same vein, algorithmic fairness is viewed through the lens of positive action to improve equal representation [28].

Ethical frameworks such as the UNESCO's recommendation on the Ethics of AI<sup>8</sup>, World Economic Forum (WEF) and Global Future Council on Human Rights<sup>9</sup> have been developed to address rising concerns over human rights resulting from the use of AI systems. Also, oversight and regulatory bodies such as the steering group of the European AI Alliance [29] are in place to police AI's operation and address concerns over human rights in the digital age [30]. Ensuring fairness requires a critical look at how inclusive is the approach in factoring demographics and local context in the development process. Through data generated leverage [31], the public can exert a certain degree of power to tackle algorithmic unfairness by demanding changes or neutralising societal power imbalances [9, 12, 25, 24, 32].

# 2.2. Improving Algorithmic Experience

Earlier studies have pointed to the need for contextualised and interdisciplinary research to underscore best practices that can inform algorithmic fairness and transparency [17, 18, 19]. The principle of transparency is at the centre of ensuring ethical AI, and constitutes about 90% of the discourse. However, there exist significant variations in terms of interpretation, justification, the

<sup>&</sup>lt;sup>4</sup>https://bit.ly/3VJxEu3

<sup>&</sup>lt;sup>5</sup>https://reut.rs/2UghQQS <sup>6</sup>https://wapo.st/3FkU3IN

<sup>&</sup>lt;sup>7</sup>shorturl.at/cqr19

<sup>&</sup>lt;sup>8</sup>https://bit.lv/3XJoj7o

<sup>&</sup>lt;sup>9</sup>https://bit.ly/3qQEwHx

domain of application, and mode of achievement [11]. In explainable AI (XAI), explanations are crucial for humans to better understand AI systems [5, 33], and they offer an effective interface for human-in-the-loop to identify and address algorithmic fairness issues [2, 34, 35]. Explanations should be able to satisfy specific goals, expectations, needs, and demands regarding AI systems. It is not always the case that the end-user must understand the decision process, and explanations should be offered based on the person requesting it [36]. A user-centric approach to providing explanations will facilitate the shift from the majorly developer-driven explanations [37]. Moreover, an appropriate explanation about why an algorithm arrived at a given recommendation should be able to satisfy the user's curiosity and improve knowledge about the technology [38]. Because of the diverse audience affected by AI technology, an explanation cannot be monolithic and many factors need to be taken into consideration [15]. Discourse on AI issues is heavily influenced by Western viewpoint due to the prevalence of data, measurement scales, and legal and philosophical dimensions [16]. This led to most of the AI's path being shaped by its originating contexts in Western nations [39].

Creating transparent, trustworthy and human-centric AI that is in line with ethical needs requires input from diverse stakeholders. Thus high regard for diversity and sociodemographics should be taken into account in the design and governance of algorithms that affect the public [20]. Failure to incorporate local context or sociodemographic factors could lead to (in)advertent or (un)intended discrimination. It is crucial to incorporate interdisciplinary approaches that will be beneficial to various stakeholders' desiderata and for evaluation, [40, 41, 19]. Relevant approaches have been put forward within the human-computer interaction (HCI) research to find better ways of improving the transparency of digital systems [42, 19, 43, 44]. For algorithmic intuitiveness and improved transparency, the work of [42] focuses on design principles for explanation interfaces that inform users about algorithmic decisions. Information about the inner workings of the algorithm and interactivity are effective [42]. To better improve inclusivity and leverage AI's capability, the approach in [45] involves various stakeholders to sketch out plans for AI applications that recognise local context or needs.

# 2.3. AI and Policy Response in Africa

AI technologies are increasingly intersecting with new user groups, applications, datasets, and regulations [39]. AI in Africa is making inroads into the areas of governance, commercial activities, education, public and private engagements and other societal activities. With the increasing population size, many countries in the Global South are creating a huge amount of data that is generating value and competitive advantage for numerous technology companies. With the increasing application of AI techniques, there are growing calls for relevant laws, policies and guidelines to regulate the use and application of AI [46, 47, 48, 49, 30, 50, 51]. Access to representative and quality data is critical for ensuring responsible and ethical AI requirements. The term data colonialism is associated with the commercialisation and weaponisation of data facilitated by local and foreign AI models [52, 53, 54, 54]. Relying on foreign data generation and processing tools has been criticised over privacy and data protection concerns <sup>10</sup>. Many countries in Africa, such as Tunisia [55], Mauritius [56], and Botswana [57], strive to incorporate strategies that meet national interest and facilitate AI development. Moreover, many countries in the continent have enacted comprehensive data protection and privacy legislation

<sup>&</sup>lt;sup>10</sup>see shorturl.at/dpNO1

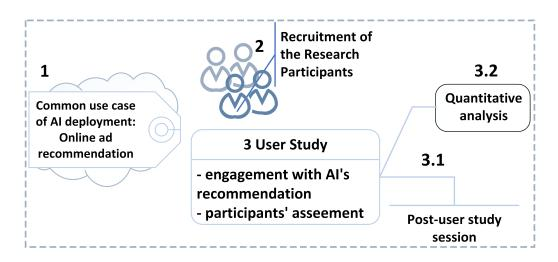


Figure 1: An overview of the user study (n = 43) to understand the degree of AI awareness and effectiveness of explanation. The approach requires the participants to examine some recommendations and corresponding explanations about the decision. This is followed by some broader questions about FATE in AI.

[58]. Organisations such as the African Development Bank offer AI-supported services across some countries in Africa [59]. For a successful national AI strategy, there is a need to ensure algorithmic accountability, data protection, and explainability of decision-making by AI models.

# 3. Study Design

To gather diverse perceptions and insights, our approach involves both qualitative and quantitative methods.

- Online User Survey (n = 43) is conducted to collect relevant data and assess FATErelated issues. Because online social networks are widely used and diverse users encounter various ads controlled by algorithmic decision (AI), our case study involves online adserving data and associated explanations from relevant sources.
- **Post-survey Session** follows the online user survey to gather feedback from some of the participants. Some participants<sup>11</sup> volunteered to take part in the further discussion.

Figure 1 shows an overview of the research process. Stemming from the aforementioned methods, our focus will be on the following:

- *exposure to AI:* to examine the level of AI awareness and how the public view and interact with AI-powered systems.
- explanation basis: central to explainable AI is for models to be able to explain how a decision is reached [60]. For instance, the EU General Data Protection Regulation (GDPR) requires organisations deploying AI systems to offer meaningful information to the affected individuals about the systems' output [29]. In the context of this work, we will be examining the suitability of the explanations being offered to the users.

<sup>&</sup>lt;sup>11</sup>a rule of thumb suggests that stable psychometric estimate requires 5-10 respondents [38]

Table 1: Demographics of the research participants. Sec. Edu means the highest qualification is a secondary schoo	1
leaving certificate and Higher Inst. refers to other institutions of higher education.	

Gender	Age	Digital Skill	Education	Employment
Female 27.9%	min. 18yrs	Satisfactory 12%	Sec. Edu 11.6%	Student <b>44.2%</b>
Male 72.1%	max. 48yrs	Good <b>42%</b>	Higher Inst. <b>11.6%</b>	Self-employed 20.9%
_	_	Excellent 46%	BSc 62.8%	Full-time 25.6%
—	-	-	MSc 14%	Unspecified 9.3%

- *concerns and needs:* to understand public concerns over AI and their needs or expectation of AI.

#### 3.1. Online User Study

With the help of AI models, online platforms enable ad customisation making it possible for two online users to be presented with different ads based on certain information about them. Because the research participants come from diverse backgrounds and varying digital literacy, we chose a common use case that will be easier to engage with. Noting how the online platforms enable targeted marketing with the aid of AI, we utilise ads data and corresponding explanations collected from *Facebook*<sup>12</sup>,*Twitter*<sup>13</sup> and *Instagram*<sup>14</sup> online social networks. For transparency and privacy requirements, online social networks are required to present an explanation about each recommendation or ad shown to their online users. Figure 4 shows some of the explanations provided by the three online social platforms. The explanations used in the survey were left unaltered in order to assess how relevant the explanations are and to understand the participants' perceptions about the transparency of the recommendation system.

## 3.1.1. Survey Data Collection

The survey was designed in *Qualtrics*<sup>15</sup> questionnaire and participants recruitment using *Jinga*, a local platform that enables recruitment of the research participants. A total of n = 43 participants have been recruited for the study. The ethical data collection process has been followed, and the respondents were compensated for their time. The scenario involves an AI-generated ad recommendation and a corresponding explanation to describe the rationale behind the recommendation. The participants were presented with a brief introduction about the task and some examples to get started. The activity took about 10-15 minutes to complete. Table 1 shows relevant demographic information about the research participants.

*Post-survey Session.* On completion of the online study, we engage some volunteers out of the participants for further discussion around the following issues:

 awareness of algorithmic deployments and FATE-related issues: will enable us to access how inclusive and accessible AI models are to the public. The inclusivity aspect addresses or describes whether the explanations take into account the local context (demographics, language, educational qualification, norm, etc). Accessibility deals with whether (it's clear users know the role of AI in the decision process).

<sup>12</sup>https://facebook.com/

<sup>13</sup> https://twitter.com/

<sup>14</sup> https://www.instagram.com/ 15

<sup>&</sup>lt;sup>15</sup>https://www.qualtrics.com/uk/

- *context and sociodemographics:* how best to harness perceptions from specific communities, often under-served by AI systems, to shape the field for positive societal impact?
- *hindrance:* what are the barriers to algorithmic awareness and what they considered to be required or missing?

#### 4. Participants' Responses

After each recommended ad, the participants respond to some questions which are based on the metrics provided in [38] to assess FATE-related issues. Table 2 shows the constructs and sample questions answered by the participants. Using a Likert scale (5-1, with 5 denoting strong agreement and 1 strong disagreement), the research participants report their agreements with each of the statements in Table 2.

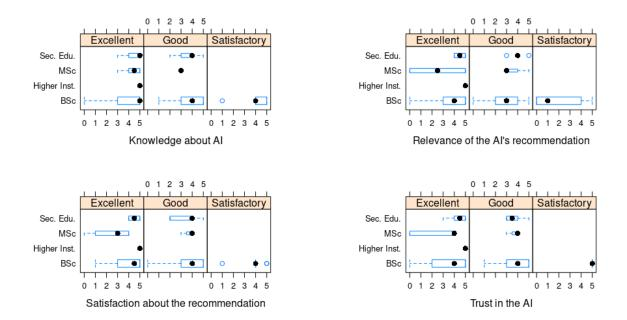


Figure 2: The aggregated ratings of the participants in response to knowledge about the AI, relevance of the AI's recommendation, satisfaction with the explanation and trust in the AI system based on educational qualification and self-reported digital skill.

In Figure 2, the participants proclaiming 'excellent' and 'good' digital skills rated knowledge about AI very high across all levels of educational qualification. Trust in the AI and satisfaction with the explanation are relatively high. Essentially, satisfaction with the explanation is less under the 'MSc' category compared to the remaining educational qualification. Similarly, Figure 3 shows that participants under the 'satisfactory' digital skill are more willing to share data for an improved and personalised recommendation. The need for transparency and privacy concerns are higher across all groups.

#### 4.1. Reliability Analysis

We use the following constructs based on participants' responses to answer the following research questions:

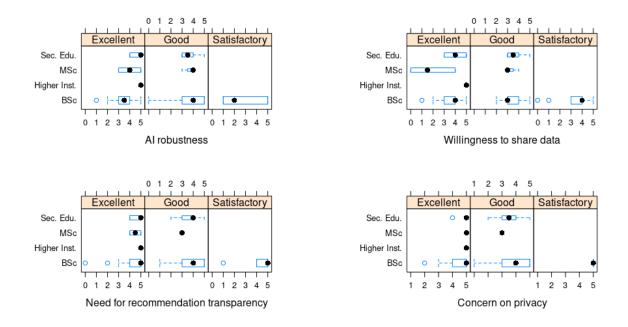


Figure 3: The aggregated ratings of the participants in response to perception of the AI's robustness, willingness to share data for personalised service, need for transparency and privacy concerns based on educational qualification and self-reported digital skill.

- *awareness of AI's role* construct includes questions about general knowledge about AI and its role recommendation services
- *relevance of the recommendation* construct relates to the relevance of the recommendation to the user
- *transparency of the explanation* construct includes the transparency or how relatable the explanation is to the user
- *privacy concern* construct includes privacy and willingness to share data for better recommendation services

For reliability analysis, the response from the participants regarding the set of questions under each construct should be correlated in some ways. The degree of such correlation is captured using Cronbach's alpha to measure the internal consistencies among the responses under each construct [61]. Cronbach's alpha is a measure of the internal consistency of a scale given by:

$$\alpha = \frac{N\bar{c}}{\bar{v} + (N-1)\bar{c}}$$

where N is the number of items,  $\bar{v}$  is the average variance and  $\bar{c}$  is the average inter-item covariance between items. A value of  $\alpha > 0.7$  suggests that each experimental construct is reliable and consistent. Table 2 reports the reliability analysis for each of the applicable constructs. With the exception of the *privacy concern* construct, all the constructs are reliable. The questions for the *privacy concern* constructs seem not reliable or consistent, which could be due to the using two seemingly different questions (*willingness to share data* and *trusting online*  Table 2: Survey questions and reliability analysis for all constructs in the study using Cronbach's alpha ( $\alpha$ ). The alpha value for all the constructs is 0.87

Recommendation Relevance	$\alpha = 0.70$
1. The above ad is relevant to me	
2. The explanation is convincing	
3. I want to know that I understand this AI system correctly	
Awareness of AI's role	$\alpha = 0.66$
1. I want to know what AI is	
2. I want to know what the AI would have done if something had been different	
3. I now have better understanding of AI	
Need for Transparency	$\alpha = 0.78$
1. I want to understand how the AI works	
2. I want to know why the AI did not make some other decision	
Privacy Concern	0.17
	$\alpha = 0.17$
1. I want to know that my information is safe with the social media platforms	
2. I want to share more information in order to get personalised	
	<ul> <li>2. The explanation is convincing</li> <li>3. I want to know that I understand this AI system correctly</li> <li><i>Awareness of AI's role</i> <ol> <li>I want to know what AI is</li> <li>I want to know what the AI would have done if something had been different</li> <li>I now have better understanding of AI</li> </ol> </li> <li><i>Need for Transparency</i> <ol> <li>I want to understand how the AI works</li> <li>I want to know why the AI did not make some other decision</li> </ol> </li> <li><i>Privacy Concern</i> <ol> <li>I want to know that my information is safe with the social media platforms</li> </ol> </li> </ul>

*social networks with data*). In addition to the questions in Table 2, the participants chose from the following three options: *satisfactory, good* and *excellent* to report their perceived digital skill or literacy.

# 4.2. Variation in Responses

We are interested in determining whether there is any difference in the perception or rating of algorithmic transparency and other FATE-related needs among the research participants based on the following:

- using the self-reported *digital skill* to determine if there is any difference in the ratings provided by the participants
- using the *educational qualification* to determine whether there is any difference in the ratings of FATE-related issues
- using the *source of the recommendation*, i.e. the online social networks, to determine if there is any difference in the ratings provided by the participants.

To explore any variation according to the above categorisations, we leverage the Mann-Whitney-U test to determine how the participants' responses vary across self-reported digital skills, educational qualification, and the online social media platforms offering the ads and corresponding explanations. Essentially, we put forward the following hypotheses for investigation:

- **H0:** there is no difference in the ranking of the variables by the participants across digital skill, education and the source of the recommendations and corresponding explanations.
- **H1:** there is a difference in the ranking of the variables by the participants across digital skill, education and the source of the recommendations and corresponding explanations.

Before proceeding with determining any difference between the relevant groups, we check for normality in the data using the Shapiro-Wilk normality test. In Table 3, the p-value < 0.001for the individual variable indicates that the Mann-Whitney-U test can be applied since the data is not normally distributed. For the self-reported digital skill, we focus on the differences between 'excellent' and 'good' skills because the number of samples under the *satisfactory* self-reported digital skill is quite low (9 out of 77 instances).

n dropping.				
Variable	Mean Value	$\alpha$ Without Item Dropping	$\alpha$ With Item Dropping	Normality Test
Relevance	3.3	0.61	0.87	W = 0.84, p - value = 0.001
Satisfaction	3.8	0.72	0.85	W = 0.83, p - value = 0.001
AI Knowledge	3.9	0.77	0.84	W = 0.82, p - value = 0.001
Transparency Need	4.0	0.80	0.84	W = 0.78, p - value = 0.001
Alternate Decision Need	3.8	0.70	0.85	W = 0.83, p - value = 0.001
Recommendation Correctness	4.0	0.75	0.85	W = 0.82, p - value = 0.001

0.65

0.49

0.60

0.67

0.54

Privacy Concern

AI Knowledge - Post

To Share Data

AI Robustness

Trust in AI

43

35

3.5

3.7

3.8

0.85

0.86

0.86

0.85

0.87

W = 0.70, p - value = 0.001

W = 0.85, p - value = 0.001W = 0.90, p - value = 0.001

W=0.86, p-value=0.001

W = 0.80, p - value = 0.001

Table 3: Reliability analysis for an individual item (n = 77 per variable) using Cronbach's ( $\alpha$ ) without and with item dropping.

See Tables 5, 6 and 7 for details about the respective statistical results. Table 4 shows the samples with significant differences according to the participants' ratings. Digital skill plays a role towards the participants' rating of FATE in AI questions. High digital literacy means the participants are accustomed to engaging with various AI-powered recommendations and decisions compared to those with less exposure to digital systems. The difference is more pronounced in the need for further transparency. Thus, we can conclude that there is a difference in the ranking of the transparency variables by the participants based on digital skills. However, there is no significant difference based on educational qualification and source of the ads and corresponding explanations. There exists a significant difference in the ratings of satisfaction

	1			
Pair	Measure	Statistic	$\mathbf{p}-\mathbf{value}$	Remark
good/excellent	need for transparency	269.5	0.001	digital skill
good/excellent	need for alternate explanation	291	0.003	digital skill
MSc/BSc	satisfaction about the recommendation	130	0.052	education
MSc/Higher Inst.	satisfaction about the recommendation	0	0.013	education
BSc/Higher Inst.	need for alternate explanation	24	0.048	education
Fabcebook/Instagram	recommendation relevance	176	0.017	online platform
Twitter/Instagram	recommendation relevance	194	0.045	online platform

Table 4: Mann-Whitney-U Test for samples with some differences according to self-reported digital skill, educational qualification and online social network platforms.

about the recommendation and the need for alternate decisions based on educational qualification. Similarly, there is a difference in the rating of the recommendation relevance with respect to the source of the recommendations and corresponding explanations. The recommendation offered by Facebook and Twitter tends to be more relevant if compared with Instagram.

#### 5. Towards Accessible and Inclusive AI

We offer our discussion according to the participants' perceptions about FATE-related issues and how to overcome or improve community-specific AI challenges.

#### 5.1. Explanation Style

It is widely acknowledged that algorithms are meant to offer personalised content and services that are relevant. Explanations are then provided to convince the affected people about the recommendation process. In the same spirit, the explanation should be personalised to serve the respective needs of the affected individuals or communities. The style of explanation varies across online social networks (Figure 4). While the explanations associated with ads from Facebook and Twitter offer similar explanation styles, Instagram offers a lengthy and generic explanation. For instance, one of the participants (#P3) commented that the explanation tends to contain too much information, it could have been simplified[sic]. Focusing on contextualised and value-driven explanations will be useful in facilitating wider awareness creation and engagement with AI technologies. Moreover, explainable AI should factor in the local context and take into account the various social strata the AI deployment is reaching. As noted earlier, if most users rely on local language for online engagements, then good explanations should incorporate contextualised needs (demographics) that will promote awareness and enable users better understand the technology they interact with. Regarding the self-reported *digital skill*, participants with 'excellent' digital skills show no significant changes in their assessment across the evaluation metrics. From the other extreme, participants with 'satisfactory' digital skills tend to incline towards a strong agreement with the statements (see Figures 2 and 3).

# 5.2. Improving Awareness and AI Engagement

Because most of the discourse on ethical AI and FATE-related issues are being shaped by the more economically advanced countries (MEDC) [11, 16], this kind of monolithic approach could ignore local knowledge, cultural pluralism and global fairness [11]. Ensuring accessible and inclusive AI technology will require (1) sound and inclusive policies from governments to foster useful AI development and (2) technology companies to implement AI systems that will operate within the remit of regulation, sociodemographics and other contextual knowledge. This will require inputs from various stakeholders, which is in line with the need of involving public actors to shape the technologies that affect them [62, 45]. Adhering to social values is a core requirement for AI practitioners to ensure algorithmic fairness for public good [21]. Through cooperative, inclusive, and community-led design of AI applications, algorithmic disparities could be addressed effectively.

# 5.2.1. Community Involvement

Using biased and discriminatory training data to develop AI systems would reproduce or amplify disparities [1, 2].

There are regulations, legislation and policies at various levels geared towards fostering useful and responsible AI development. A case in point include the UNESCO's recommendation on the Ethics of AI<sup>16</sup>, World Economic Forum (WEF) and Global Future Council on Human Rights<sup>17</sup>, which have been developed to address rising concerns over human rights resulting from the use of AI systems. One of the most effective approaches is to involve the community, and the AI developers to incorporate community-specific FATE needs. Communities can be empowered to shape the development of accessible and transparent AI systems [63]. Relevant stakeholders within the community will ensure better policing of AI's operations, and dictate norms, values and other ethical requirements to be reflected in AI and its operation. Through positive action, equal representation can be improved [27, 28]. In line with the theme of positive action and data leverage, the public or community can dictate or help integrate local context and norms in the development of AI systems. This is crucial since ethical AI deals with incorporating moral behaviour to avoid encoding bias in AI's decisions. At this critical juncture, it is essential to explore ways by which community voice and power can inform how AI systems that affect them should be developed. Accordingly, the following community-led initiative was proposed as a way of engaging the public to help improve responsible AI and mitigate FATE-related concerns:

- *document of concerns:* is a publicly available document to share concerns or unethical issues
- *document of values:* is a publicly available document to share norms and values that will inform and shape FATE in AI.

Based on the alignment or discrepancies between the perceived AI's operations and community values, the public or community can demand change through various means. Within the more economically developed countries, for instance, wider awareness about the value placed on data often results in data strikes or limited engagement with online platforms resulting in disruption of access to relevant online services [32]. This sort of online activism is due to wider awareness about how such platforms value public data for their success [64]. Although unequal access to data leverage is putting a certain section of society at a disadvantaged point [24], empowering the community to exercise data leverage will be useful. The public can exert a certain degree of influence via data leverage to demand better service [31]. The data can be leveraged to neutralise societal power imbalances [9, 12, 25, 24, 32].

<sup>&</sup>lt;sup>16</sup>https://bit.ly/3XJoj7o

<sup>&</sup>lt;sup>17</sup>https://bit.ly/3gQEwHx

#### 6. Conclusion

As AI systems continue to be deployed across various domains [7, 8, 10, 13, 14], algorithmic decisions carry both economic and personal implications for the affected individuals or communities. Failure to incorporate sociodemographic factors and neglecting viewpoints from the affected communities will result in promoting what is being set to be avoided – bias and unfair algorithmic decisions. Noting that one of the tenets of explainable AI is that models should be able to explain how a decision is reached, this study presented a useful approach to examine FATE in AI issues with emphasis on areas not traditionally served by AI systems. A central motivation for this was the need to offer complementary/different perspectives from the West-centric viewpoints on AI. Among the findings from the study include: explanations about decisions reached by the AI systems tend to be vague and less informative. Creating awareness and understanding of the best way to communicate with specific communities will improve algorithmic accessibility and inclusivity. This will help in empowering the affected community or individual to effectively probe and police the growing application of AI-powered systems. Among the contributions from the study include ways of incorporating insights from under-served communities and to open doors for further exploration of FATE-related issues.

Future work will involve engagement with stakeholders across various disciplines involving rights activists, data economists, technologies/developers, researchers and policymakers to improve diversity and equity in AI utilisation.

# **Further Information**

Figure 4 shows some explanation types from three online social networks.

Pair	Measure	Statistic	$\mathbf{p}-\mathbf{value}$	Remark
good/excell	ent need for transparency	269.5	0.001	Some difference
good/excell	lent need for alternate explanation	on 291	0.003	Some difference
good/excell	lent satisfaction about the recom	mendation 458.5	0.603	No difference

Table 5: Mann-Whitney-U Test to compare samples based on the participants' self-reported digital skills.

# References

- [1] A. Julia, L. Jeff, M. Surya, K. Lauren, Machine bias: There's software used across the country to predict future criminals. and it's biased against blacks, Online (2016).
- [2] J. Dodge, Q. V. Liao, Y. Zhang, R. K. Bellamy, C. Dugan, Explaining models: an empirical study of how explanations impact fairness judgment, in: Proceedings of the 24th International Conference on Intelligent User Interfaces, 2019, pp. 275–285.
- [3] D. Shin, B. Zhong, F. A. Biocca, Beyond user experience: What constitutes algorithmic experiences?, International Journal of Information Management 52 (2020) 102061.
- [4] A. Ferrario, M. Loi, E. Viganò, In ai we trust incrementally: A multi-layer model of trust to analyze human-artificial intelligence interactions, Philosophy & Technology 33 (2020) 523–539.

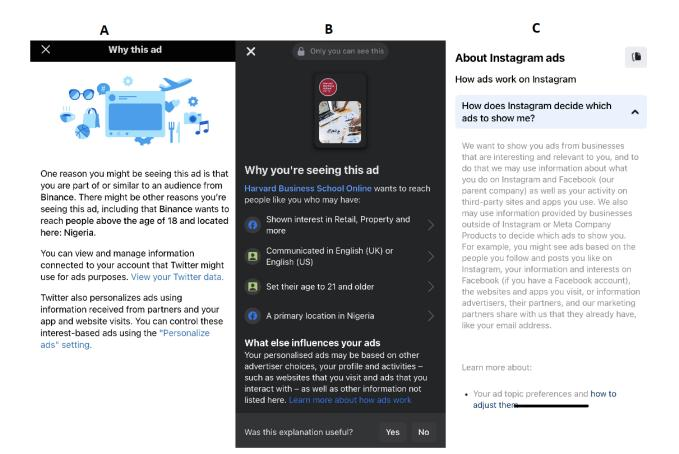


Figure 4: Explanation types from (A) Twitter (B) Facebook and (C) Instagram social networks. These examples are used to describe the ads and corresponding explanations.

Table 6: Mann-Whitne	v-U Test to com	pare samples b	ased on the pai	rticipants' ec	ducational qualification	ons

Pair	Variable	Statistic	$\mathbf{p}-\mathbf{value}$	Remark
MSc/BSc	satisfaction about the recommendation	130	0.052	Some difference
MSc/Higher Inst.	satisfaction about the recommendation	0	0.013	Some difference
BSc/Higher Inst.	satisfaction about the recommendation	31.5	0.089	Some difference
BSc/Sec. Edu.	satisfaction about the recommendation	281	0.910	Some difference
Higher Inst./Sec. Edu.	satisfaction about the recommendation	30	0.069	Some difference
MSc/BSc	need for transparency	196.5	0.657	Some difference
MSc/Higher Inst.	need for transparency	4.5	0.088	Some difference
MSc/Sec. Edu.	need for transparency	46.5	0.597	Some difference
BSc/Higher Inst.	need for transparency	36	0.121	Some difference
BSc/Sec. Edu.	need for transparency	285	0.961	Some difference
Higher Inst./Sec. Edu.	need for transparency	28.5	0.110	Some difference
MSc/BSc	need for alternate explanation	252	0.420	Some difference
MSc/Higher Inst.	need for alternate explanation	4.5	0.086	Some difference
MSc/Sec. Edu.	need for alternate explanation	49.5	0.760	Some difference
BSc/Higher Inst.	need for alternate explanation	24	0.048	Some difference
BSc/Sec. Edu.	need for alternate explanation	225	0.230	Some difference
Higher Inst./Sec. Edu.	need for alternate explanation	28.5	0.110	Some difference

[5] A. Adadi, M. Berrada, Peeking inside the black-box: a survey on explainable artificial intelligence (xai), IEEE access 6 (2018) 52138–52160.

 Table 7: Mann-Whitney test to compare samples based on the recommendation source and corresponding explanations

Pair	Measure	Statistic	$\mathbf{p} - \mathbf{value}$	Remark
Facebook/Twitter	satisfaction about the recommendation	313	0.609	_
Facebook/Instagram	satisfaction about the recommendation	269.5	0.706	_
Twitter/Instagram	satisfaction about the recommendation	335.5	0.312	_
Facebook/Twitter	need for transparency	319	0.503	_
Facebook/Instagram	need for transparency	272	0.727	_
Twitter/Instagram	need for transparency	239	0.284	_
Facebook/Twitter	need for alternate explanation	278.5	0.847	_
Facebook/Instagram	need for alternate explanation	267	0.658	_
Twitter/Instagram	need for alternate explanation	273.5	0.762	_
Facebook/Twitter	recommendation relevance	288	1.000	_
Facebook/Instagram	recommendation relevance	176	0.017	some difference
Twitter/Instagram	recommendation relevance	194	0.045	some difference

- [6] K. Ava, How facial recognition can ruin your life the intercept, 2016.
- [7] J. Niklas, K. Sztandar-Sztanderska, K. Szymielewicz, Profiling the unemployed in poland: Social and political implications (2015).
- [8] S. Carton, J. Helsby, K. Joseph, A. Mahmud, Y. Park, J. Walsh, C. Cody, C. E. Patterson, L. Haynes, R. Ghani, Identifying police officers at risk of adverse events, in: Proceedings of the 22nd ACM SIGKDD international conference on knowledge discovery and data mining, 2016, pp. 67–76.
- [9] V. Eubanks, Automating inequality: How high-tech tools profile, police, and punish the poor, St. Martin's Press, 2018.
- [10] N. Grgić-Hlača, C. Engel, K. P. Gummadi, Human decision making with machine assistance: An experiment on bailing and jailing, Proceedings of the ACM on Human-Computer Interaction 3 (2019) 1–25.
- [11] A. Jobin, M. Ienca, E. Vayena, The global landscape of ai ethics guidelines, Nature Machine Intelligence 1 (2019) 389–399.
- [12] T. Gebru, Oxford handbook on ai ethics book chapter on race and gender, arXiv preprint arXiv:1908.06165 (2019).
- [13] I. Sturm, S. Lapuschkin, W. Samek, K.-R. Müller, Interpretable deep neural networks for single-trial eeg classification, Journal of neuroscience methods 274 (2016) 141–145.
- [14] A. Rago, O. Cocarascu, C. Bechlivanidis, F. Toni, Argumentation as a framework for interactive explanations for recommendations, IJCAI, 2020. URL: http://hdl.handle. net/10044/1/80848.
- [15] F. Doshi-Velez, B. Kim, Towards a rigorous science of interpretable machine learning, arXiv preprint arXiv:1702.08608 (2017).

- [16] N. Sambasivan, E. Arnesen, B. Hutchinson, T. Doshi, V. Prabhakaran, Re-imagining algorithmic fairness in india and beyond, in: Proceedings of the 2021 ACM Conference on Fairness, Accountability, and Transparency, 2021, pp. 315–328.
- [17] S. A. Friedler, C. Scheidegger, S. Venkatasubramanian, S. Choudhary, E. P. Hamilton, D. Roth, A comparative study of fairness-enhancing interventions in machine learning, in: Proceedings of the conference on fairness, accountability, and transparency, 2019, pp. 329–338.
- [18] C. M. Boykin, S. T. Dasch, V. Rice Jr, V. R. Lakshminarayanan, T. A. Togun, S. M. Brown, Opportunities for a more interdisciplinary approach to measuring perceptions of fairness in machine learning, in: Equity and Access in Algorithms, Mechanisms, and Optimization, 2021, pp. 1–9.
- [19] M. Ribera, A. Lapedriza, Can we do better explanations? a proposal of user-centered explainable ai., in: IUI Workshops, volume 2327, 2019, p. 38.
- [20] S. Fazelpour, M. De-Arteaga, Diversity in sociotechnical machine learning systems, Big Data & Society 9 (2022) 20539517221082027.
- [21] A. D. Selbst, D. Boyd, S. A. Friedler, S. Venkatasubramanian, J. Vertesi, Fairness and abstraction in sociotechnical systems, in: Proceedings of the conference on fairness, accountability, and transparency, 2019, pp. 59–68.
- [22] C. W. Factbook, The World Factbook, 2022. https://www.cia.gov/ the-world-factbook/countries/nigeria/.
- [23] I. Inuwa-Dutse, Ai and xai: Bridging the awareness gap among underrepresented communities, in: ACM Conference on Equity and Access in Algorithms, Mechanisms, and Optimization (EAAMO 22), 2022.
- [24] R. Abebe, S. Barocas, J. Kleinberg, K. Levy, M. Raghavan, D. G. Robinson, Roles for computing in social change, in: Proceedings of the 2020 Conference on Fairness, Accountability, and Transparency, 2020, pp. 252–260.
- [25] B. Kulynych, R. Overdorf, C. Troncoso, S. Gürses, Pots: protective optimization technologies, in: Proceedings of the 2020 Conference on Fairness, Accountability, and Transparency, 2020, pp. 177–188.
- [26] M. M. Waldrop, A question of responsibility, AI Magazine 8 (1987) 28–28.
- [27] L. Bynum, J. Loftus, J. Stoyanovich, Disaggregated interventions to reduce inequality, in: Equity and Access in Algorithms, Mechanisms, and Optimization, 2021, pp. 1–13.
- [28] O. Thomas, M. Zilka, A. Weller, N. Quadrianto, An algorithmic framework for positive action, in: Equity and Access in Algorithms, Mechanisms, and Optimization, 2021, pp. 1–13.
- [29] E. Commission, Ai hleg steering group of the european ai alliance, ????

- [30] OHCHR, The right to privacy in the digital age: report (2021) (2021).
- [31] I. Arrieta-Ibarra, L. Goff, D. Jiménez-Hernández, J. Lanier, E. G. Weyl, Should we treat data as labor? moving beyond" free", in: aea Papers and Proceedings, volume 108, 2018, pp. 38–42.
- [32] N. Vincent, H. Li, N. Tilly, S. Chancellor, B. Hecht, Data leverage: A framework for empowering the public in its relationship with technology companies, in: Proceedings of the 2021 ACM Conference on Fairness, Accountability, and Transparency, 2021, pp. 215–227.
- [33] U. Bhatt, A. Xiang, S. Sharma, A. Weller, A. Taly, Y. Jia, J. Ghosh, R. Puri, J. M. Moura, P. Eckersley, Explainable machine learning in deployment, in: Proceedings of the 2020 Conference on Fairness, Accountability, and Transparency, 2020, pp. 648–657.
- [34] G. Bansal, T. Wu, J. Zhou, R. Fok, B. Nushi, E. Kamar, M. T. Ribeiro, D. Weld, Does the whole exceed its parts? the effect of ai explanations on complementary team performance, in: Proceedings of the 2021 CHI Conference on Human Factors in Computing Systems, 2021, pp. 1–16.
- [35] Z. Buçinca, M. B. Malaya, K. Z. Gajos, To trust or to think: cognitive forcing functions can reduce overreliance on ai in ai-assisted decision-making, Proceedings of the ACM on Human-Computer Interaction 5 (2021) 1–21.
- [36] P. Andras, L. Esterle, M. Guckert, T. A. Han, P. R. Lewis, K. Milanovic, T. Payne, C. Perret, J. Pitt, S. T. Powers, et al., Trusting intelligent machines: Deepening trust within sociotechnical systems, IEEE Technology and Society Magazine 37 (2018) 76–83.
- [37] J. J. Ferreira, M. S. Monteiro, What are people doing about xai user experience? a survey on ai explainability research and practice, in: International Conference on Human-Computer Interaction, Springer, 2020, pp. 56–73.
- [38] R. R. Hoffman, S. T. Mueller, G. Klein, J. Litman, Metrics for explainable ai: Challenges and prospects, arXiv preprint arXiv:1812.04608 (2018).
- [39] N. Sambasivan, J. Holbrook, Toward responsible ai for the next billion users, Interactions 26 (2018) 68–71.
- [40] M. Langer, D. Oster, T. Speith, H. Hermanns, L. Kästner, E. Schmidt, A. Sesing, K. Baum, What do we want from explainable artificial intelligence (xai)?–a stakeholder perspective on xai and a conceptual model guiding interdisciplinary xai research, Artificial Intelligence 296 (2021) 103473.
- [41] S. Mohseni, N. Zarei, E. D. Ragan, A multidisciplinary survey and framework for design and evaluation of explainable ai systems, ACM Transactions on Interactive Intelligent Systems (TiiS) 11 (2021) 1–45.
- [42] H.-F. Cheng, R. Wang, Z. Zhang, F. O'Connell, T. Gray, F. M. Harper, H. Zhu, Explaining decision-making algorithms through ui: Strategies to help non-expert stakeholders, in: Proceedings of the 2019 chi conference on human factors in computing systems, 2019, pp. 1–12.

- [43] D. Shin, The effects of explainability and causability on perception, trust, and acceptance: Implications for explainable ai, International Journal of Human-Computer Studies 146 (2021) 102551.
- [44] F. Kroeger, B. Slocombe, I. Inuwa-Dutse, B. Kagimu, B. Grawemeyer, U. Bhatt, Social explainability of ai: The impact of non-technical explanations on trust, in: IJCAI 2022 Workshop on Explainable Artificial Intelligence (XAI), 2022.
- [45] Y.-C. Hsu, H. Verma, A. Mauri, I. Nourbakhsh, A. Bozzon, et al., Empowering local communities using artificial intelligence, Patterns 3 (2022) 100449.
- [46] A. Brandusescu, J. Freuler, D. Thakur, Artificial intelligence: Starting the policy dialogue in africa, World Wide Web Foundation, Washington, DC (2017).
- [47] M. Smith, S. Neupane, Artificial intelligence and human development: toward a research agenda (2018).
- [48] A. Owoyemi, J. Owoyemi, A. Osiyemi, A. Boyd, Artificial intelligence for healthcare in africa, Frontiers in Digital Health 2 (2020) 6.
- [49] A. Gwagwa, E. Kraemer-Mbula, N. Rizk, I. Rutenberg, J. De Beer, Artificial intelligence (ai) deployments in africa: benefits, challenges and policy dimensions, The African Journal of Information and Communication 26 (2020) 1–28.
- [50] O. E. Jake, Towards a Rights-Respecting Artificial Intelligence Policy for Nigeria, 2021. https://paradigmhq.org/wp-content/uploads/2021/11/ Towards-A-Rights-Respecting-Artificial-Intelligence-Policy-for-Nige pdf.
- [51] K. Wakunuma, G. Ogoh, D. O. Eke, S. Akintoye, Responsible ai, sdgs, and ai governance in africa, in: 2022 IST-Africa Conference (IST-Africa), IEEE, 2022, pp. 1–13.
- [52] D. Coleman, Digital colonialism: The 21st century scramble for africa through the extraction and control of user data and the limitations of data protection laws, Mich. J. Race & L. 24 (2018) 417.
- [53] D. Pilling, Are tech companies africa's new colonialists?, Financial Times 5 (2019).
- [54] N. Couldry, U. A. Mejias, Data colonialism: Rethinking big data's relation to the contemporary subject, Television & New Media 20 (2019) 336–349.
- [55] Tunisia, National ai strategy: Unlocking tunisia's capabilities potential, in: AI workshop, 2018.
- [56] Mauritius, Mauritius artificial intelligence strategy (2018).
- [57] Botswana, National policy on research, science, technology and innovation (2011).
- [58] R. Onuoha, G. I. S. Watch, Ai in africa: Regional data protection and privacy policy harmonisation, Association for Progressive Communications (APC), Article 19 (2019).

- [59] AFDB, African development bank provides \$1 million for ai-based national customer management systems in ghana, rwanda and zambia (2021).
- [60] D. Gunning, Explainable artificial intelligence (xai). darpa, 2017.
- [61] L. J. Cronbach, Coefficient alpha and the internal structure of tests, psychometrika 16 (1951) 297–334.
- [62] A. Deeks, The judicial demand for explainable artificial intelligence, Columbia Law Review 119 (2019) 1829–1850.
- [63] H. Sassaman, J. Lee, J. Irvine, S. Narayan, Creating community-based tech policy: case studies, lessons learned, and what technologists and communities can do together, in: Proceedings of the 2020 Conference on Fairness, Accountability, and Transparency, 2020, pp. 685–685.
- [64] S. J. Jackson, M. Bailey, B. F. Welles, # HashtagActivism: Networks of race and gender justice, Mit Press, 2020.