Polar circumtriple planets and disks can only form close to a triple star

STEPHEN LEPP, 1,2 REBECCA G. MARTIN, 1,2 AND STEPHEN H. LUBOW 3

Nevada Center for Astrophysics, University of Nevada, Las Vegas, 4505 S. Maryland Pkwy., Las Vegas, NV 89154, USA
 Department of Physics and Astronomy, University of Nevada, Las Vegas, 4505 S. Maryland Pkwy., Las Vegas, NV 89154, USA
 Space Telescope Science Institute, 3700 San Martin Drive, Baltimore, MD 21218, USA

ABSTRACT

Observations of protoplanetary disks around binary and triple star systems suggest that misalignments between the orbital plane of the stars and the disks are common. Motivated by recent observations of polar circumbinary disks, we explore the possibility for polar circumtriple disks and therefore polar circumtriple planets that could form in such a disk. With n-body simulations and analytic methods we find that the inclusion of the third star, and the associated apsidal precession, significantly reduces the radial range of polar orbits so that circumtriple polar disks and planets can only be found close to the stellar system. Outside of a critical radius, that is typically in the range of 3-10 times the outer binary separation depending upon the binary parameters, the orbits behave the same as they do around a circular orbit binary. For some observed systems that have shorter period inner binaries, the critical radius is considerably larger. If polar circumtriple planets can form, we suggest that it is likely that they form in a disk that was subject to breaking.

Keywords: Binary stars (154) — Celestial mechanics (211) — Planet formation (1241)

1. INTRODUCTION

Multiple stellar systems are common in star forming regions (Duchêne & Kraus 2013). Disks around triple star systems are also expected to be common (Tobin et al. 2016; Bate 2018) and there are several well known examples including GG Tauri A (Di Folco et al. 2014; Keppler et al. 2020; Phuong et al. 2020a) and GW Ori (Bi et al. 2020; Kraus et al. 2020; Smallwood et al. 2021). A common feature of these disks is that they are tilted with respect to the orbital plane of the stars. Disk misalignment may initially occur, for example, because of turbulence in the molecular gas cloud (Offner et al. 2010; Tokuda et al. 2014; Bate 2012) or later accretion of material by the young binary (Bate et al. 2010; Bate 2018). Misalignment may be increased later by stellar flybys (Nealon et al. 2020) or bound stellar companions (e.g. Martin & Lubow 2017; Martin et al. 2022).

Around an eccentric binary star system, test particle orbits have two stable stationary states: coplanar alignment to the binary orbit, and polar alignment in which the angular momentum of the particle orbit is aligned to the binary eccentricity vector and 90° to the binary orbital plane (Verrier & Evans 2009; Farago & Laskar 2010; Doolin & Blundell 2011; Chen et al. 2019). A particle that is misaligned from one of these two stationary states undergoes nodal precession. Low initial inclina-

tion orbits precess about the binary angular momentum vector while high initial inclination orbits precess about the binary eccentricity vector. Since the test particle does not affect the dynamics of the binary, the qualitative behaviour does not depend on orbital radius of the particle around the binary unless general relativity or tides become important (Lepp et al. 2022).

A circumbinary disk with a low-mass can undergo similar dynamical behaviour to a test particle (e.g Aly et al. 2015; Martin & Lubow 2018). If the disk is in good radial communication, it can undergo solid body precession at a angular momentum weighted average rate (Papaloizou & Terquem 1995; Larwood et al. 1996). For protoplanetary disks, the radial communication is wave-like (Papaloizou & Pringle 1983; Lubow & Ogilvie 2001). Dissipation in the disk leads to alignment either towards coplanar (Nixon et al. 2013; Facchini et al. 2013) or polar depending on the initial tilt (Martin & Lubow 2017; Lubow & Martin 2018; Zanazzi & Lai 2018; Cuello & Giuppone 2019). Several polar circumbinary disks around eccentric binaries have been observed (Kennedy et al. 2012, 2019; Kenworthy et al. 2022), although none have yet been observed around a triple star. While polar circumbinary planets have not yet been observed, their formation may be as efficient as in a coplanar configuration (Childs & Martin 2021a,b).

While the evolution of circumbinary particles and disks is now fairly well understood, the inclusion of an inner hierarchical triple star system has not been explored in detail. In this work, for the first time, we examine the effect of an inner triple star system on the existence of polar orbits. In Section 2 we use n-body simulations and in Section 3 we compare to analytic models. The inner and outer binaries that compose the triple star undergo apsidal precession. We show that this can remove the possibility of polar orbits outside of a critical radius from the triple star. This is similar to the effects of general relativity that also causes apsidal precession of the binary (Lepp et al. 2022) but with much higher precession rates. In Section 4 we draw our conclusions and discuss implications both for observations of circumtriple disks and for the properties of planets that may form in such disks.

2. CIRCUMTRIPLE PARTICLE ORBITS

In this Section we first consider the dynamics of a particle orbiting a triple star with our standard parameters and then we consider the effect of varying different triple star parameters. We use the REBOUND N-body code (Rein & Liu 2012). The simulations were integrated using a combination of IAS15, a 15th order Gauss-Radau integrator (Rein & Spiegel 2015) and the WHFast, a symplectic Wisdom-Holman integrator (Rein & Tamayo 2015; Wisdom & Holman 1991).

2.1. Triple star parameters

Triple star systems are found to occur with a large range of properties. Figure 3 of Tokovinin (2021) plots the outer binary period as a function of inner binary period for a sample of 1820 systems that lie within a distance of 200pc. The sample is subject to strong selection effects that favor the detection of close spectroscopic binaries and resolved wide binaries. Nonetheless, the plot suggests that for longer period inner binaries (> 1y), the outer to inner semi-major axis ratios typically range from 3 to 50. For shorter period inner binaries (< 1y), the ratio range is typically from 20 to 100, and ratios of greater than 1000 also occur.

Triple star systems may be unstable for a wide range of parameter space (Mardling & Aarseth 2001; Valtonen & Karttunen 2006; Vynatheya et al. 2022). We consider hierarchical triple systems composed of an inner binary with an outer binary companion. The inclination of the inner binary to the inclination of the binary companion must be small enough to avoid von Zeipel-Kozai-Lidov (ZKL) oscillations (von Zeipel 1910; Kozai 1962; Lidov 1962; Naoz 2016; Hamers 2021). Figure 3 of Tokovinin (2021) shows evidence of the stability limit

at a period ratio of about 4.7 predicted by Mardling & Aarseth (2001). For the range of parameters studied, the eccentricity of all the particle orbits are relatively constant.

The orbits are scale free in mass and length and we adopt as our mass unit, the total mass of the triple star system, m_{AB} , and for our length unit, the semimajor axis of the outer companion, a_{AB} . For our standard parameters, the inner binary has a total mass m_A and is composed of an equal mass binary with $m_{Aa}=m_{Ab}=0.25\,m_{AB}$, semi-major axis $a_A=a_{AB}/20$ and eccentricity $e_A=0$ and an inclination of $i_A=0$ (coplanar) relative to outer companions orbit. The outer companion to the binary has mass $m_B=m_A=0.5\,m_{AB}$ and is in an orbit with an eccentricity of $e_{AB}=0.5$.

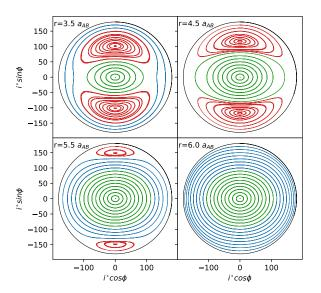
More generally, we define the relative mass of inner binary as $f_A = \frac{m_{Ab}}{m_{Aa} + m_{Ab}}$, where m_{Ab} is the smaller of the two masses and so this parameter ranges from 0 to 0.5. The relative mass of companion is $f_B = \frac{m_B}{m_{AB}}$. Since the companion may be smaller or larger in mass than the inner binary this parameter ranges from 0 to 1. Our standard parameters have $f_A = 0.5$ and $f_B = 0.5$. These parameters are in the stable region for circumtriple systems. The system becomes unstable with larger a_A and e_{AB} . Adopting the Multilayer Perceptron (MLP) model from Vynatheya et al. (2022) and varying e_{AB} we find it is stable for $e_{AB} \lesssim 0.8$ and $a_A/a_{AB} \lesssim 0.13$. We check our ranges of parameters with the MLP model (Vynatheya et al. 2022) to avoid unstable regions. However, the transition between stable and unstable is gradual rather than abrupt (Hayashi et al. 2022) and so we have chosen our standard parameters to be well clear of unstable regions.

2.2. Test particle orbits around our standard triple star

We run test particle orbits at radius r around the triple star. The test particles can have unstable orbits if they are too close to the AB binary (Holman & Wiegert 1999; Quarles et al. 2020; Chen et al. 2020). We only consider orbits at radii large enough to be stable. We analyse the test particle orbits in the frame of the AB binary made up of the companion star orbiting the inner binary. We characterise the test particle orbit by its inclination and nodal phase angle relative to this binary. The inclination of the orbit is given by

$$i = \cos^{-1}(\hat{\boldsymbol{l}}_{\mathrm{AB}} \cdot \hat{\boldsymbol{l}}_{\mathrm{p}}), \qquad (1)$$

where \hat{l}_{AB} is a unit vector in the direction of the AB binary angular momentum and \hat{l}_{p} is a unit vector in the direction of the particles angular momentum. The nodal phase angle is the angle measured relative to the



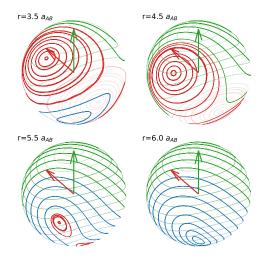


Figure 1. Test particle orbits around our standard triple star at orbital radii of r = 3.5, 4.5, 5.5 and $6\,a_{AB}$. Left: The $(i\cos\phi, i\sin\phi)$ phase plane. Right: Precession paths for the angular momentum vector of the test particles plotted on surface of sphere. The angular momentum and eccentricity unit vectors of binary shown in green and red, respectively. The circulating orbits are shown in green, librating orbits are red and retrograde circulating orbits are blue.

eccentricity vector of the outer binary and is given by

$$\phi = \tan^{-1} \left(\frac{\hat{\mathbf{l}}_{p} \cdot (\hat{\mathbf{l}}_{AB} \times \hat{\mathbf{e}}_{AB})}{\hat{\mathbf{l}}_{p} \cdot \hat{\mathbf{e}}_{AB}} \right) + 90^{\circ}, \tag{2}$$

(Chen et al. 2019, 2020) where ϕ is the phase angle and \hat{e}_{AB} is the eccentricity vector of the outer binary.

We run test particle orbits around our standard triple star that begin in circular orbits at radii of $r=3.5,\,4.5,\,5.5$ and $6\,a_{AB}$. We start with initial inclinations in 10° increments from 10° to 170° and with an initial longitude of the ascending node of 90° . The resulting orbits are plotted in the $(i\cos\phi, i\sin\phi)$ phase plane in the left panel of Fig. 1. The right panel shows the same information but displays the paths of the particles orbital angular momentum vector on the unit sphere.

For low initial inclinations, there is a circulating region shown in green, in which the particle angular momentum vector precesses around the binary angular momentum vector. The retrograde circulation region is shown in blue where the particles angular momentum vector is orbiting about the negative of the binaries angular momentum vector. There is a librating region, shown in red, where the particle angular momentum vector precesses around a stationary inclination. This stationary inclination for close in particles is at $i=90^{\circ}$ and aligned with the binary eccentricity vector. As the particle moves to larger orbital radii, the stationary inclination moves to higher inclinations. Once the stationary

inclination is > 180° there are no more librating orbits and the particle has similar dynamics to one around a circular orbit binary since it nodally precesses about the binary angular momentum vector for all inclinations. This is very similar to the behavior seen in Lepp et al. (2022) where we considered test particle orbits about a binary which was precessing due to the effects of general relativity. Here the behavior of the triple star system is causing a similar precession but at a timescale over an order of magnitude higher.

All the simulations in this paper were run with zero mass test particles but to see the effects of a massive particle we ran select simulations with various mass particles. The simulations are essentially unchanged by introducing a particle up to $m_{AB}/1000$ (about a Jupiter mass if $m_{AB} \approx 1 \, \rm M_{\odot}$). A Jupiter mass particle follows the test particle evolution. Masses significantly above this mass can change the evolution. In particular large masses in polar orbits induce a precession in the outer binary in the opposite direction of that caused by the inner binary and cause the total precession of the outer binary to be slower.

2.3. Critical radius for librating orbits

In Fig. 2 we show the smallest initial inclination for a librating orbit, i_{\min} , the largest initial inclination for a librating orbit, i_{\max} , and the stationary inclination, i_s , where the orbit stays at a fixed inclination with no nodal precession. The upper left panel in Figure 2 rep-

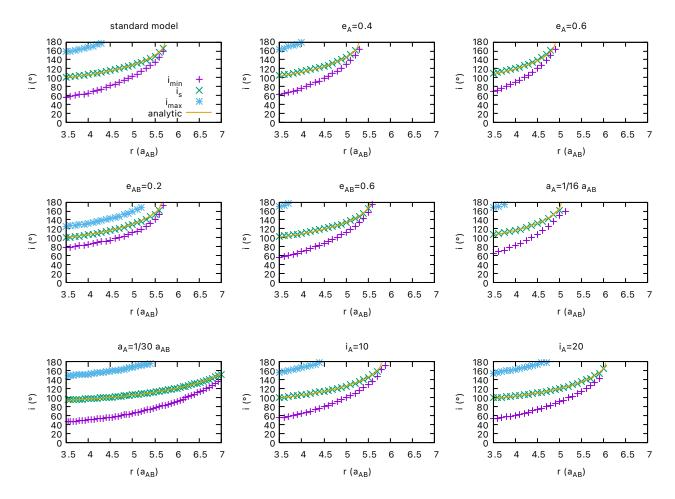


Figure 2. The minimum initial inclination (i_{\min} , magenta) and maximum initial inclination (i_{\max} , blue) for librating orbits and the stationary polar inclination (green) for varying e_A , e_{AB} , a_{AB} or i_A (in degrees) from our standard model. The analytic curve for the stationary state is from equation (8) with $\alpha = 2$. The key in upper left panel applies to all nine panels.

resents our standard triple star parameters. There are circulating orbits at low inclinations $i < i_{\rm min}$, and retrograde circulating orbits for $i > i_{\rm max}$. If $i_{\rm max} > 180^\circ$ then there is no retrograde circulating region and since the librating orbits occur around $i_{\rm s}$, there are no librating orbits when $i_{\rm s} > 180^\circ$. The precession of the triple star system causes the stationary inclination to move to higher inclinations with increasing test particle radius, until it becomes greater than 180° and then there are no librating orbits. We call this radius the critical radius, $r_{\rm c}$, and it represents the maximum radius at which test particles can orbit the outer binary in a polar orbit. For our standard triple star parameters, $r_{\rm c} = 5.7\,a_{AB}$.

We now consider the effect of varying the triple star orbital parameters on the test particle orbits. The other panels in Figure 2 take our standard model and vary one of the parameters. In the next two panels across the top, we vary the eccentricity of the inner binary from $e_A = 0$ to $e_A = 0.4$ and $e_A = 0.6$. The change in e_A increases the apsidal precession rate of the AB binary by about

30% for $e_A = 0.4$ and about 70% for 0.6. The radius r_c then occurs at smaller orbital radii of 5.28 and 4.87 a_{AB} , for $e_A = 0.4$ and $e_A = 0.6$, respectively.

Next, we vary from our standard case the eccentricity of the companion from its value of $e_{AB} = 0.5$ to $e_{AB} = 0.2$ and $e_{AB} = 0.6$. In both cases, r_c is reduced, though the effect is much weaker than that seen for varying e_A . This is because e_{AB} affects both the precession rate of the ascending node of the test particle and the apsidal precession rate of the AB binary (see Section 3).

We then vary the ratio of the semi-major axis of the inner binary to the companion from its standard value of $a_A/a_{AB}=1/20$. For $a_A/a_{AB}=1/16$ we find $r_c\approx 5\,a_{AB}$ and for $a_A/a_{AB}=1/30$, $r_c=7.25\,a_{AB}$ which is off the range of the plot. This again reflects the change in apsidal precession rate of the binary with changing geometry. Finally, we consider the effect of the inclination of the inner binary relative to the triple star companion. We have restricted our simulations to small angle inclinations to avoid ZKL oscillations that would intro-

duce additional time variations. We change our standard model to have the inner binary's orbit inclined to the orbital plane of the companion and this increases $r_{\rm c}$. The critical radius gets larger as the apsidal precession rate gets smaller. However, we note that the inclination has a weak effect on the critical radius.

Figure 3 shows the critical radius r_c as a function of some of the triple star parameters. The crosses show the numerical determination of the radius. We vary e_A , e_{AB} , a_A , i_A , f_A and f_B . The critical radius depends on the rate of apsidal precession of the AB binary as well as on the nodal precession rate of the test particle orbit (see the next section). The faster the apsidal precession the smaller the critical radius. For typical triple star parameters (Tokovinin 2008, 2021), the critical radius is in the approximate range $3-10 \, a_{AB}$, unless one of the stars has a much smaller mass than the others. The innermost stable orbit for a polar circumbinary test particle is typically around $2-2.5 a_{AB}$ (Chen et al. 2020) and so the radial range of stable polar circumtriple orbits may be quite small. However, as discussed in Section 2.1, some observed triples found with short period inner binaries have more extreme outer to inner semi-major axis ratios that allow the critical radius to extend to more than $80 a_{AB}$.

The libration time scale increases with the semi-major axis of the test particle. For our standard model, the critical radius outside of which there are no polar orbits is $r_c = 5.73\,a_{AB}$. In this case, a test particle at $r = 5.5\,a_{AB}$ orbits near the stationary inclination librate about it with a period of about $4000\,P_{AB}$, where P_{AB} is the orbital period of the outer binary. At an orbital radius of $r = 4.5\,a_{AB}$, orbits near the stationary inclination librate with a period of about $800\,P_{AB}$.

3. ANALYTICAL ESTIMATION

The stationary inclination occurs where the apsidal precession rate of the binary is equal to the nodal precession rate of the test particle. We follow Zanardi et al. (2018) to analytically find the stationary inclination based on the quadrupole order expansion of the Hamiltonian. They derived it for the case where general relativity drives the apsidal precession. The precession of the ascending node of the test particle is given by equation (4) in Zanardi et al. (2018). For a circular (e=0) polar stationary orbit $(\Omega=90^{\circ})$, the nodal precession rate is

$$\dot{\Omega}_{\rm s} = -\frac{m_A m_B k}{m_{AB}^{3/2} r^{3/2}} \left(\frac{a_{AB}}{r}\right)^2 \frac{3\cos i(1 + 4e_{AB}^2)}{4},\tag{3}$$

where k^2 is the gravitational constant. We equate this to the rate of change of the longitude of the periapsis for

the binary, $\dot{\varpi}_{AB} = \dot{\omega}_{AB} + \dot{\Omega}_{AB}$, to find the stationary inclination for the test particle

$$i_s = \cos^{-1} \left(-\dot{\varpi}_{AB} \frac{4}{3k} \frac{(m_{AB})^{3/2}}{m_A m_B} \frac{r^{7/2}}{a_{AB}^2} \frac{1}{(1 + 4e_{AB}^2)} \right).$$
(4)

This formula is general and the apsidal precession rate for the binary could come from general relativity (e.g. Zanardi et al. 2018), tidal interactions (e.g. Sterne 1939) or interactions with a companion star (e.g. Morais & Correia 2012).

The precession rate of the longitude of the periapsis of the companion in a triple in the quadrupole approximation is given by

$$\dot{\varpi}_{AB} = \left(\frac{3k}{4}\right) \left(\frac{m_{Aa}m_{Ab}(m_{AB})^{1/2}}{(m_A)^2}\right) \times \left(\frac{a_A^2}{a_{AB}^{7/2}}\right) \left(\frac{1}{(1 - e_{AB}^2)^2}\right) F(e_A, i_A), \quad (5)$$

where

$$F(e_A, i_A) = (1 + \alpha e_A^2) \left(\frac{3\cos(i_A)^2 - 1}{2} \right) + \frac{15}{4} e_A^2 (1 - \cos(i_A)^2) \cos(2\omega_A) \quad (6)$$

(see equations 25 and 26 in Morais & Correia 2012), where i_A is the inclination of the inner binary relative to the outer binary, and ω_A is the argument of the periapsis of the inner binary measured relative to the outer binary. The same rate may also be found for the co-planar case by adding all the quadrupole terms for $\dot{\omega}$ and Ω for the outer binary (equations 74 and 76 in Naoz (2016)), the inclination dependence is slightly different as Morais & Correia (2012) approximate the outer binary as the fixed plane. In all our configurations the outer binary carries most of the angular momentum and so this is a good approximation, as seen in Figs. 2 to 4. The first term in equation (6) sets the average rate of apsidal precession and the second term causes an oscillation about this average precession rate. If ω_A is an odd multiple of 45° then the second term is zero. In practice, one can ignore the second term if one wants the average precession over long times or in a time which is centered around an odd multiple of 45°. The expression is valid so long as $a_A \ll a_{AB}$ and m_B is not much less than m_A meaning that the AB binary has most of the angular momentum and thus the AB binary plane is very nearly a fixed plane in the system.

For an inclination of zero, the function in equation (6) simplifies to

$$F(e_{AB}, 0) = (1 + \alpha e_A^2). \tag{7}$$

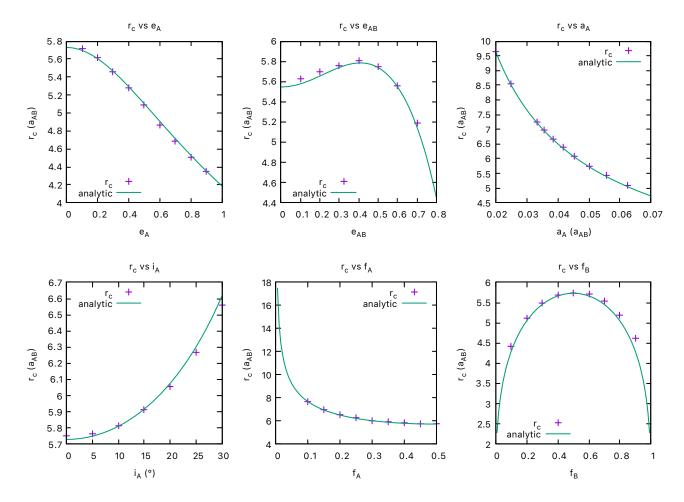


Figure 3. The critical radius, r_c , inside of which there are polar orbits for varying e_A , e_{AB} , a_A , i_A , f_A and f_B from our standard model parameters. The purple crosses show numerical simulations and the green lines show the analytical estimate. The analytic lines only depends on α in the top left plot (since $e_A = 0$ everywhere else) and there we take $\alpha = 2$.

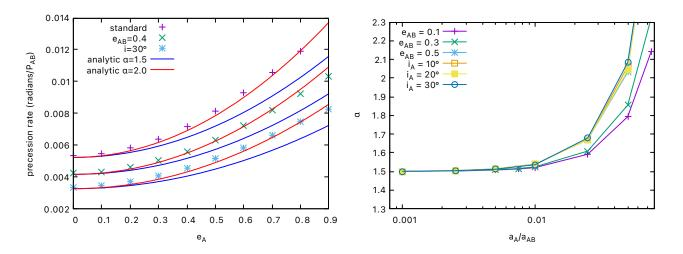


Figure 4. Left: Apsidal precession rate $(\dot{\varpi})$ variation with e_A around our standard triple star, one with $e_{AB}=0.4$ and one with an inclination $i_A=30^\circ$. The analytical fits are shown with coefficients of both $\alpha=1.5$ and $\alpha=2.0$. Right: The coefficient α in front of e_A^2 in the precession formula averaged over the values of e_A from 0.1 to 0.9.

Here, the $\alpha = \frac{3}{2}$ factor given in Morais & Correia (2012) works well in the limit of $a_{AB} \gg a_A$ and we find it works well for ratios of $a_A/a_{AB} \lesssim 0.005$. However, our standard triple star has $a_A/a_{AB} = 0.05$ and so higher order terms have changed this parameter. In Naoz (2016) it is clear that the octupole terms vanish for our standard case of an equal mass inner binary and so it must be due to even higher order terms (e.g. Yokoyama et al. 2003; Vinson & Chiang 2018; de Elía et al. 2019). We now consider numerical fits for this parameter.

The left panel of Figure 4 shows the numerically determined particle precession rates around the triple star as a function of e_A . We consider the standard model, the standard model with $e_{AB} = 0.4$ and the standard model with $i_A = 30^{\circ}$. To get an accurate precession rate, we average the precession rate over 40 periods of the AB binary and over a time with the relative angle of the precession of 45°, this assures that the second term in equation (6) averages to zero.

In the right hand panel, we show a numerical determination of α as a function of a_A/a_{AB} . We take $e_{AB}=0.1$, 0.3 and 0.5 with a coplanar binary and inclinations of 10, 20 and 30° with $e_{AB}=0.5$. For each point, we vary e_A between 0.1 to 0.9 in steps of 0.1 and find for each an exact α that would give that rate relative to the $e_A=0$ rate. We then average all of these. At small ratios of a_A/a_{AB} the best fit for α is 3/2 but close to our standard model $a_A/a_{AB}=0.05$, a much better fit is $\alpha=2$.

We now take $\dot{\varpi}_{AB}$ from equation (5) and find the stationary inclination with equation (4) to be

$$i_{s} = \cos^{-1} \left(-\frac{m_{Aa} m_{Ab} m_{AB}^{2}}{m_{A}^{3} m_{B}} \left(\frac{r}{a_{AB}} \right)^{7/2} \times \left(\frac{a_{A}}{a_{AB}} \right)^{2} \frac{1}{(1 + 4e_{AB}^{2})(1 - e_{AB}^{2})^{2}} F_{e}(e_{A}, i_{A}) \right).$$
(8)

The orange lines in Fig. 2 show the analytic stationary inclination with $\alpha=2$. There is good agreement between this and the numerical solutions.

We find the critical particle orbital radius outside of which there are no polar orbits by setting $i_s=180^\circ$ and solving for r to find

$$\frac{r_c}{a_{AB}} = \left(\frac{m_A^3 m_B}{m_{Aa} m_{Ab} m_{AB}^2} \left(\frac{a_{AB}}{a_A}\right)^2 \times \frac{(1 - e_{AB}^2)^2 (1 + 4e_{AB}^2)}{F_e(e_A, i)}\right)^{2/7}.$$
(9)

Our standard parameters have $r_c/a_{AB}=5.73$, in agreement with the top left panel of Fig. 2. More generally we find

$$\frac{r_c}{a_{AB}} = 5.73 \, \frac{M \, A \, E}{F^{2/7}},\tag{10}$$

where M, A and E are scaling functions for the radius in terms of mass, semi-major axis, and eccentricity of the companion which have been normalized to one for our standard parameters. The scaling with masses is

$$M(m_{Aa}, m_{Ab}, m_B) = \left(\frac{m_A^3 m_B}{m_{Aa} m_{Ab} m_{AB}^2}\right)^{2/7}$$
 (11)

$$= \left(\frac{(1-f_B)f_B}{(1-f_A)f_A}\right)^{2/7},\tag{12}$$

with semi-major axis is

$$A(a_A, a_{AB}) = \left(\frac{a_{AB}}{20 \, a_A}\right)^{4/7},\tag{13}$$

with the companion eccentricity is

$$E(e_{AB}) = \left(\frac{8(1 - e_{AB}^2)^2 (1 + 4e_{AB}^2)}{9}\right)^{2/7}.$$
 (14)

The green lines in Fig. 3 show this analytic solution for the critical radius. We see that there is good agreement between the numerical and analytic solutions.

4. DISCUSSION AND CONCLUSIONS

Misaligned circumbinary test particle orbits around an eccentric binary undergo nodal precession either about the binary angular momentum vector $(i = 0^{\circ})$ or about the stationary polar inclination that is aligned to the binary eccentricity vector ($i = 90^{\circ}$). The orbit type depends on the initial particle inclination and the binary eccentricity but it does not depend upon the particle semi-major axis. With n-body simulations and analytic methods we have investigated the dynamics of circumtriple particle orbits. For close in particles, the polar inclination is 90° and the orbits around the triple star are similar to those around the outer binary with the inner binary replaced by a single star. However, with a hierarchical triple star, the inner and outer binaries undergo apsidal precession and this leads to an increasing polar stationary inclination with increasing particle semi-major axis. There is a critical radius $r_{\rm c}$ outside of which there are no polar orbits, only circulating orbits that precess about the binary angular momentum vector. We find for typical parameters that the critical radius is in the approximate range 3-10 times the outer binary semi-major axis. Therefore, polar circumtriple orbits typically exist only relatively close to a triple star. But for some observed shorter period inner binaries (<1y), the ratio of the outer to inner semimajor axis is quite large (Tokovinin 2021). In such cases, the circumtriple orbits can occur at relatively large distances from the outer binary.

A low-mass circumtriple disk can undergo similar behaviour to the particles, but the radii of the disc communicate with each other allowing solid body precession. Therefore, a disk with an outer radius larger than $r_{\rm c}$ could reach a polar state. However, because $r_{\rm c}$ can be only a few times the outer binary separation, even if a disk began with an outer radius smaller than $r_{\rm c}$, it may quickly spread out beyond this, depending upon the disk viscosity. This suggests that a polar circumtriple disk could form, although it may be the inner part of a broken disk. If r_c is small, communication through the disk may instead lead the outer parts to dominate the behaviour and the disc to move towards coplanar alignment. These effects should be investigated in future work.

There are two triple star systems that may have planets orbiting them, GG Tauri A (Phuong et al. 2020b) and GW Ori (Bi et al. 2020; Smallwood et al. 2021). The GG Tauri A system consists of three stars (Di Folco et al. 2014) with $m_B=0.6\,\mathrm{M}_\odot$, $m_{Aa}=0.38\,\mathrm{M}_\odot$ and $m_{Ab}=0.3\,\mathrm{M}_\odot$. The outer binary semimajor axis is estimated to be $a_{AB}=36$ au and inner binary semi-major axis is about $a_A=5.1$ au. The other orbital parameters are uncertain, but we can estimate $M\approx 1$ and $A\approx 0.55$ and $r_c=3.2\,a_{AB}=113\,\mathrm{au}$. The disk around the triple extends from $r=180\,\mathrm{au}\approx 5\,a_{AB}$ to 800 au and the proposed planet is at about 230 au. The second system, GW Ori, has the triple star parameters $m_{Aa}=2.47\,\mathrm{M}_\odot$,

 $m_{Ab}=1.43\,\mathrm{M}_{\odot}$ and $m_{AB}=1.36\,\mathrm{M}_{\odot},~a_A=1.2\,\mathrm{au},~a_{AB}=8.89\,\mathrm{au},~e_A=0.069$ and $e_{AB}=0.379$ (Kraus et al. 2020). These give A=0.56,~M=0.95,~F=1,~E=1.05 and we find $r_{\rm c}=3.0\,a_{AB}=28.4\,\mathrm{au}$. The observed disk is at $r>36\,\mathrm{au}\approx4\,a_{AB}$ and the proposed planet is at $r=100\,\mathrm{au}$. Again the disk and the planet are well outside the critical radius.

For both of these observed circumtriple systems, the inner edge of the disk and the orbits of the potential planets are larger than $r_{\rm c}$. This suggests that the dynamics of the planet and disk are similar to that around a circular orbit binary. A coplanar circumbinary disc is truncated at 2-3 times the binary separation (Artymowicz & Lubow 1994) and the cavity size decreases with increasing tilt of the disc (Miranda & Lai 2015; Lubow & Martin 2018; Franchini et al. 2019). Therefore the inner truncation radius of both of these disks are larger than would be predicted for a circumbinary disk. This could be a result of the triple star effects described in this work that limit the disc to be in $r > r_{\rm c}$. The tidal truncation of a misaligned circumtriple disk should be investigated in future work.

We thank an anonymous referee for useful comments that improved the manuscript. We acknowledge support from NASA through grants 80NSSC21K0395 and 80NSSC19K0443. SHL thanks the Institute for Advanced Study for visitor support.

REFERENCES

Aly, H., Dehnen, W., Nixon, C., & King, A. 2015, MNRAS, 449, 65, doi: 10.1093/mnras/stv128

Artymowicz, P., & Lubow, S. H. 1994, ApJ, 421, 651, doi: 10.1086/173679

Bate, M. R. 2012, Monthly Notices of the Royal Astronomical Society, 419, 3115

Bate, M. R. 2018, MNRAS, 475, 5618, doi: 10.1093/mnras/sty169

Bate, M. R., Lodato, G., & Pringle, J. E. 2010, MNRAS, 401, 1505, doi: 10.1111/j.1365-2966.2009.15773.x

Bi, J., van der Marel, N., Dong, R., et al. 2020, ApJL, 895, L18, doi: 10.3847/2041-8213/ab8eb4

Chen, C., Franchini, A., Lubow, S. H., & Martin, R. G. 2019, MNRAS, 490, 5634, doi: 10.1093/mnras/stz2948

—. 2020, MNRAS, 495, 141, doi: 10.1093/mnras/staa1143

Chen, C., Lubow, S. H., & Martin, R. G. 2020, Monthly Notices of the Royal Astronomical Society, 494, 4645, doi: 10.1093/mnras/staa1037

Childs, A. C., & Martin, R. G. 2021a, MNRAS, 507, 3461, doi: 10.1093/mnras/stab2419 —. 2021b, ApJL, 920, L8, doi: 10.3847/2041-8213/ac2957
Cuello, N., & Giuppone, C. A. 2019, A&A, 628, A119, doi: 10.1051/0004-6361/201833976

de Elía, G. C., Zanardi, M., Dugaro, A., & Naoz, S. 2019, A&A, 627, A17, doi: 10.1051/0004-6361/201935220

Di Folco, E., Dutrey, A., Le Bouquin, J. B., et al. 2014, A&A, 565, L2, doi: 10.1051/0004-6361/201423675

Doolin, S., & Blundell, K. M. 2011, MNRAS, 418, 2656, doi: 10.1111/j.1365-2966.2011.19657.x

Duchêne, G., & Kraus, A. 2013, ARA&A, 51, 269, doi: 10.1146/annurev-astro-081710-102602

Facchini, S., Lodato, G., & Price, D. J. 2013, MNRAS, 433, 2142, doi: 10.1093/mnras/stt877

Farago, F., & Laskar, J. 2010, MNRAS, 401, 1189, doi: 10.1111/j.1365-2966.2009.15711.x

Franchini, A., Lubow, S. H., & Martin, R. G. 2019, ApJL, 880, L18, doi: 10.3847/2041-8213/ab2fd8

Hamers, A. S. 2021, MNRAS, 500, 3481, doi: 10.1093/mnras/staa3498

- Hayashi, T., Trani, A. A., & Suto, Y. 2022, arXiv e-prints, arXiv:2209.08487. https://arxiv.org/abs/2209.08487
- Holman, M. J., & Wiegert, P. A. 1999, AJ, 117, 621, doi: 10.1086/300695
- Kennedy, G. M., Wyatt, M. C., Sibthorpe, B., et al. 2012, MNRAS, 421, 2264, doi: 10.1111/j.1365-2966.2012.20448.x
- Kennedy, G. M., Matrà, L., Facchini, S., et al. 2019, Nature Astronomy, 3, 230, doi: 10.1038/s41550-018-0667-x
- Kenworthy, M. A., González Picos, D., Elizondo, E., et al. 2022, A&A, 666, A61, doi: 10.1051/0004-6361/202243441
- Keppler, M., Penzlin, A., Benisty, M., et al. 2020, A&A, 639, A62, doi: 10.1051/0004-6361/202038032
- Kozai, Y. 1962, AJ, 67, 591, doi: 10.1086/108790
- Kraus, S., Kreplin, A., Young, A. K., et al. 2020, Science, 369, 1233, doi: 10.1126/science.aba4633
- Larwood, J. D., Nelson, R. P., Papaloizou, J. C. B., & Terquem, C. 1996, MNRAS, 282, 597
- Lepp, S., Martin, R. G., & Childs, A. C. 2022, ApJL, 929, L5, doi: 10.3847/2041-8213/ac61e1
- Lidov, M. L. 1962, Planet. Space Sci., 9, 719, doi: 10.1016/0032-0633(62)90129-0
- Lubow, S. H., & Martin, R. G. 2018, MNRAS, 473, 3733, doi: 10.1093/mnras/stx2643
- Lubow, S. H., & Ogilvie, G. I. 2001, ApJ, 560, 997, doi: 10.1086/322493
- Mardling, R. A., & Aarseth, S. J. 2001, MNRAS, 321, 398, doi: 10.1046/j.1365-8711.2001.03974.x
- Martin, R. G., Lepp, S., Lubow, S. H., et al. 2022, ApJL, 927, L26, doi: 10.3847/2041-8213/ac54b4
- Martin, R. G., & Lubow, S. H. 2017, ApJL, 835, L28, doi: 10.3847/2041-8213/835/2/L28
- —. 2018, MNRAS, 479, 1297, doi: 10.1093/mnras/sty1648
- Miranda, R., & Lai, D. 2015, MNRAS, 452, 2396, doi: 10.1093/mnras/stv1450
- Morais, M. H. M., & Correia, A. C. M. 2012, MNRAS, 419, 3447, doi: 10.1111/j.1365-2966.2011.19986.x
- Naoz, S. 2016, ARA&A, 54, 441, doi: 10.1146/annurev-astro-081915-023315
- Nealon, R., Cuello, N., & Alexander, R. 2020, MNRAS, 491, 4108, doi: 10.1093/mnras/stz3186
- Nixon, C., King, A., & Price, D. 2013, MNRAS, 434, 1946, doi: 10.1093/mnras/stt1136
- Offner, S. S. R., Kratter, K. M., Matzner, C. D., Krumholz, M. R., & Klein, R. I. 2010, ApJ, 725, 1485, doi: 10.1088/0004-637X/725/2/1485

- Papaloizou, J. C. B., & Pringle, J. E. 1983, MNRAS, 202, 1181, doi: 10.1093/mnras/202.4.1181
- Papaloizou, J. C. B., & Terquem, C. 1995, MNRAS, 274, 987
- Phuong, N. T., Dutrey, A., Diep, P. N., et al. 2020a, A&A, 635, A12, doi: 10.1051/0004-6361/201936173
- Phuong, N. T., Dutrey, A., Di Folco, E., et al. 2020b, A&A, 635, L9, doi: 10.1051/0004-6361/202037682
- Quarles, B., Li, G., Kostov, V., & Haghighipour, N. 2020, AJ, 159, 80, doi: 10.3847/1538-3881/ab64fa
- Rein, H., & Liu, S. F. 2012, A&A, 537, A128, doi: 10.1051/0004-6361/201118085
- Rein, H., & Spiegel, D. S. 2015, MNRAS, 446, 1424, doi: 10.1093/mnras/stu2164
- Rein, H., & Tamayo, D. 2015, MNRAS, 452, 376, doi: 10.1093/mnras/stv1257
- Smallwood, J. L., Nealon, R., Chen, C., et al. 2021, MNRAS, 508, 392, doi: 10.1093/mnras/stab2624
- Sterne, T. E. 1939, MNRAS, 99, 451, doi: 10.1093/mnras/99.5.451
- Tobin, J. J., Looney, L. W., Li, Z.-Y., et al. 2016, The Astrophysical Journal, 818, 73, doi: 10.3847/0004-637x/818/1/73
- Tokovinin, A. 2008, MNRAS, 389, 925, doi: 10.1111/j.1365-2966.2008.13613.x
- —. 2021, Universe, 7, 352, doi: 10.3390/universe7090352
- Tokuda, K., Onishi, T., Saigo, K., et al. 2014, ApJL, 789, L4, doi: 10.1088/2041-8205/789/1/L4
- Valtonen, M., & Karttunen, H. 2006, The Three-Body Problem (Cambridge University Press)
- Verrier, P. E., & Evans, N. W. 2009, MNRAS, 394, 1721, doi: 10.1111/j.1365-2966.2009.14446.x
- Vinson, B. R., & Chiang, E. 2018, MNRAS, 474, 4855, doi: 10.1093/mnras/stx3091
- von Zeipel, H. 1910, Astronomische Nachrichten, 183, 345, doi: 10.1002/asna.19091832202
- Vynatheya, P., Hamers, A. S., Mardling, R. A., & Bellinger, E. P. 2022, arXiv e-prints, arXiv:2207.03151. https://arxiv.org/abs/2207.03151
- Wisdom, J., & Holman, M. 1991, j, 102, 1528, doi: 10.1086/115978
- Yokoyama, T., Santos, M. T., Cardin, G., & Winter, O. C. 2003, A&A, 401, 763, doi: 10.1051/0004-6361:20030174
- Zanardi, M., de Elía, G. C., Di Sisto, R. P., & Naoz, S. 2018, A&A, 615, A21, doi: 10.1051/0004-6361/201732127
- Zanazzi, J. J., & Lai, D. 2018, MNRAS, 473, 603, doi: 10.1093/mnras/stx2375