$\rm CM0622$ - Algorithms for Massive Data

Nicola Prezza Ca' Foscari University of Venice

Version: March 27, 2024

Contents

	0.1	Overview of the course	
1	Con	apressed Data Structures 4	
	1.1	Full-text indexing - classical solutions	
		1.1.1 Inverted indexes and suffix trie	
		1.1.2 Suffix tree	
		1.1.3 Suffix array	
	1.2	Basics of information theory	
		1.2.1 Worst-case entropy	
		1.2.2 Prefix-free codes	
		1.2.3 Zero-order empirical entropy 10	
		1.2.4 High-order empirical entropy 11	
	1.3	Zero-order compressed bitvectors	
		1.3.1 Random access in n bits	
		1.3.2 Encoding a bitvector in $nH_0 + o(n)$ bits	
		1.3.3 Random access and rank in $nH_0 + o(n)$ bits	
	1.4	Sets of integers - the Elias-Fano data structure	
	1.5	The compressed suffix array (CSA)	
		1.5.1 Compressing F and ψ and counting patterns	
		1.5.2 Locating patterns and extracting substrings	
	1.6	The FM-index	
		1.6.1 Wavelet Trees: WT	
		1.6.2 The Burrows-Wheeler Transform: BWT	
		1.6.3 FM -index = $WT(BWT)$	
2	Pro	bability Theory and Hashing 37	
-	2.1	Random variables	
	2.1	2.1.1 Distribution function	
		2.1.2 Events	
		2.1.3 Expected value and variance	
		2.1.4 Bernoullian R.V.s 40	
	2.2	Concentration inequalities	
		$2.2.1$ Markov's inequality $\ldots \ldots \ldots$	
		$2.2.2 \text{Chebyshev's inequality} \dots \dots \dots \dots \dots \dots \dots \dots \dots $	
		2.2.3 Chernoff-Hoeffding's inequalities 42	
		2.2.4 Combining bounds: the <i>mean</i> and <i>median</i> tricks	
	2.3	Hashing	
	2.0	2.3.1 k-wise independent hashing and universal hashing	
		2.3.2 Collision-free hashing	
		2.3.2 Constant recent assume the reals 49 2.3.3 Hashing integers to the reals 50	
		2.3.4 Hash tables	

3	Pro	babilistic filters 54
	3.1	Bloom filters
		3.1.1 The data structure
		3.1.2 Analysis
	3.2	Counting Bloom filters
	3.3	Quotient filters
		$3.3.1$ Reducing the space $\ldots \ldots \ldots$
		3.3.2 Analysis
		·
4	\mathbf{Sim}	ilarity-preserving sketching 63
	4.1	Identity - Rabin's hash function
	4.2	Jaccard similarity - MinHash
		4.2.1 Min-wise independent permutations
		4.2.2 Reducing the variance
	4.3	Hamming distance
	4.4	Other metrics
	4.5	Locality-sensitive hashing (LSH)
		4.5.1 The theory of LSH
		4.5.2 LSH for Jaccard distance
		4.5.3 Nearest neighbour search
5	Alg	orithms on data streams 75
	5.1	Pattern matching
		5.1.1 Karp-Rabin's algorithm
		5.1.2 Porat-Porat's algorithm
		5.1.3 Extension to approximate pattern matching
	5.2	Probabilistic counting
		5.2.1 Morris' algorithm
		5.2.2 Analysis
	5.3	Counting distinct elements
		5.3.1 Naive solutions
		5.3.2 Idealized Flajolet-Martin's algorithm
		5.3.3 Bottom-k algorithm
		5.3.4 The LogLog family
	5.4	Counting ones in a window: Datar-Gionis-Indyk-Motwani's algorithm
		5.4.1 Updates
		5.4.2 Space and queries
		5.4.3 Approximation ratio
		5.4.4 Generalization: sum of integers
6	Exe	ercises 97
	6.1	Information theory / compressed data structures
	6.2	Data sketches
_		
7	Bib	liography 99

0.1 Overview of the course

The goal of this course is to introduce algorithmic techniques for dealing with *massive data*: data so large that it does not fit in the computer's memory. In this course, massive data will be modeled using two fundamental combinatorial objects: sequences (strings) and sets of integers. Solutions dealing with massive data can be divided into two broad categories, covered in the two modules of the course: (lossless) **compressed data structures** and (lossy) **data sketches**.

Module 1 - Compressed data structures

A compressed data structure supports fast queries on the data and uses a space proportional to the compressed data. This solution is typically *lossless*: the representation allows to fully reconstruct the original data. Here we exploit the fact that, in some applications, data is extremely redundant and can be considerably reduced in size (even by orders of magnitude) without losing any information by exploiting this redundancy. Interestingly it turns out that, usually, computation on compressed data structures exploits the natural duality between compression and computation to achieve this goal.

The main results we will discuss in Chapter 1, **compressed dictionaries** (solving various queries on sets of integers) and **compressed text indexes** (solving indexed pattern matching on strings), find important applications in information retrieval. They allow us to turn large collection of documents/integer sets into a compressed data structure that allows locating substrings/finding integers very quickly, without decompressing the data. These techniques today stand at the core of modern search engines and sequence-mapping algorithms in computational biology.

Importantly, lossless techniques cannot break the information-theoretic lower bound for representing the input. For example, since the number of subsets of cardinality m of $\{1, \ldots, n\}$ is $\binom{n}{m}$, the information-theoretic lower bound for storing such a subset is $\log_2 \binom{n}{m} = m \log(n/m) + O(m)$ bits. No lossless data structure can use asymptotically less space than this bound for *all* such subsets.

Module 2 - Data sketches

In the second module we will resort to lossy compression and throw away some features of the data in order to dramatically reduce its size, usually breaking the information-theoretic lower bound. This feat will be achieved through randomization (queries may fail with small probability) and approximation (queries may return an approximate result).

In Chapter 3 we show that any set of cardinality m can be stored with a filter data structure in just O(m) bits, provided that we accept a small probability that membership queries will fail.

In Chapters 4 and 5 we see how to shrink even more the size of our data while still being able to compute some useful information on it. The most important concept here is **sketching**: our input data is squeezed into *sub-linear* representations called data sketches. For example, a set of cardinality m over universe of cardinality n can be stored in just O(polylog(m) + polylog(n)) bits using a data sketch supporting useful queries such as set similarity and cardinality estimation (approximately and with a bounded probability of error). Sketches can be computed off-line to reduce the dataset's size and/or speed up the computation of distances (Chapter 4), or on-line on **data streams** (Chapter 5), where data is thrown away as soon as it arrives (only data sketches are kept in main memory). In Chapter 5 we also briefly go back to the pattern matching problem, this time solving it on streams.

Sources The proofs of these notes have been put together from various sources, reported in the bibliography. The notes collect also material from Leskovec et al.'s book [29] (*Mining of massive data sets*), Amit Chakrabarti's notes on data stream algorithms [9], Gonzalo Navarro's book [32] (compressed data structures), and Demetrescu and Finocchi's chapter on algorithms for data streams from the book [40].

Chapter 1

Compressed Data Structures

In this chapter we study data structures for representing strings and sets of integers. The goal is to design data structures using a space proportional to the compressed input. We will see two main notions of compressibility: worst-case entropy (used for sets of integers) and empirical entropy (used for string data structures). First, in Section 1.1 we start with some classical uncompressed solutions.

1.1 Full-text indexing - classical solutions

In this section we work with strings $\mathcal{T} \in \Sigma^n$ of length n over alphabet Σ of size σ . We consider the following problem:

Definition 1.1.1 (Full-text indexing). Given a string $\mathcal{T} \in \Sigma^n$ (a text), build a data structure $\mathcal{I}(\mathcal{T})$ (an index) solving the following queries:

- 1. $\operatorname{count}(P)$: given a string $P \in \Sigma^m$, with $m \leq n$, return the number occ of exact occurrences of P in \mathcal{T} , i.e. $\operatorname{count}(P) = occ = |\{i : \mathcal{T}[i, i+m-1] = P\}|.$
- 2. locate(P): given a string $P \in \Sigma^m$, with $m \le n$, return the exact occurrences of P in \mathcal{T} , i.e. locate(P) = $\{i : \mathcal{T}[i, i + m - 1] = P\}$.

If we store the string \mathcal{T} along with the index $\mathcal{I}(\mathcal{T})$, then it's immediate that we can also access any character $\mathcal{T}[i]$ in constant time. In Sections 1.5 and 1.6, however, we are going to present *compressed indexes*: the bit-size of $\mathcal{I}(\mathcal{T})$ is close to the size of the *compressed* \mathcal{T} . It follows that we cannot afford to store \mathcal{T} along with $\mathcal{I}(\mathcal{T})$, because the former could be much larger than the second! In such cases, it will be useful that $\mathcal{I}(\mathcal{T})$ also provides *random access* to the characters of \mathcal{T} . More formally, we want that $\mathcal{I}(\mathcal{T})$ supports this extra query:

3. $extract(i, \ell)$: return string $\mathcal{T}[i, \ldots, i + \ell - 1]$

An index supporting query *extract* is called *self-index*, to reflect that it is a replacement of the underlying string:

Definition 1.1.2. If $\mathcal{I}(\mathcal{T})$ supports queries count and locate, it is called a full-text index. If $\mathcal{I}(\mathcal{T})$ supports all three queries count, locate, and extract, it is called a full-text self-index.

1.1.1 Inverted indexes and suffix trie

An *inverted index* is a classical data structure solving a very restricted version of text indexing problem. If the text \mathcal{T} is formed by words — for example $\mathcal{T} =$ "to be or not to be" — then we may simply record the positions (counting from 1) where each word appears in \mathcal{T} , using a dictionary data structure *H* (for example, a hash table): $H[to] = \{1, 13\}, H[be] = \{4, 17\}, H[or] = 7$, etc. Inverted indexes do not work on texts without word breaks (for example, DNA: $\mathcal{T} = ACCTGCATT...$), and can only answer quick locate queries on words (not on arbitrary substrings).

A complete and fast (at query time) solution to full-text indexing is to build an inverted index over all the substrings $\mathcal{T}[i,j]$ of our string \mathcal{T} , and associate to each substring $\mathcal{T}[i,j]$ the result of $\operatorname{count}(\mathcal{T}[i,j])$ and $\operatorname{locate}(\mathcal{T}[i,j])$. This solution solves fast queries, but is very space-inefficient: there are $\Theta(n^2)$ such substrings, and each uses O(n) space. The total space of this solution is, therefore $O(n^3)$ words of memory.

We first show how to reduce the space to $O(n^2)$ words. The main observation we will use is that every substring of \mathcal{T} is a prefix of a suffix of \mathcal{T} .

Example 1.1.3. Let $\mathcal{T} = BANANA$ ^{\$}. Then, the substring NAN is a prefix of the suffix NANA^{\$}.

This observation allows us to index just the suffixes of a string (there are n of them), rather than all substrings of the string (there are $\Theta(n^2)$ of them). We introduce the *suffix trie* data structure; see Figure 1.1 for an example.

Definition 1.1.4. The suffix trie of \mathcal{T} is the trie of all suffixes of \mathcal{T} . On each leaf, corresponding to suffix $\mathcal{T}[i,n]$, we store position *i*. For each internal node *x*, corresponding to substring $\mathcal{T}[i,j]$ (*i.e.* the string read from the root of the trie to node *x*) we store (1) count($\mathcal{T}[i,j]$), and (2) a pointer to the leftmost and rightmost leaf in the subtree rooted in *x*. We moreover link all the trie's leaves, from the leftmost to rightmost, using a linked list.

We obtain:

Theorem 1.1.5. The suffix trie uses $O(n^2)$ words of space, supports count queries in optimal time O(m), and locate queries in optimal time O(m + occ).

1.1.2 Suffix tree

To reduce the space of the suffix trie, we observe that the strings we can read on the paths on the trie correspond to text's substrings. For example, in Figure 1.1, consider the node x reached by reading string b from the root, and the node y reached by reading string baab. The path connecting x to y is labeled by string aab = $\mathcal{T}[3, 6]$. We can therefore replace this path by the two integers [3, 6], indicating that in order to reconstruct the original path, we need to read the text's substring $\mathcal{T}[3, 6]$. We perform this operation for all maximal paths of nodes $x_1 \to x_2 \to \cdots \to x_k$ such that x_1, \ldots, x_{k-1} have only one child each, and x_k is either a leaf or has at least two children. This process is called *path compression*, and the resulting tree is called the *suffix tree*: see Figure 1.2.

The suffix tree has exactly n leaves, and its internal nodes are all branching (i.e. have at least 2 children). It follows that the total number of nodes is at most 2n - 1, and the number of edges at most 2n - 2. For each edge and each node, we store a constant number of pointers and integers (i.e. the same extra information as in Figure 1.1). Pattern matching works as with the suffix trie, except that (1) while descending the tree from the root, we also need to jump on the text to reconstruct the labels of the tree's edges, and (2) our search may end in the middle of an edge, for example: if we search *baa* in Example 1.2, we end up in the middle of the edge entering in the leaf containing 2. Modification (1) does not increase the query running time, while issue (2) is not really an issue: if our search ends up in the middle of an edge, just jump at the end of the edge (corresponding to string *baab*\$): the result is correct, because all occurrences of *baa* continue with characters *b*\$. We obtain:

Theorem 1.1.6. The suffix tree uses O(n) words of space, supports count queries in optimal time O(m), and locate queries in optimal time O(m + occ).

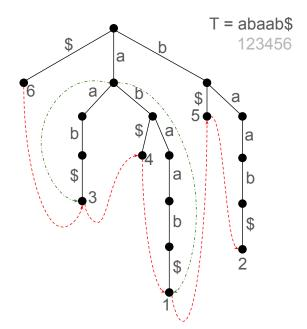


Figure 1.1: Suffix trie of the string $\mathcal{T} = abaab$. Leaves are labeled with the starting position in \mathcal{T} of the corresponding suffix of \mathcal{T} . In addition to the tree's edges, we also store additional information: (1) on each node x, we store two pointers to the leftmost and rightmost leaf in the subtree rooted in x (for clarity, in the example we show these pointers — in dashed green — only on one node), (2) on each node x such that the string read from the root to x is s, we store count(s) (we do not show this information in the figure; for example, on the node reached by reading string "a" from the root, this value would be count("a") = 3, and (3) we link the leaves from left to right using a linked list (shown in dashed red in the figure): $6 \to 3 \to 4 \to 1 \to 5 \to 2$. Pattern matching example: to find all occurrences of the string "a", descend from the root reading "a", use the extra (dashed green) pointers to jump on the leftmost (3) and rightmost (1) leaves in the subtree of the node, and starting from the leftmost leaf (3) follow the linked list of leaves until reaching the rightmost leaf (1). Proceeding in this way, we navigate the sub-list $3 \to 4 \to 1$, corresponding to all occurrences of "a".

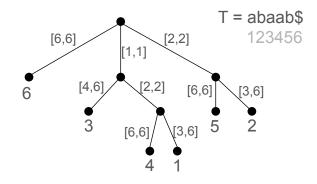


Figure 1.2: Suffix tree of the string $\mathcal{T} = abaab$. For each node, we store the same extra information shown in Figure 1.1 (not shown here for simplicity).

1.1.3 Suffix array

Despite using linear O(n) words of space, the constant hidden in the big-O notation of the suffix tree's space usage is very large. In fact, for every node and edge we need to record lots of information: pointers to children, count information, pointers to the leftmost/rightmost leaf in the node's subtree, etc. A good suffix tree implementation uses at least (approximately) 8n words, and each word takes 4 bytes (even 8 bytes if the text is very long). In total, at least 32n bytes. For example, if \mathcal{T} is the human genome DNA reference sequence, n is approximately $3.2 \cdot 10^9$. The text \mathcal{T} can be stored in about 3 Gigabytes, while the suffix tree requires at least $32n \approx 95$ GiB. In total, our data structure (text + suffix tree) uses approximately 98 GiB: more than 32 times the text itself!

Observe that we ordered the leaves of the suffix tree and suffix trie according to the lexicographic order of their corresponding suffixes:

$$(6) < aab$$
 $(3) < ab$ $(4) < abaab$ $(1) < b$ $(5) < baab$ (2)

This is not a coincidence: since suffixes are sorted, the idea is that we can use binary search to find efficiently all suffixes prefixed by any query pattern. This array of numbers on the leaves,

6, 3, 4, 1, 5, 2

is called the *suffix array* (SA). Suppose we want to find the suffixes prefixed by pattern P = aa. We do this by binary search. First, we jump in the middle of the suffix array, and read number 4. Then, we jump on the text and start reading $\mathcal{T}[4..] = ab...$ We compare this string with the pattern aa, discovering that it is larger: ab... > aa. It follows that we can ignore all entries of the suffix array 4,1,5,2, because they correspond to suffixes being larger than the pattern: aa < ab\$ (4) < abaab\$ (1) < b\$ (5) < baab. We repeat recursively on the remaining suffix array interval (6,3), until finding the range of all suffixes starting with our pattern (exactly as when we perform binary search on an array of sorted integers to find all occurrences of some query integer). Note that we perform $O(\log n)$ binary search steps, and in each step we need to compare the pattern with a text substring of length at most m. Binary search thus runs in $O(m \log n)$ time and allows finding the suffix array range containing all suffixes prefixed by the pattern P. The length of this range is the answer to count(P), while the numbers contained inside the suffix array range are the answer to locate(P). We obtain:

Theorem 1.1.7. The suffix array uses n words of space on top of the text, supports count queries in time $O(m \log n)$, and locate queries in time $O(m \log n + occ)$.

On the human genome $(n \approx 3.2 \times 10^9)$, each suffix array entry can be stored using words of 4 bytes. The text itself can be stored using 1 byte per character. In total, our data structure (text + SA) uses $5n \approx 15$ GiB: this is more than 6 times smaller than the suffix tree.

1.2 Basics of information theory

Consider again our example of the previous section where the text \mathcal{T} is the human genome, of length $n = 3.2 \times 10^9$ (we use equality here for simplicity). The human genome is a sequence over a 4-letters alphabet: $\Sigma = \{A, C, G, T\}$. But then, there is no need of using the whole ASCII alphabet (1 byte per character): 2 bits per character are sufficient! Let $\gamma : \Sigma \to \{0,1\}^+$ be an ecoding of our alphabet. For example, we could encode $\gamma(A) = 00, \gamma(C) = 01, \gamma(G) = 10, \gamma(T) = 11$. Then, the whole human genome fits in 2n bits, which is just about 700 MiB! This makes the suffix tree (95 GiB) and suffix array (12 GiB) appear even larger than they need to be: the former uses 135 times the space of the text, while the latter 17 times.

Things could be much worse than this. Consider, for example, the following text:

$$\mathcal{T} = ACGTTTTTT \dots T$$

Where we have one occurrence of A,C,G, and $3.2 \times 10^9 - 3$ occurrences of T. What if we encode the characters as follows, $\gamma(A) = 100$, $\gamma(C) = 101$, $\gamma(G) = 110$, $\gamma(T) = 0$? The encoded text becomes (spaces are added just for clarity):

$$\gamma(\mathcal{T}) = 100\ 101\ 110\ 0\ 0\ 0\ 0\ \dots\ 0$$

Notice that we chose the encoding $\gamma()$ in such a way that the concatenation of the encoded characters, $\gamma(\mathcal{T}) = \gamma(A) \cdot \gamma(C) \cdot \gamma(G) \cdot \gamma(T) \dots \gamma(T)$ can be decoded unambiguously. A code with this property is called *prefix code* and will be defined more precisely later. The total number of bits in $\gamma(\mathcal{T})$ is $|\gamma(\mathcal{T})| = 3 \cdot 3 + 1 \cdot (3.2 \cdot 10^9 - 3) = 3.200.000.006$, so we are using an average of $|\gamma(\mathcal{T})|/n \approx 1$ bit per symbol! Now, the encoded text uses just approximately 350 MiB. We achieved *compression* by observing that character's frequencies are very unbalanced.

The comparison with the suffix tree and suffix array is even more dramatic than before: the former uses 270 times the space of the compressed text, while the latter 34 times. The goal of this chapter will be to design compressed indexes taking a space very close to the *compressed text*, while at the same time including the text itself (i.e. also supporting access to the characters of \mathcal{T}). Using the above example, the compressed index and text will use *in total* a space slightly larger than 350 MiB (let's say, 400 MiB) and support very efficient *count*, *locate*, and *access* ($\mathcal{T}[i]$) operations.

1.2.1 Worst-case entropy

Consider our DNA alphabet $\Sigma = \{A, C, G, T\}$ and the first encoding we used: $\gamma(A) = 00, \gamma(C) = 01, \gamma(G) = 10, \gamma(T) = 11$. Observe that we used the same number of bits (2) for each character. Can we use 1 bit per character? It is easy to see that this will not work, since any encoding assigning 1 bit to all characters, will assign the same code to at least two characters. For example: $\gamma(A) = 0, \gamma(C) = 1, \gamma(G) = 0, \gamma(T) = 1$. Such a code cannot be decoded because we cannot distinguish C from T and G from A.

This reasoning leads to the conclusion that no uniquely-decodable code can assign less than $\lceil \log_2(|\Sigma|) \rceil$ bits to all characters in Σ . We are now going to scale this result to sets of combinatorial objects. Let \mathcal{U} be a set (universe) of combinatorial objects, for example: all strings of length n over alphabet Σ , or the number of subsets of $\{1, \ldots, n\}$ of cardinality m.

Definition 1.2.1 (Worst-case entropy). Let \mathcal{U} be a universe of combinatorial objects. The worst-case entropy of \mathcal{U} is

$$\mathcal{H}_{wc}(|\mathcal{U}|) = \lceil \log_2(|\mathcal{U}|) \rceil$$

We conclude:

Corollary 1.2.1.1. Any uniquely-decodable encoding $\gamma : \mathcal{U} \to \{0,1\}^+$ of objects from \mathcal{U} cannote use less than $\mathcal{H}_{wc}(|\mathcal{U}|)$ bits for every object of \mathcal{U} , i.e. there must exist $x \in \mathcal{U}$ such that $|\gamma(x)| \geq \mathcal{H}_{wc}(|\mathcal{U}|)$.

The name *worst-case* entropy comes from the fact that, for any encoding of \mathcal{U} , the length (in bits) of the longest code for any object in \mathcal{U} must be at least $\mathcal{H}_{wc}(|\mathcal{U}|)$.

Example 1.2.2. Let \mathcal{B}_n be the set of all sequences of length n over binary alphabet $\{0,1\}$ (i.e. bitvectors). Then, $|\mathcal{B}_n| = 2^n$ and therefore $\mathcal{H}_{wc}(|\mathcal{B}_n|) = n$.

Example 1.2.3. Let $\mathcal{B}_{n,m}$ be the set of all bitvectors of length n containing exactly $m \leq n$ bits equal to 1. Then, $|\mathcal{B}_{n,m}| = \binom{n}{m}$ and therefore $\mathcal{H}_{wc}(|\mathcal{B}_{n,m}|) = \log_2\binom{n}{m} = m \log(n/m) + O(m)$.

Example 1.2.4. Let $S_{n,m}$ be the set of all subsets of $\{1, \ldots, n\}$ of cardinality m. Then, $|S_{n,m}| = \binom{n}{m}$ and therefore $\mathcal{H}_{wc}(|S_{n,m}|) = \log_2\binom{n}{m} = m \log(n/m) + O(m)$.

Note that the worst-case entropy of the previous two examples is the same. In fact, it is easy to see that bitvectors are just a representation for sets (and vice-versa).

Example 1.2.5. Let \mathcal{T}_n be the set of all ordinal trees with n nodes. Then, $|\mathcal{T}_n| = \frac{1}{n} \binom{2n-2}{n-1}$ and therefore $\mathcal{H}_{wc}(|\mathcal{T}_n|) = \log_2\left(\frac{1}{n} \binom{2n-2}{n-1}\right) = 2n - \Theta(\log n).$

The goal of the research field of *succinct data structures* is to design data structures using $\mathcal{H}_{wc}(|\mathcal{U}|)$ bits to represent objects from \mathcal{U} while supporting fast queries on them. For example, \mathcal{U} could be the set of all texts of length n over alphabet Σ , and the queries to support could be pattern matching queries (count, locate). With respect to this universe and these queries, the goal of a succinct data structure would be to use a space close to $\mathcal{H}_{wc}(|\mathcal{U}|) = n \log |\Sigma|$ bits while supporting fast *count* and *locate* queries.

Exercise 1.2.6. Consider example 1.2.5. Show how to encode any ordinal tree with n nodes using exactly 2n bits. Note that such an encoding is (almost) worst-case optimal, because it (almost) matches the worst-case entropy (up to an additive term of $\Theta(\log n)$ bits, which can be ignored since it is exponentially smaller than the worst-case entropy).

1.2.2 Prefix-free codes

Worst-case entropy tells us how much compressible is an object from some set \mathcal{U} , in the worst case. The goal of this chapter is to find encodings for our objects (in general, strings and sets) approaching this bound. If the objects we are trying to compress are strings, one way to approach worst-case entropy (as we will see) is to encode the string's individual characters using a good-enough *prefix-free* code:

Definition 1.2.7. A prefix-free code is an injective function $\gamma : \Sigma \to \{0,1\}^+$ such that $\gamma(x)$ is not a prefix of $\gamma(y)$, for any $x, y \in \Sigma$ such that $x \neq y$.

Example 1.2.8. The code $\gamma(A) = 100$, $\gamma(C) = 101$, $\gamma(G) = 110$, $\gamma(T) = 0$ is prefix-free because no character's encoding is a prefix of another.

It is easy to see that, when using a prefix-free code, we can just concatenate the encodings of all the string's characters, and the resulting bit sequence is invertible (i.e. we can reconstruct the string). More formally:

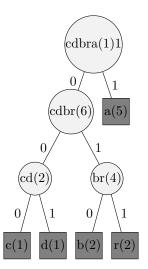
Definition 1.2.9. If c is a prefix-free code and $S \in \Sigma^n$, we define the domain extension

$$\gamma(S) = \gamma(S[1]) \cdot \gamma(S[2]) \dots \gamma(S[n])$$

Remark 1.2.10. If c is prefix-free, we can reconstruct S given γ and $\gamma(S)$.

Among many useful prefix-free codes we will use Huffman's (1952) which can be proved to be optimal among prefix codes. We show how to build a Huffman code via an example.

Example 1.2.11. Consider the string S = abracadabra. Count the frequency of every character in the string: a appears 5 times, b and r appear 2 times each, and c and d appear 1 time each. The Figure below shows a possible Huffman code for these frequencies (the Huffman code is not necessarily unique, but all Huffman codes have the same cost). We are going to build a binary tree having in the leaves all the characters together with their frequencies. From each internal node, the left outgoing edge will be labeled with 0 and the right one with 1. The path from the root to each leaf will spell the code for that character. To build the tree, begin by creating the leaves. Then, pick two nodes x, y without parent having the smallest frequencies (in the example, we pick c and d, both with frequency 1), create a new node xy whose frequency is the sum of the frequencies of x and y (in the example, we create node cd of frequency 1+1=2), make it parent of x and y, and repeat recursively until we have only 1 node left (the root) without any parent. In our example, we proceeded by grouping b and r (parented by br of frequency 4), then we grouped cd and br (parented by cdbr of frequency 6), and finally grouped cdbr and a. At the end, we get the Huffman code $\gamma(C) = 000, \gamma(d) = 001, \gamma(b) = 010, \gamma(A) = 1$.



Note that the most frequent character gets indeed the shortest code. The final bit-cost of the encoding is $|\gamma(abracadabra)| = 23$ bits. It can be proved that no prefix-free code for this string can use less than 23 bits: Huffman is optimal among all prefix-free codes.

Remark 1.2.12. Note that after the first step in Example 1.2.11 (after grouping c and d) the nodes without parents are cd(2), b(2), r(2), and a(5). There are multiple valid ways to proceed: we could group cd and b, or cd and r, or b and r (in the example we chose the latter grouping). The resulting Huffman trees will have a different shape, but all the resulting codes will be optimal (i.e. use 23 bits, in that example). As an exercise, build all the valid Huffman trees for these frequencies.

1.2.3 Zero-order empirical entropy

We will see that Huffman encoding allows us to approach the worst-case entropy of the set of all strings with the same character frequencies of our input string. We show this by introducing a new compressibility measure for strings, which will turn out to be tightly related with worst-case entropy.

Definition 1.2.13. Let $S \in \Sigma^n$ be a string. The zero-order empirical entropy of S is defined as:

$$H_0(S) = \sum_{c \in \Sigma} \frac{n_c}{n} \log_2\left(\frac{n}{n_c}\right)$$

Where $n_c = |\{i : S[i] = c\}|$ is the number of occurrences of character c in S. When S is clear from the context, we will just write H_0 instead of $H_0(S)$.

Shannon's source coding theorem (1948) implies that (as n grows to infinity) no prefix-free code can use less than nH_0 bits to encode a string $S \in \Sigma^n$. On the other hand, it can be shown that Huffman code uses no more than $n(H_0 + 1)$ bits: at most 1 bit per character over the empirical entropy. Other encodings (for example, arithmetic encoding) achieve $nH_0 + O(1)$ bits. In the next sections, we will see encodings achieving $nH_0 + o(n \log \sigma)$ bits which support also fast queries on the string (i.e. compressed data structures).

Example 1.2.14. Observe that on a bitvector of length n with $m \leq n$ bits equal to 1, $H_0 = \frac{m}{n} \log_2\left(\frac{n}{m}\right) + \frac{n-m}{n} \log_2\left(\frac{n}{n-m}\right)$. For example, take

B = 001010001000

Then, n = 12 and m = 3. The zero-order empirical entropy of B is

$$H_0(B) = \frac{3}{12}\log_2\left(\frac{12}{3}\right) + \frac{9}{12}\log_2\left(\frac{12}{9}\right) \approx 0.8$$
 bits

This means that nH_0 (zero-order empirical compression) is approximately 20% smaller than n bits (no compression).

Remark 1.2.15. In the example above, in order to achieve nH_0 we would need to use on average 0.8 bits per bit. Observe, however, that Huffman is useless when encoding bitvectors, because it uses at least one bit per symbol! In the next sections we will see that the trick to achieve this (apparently impossible) goal is to encode blocks of bits, rather than single bits.

It turns out that worst-case entropy and zero-order entropy are tightly connected. Later we will use the following lemma on bitvectors. Try to prove it by yourself as an exercise (full proof in [32, Sec. 2.3.1]), expanding the binomial coefficient and using Stirling's approximation of the logarithm of the factorial $(\log_2(n!) = n \log_2 n - n \log_2 e + O(\log n))$:

Lemma 1.2.16. Let $\mathcal{B}_{n,m}$ be the set of all bitvectors of length n with m bits equal to 1, and let $x \in \mathcal{B}_{n,m}$. Then:

$$\mathcal{H}_{wc}(\mathcal{B}_{n,m}) = \left\lceil \log_2 \binom{n}{m} \right\rceil = nH_0(x) - O(\log n)$$

A similar relation as the one of Lemma 1.2.16 holds between the worst-case entropy of the set of strings with fixed symbol probabilities, and the zero-order empirical entropy of any member of that family of strings (see [32, Sec. 2.3.1]).

1.2.4 High-order empirical entropy

Zero-order empirical entropy exploits knowledge about the character's frequencies to achieve compression. Can we do better? Yes: intuitively, we could apply the same reasoning of zero-order compression to the characters followed by the same context of k characters, for some fixed (small) integer k. For example, consider a book about algorithms. If we pick k = 8 and see string (context) *lgorithm* (of length k = 8), then we are almost sure that the preceding character is a. In other words, a has frequency 100% among the set of characters followed by string *lgorithm*, while all other characters have frequency 0%: the set of characters followed by *lgorithm* is extremely compressible. By repeating the same reasoning to all possible contexts of length k, we get to high-order empirical entropy.

Definition 1.2.17. Let $S \in \Sigma^n$, and choose $k \leq n$. Let $w \in \Sigma^k$. We define S_w as the string formed by all characters preceding occurrences of w in S, from the leftmost to rightmost occurrence, considering the string S as being circular (i.e. S[1] is preceded by S[n]).

Example 1.2.18. Let S = aababbabab and k = 2. Consider context w = ab. S_{ab} is the string formed by all characters that precede occurrences of ab in S: $S_{ab} = abbb$. Similarly, $S_{bb} = a$, $S_{aa} = b$, and $S_{ba} = abaa$ (remember that we consider the string to be circular).

Definition 1.2.19 (k-th order empirical entropy). Let $S \in \Sigma^n$, and choose $k \leq n$. The k-th order empirical entropy of S is:

$$H_k(S) = \sum_{w \in S^k} \frac{|S_w|}{n} H_0(S_w)$$

When clear from context, we simply write H_k instead of $H_k(S)$.

Example 1.2.20. Consider the string of example 1.2.18, of length n = 10. Then $H_0(S_{aa}) = H_0(b) = 0$, $H_0(S_{ab}) = H_0(abbb) = \frac{1}{4}\log_2(4) + \frac{3}{4}\log_2(4/3) \approx 0.8112$, $H_0(S_{ba}) = H_0(abaa) = \frac{3}{4}\log_2(4/3) + \frac{1}{4}\log_2(4) \approx 0.8112$, $H_0(S_{bb}) = H_0(a) = 0$, and we get:

$$H_2(S) = \frac{|S_{aa}|}{n} H_0(S_{aa}) + \frac{|S_{ab}|}{n} H_0(S_{ab}) + \frac{|S_{ba}|}{n} H_0(S_{ba}) + \frac{|S_{bb}|}{n} H_0(S_{bb})$$

$$\approx \frac{1}{10} \cdot 0 + \frac{4}{10} \cdot 0.8112 + \frac{4}{10} \cdot 0.8112 + \frac{1}{10} \cdot 0$$

$$\approx 0.65$$

This means that a compressor achieving second-order entropy would use just 0.65 bits per symbol to encode S. On the other hand, the zero-order entropy of S is $H_0(S) = 1$: no compression at all (note that the alphabet's size is equal to 2, so a naive encoding using 1 bit per symbol achieves this result as well).

Remark 1.2.21. The larger k is, the better compression we get. In fact, it holds:

$$\log_2 \sigma \ge H_0 \ge H_1 \ge H_2 \ge \dots$$

However, we cannot use an arbitrarily large k: an information-theoretic lower bound prevents from using k larger than $\log_{\sigma} n$ (see [20] for more details).

As a concrete example (see [33]), a zero-order compressed XML file is typically 35% smaller than its uncompressed version. Using high-order compression helps a lot: nH_5 is about 90% smaller than the uncompressed file. This means that XML files are very predictable, given short contexts.

1.3 Zero-order compressed bitvectors

The topics of this section are treated more in detail in [32, Sec. 4.1.1].

Observe that Huffman encoding uses an integer number of bits to encode each character of our string: it cannot use, for example, 3.7 bits to encode a particular character! as a result, Huffman is useless on bitvectors: it will always use 1 bit to encode each bit of the bitvector. No compression.

In this section, the goal is to encode a bitvector in $nH_0 + o(n)$ bits while also supporting particular queries on it in constant time:

Definition 1.3.1 (zero-order bitvector data structure). Given a bitvector $B \in \{0,1\}^n$, a zero-order bitvector data structure is a structure using $nH_0 + o(n)$ bits and supporting the following queries in O(1) time (we enumerate positions of B from 1):

- 1. Random access: extract any bit B[i]
- 2. Rank: B.rank_b(i) is the number of bits equal to b in the prefix $B[1, \ldots, i]$.
- 3. Select: $B.select_b(i)$ is the position in B of the *i*-th bit equal to b.

Example 1.3.2. Let *B* = 011100010100110011. Then:

- B[5] = 0
- $B.rank_0(4) = 1$
- $B.rank_0(6) = 3$
- $B.rank_1(8) = 4$
- $B.select_1(4) = 8$
- $B.select_0(3) = 6$

We will show a simplified version of the RRR structure [38] (the name comes from the initials of the authors). A nice self-contained description is also given in this blog [5]. We will only show how to solve random access and rank queries (for select, see the book [32, Sec 4.1.1]).

1.3.1 Random access in n bits

First, we show how to pack a bitvector using exactly n bits (plus a constant number of memory words, which we will ignore for simplicity since they are negligible with respect to the n bits).

While a bit can be stored as an integer, it is not a good idea to allocate n integers to represent B in your favorite programming language: each integer typically uses 32 bits (4 bytes), so the whole array uses 32n bits!

The idea is that, precisely because an integer is formed by 32 bits, we can use it to pack 32 bits of B. To be more general, let us denote with w the size of an integer in our computer. Parameter w is known in the literature as *memory word size*. In standard computers, we have w = 32 (or w = 64 if we use long int). Note that it is reasonable to assume $w \in \Omega(\log n)$ because it should be possible to store any position $i \in [n]$ pointing inside B using one (or a constant number of) integers. A standard assumption in the research field is $w \in \Theta(\log n)$. We will follow this assumption.

The following example shows how we can pack a bitvector, so to use just n bits.

Example 1.3.3. Let B = 011100010100110011. Assume the word size is w = 6. Then, we break B in n/w blocks of w bits:

$$B = 011100 \ 010100 \ 110011$$

We store B as an array B' of integers of w bits each (i.e. treat each block as a binary integer of w bits):

$$B' = 28, 20, 51$$

Et voilà. B' is a standard array of integers (you can create it in your favorite programming language), contains exactly the same information as B, and it uses n bits.

Remark 1.3.4. To be precise, the encoding shown in Example 1.3.6 uses $n + \Theta(w) = n + \Theta(\log n)$ bits because the computer also needs to store the address of B' in memory and its length. Those extra integers however use $\Theta(w) = \Theta(\log n)$ bits so they are negligible with respect to the size n of the bitvector. To simplify our discussion, in the rest of the notes we will ignore this small overhead. Be careful, however, that in general it is not always safe to ignore it! (it will be safe in our data structures).

Remark 1.3.5. In general, w does not divide n so the last block could contain less than w bits. In this case, just pad B with bits '0' until its length is a multiple of w. This adds just O(w) bits of overhead and we will still be able to solve all our queries.

We use notation $(\cdot)_2$ to indicate an integer written in base 2. Otherwise, integers are expressed in base 10. For example, $(011)_2 = 3$.

Let's see how to do random access in constant time, with an example.

Example 1.3.6. Consider again bitvector B of the previous example, divided in blocks:

$$B = 011100 \ 010100 \ 110011$$

Stored as the following integer array:

$$B' = 28, 20, 51$$

Assume we want to extract bit B[10](=1). The idea is that we locate the block containing the 10-th bit: this is the second block, B'[2] = 20. In general, B[i] is inside the block B'[|(i-1)/w|+1].

Now, we know that our bit B[10] is hidden inside the binary representation of B'[2] = 20. In particular, B[10] is the 4-th bit in the binary representation of $B'[2] = 20 = (010100)_2$. In general, B[i] is the bit in position $i' = (i-1) \mod w + 1$ of $B'[\lfloor (i-1)/w \rfloor + 1]$.

To extract the 4-th bit of $B'[2] = 20 = (010100)_2$, we first right-shift this number by w - 4 = 2 bits, i.e. move every bit to the right by 2 positions; the rightmost 2 bits will disappear, and 2 new bits equal to 0 will appear to the left. Our bit (shown underlined here) will end up at the end of the block of bits:

$$20 \gg 2 = (010\underline{1}00)_2 \gg 2 = (00010\underline{1})_2 = 5$$

This operation (right shift) is supported in O(1) time in our computers. In general, to move the bit B[i] at the end of our block $B'[\lfloor (i-1)/w \rfloor + 1]$ we will perform shift $B'[\lfloor (i-1)/w \rfloor + 1] \gg w - ((i-1) \mod w) - 1$.

We have only one operation left to do: set to 0 all bits except the rightmost one. This can be done applying a bitwise AND (symbol &) with mask $1 = (000001)_2$:

5 & 1 = $(00010\underline{1})_2$ & $(000001)_2 = (00000\underline{1})_2 = 1 = B[10]$

Also this operation is supported in O(1) time on any computer.

Remark 1.3.7. In general, with almost the same technique we can extract in O(1) time any block of at most w contiguous bits from B. The extracted block will fit in an integer of w bits. Exercise: show how to do it.

We obtained a *packed bitvector* data structure:

Theorem 1.3.8 (Packed bitvector). Any bitvector $B \in \{0, 1\}$ can be stored with a data structure of n bits supporting the extraction of any block $B[i, \ldots, i + \ell - 1]$ of $\ell \leq w$ contiguous bits in O(1) time.

We will often use the above theorem to represent efficiently packed arrays of integers:

Theorem 1.3.9 (packed integer array). Assume we want to store efficiently an array of n integers of size at most 2^b each (so each integer fits in b bits). Then, Theorem 1.3.8 can be used to store the array in optimal nb bits while supporting random access to any integer in O(1) time.

1.3.2 Encoding a bitvector in $nH_0 + o(n)$ bits

Let $B \in \{0,1\}$ be our bitvector. We choose a block size $b = \lceil (\log_2 n)/2 \rceil = \Theta(\log n)$, and divide B in blocks of b bits each. We call the blocks $B_1, B_2, \ldots, B_{n/b}$ (again, we assume for simplicity that b divides n).

Example 1.3.10. Let

B = 010101001110000011111

The bitvector's length is n = 21 so $b = \lceil (\log_2 n)/2 \rceil = 3$. The division in blocks is the following:

We will encode each block B_i with two integers: C_i (the *class* of the block) and O_i (the *offset* of the block).

The class C_i of block B_i is simply the number of bits equal to 1 in B_i :

Example 1.3.11. Continuing the previous example, the classes are:

Note that each integer C_i is a number between 0 and b, so it requires $\lceil \log_2(b+1) \rceil = \Theta(\log \log n)$ bits to be represented. We store this array of integers using exactly $\lceil \log_2(b+1) \rceil$ bits each, using Theorem 1.3.9, and obtain:

Lemma 1.3.12. Integers $C_1, \ldots, C_{n/b}$ can be stored in $O\left(\frac{n}{b}\log(b+1)\right) = O\left(\frac{n}{\log n}\log\log n\right) = o(n)$ bits, and each C_i can be extracted in O(1) time.

We now show what are the offsets O_i . Consider the lists $B_{b,j}$, for all $0 \le j \le b$, containing all bitvectors (sorted in increasing order) of length b with j bits equal to 1:

Example 1.3.13. In our example, b = 3 so the lists are:

- $B_{3,0} = (000)$
- $B_{3,1} = (001, 010, 100)$
- $B_{3,2} = (011, 101, 110)$
- $B_{3,3} = (111)$

Observe that a pointer inside $B_{b,j}$ requires $\lceil \log_2 {b \choose j} \rceil$ bits. Offset O_i is precisely such pointer (in this case, we count positions starting from 0): formally, O_i is the integer such that $B_i = B_{b,C_i}[O_i]$. In other words, to compute O_i :

- 1. Count the number C_i of 1's in B_i
- 2. Search B_i inside list B_{b,C_i}
- 3. O_i is the position (counting from 0) of B_i inside list B_{b,C_i} .

Example 1.3.14. Continuing the previous example, the offsets are:

O_1	O_2	O_3	O_4	O_5	O_6	O_7
1	1	0	2	0	0	0

Above we observed that O_i requires $\lceil \log_2 {b \choose C_i} \rceil$ bits to be represented; we are going to use exactly this number of bits. Notice that, differently from the classes $C_1, \ldots, C_{n/b}$, we use a variable-length encoding for the offsets $O_1, \ldots, O_{n/b}$.

Example 1.3.15. Continuing the previous example, this is our variable-length encoding of the offsets:

Why? Because a pointer inside $B_{3,0}$ and $B_{3,3}$ (both of length 1) requires just 1 bit: this is the case of offsets O_5 and O_7 . A pointer inside $B_{3,1}$ and $B_{3,2}$ (both of length 3) requires 2 bits. This is the case of all other offsets O_1, O_2, O_3, O_4, O_6 .

We are going to simply concatenate the binary encodings of $O_1, \ldots, O_{n/b}$, without any separator, using Theorem 1.3.8. Importantly, notice that this encoding is not prefix-free; however, given $C_1, \ldots, C_{n/b}$ we can deduce the bit-length of the encoding of each O_i , so the joint encoding of $C_1, \ldots, C_{n/b}$ and $O_1, \ldots, O_{n/b}$ is invertible (i.e. it allows us to reconstruct any C_i and any O_i).

How much space does our encoding of the offsets use? interestingly, zero-order compressed space:

Lemma 1.3.16. Our variable-length encoding of $O_1, \ldots, O_{n/b}$ uses $nH_0 + o(n)$ bits.

Proof. O_i is stored using $\lceil \log_2 {b \choose C_i} \rceil$ bits. Summing over all offsets, we obtain:

$$\sum_{i=1}^{n/b} \lceil \log_2 {b \choose C_i} \rceil \leq \sum_{i=1}^{n/b} \left(\log_2 {b \choose C_i} + 1 \right)$$
$$= \left(\sum_{i=1}^{n/b} \log_2 {b \choose C_i} \right) + n/b$$
$$= \left(\log_2 \prod_{i=1}^{n/b} {b \choose C_i} \right) + n/b$$

We use the fact that $\binom{x}{y} \cdot \binom{z}{k} \leq \binom{x+z}{y+k}$: the number $\binom{x+z}{y+k}$ of possible ways to choose y + k elements from x + z slots include all combinations of choosing y elements from x slots and k elements from z slots. Then, $\binom{b}{C_1} \cdot \binom{b}{C_2} \cdots \binom{b}{C_{n/b}} \leq \binom{b+b+\dots+b}{C_1+C_2+\dots+C_{n/b}} = \binom{n}{m}$, where m is the number of bits equal to '1' in B. Recalling from Lemma 1.2.16 that $\log_2 \binom{n}{m} \leq nH_0$, we finally obtain that the number of bits is

$$nH_0 + n/b = nH_0 + O(n/\log n) = nH_0 + o(n)$$

Notice that, given C_i and O_i , we can reconstruct B_i since we know how to build lists $B_{b,j}$ (we do not need to store them together with the encoding). To sum up:

Lemma 1.3.17. Our encoding of $C_1, \ldots, C_{n/b}$ and $O_1, \ldots, O_{n/b}$ uses $nH_0 + o(n)$ bits of space and allows reconstructing the original bitvector B.

1.3.3 Random access and rank in $nH_0 + o(n)$ bits

To extract any bit B[i], we need to:

- 1. Identify which block B_j contains position *i*. Like in Example 1.3.6, the block number is $j = \lfloor (i-1)/b \rfloor + 1$,
- 2. Extract C_j and O_j ,
- 3. Decompress the block: from (C_j, O_j) , obtain the bitvector B_j of length b (packed in a memory word: note that $b \leq w$), and
- 4. Like in Example 1.3.6, extract bit in position $i' = (i 1) \mod w + 1$ of B_j .

Steps 1 and 4 can be performed in O(1) time, as seen in Example 1.3.6. In step 2, we already know how to extract C_j in constant time: recall that each class C_i is stored using $\lceil \log_2(b+1) \rceil$ bits, so we can use Theorem 1.3.9. We cannot use the same technique for the offsets, because they are encoded using a variable-length encoding. Let's see how to extract also any O_j in constant time.

Extracting offsets

In Example 1.3.15, our offsets are stored as the following bitvector: 011000100000 (no separators!). The idea is to store extra information telling us the position where each offset starts in this bitvector. Ideally, we would like to store the position of every offset, like this:

However, this solution uses too much space: we are storing n/b positions, and each uses $\log_2 n$ bits. In total, $(n/b) \log_2 n = \Theta(n)$ bits (we want to use only extra o(n) bits). The solution is to use a two-levels scheme:

- 1. We group the blocks into macroblocks of *b* blocks each,
- 2. we remember the *absolute* starting position of every macroblock in the encoded offsets, and
- 3. we remember the *relative* starting position of each block inside its macroblock.

Example 1.3.18. Continuing our example, we store the following extra information:

	O_1	O_2	O_3	O_4	O_5	O_6	O_7
encoded offsets	01	10	00	10	0	00	0
starting position of macroblock	1			7			12
relative starting position of offset inside macroblock	1	3	5	1	3	4	1

This information is clearly sufficient to reconstruct the initial position of any offset. Take for example O_6 : using the stored information, we know that O_6 starts in relative position 4 inside its macroblock (the second), which starts in absolute position 7. The absolute starting position of O_6 is then 7+4-1=10.

The total number of bits in the encoded offsets is $nH_0 + o(n) = O(n)$, so absolute macroblock positions use $O(\log_2 n)$ bits each. We store them using Theorem 1.3.9. Each of those positions uses many bits, but they are few: there are in total n/b^2 macroblocks, so these integers use in total $(n/b^2) \cdot O(\log_2 n) = O(n/\log n) = o(n)$ bits.

Relative block positions inside macroblocks, on the other hand, are more numerous: n/b. However, these relative positions are small numbers: recall that each offset is encoded using $\lceil \log_2 {b \choose C_i} \rceil \leq \log_2 2^b = b$ bits. This means that the *b* offsets inside each macroblock are encoded using at most b^2 bits, so each relative position inside a macroblock will use at most $\lceil \log_2 b^2 \rceil$ bits. We encode the n/b relative positions using $\lceil \log_2 b^2 \rceil$ bits each with Theorem 1.3.9. In total, these integers use $(n/b)\lceil \log_2 b^2 \rceil \in O((n/b)\log b) = O\left(\frac{n\log\log n}{\log n}\right) = o(n)$ bits.

This gives us:

Lemma 1.3.19. Our encoding of $C_1, \ldots, C_{n/b}$ and $O_1, \ldots, O_{n/b}$, in addition to absolute macroblock positions and relative block positions, uses $nH_0 + o(n)$ bits of space and allows retrieving any class C_j and any offset O_j in O(1) time.

Decoding the block given its class and offset

The last problem to solve is how to locally decompress a block: given C_j and O_j , retrieve B_j packed in a memory word. Our solution is simply to pre-compute all combinations of class and offset. We store a two-dimensional table

$$T[C_j][O_j] = B_j$$

How much space does the table use? the total number of classes is $b + 1 = O(\log n)$. The total number of offsets for each class is $\binom{b}{C_i} \leq 2^b = 2^{\lceil (\log_2 n)/2 \rceil} = O(\sqrt{n})$. For each class-offset combination, we store a bitvector B_j of $b = O(\log n)$ bits. In total: $O(\sqrt{n}\log^2 n) = o(n)$ bits.

Example 1.3.20. Table T is just a way to encode our lists $B_{b,j}$:

- $B_{3,0} = (000)$
- $B_{3,1} = (001, 010, 100)$
- $B_{3,2} = (011, 101, 110)$
- $B_{3,3} = (111)$

The table is shown in Figure 1.3.

Putting everything together:

Lemma 1.3.21. Our encoding of $C_1, \ldots, C_{n/b}$ and $O_1, \ldots, O_{n/b}$, in addition to absolute macroblock positions, relative block positions, and table T, uses $nH_0 + o(n)$ bits of space and allows retrieving any bit B[i] in O(1) time.

	0	1	2
0	000	-	-
1	001	010	100
2	011	101	110
3	111	-	-

Figure 1.3: Table T of Example 1.3.20. Classes correspond to rows and offsets to columns.

Rank

The idea for supporting $B.rank_1()$ is almost the same as for random access. Instead of absolute and relative positions in the encoded offsets, we store the rank (number of bits equal to 1) before each macroblock (excluding the first macroblock position) and before each block inside its macroblock (excluding the first block position). The solution for $B.rank_0()$ is the same.

In addition, we store a three-dimensional table R pre-computing the answer to any rank query on any possible bitvector of length b, specified as a class and offset:

$$R[C_j][O_j][i] = B_j.rank_1(i)$$

Example 1.3.22. Continuing our example, We store the following extra information to support $B.rank_1()$:

	B_1	B_2	B_3	B_4	B_5	B_6	B_7
blocks	010	101	001	110	000	$0\underline{1}1$	111
absolute rank before macroblock	0			4			8
relative rank inside macroblock	0	1	3	0	2	2	0

Let's see how to solve $B.rank_1(17)$ (position 17 is underlined). The rank before the macroblock containing position 17 is 4. Position 17 is inside block B_6 , and the relative rank before B_6 in its macroblock is 2. Finally, position 17 is the second inside $B_6 = 011$. We extract $C_6 = 2$ and $O_6 = 0$, and use table R to get the rank inside B_6 : R[2][0][2] = 1. Finally, we add up the three partial ranks: $B.rank_1(17) = 4 + 2 + 1 = 7$.

Table R uses in total at most $(b+1) \cdot 2^b \cdot b \cdot \lceil \log_2(b+1) \rceil = O(\sqrt{n} \log^2 n \log \log n) = o(n)$ bits (number of classes × number of offsets × number of positions inside a bitvector B_j of length $b \times$ number of bits to express the result of a rank query on B_j).

To solve $B.rank_0()$, simply observe that $B.rank_0(i) = i - B.rank_1(i)$.

The solution for query *select* uses similar ideas, except that we build blocks of variable length containing a fixed number of bits equal to '1'. See [32] for the details. We finally obtained the main result of the section:

Theorem 1.3.23. Any bitvector $B \in \{0, 1\}$ can be stored in a data structure of $nH_0 + o(n) \le n + o(n)$ bits supporting random access, rank, and select queries in O(1) time.

1.4 Sets of integers - the Elias-Fano data structure

The topics of this section are treated more in detail in [32, Sec. 4.4].

Consider the problem of encoding a set of integers $S \subseteq \{0, \ldots, n-1\}$ of cardinality |S| = m. As seen in Section 1.2.1, $m \log(n/m) + O(m)$ bits are necessary to encode S. In this section, we show

that $m \log(n/m) + \Theta(m)$ bits are sufficient by showing a data structure of this size supporting several queries on S.

In Section 1.2.1 we observed that sets of cardinality m over universe $\{0, \ldots, n-1\}$ and bitvectors of length n with m bis equal to '1' are essentially the same objects. In fact (note: in this section the smallest integer in our sets is 0):

Example 1.4.1. Consider the set $S = \{3, 7, 8\} \subseteq [9]$. The following bitvector of length 9 with 3 bits equal to '1' is an encoding of this set: 0001000110. The other way round is also true: any bitvector of length n with m bis equal to '1' can be represented as a set of cardinality m on universe $\{0, \ldots, n-1\}$.

Then, this means that the data structure of the previous section, of size $nH_0 + o(n) = m \log(n/m) + O(m) + o(n)$ can be used to store also any set of cardinality m on universe $\{0, \ldots, n-1\}$. Notice that this space is almost optimal, except for the term o(n). If $m \approx n$, then this term is indeed small and can be ignored. On the other hand, if $m \ll n$ then this term is too large! Recall that in our data structure this extra term is $O(n \log \log n / \log n)$. This can be much larger than m if the set is very sparse.

Example 1.4.2. Consider the problem of storing m = 1000 IPv4 addresses. Each such address is an integer of 32 bits, i.e. $n = 2^{32}$. A naive solution using 32 bits per address would use $32 \cdot 1000 = 32000$ bits ≈ 4 KiB. The information-theoretic lower bound, on the other hand, is approximately $m \log(n/m) \approx 3$ KiB. The solution of the previous section, on the other hand, uses $m \log(n/m) + O(n \log \log n / \log n) + O(m) \ge m \log(n/m) + n \log \log n / \log n \approx 6.7 \cdot 10^8$ bits ≈ 80 MiB! The term $O(n \log \log n / \log n) = o(n)$ is negligible only when $m \approx n$ (not in this case).

We now introduce a data structure removing this extra o(n) term. In the literature, the data structure is known with the name *Elias-Fano* (EF), from the name of the researchers that first described these ideas. We present the EF data structure via an example. For simplicity we assume that n and m are powers of two (but with more care the structure can be described for arbitrary n, m).

Example 1.4.3. We are going to build the Elias-Fano data structure on set $\{0, 5, 8, 12, 14, 17, 20, 31\} \subseteq \{0, \ldots, 31\}$. The universe's size is n = 32, and the set's cardinality is m = 8. We will first write the (sorted) integers in binary, using $\log n = 5$ bits each:

$x\in S$	$(x)_2$
0	00000
5	00101
8	01000
12	01100
14	01110
17	10001
20	10100
31	11111

The next step is to break each integer into a prefix of $\log m = 3$ bits, and a suffix of $\log n - \log m = 3$

$x\in S$	prefix of $(x)_2$	$EF_1 = \text{suffix of}(x)_2$
0	000	00
5	001	01
8	010	00
12	011	00
14	011	10
17	100	01
20	101	00
31	111	11

 $\log(n/m) = 2$ bits. The suffixes form the first component EF_1 of the EF data structure:

Note that the suffixes use in total $m \log(n/m)$ bits. We store $EF_1 = (00, 01, 00, 00, 10, 01, 00, 11)$ with the packed array data structure of Theorem 1.3.9. As far as the prefixes are concerned, observe that they form a list of m nondecreasing integers of log m bits each. We will store the differences between consecutive integers in the list, in unary encoding: difference $\delta_i = p_i - p_{i-1}$, where p_i is the *i*-th prefix, is encoded as $0^{\delta_i}1$ (i.e. δ_i occurrences of bit '0' followed by one bit '1'). For example, the difference δ_8 between the two adjacent prefixes $p_7 = 101$ and $p_8 = 111$ is $(111 - 101)_2 = 2$; we encode this difference as $\delta_8 = 0^2 1 = 001$. The first difference is defined as $\delta_1 = p_1$. The concatenated bits of this encoding of $\delta_1, \ldots, \delta_m$ is the second part EF_2 of the EF data structure:

$x\in S$	prefix of $(x)_2$	$EF_2 = \text{difference } \delta_i \text{ in unary}$	$EF_1 = \text{suffix of}(x)_2$
0	000	1	00
5	001	01	01
8	010	01	00
12	011	01	00
14	011	1	10
17	100	01	01
20	101	01	00
31	111	001	11

We build the data structure of Theorem 1.3.23 on bitvector $EF_2 = 101010110101001$. The Elias-Fano data structure is the pair $EF = (EF_1, EF_2)$.

Observe that the bitvector EF_2 , storing differences in unary, has m bits equal to '1'. Also the number of '0' is at most m, because the total number of '0' is equal to the difference between the largest integer (in the example, $(111)_2$) and $(000)_2$; this difference is at most m-1 since the integers' prefixes are formed by log m bits each. As a result, EF_2 has at most 2m bits. We conclude that the Elias-Fano data structure $EF = (EF_1, EF_2)$ uses in total $m \log(n/m) + \Theta(m)$ bits.

We now show how to access any integer efficiently:

Example 1.4.4. Consider the previous example. Suppose we want to extract the 5-th integer $14 = (01110)_2$. The suffix $(10)_2$ of this number is explicitly stored in the packed array EF_1 , so we can extract it in constant time. To extract the prefix 011 of the number, observe that $(011)_2 = 3$ is equal to the number of '0's before the 5-th '1' in EF_2 . In general, the prefix of the *i*-th integer is equal

to $EF_2.rank_0(EF_2.select_1(i))$. Why? because the '0's in EF_2 store the differences between adjacent prefixes, so by adding up those differences we retrieve the prefixes.

Once obtained the prefix p and suffix s of an integer, we combine them in constant time to get the original integer: $(p \ll k) + s$, where $k = \log(n/m)$ is the length of the suffixes. We obtain:

Theorem 1.4.5. The Elias-Fano data structure represents a sorted list of m integers from universe $\{0, \ldots, n-1\}$ using optimal $m \log(n/m) + \Theta(m)$ bits of space, and allows retrieving the *i*-th integer (random access) in O(1) time.

The Elias-Fano structure actually supports other interesting queries such as membership of integers in the set (i.e. testing $x \in S$), and finding predecessors (i.e. finding the largest $x \in S$ such that x < y, where y is the query) and successors, all in *logarithmic* time. Notice that these query times are larger than the O(1)-query times of the structure of Section 1.3. This is the price we have to pay to remove the $O(n \log \log n / \log n)$ term from the space of our data structure! We do not describe these queries since we will not need them in these notes. Exercise: try to show how to support these queries using $EF = (EF_1, EF_2)$.

1.5 The compressed suffix array (CSA)

The topics of this section are treated more in detail in [32, Sec. 11.1].

We are finally ready to show how to compress the suffix array (SA) of Section 1.1.3 in $nH_0 + \Theta(n)$ bits of space.

We are going to introduce the Compressed Suffix Array (CSA) via a running example. Consider Figure 1.4, showing the suffix array of string S = BANANA.

i	=	1	2	3	4	5	6	7
SA[i]	=	7	6	4	2	1	5	3
sorted suffixes	:	\$	Α	Α	Α	В	Ν	Ν
			\$	Ν	Ν	Α	А	А
				Α	Α	Ν	\$	Ν
				\$	Ν	Α		А
					Α	Ν		\$
					\$	Α		
						\$		

Figure 1.4: The suffix array and sorted suffixes of S = BANANA.

Recall that we can find the suffix array range of all suffixes prefixed by a given pattern using binary search. For example, the range of pattern AN is SA[3,4]. At each step of binary search, we find ourselves on a particular position SA[i] of the suffix array and we jump on the string S in position SA[i] to extract the suffix S[SA[i], SA[i] + 1, ...], to be compared with the pattern. The first observation is that, in order to run binary search, we really only need to be able to extract the *i*-th suffix in alphabetic order. If we can do that, we don't need the suffix array! Let's therefore thrash the suffix array. We also keep only the first character of each sorted suffix. See Figure 1.5: for clarity we show the whole suffixes, but we actually store only the characters in black (those in gray are shown just for clarity). We are going to call F the string storing the first character of each suffix (in alphabetic order).

i	=	1	2	3	4	5	6	7
F	=	\$	А	Α	Α	В	Ν	Ν
			\$	Ν	Ν	А	А	А
				А	А	Ν	\$	Ν
				\$	Ν	А		А
					А	Ν		\$
					\$	А		
						\$		

Figure 1.5: The sorted suffixes of S = BANANA. Let's store just the first character (in black) of each suffix, in a string F = \$AAABNN.

We know that the first character of the *i*-th suffix is F[i]. How about the second, third, fourth character? Suppose i = 3, so the *i*-th suffix is ANA. The second character of ANA is equal to the first character of NA, i.e. suffix ANA without the first letter. The third character of ANA is equal to the first character of A, i.e. suffix NA without the first letter. This observation suggests to link suffixes: we create an array ψ and define $\psi[i]$ to be the position j such that, if we remove the first character from the *i*-th suffix, we obtain the *j*-th suffix. In the example above, ANA is the 3rd suffix and NA is the 6th suffix, so $\psi[3] = 6$. See Figure 1.6.

i	=	1	2	3	4	5	6	7
SA[i]	=	7	6	4	2	1	5	3
$\psi[i]$	=	-	1	6	7	4	2	3
F	=	\$	Α	Α	Α	В	Ν	Ν
			\$	Ν	Ν	А	А	А
				А	А	Ν	\$	Ν
				\$	Ν	А		А
					А	Ν		\$
					\$	А		
						\$		

Figure 1.6: The sorted suffixes of S = BANANA. Let's store just the first character (in black) of each suffix, in a string F = \$AAABNN.

In Figure 1.6 we showed again the suffix array SA to make it clear that array ψ is just a transformation of SA. If we denote by SA^{-1} the *inverse suffix array*, i.e. the array such that $SA^{-1}[SA[i]] = i$, then we have that:

Definition 1.5.1. For all $2 \le i \le n$:

$$\psi[i] = SA^{-1}[SA[i] + 1]$$

Example 1.5.2. Let's see why the formula of Definition 1.5.1 is true. Given a position i in the suffix array, the formula tells us to first extract the suffix array entry SA[i], and add 1: j = SA[i] + 1. This

is equivalent to moving one position forward in the text or, equivalently, to remove the first character from suffix S[SA[i], SA[i] + 1, ...], obtaining suffix S[SA[i] + 1, SA[i] + 2, ...]. Finally, $SA^{-1}[j]$ is defined to be the position z in SA such that SA[z] = j.

For example, let's see how to compute $\psi[3]$ with the formula. We extract SA[3] = 4, and add 1: SA[3] + 1 = 5. Finally, $SA^{-1}[SA[3] + 1] = SA^{-1}[5]$ is the position in SA containing number 5: this position is SA[6] = 5, so we obtain $\psi[3] = 6$.

Arrays ψ and F are all we need to perform binary search. To see this, observe that they can be used to extract the *i*-th suffix in lexicographic order.

Example 1.5.3. Let's see how to extract the 4-th suffix in lexicographic order (ANANA\$). By definition, F[4] = A is the first character of this suffix. We then jump to position $\psi[4] = 7$. By definition of ψ , the 7-th suffix (NANA\$) is obtained from the 4-th suffix by removing the first letter. But then, $F[\psi[4]] = F[7] = N$ is the second letter of ANANA\$. This process allows us to extract the whole suffix ANANA\$:

$$F[4] = A$$

$$\psi[4] = 7; \quad F[7] = N$$

$$\psi[7] = 3; \quad F[3] = A$$

$$\psi[3] = 6; \quad F[6] = N$$

$$\psi[6] = 2; \quad F[2] = A$$

$$\psi[2] = 1; \quad F[1] = \$$$

In general, we can state:

Lemma 1.5.4. The k-th letter $(k \ge 1)$ of the j-th suffix (in lexicographic order) is

 $F[\psi^{k-1}[j]]$

where notation ψ^k is defined recursively as follows:

$$\begin{split} \psi^0[j] &= j & \text{and} \\ \psi^k[j] &= \psi[\psi^{k-1}[j]] & \text{for } k > 0 \end{split}$$

Remember, from Section 1.1.3, that all we needed to run binary search on the suffix array was the ability to extract any suffix in lexicographic order. It follows that, if we have constant-time random access on F and ψ , then we can solve query *count* in the same time as in section 1.1.3: $O(m \log n)$. We now show how to compress arrays F and ψ while guaranteeing constant-time random access to them.

1.5.1 Compressing F and ψ and counting patterns

String F contains all characters of S, in alphabetic order. This string is therefore easy to compress. The idea is to store a bitvector FO (first occurrence) marking with a bit '1' the first occurrence of each character in F, and build our constant-time rank data structure of Section 1.3 on FO. Then, we store in array Σ all alphabet characters in alphabetic order (without duplicates), stored using w bits each (or less; for example, on ASCII alphabet, 7 bits per character suffice). Note: array Σ contains all the alphabet's characters, so we use for it the same symbol Σ used to denote the alphabet. Finally, we observe that $F[i] = \Sigma[FO.rank_1(i)]$. See Figure 1.7 for an example.

We obtain:

Lemma 1.5.5. FO and Σ use at most $n + o(n) + \sigma \cdot w = O(n + \sigma \log n)$ bits of space and allow extracting any F[i] in constant time.

i	=	1	2	3	4	5	6	7
F	=	\$	А	А	А	В	Ν	Ν
\mathbf{FO}	=	1	1	0	0	1	1	0

Figure 1.7: Suppose we want to extract F[4] = A. Then, we compute $FO.rank_1(4) = 2$ and access $FO[FO.rank_1(4)] = FO[2] = A$. Similarly, to access F[5] = B we compute $FO.rank_1(5) = 3$ and access $FO[FO.rank_1(5)] = FO[3] = B$.

Remark 1.5.6. Note that ASCII and UNICODE alphabets are constant-sized (their size does not depend on the text length n), so in those cases $\sigma = O(1)$ and the space in the above lemma simplifies to O(n).

To compress ψ , we observe that it is *piecewise increasing*. For $c \in \Sigma \setminus \{\$\}$, denote with ψ_c the sub-array corresponding to positions $\psi[i]$ such that F[i] = c.

Example 1.5.7. Continuing our example, we have:

$$\psi_A = 1, 6, 7$$

$$\psi_B = 4$$

$$\psi_N = 2, 3$$

Observe that each of these three arrays is increasing.

To see why each ψ_c is increasing, consider any two suffixes starting with the same letter, for example the 3-rd (ANA\$) and 4-th (ANANA\$). We want to show that $\psi[3] < \psi[4]$. Since ANA\$ < ANANA\$ and they start with the same letter, the order is preserved if we remove the first letter: ANA\$ < ANANA\$. By definition of ψ , suffixes NA\$ and NANA\$ are the $\psi[3]$ -th and $\psi[4]$ -th in lexicographic order. But then, NA\$ < NANA\$ is equivalent to $\psi[3] < \psi[4]$.

We are going to encode with an Elias-Fano data structure (Section 1.4) each ψ_c . Amazingly, in this way we achieve zero-order compression:

Lemma 1.5.8. The Elias-Fano data structures $EF(\psi_c)$ (for $c \in \Sigma$) use in total $nH_0 + \Theta(n)$ bits of space and allow retrieving any $\psi_c[i]$ in O(1) time.

Proof. Let n_c be the number of characters equal to c in S. In our running example, $n_A = 3$, $n_B = 1$, and $n_N = 2$. ψ_c contains n_c integers of size at most n each. Using Theorem 1.4.5, we obtain:

$$\sum_{c \in \Sigma} \text{bitsize}(EF(\psi_c)) \leq \sum_{c \in \Sigma} \left(n_c \log(n/n_c) + \Theta(n_c) \right)$$

=
$$\sum_{c \in \Sigma} \left(n_c \log(n/n_c) \right) + \Theta(n)$$

=
$$n \sum_{c \in \Sigma} \left((n_c/n) \log(n/n_c) \right) + \Theta(n)$$

=
$$nH_0 + \Theta(n)$$

The last thing to do is to show how to access $\psi[i]$ given arrays ψ_c . We are going to use again bitvector FO. Similarly to what we did to simulate string F, it is not hard to see that:

Lemma 1.5.9. Let $j = FO.select_1(FO.rank_1(i))$ and c = F[i]. Then:

$$\psi[i] = \psi_c[i-j+1]$$

Remark 1.5.10. $j = FO.select_1(FO.rank_1(i))$ is the position of the bit '1' immediately preceding (or equal to) position i.

Example 1.5.11. Suppose we want to extract $\psi[4]$. Then, F[4] = A (we know how to retrieve F[4] using FO and Σ), and $j = FO.select_1(FO.rank_1(4)) = FO.select_1(2) = 2$. We obtain $\psi[4] = \psi_A[4-2+1] = \psi_A[3] = 7$.

Putting everything together:

Lemma 1.5.12. The Compressed Suffix Array uses $nH_0 + \Theta(n) + \Theta(\sigma \log n)$ bits of space and supports count queries in $O(m \log n)$ time.

Remark 1.5.13. Again, ASCII and UNICODE alphabets are constant-sized (their size does not depend on the text length n), so in those cases $\sigma = O(1)$ and the CSA uses $nH_0 + \Theta(n)$ bits of space.

1.5.2 Locating patterns and extracting substrings

We are left to show how to locate all *occ* occurrences of a pattern P in the indexed string S, i.e. how to retrieve $SA[l], SA[l+1], \ldots, SA[r]$ where [l, r] is the suffix array range of all suffixes prefixed by Pand *occ* = l - r + 1 (for instance, in our running example: if P = "AN" then l = 2 and r = 3; if P = "A" then l = 2 and r = 4). With Lemma 1.5.12 we can find l and r by binary search in $O(m \log n)$ time and $nH_0 + \Theta(n)$ bits of space. We now show how to extract any SA[i] in $O(\log n)$ time without changing asymptotically the space usage.

The idea is that function ψ moves us *forward* in the text by one position. For instance, in our running example: SA[4] = 2, $SA[\psi[4]] = SA[7] = 3$, $SA[\psi[7]] = SA[3] = 4$, etc. Choose $\rho = \lceil \log n \rceil$; parameter ρ is called the *sample rate*. We explicitly store SA[i] either if $SA[i] \mod \rho = 0$, or if SA[i] = n. The sampled values of SA are stored in an array SSA called the *sampled suffix array*. We moreover use a bitvector M to mark with a bit '1' the entries of SA that have been sampled. See Figure 1.8 for a running example.

i	=	1	2	3	4	5	6	7
SA[i]	=	7	6	4	2	1	5	3
M[i]	=	1	1	0	0	0	0	1
SSA[i]	=	7	6	3				
$\psi[i]$	=	-	1	6	7	4	2	3

Figure 1.8: Sampled Suffix array SSA and bitvector M on our running example. We have $\rho = \lceil \log n \rceil = 3$, so we sample SA values 3,6 (divisible by $\rho = 3$) and 7 = n. Elements in gray are not stored.

The idea is that, if M[i] = 1 then SA[i] is sampled and we can retrieve it from SSA with our usual rank trick:

$$SA[i] = SSA[M.rank_1(i)]$$

Otherwise (M[i] = 0), we apply ψ to *i* for *k* times until obtaining a value $j = \psi^k[i]$ such that M[j] = 1. Since we sample every other $\rho = \Theta(\log n)$ entries of SA, we will apply ψ at most $k \in O(\log n)$ times before finding a sampled value. The number $k \ge 0$ of times we apply ψ is therefore the smallest integer such that $M[\psi^k[i]] = 1$. Applying *k* times function ψ means walking by *k* positions forward on string *S* so in general the formula to retrieve any SA[i] is:

 $SA[i] = SSA[M.rank_1(\psi^k[i])] - k$, where $k \ge 0$ is the smallest integer s.t. $M[\psi^k[i]] = 1$

Example 1.5.14. Suppose we want to extract SA[5] = 1. We have M[5] = 0, so we apply $\psi[5] = 4$. Also M[4] = 0, so we apply again $\psi[4] = 7$. Now, M[7] = 1 so we stop (we found a sampled SA value). Note that we applied ψ in total k = 2 times, so our formula gives:

$$SA[5] = SSA[M.rank_1(\psi^2[5])] - 2$$

= SSA[M.rank_1(7)] - 2
= SSA[3] - 2
= 3 - 2
= 1

Array SSA contains $n/\rho + 1 = O(n/\log n)$ integers of $\log n$ bits each, so it uses O(n) bits of space. Array M occupies n + o(n) bits. Each application of function ψ costs O(1) time, and to extract any SA[i] we apply ψ at most $O(\log n)$ times. It follows that we can extract any SA[i] (i.e. solve *locate queries*) in $O(\log n)$ time using in total $nH_0 + \Theta(n)$ bits of space.

Exercise 1.5.15. Show how to support query extract (i, ℓ) : given integers i, ℓ , extract from the compressed index the substring $S[i, \ldots, i + \ell - 1]$. The query's running time must be $O(\log n + \ell)$ and the space must not increase: $nH_0 + \Theta(n)$ bits in total. Hint: sample the array SA^{-1} , similarly to how we sampled SA to support locate.

An index supporting query *extract* of Exercise 1.5.15 is called a *self-index* because it does not need the string S to be stored: the index is sufficient to solve pattern matching *and* extracting any substring of S efficiently.

We finally obtained our first *full-text compressed self-index*:

Theorem 1.5.16. The Compressed Suffix Array (CSA) uses $nH_0 + \Theta(n) + \Theta(\sigma \log n)$ bits of space and supports:

- count queries in $O(m \log n)$ time,
- locate queries in $O((m + occ) \log n)$ time, and
- extract queries (extract any substring of length ℓ of S) in $O(\log n + \ell)$ time.

Remark 1.5.17. Again, ASCII and UNICODE alphabets are constant-sized (their size does not depend on the text length n), so in those cases $\sigma = O(1)$ and the CSA uses $nH_0 + \Theta(n)$ bits of space.

More advanced techniques [23] work for any alphabet size σ and can reduce the space to $nH_k + o(n \log \sigma)$ bits, for an appropriate entropy order k.

1.6 The FM-index

In this section we present an index of size $nH_k + o(n\log\sigma)$ bits supporting faster queries than the CSA. We need two ingredients:

- Wavelet trees (Section 1.6.1): given a string S on arbitrary alphabet, WT(S) is an elegant data structure supporting *rank*, *select*, *access*, and other queries on S.
- The Burrows-Wheeler transform (Section 1.6.2). BWT(S) is a magic permutation of S with many interesting properties. In particular:
 - 1. local zero-order entropy compression of BWT(S) is equivalent to high-order entropy compression of S, and

2. count queries on S can be reduced to simple operations on BWT(S) (rank and other operations).

The FM-index of S is simply WT(BWT(S)). This data structure (explained in Section 1.6.3) achieves high-order entropy compression and supports *count* queries on S. Adding the same additional structures of Section 1.5.2, we will finally gain also *locate* and *extract* queries.

1.6.1 Wavelet Trees: WT

In this section we generalize the result obtained in Section 1.3 to strings on *general alphabets*. More formally, we want to design a data structure satisfying these bounds:

Definition 1.6.1 (zero-order string data structure). Given a string $S \in \Sigma^n$, a zero-order string data structure is a structure using $nH_0(S) + o(n \log \sigma)$ bits (where $\sigma = |\Sigma|$) and supporting efficiently the following queries:

- 1. Random access: extract any symbol S[i]
- 2. Rank: S.rank_c(i) is the number of characters equal to $c \in \Sigma$ in the prefix $S[1, \ldots, i]$.
- 3. Select: S.select_c(i) is the position in S of the *i*-th character equal to $c \in \Sigma$.

Wavelet trees, introduced by Grossi et al. [23], are an extremely elegant data structure that permits to reduce the above (and many other) queries to rank/select/access queries on bitvectors (a problem that we learned how to solve in Section 1.3).

The wavelet tree depends on a prefix-free encoding $\gamma : \Sigma \to \{0, 1\}^+$ of the alphabet. In a wavelet tree, the string is represented as a binary tree with σ leaves. Each internal node has at most two outgoing edges, labeled '0' and '1'. The concatenated labels of the edges on the path from the root to the leaf corresponding to character c yield $\gamma(c)$. Each internal node of the tree stores a bitvector data structure. We describe the wavelet tree data structure in Example 1.6.2 and Figure 1.9:

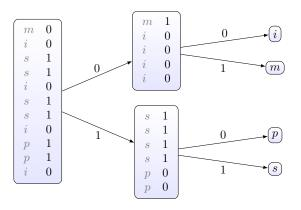


Figure 1.9: Wavelet tree of the string *mississippi*. The *i*-th level stores the *i*-th bit in the encoding of the characters. Since we use a balanced encoding (log σ bits per character), the wavelet tree is balanced and has height log σ . There are σ leaves, each labeled with a character. Characters in gray are shown just for clarity but are not explicitly stored in the data structure.

Example 1.6.2. We show how to build the WT of string S = mississippi. We need any prefix-free binary encoding of the alphabet; here we choose $\gamma(i) = 00$, $\gamma(m) = 01$, $\gamma(p) = 10$, $\gamma(s) = 11$. Figure

1.9 depicts WT(S). The bitvector in the root is formed by the first bit of the binary encodings of the string's characters. The root has two outgoing edges, labeled '0' and '1'. We send to child '0' all string's characters whose encoding starts with a '0', and to child '1' all string's characters whose encoding starts with a '1'. We repeat recursively: in the second level, we extract the second bit of the encoding of every character and use this bit to decide if the character goes to child '0' or '1'. In general, in level i (i = 1 is the root) the bitvectors store the i-th bit in the encodings of the characters.

Remark 1.6.3. We do not store characters (shown in gray in the figure) inside internal nodes. In Example 1.6.2, characters are shown inside internal nodes only for explanatory purposes.

We now show how to solve *access* and *rank* queries on WT(S). We will not need *select* in these notes, so we do not show how to solve it (exercise: do it yourself).

We use the following notation: root is the root node of the WT, N.bitvector is the bitvector associated with the node N, and N.child(b), with $b \in \{0, 1\}$ is the node child of N reached following the edge labeled with bit b from node N. If N is a leaf, N.label is the character stored in the leaf.

Random access To extract S[i] using WT(S), start from the bitvector root.bitvector at the root of the wavelet tree. root.bitvector[i] is the first bit of $\gamma(S[i])$. Note that the bitvector root.child(0).bitvector in child '0' of the root stores the second bit of the encoding of characters in S whose encoding starts with bit '0' (similarly for bitvector root.child(1).bitvector). Let b = root.bitvector[i]. It follows that the second bit of $\gamma(S[i])$ is root.child(b).bitvector[root.bitvector.rank_b(i)]. By recursively repeating this strategy, we finally reach the leaf of WT(S) labeled with character S[i]. Since we descend the tree from the root to a leaf and spend only constant time at each level (one access and one rank), running time is $O(|\gamma(S[i])|)$ (number of bits of the encoding of S[i]). If the tree is balanced, this running time is $O(\log \sigma)$.

Algorithm 1: access $S[i]$	
$ \begin{array}{l} N \leftarrow root; \\ \textbf{while } N \text{ is not leaf } \textbf{do} \\ & B \leftarrow N.bitvector; \\ & b \leftarrow B[i]; \\ & N \leftarrow N.child(b); \\ & i \leftarrow B.rank_b(i); \end{array} $	
return N.label;	

Rank Rank does not differ much from access. Let us start from bitvector root.bitvector at the root of the tree. In order to answer $S.rank_c(i)$ using WT(S), first count how many characters in S start with bit $b = \gamma(c)[1]$ (first bit of $\gamma(c)$) before position $i: i' = root.bitvector.rank_b(i)$. Then, move at position i' of the bitvector root.child(b).bitvector and repeat with the second bit of $\gamma(c)$. By recursively repeating this strategy for all bits of $\gamma(c)$, we reach the leaf of WT(S) labeled with character c. The last rank operation performed at the parent of this leaf yields exactly the value $S.rank_c(i)$. The running time of this procedure is $O(|\gamma(c)|)$. If the tree is balanced, this running time is $O(\log \sigma)$.

Algor	itl	hm	2:	rani	$k_c($	i)
-------	-----	----	----	------	--------	---	---

$$\begin{split} N \leftarrow root; \\ k \leftarrow 1; \\ \textbf{while } N \text{ is not leaf } \textbf{do} \\ & \begin{bmatrix} B \leftarrow N.bitvector; \\ b \leftarrow \gamma(c)[k]; \\ i \leftarrow B.rank_b(i); \\ N \leftarrow N.child(b); \\ k \leftarrow k+1; \\ \textbf{return } i; \end{split}$$

Space We now analyze the space of the WT data structure.

Let n' be the total number of bits in the bitvectors of WT(S). The space used by the wavelet tree is equal to the space used by the data structure chosen for storing those bitvectors, plus $O(\sigma \log n)$ bits for the tree topology and the characters stored in the leaves. If we use a balanced encoding (like in the previous example), then $n' = n \log \sigma$. We are going to build the data structure of Theorem 1.3.23 (supporting rank/select/access) on each bitvector in WT(S). Remember that this data structure uses at most n' + o(n') bits. Since $n' = n \log \sigma$, we immediately obtain that the data structure WT(S) uses at most $n' + o(n') + \Theta(\sigma \log n) \leq n \log \sigma + o(n \log \sigma) + \Theta(\sigma \log n)$ bits.

Remarkably, it is possible to improve this bound: zero-order compression of the bitvectors propagates to zero-order compression of S:

Lemma 1.6.4. Using the structure of Theorem 1.3.23 to store the bitvectors of WT(S), the structure WT(S) uses in total $nH_0(S) + o(n \log \sigma) + \Theta(\sigma \log n)$ bits of space and answers all queries in $O(\log \sigma)$ time.

See [32, Sec 6.2.4] for a proof of Lemma 1.6.4. To sum up, we obtained:

Theorem 1.6.5. Given a string $S \in \Sigma^n$, the balanced wavelet tree WT(S) described in this section uses $nH_0(S) + o(n \log \sigma) + \Theta(\sigma \log n)$ bits of space and supports queries access, rank, and select in $O(\log \sigma)$ time.

Using another encoding

In the previous paragraphs, we used a balanced encoding assigning $\log \sigma$ bits to each character. The techniques we described, however, work with any prefix-free encoding of the alphabet.

Even if in the FM-index of Section 1.6.3 we will use a balanced encoding (so you can safely ignore this paragraph), it is interesting to see what happens when other encodings are used.

The Huffman encoding represents an interesting case: with this encoding, the total number of bits stored in the bitvectors of the wavelet tree is at most $n(H_0 + 1)$. This number is compressed, even if we do not use zero-order compressed bitvectors inside the internal nodes of the tree!

Example 1.6.6. Consider again string S = mississippi. Use the Huffman encoding $\gamma(i) = 01$, $\gamma(m) = 001$, $\gamma(p) = 000$, $\gamma(s) = 1$. Figure 1.10 depicts WT(S) with the shape of this encoding.

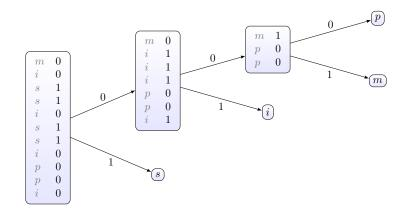


Figure 1.10: Huffman-shaped wavelet tree of the string *mississippi*. The depth of each leaf is inversely proportional to the frequency of its label. This means that if we access S[i] at a uniform position i, on average we traverse $H_0 + 1$ levels of the wavelet tree. On average, this is less than the log σ levels that we always traverse in balanced wavelet trees (but it can be larger than log σ in the worst case).

1.6.2 The Burrows-Wheeler Transform: BWT

In 1994, Michael Burrows and David Wheeler [8] introduced the following string permutation, today known as the *Burrows-Wheeler transform*. In this section we will assume that the string $S \in \Sigma^n$ ends with a special character \$ being alphabetically smaller than all the other characters and not appearing anywhere else in S.

- 1. Sort all circular rotations of S. This yields a matrix: the BWT matrix of S. See Figure 1.11 for an example.
- 2. Concatenate in a new string BWT(S) the last character of each rotation of S, in sorted order.

\mathbf{F}											L	= BWT(S)
\$	m	i	\mathbf{s}	\mathbf{S}	i	\mathbf{s}	\mathbf{S}	i	р	р	i	
i	\$	\mathbf{m}	i	\mathbf{s}	\mathbf{S}	i	\mathbf{S}	\mathbf{s}	i	р	р	
i	p	р	i	\$	\mathbf{m}	i	\mathbf{S}	\mathbf{S}	i	\mathbf{S}	\mathbf{S}	
i	s	\mathbf{s}	i	\mathbf{p}	р	i	\$	\mathbf{m}	i	\mathbf{S}	\mathbf{S}	
i	s	\mathbf{s}	i	\mathbf{s}	\mathbf{S}	i	р	р	i	\$	m	
\mathbf{m}	i	\mathbf{s}	\mathbf{S}	i	\mathbf{S}	\mathbf{S}	i	р	\mathbf{p}	i	\$	
р	i	\$	\mathbf{m}	i	\mathbf{S}	\mathbf{S}	i	\mathbf{S}	\mathbf{S}	i	р	
р	p	i	\$	\mathbf{m}	i	\mathbf{S}	\mathbf{S}	i	\mathbf{S}	\mathbf{S}	i	
\mathbf{S}	i	р	р	i	\$	\mathbf{m}	i	\mathbf{S}	\mathbf{S}	i	\mathbf{S}	
\mathbf{S}	i	\mathbf{s}	\mathbf{S}	i	р	р	i	\$	\mathbf{m}	i	\mathbf{S}	
\mathbf{S}	s	i	\mathbf{p}	р	i	\$	m	i	\mathbf{S}	\mathbf{S}	i	
\mathbf{S}	s	i	\mathbf{S}	\mathbf{s}	i	р	р	i	\$	m	i	

Figure 1.11: BWT matrix of S = mississippi. The rows of the BWT matrix contain all and only the circular rotations of S. The last column L (in green) is BWT(S) = ipssm\$pissii. We have already encountered the first column F =\$iiiimppssss in Section 1.5.

As we will see, the BWT possesses several remarkable properties which boost compression and enable indexing. At the core of most properties, stands the LF property (see Figure 1.12):

Theorem 1.6.7. LF property. The *i*-th occurrence of $c \in \Sigma$ on column L (*i.e.* $L[L.select_c(i)]$) corresponds to the *i*-th occurrence of c on column F (*i.e.* $F[F.select_c(i)]$). In other words, these two characters correspond to the same position in the original string S.

It is not hard to prove the LF-property. The key idea is to think about the *ordering* of equal characters on the two columns. In column F, equal characters (for example, the 'i's) are ordered according to the lexicographic order of the text suffixes that follow them. For example, in Figure 1.11 the second 'i' in column F is followed by ppi\$, which is smaller than the suffix *ssissippi*\$ which follows the fourth 'i' in column F. It is easy to see that the same property holds for equal characters on the L column. For example, in Figure 1.11 the second 'i' in column L is followed by ppi\$, which is smaller than the suffix *ssissippi*\$, which is smaller than the suffix *ssissippi*\$ which follows the fourth 'i'. It follows that occurrences of any $c \in \Sigma$ appear in the same order in the F and L columns.

As shown in Figure 1.12, the LF property yields a function (in fact, a permutation) $LF : [n] \to [n]$. Note that $LF = \psi^{-1}$ (ψ is the function we defined in Section 1.5 to compress the suffix array). In fact, the FM-index we are going to describe in Section 1.6 is just another way to compress the suffix array!

A first important consequence of the LF mapping is that BWT(S) can be inverted. As displayed in Figure 1.13, by repeatedly applying function LF starting from position 1 (note: L[1] always contains the character preceding \$), we reconstruct S backwards. Note that F can be obtained by sorting BWT(S), so all we need to reconstruct S is just BWT(S).




Figure 1.12: Red arrows: LF property (only on character 'i' is shown, but the property holds for any character). Black arrows: function LF induced by the LF property (only LF(12) = 5 and LF(8) = 3 are shown in the figure). Note that LF corresponds to backward navigation of S: SA[LF(i)] = SA[i] - 1. In other words, $LF = \psi^{-1}$ (see Section 1.5). The central part of the matrix is not needed for all the algorithms that we will present, so here we declare it as "Unknown".

L[1]	=	i
L[LF[1]]	=	p
$L[LF^{2}[1]]$	=	p
$L[LF^{3}[1]]$	=	i
$L[LF^4[1]]$	=	s
$L[LF^5[1]]$	=	s
$L[LF^6[1]]$	=	i
$L[LF^7[1]]$	=	s
$L[LF^8[1]]$	=	s
$L[LF^9[1]]$	=	i
$L[LF^{10}[1]]$	=	m

Figure 1.13: Reconstructing S = mississippi (backwards) by iteratively applying the LF mapping.

In the next section we will use two additional properties of BWT(S):

1. In the BWT matrix, the string's suffixes are sorted lexicographically. This suggests that it should be possible to use BWT(S) to solve pattern matching queries (for the same reason we are able to solve this task on the CSA of Section 1.5).

2. The first k columns of the BWT matrix contain all substrings of length k of S, in sorted order. But then, BWT(S) is formed by the characters preceding those contexts: in other words, BWT(S)is the concatenation of strings S_w (see Section 1.2.4). This suggests that local zero-order entropy compression of BWT(S) yields k-order entropy compression of S.

1.6.3 FM-index = WT(BWT)

The FM-index of string S is WT(BWT(S)): a zero-order compressed wavelet tree over the Burrows-Wheeler transform of S. In the next subsection we show that this data structure supports efficient count queries, then we use the same strategy of Section 1.5.2 to support also *locate* and *extract* queries. Finally, we show that actually WT(BWT(S)) automatically achieves high-order entropy-compressed space, without any further intervention (just analysis). This index has been described for the first time by Ferragina and Manzini in the year 2000 [17].

Count queries: the backward search algorithm

We show how to solve query count(P): return the number of occurrences of string $P \in \Sigma^m$ in S (more in general, the query returns the suffix array range SA[l, r] of all suffixes prefixed by P). The reason for this name is that we search the pattern from its last to first character (right-to-left instead of left-to-right as done in suffix trees, suffix arrays, and in the CSA). The algorithm is based on two observations:

- 1. All occurrences of P appear *contiguously* in a range of rows in the BWT matrix, and
- Let SA[l, r] be the range of suffixes prefixed by some string P'. Then, the characters in BWT[l, r] precede the occurrences of P' in S. In other words, String BWT[i] · P' is a substring of S for all l ≤ i ≤ r (unless BWT[i] = \$).

Observations (1) and (2), together with the LF property, imply that we can find the range [l, r] of all suffixes prefixed by P iteratively, in m steps. See Figure 1.14 for an example of one such step. The resulting algorithm is called *backward search*.

Backward search works as follows. We start from the range [1, n] of all suffixes prefixed by the empty string and LF-map all characters equal to P[m] inside BWT[1, n] to column F. The range $[l_m, r_m]$ we obtain is the range of all suffixes prefixed by P[m]. We repeat this process with P[m-1]: we LF-map all characters equal to P[m-1] inside $BWT[l_m, r_m]$ to the F column, obtaining the range $[l_{m-1}, r_{m-1}]$ of all suffixes prefixed by P[m-1, m]. By repeating this process with $P[m-2], P[m-3], \ldots$, we finally obtain the range $[l_1, r_1]$ of all suffixes prefixed by P.

Observe that at step *i* in the above process we do not really need to LF-map *all* the characters equal to P[i] inside $BWT[l_{i+1}, r_{i+1}]$ to column F: we only need to LF-map the *first* and *last* occurrence of P[i] in $BWT[l_{i+1}, r_{i+1}]$. These occurrences can be quickly located with two *rank* queries on the BWT. Let c = P[i]. The first occurrence of *c* in $BWT[l_{i+1}, r_{i+1}]$ is the *L*-th occurrence of *c* in BWT(S), where

$$L = BWT.rank_c(l_{i+1} - 1) + 1$$

Similarly, the last occurrence of c in $BWT[l_{i+1}, r_{i+1}]$ is the R-th occurrence of c in BWT(S), where

$$R = BWT.rank_c(r_{i+1})$$

Note that R < L if and only if there are no occurrences of P[i] in $BWT[l_{i+1}, r_{i+1}]$.

Let $C[c] = F.select_c(1) - 1$ be the array of length σ storing, for each character $\sigma \in \Sigma$, the position preceding the first occurrence of c in F (i.e. F[C[c] + 1] is the first occurrence of c in F). We precompute this array at index construction time and store it along with $WT(BWT(S))^{-1}$. The range of suffixes prefixed by $P[i, \ldots, m]$ is then [C[c] + L, C[c] + R].

¹Technically, C[c] can be computed in $O(\log \sigma)$ time from WT(BWT(S)) using an additional wavelet tree query that we have not introduced in these notes, so array C is not strictly necessary (here we use it because it simplifies the description). Exercise: can you show how to compute C[c] in $O(\log \sigma)$ time using WT(BWT(S))?

i	\mathbf{F}																	L = BWT(S)
C[\$] = 0 $C[a] = 1$	\$	a	a	b	b	b	a	b	a	b	b	b	a	a	b	a	b	a
2	a	\$	a	a	\mathbf{b}	\mathbf{b}	b	a	b	a	\mathbf{b}	\mathbf{b}	\mathbf{b}	\mathbf{a}	\mathbf{a}	\mathbf{b}	\mathbf{a}	b
-						a												
							1	1	1		1		1	1	1			$\qquad \qquad $
~			a	•		$^{\mathrm{a}}_{\mathrm{\$}}$	b	~		~			b			a L		
-						ъ b												
						a												
																		$a \leftarrow BWT.rank_b(9) = 5$ th 'b' in L
10	b	a	\$	a	a	b	b	b	a	b	a	b	b	b	a	a	b	a
11						\mathbf{b}												
3rd 'b' in F $\rightarrow 12$																		
13																		
5th 'b' in $F \rightarrow 14$																		
-						a			•									
						b b												
1.0						b a												
18	υI	υ	D	a	D	a	υ	D	υ	a	a	D	a	D	a	Φ	a	a

The backward search algorithm is formalized in Algorithm 3. We abbreviate WT(BWT(S)) as BWT. The algorithm returns the interval [l, r] of suffixes prefixed by P. The number occ of occurrences of P in S is occ = r - l + 1 (r = l - 1 if and only if P does not occur in S).

Algorithm 3: count(P) (backward search algorithm)

$$\begin{split} n \leftarrow |S|; \\ m \leftarrow |P|; \\ l \leftarrow 1; \\ r \leftarrow n; \\ \textbf{for } i = m \text{ downto } 1 \text{ do} \\ \begin{bmatrix} c \leftarrow P[i]; \\ l \leftarrow C[c] + BWT.rank_c(l-1) + 1; \\ r \leftarrow C[c] + BWT.rank_c(r); \\ \end{bmatrix} \end{split}$$

return [l, r];

Note that each step of backward search requires just two rank queries on WT(BWT(S)). We conclude:

Lemma 1.6.8. WT(BWT(S)) supports count(P) queries in time $O(m \log \sigma)$.

Notice that $O(m \log \sigma)$ is much faster than the time $O(m \log n)$ that we obtained with the compressed suffix array. In particular, if σ is a constant with respect to n (for example, ASCII or UNI-CODE), then this running time is O(m): optimal!

Locate and *extract* queries

The solution for *locate* and *extract* is essentially the same as the one described in Section 1.5.2: we use the same arrays SSA and M. The only two differences are:

1. $LF = \psi^{-1}$, so applying LF makes us move *backwards* in the string by one position. We therefore need to make the following small adjustment. Letting ρ being the sample rate, we sample SA[i] whenever $SA[i] \mod \rho = 0$ or SA[i] = 1, and define

$$SA[i] = SSA[M.rank_1(LF^k(i))] + k$$

where $k \ge 0$ is the smallest integer s.t. $M[LF^k(i)] = 1$.

2. We do not want to pay O(n) bits for SSA and array M: we can only afford an extra term $o(n \log \sigma)$. We use a different sample rate: $\rho = (\log n)^{1+\epsilon}/\log \sigma$, for any desired constant $\epsilon > 0$ (for example, $\rho = (\log n)^{1.0001}/\log \sigma$). We build the zero-order bitvector data structure of Theorem 1.3.23 on M. The bit-size of SSA and M is therefore $nH_0(M) + (n/\rho)\log n$ bits, where $\rho = (\log n)^{1+\epsilon}/\log \sigma$. Exercise: prove that $nH_0(M) + (n/\rho)\log n = o(n\log \sigma)$ bits.

Since $M[LF^k(i)] = 1$ is true for $k \leq \rho$ (because we sample every other ρ text positions) and computing the LF function costs $O(\log \sigma)$ time, extracting any value SA[i] costs $O(\rho \log \sigma) = O((\log n)^{1+\epsilon})$ time. We obtain:

Lemma 1.6.9. Choose any constant $\epsilon > 0$. The structure WT(BWT(S)) uses $nH_0(S) + o(n \log \sigma) + \Theta(\sigma \log n)$ bits of space and supports:

- count(P) queries in time $O(m \log \sigma)$.
- locate(P) queries in time $O(m \log \sigma + occ \cdot (\log n)^{1+\epsilon})$.
- $extract(i, \ell)$ queries in time $O((\log n)^{1+\epsilon} + \ell \log \sigma)$.

Achieving high-order entropy compressed space

Amazingly, we now argue that the index of Lemma 1.6.9 already achieves $nH_k(S) + o(n \log \sigma) + \Theta(\sigma \log n)$ bits of space (for some $k \ge 0$ that we will derive below): we do not need to modify the index to achieve high-order entropy compressed space! See Figure 1.15 for an example with k = 2.

Figure 1.15 shows that, for any $k \ge 0$, we can partition the BWT as follows:

$$BWT(S) = S'_{w_1} \cdots S'_{w_t}$$

where $w_1, \ldots, w_t \in \Sigma^k$ are all the $t \leq \sigma^k$ distinct strings of length k appearing in S (considered as a circular string). Here, each S'_{w_i} is a permutation of the string S_{w_i} encountered in Section 1.2.4. Since S'_{w_i} and S_{w_1} are permutations of each other, and zero-order empirical entropy only depends on the symbols' frequencies, we conclude that

$$|S'_{w_i}| \cdot H_0(S'_{w_i}) = |S_{w_i}| \cdot H_0(S_{w_i})$$

But then, this means (see Definition 1.2.19) that:

Lemma 1.6.10. Zero-order compression of each S'_{w_i} gives us k-th order compression of S:

$$\sum_{i=1}^{t} |S'_{w_i}| \cdot H_0(S'_{w_i}) = nH_k$$

We now need to translate Lemma 1.6.10 into a way to compress the FM-index to k-th order entropy. We sketch two ways: the hard and the easy way.

			I															T	DWT(C)
1	F																	L	= BWT(S)
1	\$	\mathbf{a}	\mathbf{a}	b	b	b	\mathbf{a}	\mathbf{b}	\mathbf{a}	b	b	\mathbf{b}	\mathbf{a}	a	b	a	b	a	$S'_{\$a} = a$
2	a	\$	a	a	b	b	b	a	b	a	b	b	b	a	a	b	a	b	$S_{a\$}^{*a} = b$
3	a	a	b	a	b	a	\$	a	a	b	b	b	a	b	a	b	b	b	$\frac{S'_{a\$} = b}{S'_{aa} = b\$}$
4	a	\mathbf{a}	\mathbf{b}	\mathbf{b}	\mathbf{b}	\mathbf{a}	\mathbf{b}	\mathbf{a}	b	\mathbf{b}	\mathbf{b}	\mathbf{a}	\mathbf{a}	b	\mathbf{a}	b	\mathbf{a}	\$	
5	a	b	a	\$	a	a	b	b	b	a	b	\mathbf{a}	b	b	b	a	\mathbf{a}	b	$S'_{ab} = babba$
6	a	\mathbf{b}	\mathbf{a}	\mathbf{b}	\mathbf{a}	\$	\mathbf{a}	\mathbf{a}	\mathbf{b}	\mathbf{b}	\mathbf{b}	\mathbf{a}	\mathbf{b}	\mathbf{a}		\mathbf{b}		a	
7	a	\mathbf{b}	\mathbf{a}	\mathbf{b}	\mathbf{b}	\mathbf{b}	\mathbf{a}			\mathbf{a}	\mathbf{b}	\mathbf{a}	\$	\mathbf{a}	\mathbf{a}	b	\mathbf{b}	b	
8	a	\mathbf{b}	\mathbf{b}	\mathbf{b}	\mathbf{a}		\mathbf{b}	\mathbf{a}	\mathbf{b}	\mathbf{a}		\mathbf{a}	\mathbf{a}	\mathbf{b}	\mathbf{b}	\mathbf{b}	\mathbf{a}	b	
9	a	b	b	\mathbf{b}	\mathbf{a}	b	\mathbf{a}	\mathbf{b}	\mathbf{b}	b	\mathbf{a}	\mathbf{a}	\mathbf{b}	\mathbf{a}	b	\mathbf{a}	\$	a	
10	b	\mathbf{a}	\$		a	b	b	b	\mathbf{a}	b	\mathbf{a}	b	b	b	\mathbf{a}	a	b	a	$S'_{ba} = ababa$
11	b	\mathbf{a}	\mathbf{a}	\mathbf{b}	\mathbf{a}	\mathbf{b}	\mathbf{a}	\$	\mathbf{a}	\mathbf{a}	\mathbf{b}	b	\mathbf{b}	\mathbf{a}	b	\mathbf{a}	\mathbf{b}	b	
12	b	\mathbf{a}	\mathbf{b}	\mathbf{a}	\$	\mathbf{a}	\mathbf{a}	\mathbf{b}	\mathbf{b}	\mathbf{b}	\mathbf{a}	\mathbf{b}	\mathbf{a}	\mathbf{b}	\mathbf{b}	\mathbf{b}	\mathbf{a}	a	
13	b	\mathbf{a}	\mathbf{b}	\mathbf{a}	\mathbf{b}	\mathbf{b}	\mathbf{b}	\mathbf{a}	\mathbf{a}	\mathbf{b}	\mathbf{a}	\mathbf{b}	\mathbf{a}	\$	\mathbf{a}	\mathbf{a}	\mathbf{b}	b	
14	b	\mathbf{a}	b	\mathbf{b}	\mathbf{b}	\mathbf{a}	\mathbf{a}	\mathbf{b}	\mathbf{a}	\mathbf{b}	\mathbf{a}	\$	\mathbf{a}	\mathbf{a}	b	b	\mathbf{b}	a	
15	b	b	a	\mathbf{a}	b	\mathbf{a}	b	a	\$	\mathbf{a}	\mathbf{a}	b	b	b	\mathbf{a}	b	\mathbf{a}	b	$S_{bb}' = bbaa$
16	b	\mathbf{b}	\mathbf{a}	\mathbf{b}	\mathbf{a}	\mathbf{b}	\mathbf{b}	\mathbf{b}	\mathbf{a}	\mathbf{a}	\mathbf{b}	\mathbf{a}	\mathbf{b}	a	\$	a	\mathbf{a}	b	
17	b	\mathbf{b}	\mathbf{b}	a	a	\mathbf{b}	a	\mathbf{b}	\mathbf{a}	\$	\mathbf{a}	\mathbf{a}	\mathbf{b}	b	\mathbf{b}	a	\mathbf{b}	a	
18	b	\mathbf{b}	\mathbf{b}	\mathbf{a}	\mathbf{b}	\mathbf{a}	\mathbf{b}	\mathbf{b}	\mathbf{b}	\mathbf{a}	\mathbf{a}	\mathbf{b}	\mathbf{a}	\mathbf{b}	\mathbf{a}	\$	\mathbf{a}	a	

Figure 1.15: Partitioning the BWT matrix by contexts of length k = 2 (first two columns). This BWT gets partitioned into 6 strings: $BWT(S) = S'_{\$a} \cdot S'_{a\$} \cdot S'_{aa} \cdot S'_{ab} \cdot S'_{ba} \cdot S'_{bb}$. These strings are permutations of the strings S_w encountered in Section 1.2.4, and have therefore their same zero-order entropy: $H_0(S_w) = H_0(S'_w)$.

Compressing the FM-index to H_k : the hard way. The hard way is to build a separate zero-order wavelet tree (Theorem 1.6.5) on top of each string S'_{w_i} .

Note that we need to being able to answer rank queries on BWT(S), while the wavelet trees $WT(S'_{w_1}), \ldots, WT(S'_{w_t})$ can only answer *local* rank queries inside each string S'_{w_1} . To support rank over the whole $BWT(S) = S'_{w_1} \cdots S'_{w_t}$, we need to associate σ partial ranks to each string S'_{w_i} , recording the number of occurrences of every character $c \in \Sigma$ in the prefix $S'_{w_1} \cdot S'_{w_2} \cdots S'_{w_{i-1}}$ of BWT(S):

$$partial_rank_c[i] = BWT(S).rank_c\left(\sum_{j=1}^{i-1} |S'_{w_j}|\right)$$

The σ arrays $partial_rank_c$ use in total $\sigma \cdot t \cdot \log n = O(\sigma^{k+1} \log n)$ bits.

We moreover need to store the t cumulative lengths $|S'_{w_1} \cdot S'_{w_2} \cdots S'_{w_i}|$, for $i = 1, \ldots, t$ to translate a position in BWT(S) to the position inside the corresponding string S'_{w_i} . This can be done with a bitvector:

$$Z = 10^{|S'_{w_1}| - 1} 10^{|S'_{w_2}| - 1} \cdots 10^{|S'_{w_t}| - 1}$$

storing those lengths in unary. We build the structure of Theorem 1.3.23 on Z. For example, this bitvector in Figure 1.15 would be 1110100010001000. Note that Z has length n and contains $t \leq \sigma^k$ bits '1', so $nH_0(Z) + o(n) = O(t \log(n/t)) + o(n) \leq O(\sigma^k \log n) + o(n)$.

In total, arrays *partial_rank*_c and bitvector Z use at most $\Theta(\sigma^{k+1} \log n) + o(n)$ bits and allow us to answer rank queries on the BWT:

$$BWT(S).rank_c(i) = partial_rank_c[j] + WT(S'_{m_i}).rank_c(i - Z.select_1(j) + 1)$$
 where $j = Z.rank_1(i)$

The term $\Theta(\sigma^{k+1} \log n)$ in the space usage of these extra structures shows us that k cannot be too large. We require that:

$$\sigma^{k+1}\log n = \Theta(\sigma\log n) + o(n)$$

This choice satisfies the above constraint: $k = \lfloor \max\{0, \alpha \log_{\sigma} n - 1\} \rfloor$, for any constant $0 < \alpha < 1$ as large as possible (for example, $\alpha = 0.999$). In other words, k can be at most logarithmic in n.

Example 1.6.11. Suppose we want to compress an ASCII file ($\sigma = 128$) of length $n = 10^9$. We choose $\alpha = 0.999$. Then, $\lfloor \alpha \log_{\sigma} n - 1 \rfloor = \lfloor 0.999 \log_{128}(10^9) - 1 \rfloor = 3$. This means that the FM-index can achieve $nH_3 + o(n \log \sigma)$ bits of space on this file.

Compressing the FM-index to H_k : the easy way. The easy way is ... to do nothing. WT(BWT(S)) already achieves high-order compression:

Lemma 1.6.12. WT(BWT(S)) uses $nH_k + o(n \log \sigma) + O(\sigma^{k+1} \log n)$ bits of space, for any $k \ge 0$.

Proof. We only sketch the proof, see [32] for more details. The idea is that the bitvectors of WT(BWT(S))are compressed *locally*: remember that the zero-order bitvector of Section 1.3 breaks the bitvector into blocks of length $b = \Theta(\log n)$, and compresses to zero-order entropy each block, separately. Then, the blocks of bitvectors forming WT(BWT(S)) and those forming $WT(S'_{w_1}), \ldots, WT(S'_{w_t})$ can only differ at the borders of strings $S'_{w_1}, \ldots, S'_{w_t}$. Each wavelet tree $WT(S'_{w_i})$ is moreover formed by $O(\sigma)$ bitvectors, which introduce $O(\sigma)$ further blocks for each string S'_{w_i} . Since $t \leq \sigma^k$, these observations imply that the number of blocks of bits of size $b \in \Theta(\log n)$ that can differ between the bitvectors of WT(BWT(S)) and $WT(S'_{w_1}), \ldots, WT(S'_{w_t})$ is at most $O(\sigma^{k+1})$, so in the worst case WT(BWT(S))uses $O(\sigma^{k+1} \log n)$ more bits than $bitsize(WT(S'_{w_1}), \ldots, WT(S'_{w_t})) = nH_k + o(n \log \sigma)$.

The above lemma gives us the same constraint $\sigma^{k+1} \log n = \Theta(\sigma \log n) + o(n)$ that we had in the previous paragraph, so we finally conclude:

Theorem 1.6.13. Choose any constants $\epsilon > 0$ (as small as possible) and $\alpha < 1$ (as large as possible). Let $k = \lfloor \max\{0, \alpha \log_{\sigma} n - 1\} \rfloor$. The FM-index described in this section uses $nH_k(S) + o(n \log \sigma) + \Theta(\sigma \log n)$ bits of space and supports:

- count(P) queries in time $O(m \log \sigma)$.
- locate(P) queries in time $O(m \log \sigma + occ \cdot (\log n)^{1+\epsilon})$.
- $extract(i, \ell)$ queries in time $O((\log n)^{1+\epsilon} + \ell \log \sigma)$.

Remark 1.6.14. Again, ASCII and UNICODE alphabets are constant-sized (their size does not depend on the text length n): $\sigma = O(1)$. In those cases, the FM-index uses $nH_k(S) + o(n\log\sigma)$ bits of space, count(P) queries are supported in optimal time O(m), locate(P) queries in time $O(m+occ \cdot (\log n)^{1+\epsilon})$, and $extract(i, \ell)$ queries in time $O((\log n)^{1+\epsilon} + \ell)$

Chapter 2

Probability Theory and Hashing

2.1 Random variables

A random variable (R.V.) X is a variable that takes values from some sample space Ω according to the outcomes of a random phenomenon. Ω is also called the *support* of X. Said otherwise, X takes values in Ω according to some probability distribution. A random variable can be discrete if $|\Omega|$ is countable (examples: coin tosses or integer numbers), or continuous (for example, if it takes any real value in some interval). When considering multiple R.V.s with supports $\Omega_1, \ldots, \Omega_n$, the sample space is the Cartesian product of the individual sample spaces: $\Omega = \Omega_1 \times \cdots \times \Omega_n$. In these notes the support of a R.V. will either be a set of integers or an interval of real numbers.

2.1.1 Distribution function

We indicate with $F(x) = P(X \le x)$ the cumulative distribution function of X: the probability that X takes a value in Ω smaller than or equal to x. P(X = x) = f(x) is the probability mass function (for discrete R.V.s) or the probability density function (for continuous R.V.s). For discrete R.V.s, this is the probability that X takes value x. For continuous R.V.s, it's the function satisfying $F(x) = \int_{-\infty}^{x} f(x) dx$.

Example 2.1.1. Take the example of fair coin tosses. Then, $X \in \{0, 1\}$ (0=tail, 1=head) is a discrete random variable with probability mass function P(X = 0) = P(X = 1) = 0.5.

2.1.2 Events

An event is a subset of the sample space, i.e. a set of assignments for all the R.V.s under consideration. Each event has a probability to happen. For example, $A = \{0 \le X \le 1\}$ is the event indicating that X takes a value between 0 and 1. $P(A \cup B)$ is the probability that either A or B happens. $P(A \cap B)$ is the probability that both A and B happen. Sometimes we will also use the symbols \lor and \land in place of \cup and \cap (with the same meaning). P(A|B) indicates the probability that A happens, provided that B has already happened. In general, we have:

$$P(A \cap B) = P(A) \cdot P(B|A)$$

We say that two events A and B are *independent* if $P(A \cap B) = P(A) \cdot P(B)$ or, equivalently, that P(A|B) = P(A) and P(B|A) = P(B): the probability that both happen simultaneously is the product of the probabilities that they happen individually. Said otherwise, the fact that one of the two events has happened, does not influence the happening of the other event.

Example 2.1.2. Consider throwing two fair coins, and indicate $A = \{first \ coin = head\}$ and $B = \{second \ coin = head\}$. The two events are clearly independent, so

$$P(A \cap B) = P(A) \cdot P(B) = 0.5 \cdot 0.5 = 0.25$$

On the other hand, consider throwing a coin in front of a mirror, and the two events $A = \{coin = head\}$ and $B = \{ coin in the mirror = head \}$. We still have P(A) = P(B) = 0.5 (the events, considered separately, have both probability 0.5 to happen), but the two events are clearly dependent! In fact, $P(B|A) = 1 \neq P(B) = 0.5.$ So: $P(A \cap B) = P(A) \cdot P(B|A) = P(A) \cdot 1 = 0.5.$

We can generalize pairwise-independence to a sequence of R.V.s:

Definition 2.1.3 (k-wise independence). Let $W = \{X_1, \ldots, X_n\}$ be a set of *n* random variables. We say that this set is k-wise independent, for $k \leq n$, iff $P(\bigwedge_{j=1}^{k} X_{i_j} = x_{i_j}) = \prod_{j=1}^{k} P(X_{i_j} = x_{i_j})$ for any subset $\{X_{i_1}, \ldots, X_{i_k}\} \subseteq W$ of k random variables. For k = n, we also say that the random variables are fully independent.

We will often deal with dependent random variables. A useful bound that we will use is the following:

Lemma 2.1.4 (Union bound). For any set of (possibly dependent) events $\{A_1, A_2, \ldots, A_n\}$ we have that:

$$P(\bigcup_{i=1}^{n} A_i) \le \sum_{i=1}^{n} P(A_i)$$

The union bound can sometimes give quite uninformative results since the right hand-side sum can exceed 1. The bound becomes extremely useful, however, when dealing with rare events: in this case, the probability on the right hand-side could be much smaller than 1. This will be indeed the case in some of our applications.

We finally mention the law of total probability:

Lemma 2.1.5 (Law of total probability). If B_i for i = 1, ..., k is a partition of the sample space, then for any event A:

$$P(A) = \sum_{i=1}^{k} P(A \cap B_i) = \sum_{i=1}^{k} P(B_i) P(A|B_i)$$

Expected value and variance 2.1.3

Intuitively, the expected value (or mean) E[X] of a numeric random variable X is the arithmetic mean of a large number of independent realizations of X. Formally, it is defined as $E[X] = \sum_{x \in \Omega} x \cdot f(x)$ for discrete R.V.s and $E[X] = \int_{-\infty}^{+\infty} x \cdot f(x) dx$ for continuous R.V.s. Some useful properties of the expected value that we will use:

Lemma 2.1.6 (Linearity of expectation). Let a_i be constants and X_i be (any) random variables, for i = 1, ..., n. Then $E[\sum_{i=1}^{n} a_i X_i] = \sum_{i=1}^{n} a_i E[X_i]$

Proof. For simplicity we consider the cases of E[X+Y] and E[aX]. The claim follows easily. E[X+Y]is computed using the law of total probability:

$$E[X+Y] = \sum_{i,j} (x_i + y_j) P(X = x_i \land Y = y_j)$$

$$= \sum_{i,j} x_i \cdot P(X = x_i \land Y = y_j) + \sum_{i,j} y_j \cdot P(X = x_i \land Y = y_j)$$

$$= \sum_i x_i \sum_j P(X = x_i \land Y = y_j) + \sum_j y_j \sum_i P(X = x_i \land Y = y_j)$$

$$= \sum_i x_i \cdot P(X = x_i) + \sum_j y_j \cdot P(Y = y_j)$$

$$= E[X] + E[Y]$$

and $E[aX] = \sum_{i} a \cdot x_i \cdot P(X = x_i) = a \sum_{i} x_i \cdot P(X = x_i) = a \cdot E[X].$

Also, the expected value of a constant a is the constant itself: E[a] = a (a constant a can be regarded as a random variable that takes value a with probability 1).

In general $E[X \cdot Y] \neq E[X] \cdot E[Y]$. Equality holds if X and Y are independent, though:

$$E[XY] = \sum_{i,j} x_i y_j P(X = x_i \land Y = y_j)$$

=
$$\sum_{i,j} x_i y_j P(X = x_i) P(Y = y_j)$$

=
$$\left(\sum_i x_i P(X = x_i)\right) \cdot \left(\sum_j y_j P(Y = y_j)\right)$$

=
$$E[X]E[Y]$$

More in general (prove it as an exercise):

Lemma 2.1.7. If X_1, \ldots, X_n are fully independent, then $E[\prod_{i=1}^n X_i] = \prod_{i=1}^n E[X_i]$.

Note that in the above lemma pairwise-independence is not sufficient: we need full independence. The expected value does not behave well with all operations, however. For example, in general $E[1/X] \neq 1/E[X]$.

The expected value of a non-negative R.V. can also be expressed as a function of the cumulative distribution function. We prove the following equality in the continuous case (the discrete case is analogous), which will turn out useful later in these notes.

Lemma 2.1.8. For a non-negative continuous random variable X, it holds:

$$E[X] = \int_0^\infty P(X \ge x) \, dx$$

Proof. First, express $P(X \ge x) = \int_x^\infty f(t) dt$:

$$\int_0^\infty P(X \ge x) \, dx = \int_0^\infty \int_x^\infty f(t) \, dt \, dx$$

In the latter integral, for a particular value of t the value f(t) is included in the summation for *every* value of $x \leq t$. This observation allows us to invert the order of the two integrals as follows:

$$\int_0^\infty \int_x^\infty f(t) \, dt \, dx = \int_0^\infty \int_0^t f(t) \, dx \, dt$$

To conclude, observe that $\int_0^t f(t) dx = f(t) \cdot \int_0^t 1 dx = f(t) \cdot t$, so the latter becomes:

$$\int_0^\infty \int_0^t f(t) \, dx \, dt = \int_0^\infty t \cdot f(t) \, dt = E[X]$$

 \square

The Variance of a R.V. X tells us how much the R.V. deviates from its mean: $Var[X] = E[(X - E[X])^2]$. The following equality will turn out useful:

Lemma 2.1.9. $Var[X] = E[X^2] - E[X]^2$

Proof. From linearity of expectation: $Var[X] = E[(X - E[X])^2] = E[X^2 - 2XE[X] + E[X]^2] = E[X^2] - 2E[X] \cdot E[E[X]] + E[E[X]^2]$. If Y is a R.V., note that E[Y] is a constant (or, a random variable taking one value with probability 1). The expected value of a constant is the constant itself, thus the above is equal to $E[X^2] - E[X]^2$.

If X and Y are independent, then one can verify that Var[X + Y] = Var[X] + Var[Y]. More in general,

Lemma 2.1.10. If X_1, \ldots, X_n are pairwise-independent, then $Var[\sum_{i=1}^n X_i] = \sum_{i=1}^n Var[X_i]$. *Proof.* We have $Var[\sum_{i=1}^n X_i] = E[(\sum_{i=1}^n X_i)^2] - E[\sum_{i=1}^n X_i]^2$. The first term evaluates to

$$E[(\sum_{i=1}^{n} X_i)^2] = \sum_{i=1}^{n} E[X_i^2] + 2\sum_{i \neq j} E[X_i X_j]$$

Recalling that $E[X_i]E[X_j] = E[X_iX_j]$ if X_i and X_j are independent, the second term evaluates to:

$$E[\sum_{i=1}^{n} X_i]^2 = \left(\sum_{i=1}^{n} E[X_i]\right)^2 = \sum_{i=1}^{n} E[X_i]^2 + 2\sum_{i \neq j} E[X_i]E[X_j] = \sum_{i=1}^{n} E[X_i]^2 + 2\sum_{i \neq j} E[X_iX_j]$$

Thus, the difference between the two terms is equal to

$$\sum_{i=1}^{n} E[X_i^2] - \sum_{i=1}^{n} E[X_i]^2 = \sum_{i=1}^{n} \left(E[X_i^2] - E[X_i]^2 \right) = \sum_{i=1}^{n} Var[X_i]$$

Crucially, note that the above proof does not require full independence (just pairwise-independence). This will be important later.

Let X be a R.V. and A be an event. The *conditional expectation* of X conditioned on A is defined as $E[X|A] = \sum_{x} x \cdot P(X = x|A)$. The law of total probability (Lemma 2.1.5) implies (prove it as an exercise):

Lemma 2.1.11 (Law of total expectation). If B_i for i = 1, ..., k are a partition of the sample space, then for any random variable X:

$$E[X] = \sum_{i=1}^{k} P(B_i) E[X|B_i]$$

2.1.4 Bernoullian R.V.s

Bernoullian R.V.s model the event of flipping a (possibly biased) coin:

Definition 2.1.12. A Bernoullian R.V. X takes the value 1 with some probability p (parameter of the Bernoullian), and value 0 with probability 1-p. The notation $X \sim Be(p)$ means that X is Bernoullian with parameter p.

Lemma 2.1.13. If $X \sim Be(p)$, then X has expected value E[X] = p and variance Var[X] = p(1-p).

Proof. Note that $X^2 = X$ since $X \in \{0, 1\}$. $E[X] = 0 \cdot (1-p) + 1 \cdot p = p$. $Var[X] = E[X^2] - E[X]^2 = p - p^2 = p(1-p)$.

Note, as a corollary of the previous lemma, that $Var[X] \leq E[X]$ and $Var[X] \leq 1 - E[X]$ for Bernoullian R.V.s.

2.2 Concentration inequalities

Concentration inequalities provide bounds on how likely it is that a random variable deviates from some value (typically, its expected value). These will be useful in the next sections to calculate the probability of obtaining a good enough approximation with our randomized algorithms.

2.2.1 Markov's inequality

Suppose we know the mean E[X] of a nonnegative R.V. X. Markov's inequality can be used to bound the probability that a random variable takes a value larger than some positive constant. It goes as follows:

Lemma 2.2.1 (Markov's inequality). For any nonnegative R.V. X and any a > 0 we have:

$$P(X \ge a) \le E[X]/a$$

Proof. We prove the inequality for discrete R.V.s (the continuous case is similar). $E[X] = \sum_{x=0}^{\infty} x \cdot P(X = x) \ge \sum_{x=a}^{\infty} x \cdot P(X = x) \ge a \cdot \sum_{x=a}^{\infty} P(X = x) = a \cdot P(X \ge a).$

2.2.2 Chebyshev's inequality

Chebyshev's inequality gives us a stronger bound than Markov's, provided that we know the random variable's variance. This inequality bounds the probability that the R.V. deviates from its mean by some fixed value. Note that we do not require X to be nonnegative.

Lemma 2.2.2 (Chebyshev's inequality). For any k > 0:

$$P(|X - E[X]| \ge k) \le Var[X]/k^2$$

Proof. We simply apply Markov to to the (nonnegative) R.V. $(X - E[X])^2$:

$$P(|X - E[X]| \ge k) = P((X - E[X])^2 \ge k^2) \le E[(X - E[X])^2]/k^2 = Var[X]/k^2$$

Boosting by averaging

A trick to get a better bound is to draw s pairwise-independent realizations of the R.V. X and average them out.

Lemma 2.2.3 (Boosted Chebyshev's inequality). Let X be a R.V. Fix k > 0 and integer $s \ge 1$. Let X_1, \ldots, X_s be pairwise independent and distributed as X, and define $\hat{X} = \sum_{i=1}^s X_i/s$. Then:

$$P(|\hat{X} - E[X]| \ge k) \le \frac{Var[X]}{s \cdot k^2}$$

Proof. Since $X_i \sim X$, it is easy to see by linearity of expectation that $E[\sum_{i=1}^{s} X_i/s] = E[X]$. Moreover, by pairwise independence we have $Var[\sum_{i=1}^{s} X_i] = s \cdot Var[X]$. Then:

$$P(|\hat{X} - E[X]| \ge k) = P\left(\left|\frac{1}{s}\sum_{i=1}^{s}X_i - E\left[\frac{1}{s}\sum_{i=1}^{s}X_i\right]\right| \ge k\right)$$
$$= P\left(\frac{1}{s}\left|\sum_{i=1}^{s}X_i - E\left[\sum_{i=1}^{s}X_i\right]\right| \ge k\right)$$
$$= P\left(\left|\sum_{i=1}^{s}X_i - E\left[\sum_{i=1}^{s}X_i\right]\right| \ge sk\right)$$
$$\le Var[\sum_{i=1}^{s}X_i]/(s^2k^2)$$
$$= s \cdot Var[X]/(sk^2)$$

2.2.3 Chernoff-Hoeffding's inequalities

Chernoff-Hoeffding's inequalities are used to bound the probability that the sum $Y = \sum_{i=1}^{n} Y_i$ of n independent identically distributed (iid) R.V.s Y_i exceeds by a given value its expectation. The inequalities come in two flavors: with additive error and with relative (multiplicative) error. We will prove both for completeness, but only use the former in these notes. The inequalities give a much stronger bound w.r.t. Markov precisely because we know a particular property of the R.V. Y (i.e. it is a sum of iid. R.V.'s). Here we study the simplified case of Bernoullian R.V.s.

Lemma 2.2.4 (Chernoff-Hoeffding bound, additive form). Let Y_1, \ldots, Y_n be fully independent Be(p) random variables. Denote $Y = \sum_{i=1}^{n} Y_i$. Then, for all $t \ge 0$:

- $P(Y \ge E[Y] + t) \le e^{\frac{-t^2}{2n}}$ [one sided, right]
- $P(Y \le E[Y] t) \le e^{\frac{-t^2}{2n}}$ [one sided, left]
- $P(|Y E[Y]| \ge t) \le 2e^{\frac{-t^2}{2n}}$ [double sided]

Equivalently, let $\hat{Y} = Y/n$ (i.e. the average of all Y_i) be an estimator for p. Then, for all $0 < \epsilon < 1$:

$$P(|\hat{Y} - p| \ge \epsilon) \le 2e^{-\epsilon^2 n/2}$$

Proof. Let $X_i = Y_i - E[Y_i]$. Each X_i is distributed in the interval [-1, 1], has mean $E[X_i] = E[Y_i - E[Y_i]] = E[Y_i] - E[Y_i] = 0$, and takes value $1 - E[Y_i] = 1 - p$ with probability p and value $0 - E[Y_i] = -p$ with probability 1 - p. Let $X = \sum_{i=1}^{n} X_i$. In particular, X = Y - E[Y]. We prove $P(X \ge t) \le e^{\frac{-t^2}{2n}}$. The same argument will hold for $P(-X \ge t) \le e^{\frac{-t^2}{2n}}$, so by union bound we will get $P(|Y - E[Y]| \ge t) = P(|X| \ge t) \le 2e^{\frac{-t^2}{2n}}$.

Let s > 0 be some free parameter that we will later fix to optimize our bound. The event $X \ge t$ is equivalent to the event $e^{sX} \ge e^{st}$, so:

$$P(X \ge t) = P(e^{s \sum_{i=1}^{n} X_i} \ge e^{st})$$

We apply Markov to the (non-negative¹) R.V. $e^{s \sum_{i=1}^{n} X_i}$, obtaining

$$P(X \ge t) \le E[e^{s\sum_{i=1}^{n} X_i}]/e^{st} = E\left[\prod_{i=1}^{n} e^{sX_i}\right]/e^{st}$$

which, since the X_i 's are fully independent and identically distributed (in particular, they have the same expected value), yields the inequality

$$P(X \ge t) \le \left(E[e^{sX_1}]\right)^n / e^{st} \tag{2.1}$$

The goal is now to bound the expected value $E[e^{sX_1}]$ appearing in the above quantity. Define $A = \frac{1+X_1}{2}$ and $B = \frac{1-X_1}{2}$. Note that:

- $A \ge 0$ and $B \ge 0$
- $A + B = \frac{(1+X_1)+(1-X_1)}{2} = 1$
- $A B = \frac{(1+X_1) (1-X_1)}{2} = X_1$

¹Note: X might be negative, but e^{sX} is always positive, so we can indeed apply Markov's inequality

We recall Jensen's inequality: if f(x) is convex, then for any $0 \le a \le 1$ we have $f(ax + (1-a)y) \le af(x) + (1-a)f(y)$. Note that e^x is convex so, by the above three observations:

$$e^{sX_1} = e^{s(A-B)}$$

= e^{sA-sB}
 $\leq Ae^s + Be^{-s}$
= $\frac{1+X_1}{2}e^s + \frac{1-X_1}{2}e^{-s}$
= $\frac{e^s + e^{-s}}{2} + X_1 \cdot \frac{e^s - e^{-s}}{2}$

Since $E[X_1] = 0$, we obtain:

$$E[e^{sX_1}] \leq E\left[\frac{e^{s} + e^{-s}}{2} + X_1 \cdot \frac{e^{s} - e^{-s}}{2}\right] \\ = \frac{e^{s} + e^{-s}}{2} + \frac{e^{s} - e^{-s}}{2} \cdot E[X_1] \\ = (e^{s} + e^{-s})/2$$

The Taylor expansion of e^s is $e^s = 1 + s + \frac{s^2}{2!} + \frac{s^3}{3!} + \ldots$, while that of e^{-s} is $e^{-s} = 1 - s + \frac{s^2}{2!} - \frac{s^3}{3!} + \ldots$ (i.e. odd terms appear with negative sign). Let *even* and *odd* denote the sum of even and odd terms, respectively. Replacing the two Taylor series in the quantity $(e^s + e^{-s})/2$, we obtain

$$\begin{array}{lll} (e^{s} + e^{-s})/2 & = & (even + odd)/2 + (even - odd)/2 \\ & = & even \\ & = & \sum_{i=0,2,4,\dots} \frac{s^{i}}{i!} \\ & = & \sum_{i=0}^{\infty} \frac{s^{2i}}{(2i)!} \end{array}$$

Now, note that $(2i)! = 1 \cdot 2 \cdot 3 \cdots i \cdot (i+1) \cdots 2i \ge i! \cdot 2^i$, so

$$E[e^{sX_1}] \le \sum_{i=0}^{\infty} \frac{s^{2i}}{(2i)!} \le \sum_{i=0}^{\infty} \frac{s^{2i}}{i! \cdot 2^i} = \sum_{i=0}^{\infty} \frac{(s^2/2)^i}{i!}$$

The term $\sum_{i=0}^{\infty} \frac{(s^2/2)^i}{i!}$ is precisely the Taylor expansion of $e^{s^2/2}$. We conclude

$$E[e^{sX_1}] \le e^{s^2/2}$$

and Inequality 2.1 becomes

$$P(X \ge t) \le \left(e^{s^2/2}\right)^n / e^{st} = e^{(ns^2 - 2st)/2}$$
(2.2)

Recall that s is a free parameter. In order to obtain the strongest bound, we have to minimize $e^{(ns^2-2st)/2}$ as a function of s. This is equivalent to minimizing $ns^2 - 2st$. The coefficient of the second-order term is n > 0, so the polynomial indeed has a minimum. In order to find it, we find the root of its derivative: 2ns - 2t = 0, which tells us that the minimum occurs at s = t/n. Replacing s = t/n in Inequality 2.2, we finally obtain $P(X \ge t) \le e^{-t^2/(2n)}$.

If E[Y] is small, a bound on the relative error is often more useful:

Lemma 2.2.5 (Chernoff-Hoeffding bound, multiplicative form). Let Y_1, \ldots, Y_n be fully independent Be(p) random variables. Denote $Y = \sum_{i=1}^{n} Y_i$ and $\mu = E[Y] = np$. Then, for all $0 < \epsilon < 1$:

- $P(Y \ge (1+\epsilon)\mu) \le e^{-\mu\epsilon^2/3}$ [one sided, right]
- $P(Y \le (1 \epsilon)\mu) \le e^{-\mu\epsilon^2/2}$ [one sided, left]
- $P(|Y \mu| \ge \epsilon \mu) \le 2e^{-\epsilon^2 \mu/3}$ [double sided]

Proof. We first study $P(Y \ge (1 + \epsilon)\mu)$. Note that $\mu = np$, since our R.V.s are distributed as Be(p).

The first step is to upper-bound the quantity $P(Y \ge t)$ (later we will fix $t = (1 + \epsilon)\mu$). Let s > 0 be some parameter that we will later fix to optimize our bound. The event $Y \ge t$ is equivalent to the event $e^{sY} \ge e^{st}$, so:

$$P(Y \ge t) = P(e^{s\sum_{i=1}^{n} Y_i} \ge e^{st})$$

We apply Markov to the R.V. $e^{s \sum_{i=1}^{n} Y_i}$, obtaining

$$P(Y \ge t) \le E[e^{s\sum_{i=1}^{n} Y_i}]/e^{st} = E\left[\prod_{i=1}^{n} e^{sY_i}\right]/e^{st}$$

which, since the Y_i 's are fully independent and identically distributed (in particular, they have the same expected value), yields the inequality

$$P(Y \ge t) \le \left(E[e^{sY_1}]\right)^n / e^{st} \tag{2.3}$$

Replacing $t = (1 + \epsilon)\mu$, we obtain

$$P(Y \ge (1+\epsilon)\mu) \le \left(E[e^{sY_1}]\right)^n / e^{s(1+\epsilon)\mu} = \left(E[e^{sY_1}]e^{-sp(1+\epsilon)}\right)^n$$
(2.4)

The expected value $E[e^{sY_1}]$ can be bounded as follows:

$$E[e^{sY_1}] = p \cdot e^{s \cdot 1} + (1 - p) \cdot e^{s \cdot 0}$$

= $p \cdot e^s + 1 - p$
= $1 + p(e^s - 1)$
 $\leq e^{p(e^s - 1)}$

where in the last step we used the inequality $1 + x \leq e^x$ with $x = p(e^s - 1)$. Combining this with Inequality 2.4 we obtain:

$$P(Y \ge (1+\epsilon)\mu) \le \left(e^{p(e^s-1)}e^{-sp(1+\epsilon)}\right)^n = \left(e^{e^s-1}e^{-s(1+\epsilon)}\right)^\mu$$
(2.5)

By taking $s = \log(1+\epsilon)$ (it can be shown that this choice optimizes the bound), we have $e^{e^s-1}e^{-s(1+\epsilon)} = e^{\epsilon - \log(1+\epsilon)^{(1+\epsilon)}}$, thus Inequality 2.5 becomes:

$$P(Y \ge (1+\epsilon)\mu) \le \left(\frac{e^{\epsilon}}{(1+\epsilon)^{(1+\epsilon)}}\right)^{\mu} = \rho$$
(2.6)

To conclude, we bound $\log \rho = \mu(\epsilon - (1 + \epsilon)\log(1 + \epsilon))$. We use the inequality $\log(1 + \epsilon) \geq \frac{\epsilon}{1 + \epsilon/2}$, which holds for all $\epsilon \geq 0$, and obtain:

$$\log \rho \le \mu \left(\epsilon - \frac{\epsilon(1+\epsilon)}{1+\epsilon/2}\right) = \frac{-\mu\epsilon^2}{2+\epsilon} \le \frac{-\mu\epsilon^2}{3}$$
(2.7)

Where the latter inequality holds since we assume $\epsilon < 1$. Finally, Bounds 2.6 and 2.7 yield:

$$P(Y \ge (1+\epsilon)\mu) \le e^{-\mu\epsilon^2/3} \tag{2.8}$$

We are left to find a bound for the symmetric tail $P(Y \le (1 - \epsilon)\mu) = P(-Y \ge -(1 - \epsilon)\mu)$. Following the same procedure used to obtain Inequality 2.4 we have

$$P(-Y \ge -(1-\epsilon)\mu) \le \left(E[e^{-sY_1}]e^{s(1-\epsilon)p}\right)^n$$

We can bound the expectation as follows: $E[e^{-sY_1}] = p \cdot e^{-s} + (1-p) = 1 + p(e^{-s}-1) \le e^{p(e^{-s}-1)}$ and obtain:

$$P(-Y \ge -(1-\epsilon)\mu) \le \left(e^{e^{-s}-1}e^{s(1-\epsilon)}\right)^{\mu}$$
(2.9)

It can be shown that the bound is minimized for $s = -\log(1-\epsilon)$. This yields:

$$P(Y \le (1-\epsilon)\mu) \le \left(\frac{e^{-\epsilon}}{(1-\epsilon)^{(1-\epsilon)}}\right)^{\mu} = \rho$$
(2.10)

Then, $\log \rho = \mu(-\epsilon - (1-\epsilon)\log(1-\epsilon))$. We plug the bound $\log(1-\epsilon) \ge \frac{\epsilon^2/2-\epsilon}{1-\epsilon}$, which holds for all $0 \le \epsilon < 1$. Then, $\log \rho \le \mu(-\epsilon - (\epsilon^2/2 - \epsilon)) = -\mu\epsilon^2/2$. This yields

$$P(Y \le (1 - \epsilon)\mu) \le e^{-\mu\epsilon^2/2} \le e^{-\mu\epsilon^2/3}$$
 (2.11)

and by union bound we obtain our double-sided bound.

Equivalently, we can bound the probability that the arithmetic mean of n independent R.V.s deviates from its expected value. This yields a useful estimator for Bernoullian R.V.s (i.e. the arithmetic mean of n independent observations of a Bernoullian R.V.). Note that the bound improves *exponentially* with the number n of samples.

Corollary 2.2.5.1. Let Y_1, \ldots, Y_n be fully independent Be(p) random variables. Consider the estimator $\hat{Y} = \frac{1}{n} \sum_{i=1}^{n} Y_i$ for the value p (= $E[\hat{Y}]$). Then, for all $0 < \epsilon < 1$:

$$P(|\hat{Y} - p| \ge \epsilon p) \le 2e^{-\epsilon^2 n p/3}$$

2.2.4 Combining bounds: the mean and median tricks

Suppose that we want to estimate E[X] with relative error at most ϵ for a random variable X of which we know the variance. We want strong guarantees that our estimate is within this error rate; let us fix a desired failure probability δ (i.e. we want to exceed relative error ϵ with probability at most δ). In these notes, X will be the output of some randomized algorithm whose goal is to estimate E[X] as accurately as possible. Chebyshev (Lemma 2.2.2) tells us that the probability that X exceeds relative error ϵ is at most $P(|X - E[X]| \ge \epsilon E[X]) \le \frac{Var[X]}{E[X]^2 \epsilon^2}$. Unfortunately, this probability depends on ϵ . Even worse, for small values of ϵ this probability is larger than 1, so this bound is useless. The first step is to make this probability *constant* (we choose constant 1/3 but any smaller constant will work). The following is an easy corollary of the Boosted Chebyshev bound (Lemma 2.2.3):

Corollary 2.2.5.2 ("mean" trick). Let X be a random variable of which we know E[X] and Var[X] and suppose that our goal is to compute an estimate of E[X] exceeding relative error ϵ with small probability.

Draw $s = \frac{3Var[X]}{E[X]^2\epsilon^2}$ i.i.d. realizations X_1, \ldots, X_s of X and define $Y = \frac{1}{s} \sum_{i=1}^s X_i$. Then, E[Y] = E[X] and the following holds:

$$P(|Y - E[Y]| \ge \epsilon E[Y]) \le 1/3.$$

To further reduce the failure probability to any desired $\delta > 0$, we apply the so-called *median* trick: we will draw several independent realizations of Y of Corollary 2.2.5.2 and take their *median*. As it turns out, this will allow us to apply Chernoff-Hoeffding and reduce exponentially the failure probability. We summarize the median trick in the following theorem, which will be used several times in the notes: **Theorem 2.2.6** ("median" trick). Fix any desired failure probability $\delta > 0$. Let Y be a random variable such that

$$P(|Y - E[Y]| \ge \epsilon E[Y]) \le 1/3$$

for some relative error $\epsilon > 0$. Draw $t = 72 \ln(1/\delta)$ i.i.d. realizations Y_1, \ldots, Y_t of Y and define

$$\hat{Y} = \text{median}(Y_1, Y_2, \dots, Y_t)$$

Then, the following holds:

$$P(|\hat{Y} - E[Y]| \ge \epsilon E[Y]) \le \delta.$$

Proof. Consider the following indicator (Bernoullian) random variables $\mathbb{1}_1, \ldots, \mathbb{1}_t$:

$$\mathbb{1}_{j} = \begin{cases} 1 & \text{if } |Y_{j} - E[Y]| \ge \epsilon E[Y] \\ 0 & \text{otherwise} \end{cases}$$

That is, $\mathbb{1}_j$ is equal to 1 if and only if Y_j "fails", i.e. if its relative error with respect to E[Y] exceeds ϵ . By assumption, note that $\mathbb{1}_j$ takes value 1 with probability at most 1/3.

What is the probability that \hat{Y} (the median of all Y_j) "fails", i.e. that $|\hat{Y} - E[Y]| \ge \epsilon E[Y]$? If the median fails, then it is either too small (below $(1 - \epsilon)E[Y]$) or too large (above $(1 + \epsilon)E[Y]$). In either case, by definition of median, at least t/2 variables Y_j return a result which is either too small or too large, and thus fail. In other words,

$$P(|\hat{Y} - E[Y]| \ge \epsilon E[Y]) \le P\left(\sum_{j=1}^{t} \mathbb{1}_j \ge t/2\right)$$

As seen above, each $\mathbb{1}_j$ is a Bernoullian R.V. taking value 1 with probability at most 1/3. We thus have $\mu = E[\sum_{j=1}^t \mathbb{1}_j] \le t/3$.

Recall the one-sided right variant of the Chernoff-Hoeffding additive bound (Lemma 2.2.4):

$$P\left(\sum_{j=1}^{t} \mathbb{1}_j \ge \mu + k\right) \le P\left(\sum_{j=1}^{t} \mathbb{1}_j \ge \frac{t}{3} + k\right) \le e^{\frac{-k^2}{2t}}$$

Solving t/3 + k = t/2, we obtain k = t/6. Replacing this value into the previous inequality, we obtain:

$$P\left(\sum_{j=1}^{t} \mathbb{1}_j \ge t/2\right) \le e^{-t/72}$$

We want the probability on the right-hand side to be equal to our desired failure probability δ . Solving $\delta = e^{-t/72}$, we obtain $t = 72 \ln(1/\delta)$.

2.3 Hashing

A hash function is a function $h: U \to [0, M)$ from some universe U (usually, an interval of integers) to an interval of numbers (usually the integers, but we will also work with the reals). Informally speaking, h is used to randomize our data and should have the following basic features:

1. h(x) should be "as random" as possible. Ideally, h should map the elements of U completely uniformly (but we will see that this has a big cost).

- 2. h(x) should be quick to compute algorithmically. Ideally, we would like to compute h(x) in time proportional to the time needed to read x (O(1) if x is an integer, or O(n) if x is a string of length n).
- 3. h occupies space in memory, since it is implemented with some kind of data structure. This space should be as small as possible (ideally, O(1) words of space, or logarithmic space).

h(x) will also be called the fingerprint of x.

Note that, while h accepts as input any value from U, typically the algorithms using h will apply it to much smaller subsets of U (for example, U might be the set of all 2^{32} possible IPv4 addresses, but the algorithm will work on just a small subset of them).

We now formalize the notion of hashing.

Definition 2.3.1. The set of all functions $h: U \to [0, M)$ from domain U to codomain [0, M) is denoted as $[0, M)^U$.

Definition 2.3.2. A family of hash functions \mathcal{H} is a subset of $[0, M]^U$.

Remark 2.3.3. Note that each $h \in [0, M)^U$ assigns a unique value from [0, M) to each of the |U| universe elements. Then, a function $h \in \mathcal{H}$ is fully characterized by the vector $(h(x_1), h(x_2), \ldots, h(x_{|U|}))$ of length |U|, where $U = \{x_1, x_2, \ldots, x_{|U|}\}$. Conversely, each such vector defines exactly one function of $[0, M)^U$. We conclude that the cardinality of $[0, M)^U$ is $M^{|U|}$.

Given a family \mathcal{H} of hash functions, our randomized algorithm will first extract a uniform² $h \in \mathcal{H}$. Then, the algorithm will *randomize* the input data by applying h to it. The expected-case analysis of the algorithm will take into account the structure of \mathcal{H} and the fact that h has been chosen uniformly from it.

Remark 2.3.4. From Section 1.2.1, in the worst case we need at least $\log_2 |\mathcal{H}|$ bits in order to represent (and store in memory) any $h \in \mathcal{H}$. This shows a trade-off: the larger \mathcal{H} is, the more random (i.e. higher independence) our hash function h will be. On the other hand, a large \mathcal{H} means that we have to waste more bits to represent h.

Ideally, we would like our hash function to be completely uniform:

Definition 2.3.5 (Uniform hash function). Assume that $h \in \mathcal{H} \subseteq [0, M)^U$ is chosen uniformly, and let $U = \{x_1, \ldots, x_{|U|}\}$. We say that \mathcal{H} is uniform if for any $y_1, \ldots, y_{|U|} \in [0, M)$, we have $P((h(x_1), \ldots, h(x_{|U|})) = (y_1, \ldots, y_{|U|})) = \frac{1}{M^{|U|}}$.

As it turns out, the requirements (1-3) introduced at the beginning of this section are in conflict. In fact, it is impossible to obtain all three simultaneously:

Remark 2.3.6. Suppose that our goal is to obtain a uniform hash family and let $U = \{x_1, \ldots, x_{|U|}\}$. In other words, our family \mathcal{H} should be such that, for any choice of $y_1, \ldots, y_{|U|} \in [0, M)$ and uniform $h \in \mathcal{H}$:

$$P((h(x_1),\ldots,h(x_{|U|})) = (y_1,\ldots,y_{|U|})) = \frac{1}{M^{|U|}}$$

However, this is possible only if $\mathcal{H} = [0, M)^U$: in any other case, there would exist at least one choice of $y_1, \ldots, y_{|U|} \in [0, M)$ such that $P((h(x_1), \ldots, h(x_{|U|})) = (y_1, \ldots, y_{|U|})) < \frac{1}{M^{|U|}}$. Therefore, a uniform hash function must take $\log_2 |\mathcal{H}| = \log_2 M^{|U|} = |U| \log_2 M$ bits of memory, which is typically too much (for example: U could be the set of all IPv4 addresses, so $|U| = 2^{32}$). It is easy to construct such a hash function: fill a vector V[1, |U|] with uniform integers from [0, M), and define h(x) = V[x]. Note that such a hash function satisfies requirements (1) and (2), but not (3).

In the next subsection we study good compromises that will work for many algorithms: k-wise independent and universal hashing. Then, we briefly discuss functions mapping U to real numbers.

 $^{^{2}}$ One (strong) assumption is always needed for this to work: we can draw uniform integers. This is actually impossible, since computers are deterministic. However, there is a vast literature on pseudo-random number generators (PRNG) which behave reasonably well in practice. We will thus ignore this problem for simplicity.

2.3.1 k-wise independent hashing and universal hashing

In this section we work with hash functions on the integers: $h : [1, n] \to [0, M)$ (i.e. our universe is U = [1, n]).

k-wise independent (or k-uniform / k-independent) hashing is a weaker version of uniform hashing:

Definition 2.3.7. We say that the family \mathcal{H} is k-wise independent if and only if, for a uniform choice of $h \in \mathcal{H}$, we have that:

- 1. For any $x \in [1, n]$, h(x) is a uniform random variable in [0, M).
- 2. The random variables $h(1), h(2), \ldots, h(n)$ are k-wise independent.

Remark 2.3.8. Definition 2.3.7 is equivalent to

$$P\left(\bigwedge_{i=1}^{k} h(x_i) = y_i\right) = M^{-k}$$

for any choice of distinct $x_1, \ldots, x_k \in [1, n]$ and (not necessarily distinct) $y_1, \ldots, y_k \in [0, M)$. Another equivalent characterization is: the k-tuple $(h(x_1), \ldots, h(x_k))$ is a uniform random variable over $[0, M)^k$ when x_1, \ldots, x_k are distinct.

We say that \mathcal{H} is *fully-uniform* (or simply *uniform*) when k = n.

In the next sections we will see that k = 2 is already sufficient in many interesting cases: this case is also called *pairwise-independent hashing*.

Another important concept universal hashing, which measures the probability of collisions: cases where $x_1 \neq x_2$ and $h(x_1) = h(x_2)$.

Definition 2.3.9. We say that \mathcal{H} is universal if and only if, for a uniform choice of $h \in \mathcal{H}$, we have that

$$P\left(h(x_1) = h(x_2)\right) \le 1/M$$

for any choice of distinct $x_1 \neq x_2 \in [1, n]$.

Note that this is at most the probability of collision we would expect if the hash function assigned truly random outputs to every key. It is easy to see that pairwise-independence implies universality (the converse is not true). Consider the partition of the sample space $\{h(x_2) = y\}_{y \in [0,M)}$. By the law of total probability (Lemma 2.1.5) and by pairwise-independence:

$$P(h(x_1) = h(x_2)) = \sum_{y \in [0,M)} P(h(x_1) = h(x_2) \land h(x_2) = y)$$

= $\sum_{y \in [0,M)} P(h(x_1) = y \land h(x_2) = y)$
= $\sum_{y \in [0,M)} M^{-2}$
= $1/M$

Next, we show a construction (not the only possible one) yielding a pairwise-independent hash function. Let $M \ge n$ be a prime number, and define

$$h_{a,b}(x) = (a \cdot x + b) \mod M$$

We define our family $\hat{\mathcal{H}}$ as follows:

$$\hat{\mathcal{H}} = \{h_{a,b} : a, b \in [0,M)\}$$

In other words, a uniform $h_{a,b} \in \hat{\mathcal{H}}$ is a uniformly-random polynomial of degree 1 over \mathbb{Z}_M . Note that this function is fully specified by a, b, M and thus it can be stored in $O(\log M)$ bits. Moreover, $h_{a,b}$

can clearly be evaluated in O(1) time. In our applications, the primality requirement for M is not restrictive since for any x, a prime number always exists between x and 2x (and, on average, between x and $x + \ln(x)$). This will be enough since we will only require asymptotic guarantees for M.

We now prove pairwise-independence.

Lemma 2.3.10. $\hat{\mathcal{H}}$ is a pairwise-independent family.

Proof. Pick any distinct $x_1, x_2 \in [1, n]$ and (not necessarily distinct) $y_1, y_2 \in [0, M - 1)$. Crucially, note that since $x_1 \neq x_2$ and $M \geq n$, then $x_1 \not\equiv_M x_2$.

$$P(h(x_1) = y_1 \wedge h(x_2) = y_2) = P(ax_1 + b \equiv_M y_1 \wedge ax_2 + b \equiv_M y_2)$$

= $P\left(b \equiv_M y_1 - x_1 \cdot \frac{y_2 - y_1}{x_2 - x_1} \wedge a \equiv_M \frac{y_2 - y_1}{x_2 - x_1}\right)$ (1)
= $P\left(b \equiv_M y_1 - x_1 \cdot \frac{y_2 - y_1}{x_2 - x_1}\right) \cdot P\left(a \equiv_M \frac{y_2 - y_1}{x_2 - x_1}\right)$ (2)
= M^{-2}

Notes:

- (1) Simply solve the system in the variables a and b. Note that $(x_2 x_1)^{-1}$ exists because $x_2 \not\equiv_M x_1$ and \mathbb{Z}_M is a field, thus every element (except 0) has a multiplicative inverse.
- (2) a and b are independent random variables.

In general, it can be proved that the family $\hat{\mathcal{H}} = \left\{ \sum_{i=0}^{k-1} a_i x^i \mod M : a_0, \ldots, a_{k-1} \in [0, M) \right\}$ is k-wise independent whenever $M \ge n$ is a power of a prime number. Note that members of this family require $O(k \log M)$ bits of space to be stored and can be evaluated in O(k) time.

Remark 2.3.11. An important note for later: a function $h \in \mathcal{H}$ maps integers from [1, n] to [0, M), with $M \geq n$. The co-domain size $M \geq n$ might be too large in some applications. An example is represented by hash tables, see Section 2.3.4: if the domain is the space of all IPv4 addresses, $n = 2^{32}$ and the table's size must be $M \geq 2^{32}$. This is too much, considering that typically we will insert $m \ll n$ objects into the table. In Section 2.3.4 we will describe a technique for reducing the co-domain size of h while still guaranteeing good statistical properties.

2.3.2 Collision-free hashing

In some applications we will need a *collision-free* hash function:

Definition 2.3.12. A hash function $h : [1, n] \to [0, M)$ is collision-free on a set $A \subseteq [1, n]$ if and only if for any $x_1, x_2 \in A$ with $x_1 \neq x_2$ we have $h(x_1) \neq h(x_2)$.

In general we will be happy with a function that satisfies this property with high probability:

Definition 2.3.13 (with high probability (w.h.p.)). We say that an event holds with high probability with respect to some quantity n, if its probability is at least $1 - n^{-c}$ for an arbitrarily large constant c. Equivalently, we say that the event succeeds with inverse-polynomial probability.

Typically, in the above definition n is the size of the input or the universe size (i.e. the number of hashed elements or the hash function's domain size). In practice, it makes sense to simply ignore the incredibly small failure probability of events holding with high probability. Note that this is reasonable in practice: for example, on a small universe with $n = 10^6$ (typical universes are much larger than

that), the small constant c = 3 already gives a failure probability of 10^{-18} . It is far more likely that your program fails due to a cosmic ray flipping a bit in RAM ³.

We prove:

Lemma 2.3.14. If a family \mathcal{H} of functions $h : [1, n] \to [0, M)$ is universal and $M \ge n^{c+2}$ for an arbitrarily large constant c, then a uniformly-chosen $h \in \mathcal{H}$ is collision-free on any set $A \subseteq [1, n]$ with high probability, i.e. with probability at least $1 - n^{-c}$.

Proof. Universality means that $P(h(x_1) = h(x_2)) \leq M^{-1}$ for any $x_1 \neq x_2$. Since there are at most $|A|^2 \leq n^2$ pairs of distinct elements in |A|, by union bound the probability of having at least one collision is at most n^2/M . By choosing $M \geq n^{c+2}$ we have at least one collision with probability at most n^{-c} , i.e. our function is collision-free with probability at least $1 - n^{-c}$.

Note that, by choosing $M \in \Theta(n^{c+2})$, one hash value (as well as the hash function itself) can be stored in $\log_2 M \in O(\log n)$ bits and can be evaluated in constant time using the hash family $\hat{\mathcal{H}}$ introduced in the previous section.

Observe that function $h_{a,b}(x) = ax + b \mod M$ is always collision-free with probability 1 on [1, n] whenever $M \ge n$ and $a \ne 0$ (exercise: prove it).

2.3.3 Hashing integers to the reals

Let \mathcal{H} be a family of functions $h : [1, n] \to \{x \in \mathcal{R} \mid 0 \le x \le 1\}$ mapping the integers [1, n] to the **real** interval $\{x \in \mathcal{R} \mid 0 \le x \le 1\}$. To simplify notation, in these notes we will denote the codomain $\{x \in \mathcal{R} \mid 0 \le x \le 1\}$ with [0, 1] (not to be confused with the interval of **integers** [1, n] of the domain). The integer/real nature of the set [a, b] will always be clear from the context. We say that \mathcal{H} is k-wise independent iff, for a uniformly-chosen $h \in \mathcal{H}$, $(h(x_1), \ldots, h(x_k))$ is uniform in $[0, 1]^k$ for any choice of distinct x_1, \ldots, x_k .

It is impossible to algorithmically draw (and store) a uniform function $h : [1, n] \to [0, 1]$, since the interval [0, 1] contains infinitely-many numbers. However, we can aim at an approximation with any desired degree of precision (i.e. decimal digits of h(x)). Here we show how to simulate such a pairwise-independent hash function (enough for the purposes of these notes).

We start with a pairwise-independent discrete hash function $h' : [1, n] \to [0, M]$ (just $O(\log M)$ bits of space, see the previous subsection) that maps integers from [1, n] to integers from [0, M] and define $h(x) = h'(x)/M \in [0, 1]$. Since h' is pairwise-independent, also h is pairwise-independent (over our approximation of [0, 1]).

In addition to being pairwise-independent, h' should be collision-free on the subset of [1, n], of size $d \leq n$, on which the algorithm will work. This is required because, on a truly uniform $h : [1, n] \to [0, 1]$, we have P(h(x) = h(y)) = 0 whenever $x \neq y$. We will be happy with a guarantee that holds with high probability. Recalling that pairwise-independence implies universality, by the discussion of the previous section it is sufficient to choose $M \geq n^{c+2}$ to obtain a collision-free hash function.

Simplifications For simplicity, in the rest of the notes we will simply say "h is k-wise independent/uniform hash function" instead of "h is a function uniformly chosen from a k-wise independent/uniform family \mathcal{H} ".

2.3.4 Hash tables

Our goal in this section is to use hashing to build a set data structure supporting fast membership/insert/delete queries. Formally:

Definition 2.3.15 (Dynamic set data structure). A dynamic set (also called dictionary) over universe [1,n] is a data structure H implementing a set and supporting the following operations (ideally, in constant time):

 $^{^3}$ www.stackoverflow.com/questions/2580933/cosmic-rays-what-is-the-probability-they-will-affect-a-program

- Insert x in the set
- Check if x belongs to the set
- Remove x from the set

After inserting m (distinct) elements, the space of H should be bounded by O(m) words = $O(m \log n)$ bits.

Remark 2.3.16. Note: in these notes we allow a dynamic set structure to use $O(m \log n)$ bits. This is more than the information-theoretic lower bound of $m \log(n/m) + O(m)$ bits required to store a set of cardinality m over universe [1, n]. It is actually possible to implement dynamic sets taking optimal space $(m \log(n/m) + O(m) \text{ bits})$ and supporting constant-time operations [39]. In these notes we will only use the simpler (sub-optimal) $O(m \log n)$ -bits variant described in the following paragraphs (hashing by chaining).

In the previous sections we introduced hash functions $h : [1, n] \to [0, M)$ having a low collision probability. This suggests that we could use h(x) as an index inside an array H[0, M - 1]; the low collision probability of h should ensure that few elements are associated with array entry H[h(x)]. The simplest hashing scheme following this idea is called *hashing by chaining*. Assuming we know the number m of elements that will be inserted in our structure, we choose a hash function $h : [1, n] \to [0, m)$ and initialize an empty vector H[0, m - 1] (also called *hash table*) of size m (indexed from index 0). The cell H[i] contains a linked list—we call it the *i*-th chain—, initially empty. Then, operation *insert* will be implemented by appending x at the end of the list H[h(x)]. Note that this implementation allows us to associate with each $x \in H$ also some satellite date (e.g. a pointer).

Of course, we want the collision probability of h to be as low as possible: for any $x \neq y$, we want $P(h(x) = h(y)) \leq 1/m$. The function $h_{ab} : [1, n] \rightarrow [0, M)$ of the previous section has M > n, so the space of H would be prohibitively large (think about the IPv4 example: what if we want to store m = 1000 values from the set of all possible $n = 2^{32}$ IPv4 addresses?). We now describe a hash function with codomain size equal to m.

Definition 2.3.17. Choose a prime number M > n. Then, choose two uniform numbers $a \in (0, M)$ and $b \in [0, M)$. We define the following hash function:

$$\bar{h}(x) = ((a \cdot x + b) \mod M) \mod m$$

We prove that function \bar{h} is universal:

Lemma 2.3.18. Function $\bar{h}(x)$ is universal, i.e. for any $x \neq y$, it holds $P(\bar{h}(x) = \bar{h}(y)) \leq 1/m$.

Proof. Let $x_1 \neq x_2$. Our goal is to upper-bound the probability $P(\bar{h}(x_1) = \bar{h}(x_2))$. Let $\hat{X}_1 = ax_1 + b \mod M$ and $\hat{X}_2 = ax_2 + b \mod M$, so $\bar{h}(x_1) = \hat{X}_1 \mod m$ and $\bar{h}(x_2) = \hat{X}_2 \mod m$. Then we can rewrite the above probability as:

$$P(\bar{h}(x_1) = \bar{h}(x_2)) = P(\hat{X}_1 \equiv_m \hat{X}_2)$$

First, we show that it must be $\hat{X}_1 \neq \hat{X}_2$. If, for a contradiction, it were $\hat{X}_1 = \hat{X}_2$, then $ax_1 + b \equiv_M ax_2 + b$. Since $a \neq 0$, this is equivalent to $x_1 \equiv_M x_2$. However, $M \geq n \geq x_1$ and $M \geq n \geq x_2$, so $x_1 \equiv_M x_2$ implies $x_1 = x_2$, a contradiction.

Let's go back to the goal of upper-bounding $P(\hat{X}_1 \equiv_m \hat{X}_2)$. Applying the law of total probability (on \hat{X}_2):

$$P(\hat{X}_1 \equiv_m \hat{X}_2) = \sum_{i=0}^{M-1} P(\hat{X}_1 \equiv_m \hat{X}_2 \land \hat{X}_2 = i) = \sum_{i=0}^{M-1} P(\hat{X}_1 \equiv_m i \land \hat{X}_2 = i)$$

Applying again the law of total probability (this time on \hat{X}_1), the above is equal to

$$\sum_{i=0}^{M-1} \sum_{j=0,...,M-1, j \neq i} P(\hat{X}_1 \equiv_m i \land \hat{X}_2 = i \land \hat{X}_1 = j)$$

Let $W = \{j \in [0, M) : j \neq i \land j \equiv_m i\}$ be the set of all values different than i but equivalent to i modulo *m*. The probability $P(\hat{X}_1 \equiv_m i \land \hat{X}_2 = i \land \hat{X}_1 = j)$ is equal to zero for $j \notin W$, so the above summation is equal to

$$\sum_{i=0}^{M-1} \sum_{j \in W} P(\hat{X}_2 = i \land \hat{X}_1 = j)$$

We bound the size of W. First of all, notice that $|W| \leq \lceil M/m \rceil - 1$: in the range [0, M) there are at most $\lfloor M/m \rfloor$ integers equivalent to i modulo m (from those integers, we need to exclude i so the bound follows). We now prove that $\lfloor M/m \rfloor - 1 \leq (M-1)/m$. If m divides M, then $[M/m] - 1 = M/m - 1 \leq (M-1)/m$. Otherwise, let k = |M/m| and write M = km + k', for k' = M - km. Note that $1 \le k' \le m$ since m does not divide M; in particular, $1/m \le k'/m$. Then:

$$\frac{M-1}{m} = \frac{M}{m} - \frac{1}{m} \ge \left(\frac{km+k'}{m}\right) - \frac{k'}{m} = k = \lfloor M/m \rfloor \ge \lceil M/m \rceil - 1$$

We conclude that $|W| \leq \frac{M-1}{m}$. Using the same argument of Lemma 2.3.10 and noting that $a \neq 0$, one can easily obtain that $P(\hat{X}_2 = i \land \hat{X}_1 = j) \le \frac{1}{M(M-1)}$. Finally, putting everything together:

$$P(\bar{h}(x_1) = \bar{h}(x_2)) \le \sum_{i=0}^{M-1} \sum_{j \in W} P(\hat{X}_2 = i \land \hat{X}_1 = j) \le M \cdot \frac{M-1}{m} \cdot \frac{1}{M(M-1)} = 1/m$$

which proves universality of \bar{h} .

Let x_1, \ldots, x_m be the *m* elements in the hash table. Universality of \bar{h} implies $E[|H[\bar{h}(x_i)]|] =$ $E[\sum_{j \neq i} \mathbb{1}_{\bar{h}(x_i) = \bar{h}(x_j)}] = \sum_{j \neq i} E[\mathbb{1}_{\bar{h}(x_i) = \bar{h}(x_j)}] \leq m \cdot (1/m) = 1$. This is the expected length of x_i 's chain (for any i), so each operation on the hash table takes expected O(1) time.

We can lift the assumption that we know m in advance with a classic doubling technique. Initially, we allocate m = 1 cells for H. After having inserted the m-th element, we allocate a new table of size 2m, re-hash all elements in this new table using a new hash function modulo 2m, and delete the old table. It is easy to see that the total space is linear and operations still take O(1) amortized time.

Expected longest chain We have established that a universal hash function generates chains of expected length O(1). This means that n insertions in the hash table will take expected O(n) time. Another interesting question is: what is the variance of the chain length, and what is the expected length of the *longest* chain? This is interesting because this quantity is precisely the expected worstcase time we should expect for *one* operation (the slowest one) when inserting n elements in a hash of size n.

We introduce some notation. Suppose x_1, \ldots, x_m are the elements we want to insert in the hash table. Let

$$\mathbb{1}_{i,j} = \begin{cases} 1 & \text{if } h(x_i) = j \\ 0 & \text{otherwise} \end{cases}$$

be the indicator R.V. taking value 1 if and only if x_i hashes to the j-th hash bucket. The length of the *j*-th chain is then $L_j = \sum_{i=1}^{m} \mathbb{1}_{i,j}$. The quantity $L'_j = |L_j - E[L_j]|$ indicates how much L_j differs from its expected value; since for universal hash functions we have $E[L_j] = O(1)$ (assuming that the

hash' codomain has size m), $L'_j = \Theta(L_j)$ so the two R.V.s are asymptotically equivalent (we will study L'_j). Let $L'_{max} = \max_j L'_j$. Our goal is to study $E[L'_{max}]$. It turns out that, if h is completely uniform, then $E[L'_{max}] \in O(\log m/\log \log m)$; this is the classic

It turns out that, if h is completely uniform, then $E[L'_{max}] \in O(\log m/\log \log m)$; this is the classic balls into bins problem⁴. Surprisingly, a simple policy (the so-called power of two choices) improves this bound exponentially: let's use two completely uniform hash functions h_1 and h_2 . We insert each element x either in $H[h_1(x)]$ or in $H[h_2(x)]$, choosing the bucket that contains the least number of elements. This simple policy yields $E[L'_{max}] \in O(\log \log m)$.

In practice, however, we almost never use completely uniform hash functions since they require too much space to be stored. What happens if h is simply pairwise-independent? the following theorem holds for any 2-independent hash function (including \bar{h} of Definition 2.3.17, even if that function is not completely 2-independent):

Theorem 2.3.19. If h is pairwise-independent, then $E[L'_{max}] \in O(\sqrt{m})$.

Proof. If h is pairwise-independent, then it is also 1-independent so $\mathbb{1}_{i,j} \sim Be(1/m)$. Then, $E[L_j] = m \cdot (1/m) = 1$. From pairwise-independence, we also get $Var[L_j] = Var[\sum_i \mathbb{1}_{i,j}] = m \cdot Var[\mathbb{1}_{1,j}] = m \cdot (1/m) \cdot (1 - 1/m) = 1 - 1/m \leq 1$. Then, applying Chebyshev:

$$P(L'_{j} \ge k) = P(|L_{j} - E[L_{j}]| \ge k)$$

$$\leq Var[L_{j}]/k^{2}$$

$$\leq 1/k^{2}$$

By union bound:

$$\begin{aligned} P(L'_{max} \ge k) &= P(\bigvee_j L'_j \ge k) \\ &\leq m/k^2 \end{aligned}$$

Let us rewrite $k = \sqrt{t} \cdot \sqrt{m}$:

$$P(L'_{max} \ge \sqrt{t} \cdot \sqrt{m}) \le 1/t$$

We apply the law of total expectation on the partition of the event space $[0, \sqrt{m}), [\sqrt{2^i}\sqrt{m}, \sqrt{2^{i+1}}\sqrt{m}),$ for all integers $i \ge 0$ (assume for simplicity that $L'_{max} \in [0, \infty)$: this does not affect our upper bound). The probability that L'_{max} falls in the interval $[\sqrt{2^i}\sqrt{m}, \sqrt{2^{i+1}}\sqrt{m})$ is at most 2^{-i} ; moreover, inside this interval the expectation of L'_{max} is (by definition of the interval) at most $\sqrt{2^{i+1}}\sqrt{m}$, i.e.:

$$E[L'_{max}|L'_{max} \in [\sqrt{2^i}\sqrt{m}, \sqrt{2^{i+1}}\sqrt{m})] \le \sqrt{2^{i+1}}\sqrt{m}$$

Applying the law of total expectation:

$$E[L'_{max}] \leq \sum_{i=0}^{\infty} 2^{-i} \sqrt{2^{i+1}} \sqrt{m}$$
$$= \sqrt{2m} \cdot \sum_{i=0}^{\infty} 2^{-i/2}$$

It is easy to show that $\sum_{i=0}^{\infty} 2^{-i/2} = 2 + \sqrt{2}$ (prove it as an exercise), which proves our main claim. \Box

Alon et al. [1] proved that there exist pairwise-independent hash functions with $E[L'_{max}] \in \Omega(\sqrt{m})$, so the above bound is tight in general for pairwise-independent hash functions. Nothing however prevents a *particular* pairwise-independent hash function to beat the bound. In fact, Knudsen in [28] proved that the simple function \bar{h} of Definition 2.3.17 satisfies $E[L'_{max}] \in O(\sqrt[3]{m \log m})$.

⁴en.wikipedia.org/wiki/Balls_into_bins_problem

Chapter 3

Probabilistic filters

A filter is a probabilistic data structure encoding a set of m elements from a universe U of cardinality n and supporting typical set operations such as insertion of new elements, membership queries, union/intersection of two sets, frequency estimation (in the case of multi-sets). The data structure is probabilistic in the sense that queries such as membership and frequency estimation may return a wrong result with a small (user-defined) probability. Typically, the smaller this probability is, the larger the space of the data structure will be.

The name *filter* comes from the typical usage case of these data structures: usually, they are used as an interface to a much larger and slower (but exact) set data structure; the role of the filter is to quickly discard negative queries in order to minimize the number of queries performed on the slower data structure. Another usage case is to filter streams: filters guaranteeing no false negatives (e.g. Bloom filters, Section 3.1) can be used to quickly discard most stream elements that do not meet some criterion. A typical real-case example comes from databases: when implementing a database management system, a good idea could be to keep in RAM a fast (and small) filter guaranteeing no false negatives (e.g. a Bloom filter). A membership query first goes through the filter; the disk is queried if and only if the filter returns a positive answer. In situations where the user expects many negative queries, such a strategy speeds up queries by orders of magnitude. Another example is malicious URL detection: for example, the Google Chrome browser uses a local Bloom filter to detect malicious URLs. Only the URLs that pass the filter, are checked on Google's remote servers.

Note: also the *sketches* discussed in Chapter 4 (e.g. MinHash) are a randomized (approximate) representation of sets. The characterizing difference between those sketches and the filters described in this section, is that the former often require *sub-linear* space (i.e. o(m) bits, where m is the number of elements in the set), while the latter still require linear (O(m) bits) space. The common feature of the both solutions is that they break the information-theoretic lower bound of $\log_2 {n \choose m} = m \log(n/m) + O(m)$ bits which are required in the worst case to represent a set of cardinality m over a universe of cardinality n. In general, this is achieved at the price of returning wrong answers with small probability.

3.1 Bloom filters

A Bloom filter (Bloom, 1970 [3]) is a data structure representing a set S under these operations:

- Insert: given an element x (which may be already in the set S) update the set as $S \leftarrow S \cup \{x\}$
- Membership: given an element x, return YES if $x \in S$ and NO otherwise.

Bloom filters do not support *delete* operations (*counting Bloom filters* do: see Section 3.2). Bloom filters guarantee a bounded one-sided error probability on membership queries, as long as the maximum

capacity of the filter is not exceeded: if $x \in S$, a membership query returns YES with probability 1. If $x \notin S$, a membership query returns NO with probability at least $1 - \delta$, for any parameter $0 < \delta < 1$ (the *failure probability*) chosen at initialization time. *Insert* queries always succeed. The filter uses $\Theta(m \log(1/\delta))$ bits of space to store m elements from a universe of cardinality n: notice that this space is independent from n and breaks the lower bound of $m \log(n/m) + O(m)$ bits when δ is not too small (for example: if δ does not depend on n and m, i.e. if δ is a constant) and n is much larger than m (which is typically the case: for example, if the universe is the set of all IPv4 address, then $n = 2^{32}$ but typically we are going to store $m \ll n$ addresses in the set).

3.1.1 The data structure

Let M > 0 and k > 0 be two integer parameters to be chosen later as a function of δ . Let $h_1, \ldots, h_k : U \to [0, M)$ be k hash functions, where U is the universe of size n from which the set elements are chosen (for example: integers, strings, etc).

In our analysis, we will assume that the functions h_1, \ldots, h_k are independent and completely uniform; in other words, we require that $(h_1(x_1), \ldots, h_k(x_k))$ is a n^k -wise independent random variable uniformly distributed in $[0, M)^k$ whenever x_1, \ldots, x_k are pairwise distinct ¹. Recall from the previous sections that this is not a realistic assumption, since full independence requires too much space (in this particular case, we would need $O(nk \log M)$ bits of space!). When implementing Bloom filters in practice, this assumption is tolerated since the observed behaviour of Bloom filters implemented using cryptographic functions (e.g. SHA-256) follows closely the theoretical analysis that uses full independent hashing. There exists a solution from the theoretical side as well: in [30, Sec. 3.3] the authors show that using O(1)-independent hash functions, we can obtain the same theoretical guarantees (false positive rate) of full-independent hashing, at the price of multiplying the filter's space usage by a constant.

The Bloom filter is simply a bit-vector B[0, M - 1] of length M, initialized with all entries equal to 0. Queries are implemented as follows:

- Insert: to insert x in the set, we set $B[h_i(x)] \leftarrow 1$ for all i = 1, ..., k.
- Membership: to check if x belongs to the set, we return $\bigwedge_{i=1}^{k} B[h_i(x)]$.

In other words, the filter returns YES if and only if all bits $B[h_1(x)], \ldots, B[h_k(x)]$ are equal to 1. It is easy to see that no false negatives can occur: if the Bloom filter returns NO, then the element is not in the set. Equivalently, if an element is in the set then the filter returns YES. However, false positive may occur due to hash collisions. In the next section we analyze their probability.

See https://florian.github.io/bloom-filters/ for a nice online demo of how Bloom filters work.

3.1.2 Analysis

Notice that the insertion of one element in the set causes the modification of at most k random bits in the bitvector B. Since we assume independence and uniformity for the hash functions, after inserting m elements the probability that a particular bit B[i] is equal to 0 is $\left(1 - \frac{1}{M}\right)^{mk} = \left(1 - \frac{1}{M}\right)^{M \cdot \frac{mk}{M}}$. For $M \to \infty$, this tends to $p = e^{-mk/M}$. From this quantity, we get that the probability that any bit B[i] is equal to 1 converges to $1 - p = 1 - e^{-mk/M}$. Let x be an element not in the set. When querying the filter with x, we get a false positive if and only if $B[h_j(x)] = 1$ for all $1 \le j \le k$. The probability PFP of false positive is therefore

 $PFP = P(B[h_1(x)] = 1 \land B[h_2(x)] = 1 \land \dots \land B[h_k(x)] = 1)$

¹Actually, the original filter proposed in [3] is slightly different than the one we are describing: in that case, it is required that $h_1(x), \ldots, h_k(x)$ are all distinct (i.e. hashing without replacement). The variant we describe is more common nowadays. See [22] for an analysis of both variants: they have similar performance.

where $P(B[h_j(x)] = 1) = 1 - e^{-mk/M}$ for all $1 \le j \le k$. Unfortunately, the events $B[h_1(x)] = 1$, $B[h_2(x)] = 1$, ..., $B[h_k(x)] = 1$ are not independent. Interestingly, in his original article [3] Bloom mistakenly treated these events as being independent ² and therefore derived $PFP = P(B[h_1(x)] = 1 \land B[h_2(x)] = 1 \land \cdots \land B[h_k(x)] = 1) = \prod_{j=1}^k P(B[h_j(x)] = 1) = (1 - e^{-mk/M})^k$. Only in 2008, the mistake was spotted in [4]. Luckily, the authors of [4] showed that these events are almost independent (this is due to the fact that the number of bits equal to '1' in B is strongly concentrated around its expected value) and we can therefore write:

$$PFP = P(B[h_1(x)] = 1 \land B[h_2(x)] = 1 \land \dots B[h_k(x)] = 1) \approx \prod_{j=1}^k P(B[h_j(x)] = 1) = (1 - e^{-mk/M})^k$$

Where the last equality has to be intended for $M \to \infty$. As a matter of fact, as shown in [4] the exact false positive rate differs by a negligible quantity from $(1 - e^{-mk/M})^k$ so we are going to approximate it by this value. The exact false positive formula is much more complicated than the above quantity, see [4] for all the details.

It turns out that the quantity $(1 - e^{-mk/M})^k$ is minimized for $k = (M/m) \ln 2$; replacing this value into the above probability, we get that the false positive probability is at most

$$(1/2)^{(M/m)\ln 2}$$

Solving $(1/2)^{(M/m)\ln 2} = \delta$ as a function of M, we finally get $M = m \log_2 e \cdot \log_2(1/\delta) \approx 1.44 \cdot m \log_2(1/\delta)$ and $k = (M/m) \ln 2 = \log_2(1/\delta)$.

Remark 3.1.1. An interesting observation: using $k = (M/m) \ln 2$, after exactly m insertions the probability that any bit B[i] is 0 is (for $M \to \infty$) equal to $e^{-mk/M} = 1/2$. In other words, after m insertions B is a uniform bitvector. This makes sense because it means that the entropy of B is maximized, i.e., we have packed as much information as possible inside it.

We obtained:

Theorem 3.1.2. Let $0 < \delta < 1$ be a user-defined parameter (false positive rate), and let m be a maximum capacity. By using $k = \log_2(1/\delta)$ fully-independent hash functions and $M = m \log_2 e \cdot \log_2(1/\delta)$ bits of space, the Bloom filter supports membership and insert queries, uses $O(m \log(1/\delta))$ bits of space (in addition to the space required to store the hash functions), and guarantees false positive probability at most δ , provided that no more than m elements are inserted into the filter. The Bloom filter does not generate false negatives. Assuming that the hash functions can be evaluated in constant time, all queries take $O(\log(1/\delta))$ time.

In practice, however, k and M as computed above are often not integer values! One solution is to choose k as the closest integer to $\log_2(1/\delta)$ and then choose the smallest integer M such that $(1 - e^{-mk/M})^k \leq \delta$.

Example 3.1.3. Suppose we want to build a Bloom filter to store at most $m = 10^7$ malicious URLs, with false positive probability $\delta = 0.1$. The average URL length is around 77 bytes (see e.g. www. supermind. org/blog/740/average-length-of-a-url-part-2), so just storing these URLs would require around 734 MiB. Choosing k = 3 and M = 48.100.000, our Bloom filter uses just 5.73 MiB of space (about 5 bits per URL) and returns false positives at most 10% of the times. The filter uses 128 times less space than the plain URLs and speeds up negative queries by one order of magnitude (assuming that the filter resides locally in RAM and the URLs are on a separate server or on a local disk).

 $^{^{2}}$ As noted at the beginning of the section, our description of the Bloom filter is slightly different than the original one [3]. This independency issue however affects both variants.

3.2 Counting Bloom filters

What if we wanted to support deletions from the Bloom filter? The idea is to replace the bits of the bitvector B with *counters* of t bits (i.e. able to store integers in the range $[0, 2^t)$), for some parameter t to be decided later. The resulting structure is called *counting Bloom filter* and works as follows:

- Insert: to insert x in the set, we update $B[h_i(x)] \leftarrow B[h_i(x)] + 1$ for all i = 1, ..., k.
- Delete: to delete x from the set, we update $B[h_i(x)] \leftarrow B[h_i(x)] 1$ for all i = 1, ..., k.
- Membership: we return YES if and only if $B[h_i(x)] \ge 1$ for all i = 1, ..., k.

To simplify our analysis, we assume that we never insert an element that is already in the set. Similarly, we assume that we only delete elements which are in the set. In general, one can check these pre-conditions using the filter and, only if the filter returns a positive answer, checking the (slow) memory storing the set exactly, so we will assume they hold (note: false negatives will occur with inverse-polynomial probability only, so in practice we can ignore them).

The first observation is that, as long as all M counters are smaller than 2^t (i.e. no overflows occur), the filter behaves exactly as a standard Bloom filter: no false negatives occur, and false positives occur with probability at most δ . We therefore choose $M = m \log_2 e \cdot \log_2(1/\delta)$ and $k = (M/m) \ln 2 = \log_2(1/\delta)$ as in the previous section. Let $T = 2^t$. Our goal is to bound the probability that one particular entry B[i] exceeds value T after m insertions, i.e. $P(B[i] \ge T)$. Let $A = \{x_1, \ldots, x_m\}$ and let i_1, \ldots, i_{mk} be the (not necessarily distinct) mk locations of B that are incremented while inserting x_1, \ldots, x_m into the filter. In other words:

$$i_1 = h_1(x_1), i_2 = h_2(x_1), \dots, i_k = h_k(x_1)$$
$$i_{k+1} = h_1(x_2), i_{k+2} = h_2(x_2), \dots, i_{2k} = h_k(x_2)$$
$$\dots$$

Since the functions h_1, \ldots, h_k are fully-independent, the indices i_1, \ldots, i_{mk} are fully-independent random variables uniformly distributed in [0, M). Then, for any $1 \le j \le mk$:

$$P(i_j = i) = 1/M$$

and, for any *fixed* choice of T distinct indices of locations $j_1 < \cdots < j_T$:

$$P(i_{j_1} = i_{j_2} = \dots = i_{j_T} = i) = (1/M)^T$$

The event $B[i] \ge T$ implies that there exist $1 \le j_1 < \cdots < j_T \le mk$ such that $i_{j_1} = i_{j_2} = \cdots = i_{j_T} = i$ so we have that

$$P(B[i] \ge T) \le P(\exists j_1 < \dots < j_T : i_{j_1} = i_{j_2} = \dots = i_{j_T} = i)$$

Notice that there are $\binom{mk}{T}$ ways of choosing the T distinct indices j_1, \ldots, j_T , so by union bound:

$$P(\exists j_1 < \dots < j_T : i_{j_1} = i_{j_2} = \dots = i_{j_T} = i) \le \binom{mk}{T} \cdot \left(\frac{1}{M}\right)^T$$

We can upper-bound this quantity as follows:

$$\binom{mk}{T} \cdot \left(\frac{1}{M}\right)^T \le \left(\frac{emk}{T}\right)^T \cdot \left(\frac{1}{M}\right)^T = \left(\frac{emk}{TM}\right)^T = \left(\frac{e\ln 2}{T}\right)^T \le (1/2)^T \text{ for } T \ge 4$$

Here, the first inequality comes from the inequality $\binom{a}{b} \leq \left(\frac{e \cdot a}{b}\right)^{b}$, where *e* is the base of the natural logarithm. The last inequality holds for $2^{t} = T \geq 4$, i.e. $t \geq 2$. To summarize, we obtained:

$$P(B[i] \ge T) \le (1/2)^T$$
 for $T \ge 4$

After m insertions and any number of deletions, the filter could return a false negative on a particular query if at least one of the k counters associated with the query reaches value T at some point. We cannot assume these k counters to be independent, so we use union bound and obtain that a particular query returns a false negative with probability

$P(\text{false negative}) \le k(1/2)^{2^t}$

As the next example shows, in practice the value t = 4 (4 bits per counter) is already sufficient to guarantee a negligible probability of false negatives for realistic values of k.

Example 3.2.1. Suppose we want to build a counting Bloom filter to store at most $m = 10^7$ malicious URLs, with false positive probability $\delta = 0.1$. From Example 3.1.3, just storing these URLs would require around 734 MiB. Choosing k = 3, M = 48.100.000, and t = 4, our Bloom filter uses just 22.92 MiB of space (32 times less than the plain URLs) and returns false positives at most 10% of the times. The probability that a query returns a false negative is at most 0.0046%.

From the theoretical point of view, we may want to start from a user-defined false negative probability γ and see how much space (as a function of m, δ , and γ) the filter will take:

$$P(\text{false negative}) \le k(1/2)^{2^t} = \gamma$$

Recalling that we choose $k = \log_2(1/\delta)$ and solving as a function of t, we obtain (logarithms are in base 2):

$$t = \log \log \left(\frac{\log(1/\delta)}{\gamma} \right)$$

This is the number of bits per counter. There are $M = m \log_2 e \cdot \log_2(1/\delta)$ counters in total, so the final space usage of the counting Bloom filter is $O\left(m \log(1/\delta) \log \log\left(\frac{\log(1/\delta)}{\gamma}\right)\right)$ bits. We can summarize this result in a theorem:

Theorem 3.2.2. Let $0 < \delta < 1$ and $0 < \gamma < 1$ be two user-defined parameter (false positive and false negative rate, respectively), and let m be a maximum capacity. By using $k = \log_2(1/\delta)$ fully-independent hash functions and $M = m \log_2 e \cdot \log_2(1/\delta)$ counters of $\log \log \left(\frac{\log(1/\delta)}{\gamma}\right)$ bits each, the Counting Bloom filter supports membership, insert, and delete queries, uses $O\left(m \log(1/\delta) \log \log \left(\frac{\log(1/\delta)}{\gamma}\right)\right)$ bits of space (in addition to the space required to store the hash functions), and guarantees false positive probability at most δ and false negative probability at most γ , provided that no more than m elements are inserted into the filter. Assuming that the hash functions can be evaluated in constant time, all queries take $O(\log(1/\delta))$ time.

3.3 Quotient filters

Quotient filters (QF) were introduced in 2011 by Bender et al. in [2]. This filter uses a space slightly larger than classic Bloom filters, with a similar false positive rate. In addition, the QF supports deletes without incurring into false negatives and has a much better cache locality (thus being faster than the Bloom filter in practice).

In essence, a QF is just a clever (space-efficient) implementation of hashing with chaining and quotienting, see Figure 3.1. We first describe how the filter works by using a standard hash table T[0, M-1] where each T[i] stores a chain. Then, in the next subsection we show how to encode T using just one array H of small integers. We use a uniform hash function h mapping our universe to

 $[0, 2^p)$, for a value p that will be chosen later ³. We break hash values h(x) (of p bits) into two parts: a suffix (remainder) R(x) of r bits (i.e. the r least significant bits of h(x)) and a prefix (quotient) Q(x) of q = p - r bits (i.e. the q most significant bits of h(x)). The table T has $M = 2^q$ cells. The value q is chosen such that $M = 2^q \ge m$ (m is the maximum number of elements that will be inserted in the set) and such that the load factor $\alpha = m/M$ of the table, i.e. the fraction of occupied slots, is a small enough constant (a practical evaluation for different values of α is provided in the paper).

х	h(x)	Q(x)	R(x)	
"big" "data" "hashing" "chain" "collision" "random"	010 11 011 01 110 00 0111 0 011 01 010 10	010 011 110 011 011 010	01 00 10 01	m = 6 p = 5 q = 3 r = 2 M = 2 ^q = 8

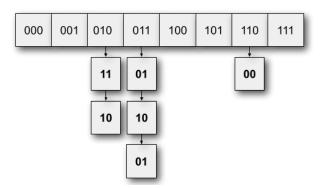


Figure 3.1: Hashing with chaining and quotienting. A quotient filter is a space-efficient implementation (avoiding pointers) of this hashing scheme, see Figure 3.2

The operations on this simplified implementation of the filter work as follows:

- To insert x in the set, we append R(x) to the chain stored in T[Q(x)]. Importantly, we allow repetitions of remainders inside the same chain.
- To remove x from the set, we remove one occurrence of R(x) from the chain stored in T[Q(x)].
- To check if x belongs to the set, we check if R(x) appears inside the chain stored in T[Q(x)].

Notice that this scheme allows retrieving h(x) from the table: if remainder R is stored in the Q-th chain, then the corresponding fingerprint is $Q \cdot 2^r + R$. In other words, the trick is to exploit the location (Q) inside the hash table to store information implicitly, in order to reduce the information (R) that is explicitly inserted inside the table. This trick was introduced by Knuth in his 1973 book "The Art of Computer Programming: Sorting and Searching", and already allows to save some space with respect to a classic chained hash that stores the full fingerprints h(x) inside its chains.

Importantly, note that this implementation generates a false positive when we query an element x which is not in the set, and the set contains another element $y \neq x$ with h(y) = h(y). Later we will analyze the false positive probability, which can be reduced by increasing p. Note also that, thanks to the fact that we store all occurrences of repeated fingerprints in the table, the data structure does not generate false negatives.

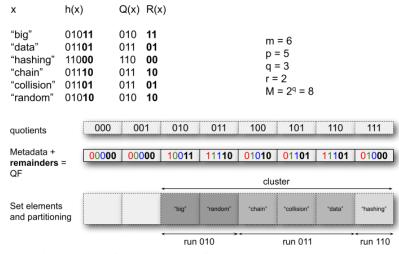
 $^{^{3}}$ Again, the uniformity assumption is not realistic in practice, but the authors show that, by using "good in practice" hash functions, the practical performance follow those predicted by theory

3.3.1 Reducing the space

The QF encodes the table T of the previous subsection using a circular⁴ array H[0, M-1] of $M = 2^q$ slots, each containing an integer of r+3 bits: r bits storing a remainder, in addition to the following 3 metadata bits.

- 1. *is-occupied*[*i*]: this bit records whether there exists an element x in the set such that i = Q(x), i.e. if chain number *i* contains any remainder.
- 2. is-shifted[i]: this bit is equal to 0 if and only if the remainder R(x) stored in H[i] corresponds to an element x such that Q(x) = i, i.e. if R(x) belongs to the *i*-th chain. In other words, *is-shifted*[i]=1 indicates that the remainder R(x) stored in H[i] has been shifted to the right w.r.t. its "natural" position H[Q(x)].
- 3. is-continuation[i]: this bit is equal to 1 if and only if the remainder R(x) stored in H[i] belongs to the same chain of the remainder R(y) stored in H[i-1], i.e. if the two corresponding set elements x, y are such that Q(x) = Q(y).

Figure 3.2 shows the QF implementation of the hash table of Figure 3.1. In this example, the QF uses in total $m \cdot (r+3) = 40$ bits (i.e. the bitvector to the right of "Metadata + remainders = QF").



Legend (metadata bits): is-occupied is-shifted is-continuation

Figure 3.2: Quotient filter encoding of the hash table in Figure 3.1.

While inserting elements, the following invariant is maintained: if Q(x) < Q(y), then R(x) comes before R(y) in the table. We call *runs* contiguous subsequences corresponding to the same quotient. See Figure 3.2: there are three runs, sorted by their corresponding quotients. We say that a *cluster* is a maximal contiguous portion $H[i, \ldots, j]$ of runs; in particular, H[i-1] and H[j+1] are empty (i.e. do not store any remainder R(x)). In Figure 3.2, there is just one cluster (the array H is circular, so that after the cluster there is indeed an empty slot).

It is not hard to see that this implementation allows to simulate chaining. Observe that:

- 1. Empty cells are those such that $is_occupied[i] = 0$ and $is_shifted[i] = 0$.
- 2. Runs $H[i, \ldots, i+k]$ of the same quotient can be identified because $is_continuation[i] = 0$ and $is_continuation[i+j] = 1$ for all $j = 1, \ldots, k$.

⁴ circular means that the cell virtually following H[m-1] is H[0]

- 3. Points (1) and (2) allow us identifying clusters and runs inside a cluster. Looking at all '1'-bits $is_occupied[i] = 1$ inside a cluster, we can moreover reconstruct which quotients Q(x) are stored inside the cluster. Note also that R(x) is always stored inside the cluster containing cell H[Q(x)].
- 4. Since quotients in a cluster are sorted and known, and we know their corresponding runs, it is possible to insert/delete/query an element x by scanning the cluster containing position H[Q(x)] (see the original paper [2] for the detailed algorithms).

Point (4) above implies that the average/worst-case query times are asymptotically equal to the average/largest cluster length, respectively.

3.3.2 Analysis

A false positive occurs when we query the QF on an element x not in the set, and h(x) = h(y) for some y in the set $(x \neq y)$. Since we assume h to be completely uniform, the probability that h(x) = h(y) is $1/2^p$. Then, the probability that $h(x) \neq h(y)$ is $1 - 1/2^p$, thus the probability that $h(x) \neq h(y)$ for all the m elements y in the set is (again by uniformity of h) $(1 - 1/2^p)^m$. We conclude that the false positive probability is bounded by

$$1 - \left(1 - \frac{1}{2^p}\right)^m = 1 - \left(1 - \frac{1}{2^p}\right)^{2^p \cdot \frac{m}{2^p}} \approx 1 - e^{-m/2^p} \le \frac{m}{2^p} \le \frac{2^q}{2^p} = 2^{-r}$$

where the first inequality (\leq) follows from the inequality $x \leq \ln\left(\frac{1}{1-x}\right)$ for x < 1. By setting $\delta = 2^{-r}$ (where $0 < \delta < 1$ is the chosen false positive rate), we obtain that the space used by the QF is $M \cdot (r+3) = M \cdot \log_2(1/\delta) + 3M$ bits. Recalling that $M = m/\alpha$, where $0 < \alpha < 1$ is the table's load factor, we finally obtain that the space is $(m/\alpha) \cdot \log_2(1/\delta) + 3m/\alpha = O(m\log(1/\delta))$ bits. Notice that this is smaller than the space of the Counting Bloom filter (whose space depends also on the false negative probability γ ; recall that Quotient filters have no false negatives).

The choice of the constant α affects the queries' running times. In any case, as the following theorem shows, the length of the longest cluster does not exceed $\Theta(\log m)$ with high probability:

Theorem 3.3.1. For constant load factor $0.5 < \alpha < 1$ and any constant c > 0, the probability that the longest cluster exceeds length

$$\frac{3(1+c)\ln M}{1/\alpha + \alpha - 2} = \Theta(\log m)$$

is at most m^{-c} .

Proof. If $H[i, \ldots, i+k-1]$ is contained in a cluster, then k elements x_1, \ldots, x_k in the set are such that $Q(x_j) \in [i, i+k-1]$ for all $j = 1, \ldots, k$. For a fixed x, the probability that $Q(x) \in [i, i+k-1]$ is k/M. Since the hash is fully uniform, the number C_i of elements that hash inside $H[i, \ldots, i+k-1]$ is the sum of m independent Bernoulli variables Be(k/M). Note that $E[C_i] = m \cdot (k/M) = k\alpha$. Applying Lemma 2.2.5 (multiplicative Chernoff), we obtain (note that for $0.5 < \alpha < 1$ it holds $0 < 1/\alpha - 1 < 1$ so we can apply the lemma):

$$P(C_i = k) = P(C_i = (1 + (1/\alpha - 1))E[C]) \le e^{-k\alpha \cdot (1/\alpha - 1)^2/3} = e^{-k \cdot (1/\alpha + \alpha - 2)/3}$$

So we have P(H[i, ..., i + k - 1]) is contained in cluster) $\leq e^{-k \cdot (1/\alpha + \alpha - 2)/3}$. The longest cluster's length is greater than or equal to k iff there exists an integer $0 \leq i < M$ such that H[i, ..., i + k - 1] is contained in a cluster, so by union bound:

$$P(\text{longest cluster length} \ge k) \le M \cdot e^{-k \cdot (1/\alpha + \alpha - 2)/3}$$

The above probability is equal to $M^{-c} \leq m^{-c}$ for

$$k = \frac{3(1+c)\ln M}{1/\alpha + \alpha - 2} = \Theta(\log m)$$

Moreover, the expected cluster length is a constant:

Theorem 3.3.2. For constant load factor $0.5 < \alpha < 1$, the expected cluster length is O(1).

Proof. If a cluster of length k starts in position i, then $C_i = k$ so the probability that a particular cluster has length k is at most $e^{-k \cdot (1/\alpha + \alpha - 2)/3}$ (see the proof of Theorem 3.3.1). As a result, the expected cluster length is at most $E[C_i]$. Using the fact that $\sum_{k=1}^{\infty} k \cdot e^{-kc} = \frac{e^c}{(e^c - 1)^2}$, we obtain that, for constant $0.5 < \alpha < 1$:

$$E[C_i] \le \sum_{k=1}^{\infty} k \cdot e^{-k \cdot (1/\alpha + \alpha - 2)/3} \le \frac{e^{(1/\alpha + \alpha - 2)/3}}{(e^{(1/\alpha + \alpha - 2)/3} - 1)^2} \in O(1)$$

See the original paper [2] for a tighter bound as function of α .

In practice, choosing $\alpha \in [0.5, 0.9]$ guarantees a good space-time trade-off. By choosing $\alpha = 0.5$, for example, the space of the filter is $2mr + 6m = 2m \cdot \log_2(1/\delta) + 6m$ bits and 99% of the clusters have less than 24 elements (see [2]). This space is slightly larger than that of the Bloom filter, but query times of the QF are much faster: each query requires scanning only one cluster which (due to the average cluster length) will probably fit into a single cache line, thus causing at most one cache miss. Bloom filters, on the other hand, generate one cache miss per hash function used: this makes them several times slower than Quotient filters.

We summarize everything in the following result:

Theorem 3.3.3. Let $0 < \delta < 1$ be a user-defined parameter (false positive rate), and let m be a maximum capacity. The Quotient filter supports membership, insert, and delete queries, uses $O(m \log(1/\delta))$ bits of space (in addition to the space required to store one fully-independent hash function), and guarantees false positive probability at most δ , provided that no more than m elements are inserted into the filter. The Quotient filter does not generate false negatives. Assuming that the hash function can be evaluated in constant time, all queries take expected O(1) time / worst-case $O(\log m)$ time w.h.p.

Chapter 4

Similarity-preserving sketching

Let x be some data: a set, a string, an integer, etc. A *data sketch* is the output of a randomized function f (in general, the combination of a certain number of hash functions) mapping x to a sequence of bits f(x) with properties 1-3 below, plus (depending on the application) also property 4:

- 1. The bit-size of f(x) is much smaller than the bit-size of x (usually, sub-linear or even poly-logarithmic).
- 2. f(x) can be used to compute (efficiently) some properties of x. For example, if x is a multiset then f(x) could be used to compute an approximation of the number of distinct elements contained in x, or the most frequent element in x.
- 3. f(x) can be updated (efficiently) if x gets updated. Importantly, it should be possible to update f(x) without knowing x. For example:
 - if we add an element y to a set x, it should be possible to compute $f(x \cup \{y\})$ knowing just f(x) and y (not x).
 - More in general, given two sketches $f(x_1)$ and $f(x_2)$, it should be possible to compute the sketch of the composition of x_1 and x_2 (under some operator). For example, if x_1 and x_2 are sets we could be interested in obtaining the sketch of $f(x_1 \cup x_2)$, without knowing x_1 and x_2 .
- 4. If x and y are similar according to some measure of similarity (e.g. Euclidean distance), then f(x) and f(y) are likely to be similar (according to some measure of similarity, not necessarily the same as before).

In this chapter we focus on sketches possessing property 4. In the next chapter we will use sketches to process data streams, focusing more on property 2.

Note that f(x) and f(y) are (in general, dependent) random variables, being f a randomized function.

4.1 Identity - Rabin's hash function

The most straightforward measure of similarity is *identity*: is x equal to y? Without loss of generality, let x be a string of length n over alphabet $\Sigma = [0, \sigma - 1]$; then, we can view strings as integers of n digits in base $\sigma > 0$. Note that this setting can also be used to represent subsets of [1, n], letting $\Sigma = \{0, 1\}$. Observe that, for any function f, if bitsize(f(x)) < bitsize(x) (where $bitsize(\cdot)$ is the function returning the number of bits that an object takes in memory) then collisions must occur: there must exist pairs $x \neq y$ such that f(x) = f(y).

The first idea to solve the problem could be to use function $h(x) = ((a \cdot x + b) \mod M) \mod m$ of Definition 2.3.17: we simply view the string x as a number with n digits in base $|\Sigma|$. Unfortunately, this is not a good idea: recalling that we require M > x for any input x of our function, we would need to perform modular arithmetic on integers with n digits in order to update the sketch!

Rabin's hashing is a string hashing scheme that solves the above problem (but it cannot achieve universality — even if it guarantees a very low collision probability, see below):

Definition 4.1.1 (Rabin's hash function [37]). Fix a prime number q, and pick a uniform $z \in [0,q)$. Let $x[1,n] \in \Sigma^n$ be a string of length n. Rabin's hash function $\kappa_{q,z}(x)$ is defined as:

$$\kappa_{q,z}(x) = \left(\sum_{i=0}^{n-1} x[n-i] \cdot z^i\right) \mod q$$

In other words: $\kappa_{q,z}(x)$ is a polynomial modulo q evaluated in z (a random point in [0,q)) and having as coefficients the characters of x.¹

Let |x| denote the length of string x. We define the Rabin sketch f(x) of the string x to be the pair

$$f(x) = (\kappa_{q,z}(x), \ z^{|x|} \mod q)$$

Note that f(x) uses just $\Theta(\log q)$ bits.

First, we show that this sketch is easy to compute and update. Suppose we wish to append a character c at the end of x, thereby obtaining the string $x \cdot c$ (where $x \cdot c$ means x concatenated with c). The hash value of x can be updated as follows (Horner's method for evaluating polynomials):

Lemma 4.1.2. $\kappa_{q,z}(x \cdot c) = (\kappa_{q,z}(x) \cdot z + c) \mod q$

The length of $x \cdot c$ is |x| + 1 and $z^{|x|+1} \mod q = (z^{|x|} \mod q) \cdot z \mod q$.

The above lemma gives us also an efficient algorithm for computing $\kappa_{q,z}(x)$: start from $\kappa_{q,z}(\epsilon) = 0$ (where ϵ is the empty string) and append the characters of x one by one.

Using a similar idea, we can concatenate the sketches of two strings in constant time, as follows:

Lemma 4.1.3. $\kappa_{q,z}(x \cdot y) = (\kappa_{q,z}(x) \cdot z^{|y|} + \kappa_{q,z}(y)) \mod q$

The length of the string $x \cdot y$ is |x| + |y| and the value $z^{|x|+|y|} \mod q$ can be computed efficiently as $z^{|x|+|y|} \mod q = ((z^{|x|} \mod q) \cdot (z^{|y|} \mod q)) \mod q$.

We prove another important property of Rabin's hashing: if $x \neq y$, then $\kappa_{q,z}(x) \neq \kappa_{q,z}(y)$ with high probability. This is implied by the following lemma:

Lemma 4.1.4. Let $x \neq y$, with $\max(|x|, |y|) = n$. Then:

$$P(\kappa_{q,z}(x) = \kappa_{q,z}(y)) \le n/q$$

Proof. Note that $P(\kappa_{q,z}(x) = \kappa_{q,z}(y)) = P(\kappa_{q,z}(x) - \kappa_{q,z}(y) \equiv_q 0)$. Now, the quantity $\kappa_{q,z}(x) - \kappa_{q,z}(y)$ is, itself, a polynomial. Let x - y be the string such that $(x - y)[i] = x[i] - y[i] \mod q$, where we left-pad with zeros the shortest of the two strings (so that both have *n* characters). Then, it is easy to see that:

$$\kappa_{q,z}(x) - \kappa_{q,z}(y) \mod q = \kappa_{q,z}(x-y)$$

It follows that the above probability is equal to $P(\kappa_{q,z}(x-y) \equiv_q 0)$. Since $x \neq y$, $\kappa_{q,z}(x-y)$ is a polynomial of degree at most n over \mathbb{Z}_q (evaluated in z) and it is not the zero polynomial. Recall that any non-zero univariate polynomial of degree n over a field has at most n roots. Since q is prime, \mathbb{Z}_q is a field and thus there are at most n values of z such that $\kappa_{q,z}(x-y) \equiv_q 0$. Since we pick z uniformly from [0, q), the probability of picking a root is at most n/q.

¹Another variant of Rabin's hashing draws a uniform prime q instead, and fixes $z = |\Sigma|$

Corollary 4.1.4.1. Choose a prime $n^{c+1} \leq q \leq 2 \cdot n^{c+1}$ for an arbitrarily large constant c. Then, $bitsize(\kappa_{q,z}(x)) \in O(\log n)$ bits and, for any $x \neq y$:

$$P(\kappa_{q,z}(x) = \kappa_{q,z}(y)) \le n^{-c}$$

that is, x and y collide with low (inverse polynomial) probability.

Later in these notes, Rabin's hashing will be used to solve pattern matching in the streaming model. As noted above, Rabin hashing can be used also to sketch sets of integers under the following operations (prove it as an exercise):

- 1. Inserting a new element in the set, provided that the element was not in the set before. This operation can be implemented in $O(\log q) = O(\log n)$ time.
- 2. Computing the sketch of the union of two disjoint sets in constant time.
- 3. Checking the identity of two sets in constant time.

Observe that, as opposed to the filters of Chapter 3, Rabin hashing allows us to squeeze an arbitrary subset of [1, n] in just $\Theta(\log n)$ bits! The price to pay is that we are limited just to the operations (1-3) above. Since operation (3) can fail with low probability, we are not able to reconstruct the underlying set and therefore we do not break any information-theoretic lower bound.

4.2 Jaccard similarity - MinHash

MinHash is a sketching algorithm used to estimate the similarity of sets. It was invented by Andrei Broder in 1997 and initially used in the AltaVista search engine to detect duplicate web pages and eliminate them from search results.

Here we report just a definition and analysis of MinHash. For more details and applications see Leskovec et al.'s book [29], Sections 3.1 - 3.3.

MinHash is a technique for estimating the Jaccard similarity J(A, B) of two sets A and B:

Definition 4.2.1 (Jaccard similarity). $J(A, B) = \frac{|A \cap B|}{|A \cup B|}$

Without loss of generality, we may assume that we work with sets of integers from the universe [1, n]. This is not too restrictive: for example, if we represent a document as the set of all substrings of some length k appearing in it, we can convert those strings to integers using Rabin's hashing.

Definition 4.2.2 (MinHash hash function). Let h be a hash function. The MinHash hash function of a set A is defined as $\hat{h}(A) = \min\{h(x) : x \in A\}$, i.e. it is the minimum of h over all elements of A.

Definition 4.2.3 (MinHash estimator). Let $\hat{J}_h(A, B)$ be the indicator R.V. defined as follows:

$$\hat{J}_h(A,B) = \begin{cases} 1 & \text{if } \hat{h}(A) = \hat{h}(B) \\ 0 & \text{otherwise} \end{cases}$$
(4.1)

Note that $\hat{J}_h(A, B)$ is a Bernoullian R.V. We prove the following remarkable property:

Lemma 4.2.4. If $h : [1,n] \to [1,n]$ is a uniform permutation, then $E[\hat{J}_h(A,B)] = J(A,B)$

Proof. Let $|A \cup B| = N$. For $i \in A \cup B$, consider the event $smallest(i) = (\forall j \in A \cup B - \{i\})(h(i) < h(j))$, stating that i is the element of $A \cup B$ mapped to the smallest hash h(i) (among all elements of $A \cup B$). Since h is a permutation, exactly one element from $A \cup B$ will be mapped to the smallest hash (i.e. smallest(i) is true for exactly one $i \in A \cup B$), so $\{smallest(i)\}_{i \in A \cup B}$ is a partition of cardinality $N = |A \cup B|$ of the event space. Moreover, the fact that h is completely uniform implies that P(smallest(i)) = P(smallest(j)) for all $i, j \in A \cup B$: every element of $A \cup B$ has the same chance to be mapped to the smallest hash (among elements of $A \cup B$). This implies that P(smallest(i)) = 1/Nfor every $i \in A \cup B$.

Note that, if we know that smallest(i) is true and $i \in A \cap B$, then $\hat{J}_h(A, B) = 1$ (because *i* belongs to both *A* and *B* and *h* reaches its minimum min on *i*, thus $\hat{h}(A) = \hat{h}(B) = \min$). On the other hand, if we know that smallest(i) is true and $i \in (A \cup B) - (A \cap B)$, then $\hat{J}_h(A, B) = 0$ (because *i* belongs to either *A* or *B* — not both — and *h* reaches its minimum min on *i*, thus either $\hat{h}(A) \neq \hat{h}(B) = \min$ or $\min = \hat{h}(A) \neq \hat{h}(B)$ holds).

Using this observation and applying the law of total expectation (Lemma 2.1.11) to the partition $\{smallest(i)\}_{i \in A \cup B}$ of the event space we obtain:

$$\begin{split} E[\hat{J}_{h}(A,B)] &= \sum_{i \in A \cup B} P(smallest(i)) \cdot E[\hat{J}_{h}(A,B) \mid smallest(i)] \\ &= \sum_{i \in A \cup B} \frac{1}{N} \cdot E[\hat{J}_{h}(A,B) \mid smallest(i)] \\ &= \sum_{i \in A \cap B} \frac{1}{N} \cdot E[\hat{J}_{h}(A,B) \mid smallest(i)] + \sum_{i \in (A \cup B) - (A \cap B)} \frac{1}{N} \cdot E[\hat{J}_{h}(A,B) \mid smallest(i)] \\ &= \sum_{i \in A \cap B} \frac{1}{N} \cdot 1 + \sum_{i \in (A \cup B) - (A \cap B)} \frac{1}{N} \cdot 0 \\ &= \frac{1}{N} \cdot \sum_{i \in A \cap B} 1 \\ &= \frac{1}{N} |A \cap B| \\ &= \frac{|A \cap B|}{|A \cup B|} \\ &= J(A,B) \end{split}$$

The above lemma states that $\hat{J}_h(A, B)$ is an unbiased estimator for the Jaccard similarity. Note that evaluating the estimator only requires knowledge of $\hat{h}(A)$ and $\hat{h}(B)$: an entire set is squeezed down to just one integer!

4.2.1 Min-wise independent permutations

The main drawback of the previous approach is that h is a random permutation. There are n! random permutations of [1, n], so h requires $\log_2(n!) \in \Theta(n \log n)$ bits to be stored. What property of h makes the proof of Lemma 4.2.4 work? It turns out that we need the following:

Definition 4.2.5 (Min-wise independent hashing). Let $h : [1,n] \to [0,M)$ be a function from some family \mathcal{H} . For any subset $A \subseteq [0,M)$ and $i \in A$, let $smallest_h(A,i) = (\forall j \in A - \{i\})(h(i) < h(j))$.

The family \mathcal{H} is said to be min-wise independent if, for a uniform $h \in \mathcal{H}$, $P(smallest_h(A, i)) = 1/|A|$ for any $A \subseteq [1, n]$ and $i \in A$.

In other words, \mathcal{H} is min-wise independent if, for any subset of the domain, any element is equally likely to be the minimum (through a uniform $h \in \mathcal{H}$). The definition could be made more general by further relaxing the uniformity requirement on h.

Unfortunately, Broder et al. [7] proved that any family of min-wise independent permutations must include at least $e^{n-o(n)}$ permutations, so a min-wise independent function requires at least $n \log_2 e \approx 1.44n$ bits to be stored. This lower bound is easy to prove. First, observe that any $h \in \mathcal{H}$ identifies exactly one minimum in A. Since every $i \in A$ should have the same probability to be mapped to the minimum through a uniform $h \in \mathcal{H}$, it follows that |A| must necessarily divide $|\mathcal{H}|$. This should hold for every $A \subseteq [1, n]$, so each $k = 1, 2, \ldots, n$ should divide $|\mathcal{H}|$ and therefore $|\mathcal{H}|$ cannot be smaller than the least common multiple of all numbers $1, 2, \ldots, n$. The claim follows from the fact that $lcm(1, 2, \ldots, n) = e^{n-o(n)}$.²

²See https://en.wikipedia.org/wiki/Chebyshev_function.

There are two solutions to this problem:

- 1. (k-min-wise independent hashing) We require $P(smallest_h(A, i)) = 1/|A|$ only for sets of cardinality $|A| \le k$.
- 2. (Approximate min-wise hashing): we require $P(smallest_h(A, i)) = (1 \pm \epsilon)/|A|$ for a small error $\epsilon > 0$.

Also combinations of (1) and (2) are possible. A hash with property (1) can be stored in O(k) bits of space and is a good compromise: in practice, k is the cardinality of the union of the two largest sets in our dataset (much smaller than the universe's size n). As far as solution (2) is concerned, there exist hash functions of size $\Theta(\log(1/\epsilon) \cdot \log n)$ bits with this property. Such functions can be used to estimate the Jaccard similarity with absolute error ϵ . For more details, see [27, 36].

4.2.2 Reducing the variance

The R.V. $\hat{J}_h(A, B)$ of Definition 4.2.3 is not a good estimator since it is a Bernoullian R.V. and thus has a large variance: in the worst case (J(A, B) = 0.5), we have $Var[\hat{J}_h(A, B)] = 0.25$ and thus the expected error (standard deviation) of $\hat{J}_h(A, B)$ is $\sqrt{Var[\hat{J}_h(A, B)]} = 0.5$. This means that on expectation we are off by 50% from the true value of J(A, B). We know how to solve this issue: just take the average of k independent such estimators, for sufficiently large k.

Let $h_i : [1, n] \to [1, n]$, with i = 1, ..., k, be k independent uniform permutations. We define the MinHash sketch of a set A to be the k-tuple:

Definition 4.2.6 (MinHash sketch). $h_{min}(A) = (\hat{h}_1(A), \hat{h}_2(A), \dots, \hat{h}_k(A))$

In other words: the *i*-th element of $h_{min}(A)$ is the smallest hash $h_i(x)$, for $x \in A$. Note that the MinHash sketch of a set A can be easily computed in O(k|A|) time, provided that h can be evaluated in constant time. Then, we estimate J(A, B) using the following estimator:

Definition 4.2.7 (Improved MinHash estimator).

$$J^{+}(A,B) = \frac{1}{k} \sum_{i=1}^{k} \hat{J}_{h_{i}}(A,B)$$

In other words, we compute the average of $\hat{J}_{h_i}(A, B)$ for i = 1, ..., k. Note that the improved MinHash estimator can be computed in O(k) time given the MinHash sketches of two sets.

We can immediately apply the double-sided additive Chernoff-Hoeffding bound (Lemma 2.2.4) and obtain that $P(|J^+(A, B) - J(A, B)| \ge \epsilon) \le 2e^{-\epsilon^2 k/2}$ for any desired absolute error $0 < \epsilon \le 1$. Fix now any desired failure probability $0 < \delta \le 1$. By solving $2e^{-\epsilon^2 k/2} = \delta$ we obtain $k = 2\ln(2/\delta)/\epsilon^2$. We can finally state:

Theorem 4.2.8. Fix any desired absolute error $0 < \epsilon \le 1$ and failure probability $0 < \delta \le 1$. By using $k = \frac{2}{\epsilon^2} \ln(2/\delta) \in O\left(\frac{\log(1/\delta)}{\epsilon^2}\right)$ hash functions, the estimator $J^+(A, B)$ exceeds absolute error ϵ with probability at most δ , i.e.

$$P(|J^+(A,B) - J(A,B)| \ge \epsilon) \le \delta$$

To summarize, we can squeeze down any subset of [1, n] to a MinHash sketch of $O\left(\frac{\log(1/\delta)}{\epsilon^2}\log n\right)$ bits so that, later, in $O\left(\frac{\log(1/\delta)}{\epsilon^2}\right)$ time we can estimate the Jaccard similarity between any pair of sets (represented with MinHash sketches) with arbitrarily small absolute error ϵ and arbitrarily small failure probability δ .

Note that it is easy to combine the MinHash sketches of two sets A and B so to obtain the MinHash sketch of $A \cup B$ (similarly, to compute the MinHash sketch of $A \cup \{x\}$ given the MinHash sketch of A): $h_{min}(A \cup B) = (\min\{\hat{h}_1(A), \hat{h}_1(B)\}, \ldots, \min\{\hat{h}_k(A), \hat{h}_k(B)\}).$

4.3 Hamming distance

We devise a simple sketching mechanism for Hamming distance. Given two strings $x, y \in \Sigma^n$ of the same length n, the Hamming distance $d_H(x, y)$ is the number of positions where x and y differ:

$$d_H(x,y) = \sum_{i=1}^n (x[i] \neq y[i])$$

where $(x[i] \neq y[i]) = 1$ if $x[i] \neq y[i]$, and 0 otherwise. Since d_H is defined for strings of the same length n, we may scale it to a real number in [0, 1] as follows: $d'_H(x, y) = d_H(x, y)/n$. Note that two strings are equal if and only if $d'_H(x, y) = 0$ ($d'_H(x, y)$ is indeed a metric, see next section).

If n is large, also the Hamming distance admits a simple sketching mechanism. Choose a uniform $i \in [1, n]$ and define

$$h_i(x) = x[i]$$

Then, it is easy to see that $P(h_i(x) \neq h_i(y)) = d'_H(x, y)$. Similarly to the Jaccard case, we can define an indicator R.V.

$$\hat{H}_i(x,y) = \begin{cases} 1 & \text{if } h_i(x) \neq h_i(y) \\ 0 & \text{otherwise} \end{cases}$$
(4.2)

and obtain $E[\hat{H}_i(x,y)] = d'_H(x,y)$. Again, this indicator is Bernoullian and has a large variance. To reduce the variance, we can pick k uniform indices $i_1, \ldots, i_k \in [1, n]$ and define an improved indicator:

$$H^{+}(x,y) = \frac{1}{k} \sum_{j=1}^{k} \hat{H}_{i_j}(x,y)$$

Applying Chernoff-Hoeffding:

Theorem 4.3.1. Fix an absolute error $0 \le \epsilon \le 1$ and failure probability $0 < \delta \le 1$. By using $k = \frac{2}{\epsilon^2} \ln(2/\delta) \in O\left(\frac{\log(1/\delta)}{\epsilon^2}\right)$ hash functions, the estimator $H^+(x,y)$ exceeds absolute error ϵ with probability at most δ , i.e.

$$P(|H^+(x,y) - d'_H(x,y)| \ge \epsilon) \le \delta$$

Note that the family of hash functions $\{h_i \mid 1 \leq i \leq n\}$ contains only n elements. This number is much smaller than the n! permutations of the Jaccard case. If the goal is just to compare sketches this is not an issue: as the number $O\left(\frac{\log(1/\delta)}{\epsilon^2}\right)$ of hash functions approaches n, the accuracy of our estimator increases since we are including most of the string's characters in the sketch (the extreme case is when all characters are included: then, the sketch allows computing the Hamming distance exactly and with success probability 1).

4.4 Other metrics

In general, a sketching scheme can be devised for most *distance metrics*. A distance metric over a set A is a function $d: A \times A \to \mathbb{R}$ with the following properties:

- Non-negativity: $d(x, y) \ge 0$
- Identity: d(x, y) = 0 iff x = y
- Simmetry: d(x, y) = d(y, x)
- Triangle inequality: $d(x, z) \le d(x, y) + d(y, z)$

For example, the Jaccard distance $d_J(x, y) = 1 - J(x, y)$ defined over sets is indeed a distance metric (exercise: prove it). Of course, the sketching mechanism we devised for Jaccard similarity works for Jaccard distance without modifications (just invert the definition of the estimator of Definition 4.2.3). Some examples of distances among vectors $x, y \in \mathbb{R}^d$ are:

- L_p norm (or Minkowski distance): $L_p(x, y) = \left(\sum_{i=1}^d |x_i y_i|^p\right)^{1/p}$
- L_2 norm (or Euclidean distance): $L_2(x,y) = \sqrt{\sum_{i=1}^d (x_i y_i)^2}$
- L_1 norm (or Manhattan distance): $L_1(x, y) = \sum_{i=1}^d |x_i y_i|$
- L_{∞} norm: $L_{\infty}(x, y) = \max\{|x_1 y_1|, \dots, |x_d y_d|\}$
- Cosine distance: $d_{cos}(x,y) = 1 cos(x,y) = 1 \frac{x \cdot y}{\|x\| \cdot \|y\|} = 1 \frac{\sum_{i=1}^d x_i y_i}{\sqrt{\sum_{i=1}^d x_i^2} \cdot \sqrt{\sum_{i=1}^d y_i^2}}$

Between strings, we have:

- Hamming distance between two equal-length strings: $H(s_1, s_2)$ is the number of positions $s_1[i] \neq s_2[i]$ in which the two strings differ. On alphabet $\{0, 1\}$ it is equal to $L_1(s_1, s_2)$.
- Edit distance between any two strings: $Ed(s_1, s_2)$ is the minimum number of edits (substitutions, single-character inserts/deletes) that have to be applied to s_1 in order to convert it into s_2 .

4.5 Locality-sensitive hashing (LSH)

Suppose our task is to find all similar pairs of elements (small d(x, y)) in a data set $A \subseteq U$ (U is some universe). While a distance-preserving sketch (e.g. for Jaccard distance) speeds up the computation of d(x, y), we still need to compute $O(|A|^2)$ distances in order to find all similar pairs! On big data sets this is clearly not feasible.

Locality-sensitive hash functions are used to accelerate the search of similar elements in a data set, where similarity is usually measured in terms of a distance metric. The main intuition behind LSH is that similar items are likely to be hashed to the same value.

4.5.1 The theory of LSH

A locality-sensitive hash function for some distance metric $d: U \times U \to \mathbb{R}$ is a function $h: U \to [0, M)$ such that similar elements (i.e. d(x, y) is small) are likely to collide: h(x) = h(y). This is useful to drastically reduce the search space with the following algorithm:

- 1. Scan the data set A and put each element $x \in A$ in bucket H[h(x)] of a hash table H.
- 2. Compute distances only between pairs inside each bucket H[i].

Classic hash data structures use O(m) space for representing a set of m elements and support insertions and lookups in O(1) expected time (see Section 2.3.4). More advanced data structures³ support queries in O(1) worst-case time with high probability. In the following, we will therefore assume constant-time operations for our hash data structures.

LSH works by first defining a distance threshold t. Ideally, we would like the collision probability to be equal to 0 for pairs such that d(x, y) > t and equal to 1 for pairs such that $d(x, y) \leq t$. For example, using a distance $d: U \times U \to [0, 1]$ (e.g. Jaccard distance) the ideal LSH function should be the one depicted in Figure 4.1.

In practice, we are happy with a good approximation:

³Dietzfelbinger, Martin, and Friedhelm Meyer auf der Heide. "A new universal class of hash functions and dynamic hashing in real time." International Colloquium on Automata, Languages, and Programming. Springer, Berlin, Heidelberg, 1990.

collision probability vs. distance

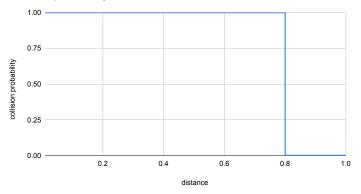


Figure 4.1: The ideal locality-sensitive hash function: elements whose distance is below the threshold t = 0.8 collide with probability 1; elements whose distance is above the threshold do not collide.

Definition 4.5.1. A (d_1, d_2, p_1, p_2) -sensitive family \mathcal{H} of hash functions is such that, for a uniformlychosen $g \in \mathcal{H}$, we have:

- If $d(x, y) \le d_1$, then $P(g(x) = g(y)) \ge p_1$.
- If $d(x, y) \ge d_2$, then $P(g(x) = g(y)) \le p_2$.

Intuitively, we want d_1 and d_2 to be as close as possible ($d_1 \leq d_2$), p_1 as large as possible, and p_2 as small as possible. To abbreviate, in the following we will say that h is a (d_1, d_2, p_1, p_2)-sensitive hash function when it is uniformly drawn from a (d_1, d_2, p_1, p_2)-sensitive family. For example, Figure 4.3 shows the behaviour of a (0.4, 0.7, 0.999, 0.007)-sensitive hash function for Jaccard distance (see next subsection for more details).

We now show how locality-sensitive hash functions can be *amplified* in order to obtain different (better) parameters.

AND construction

Suppose \mathcal{H} is a (d_1, d_2, p_1, p_2) -sensitive family. Pick uniformly r independent hash functions $h_1, \ldots, h_r \in \mathcal{H}$, and define:

Definition 4.5.2 (AND construction). $h^{AND}(x) = (h_1(x), \ldots, h_r(x))$

Then, if two elements $x, y \in U$ collide with probability p using any of the h_i , now they collide with probability p^r using h^{AND} (because the h_i are independent). In other words, the curve becomes $P(collision) = p^r$ and we conclude:

Lemma 4.5.3. h^{AND} is a (d_1, d_2, p_1^r, p_2^r) -sensitive hash function.

Observe that, if the output of h is one integer, then h^{AND} outputs r integers. However, we may use one additional collision-free hash function h' to reduce this size to one integer: x is mapped to $y = h'(h^{AND}(x))$. This is important, since later we will need to insert y in a hash table (this trick reduces the space by a factor of r).

OR construction

Suppose \mathcal{H} is a (d_1, d_2, p_1, p_2) -sensitive family. Pick uniformly b independent hash functions $h_1, \ldots, h_b \in \mathcal{H}$, and define:

Definition 4.5.4 (OR construction). We say that x and y collide iff $h_i(x) = h_i(y)$ for at least one $1 \le i \le b$.

Note: the OR construction can be simulated by simply keeping b hash tables H_1, \ldots, H_b , and inserting x in bucket $H_i[h_i(x)]$ for each $1 \le i \le b$. Then, two elements collide iff they end up in the same bucket in at least one hash table.

Suppose two elements $x, y \in U$ collide with probability p using any hash function h_i . Then:

- For a fixed *i*, we have that $P(h_i(x) \neq h_i(y)) = 1 p$
- The probability that all hashes do not collide is $P(\wedge_{i=1}^{b}h_{i}(x) \neq h_{i}(y)) = (1-p)^{b}$
- The probability that at least one hash collides is

$$P(\vee_{i=1}^{b}h_{i}(x) = h_{i}(y)) = 1 - P(\wedge_{i=1}^{b}h_{i}(x) \neq h_{i}(y)) = 1 - (1 - p)^{b}$$

We conclude that the OR construction yields a curve of the form $P(collision) = 1 - (1 - p)^b$ so:

Lemma 4.5.5. The OR construction yields a $(d_1, d_2, 1-(1-p_1)^b, 1-(1-p_2)^b)$ -sensitive hash function.

Combining AND+OR

By combining the two constructions, each x is hashed through rb hash functions: we keep b hash tables and insert each $x \in U$ in buckets $H_i[h_i^{AND}(x)]$ for each $1 \le i \le b$, where h_i^{AND} is the combination of r independent hash values. We obtain:

Lemma 4.5.6. If \mathcal{H} is a (d_1, d_2, p_1, p_2) -sensitive family, then the AND+OR constructions with parameters r and b yields a $(d_1, d_2, 1 - (1 - p_1^r)^b, 1 - (1 - p_2^r)^b)$ -sensitive family.

It turns out (see next subsections) that by playing with parameters r and b we can obtain a function as close as we wish to the ideal LSH of Figure 4.1.

4.5.2 LSH for Jaccard distance

Let \hat{h} be the MinHash function of Definition 4.2.2. In Section 4.2 we have established that $P(\hat{h}(A) = \hat{h}(B)) = J(A, B)$, i.e. the probability that two elements collide through \hat{h} is exactly their Jaccard similarity. Recall that we have defined the *Jaccard distance* (a metric) to be $d_J(A, B) = 1 - J(A, B)$. But then, $P(\hat{h}(A) = \hat{h}(B)) = 1 - d_J(A, B)$ and we obtain that \hat{h} is a $(d_1, d_2, 1 - d_1, 1 - d_2)$ -sensitive hash function for any $0 \le d_1 \le d_2 \le 1$, see Figure 4.2.

Using the AND+OR construction, we can amplify \hat{h} and obtain a $(d_1, d_2, 1 - (1 - (1 - d_1)^r)^b, 1 - (1 - (1 - d_2)^r)^b)$ -sensitive function for any $0 \le d_1 \le d_2 \le 1$. For example, with r = 10 and b = 1200 we obtain a function whose behaviour is depicted in Figure 4.3.

The shape of the s-curve is dictated by the parameters b and r. As it turns out, b controls the steepness of the slope, that is, the distance between the two points where the probability becomes close to 0 and close to 1. The larger b, the steeper the s-curve is. In other words, b controls the distance between d_1 and d_2 in our LSH: we want b to be large. Parameter r, on the other hand, controls the position of the slope (the point where the curve begins to decrease).

Let p be the collision probability and d_J be the Jaccard distance. The s-curve follows the equation $p = 1 - (1 - (1 - d_J)^r)^b$ By observing that the center of the slope is approximately around p = 1/2, one can determine the parameters b and r as a function of the slope position d_J . Let's solve the following equation as a function of r:

$$1 - (1 - (1 - d_J)^r)^b = 1/2$$

We obtain (note that r should be an integer so we must approximate somehow):



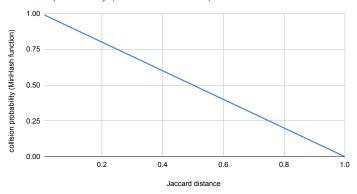


Figure 4.2: The MinHash function \hat{h} of Definition 4.2.2 is a $(d_1, d_2, 1 - d_1, 1 - d_2)$ -sensitive function for any $0 \le d_1 \le d_2 \le 1$.

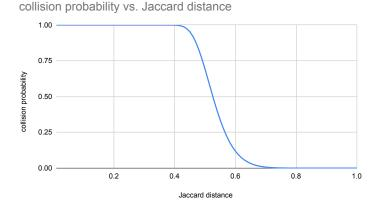


Figure 4.3: A (0.4, 0.7, 0.999, 0.007)-sensitive hash function for Jaccard distance built with AND+OR construction with parameters r = 10 and b = 1200 starting from a (0.4, 0.7, 0.6, 0.3)-sensitive LSH function. Equivalently, we can take two closer points d_1 and d_2 on the curve: for example, this function is also (0.5, 0.6, 0.69, 0.12)-sensitive.

$$r = \left\lfloor \frac{\ln\left(1 - 2^{-1/b}\right)}{\ln(1 - d_J)} \right\rfloor$$

The fact that we have to approximate r to an integer means that the slope of the resulting curve will not be centered exactly at d_J . By playing with parameter b, one can further adjust the curve.

Example 4.5.7. Suppose we want to build a LSH to identify sets with Jaccard distance at most 0.9. We choose a large b = 100000. Then, the above equation gives us $r = \left\lfloor \frac{\ln(1-2^{-1/10000})}{\ln(1-0.9)} \right\rfloor = 5$. Using these parameters, we obtain the LSH shown in Figure 4.4. For example, one can extract two data points from this curve and see that this is a (0.85, 0.95, 0.99949, 0.03076)-sensitive function.

Clearly, a large b has a cost: in Example 4.5.7, we have to compute $r \cdot b = 5 \cdot 10^5$ MinHash functions for each set, which means that we have to apply $5 \cdot 10^5$ basic hash functions h (see Definition 4.2.2)

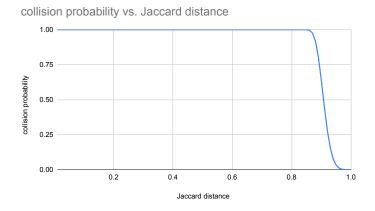


Figure 4.4: LSH built for Example 4.5.7.

to each element of each set. Letting $t = r \cdot b$, this translates to $O(|A| \cdot t)$ running time for a set A. Dahlgaard et al. [13] improved this running time to $O(|A| + t \log t)$. Another solution is to observe that the t MinHashes are completely independent, thus their computation can be parallelized optimally (for example, with a MapReduce job running over a large cluster).

Observe also that a large value of b requires a large family of hash functions. While this is not a problem with the Jaccard distance (where the supply of n! permutations is essentially unlimited), it could be a problem with the sketch for Hamming distance presented in Section 4.3. There, we could choose only among n hash functions, n being the strings' length. It follows that the resulting LSH scheme is not good for small strings (small n).

4.5.3 Nearest neighbour search

One application of LSH is nearest neighbour search:

Definition 4.5.8 (Nearest neighbour search (NNS)). For a given distance threshold D, preprocess a data set A of size |A| = m in a data structure such that later, given any data point x, we can quickly find a point $y \in A$ such that $d(x, y) \leq D$.

To solve the NNS problem, let \mathcal{H} be a (D', D, p_1, p_2) -sensitive family, with D' as close as possible to (and smaller than) D. Suppose moreover that h(x) can be evaluated in time t_h (this time is proportional to the size/cardinality of x) and d(x, y) can be computed in time t_d . Note that t_d can be reduced considerably by employing sketches — see Section 4.2. We amplify \mathcal{H} with an AND+OR construction with parameters r (AND) and b (OR). Our data structure is formed by b hash tables H_1, \ldots, H_b . For each of the m data points $x \in A$, we compute the b functions $h_i^{AND}(x)$ in total time $O(m \cdot b \cdot r \cdot t_h)$ and insert in $H_i[h_i^{AND}(x)]$ a pointer to the original data point x (or to its sketch). Assuming that a hash table storing m pointers occupies O(m) words of space and can be constructed in (expected) O(m) time, we obtain:

Lemma 4.5.9. Our NNS data structure can be constructed in $O(m \cdot b \cdot r \cdot t_h)$ time and occupies $O(m \cdot b)$ space (in addition to the original data points — or their sketches).

To answer a query x, note that we are interested in finding just one point y such that $d(x, y) \leq D$: we can stop our search as soon as we find one. In $O(t_h \cdot b \cdot r)$ time we compute the hashes $h_i^{AND}(x)$ for all $1 \leq i \leq b$. In the worst case, all the m data points y are such that d(x, y) > D. The probability that one such point ends up in bucket $H_i[h_i^{AND}(x)]$ is at most p_2^r . As a result, the expected number of false positives in each bucket $H_i[h_i^{AND}(x)]$ is at most $m \cdot p_2^r$; in total, this yields $m \cdot b \cdot p_2^r$ false positives that need to be checked against x. For each of these false positives, we need to compute a distance in time t_d . We obtain:

Lemma 4.5.10. Let:

- $FP = m \cdot b \cdot p_2^r$ be the expected number of false positives in the worst case.
- $T = b \cdot r$ be the total number of independent hash functions used by our structure.

Our NNS data structure answers a query in expected time $O(t_h \cdot T + FP \cdot t_d)$. If there exists a point within distance at most D' from our query, then we return an answer with probability at least $1 - (1 - p_1^r)^b$.

Example 4.5.11. Consider the (0.4, 0.7, 0.999, 0.007)-sensitive family of Figure 4.3. This function has been built with AND+OR construction with parameters r = 10 and b = 1200 taking as starting point the (0.4, 0.7, 0.6, 0.3)-sensitive hash function of Figure 4.3 (in fact, $1 - (1 - 0.6^r)^b \approx 0.999$ and $1 - (1 - 0.3^r)^b \approx 0.007$). We can therefore use this hash to solve the NNS problem with threshold D = 0.7. Lemma 4.5.10 states that at most $FP = m \cdot b \cdot p_2^r \approx 0.007 \cdot m$ false positives need to be explicitly checked against our query (compare this with a naive strategy that compares 100% of the m points with the query). Moreover, if at least one point within distance D' = 0.4 from our query exists, we will return a point within distance 0.4 with probability at least $1 - (1 - 0.6^r)^b \approx 0.999$. The data structure uses space proportional to b = 1200 words (a few kilobytes) for each data point; note that, in big data scenarios, each data point (for example, a document) is likely to use much more space than that so this extra space is negligible.

Chapter 5

Algorithms on data streams

A data stream is a sequence $x = x_1, x_2, \ldots, x_m$ of elements (without loss of generality, integers from the range [1, n]). We receive these elements one at a time, from x_1 to x_m . Typically, m is too large and we cannot keep all the stream in memory. The goal of streaming algorithms is to compute useful statistics on the stream while using as little memory as possible (usually, poly-logarithmic in m and n).

A streaming algorithm is evaluated on these parameters:

- 1. Memory used (as a function of, e.g., stream length m and universe size n).
- 2. Delay per element: the worst-case time taken by the algorithm to process each stream element.
- 3. Probability of obtaining a correct solution or a good approximation of the correct result.
- 4. Approximation ratio (e.g. the value returned by the algorithm is a $(1 \pm \epsilon)$ approximation of the correct answer, for a small $\epsilon \ge 0$).

A nice introduction to data sketching and streaming is given in [12].

5.1 Pattern matching

The first example of stream statistic we consider is *pattern matching*. Say the elements x_i belong to some alphabet Σ : the stream is a string of length m over Σ . Suppose we are given a pattern $y = y_1 y_2 \dots y_n \in \Sigma^n$. The pattern's length n is smaller than m, but also n could be very large (so that y too does not fit in memory or cache). The question we tackle in this section is: how many times does y appear in x as a substring $y = x_i x_{i+1} \dots x_{i+n-1}$?

Example 5.1.1 (Intrusion Detection and Prevention Systems (IDPSs)). *IDPSs are software tools* that scan network traffic in search of known patterns such as virus fragments or malicious code. The searched patterns are usually very numerous, so the memory usage and delay of the used pattern matching algorithm is critical. Ideally, the algorithm should work entirely in cache in order to achieve the best performance. See also the paper [25].

5.1.1 Karp-Rabin's algorithm

Rabin's hashing is the main tool we will use to solve the problem. First, we note that the technique itself yields a straightforward solution, even though in O(n) space. In the next section we refine this solution to use $O(\log n)$ space.

Suppose we have processed the stream up to x_1, \ldots, x_i $(i \ge n)$ and that we know the hash values $\kappa_{q,z}(x_{i-n+1}x_{i-n+2}\ldots x_i)$ and $\kappa_{q,z}(y)$. By simply comparing these two hash values (in constant time)

we can discover whether or not the patter occurs in the last n stream's characters. The crucial step is to update the hash of the stream when a new element x_{i+1} arrives. This is not too hard: we have to subtract character x_{i-n+1} from the stream's hash and add the new character x_{i+1} . This can be achieved as follows:

 $\kappa_{q,z}(x_{i-n+2}x_{i-n+2}\dots x_{i+1}) = (\kappa_{q,z}(x_{i-n+1}x_{i-n+2}\dots x_i) - x_{i-n+1} \cdot z^{n-1}) \cdot z + x_{i+1} \mod q$

The value $z^{n-1} \mod q$ can be pre-computed, so the above operation takes constant time. Note that, since we need to access character x_{i-n+1} , at any time the algorithm must keep the last n characters seen in the stream, thereby using O(n) space.

Analysis

Note that, if there are no collisions between the pattern and all the $m - n + 1 \leq m$ stream's substrings of length n, then the algorithm returns the correct result (number of occurrences of the pattern in the stream). From Section 4.1, the probability that the pattern collides with any of those substrings is at most n/q. By union bound, the probability that the pattern collides with at least one substring is $mn/q \leq m^2/q$. We want this to happen with small (inverse polynomial probability): this can be achieved by choosing a prime q in the range $[m^{c+2}, 2 \cdot m^{c+2}]$, for any constant c. Such a prime (and therefore the output of Rabin's hash function) can be stored in $O(\log m)$ bits = O(1) words. We obtain:

Theorem 5.1.2. The Karp-Rabin algorithm solves the pattern matching problem in the streaming model using O(n) words of memory and O(1) delay. The correct solution is returned with high (inverse-polynomial) probability $1 - m^{-c}$, for any constant $c \ge 1$ chosen at initialization time.

There exist also deterministic algorithms with O(1) delay and O(n) space. However, as we show in the next section, Karp-Rabin's randomization enables an exponentially more space-efficient solution.

5.1.2 Porat-Porat's algorithm

The big disadvantage of Karp-Rabin's algorithm is that it uses too much memory: O(n) words per pattern. In this section we study an algorithm described by Benny Porat and Ely Porat in [35] that uses just $O(\log n)$ words of space and has $O(\log n)$ delay per stream's character ¹. Other algorithms are able to reduce the delay to the optimal O(1) (see [6]). For simplicity, assume that n is a power of two: $n = 2^e$ for some $e \ge 0$. The algorithm can be generalized to any n in a straightforward way. The overall idea is to:

- Keep a counter occ initialized to 0, storing the number of occurrences of y found in x.
- Keep the hashes of all $1 + e = 1 + \log_2 n$ prefixes of y whose length is a power of two.
- Keep the occurrences of those prefixes of y on the stream, working in e levels: level $0 \le i < e$ records all occurrences of the prefix $y[1, 2^i]$ in a window containing the last 2^{i+1} stream's characters. Using a clever argument based on string periodicity, show that this information can be "compressed" in just O(1) space per level ($O(\log n)$ space in total).
- Before the new character x_j arrives: for every level i > 0, if position $p = j 2^{i+1}$ (the oldest position in the window of level i) was explicitly stored because it is an occurrence of $y[1, 2^i]$, then remove it. In such a case, check also if p is an occurrence of $y[1, 2^{i+1}]$ (do this check using fingerprints). If this is the case, then insert p in level i + 1; moreover, if i + 1 = e then we have found an occurrence of y: increment occ.

¹Note that, no matter how large n is, $O(\log n)$ words will fit in cache. $O(\log n)$ delay in cache is by far more desirable than O(1) delay in RAM: the former is hundreds of times faster than the latter.

• When the new character x_j arrives: check if it is an occurrence of y_1 . If yes, push position j to level 0. Moreover, (cleverly) update the hashes of all positions stored in all levels.

Figure 5.1 depicts two steps of the algorithm: before and after the arrival of a new stream character. Algorithm 4 implements one step of the above procedure (hiding details such as compression of the occurrences and update of the hashes, which are discussed below). The window at level i is indicated as W_i and it is a set of positions (integers). We assume that the stream is ended by a character # not appearing in the pattern (this is just a technical detail: by the way we define one update step, this is required to perform the checks one last time at the end of the stream).

Algorithm 4: new_stream_character(x_i)

foreach level $i = 0, \ldots, e - 1$ do if $j - 2^{i+1} \in W_i$ then $W_i \leftarrow W_i - \{j - 2^{i+1}\};$ $w_i \leftarrow \kappa_{q,z}(x[j-2^{i+1},j-1]); \, \textit{//} hash of the full window$ if $\kappa_{q,z}(y[1,2^{i+1}]) == w_i$ then 1 if i == e - 1 then 2 $occ \leftarrow occ + 1;$ 3 else 4 $| W_{i+1} \leftarrow W_{i+1} \cup \{j - 2^{i+1}\};$ $\mathbf{5}$ if $x_i == y_1$ then $W_0 \leftarrow W_0 \cup \{j\};$

Compressing the occurrences

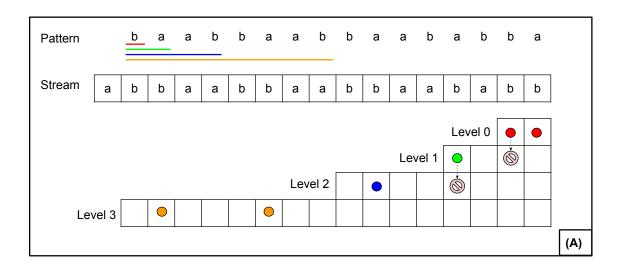
We have $\log n$ levels, however this is not sufficient to claim that the algorithm uses $O(\log n)$ space: in each level *i*, there could be up to 2^i occurrences of the pattern's prefix $y[1, 2^i]$. In this paragraph we show that all the occurrences in a window can be compressed in just O(1) words of space.

The key observation is that, in each level, we store occurrences of the pattern's prefix of length $K = 2^i$ in a window of size $2K = 2^{i+1}$. Now, if there are at least three such occurrences, then at least two of them must overlap. But these are occurrences of the same string $y[1, 2^i]$, so if they overlap the string must be periodic. Finally, if the string is periodic then all its occurrences in the window must be equally-spaced: we have an occurrence every p positions, for some integer p (a period of the string). Then, all t occurrences $W_i = \{r_1, r_2, \ldots, r_t\}$ in the window can be encoded in just O(1) space by storing the first occurrence r_1 , the number t of occurrences, and the period p. This representation is also easy to update (in constant time) upon insertion of new occurrences to the right (which must follow the same rule) and removal of an occurrence to the left. We now formalize this reasoning.

Definition 5.1.3 (Period of a string). Let S be a string of length K. We say that S has period p if and only if S[i] = S[i+p] for all $1 \le p \le K - p$.

Example 5.1.4. The string S = abcabcabcabca, of length <math>K = 13, has periods 3, 6, 9, 12.

Theorem 5.1.5 (Wilf's theorem). Any string having periods p, q and length at least p + q - gcd(p,q) also has gcd(p,q) as a period.



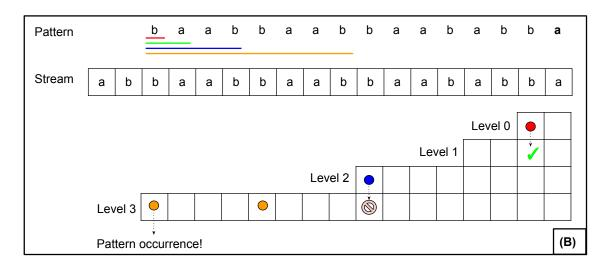


Figure 5.1: Each colored dot at level *i* represents an occurrence of a prefix of length 2^i of the pattern (underlined with corresponding color). (A) We have two such occurrences at level 0, one occurrence at levels 1 and 2, and two occurrences at level 3. Some of these occurrences are candidates that could be promoted to the next level: these are the leftmost occurrences at levels 0 and 1. Unfortunately, none of these occurrences can be promoted since they are not occurrences of a prefix of length 2^{i+1} of the pattern: the leftmost occurrence at level 0 is not an occurrence of "ba" and the occurrence at level 1 is not an occurrence of "baab". They will therefore be eliminated before the next stream's character arrives. (B) A new stream character ("a", in bold) has arrived. All occurrences, except the eliminated ones, have been shifted to the next level. The occurrence at level 0 is indeed an occurrence of "ba", therefore it will be promoted to level 1 before the next stream's character arrives. The occurrence at level 2 is not an occurrence of "baababaab", therefore it will be eliminated. Finally, the leftmost occurrence at level 3 is an occurrence of the full pattern: before removing it from the window, we will increment the counter *occ* and report this new occurrence.

Example 5.1.6. Consider the string above: S = abcabcabcabca. The string has periods 6, 9 (with

gcd(6,9) = 3) and has length 13 > 6 + 9 - 3 = 12. Wilf's theorem can be used to deduce that the string must also have period gcd(6,9) = 3.

Wilf's theorem can be used to prove the following (exercise):

Lemma 5.1.7. Let P be a string of length K, and S be a string of length 2K. If P occurs in S at positions $r_1 < r_2 < \cdots < r_t$, with $t \ge 3$, then $r_{i+1} = r_i + p$, where $p = r_2 - r_1$.

The lemma provides a compressed representation for all the occurrences $W_i = \{r_1, r_2, \ldots, r_t\}$ in the window at each level *i*: just record (r_1, t, p) . This representation is easy to update in constant time when r_1 is removed from W_i and when a new occurrence r_{t+1} (greater than r_t) is inserted into W_i (these are the only two updates we perform on the sets W_i).

Updating the fingerprints

The last thing to show is how to efficiently compute $w_i = \kappa_{q,z}(x[j-2^{i+1}, j-1])$ at level *i* (needed at Line 1 of the algorithm), that is, the fingerprint of the whole window when the first occurrence stands at the beginning of the window: $r_1 = j - 2^{i+1}$. Consider the window W_i at level *i*, and the two smallest positions $r_1, r_2 \in W_i$. Let x = x[1, j-1] be the current stream. We keep in memory three fingerprints (see Figure 5.2):

- (A) $\kappa_{q,z}(x)$: the fingerprint of the whole stream.
- (B) $\kappa_{q,z}(x[r_1, r_2 1])$: the fingerprint of the stream's substring standing between r_1 (included) and r_2 (excluded), whenever W_i contains at least two positions.
- (C) $\kappa_{q,z}(x[1, r_1 1])$: the fingerprint of the stream's prefix ending at $r_1 1$, whenever W_i contains at least one position.

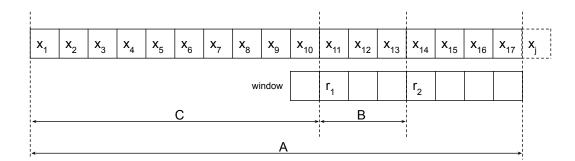


Figure 5.2: For each level (window), we keep three fingerprints: A (full stream, unique for all windows), B (string between first two pattern's occurrences), and C (from beginning of the stream to the first pattern's occurrence).

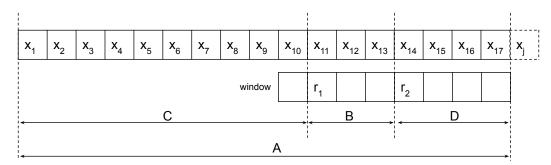
Knowing A,B, and C we can easily compute the fingerprint w_i of the whole window when $r_1 = j - 2^{i+1}$:

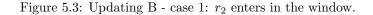
$$w_i = A - C \cdot z^{2^{i+1}} \mod q$$

Note that $z^{2^{i+1}} \mod q$ can easily be pre-computed for any $i \leq \log n$ at the beginning of the algorithm using the recurrence $z^{2^{i+1}} = (z^{2^i})^2$. We now show how to update the three fingerprints A, B, C.

Updating A Fingerprint A - the full stream - can be updated very easily in constant time each time a new stream character arrives (see Section 4.1).

Updating B - case 1 B needs to be updated in two cases. The first case happens when r_2 enters in the window (before that, only r_1 was in the window): see Figure 5.3. Then, notice that $x[r_2, j-1] = y[1, 2^i]$, so we have the fingerprint $D = \kappa_{q,z}(y[1, 2^i]) = \kappa_{q,z}(x[r_2, j-1])$.





It follows that B can be computed as:

$$B = \left(A - D - C \cdot z^{|D| + |B|}\right) \cdot z^{-|D|} \mod q$$

In the above equation, the quantity $z^{|D|+|B|} \equiv_q z^{2^i+(r_2-r_1)}$ can be computed one step at a time (i.e. multiplying z by itself $2^i + (r_2 - r_1)$ times modulo q) while the stream characters between r_1 and $r_2 + 2^i - 1$ arrive (constant time per character per level). The log n values $z^{-|D|} = z^{-2^i} \mod q$ can be pre-computed before the stream arrives in $O(\log m)$ time as follows. $z^{2^{i+1}} \equiv_q (z^{2^i})^2$, and $z^{-2^i} \mod q$ can be computed in $O(\log q) = O(\log m)$ time using the equality $a^{-1} \equiv_q a^{q-2}$ and fast exponentiation: $z^{-2^i} \equiv_q z^{2^i \cdot (q-2)}$.

Updating B - case 2 The second case where we need to update B is when r_1 exits the window and r_3 is in the window: B should become the fingerprint of the string between r_2 and r_3 . See Figure 5.4.

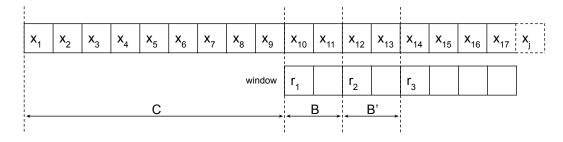


Figure 5.4: Updating B - case 2: r_1 exits the window and r_3 is in the window.

It turns out that in this case nothing needs to be done: The new fingerprint is B' = B. To see this, note that (1) $r_3 - r_2 = r_2 - r_1$ by Lemma 5.1.7, and (2) r_1 and r_2 are both occurrences of the same string of length 2^i . Since $r_2 - r_1 \leq 2^i$, then $x[r_1, r_2 - 1] = x[r_2, r_3 - 1]$.

Updating C - case 1 C needs to be updated in two cases. The first case happens when r_1 enters in the window (before that, the window was empty: $W_i = \emptyset$). See Figure 5.5. As in case B1, notice that we have the fingerprint $D = \kappa_{q,z}(y[1, 2^i]) = \kappa_{q,z}(x[r_1, j - 1])$.

Then:

$$C = (A - D) \cdot z^{-|D|} \mod q$$

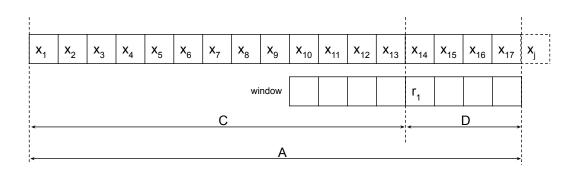


Figure 5.5: Updating C - case 1: r_1 enters in the window.

Updating C - case 2 The last case to consider is when r_1 exits the window and r_2 is in the window. See Figure 5.6.

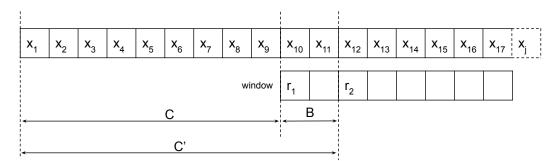


Figure 5.6: Updating C - case 2: r_1 exits the window and r_2 is in the window.

This is achieved as follows:

$$C' = C \cdot z^{|B|} + B \mod q$$

where $z^{|B|} \equiv_q z^{r_2-r_1}$ is computed as $z^{r_2-r_1} \equiv_q z^{2^i+(r_2-r_1)} \cdot z^{-2^i}$ (both computed as in case B).

Final result

Observe that each fingerprint update can be performed in constant time (per level, thus $O(\log n)$ time per stream's character). We obtain:

Theorem 5.1.8. Let m be the stream's length and $n \leq m$ be the pattern's length. Porat-Porat's algorithm solves the pattern matching problem in the streaming model using $O(\log n)$ words of memory and $O(\log n)$ delay. The correct solution is returned with high (inverse-polynomial) probability $1-m^{-c}$, for any constant $c \geq 1$ chosen at initialization time.

Breslauer and Galil in [6] reduced the delay to O(1) while still using $O(\log n)$ words of space.

5.1.3 Extension to approximate pattern matching

We describe a modification of Porat-Porat's algorithm that allows finding all stream occurrences $x_{i,n} = x_i \dots x_{i+n-1}$ of a pattern $y = y_1 \dots y_n$ such that $d_H(x_{i,n}, y) \leq k$ for any parameter k, where d_H is the Hamming distance between strings.

For simplicity, we first describe the algorithm for k = 1, i.e. zero or one mismatch between the pattern and the stream. Let $y_{i:d} = y_i \ y_{i+d} \ y_{i+2d} \dots$ In other words, $y_{i:d}$ is the sub-pattern built by extracting one every d characters from y, starting from character y_i . We call $y_{i:d}$ a *shift* of y.

Consider two strings x and y, both of the same length n. Clearly, x = y if and only if $x_{i:d} = y_{i:d}$ for all i = 1, ..., d. Assume now that $d_H(x, y) = 1$. Then, note that the error is captured by exactly one of the d shifts: there exists one $i' \in [1, d]$ such that $x_{i':d} \neq y_{i':d}$, and $x_{i:d} = y_{i:d}$ for all $i \neq i'$.

Example 5.1.9. Let $x = ab\underline{r}acadabra$ and $y = ab\underline{b}acadabra$, with $d_H(x, y) = 1$ (the mismatch is underlined). Pick d = 2 and consider the two shifts (per word) $x_{1:2} = arcdba$, $x_{2:2} = baaar$, $y_{1:2} = abcdba$, $y_{2:2} = baaar$. Then:

- $x_{1:2} \neq y_{1:2}$
- $x_{2:2} = y_{2:2}$

What if $d_H(x, y) = k > 1$? Then, the number of shifts i' such that $x_{i':d} \neq y_{i':d}$ could be *smaller* than k (but never larger). Notice that this happens precisely when the distance |j' - j| between two mismatches $x_j \neq y_j$ and $x_{j'} \neq y_{j'}$ is a multiple of d.

Example 5.1.10. Let x = abracadabra and y = abbacaabra, with $d_H(x, y) = 2$ (the two mismatches are underlined). Pick d = 2 and consider the two shifts (per word) $x_{1:2} = arcdba$, $x_{2:2} = baaar$, $y_{1:2} = abcaba$, $y_{2:2} = baaar$. Then:

- $x_{1:2} \neq y_{1:2}$
- $x_{2:2} = y_{2:2}$

In particular, the Hamming distance is 2 but only one of the two shifts generates a mismatch. This happens because the two mismatches are distanced 4 positions, which is a multiple of d = 2.

It is easy to see that the above issue does not happen if d does not divide the distance between the two mismatches.

Example 5.1.11. Let $x = ab\underline{r}aca\underline{d}abra$ and $y = ab\underline{b}aca\underline{a}abra$, with $d_H(x, y) = 2$ (the two mismatches are underlined). Pick d = 3 and consider the three shifts (per word) $x_{1:3} = aadr$, $x_{2:3} = bcaa$, $x_{3:3} = rab$, $y_{1:3} = aaar$, $y_{2:3} = bcaa$, $y_{3:3} = bab$. Then:

- $x_{1:3} \neq y_{1:3}$
- $x_{2:3} = y_{2:3}$
- $x_{3:3} \neq y_{3:3}$

Now, two shifts generates a mismatch.

This property can be summarized in a corollary:

Corollary 5.1.11.1. Let x, y be two words of length n, and consider their d shifts $x_{i:d}, y_{i:d}$ for $i = 1, \ldots, d$. Then:

- If $d_H(x, y) = 0$, then $x_{i:d} = y_{i:d}$ for all i = 1, ..., d.
- If $d_H(x, y) = 1$, then $x_{i:d} \neq y_{i:d}$ for exactly one $i \in [1, d]$.
- If $d_H(x,y) > 1$, then $x_{i:d} \neq y_{i:d}$ for at least two values $i \in [1,d]$, provided that there exist two mismatches whose distance |j j'| is not a multiple of d.

Consider the distance |j - j'| between (the positions of) any two mismatches between x and y. Consider moreover the smallest $\lceil \log_2 n \rceil$ prime numbers $P = \{p_1, p_2, \ldots, p_{\lceil \log_2 n \rceil}\}$. Clearly, |j - j'| cannot be a multiple of all numbers in P: this would imply that $|j - j'| \ge \prod_{p \in P} p > n$. This immediately suggests an algorithm for pattern matching at Hamming distance at most 1 between two strings x, y of length n:

- 1. For each $d \in P = \{p_1, p_2, \dots, p_{\lceil \log_2 n \rceil}\}$, do the following:
- 2. For each i = 1, ..., d, compare $x_{i:d}$ and $y_{i:d}$. If at least two values of $i \in [1, d]$ are such that $x_{i:d} \neq y_{i:d}$, then exit and output " $d_H(x, y) > 1$ ".
- 3. If step (2) never exits, then output " $d_H(x, y) \leq 1$ ".

It is straightforward to adapt the above algorithm to the case where x is streamed and |x| = m > n: just break the stream into d sub-streams (i.e. $x_i \ x_{i+d} \ x_{i+2d} \dots$, for all $i = 1, \dots, d$), for every $d \in P$. This allows implementing the comparisons $x_{i:d} \stackrel{?}{=} y_{i:d}$ using Porat-Porat's algorithm. Note that we run $O(\log^2 n)$ parallel instances of Porat-Porat's algorithm. We obtain:

Theorem 5.1.12. Let m be the stream's length and $n \leq m$ be the pattern's length. The above modification of Porat-Porat's algorithm finds all occurrences of the pattern at Hamming distance at most 1 in the stream using $O(\log^3 n)$ words of memory and $O(\log^3 n)$ delay. The correct solution is returned with high probability.

We can easily extend the above idea to $k \ge 1$ mismatches. Assume that $d_H(x, y) > k$. Consider any group of k + 1 mismatches between x and y, at positions $i_1 < \cdots < i_{k+1}$. We want to find a prime number $d \ge k + 1$ such that d does not divide $i_j - i_{j'}$, for all $1 \le j' < j \le k + 1$. Then, we are guaranteed that $x_{i:d} \ne y_{i:d}$ for at least k + 1 shifts i, since no pair of mismatches $i_j, i_{j'}$ can fall in the same shift (which would imply that d divides $|i_j - i_{j'}|$). Note: we require that d is greater than or equal to k + 1 because the number of shifts is d and we need at least k + 1 distinct mismatching shifts of x and y in order to detect Hamming distance > k.

The integer d does not divide $i_j - i_{j'}$ for all $1 \le j' < j \le k+1$ if and only if d does not divide their product $\prod_{1\le j'< j\le k+1}(i_j - i_{j'}) \le n^{(k+1)^2}$. We will surely find such an integer d in the set P of the smallest $\log_2 n^{(k+1)^2} = O(k^2 \log n)$ prime numbers greater than or equal to k+1 (actually, we could slightly improve this analysis: since each prime is larger than or equal to k, the number of such primes is at most $\log_k n^{(k+1)^2} = O(\frac{k^2 \log n}{\log k})$. The pattern matching algorithm works exactly as in the case k = 1, except that we now look for a prime $d \in P$ such that $x_{i:d} \ne y_{i:d}$ for at least k+1 values of $i \in [1, d]$. We obtain (the notation $\tilde{O}(\cdot)$ hides polylog(n) multiplicative factors):

Theorem 5.1.13. The above modification of Porat-Porat's algorithm finds all occurrences of the pattern at Hamming distance at most k in the stream using $\tilde{O}(k^4)$ words of memory and $\tilde{O}(k^4)$ delay. The correct solution is returned with high probability.

In their original article [35], Porat and Porat describe a more efficient solution of $\tilde{O}(k^3)$ space and $\tilde{O}(k^2)$ delay. Clifford et al. in [10] improved this to $\tilde{O}(\sqrt{k})$ delay and $\tilde{O}(k^2)$ space. These bounds were further improved in [11] to $\tilde{O}(\sqrt{k})$ delay and $\tilde{O}(k)$ space. The authors of [11] prove that these latter bounds are optimal (up to poly-logarithmic factors).

5.2 Probabilistic counting

Consider the basic task of counting. In order to count up to m we clearly need $\log m$ bits (logarithms are base 2). What if we allow for a 2-approximation, that is, we allow our register to be off by at most a factor of two? then, it is easy to see that $\log \log m$ bits are sufficient: instead of storing our number x < m, we store the largest power of two not exceeding it: $2^y \le x$, with $y = \lfloor \log x \rfloor$.

Since y takes integer values between 0 and $\log m$, it only takes at most $\log \log m$ bits to store it. In general, we may fix a relative error $0 < \epsilon \leq 1$ and approximate x with the largest power of $(1 + \epsilon)$ not exceeding it: $(1 + \epsilon)^y \leq x$, with $y = \lfloor \log_{1+\epsilon} x \rfloor = \lfloor \frac{\log x}{\log(1+\epsilon)} \rfloor$. Then, y requires just $\log \log m - \log \log(1 + \epsilon) \leq \log \log m + O(\log(\epsilon^{-1}))$ bits to be stored (logarithms are base 2 unless otherwise specified; we used the bound $\log(1 + \epsilon) \geq \frac{1}{1/\epsilon + 1/2}$ and assumed $0 < \epsilon < 1$) and is a ϵ -approximation of x.

Example 5.2.1. Suppose we allow for a 10% relative error (i.e. $\epsilon = 0.1$). Then, we need approximately just log log m + 3 bits. What is the largest number we can store in 8 bits? Solving log log m + 3 = 8 we obtain log log m = 5, i.e. we can store a number as large as $2^{2^5} = 2^{32}$ with 10% relative error.

While the above reasoning shows how one can store approximately a large counter in a small number of bits, it does not show how to *increment* such counter: in real-case applications, we may wish to start from an approximate counter initialized with 0 and increase it one unit at a time (for example, every time a certain event occurs). In the next section we see that this goal can be achieved by using *randomization*, incrementing the counter with some small probability.

5.2.1 Morris' algorithm

In 1978 Robert Morris², a computer scientist working at Bell labs, faced the problem of counting large numbers using very small (8 bits) registers. Using just 8 bits, the largest number that can be stored (without skipping any positive integer) is clearly 255. However, as seen above, this is true only if we wish to store *exact* counts; if we allow for some error, then the register can actually hold larger numbers. Algorithm 5 shows the basic algorithm devised by Morris, first described in [31]. The algorithm uses just one register (X) and its failure probability $1/(2\epsilon^2)$ makes it useful only for $\epsilon > 1/\sqrt{2}$, since otherwise the bound on the failure probability $1/(2\epsilon^2)$ is larger than one (thus not meaningful). In the next sections we will initialize several parallel versions of the algorithm to further boost the success probability.

Algorithm 5: Morris

input : A stream of *m* events and a desired relative error $0 < \epsilon \le 1$ **output:** A $(1 \pm \epsilon)$ -approximation \hat{m} of the number *m* of events in the stream, with failure probability $1/(2\epsilon^2)$

1 Initialize a register X = 0;

2 For each event to be counted: increment X with probability 2^{-X} ;

3 Finally, output $2^X - 1$;

5.2.2 Analysis

This analysis of the algorithm has been adapted from [24, 34, 21]. We first prove that the estimator $2^{X} - 1$ returned by the algorithm is unbiased:

Lemma 5.2.2. $E[2^X - 1] = m$

Proof. We proceed by induction on m. Let us denote with X_i the register's content after event i. For m = 0, we have $X_0 = 0$ and $E[2^{X_0} - 1] = 0$ so we are done. Assume inductively that the claim holds for m, i.e. $E[2^{X_m} - 1] = m$ (equivalently, $E[2^{X_m}] = m + 1$). Then, applying the law of total

²https://en.wikipedia.org/wiki/Robert_Morris_(cryptographer)

expectation to the partition $\{X_m = i\}$ of the event space we have:

$$E[2^{X_{m+1}} - 1] = E[2^{X_{m+1}}] - 1$$

= $\left(\sum_{i=0}^{\infty} P(X_m = i) \cdot E[2^{X_{m+1}} \mid X_m = i]\right) - 1$

Observe that

$$E[2^{X_{m+1}} \mid X_m = i] = P(X_m = i \text{ is incremented}) \cdot 2^{i+1} + P(X_m = i \text{ is not incremented}) \cdot 2^i$$
$$= 2^{-i} \cdot 2^{i+1} + (1 - 2^{-i}) \cdot 2^i$$
$$= 2^i + 1$$

so:

$$E[2^{X_{m+1}} - 1] = \left(\sum_{i=0}^{\infty} P(X_m = i) \cdot (2^i + 1)\right) - 1$$

= $\left(\sum_{i=0}^{\infty} P(X_m = i) \cdot 2^i + \sum_{i=0}^{\infty} P(X_m = i)\right) - 1$
= $\sum_{i=0}^{\infty} P(X_m = i) \cdot 2^i$
= $E[2^{X_m}] = m + 1$

Having established that the expected value of our estimator is exactly the count m that we wish to store, we only miss to establish how much a single realization of the estimator can differ from the expected value. We first compute the estimator's variance:

Lemma 5.2.3. $Var[2^X - 1] \le m^2/2$

Proof.

$$Var[2^{X} - 1] = E[((2^{X} - 1) - m)^{2}]$$

= $E[(2^{X} - (m + 1))^{2}]$
= $E[2^{2X}] - 2(m + 1)E[2^{X}] + (m + 1)^{2}$
= $E[2^{2X}] - (m + 1)^{2}$
(5.1)

Let X_m denote the value of our register after seeing m events. We now compute $E[2^{2X_m}]$ and plug it into Equation 5.1.

$$\begin{split} E[2^{2X_m}] &= \sum_{i=0}^{\infty} P(X_m = i) \cdot 2^{2i} \\ &= \sum_{i=0}^{\infty} 2^{2i} \cdot \left(P(X_{m-1} = i - 1) \cdot 2^{-(i-1)} + P(X_{m-1} = i) \cdot (1 - 2^{-i}) \right) \\ &= \sum_{i=0}^{\infty} 2^{i+1} \cdot P(X_{m-1} = i - 1) + \sum_{i=0}^{\infty} 2^{2i} \cdot P(X_{m-1} = i) - \sum_{i=0}^{\infty} 2^i \cdot P(X_{m-1} = i) \\ &= \sum_{i=0}^{\infty} 4 \cdot 2^{i-1} \cdot P(X_{m-1} = i - 1) + \sum_{i=0}^{\infty} 2^{2i} \cdot P(X_{m-1} = i) - \sum_{i=0}^{\infty} 2^i \cdot P(X_{m-1} = i) \\ &= 4 \cdot E[2^{X_{m-1}}] + E[2^{2X_{m-1}}] - E[2^{X_{m-1}}] \\ &= 3 \cdot E[2^{X_{m-1}}] + E[2^{2X_{m-1}}] \\ &= 3m + E[2^{2X_{m-1}}] \end{split}$$

The above yields a recursive definition: denoting $E_m = E[2^{2X_m}]$, we have $E_m = 3m + E_{m-1}$. Since $E_0 = E[2^{2 \cdot 0}] = 1$, this series expands to $E_m = \sum_{i=1}^m 3i + 1 = \frac{3m(m+1)}{2} + 1$. We can finally plug this

into Equation 5.1 and obtain

$$Var[2^{X} - 1] = E[2^{2X}] - (m+1)^{2}$$

= $\frac{3m(m+1)}{2} + 1 - (m+1)^{2}$
= $(m^{2} - m)/2 \le m^{2}/2$

To conclude, we apply the mean and median tricks: Corollary 2.2.5.2 and Theorem 2.2.6. These two results require choosing $s = \frac{3Var[2^X-1]}{E[2^X-1]^2\epsilon^2} = \frac{3m^2/2}{m^2\epsilon^2} = \frac{3}{2\epsilon^2}$ and $t = 72\ln(1/\delta)$ and running $s \cdot t \in \Theta(\epsilon^{-2}\ln(1/\delta))$ independent instances of Algorithm 5. Note that register X in Algorithm 5 stores a number whose expected value is $\log m$, so it requires on expectation $\log \log m$ bits. We can state our final result:

Theorem 5.2.4. For any desired relative error $\epsilon > 0$ and failure probability $\delta > 0$, Morris' algorithm uses $O\left(\epsilon^{-2}\log(1/\delta)\log\log m\right)$ bits on expectation and, with probability at least $1 - \delta$, counts numbers up to m with relative error at most ϵ , i.e. it returns a value (random variable) \hat{Y} such that:

$$P(|Y - m| \ge m \cdot \epsilon) \le \delta$$

5.3 Counting distinct elements

In this section we consider the following problem. Suppose we observe a stream of m integers $x_1, x_2, x_3, \ldots, x_m$ (arriving one at a time) from the interval $x_i \in [1, n]$ and we want to count the number of *distinct* integers in the stream, i.e. $d = |\{x_1, x_2, \ldots, x_m\}|$. We cannot afford to use too much memory (and m and d are very large — typically in the order of billions).

Here are reported some illuminating examples of the practical relevance of the count-distinct problem. Some of these examples are taken from the paper [16].

Example 5.3.1 (DoS attacks). Denial of Service attacks can be detected by analyzing the number of distinct flows (source-destination IP pairs contained in the headers of TCP/IP packets) passing through a network hub in a specific time interval. The reason is that typical DoS software use large numbers of fake IP sources; if they were to use few IP sources, then those sources could be easily identified (and blocked) because of the large traffic they must generate in order for the DoS attack to be effective.

Example 5.3.2 (Spreading rate of a worm). Worms are self-replicating malware whose goal is to spread to as many computers as possible using a network (e.g. the Internet) as medium. In order to count how many computers have been infected by the worm, one needs to (1) filter packets containing the worm's code, and (2) count the number of distinct source IPs in the headers of those packets. From https://www.caida.org/archive/code-red/ (an analysis of the spread of the Code-Red version 2 worm between midnight UTC July 19, 2001 and midnight UTC July 20, 2001):

"On July 19, 2001 more than 359,000 computers were infected with the Code-Red (CRv2) worm in less than 14 hours. At the peak of the infection frenzy, more than 2,000 new hosts were infected each minute."

Example 5.3.3 (Distinct IPs/post views). Suppose we wish to count how many people are visiting our web site. Then, we need to count how many distinct IP numbers are connecting to the server that hosts the web site. The same problem occurs with post views; in this case, the problem is more serious since the problem must be solved for each post! Reddit uses a randomized cardinality estimation algorithm (HLL) to count post views: https://www.redditinc.com/blog/view-counting-at-reddit/.

5.3.1 Naive solutions

A first naive solution to the count-distinct problem is to keep a bitvector B[1,n] of n bits, initialized with all 0's. Then it is sufficient to set $B[x_i] = 1$ for each element x_i of the stream. Finally, we count the number of 1's in the bitvector. If n is very large (like in typical applications), this solution uses too much space. A second solution could be to store the stream elements in a self-balancing binary search tree or in a hash table with dynamic re-allocation. This solution uses $O(d \log n)$ bits of space, which could still be too much if the number d of distinct elements is very large. In the next sections we will see how to compute an approximate answer within *logarithmic* space. We first discuss an idealized algorithm, which however assumes a uniform hash function and thus cannot actually be implemented in small space. Then, we study a practical variant (bottom-k) which only requires pairwise-independent hash functions and can thus be implemented in truly logarithmic space.

5.3.2 Idealized Flajolet-Martin's algorithm

The following solution is an idealized version (requiring totally uniform hash functions) of the algorithm described by Flajolet and Martin in [19]. Let [1, n] denote the range of integers $1, 2, \ldots, n$ and [0, 1] denote the range of all real values between 0 and 1, included. We use a uniform hash function $h : [1, n] \rightarrow [0, 1]$. Note that such a function actually requires $\Theta(n)$ words of space to be stored, see Section 2.3: the algorithm is not practical, but we describe it for its simplicity.

Algorithm 6: FM

input : A stream of integers x_1, \ldots, x_m .

output: An estimate \hat{d} of the number of distinct integers in the stream.

- **2** For each stream element x, update $y \leftarrow \min(y, h(x))$;
- **3** When the stream ends, return the estimate $d = \frac{1}{u} 1$;

Intuitively, why does FM work? First, note that repeated occurrences of some integer x in the stream will yield the same hash value h(x). Since h is uniform, we end up drawing d uniform real numbers $y_1 < y_2 < \cdots < y_d$ in the interval $[0,1]^3$. At the end, the algorithm returns $1/y_1 - 1$. The more distinct y_i 's we see, the more likely it is to see a smaller value. In particular, h will spread the y_i 's uniformly in the interval [0,1]; think, for a moment, about the most "uniform" (regular) way to spread those numbers in [0,1]: this happens when the intervals $[0,y_1]$, $[y_i,y_{i+1}]$, $[y_d,1]$ have all the same length $y_{i+1} - y_i = y_1 - 0 = y_1 = 1/(d+1)$. But then, our claim $1/y_1 - 1 = d$ follows. It turns out that this is true also on average (not just in this idealized "regular" case): the average distance between 0 and the smallest hash y_1 seen in the stream is precisely 1/(d+1). Next, we prove this intuition.

Lemma 5.3.4. Let $y = \min\{h(x_1), \ldots, h(x_m)\}$. Then, E[y] = 1/(d+1). *Proof.*

$$E[y] = \int_0^1 P(y \ge \lambda) \, d\lambda \qquad \text{Lemma } 2.1.8$$
$$= \int_0^1 P(\forall x_i : h(x_i) \ge \lambda) \, d\lambda$$
$$= \int_0^1 (1 - \lambda)^d \, d\lambda \qquad h \text{ is uniform}$$
$$= -\frac{(1 - \lambda)^{d+1}}{d+1} \Big|_0^1$$
$$= \frac{1}{d+1}$$

³Note that we can safely assume $x \neq y \Rightarrow h(x) \neq h(y)$: since we draw uniform numbers on the real line, the probability that h(x) = h(y) is zero.

¹ Initialize y = 1;

Unfortunately, in general $E[1/y] \neq 1/E[y]$ so it is not true that $E[\hat{d}] = E[1/y-1] = d$. Technically, we say that \hat{d} is not an unbiased estimator for d. On the other hand, if y is very close to 1/(d+1), then intuitively also \hat{d} will be very close to d. We will prove this intuition by studying the relative error of y with respect to 1/(d+1), and then turn this into a relative error of \hat{d} with respect to d.

Lemma 5.3.5. Let $y = \min\{h(x_1), \ldots, h(x_m)\}$. Then, $Var[y] \le 1/(d+1)^2$.

Proof. We use the equality $Var[y] = E[y^2] - E[y]^2$. We know that $E[y]^2 = 1/(d+1)^2$. We compute $E[y^2]$ as follows:

$$\begin{split} E[y^2] &= \int_0^1 P(y^2 \ge \lambda) \, d\lambda \\ &= \int_0^1 P(y \ge \sqrt{\lambda}) \, d\lambda \\ &= \int_0^1 (1 - \sqrt{\lambda})^d \, d\lambda \end{split}$$

We can solve the latter integral by the substitution $u = 1 - \sqrt{\lambda}$. We have $\lambda = (1 - u)^2$ and $\frac{d\lambda}{du} = d(1 - u)^2/du = -2(1 - u)$, so $d\lambda = -2(1 - u) du$. Also, note that u = 0 for $\lambda = 1$ and u = 1 for $\lambda = 0$ so the integral's interval switches. By applying the substitution we obtain:

$$E[y^{2}] = \int_{0}^{1} (1 - \sqrt{\lambda})^{d} d\lambda$$

$$= \int_{1}^{0} -2(1 - u)u^{d} du$$

$$= -2\left(\int_{1}^{0} u^{d} du - \int_{1}^{0} u^{d+1} du\right)$$

$$= -2\left(\frac{u^{d+1}}{d+1}\Big|_{1}^{0} - \frac{u^{d+2}}{d+2}\Big|_{1}^{0}\right)$$

$$= -2\left(-\frac{1}{d+1} + \frac{1}{d+2}\right)$$

$$= \frac{2}{d+1} - \frac{2}{d+2}$$

To conclude:

$$Var[y] = E[y^2] - E[y]^2$$

= $\frac{2}{d+1} - \frac{2}{d+2} - \frac{1}{(d+1)^2}$
= $\frac{2(d+2) - 2(d+1)}{(d+1)(d+2)} - \frac{1}{(d+1)^2}$
= $\frac{2}{(d+1)(d+2)} - \frac{1}{(d+1)^2}$
 $\leq \frac{2}{(d+1)^2} - \frac{1}{(d+1)^2}$
= $\frac{1}{(d+1)^2}$

We run s independent instances of algorithm 6, for a parameter $s \ge 1$ to be determined later, and take the average $y' = \frac{1}{s} \sum_{i=1}^{s} y_i$ of their internal registers y_1, \ldots, y_s . Boosted Chebyshev (Lemma 2.2.3) gives:

$$P\left(\left|y'-\frac{1}{d+1}\right| > \frac{\epsilon}{d+1}\right) \le \frac{1}{(d+1)^2} \cdot \frac{(d+1)^2}{s\epsilon^2} = \frac{1}{s\epsilon^2}$$

We define $\hat{d}' = 1/y' - 1$. How much does this value differ from the true value d? Note that the above inequality gives us $\frac{1-\epsilon}{d+1} \leq y' \leq \frac{1+\epsilon}{d+1}$ with probability at least $1 - \frac{1}{s\epsilon^2}$. Let us assume $0 < \epsilon < 1/2$. In this range, the following inequality holds: $\frac{1}{1-\epsilon} \leq 1+2\epsilon$. We have:

$$\frac{1}{y'} - 1 \leq \frac{d+1}{1-\epsilon} - 1$$

$$\leq (1+2\epsilon)(d+1) - 1$$

$$= d + 2\epsilon d + 2\epsilon$$

$$\leq d + 4\epsilon d$$

$$= d(1+4\epsilon)$$

Similarly, in the interval $0 < \epsilon < 1/2$ the following inequality holds: $\frac{1}{1+\epsilon} \ge 1-\epsilon$. We have:

$$\frac{1}{y'} - 1 \geq \frac{d+1}{1+\epsilon} - 1$$
$$\geq (1-\epsilon)(d+1) - 1$$
$$\geq d(1-2\epsilon)$$
$$\geq d(1-4\epsilon)$$

Thus, d' is a $(1 \pm 4\epsilon)$ approximation of d with probability at least $1 - 1/(s\epsilon^2)$ for any $0 < \epsilon < 1/2$. To obtain a $(1 \pm \epsilon)$ -approximation, we simply adjust ϵ (i.e. turn to a relative error $\epsilon' = 4\epsilon$) and obtain that d' is a $(1 \pm \epsilon)$ -approximation of d with probability at least $1 - 16/(s\epsilon^2)$ for any $0 < \epsilon < 1$. We force the failure probability to be 1/3 and obtain $s = \frac{48}{\epsilon^2}$:

$$\frac{16}{s\epsilon^2} = \frac{1}{3} \Leftrightarrow s = \frac{48}{\epsilon^2}$$

Finally, we apply the median trick (Theorem 2.2.6). We draw $t = 72 \ln(1/\delta)$ i.i.d. realizations of d' and return their median \hat{d} . We obtain:

Theorem 5.3.6. For any desired relative error $0 < \epsilon \le 1$ and failure probability $0 < \delta < 1$, by running $O(\epsilon^{-2}\log(1/\delta))$ parallel independent instances of Algorithm 6 we can count the number d of distinct elements in the stream with relative error at most ϵ , i.e. we can compute a value \hat{d} such that:

$$P(|d - d| \ge \epsilon \cdot d) \le \delta.$$

5.3.3 Bottom-k algorithm

Motivated by the fact that a uniform $h: [1, n] \to [0, 1]$ takes too much space to be stored (see Section 2.3), in this section we present an algorithm that only requires a pairwise-independent hash function $h: [1, n] \to [0, 1]$. See Section 2.3.3 for a discussion on how to implement such a function in practice.

The Bottom-k algorithm is presented as Algorithm 7. It is a generalization of Flajolet-Martin's algorithm: we keep the smallest k distinct hash values $y_1 < y_2 < \cdots < y_k$ seen in the stream so far, and finally return the estimate k/y_k . In our analysis we will show that, by choosing $k \in O(\epsilon^{-2})$, we obtain a ϵ -approximation with constant probability. Finally, we will boost the success probability with a classic median trick.

Analysis

Crucially, note that the proof of the following lemma will only require pairwise-independence of our basic discrete hash function h'.

Lemma 5.3.7. For any $\epsilon \leq 1/2$, Algorithm 7 outputs an estimator \hat{d} such that

$$P(|\hat{d} - d| > \epsilon \cdot d) \le 1/3$$

Algorithm 7: Bottom-k

input : A stream of integers x_1, \ldots, x_m and a desired relative error $\epsilon \leq 1/2$. output: A $(1 \pm \epsilon)$ -approximation \hat{d} of the number of distinct integers in the stream, with failure probability 1/3.

- 1 Choose $k = 24/\epsilon^2$;
- **2** Initialize $(y_1, y_2, \ldots, y_k) = (1, 1, \ldots, 1);$

3 For each stream element x, update the k-tuple (y_1, y_2, \ldots, y_k) with the new hash y = h(x) so that the k-tuple stores the k smallest hashes seen so far;

4 When the stream ends, return the estimate $\hat{d} = k/y_k$;

Proof. We first compute one side of the inequality: $P(\hat{d} > (1 + \epsilon)d)$. Let z_1, \ldots, z_d be the d distinct integers in the stream, sorted arbitrarily. Let X_i be an indicator 0/1 variable defined as $X_i = 1$ if and only if $h(z_i) < \frac{k}{d(1+\epsilon)}$. Observe that, if $\sum_{i=1}^{d} X_i \ge k$, then at the end of the stream the smallest k hash values must satisfy $y_1 < y_2 < \cdots < y_k < \frac{k}{d(1+\epsilon)}$. But then, the returned estimate is $\hat{d} = k/y_k > d(1+\epsilon)$. The converse is also true: if $\hat{d} = k/y_k > d(1+\epsilon)$, then $y_k < \frac{k}{d(1+\epsilon)}$, thus $y_1 < y_2 < \cdots < y_k < \frac{k}{d(1+\epsilon)}$ and then $\sum_{i=1}^{d} X_i \ge k$. To summarize:

$$\sum_{i=1}^{d} X_i \ge k$$
 if and only if $\hat{d} > d(1+\epsilon)$

We can therefore reduce our problem to an analysis of the random variable $\sum_{i=1}^{d} X_i$. Since $h(z_i)$ is uniform in [0,1], $P\left(h(z_i) < \frac{k}{d(1+\epsilon)}\right) = \frac{k}{d(1+\epsilon)} = p$. X_i is a Bernoullian R.V. with success probability p, so $E[X_i] = p = \frac{k}{d(1+\epsilon)}$. By linearity of expectation:

$$E\left[\sum_{i=1}^{d} X_i\right] = \frac{k}{1+\epsilon}$$

The variance of this R.V. is also easy to calculate. Note that, since the $h(z_i)$'s are pairwise-independent, then the X_i 's are pairwise-independent (in addition to being identically distributed) and we can apply Lemma 2.1.10 to $Var\left[\sum_{i=1}^{d} X_i\right]$. Recall also (Corollary after Lemma 2.1.13) that $Var[X_i] \leq E[X_i]$. We obtain:

$$Var\left[\sum_{i=1}^{d} X_i\right] = \sum_{i=1}^{d} Var[X_i] \le \sum_{i=1}^{d} E[X_i] = E\left[\sum_{i=1}^{d} X_i\right] = \frac{k}{1+\epsilon} \le k$$

We can now apply Chebyshev to $\sum_{i=1}^{d} X_i$:

$$P\left(\left|\sum_{i=1}^{d} X_i - \frac{k}{1+\epsilon}\right| > \sqrt{6k}\right) \le \frac{Var\left[\sum_{i=1}^{d} X_i\right]}{(\sqrt{6k})^2} \le \frac{k}{6k} = 1/6$$

In particular, we can remove the absolute value:

$$P\left(\sum_{i=1}^{d} X_i - \frac{k}{1+\epsilon} > \sqrt{6k}\right) \le 1/6 \Leftrightarrow P\left(\sum_{i=1}^{d} X_i > \sqrt{6k} + \frac{k}{1+\epsilon}\right) \le 1/6$$

For which k does it hold that $\sqrt{6k} + \frac{k}{1+\epsilon} \leq k$? a few manipulations give

$$k \ge \frac{6(1+\epsilon)^2}{\epsilon^2}$$

Moreover: $\frac{6(1+\epsilon)^2}{\epsilon^2} \leq \frac{6(1+1)^2}{\epsilon^2} = \frac{24}{\epsilon^2}$. Therefore, if we choose $k = 24/\epsilon^2$ then $\sqrt{6k} + \frac{k}{1+\epsilon} \leq k$ and:

$$P\left(\sum_{i=1}^{d} X_i > k\right) \le P\left(\sum_{i=1}^{d} X_i > \sqrt{6k} + \frac{k}{1+\epsilon}\right) \le 1/6$$

We finally obtain $P(\hat{d} > (1 + \epsilon)d) \le 1/6$.

We are now going to prove the symmetric inequality $P(\hat{d} < (1-\epsilon)d) \le 1/6$. The proof will proceed similarly to the previous case. Let z_1, \ldots, z_d be the d distinct integers in the stream, sorted arbitrarily. Let X_i be an indicator 0/1 variable defined as $X_i = 1$ if and only if $h(z_i) > \frac{k}{d(1-\epsilon)}$. Observe that, if $\sum_{i=1}^{d} X_i > d-k$, then at the end of the stream the largest (d-k)+1 hash values must be larger than $\frac{k}{d(1-\epsilon)}$. In particular, the k-th smallest hash y_k is also larger than this value: $y_k > \frac{k}{d(1-\epsilon)}$. But then, the returned estimate is $\hat{d} = k/y_k < d(1-\epsilon)$. The converse is also true: if $\hat{d} = k/y_k < d(1-\epsilon)$, then $y_k > \frac{k}{d(1-\epsilon)}$. Since y_k is the k-th smallest hash value, all the following (larger) d-k hash values must also be larger than $\frac{k}{d(1-\epsilon)}$, i.e. $\sum_{i=1}^{d} X_i > d-k$. To summarize:

$$\sum_{i=1}^{d} X_i > d-k$$
 if and only if $\hat{d} < d(1-\epsilon)$

Note that $X_i \sim Be\left(1 - \frac{k}{d(1-\epsilon)}\right)$, so $E[X_i] = 1 - \frac{k}{d(1-\epsilon)}$. The expected value of $\sum_{i=1}^d X_i$ is:

$$E\left[\sum_{i=1}^{d} X_i\right] = dE[X_i] = d - \frac{k}{1-\epsilon}$$

Recall (Corollary after Lemma 2.1.13) that $Var[X_i] \leq 1 - E[X_i]$. Recalling that we assume $\epsilon \leq 1/2$, we have:

$$Var\left[\sum_{i=1}^{d} X_i\right] = dVar[X_i] \le d(1 - E[X_i]) = d \cdot \frac{k}{d(1 - \epsilon)} \le 2k$$

By Chebyshev:

$$P\left(\left|\sum_{i=1}^{d} X_i - \left(d - \frac{k}{1 - \epsilon}\right)\right| > \sqrt{12k}\right) \le \frac{2k}{12k} = 1/6$$

Removing the absolute value and re-arranging terms:

$$P\left(\sum_{i=1}^{d} X_i > \sqrt{12k} + d - \frac{k}{1-\epsilon}\right) \le 1/6$$

For which values of k do we have $\sqrt{12k} + d - \frac{k}{1-\epsilon} \leq d-k$? after a few manipulations, we get

$$k \geq \frac{12(1-\epsilon)^2}{\epsilon^2}$$

Moreover, $\frac{12(1-\epsilon)^2}{\epsilon^2} \leq 12/\epsilon^2$. Therefore, choosing $k = 24/\epsilon^2 > 12/\epsilon^2$, we have $\sqrt{12k} + d - \frac{k}{1-\epsilon} \leq d-k$. Then:

$$P\left(\sum_{i=1}^{d} X_i > d - k\right) \le P\left(\sum_{i=1}^{d} X_i > \sqrt{12k} + d - \frac{k}{1-\epsilon}\right) \le 1/6$$

We conclude that $P(\hat{d} < (1-\epsilon)d) \le 1/6$. Combining this with $P(\hat{d} > (1+\epsilon)d) \le 1/6$ by union bound, we finally obtain the two-sided bound $P(|\hat{d} - d| > \epsilon \cdot d) \le 1/3$.

We finally apply the median trick (Theorem 2.2.6): we run $t = 72 \ln(1/\delta)$ parallel instances of our algorithm, and return the median result. Recall that one hash value takes $O(\log n)$ bits to be stored, and that we keep in total $kt \in O(\log(1/\delta)/\epsilon^2)$ hash values. Theorem 2.2.6 allows us to conclude:

Theorem 5.3.8. For any desired relative error $0 < \epsilon \le 1/2$ and failure probability $\delta > 0$, Algorithm 7 uses $O\left(\frac{\log(1/\delta)}{\epsilon^2}\log n\right)$ bits and, with probability at least $1-\delta$, counts the number d of distinct elements in the stream with relative error at most ϵ , i.e. it returns a value \overline{d} such that:

$$P(|\bar{d} - d| \ge \epsilon \cdot d) \le \delta$$

Example 5.3.9. We want to estimate how many distinct IPv4 addresses (32 bits each) are visiting our website. Then, $n = 2^{32}$. Say we choose a function $h' : [1, n] \rightarrow [0, M]$ that is collision-free with probability at least $1 - n^2$. Then (see Section 2.3.2), $M = n^4$ and each hash value requires $\log_2 M = 4 \log_2 n = 128$ bits (16 bytes) to be stored. We want Bottom-k to return an answer that is within 10% of the correct answer ($\epsilon = 0.1, 1/\epsilon^2 = 100$) with probability at least $1 - 10^{-5}$ ($\delta = 10^{-5}$, $\ln(1/\delta) < 12$). Then, replacing the constants that pop up from our analysis we obtain that Bottom-k uses at most around 32 MiB of RAM.

Note that to prove our main Theorem 5.3.8 we used rather loose upper bounds. Still, Bottom-k's memory usage of < 32 MiB is rather limited if compared with the naive solutions. A bitvector of length n would require 4 GiB of RAM. On the other hand, C++'s std::set uses 32 bytes per distinct element⁴, so it is competitive with our analysis of Bottom-k only for d up to $\approx 10 \cdot 10^5$; this is clearly not sufficient in big-data scenarios such as a search engine: with over 5 billion searches per day⁵, Google would need gigabytes of RAM to solve the problem with a std::set (even assuming as many as 10 searches per distinct user, and even using more space-efficient data structures). Even better, practical optimized implementations of distinct-count algorithms solve the same problem within few kilobytes of memory⁶ (see also [18]).

5.3.4 The LogLog family

The original algorithm by Flajolet and Martin [19] is based on the following idea: map each element to a q-bits hash $h(x_i)$, remember the maximum number $\ell = lb(h(x_i))$ of leading bits seen in any $h(x_i)$, and finally return the estimate 2^{ℓ} . For example: lb(00111010) = 2. The idea is that, in a set of hash values of cardinality 2^{ℓ} , we expect to see one hash $h(x_i)$ prefixed by ℓ zeroes (of course, the pattern 0^{ℓ} does not have anything special: it is used just because lb(x) can be computed very efficiently on modern architectures). It is not hard to see that our idealized algorithm presented in Subsection 5.3.2 is essentially equivalent to this variant.

Durand and Flajolet [15] later refined this algorithm, giving it the name LogLog. The name comes from the fact that one instance of the algorithm needs to store in memory only ℓ , which requires just log log d bits. When using k "short bytes" of log log d bits (in practice, 5 bits is sufficient), the algorithm computes a $(1 \pm 1.3/\sqrt{k})$ approximation of the result with high probability. In the same paper they proposed a more accurate variant named SuperLogLog which, by removing 30% of the largest $h(x_i)$'s, improves the approximation to $(1 \pm 1.05/\sqrt{k})$. In 2007, Flajolet, Fusy, Gandouet and Meunier [18] further improved the approximation to $(1\pm 1.04/\sqrt{k})$. This algorithm is named HyperLogLog and uses an harmonic mean of the estimates. Also Google has its own version: HyperLogLog++. See Heule, Nunkesser and Hall [26].

5.4 Counting ones in a window: Datar-Gionis-Indyk-Motwani's algorithm

The DGIM algorithm [14] addresses the following basic problem. Consider an input stream of m bits. What is the sum of the last $\bar{m} \leq m$ elements of the stream?

⁴https://lemire.me/blog/2016/09/15/the-memory-usage-of-stl-containers-can-be-surprising/

⁵https://review42.com/resources/google-statistics-and-facts

⁶https://en.wikipedia.org/wiki/HyperLogLog

This problem models several practical situations in which storing the entire stream is not practical, but we may be interested in counting the number of *interesting* events among the last $\bar{m} \leq m$ events.

Example 5.4.1. Consider a stream of bank transactions for a given person; we mark a transaction with a 1 if it exceeds a given threshold (say, 50 euros) and with a 0 otherwise. Then, knowledge about the number of 1s in the last \bar{m} transactions can be used to detect if the credit card's owner has changed behaviour (for example, has started spending much more than usual) and detect potential frauds (e.g. credit card has been cloned).

It is easy to see that an exact solution requires m bits of space (i.e. the entire stream). For any $0 < \epsilon \leq 1$, the DGIM algorithm uses $O(\epsilon^{-1} \log^2 m)$ bits of space and returns a multiplicative $(1 + \epsilon)$ -approximation (with certainty: DGIM is a deterministic algorithm).

DGIM works as follows. Let $B = \lceil 1/\epsilon \rceil$. We group the stream's bits in groups G_1, G_2, \ldots, G_t that must satisfy the following rules:

- 1. Each G_i begins and ends with a 1-bit.
- 2. Between two adjacent groups G_i , G_{i+1} there are only 0-bits, i.e. the stream is of the form $0^{m_0} \cdot G_1 \cdot 0^{m_1} \cdot G_2 \cdot \cdots \cdot G_t \cdot 0^{m_t}$ for some $m_0, \ldots, m_t \ge 0$.
- 3. Each G_i contains 2^k 1-bits, for some $k \ge 0$.
- 4. For any $1 \le i < t$, if G_i contains 2^k 1-bits, then G_{i+1} contains either 2^k or 2^{k-1} 1-bits.
- 5. For each k except the largest one, the number Z_k of groups containing 2^k 1-bits satisfies $B \leq Z_k \leq B + 1$ (note that these groups must be adjacent). For the largest k, we only require $Z_k \leq B + 1$.

See Figure 5.7 for an example.




Figure 5.7: DGIM with parameter B = 1. The head of the stream (the most recent element) is the rightmost bit. For each k, there are at least B = 1 groups containing 2^k 1-bits, and at most B + 1 = 2 groups containing 2^k 1-bits.

5.4.1 Updates

It is easy to see how to maintain the rules when a new bit arrives. If the bit is equal to 0, then nothing has to be done. If the bit is equal to 1, then:

- 1. Create a new group with the new bit.
- 2. If there are B + 2 groups containing $2^0 = 1$ 1-bits, merge the two leftmost such groups so now there are B groups containing one 1-bit. This creates a new group containing $2^1 = 2$ 1-bits.

3. Repeat with the groups containing 2^i 1-bits, for $i = 1, 2, \ldots$

It is easy to see that one update step takes $O(\log m)$ worst-case time using doubly linked lists (this time is the delay of the algorithm). Define a global list $L = \ell_q \leftrightarrow \ell_{q-1} \leftrightarrow \cdots \leftrightarrow \ell_1$. Element ℓ_i contains all the groups with 2^i 1-bits and is itself a doubly-linked list: $\ell_i = G_{j_1} \leftrightarrow \cdots \leftrightarrow G_{j_s}$, where G_{j_1}, \ldots, G_{j_s} are all the groups (listed from left to right in the stream) containing 2^i 1-bits. Each group G_j is simply a pair of integers $G_j = (left, right)$: the leftmost and rightmost positions of the group in the stream. For each linked list ℓ_i , we store its head, tail, number of stream's bits contained in its groups, and number of '1'-bits contained in its groups. Then, finding the leftmost two groups in a given ℓ_i , merging them, and moving the merged group to the end of ℓ_{i+1} takes O(1) time. Overall, an update takes therefore $O(q) = O(\log m)$ time.

Even better, updates take O(1) amortized time. To see this, suppose that a particular update increases Z_k by one unit (recall that Z_k is the number of groups containing 2^k 1-bits). But then, this means that before that update $Z_{k'} = B + 1$ for all k' < k. In turn, this configuration required $2^k - 1$ previous updates, which added to the new update yields 2^k updates in total. This shows that only one over 2^k updates costs k: the amortized cost is therefore at most $\sum_{k=1}^{\infty} k/2^k = O(1)$.

5.4.2 Space and queries

The algorithm uses in total $O(\epsilon^{-1}\log^2 m)$ bits of memory: each group uses $O(\log m)$ bits, and there are at most $B + 1 = O(\epsilon^{-1})$ groups containing 2^k 1-bits, for each $k = 0, \ldots, \log m$. The lists' pointers also use asymptotically this space.

A query is specified by an integer $\bar{m} \leq m$ (the window size); our goal is to return the number of 1-bits contained in the most recent \bar{m} bits of the stream. To solve a query, we simply find all the groups intersecting with (i.e. containing at least one of) the last \bar{m} stream's bits, and return the total number of 1-bits they contain. This can be implemented by navigating the main list $\ell_1 \to \ell_2 \to \cdots \to \ell_i$ until the number of bits contained in cells $\ell_1, \ell_2, \ldots, \ell_i$ exceeds (or becomes equal to) \bar{m} . Then, we enter the cell ℓ_i and start navigating the linked list contained in ℓ_i until finding the leftmost group overlapping the last \bar{m} stream's characters. Finally, we add up all '1' bits contained in the cells $\ell_1, \ell_2, \ldots, \ell_{i-1}$ and in the groups scanned in the last cell ℓ_i . The total running time is $O(\epsilon^{-1} + \log \bar{m})$. Finally, if \bar{m} is fixed then it is easy to see that queries take O(1) time: at any time, we keep in memory only the groups overlapping with the last \bar{m} stream's bits (together with the total number of 1-bits that they contain). This also reduces the total space usage to $O(\epsilon^{-1} \log^2 \bar{m})$ bits.

5.4.3 Approximation ratio

Next, we analyze the approximation ratio of the algorithm. Consider Figure 5.8, corresponding to the worst-case approximation ratio.

Let k be the integer such that the leftmost (oldest) group intersecting the window has 2^k 1-bits. Let d be the true number of 1-bits in the window, and \tilde{d} be the sum of 1-bits in the groups intersecting the window (i.e. our approximate answer). If k = 0, then it is easy to see that $\tilde{d} = d$ because every group intersecting the window contains 1 bit. We can therefore assume k > 0. Clearly, $\tilde{d} \ge d$ since we count every block that overlaps with the window. We first compute a lower bound to d. Since the window spans a group containing 2^k 1-bits, then (by our invariants) the window surely contains at least B groups containing 2^j 1-bits, for all $0 \le j < k$, i.e.

$$d \geq B \cdot 2^{k-1} + B \cdot 2^{k-2} + \dots + B \cdot 2^0$$
$$= B \cdot (2^k - 1)$$

On the other hand, $\tilde{d} \leq d + 2^k - 1$ (in the worst case we have equality: this is the case in the example in Figure 5.8). We obtain:

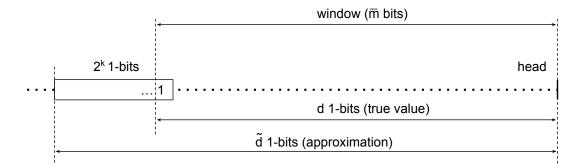


Figure 5.8: Worst case: our query (window of \overline{m} bits) spans only the last bit of a block. The true number of 1-bits in the window is d. The answer we return (\tilde{d}) includes the whole block depicted on the left and containing 2^k '1'-bits.

$$\begin{array}{rcl} \frac{\tilde{d}}{d} & \leq & \frac{d+2^k-1}{d} \\ & = & 1+\frac{2^k-1}{d} \\ & \leq & 1+\frac{2^k-1}{B\cdot(2^k-1)} \\ & = & 1+1/B \\ & \leq & 1+\epsilon \end{array}$$

We conclude that $d \leq \tilde{d} \leq d \cdot (1 + \epsilon)$.

The web page ⁷ implements a very nice simulator of the DGIM algorithm (note that the stream's head is on the left in this simulation).

5.4.4 Generalization: sum of integers

The algorithm can be used as a basis for many generalizations. Consider for example a stream formed by integers of q bits each. We are interested in computing the sum of the last \overline{m} integers in the stream.

The solution is to break the stream into q parallel streams, one per bit in the integers: see Figure 5.9.

			window						Sums		
Stream	5	7	2	1	0	1	4	3	6	2	$19 = 2 \cdot 2^2 + 4 \cdot 2^1 + 3 \cdot 2^0$
sub-streams	1 0 1	1 1 1	0 1 0	0 0 1	0 0 0	0 0 1	1 0 0	0 1 1	1 1 0	0 1 0	2 4 3

Figure 5.9: The sum of the last \overline{m} q-bits integers can be reduced to the sum of the last \overline{m} bits in the q = 3 streams corresponding to the binary representations of the integers.

⁷https://observablehq.com/@andreaskdk/datar-gionis-indyk-motwani-algorithm

In other words: the *i*-th bit stream contains the binary weight of power 2^i in each integer of the original stream. Let s_i be the sum of the *i*-th bit stream in the window. The correct answer is $d = \sum_{i=0}^{q-1} s_i 2^i$. From the analysis of DGIM, we conclude that the answer \tilde{d} we return is $d \leq \tilde{d} \leq \sum_{i=0}^{q-1} (1+\epsilon)s_i 2^i = (1+\epsilon) \cdot d$.

Chapter 6

Exercises

The solutions of some of these exercises require techniques not described in these notes, see Section 0.1.

6.1 Information theory / compressed data structures

Exercise 6.1.1. You are given a string $S \in \Sigma^n$ containing r equal-letter runs. For example: if S = AAABBBBCCAAA, then r = 4 (the four runs are AAA, BBBB, CC, and AAA). Design a data structure using O(r) words of space able to answer rank and select queries on S in $O(\log n)$ time. Bonus question: can you improve the space and query time of the data structure?

Exercise 6.1.2. Design a compressed data structure implementing the following predictive text model. The data structure should store a string $S \in \Sigma^n$ in high-order entropy-compressed space and should be able to answer quickly the following query: given a substring T of S, what is the character that follows T in S more frequently? For example, if Ta appears 50 times in S, Tb appears 10 times in S, and Tc appears 123 times in S, then the answer is c.

Exercise 6.1.3. Prove that you cannot encode (lossless) in m bits a set containing m integers.

6.2 Data sketches

Exercise 6.2.1. An embedded device with few KiB of RAM contains a sensor that measures the environment's temperature (an integer number) every 10 seconds. We want to store all the generated data, in a streaming fashion, in a small-space sketch (note that the sensor produces several MiB of data per year). At any point in time, the data sketch should be able to answer quickly to the following query, with relative error ϵ : what was the average temperature in a specific time range? (e.g. April 15th 2021, 10:15:40 AM - September 21th 2023, 09:10:20 PM).

Exercise 6.2.2. We want to store a relational table $t(a_1, a_2, \ldots, a_k)$ in a small (polylogarithmic-space in the table's size) sketch supporting the following two queries: (i) insert a new row into the table, and (ii) given q attributes a_{i_1}, \ldots, a_{i_q} at query time, estimate with relative error ϵ and failure probablity δ the number of distinct rows in the projection $\pi_{a_{i_1},\ldots,a_{i_q}}(t)$.

Exercise 6.2.3. We want to store a relational table $t(a_1, a_2, \ldots, a_k)$, where columns a_1, a_2, \ldots, a_k store integer numbers, in a small (polylogarithmic-space in the table's size) sketch supporting the following two queries: (i) insert a new row into the table, and (ii) given an attribute a_i and two integers $\ell \leq r$, estimate the number of rows (not necessarily distinct) such that $\ell \leq a_i \leq r$.

Exercise 6.2.4. An embedded device with few KiB of RAM contains a GPS sensor that outputs the absolute position of a train (an integer number) on a railway every second. We want to store all the generated data, in a streaming fashion, in a small-space sketch. At any point in time, the data sketch should be able to answer quickly to the following query, with relative error ϵ : what was the average speed of the train in a specific time range? (e.g. on April 15th 2021, from 10:15:45 AM to 12:10:22 PM).

Exercise 6.2.5. Design an algorithm to be implemented on a router with few MiB of memory, to solve the following problem. We have the original code of a huge virus, occupying 1 GiB of space. To elude antivirus software, after infecting a new computer the virus modifies itself by swapping some characters from a small subset of fixed positions in the code (let's say, 5 positions) that are unknown to us. Then, the infected computer sends the modified virus' code on the network. Before and after sending the virus' code, the infected computer could send other unrelated data. Assume that our router receives all packets passing through the network and, for simplicity, assume that IP packets are sorted by sender. Estimate how many computers have been infected.

Exercise 6.2.6. Design an algorithm for a web crawler that explores the web and has the task to identify clusters of web pages being similar to each other, where similarity is measured according to the words contained in the web page.

Exercise 6.2.7. You are hired at CIA with the task of preventing terrorist attacks. Design an algorithm to be implemented on a router with few KiB of memory, to estimate the number of IP addresses that issued Google searches for both these questions (possibly, the searches do not belong to the same IP packet): (i) where to buy ammonium-nitrate fertilizers, and (ii) how to activate a mechanical relay from distance with a mobile phone.

Exercise 6.2.8. Design an algorithm to be implemented on a router with 3 GiB of free RAM, to solve the following problem: at any point in time, given an IPv4 address estimate how many IP packets have been sent from that address. You can assume that each IP address sends no more than 2^{63} IP packets. The answer must not exceed relative error 82% with probability at least 1/4.

Exercise 6.2.9. Design an algorithm to be implemented on a router with 100 MiB of free RAM, to solve the following problem: at any point in time, given an IPv4 address estimate how many IP packets have been sent from that address. You can assume that the number of IP packets sent in total by all addresses does not exceed 2^{32} . The answer must not exceed absolute error 1000.

Exercise 6.2.10. Fix two IP addresses IP_1 and IP_2 . Design an algorithm to be implemented on a router with few KiB of memory, to estimate the number of IP addresses that sent packets to both IP_1 and IP_2 .

Chapter 7

Bibliography

- Noga Alon, Martin Dietzfelbinger, Peter Bro Miltersen, Erez Petrank, and Gábor Tardos. Linear hash functions. *Journal of the ACM (JACM)*, 46(5):667–683, 1999.
- [2] Michael A Bender, Martin Farach-Colton, Rob Johnson, Bradley C Kuszmaul, Dzejla Medjedovic, Pablo Montes, Pradeep Shetty, Richard P Spillane, and Erez Zadok. Don't thrash: how to cache your hash on flash. In 3rd Workshop on Hot Topics in Storage and File Systems (HotStorage 11), 2011.
- Burton H Bloom. Space/time trade-offs in hash coding with allowable errors. Communications of the ACM, 13(7):422–426, 1970.
- [4] Prosenjit Bose, Hua Guo, Evangelos Kranakis, Anil Maheshwari, Pat Morin, Jason Morrison, Michiel Smid, and Yihui Tang. On the false-positive rate of bloom filters. *Information Processing Letters*, 108(4):210–213, 2008.
- [5] Alex Bowe. RRR: A Succinct Rank/Select Index for Bit Vectors. https://www.alexbowe.com/ rrr/. Accessed: 2024-02-20.
- [6] Dany Breslauer and Zvi Galil. Real-time streaming string-matching. ACM Transactions on Algorithms (TALG), 10(4):1–12, 2014.
- [7] Andrei Z Broder. Min-wise independent permutations: Theory and practice. In International Colloquium on Automata, Languages, and Programming, pages 808–808. Springer, 2000.
- [8] Michael Burrows and David J Wheeler. A block-sorting lossless data compression algorithm, 1994.
- [9] Amit Chakrabarti. Data Stream Algorithms Lecture Notes. https://www.cs.dartmouth.edu/ ~ac/Teach/data-streams-lecnotes.pdf. Accessed: 2023-01-03.
- [10] Raphaël Clifford, Allyx Fontaine, Ely Porat, Benjamin Sach, and Tatiana Starikovskaya. The kmismatch problem revisited. In *Proceedings of the twenty-seventh annual ACM-SIAM symposium* on Discrete algorithms, pages 2039–2052. SIAM, 2016.
- [11] Raphaël Clifford, Tomasz Kociumaka, and Ely Porat. The streaming k-mismatch problem. In Proceedings of the Thirtieth Annual ACM-SIAM Symposium on Discrete Algorithms, pages 1106– 1125. SIAM, 2019.
- [12] Graham Cormode. Data sketching. https://cacm.acm.org/magazines/2017/9/ 220427-data-sketching/fulltext. Communications of the ACM, 60(9):48-55, 2017.

- [13] Søren Dahlgaard, Mathias Bæk Tejs Knudsen, and Mikkel Thorup. Fast similarity sketching. In 2017 IEEE 58th Annual Symposium on Foundations of Computer Science (FOCS), pages 663–671. IEEE, 2017.
- [14] Mayur Datar, Aristides Gionis, Piotr Indyk, and Rajeev Motwani. Maintaining stream statistics over sliding windows. SIAM journal on computing, 31(6):1794–1813, 2002.
- [15] Marianne Durand and Philippe Flajolet. Loglog counting of large cardinalities. In European Symposium on Algorithms, pages 605–617. Springer, 2003.
- [16] Cristian Estan, George Varghese, and Mike Fisk. Bitmap algorithms for counting active flows on high speed links. In *Proceedings of the 3rd ACM SIGCOMM conference on Internet measurement*, pages 153–166, 2003.
- [17] Paolo Ferragina and Giovanni Manzini. Opportunistic data structures with applications. In 41st Annual Symposium on Foundations of Computer Science, 2000., pages 390–398. IEEE, 2000.
- [18] Philippe Flajolet, Éric Fusy, Olivier Gandouet, and Frédéric Meunier. Hyperloglog: the analysis of a near-optimal cardinality estimation algorithm. In *Discrete Mathematics and Theoretical Computer Science*, pages 137–156. Discrete Mathematics and Theoretical Computer Science, 2007.
- [19] Philippe Flajolet and G Nigel Martin. Probabilistic counting. In 24th Annual Symposium on Foundations of Computer Science (sfcs 1983), pages 76–82. IEEE, 1983.
- [20] Travis Gagie. Large alphabets and incompressibility. Information Processing Letters, 99(6):246– 251, 2006.
- [21] Seth Gilbert. CS5234 Algorithms at Scale. https://www.comp.nus.edu.sg/~gilbert/CS5234/. Accessed: 2023-01-03.
- [22] Fabio Grandi. On the analysis of bloom filters. Information Processing Letters, 129:35–39, 2018.
- [23] Roberto Grossi, Ankur Gupta, and Jeffrey Scott Vitter. High-order entropy-compressed text indexes. In Proceedings of the Fourteenth Annual ACM-SIAM Symposium on Discrete Algorithms, SODA '03, page 841–850, USA, 2003. Society for Industrial and Applied Mathematics.
- [24] Gregory Gundersen. Approximate Counting with Morris's Algorithm. http:// gregorygundersen.com/blog/2019/11/11/morris-algorithm/. Accessed: 2023-01-03.
- [25] Vibha Gupta, Maninder Singh, and Vinod K Bhalla. Pattern matching algorithms for intrusion detection and prevention system: A comparative analysis. In 2014 International Conference on Advances in Computing, Communications and Informatics (ICACCI), pages 50–54. IEEE, 2014.
- [26] Stefan Heule, Marc Nunkesser, and Alexander Hall. Hyperloglog in practice: Algorithmic engineering of a state of the art cardinality estimation algorithm. In *Proceedings of the 16th International Conference on Extending Database Technology*, pages 683–692, 2013.
- [27] Piotr Indyk. A small approximately min-wise independent family of hash functions. Journal of Algorithms, 38(1):84–90, 2001.
- [28] Mathias Bæk Tejs Knudsen. Linear hashing is awesome. In 2016 IEEE 57th Annual Symposium on Foundations of Computer Science (FOCS), pages 345–352. IEEE, 2016.
- [29] Jure Leskovec, Anand Rajaraman, and Jeffrey David Ullman. Mining of massive data sets. Cambridge university press, 2020.
- [30] Michael Mitzenmacher and Salil P Vadhan. Why simple hash functions work: exploiting the entropy in a data stream. In *SODA*, volume 8, pages 746–755. Citeseer, 2008.

- [31] Robert Morris. Counting large numbers of events in small registers. *Communications of the ACM*, 21(10):840–842, 1978.
- [32] Gonzalo Navarro. Compact data structures: A practical approach. Cambridge University Press, 2016.
- [33] Gonzalo Navarro and Paolo Ferragina. PizzaChili Corpus. https://pizzachili.dcc.uchile. cl/texts.html. Accessed: 2024-02-19.
- [34] Jelani Nelson. CS229r: Algorithms for Big Data. http://people.seas.harvard.edu/~minilek/ cs229r/fall15/lec.html. Accessed: 2023-01-03.
- [35] Benny Porat and Ely Porat. Exact and approximate pattern matching in the streaming model. In 2009 50th Annual IEEE Symposium on Foundations of Computer Science, pages 315–323. IEEE, 2009.
- [36] Mihai Pătraşcu and Mikkel Thorup. The power of simple tabulation hashing. Journal of the ACM (JACM), 59(3):1–50, 2012.
- [37] Michael O Rabin. Fingerprinting by random polynomials. *Technical report*, 1981.
- [38] RAMAN Rajeev. Succinct indexable dictionaries with applications to encoding κ-ary trees and multisets. In Proc. ACM-SIAM SODA, 2002, 2002.
- [39] Rajeev Raman and Satti Srinivasa Rao. Succinct dynamic dictionaries and trees. In Jos C. M. Baeten, Jan Karel Lenstra, Joachim Parrow, and Gerhard J. Woeginger, editors, Automata, Languages and Programming, pages 357–368, Berlin, Heidelberg, 2003. Springer Berlin Heidelberg.
- [40] Ivan Stojmenovic and Amiya Nayak. Handbook of applied algorithms: Solving scientific, engineering, and practical problems. Chapter 8: Algorithms for Data Streams. http://www.dei.unipd. it/~geppo/PrAvAlg/DOCS/DFchapter08.pdf. John Wiley & Sons, 2007.